



GoGreen Home Energy Financing Program

Monthly Data Summary through January 31, 2023

Background

This report is produced on a monthly basis to supplement <u>CHEEF's quarterly reports</u> and provide the most recent data on the progress of the GoGreen Home Energy Financing Program (GoGreen Home). To learn more about GoGreen Home, please visit <u>GoGreenFinancing.com</u>. Values for some figures, particularly dollar amounts, are rounded to the nearest thousand or million.

Standard Loan Reporting

Reporting for standard GoGreen Home loans enrolled through the eight participating credit union lenders.

Private Capital Leveraged

\$51.26 million Total Amount Financed	\$8.01 million ¹ Total Loan Loss Reserve Contributions	
For every \$1 of credit enhancement allocated, \$6.40 in private capital is leveraged. ²		

Financing Activity

Loans Enrolled			
108	2,908		
January 2023	All Time⁴		

Total Amount Financed			
\$2.10 million	\$51.26 million		
January 2023	All Time		

Change in Activity ³				
-9 % +209%				
December 2022	January 2022 vs.			
– January 2023	January 2023			

Loan Size						
\$19,488 \$17,947 \$17,627 \$15						
Average	Median	Average Median				
Januar	January 2023		ime			

Term Length in Months					
109 120 106 120					
Average	Median	Average Median			
Januar	y 2023	All 1	īme		

Interest Rate						
4.72%	4.99%	5.11%	4.99%			
Average	Median	Average Median				
Januar	y 2023	All Time				

	Loans Enrolled per IOU ⁵						
92	9	5	10	1,972	723	150	795
\$1.77 million	\$0.21 million	\$0.09 million	\$0.23 million	\$32.97 million	\$13.84 million	\$2.65 million	\$16.06 million
PG&E	SCE	SDG&E	SoCalGas	PG&E	SCE	SDG&E	SoCalGas
	January 2023 All Time						

¹ This amount reflects a running total of loss reserve account contributions for standard loans as they have been enrolled. The total amount of credit enhancement funds currently encumbered for standard loans is \$6,563,661, of which \$6,398,890 in contributions came from IOU ratepayer funds. It reflects recaptured funds as loans have paid off and is net of funds paid out as claims on defaults.

² GoGreen Home uses a credit enhancement in the form of a Loan Loss Reserve to leverage private capital at reduced rates and extended term lengths for borrowers.

³ Represents the percentage increase or decrease between total enrolled loans in specified time periods.

⁴ Date of inception is marked by the first loan enrollment in GoGreen Home, July 2016.

⁵ Some properties are served by more than one IOU, meaning the total number of loans enrolled and total loan principal per IOU will not match the total number of loans enrolled. Loans enrolled per IOU are reported regardless of what measures are installed.

January 2023

GoGreen Home Loans Enrolled by Lender (All Time)

Lender	Loans Enrolled	Total Amount Financed
California Coast Credit Union	1,338	\$23.29 million
Desert Valleys Federal Credit Union	52	\$0.86 million
Eagle Community Credit Union	12	\$0.21 million
First US Community Credit Union	552	\$8.69 million
Matadors Community Credit Union	562	\$11.52 million
Pasadena Service Federal Credit Union	3	\$0.06 million
Travis Credit Union	350	\$6.05 million
Valley Oak Credit Union	39	\$0.58 million

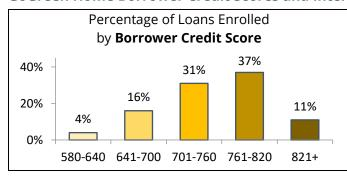
Loan Portfolio Performance⁶

Loan Portfolio Summary as of January 31, 2023					
Paid in Full 655 Loans \$10.28 M					
Current Outstanding ⁷	\$33.80 M				
30 Days Past Due	\$120 K				
60-90 Days Past Due 5 Loans \$59 k					

Claims and Charge-Off Summary as of January 31, 2023				
Charged off	40 Loans	\$603,429		
Claims Paid		\$466,992		
Recoveries ⁸		\$102,042		
Net CE Funds Expended ⁹		\$364,950		

Cumulative Net Loss Rates by Years of Seasoning (Standard Loans) ¹⁰							
Seasoned Seasoned Seasoned Seasoned Seasoned					Seasoned		
0 Years	1 Year	2 Years	3 Years	4 Years	5 Years ¹¹		
0.54%	0.54% 1.47% 2.41% 3.46% 4.47% 0.90%						

GoGreen Home Borrower Credit Scores and Interest Rates (All Time)





⁶ At their discretion, lenders may include measures in the loan (e.g., solar attic fans) that are not claim-eligible, and that portion of the financing does not receive a credit enhancement. Therefore, the actual claim-eligible amounts are slightly less than the total amounts presented here.

⁷ Reflects the outstanding, unpaid principal balance for the 2,198 loans, as reported by the participating lenders to CAEATFA.

⁸ Recoveries reimbursed to GoGreen Home from participating lenders.

⁹ Net credit enhancement (CE) funds expended is calculated as Claims Paid less Recoveries.

¹⁰ CAEATFA has adjusted loss rate reporting to align with methodology used by the State and Local Energy Efficiency Action Network (SEE Action) in their 2021 report: *Long-Term Performance of Energy Efficiency Loan Portfolios*. Prepared by: Jeff Deason, Greg Leventis, and Sean Murphy of Lawrence Berkeley National Laboratory. "The **cumulative gross loss rate** is the total dollars charged off after some number of years for loans originated at least that long ago (but not past their term) as a share of the original balance of those loans." The Cumulative Net Loss Rates shown here are calculated for each year of seasoning (i.e., how much time has passed since the program issued the loan), and reflect recoveries made after charge-off, for all standard loans.

¹¹ Vintages are pooled by the fiscal year that financings enrolled in the Program. Charge-offs of any of the 25 loans enrolled in the vintage for the first fiscal year of the Program (FY 16-17) can disproportionately affect the Cumulative Net Loss Rate for that period.

January 2023

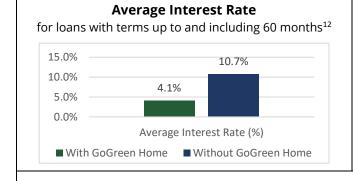
How GoGreen Home Makes Financing Feasible

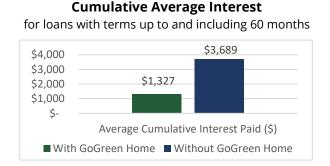
Access to Credit: Borrower Credit Score of 580-640 Lenders typically require borrowers to have a minimum credit score of around 640 for unsecured loans of any significant value. Through GoGreen Home, lenders are able to approve loans for borrowers with credit scores as low as 580.	Loans Enrolled to Borrowers with <640 Credit Score	
	4 January 2023	126 All Time

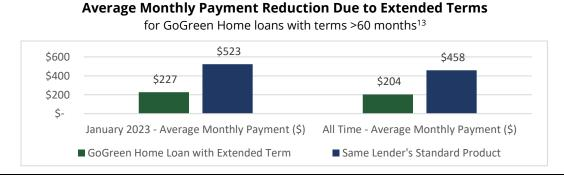
Affordable Monthly Payments: Term Lengths >5 Years The vast majority of lenders typically offer a maximum term length of 5 years for unsecured loans. Through GoGreen Home, lenders are able to extend terms out to 15 years, which significantly lowers monthly payments for borrowers.	Loans Enrolled to Borrowers with Term Lengths >5 Years	
	69 January 2023	1,754 All Time

Access to Capital: Loan Amounts >\$25,000 Sufficient access to capital is needed for deeper energy retrofits. While lenders typically limit unsecured loans to about \$25,000, most lenders are able to offer up to \$50,000 for all borrowers through GoGreen Home.	Loans Enrolled to Borrowers with Total Financed Amount >\$25,000	
	25 January 2023	495 All Time

Borrower Benefits








¹² These charts compare actual interest rates between GoGreen Home loans and the interest rates of equivalent non-GoGreen Home signature products offered by the Program's participating lenders (as reported by the lenders to CAEATFA), using a data set for loans with terms up to 60 months for borrowers who would have qualified for non-GoGreen Home loans.

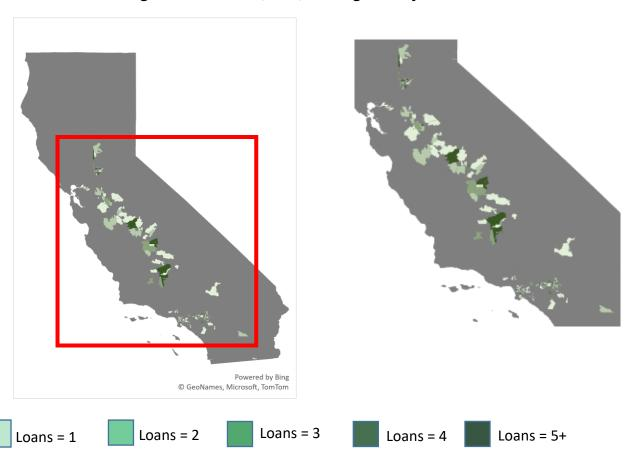
¹³ This chart compares monthly payments between GoGreen Home loans with terms greater than 60 months and what monthly payments would have been if the borrower had used the same lender's non-GoGreen Home signature product limiting them to shorter term lengths. Loans from one participating lender who currently offers signature products with terms greater than 60 months are excluded from this comparison. Signature product terms from participating lenders are updated quarterly.

January 2023

How GoGreen Home Serves Underserved Borrowers (All Time)



Geographic Breakdown by Zip Code of Loans Made to Upgrade Properties in **Disadvantaged Communities (DACs) as Designated by CalEnviroScreen**



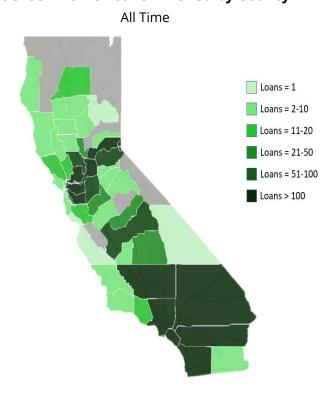
¹⁴ Low-to-Moderate Income (LMI) census tracts, for the purpose of this reporting and providing a 20% loss reserve contribution for the lender, includes tracts with median income that falls below 120% of the Area Median Income (AMI). 57% of loans have been made to properties in LMI census tracts and 53% of total loan capital has gone to properties in LMI census tracts.

¹⁵ <u>CalEnviroScreen</u> is a pollution burden mapping tool that uses environmental, health, and socioeconomic data to produce scores for every census tract in California; CAEATFA is reporting loans for properties in tracts scoring in the highest quartile (75-100%) as loans for projects in disadvantaged communities (DACs). This data uses the most recent version of CalEnviroScreen available at the time of publication.

January 2023

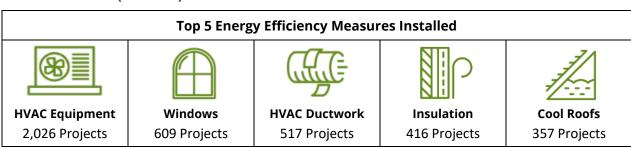
Statewide Reach

GoGreen Home Loans Enrolled by County¹⁶



8	Participating Finance Companies
669	Participating Contractors ¹⁷
18	Contractors Who Enrolled in GoGreen Home In January 2023
49	Contractors Who Enrolled a Project in January 2023
88%	Finance-Only Projects ¹⁸ in January 2023

Measures Installed (All Time)



Heat Pumps Installed			
Space Heating 29 Projects	Water Heating 3 Projects	Space Heating 413 Projects	Water Heating 58 Projects
January 2023		All Time	

¹⁶ Counties that do not receive IOU service (Del Norte, Modoc, Siskiyou, and Trinity) are currently ineligible for GoGreen Home. Over 99% of Californians live in a county served by at least one GoGreen Home contractor.

¹⁷ Represents the number of contractors currently enrolled in GoGreen Home. Over time, some contractors are suspended or removed from the Program as part of routine quality checks for reasons such as license expirations.

¹⁸ Cases in which the borrower made upgrades using GoGreen Home without rebates or incentives from an IOU, REN or CCA.

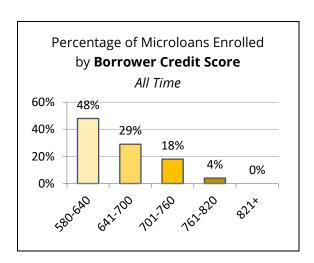
January 2023

Marketplace Microloan Reporting

This section reports on microloans enrolled through the IOUs' online marketplaces. Microloans, per the GoGreen Home regulations, are limited to \$5,000 and are reported on separately so as not to skew data presented for full-size loans in other sections. To date, all enrolled marketplace microloans have been issued by One Finance to customers for financing products available for purchase from the SoCalGas marketplace¹⁹. One Finance offered a 60-month term length and a single interest rate of 9.02% to all borrowers.²⁰

Financing Activity (All Time²¹)

Microloans Enrolled	496	
Total Amount Financed	\$725,579	
Loan Size	\$1,463 Average	\$1,192 Median
Borrower Relationship to Property	Renters or Lessees	364 Owners
Top 3 Appliances Purchased	Clothes Dryer (Gas): 217 Clothes Washer: 210 Gas Oven/Range: 178	



Marketplace Microloan Portfolio Performance

Marketplace Microloan Portfolio Summary as of January 31, 2023			
Paid in Full	44 Loans	\$55 K	
Current Outstanding ²²	326 Loans	\$333 K	
30-60 Days Past Due	46 Loans	\$60 K	
90-120 Days Past Due	30 Loans	\$31 K	
Charged Off ²³	50 Loans	\$67 K	

¹⁹ The SoCalGas marketplace is operated by Enervee, who submitted microloans from this marketplace on behalf of One Finance as their Channel Partner.

²⁰ One Finance's offer of marketplace microloans ended in June 2022, but they continue to report on outstanding microloan performance.

²¹ One Finance's Eco Financing launched in SoCalGas territory in August 2021, and the first microloans were enrolled in September 2021.

²² Reflects the outstanding, unpaid principal balance for the 326 microloans.

²³ This represents the total of 50 charged-off marketplace microloans. As of 1/31/2023, One Finance has not yet submitted any claim requests.