California Debt and Investment Advisory Commission

2011-2012 Marks-Roos Yearly Fiscal Status Report

CALIFORNIA DEBT AND INVESTMENT ADVISORY COMMISSION

The California Debt and Investment Advisory Commission (CDIAC) was created by the California Legislature to assist state and local agencies with the issuance, monitoring and management of public debt and the investment of public funds through its research and technical assistance programs. CDIAC also acts as the State's clearinghouse for public debt issuance information.

The CDIAC members for fiscal year 2011-2012 were:

Bill Lockyer Mike Eng

State Treasurer and Chairman Assemblymember

Edmund G Brown Jr Henry Perea
Governor Assemblymember

John Chiang José Cisneros

State Controller Treasurer and Tax Collector
City and County of San Francisco

Sam Blakeslee

State Senator Jay Goldstone
Chief Operating Officer

Carol Liu City of San Diego
State Senator

Additional information concerning this report or the programs of CDIAC may be obtained by contacting:

California Debt and Investment Advisory Commission 915 Capitol Mall, Room 400 Sacramento, CA 95814 (916) 653-3269

TABLE OF CONTENTS

YEARLY FISCAL STATUS REPORT

Summary

Organization of Appendices

APPENDIX A

A. List of Reportable Financings by County

Carmer	Authority/	Cala Dati	Amount of Inc.	leaves.	Project/Conjugation	5
County Alameda	Local Obligor	Sale Date	Amount of Issue	Issuer	Project/Series	Page
Alameda	Authority	6/30/10	18,695,000	Alameda Public Financing Authority	Harbor Bay CFD No 1 & Marina Village AD No 10-1 Series A & B	A - 00
	Local Obligor	7/22/10	10,675,000	Alameda CFD No 1	Harbor Bay	A - 00
	Local Obligor	6/30/10	8,020,000	Alameda	Marina Village ReAD No 10-1	A - 00.
	Local Obligor	0/30/10	0,020,000	Alameda	Walina Village Read No 10-1	A - 00.
	Authority	7/23/98	50,640,000	Emeryville Public Financing Authority	Series B	A - 004
	LOAN	8/1/98	7,410,000	Emeryville Redevelopment Agency	Shellmount	
	LOAN	8/1/98	8,735,000	Emeryville Redevelopment Agency	Housing	
	LOAN	8/1/98	34,495,000	Emeryville Redevelopment Agency	Emeryville Redevelopment Agency	
	Authority	7/23/98	17,905,000	Emeryville Public Financing Authority	Series C	A - 00:
	LOAN	8/1/98	10,390,000	Emeryville Redevelopment Agency	Emeryville Redevelopment Agency	A - 00.
	LOAN	8/1/98		· · · · · · · · · · · · · · · · · · ·		
	LOAN	8/1/98	7,515,000	Emeryville Redevelopment Agency	Housing	
	Authority	6/25/99	14,420,000	Emeryville Public Financing Authority		A - 000
	Local Obligor	6/25/99	1,790,000	Emeryville	W Emeryville AD	A - 00
	Local Obligor	6/25/99	6,000,000	Emeryville	E Baybridge Ctr Ad No 1993-1	A - 00
	Local Obligor	6/25/99	5,505,000	Emeryville	Bay St-Shellmount St Ext AD	A - 009
	Authority	6/26/01	23,000,000	Emeryville Public Financing Authority	Emeryville Area & Shellmound Park Series A	A - 010
	Authority	6/26/01	3,420,000	Emeryville Public Financing Authority	Series B	A - 01
	LOAN	7/1/01	18,400,000	Emeryville Redevelopment Agency	Emeryville Area	A-01
	LOAN	7/1/01	4,600,000	Emeryville Redevelopment Agency	Shellmound Park	
	LOAN	7/1/01	3,420,000	· · · · · · · · · · · · · · · · · · ·	Housing Set-Aside	
	LOAN	7/1/01	3,420,000	Emeryville Redevelopment Agency	nousing Set-Aside	
	Authority	11/19/02	22,120,000	Emeryville Public Financing Authority		A - 01:
	LOAN	12/1/02	22,120,000	Emeryville Redevelopment Agency	W Emeryville AD	
	Authority	8/11/04	78,790,000	Emeryville Public Financing Authority	Emeryville, Shellmound Pk & Hsg	A - 01:
	LOAN	8/11/04	17,500,000	Emeryville Redevelopment Agency	Housing	
	LOAN	8/11/04	34,290,000	Emeryville Redevelopment Agency	Emeryville	
	LOAN	8/11/04	27,000,000	Emeryville Redevelopment Agency	Shellmound	
	A str miss.	8/12/96	405.000	Coldand Isiat Danier Financian Authority		A - 01
	Authority		465,000	Oakland Joint Powers Financing Authority	Later Leve Discoull AD	A - 014
	Local Obligor	8/12/96	23,238	Oakland - Retired	Lakeshore Phase II AD	
	Local Obligor	8/12/96	335,000	Oakland	Skyline Sewer AD	A - 01
	Local Obligor	8/12/96	55,572	Oakland - Retired	Lakeshore Phase I AD	
	Local Obligor	8/12/96	6,832	Oakland - Retired	Oceanview Dr LD	
	Local Obligor	8/12/96	44,358	Oakland - Retired	Lower Hubert Rd Utility Underground AD	
	Authority	7/15/99	7,255,000	Oakland Joint Powers Financing Authority	ReAD No 99-1	A - 01
	Local Obligor	7/15/99	7,095,000	Oakland	ReAD No 99-1	A - 01
	Authority	CIDIOE	422 470 000	Oakland Joint Bowers Financing Authority	CO Pand Program	A - 01
	Authority Local Obligor	6/2/05 6/2/05	122,170,000 122,476,041	Oakland Joint Powers Financing Authority Oakland - Failed to Report	GO Bond Program	A - 01
	Local Obligor	6/2/05	122,476,041	Оакіало - Рашео то кероп		
Butte						
	Authority	10/16/02	18,255,000	Oroville Public Financing Authority	Project No 1	A - 01
	LOAN	10/16/02	18,255,000	Oroville Redevelopment Agency		

VE	A DI	v	EICC.	A I	CT/	TIIC	DEL	PORT

YEARLY FISC	AL STATUS REP	ORT				
	LOAN	7/12/04	8,480,000	Oroville Redevelopment Agency		
	Authority	7/12/04	2,145,000	Oroville Public Financing Authority	No 1 Series B	A - 021
	LOAN	7/12/04	2,145,000	Oroville Redevelopment Agency		
Calaveras						
	Authority	1/12/06	9,200,000	Angels Public Financing Authority	Greenhorn Creek ReAD No 2006-1 Ser A & Sub B	A - 022
	Local Obligor	1/12/06	8,781,144	Angels	Greenhorn Creek ReAD No 2006-1	A - 023
Contra Costa						
	Authority	12/11/98	93,195,000	Antioch Public Financing Authority	ReAD 27/31R Series A & Sub Series B	A - 024
	Local Obligor	12/11/98	86,368,500	Antioch	ReAD 27/31R	A - 025
	A th. a with .	40/00/00	40.000.000	Providence of Information actions Financian Authority Final Providence	ReAD No 96-1 Sr Ser A	A 000
	Authority	12/20/96 12/20/96	10,980,000 8,640,000	Brentwood Infrastructure Financing Authority - Final Report Brentwood Infrastructure Financing Authority - Final Report	ReAD No 96-1 Sir Ser A	A - 026 A - 027
	Authority Local Obligor	12/20/96	19,620,000	Brentwood	ReAD No 96-1	A - 027 A - 028
	Local Obligor	12/20/90	19,020,000	Bientwood	Kead No 30-1	A - 020
	Authority	6/26/02	16,600,000	Brentwood Infrastructure Financing Authority - Final Report	Series A	A - 030
	Authority	6/26/02	2,667,000	Brentwood Infrastructure Financing Authority - Final Report	Sub Series B	A - 031
	Local Obligor	7/23/98	9,995,000	Brentwood	AD No 98-2	A - 032
	Local Obligor	6/24/99	8,865,000	Brentwood	AD No 99-1	A - 033
	200ai Obiigoi	0/2 1/00	0,000,000	SIONNICOS.	75 10 00 1	
	Authority	2/12/04	35,295,000	Brentwood Infrastructure Financing Authority	AD Nos 93-2, 93-3, 94-2 & 94-3 Series A	A - 034
	Authority	2/12/04	700,000	Brentwood Infrastructure Financing Authority	AD Nos 93-2, 93-3, 94-2 & 94-3 Sub Series B	A - 036
	Local Obligor	12/18/95	484,336	Brentwood	AD No 94-2	A - 037
	Local Obligor	12/18/95	3,424,994	Brentwood	AD No 93-3	A - 038
	Local Obligor	12/18/95	5,164,122	Brentwood	AD No 94-3	A - 039
	Local Obligor	12/18/95	2,445,004	Brentwood	AD No 93-2	A - 040
	Local Obligor	10/18/96	4,422,371	Brentwood	AD No 93-3	A - 041
	Local Obligor	10/18/96	559,682	Brentwood	AD No 94-3	A - 042
	Local Obligor	10/18/96	3,327,947	Brentwood	AD No 93-2	A - 043
	Local Obligor	11/20/97	4,346,359	Brentwood	AD No 94-3	A - 044
	Local Obligor	11/20/97	1,164,036	Brentwood	AD No 93-3	A - 045
	Local Obligor	11/20/97	239,605	Brentwood	AD No 93-2	A - 046
	Local Obligor	1/29/99	2,203,438	Brentwood	AD No 93-2	A - 047
	Local Obligor	1/29/99	9,800,657	Brentwood	AD No 93-3	A - 048
	Local Obligor	1/29/99	2,295,085	Brentwood	AD No 94-2	A - 049
	Local Obligor	1/29/99	1,970,820	Brentwood	AD No 94-3	A - 050
	Authority	11/19/04	12,450,000	Brentwood Infrastructure Financing Authority	Series C	A - 051
	Local Obligor	11/30/00	12,740,000	Brentwood	AD No 2000-1	A - 052
	A 41 24	0/4.0/05	40 505 000	Book on Hatron or or Francisco Anthony	AD N. 6000 4 O. A O O I O . D	A 054
	Authority	6/16/05	16,565,000	Brentwood Infrastructure Financing Authority	AD No 2002-1 Ser A & Sub Ser B	A - 054 A - 055
	Local Obligor	8/22/02	16,585,000	Brentwood	AD No 2002-1	A - 055
	Authority	8/5/05	40,145,000	Brentwood Infrastructure Financing Authority	AD No 2005-1 CIFP	A - 056
	Local Obligor	8/3/05	40,145,000	Brentwood Illiastructure Financing Admonty	AD No 2005-1 CIFF AD No 2005-1	A - 057
	Local Obligor	0/3/03	40,143,000	Dientwood	AD NO 2000-1	A - 037
	Authority	7/26/06	17,195,000	Brentwood Infrastructure Financing Authority	CIFP AD No 2006-1	A - 058
	Local Obligor	7/26/06	17,195,000	Brentwood	AD No 2006-1	A - 059
			,,			
	Authority	12/19/06	28,800,000	Brentwood Infrastructure Financing Authority	AD Nos 2003-1 & 2004-1 Ser A	A - 060
	Authority	12/19/06	6,950,000	Brentwood Infrastructure Financing Authority	AD Nos 2003-1 & 2004-1 Sub Ser B	A - 061
	Local Obligor	8/1/03	17,335,000	Brentwood	AD No 2003-1	A - 062
	Local Obligor	8/5/04	21,915,000	Brentwood	AD No 2004-1	A - 063
	Authority	10/16/09	43,945,000	Brentwood Infrastructure Financing Authority	Sr Activity, Civic, Community Ctrs, Library Imp & CFD Nos 3, 4 & 5 Ser B	A - 064
	Authority	10/16/09	4,055,000	Brentwood Infrastructure Financing Authority	Sr Activity, Civic, Community Ctrs, Library Imp & CFD Nos 3, 4 & 5 Ser A	A - 065
	Local Obligor	10/16/09	15,388,544	Brentwood CFD No 3		A - 066
	Local Obligor	10/16/09	3,691,998	Brentwood CFD No 4		A - 067
	Local Obligor	10/16/09	1,129,985	Brentwood CFD No 5		A - 068
	Authority	6/7/12	22,395,000	Brentwood Infrastructure Financing Authority	Series A	A - 069
	Local Obligor	12/20/96	19,620,000	Brentwood	ReAD No 96-1	A - 070
	Local Obligor	7/23/98	9,995,000	Brentwood	AD No 98-2	A - 072
	Local Obligor	6/24/99	8,865,000	Brentwood	AD No 99-1	A - 073

Authority	4/20/99	44,615,000	Contra Costa Public Financing Authority	Pleasant Hill BART, N Richmond, Bay Pt, Oakley & Rodeo	A - 074
LOAN	4/20/99	21,675,000	Contra Costa County Redevelopment	Pleasant Hill BART	
LOAN	4/20/99	3,295,000	Contra Costa County Redevelopment - Retired	Rodeo	
LOAN	4/20/99	8,030,000	Contra Costa County Redevelopment	W Pittsburg/Bay Point	
LOAN	4/20/99	3,970,000	Contra Costa County Redevelopment - Retired	North Richmond	
Authority	6/7/01	6,575,000	Contra Costa Public Financing Authority	ReAD of 2001	A - 075
Local Obligor	6/1/01	6,280,582	Contra Costa County	ReAD of 2001	A - 076
A code a site o	0/00/00	42 245 000	Contra Conta Bublic Financia a Authority	N Disharand Dades Plansont IVI DADT 6 Day Daint Corins A	4 077
Authority LOAN	8/22/03	43,345,000	Contra Costa Public Financing Authority Contra Costa County Redevelopment	N Richmond, Rodeo, Pleasant Hill BART & Bay Point Series A Pleasant Hill BART	A - 077
LOAN	8/22/03	32,485,000	Contra Costa County Redevelopment	riedsant niii dar i	
Authority	5/30/07	25,500,000	Contra Costa Public Financing Authority	N Richmond, Bay Pt, Rodeo & Montalvin Manor Ser A-T	A - 078
LOAN	5/30/07	2,995,000	Contra Costa County Redevelopment		
LOAN	5/30/07	18,885,000	Contra Costa County Redevelopment		
LOAN	5/30/07	2,830,000	Contra Costa County Redevelopment		
LOAN	5/30/07	790,000	Contra Costa County Redevelopment		
Authority	5/30/07	78,870,000	Contra Costa Public Financing Authority	Contra Costa Ctr, N Richmond, Bay Pt, Rodeo & Montalvin Manor Ser A & Sub B	A - 079
LOAN	5/30/07	10,325,000	Contra Costa County Redevelopment	Bay Pt	
LOAN	5/30/07	37,775,000	Contra Costa County Redevelopment	Contra Costa Ctr	
LOAN	5/30/07	2,195,000	Contra Costa County Redevelopment	Montalvin Manor	
LOAN	5/30/07	17,865,000	Contra Costa County Redevelopment	N Richmond	
LOAN	5/30/07	10,710,000	Contra Costa County Redevelopment	Rodeo	
Authority	1/21/98	10,660,000	Danville Financing Authority	Tassajara Ranch ReAD No 1997-2	A - 080
Local Obligor	1/21/98	10,610,000	Danville	Tassajara Ranch ReAD No 1997-2	A - 081
A 11	10/10/01	0.570.000	Post West Construction & March	Post of Patrick and	4 000
Authority	12/12/01	3,570,000	Danville Financing Authority Danville Redevelopment Agency	Downtown Redevelopment	A - 082
LOAN	12/12/01	3,570,000	Danville Redevelopment Agency		
Authority	1/28/05	3,855,000	Danville Financing Authority	ReAD No 1997-1	A - 083
Local Obligor	10/7/97	5,569,000	Danville	ReAD No 1997-1	A - 084
Authority	8/3/04	17,150,000	Oakley Public Financing Authority - Final Report	AD No 2004-1	A - 085
Local Obligor	8/3/04	17,150,000	Oakley	AD No 2004-1	A - 086
			,		
Authority	7/19/06	11,460,000	Oakley Public Financing Authority	AD No 2006-1	A - 087
Local Obligor	7/19/06	11,460,000	Oakley	Pulte & Centex AD No 2006-1	A - 088
Authority	3/20/12	14,775,000	Oakley Public Financing Authority		A - 089
Local Obligor	8/3/04	17,150,000	Oakley	AD No 2004-1	A - 090
A code a site o	7/45/00	6 640 000	Dittale and Information Financian Authority, Final Present	De AD No 4000 Corine A	A 004
Authority	7/15/98	6,610,000	Pittsburg Infrastructure Financing Authority - Final Report	ReAD No 1998 Series A	A - 091
Authority	7/15/98 7/15/98	6,290,000 11,996,000	Pittsburg Infrastructure Financing Authority - Final Report	ReAD No 1998-1 Series B ReAD No 1998-1	A - 092 A - 093
Local Obligor	1/15/96	11,990,000	Pittsburg - Final Report	NOAD NO 1550-1	A - 093
Authority	8/16/11	17,840,000	Pittsburg Infrastructure Financing Authority	Senior Series A & Sub Series B	A - 094
Local Obligor	8/16/11	18,580,000	Pittsburg	Reassessment Dist No 2011-1	A - 095
Authority	11/16/00	25,720,000	Richmond Joint Powers Financing Authority	Series A	A - 096
LOAN	11/1/00	25,720,000	Richmond Community Redevelopment Agency	Genes A	A - 030
LOAIN	11/1/00	23,720,000	Normania Community Nedevelopment Agency		
Authority	11/16/00	5,795,000	Richmond Joint Powers Financing Authority	Series B	A - 097
LOAN	11/1/00	5,795,000	Richmond Community Redevelopment Agency	Housing Set-Aside	
A 41 41	7/4/02	44.075.000	Picture I I i i a Promoto Andrew Control I i	ReAD No 2003-01 Series 2003 A	4 000
Authority	7/1/03	11,075,000	Richmond Joint Powers Financing Authority - Failed to Report		A - 098
Local Obligor	7/1/03	9,740,000	Richmond Community Redevelopment Agency	ReAD No 2003-01	A - 099
Authority	8/14/03	16,080,000	Richmond Joint Powers Financing Authority	Series A	A - 101
LOAN	8/1/03	16,080,000	Richmond Community Redevelopment Agency		
Authority	8/14/03	12,500,000	Richmond Joint Powers Financing Authority	Series B	A - 102
LOAN	8/1/03	12,500,000	Richmond Community Redevelopment Agency	OGI 160 D	A - 102
LOTH	G/ 1/03	12,000,000	The state of the s		

El Dorado

Fresno

Authority	10/15/04	15,000,000	Richmond Joint Powers Financing Authority	Series A	A - 103
Authority	10/15/04	2,000,000	Richmond Joint Powers Financing Authority	Hsg Set-Aside Series B	A - 104
•				-	A - 104
LOAN	10/15/04	10,000,000	Richmond Community Redevelopment Agency	Hsg Set-Aside	
LOAN	10/15/04	5,000,000	Richmond Community Redevelopment Agency		
LOAN	10/15/04	2,000,000	Richmond Community Redevelopment Agency		
Authority	2/14/06	9,770,000	Richmond Joint Powers Financing Authority	Country Club Vista ReAD No 1999-01 Ser A & Sub Ser B	A - 105
•				· · · · · · · · · · · · · · · · · · ·	
Local Obligor	2/14/06	12,310,000	Richmond	Country Club Vista ReAD No 1999-01	A - 106
Authority	2/14/06	2,540,000	Richmond Joint Powers Financing Authority	Country Club Vista ReAD No 1999-01 Ser A-T	A - 107
Local Obligor	2/14/06	12,310,000	Richmond	Country Club Vista ReAD No 1999-01	A - 108
•					
Authority	4/12/07	12,540,000	Richmond Joint Powers Financing Authority	Westridge at Hilltop Apts	A - 109
•				Westinge at Tilliop Apts	A - 103
LOAN	4/12/07	12,540,000	Richmond Community Redevelopment Agency		
Authority	12/16/11	5,640,000	Richmond Joint Powers Financing Authority	Series A	A - 110
Local Obligor	7/1/03	9,740,000	Richmond	ReAD No 2003-01	A - 111
Authority	4/5/01	12,997,670	San Pablo Joint Powers Financing Authority	Tenth Township, Legacy	A - 113
Local Obligor	4/5/01	11,732,670	- · · · · · · · · · · · · · · · · · · ·	Tenth Township	A - 114
			San Pablo Redevelopment Agency	•	
Local Obligor	4/5/01	1,265,000	San Pablo Redevelopment Agency	Legacy	A - 115
Authority	3/3/04	37,755,000	San Pablo Joint Powers Financing Authority	Tenth Township & Legacy	A - 116
Local Obligor	3/3/04	5,795,000	San Pablo Redevelopment Agency	Legacy	A - 117
Local Obligor	3/3/04	31,960,000	San Pablo Redevelopment Agency	Tenth Township	A - 118
	5, 5, 5	,,	g	· · · · · · · · · · · · · · · · · · ·	
A 4 h	40/44/00	24 000 570	Can Barran Bublia Financian Australia	Commission & Alexandra Assert Continue A	A 440
Authority	10/11/06	31,866,570	San Ramon Public Financing Authority	Crow Canyon & Alcosta Areas Series A	A - 119
Authority	10/11/06	22,665,000	San Ramon Public Financing Authority	Crow Canyon & Alcosta Areas Series B	A - 120
LOAN	10/11/06	31,866,570	San Ramon Redevelopment Agency	Non-Housing	
LOAN	10/11/06	13,460,000	San Ramon Redevelopment Agency	Housing	
Authority	3/25/99	0.205.000	South Takes Joint Bowers Financing Authority	Area No 1	A 424
Authority		9,295,000	South Tahoe Joint Powers Financing Authority		A - 121
LOAN	4/14/99	9,295,000	South Tahoe Redevelopment Agency	Area No 1	
Authority	7/31/97	186,225,944	Central Valley School Districts Financing Authority	Central USD & Clovis USD	A - 122
			Central Valley School Districts Financing Authority Clovis Unified School District - Retired	Central USD & Clovis USD	A - 122
Local Obligor	7/31/97	164,931,874	Clovis Unified School District - Retired	Central USD & Clovis USD	
				Central USD & Clovis USD	A - 122 A - 123
Local Obligor Local Obligor	7/31/97 7/31/97	164,931,874 21,294,069	Clovis Unified School District - Retired Central Unified School District		A - 123
Local Obligor	7/31/97	164,931,874	Clovis Unified School District - Retired	Central USD & Clovis USD Fresno USD Qualified School Construction Bonds	A - 123 A - 124
Local Obligor Local Obligor	7/31/97 7/31/97	164,931,874 21,294,069	Clovis Unified School District - Retired Central Unified School District		A - 123
Local Obligor Local Obligor Authority	7/31/97 7/31/97 9/15/11	164,931,874 21,294,069 39,770,000	Clovis Unified School District - Retired Central Unified School District Central Valley Support Services Joint Powers Agency	Fresno USD Qualified School Construction Bonds	A - 123 A - 124
Local Obligor Local Obligor Authority Local Obligor	7/31/97 7/31/97 9/15/11 9/15/11	164,931,874 21,294,069 39,770,000 29,561,373	Clovis Unified School District - Retired Central Unified School District Central Valley Support Services Joint Powers Agency Fresno Unified School District	Fresno USD Qualified School Construction Bonds Series A, Qualified School Construction Bonds	A - 123 A - 124 A - 125
Local Obligor Local Obligor Authority Local Obligor Authority	7/31/97 7/31/97 9/15/11 9/15/11 4/16/08	164,931,874 21,294,069 39,770,000 29,561,373 19,100,000	Clovis Unified School District - Retired Central Unified School District Central Valley Support Services Joint Powers Agency Fresno Unified School District Clovis Public Financing Authority	Fresno USD Qualified School Construction Bonds Series A, Qualified School Construction Bonds Clovis, Herndon & Hsg	A - 123 A - 124
Local Obligor Local Obligor Authority Local Obligor Authority LOAN	7/31/97 7/31/97 9/15/11 9/15/11 4/16/08 4/16/08	164,931,874 21,294,069 39,770,000 29,561,373 19,100,000 9,450,871	Clovis Unified School District - Retired Central Unified School District Central Valley Support Services Joint Powers Agency Fresno Unified School District Clovis Public Financing Authority Clovis	Fresno USD Qualified School Construction Bonds Series A, Qualified School Construction Bonds Clovis, Herndon & Hsg Clovis	A - 123 A - 124 A - 125
Local Obligor Local Obligor Authority Local Obligor Authority LOAN LOAN	7/31/97 7/31/97 9/15/11 9/15/11 4/16/08 4/16/08 4/16/08	164,931,874 21,294,069 39,770,000 29,561,373 19,100,000 9,450,871 5,212,887	Clovis Unified School District - Retired Central Unified School District Central Valley Support Services Joint Powers Agency Fresno Unified School District Clovis Public Financing Authority Clovis Clovis	Fresno USD Qualified School Construction Bonds Series A, Qualified School Construction Bonds Clovis, Herndon & Hsg Clovis Herndon	A - 123 A - 124 A - 125
Local Obligor Local Obligor Authority Local Obligor Authority LOAN	7/31/97 7/31/97 9/15/11 9/15/11 4/16/08 4/16/08	164,931,874 21,294,069 39,770,000 29,561,373 19,100,000 9,450,871	Clovis Unified School District - Retired Central Unified School District Central Valley Support Services Joint Powers Agency Fresno Unified School District Clovis Public Financing Authority Clovis	Fresno USD Qualified School Construction Bonds Series A, Qualified School Construction Bonds Clovis, Herndon & Hsg Clovis	A - 123 A - 124 A - 125
Local Obligor Local Obligor Authority Local Obligor Authority LOAN LOAN	7/31/97 7/31/97 9/15/11 9/15/11 4/16/08 4/16/08 4/16/08 4/16/08	164,931,874 21,294,069 39,770,000 29,561,373 19,100,000 9,450,871 5,212,887	Clovis Unified School District - Retired Central Unified School District Central Valley Support Services Joint Powers Agency Fresno Unified School District Clovis Public Financing Authority Clovis Clovis Clovis	Fresno USD Qualified School Construction Bonds Series A, Qualified School Construction Bonds Clovis, Herndon & Hsg Clovis Herndon	A - 123 A - 124 A - 125 A - 126
Local Obligor Local Obligor Authority Local Obligor Authority LOAN LOAN	7/31/97 7/31/97 9/15/11 9/15/11 4/16/08 4/16/08 4/16/08	164,931,874 21,294,069 39,770,000 29,561,373 19,100,000 9,450,871 5,212,887	Clovis Unified School District - Retired Central Unified School District Central Valley Support Services Joint Powers Agency Fresno Unified School District Clovis Public Financing Authority Clovis Clovis	Fresno USD Qualified School Construction Bonds Series A, Qualified School Construction Bonds Clovis, Herndon & Hsg Clovis Herndon	A - 123 A - 124 A - 125
Local Obligor Local Obligor Authority Local Obligor Authority LOAN LOAN LOAN	7/31/97 7/31/97 9/15/11 9/15/11 4/16/08 4/16/08 4/16/08 4/16/08	164,931,874 21,294,069 39,770,000 29,561,373 19,100,000 9,450,871 5,212,887 4,436,242	Clovis Unified School District - Retired Central Unified School District Central Valley Support Services Joint Powers Agency Fresno Unified School District Clovis Public Financing Authority Clovis Clovis Clovis	Fresno USD Qualified School Construction Bonds Series A, Qualified School Construction Bonds Clovis, Herndon & Hsg Clovis Herndon	A - 123 A - 124 A - 125 A - 126
Local Obligor Local Obligor Authority Local Obligor Authority LOAN LOAN LOAN Authority Loal	7/31/97 7/31/97 9/15/11 9/15/11 4/16/08 4/16/08 4/16/08 4/16/08 8/18/10 3/23/00	164,931,874 21,294,069 39,770,000 29,561,373 19,100,000 9,450,871 5,212,887 4,436,242 4,435,000 318,606	Clovis Unified School District - Retired Central Unified School District Central Valley Support Services Joint Powers Agency Fresno Unified School District Clovis Public Financing Authority Clovis Clovis Clovis Fowler Public Financing Authority Fowler	Fresno USD Qualified School Construction Bonds Series A, Qualified School Construction Bonds Clovis, Herndon & Hsg Clovis Herndon Housing Consolidated ReAD No 1993-1	A - 123 A - 124 A - 125 A - 126 A - 127 A - 128
Local Obligor Local Obligor Authority Local Obligor Authority LOAN LOAN LOAN Authority Local Obligor Authority Local Obligor Local Obligor	7/31/97 7/31/97 9/15/11 9/15/11 4/16/08 4/16/08 4/16/08 4/16/08 8/18/10 3/23/00 3/23/00	164,931,874 21,294,069 39,770,000 29,561,373 19,100,000 9,450,871 5,212,887 4,436,242 4,435,000 318,606 1,948,209	Clovis Unified School District - Retired Central Unified School District Central Valley Support Services Joint Powers Agency Fresno Unified School District Clovis Public Financing Authority Clovis Clovis Clovis Fowler Public Financing Authority Fowler Fowler	Fresno USD Qualified School Construction Bonds Series A, Qualified School Construction Bonds Clovis, Herndon & Hsg Clovis Herndon Housing	A - 123 A - 124 A - 125 A - 126
Local Obligor Local Obligor Authority Local Obligor Authority LOAN LOAN LOAN Authority Local Obligor Local Obligor	7/31/97 7/31/97 9/15/11 9/15/11 4/16/08 4/16/08 4/16/08 4/16/08 8/18/10 3/23/00 3/23/00 9/8/10	164,931,874 21,294,069 39,770,000 29,561,373 19,100,000 9,450,871 5,212,887 4,436,242 4,435,000 318,606 1,948,209 692,000	Clovis Unified School District - Retired Central Unified School District Central Valley Support Services Joint Powers Agency Fresno Unified School District Clovis Public Financing Authority Clovis Clovis Clovis Fowler Public Financing Authority Fowler Fowler Fowler Redevelopment Agency - Failed to Report	Fresno USD Qualified School Construction Bonds Series A, Qualified School Construction Bonds Clovis, Herndon & Hsg Clovis Herndon Housing Consolidated ReAD No 1993-1 Consolidated ReAD No 1994-1	A - 123 A - 124 A - 125 A - 126 A - 127 A - 128
Local Obligor Local Obligor Authority Local Obligor Authority LOAN LOAN LOAN Authority Local Obligor Local Obligor Local Obligor Local Obligor	7/31/97 7/31/97 9/15/11 9/15/11 4/16/08 4/16/08 4/16/08 4/16/08 8/18/10 3/23/00 3/23/00 9/8/10 9/15/93	164,931,874 21,294,069 39,770,000 29,561,373 19,100,000 9,450,871 5,212,887 4,436,242 4,435,000 318,606 1,948,209 692,000 145,000	Clovis Unified School District - Retired Central Unified School District Central Valley Support Services Joint Powers Agency Fresno Unified School District Clovis Public Financing Authority Clovis Clovis Clovis Fowler Public Financing Authority Fowler Fowler Fowler Fowler Fowler Fowler Fedevelopment Agency - Failed to Report Fowler Redevelopment Agency - Failed to Report	Fresno USD Qualified School Construction Bonds Series A, Qualified School Construction Bonds Clovis, Herndon & Hsg Clovis Herndon Housing Consolidated ReAD No 1993-1 Consolidated ReAD No 1994-1 1993 Fowler Sr Center Sublease	A - 123 A - 124 A - 125 A - 126 A - 127 A - 128
Local Obligor Local Obligor Authority Local Obligor Authority LOAN LOAN LOAN Authority Local Obligor Local Obligor Local Obligor LOAN LOAN LOAN	7/31/97 7/31/97 9/15/11 9/15/11 4/16/08 4/16/08 4/16/08 4/16/08 8/18/10 3/23/00 3/23/00 9/8/10 9/15/93 9/8/10	164,931,874 21,294,069 39,770,000 29,561,373 19,100,000 9,450,871 5,212,887 4,436,242 4,435,000 318,606 1,948,209 692,000 145,000 105,000	Clovis Unified School District - Retired Central Unified School District Central Valley Support Services Joint Powers Agency Fresno Unified School District Clovis Public Financing Authority Clovis Clovis Clovis Fowler Public Financing Authority Fowler Fowler Fowler Fowler Fowler Fowler Redevelopment Agency - Failed to Report Fowler Redevelopment Agency - Failed to Report Fowler Redevelopment Agency - Failed to Report	Fresno USD Qualified School Construction Bonds Series A, Qualified School Construction Bonds Clovis, Herndon & Hsg Clovis Herndon Housing Consolidated ReAD No 1993-1 Consolidated ReAD No 1994-1 1993 Fowler Sr Center Sublease 1994 Fowler Public Imp Sublease	A - 123 A - 124 A - 125 A - 126 A - 127 A - 128
Local Obligor Local Obligor Authority Local Obligor Authority LOAN LOAN LOAN Authority Local Obligor Local Obligor Local Obligor Local Obligor	7/31/97 7/31/97 9/15/11 9/15/11 4/16/08 4/16/08 4/16/08 4/16/08 8/18/10 3/23/00 3/23/00 9/8/10 9/15/93	164,931,874 21,294,069 39,770,000 29,561,373 19,100,000 9,450,871 5,212,887 4,436,242 4,435,000 318,606 1,948,209 692,000 145,000	Clovis Unified School District - Retired Central Unified School District Central Valley Support Services Joint Powers Agency Fresno Unified School District Clovis Public Financing Authority Clovis Clovis Clovis Fowler Public Financing Authority Fowler Fowler Fowler Fowler Fowler Fowler Fedevelopment Agency - Failed to Report Fowler Redevelopment Agency - Failed to Report	Fresno USD Qualified School Construction Bonds Series A, Qualified School Construction Bonds Clovis, Herndon & Hsg Clovis Herndon Housing Consolidated ReAD No 1993-1 Consolidated ReAD No 1994-1 1993 Fowler Sr Center Sublease	A - 123 A - 124 A - 125 A - 126 A - 127 A - 128
Local Obligor Local Obligor Authority Local Obligor Authority LOAN LOAN LOAN Authority Local Obligor Local Obligor Local Obligor LOAN LOAN LOAN	7/31/97 7/31/97 9/15/11 9/15/11 4/16/08 4/16/08 4/16/08 4/16/08 8/18/10 3/23/00 3/23/00 9/8/10 9/15/93 9/8/10	164,931,874 21,294,069 39,770,000 29,561,373 19,100,000 9,450,871 5,212,887 4,436,242 4,435,000 318,606 1,948,209 692,000 145,000 105,000	Clovis Unified School District - Retired Central Unified School District Central Valley Support Services Joint Powers Agency Fresno Unified School District Clovis Public Financing Authority Clovis Clovis Clovis Fowler Public Financing Authority Fowler Fowler Fowler Fowler Fowler Fowler Redevelopment Agency - Failed to Report Fowler Redevelopment Agency - Failed to Report Fowler Redevelopment Agency - Failed to Report	Fresno USD Qualified School Construction Bonds Series A, Qualified School Construction Bonds Clovis, Herndon & Hsg Clovis Herndon Housing Consolidated ReAD No 1993-1 Consolidated ReAD No 1994-1 1993 Fowler Sr Center Sublease 1994 Fowler Public Imp Sublease	A - 123 A - 124 A - 125 A - 126 A - 127 A - 128
Local Obligor Local Obligor Authority Local Obligor Authority LOAN LOAN LOAN Authority Local Obligor Local Obligor LOAN LOAN LOAN LOAN LOAN LOAN LOAN	7/31/97 7/31/97 9/15/11 9/15/11 4/16/08 4/16/08 4/16/08 4/16/08 8/18/10 3/23/00 3/23/00 9/8/10 9/15/93 9/8/10 9/8/10	164,931,874 21,294,069 39,770,000 29,561,373 19,100,000 9,450,871 5,212,887 4,436,242 4,435,000 318,606 1,948,209 692,000 145,000 105,000 325,000	Clovis Unified School District - Retired Central Unified School District Central Valley Support Services Joint Powers Agency Fresno Unified School District Clovis Public Financing Authority Clovis Clovis Clovis Fowler Public Financing Authority Fowler Fowler Fowler Fowler Fowler Redevelopment Agency - Failed to Report	Fresno USD Qualified School Construction Bonds Series A, Qualified School Construction Bonds Clovis, Herndon & Hsg Clovis Herndon Housing Consolidated ReAD No 1993-1 Consolidated ReAD No 1994-1 1993 Fowler Sr Center Sublease 1994 Fowler Public Imp Sublease 1994 Wtr Oblig	A - 123 A - 124 A - 125 A - 126 A - 127 A - 128
Local Obligor Local Obligor Authority Local Obligor Authority LOAN LOAN LOAN Authority Local Obligor Local Obligor LOAN LOAN LOAN LOAN LOAN LOAN LOAN	7/31/97 7/31/97 9/15/11 9/15/11 4/16/08 4/16/08 4/16/08 4/16/08 8/18/10 3/23/00 3/23/00 9/8/10 9/15/93 9/8/10 9/8/10	164,931,874 21,294,069 39,770,000 29,561,373 19,100,000 9,450,871 5,212,887 4,436,242 4,435,000 318,606 1,948,209 692,000 145,000 105,000 325,000	Clovis Unified School District - Retired Central Unified School District Central Valley Support Services Joint Powers Agency Fresno Unified School District Clovis Public Financing Authority Clovis Clovis Clovis Fowler Public Financing Authority Fowler Fowler Fowler Fowler Fowler Redevelopment Agency - Failed to Report	Fresno USD Qualified School Construction Bonds Series A, Qualified School Construction Bonds Clovis, Herndon & Hsg Clovis Herndon Housing Consolidated ReAD No 1993-1 Consolidated ReAD No 1994-1 1993 Fowler Sr Center Sublease 1994 Fowler Public Imp Sublease 1994 Wtr Oblig	A - 123 A - 124 A - 125 A - 126 A - 127 A - 128
Local Obligor Local Obligor Authority Local Obligor Authority LOAN LOAN LOAN Authority Local Obligor Local Obligor Local Obligor LOAN LOAN LOAN LOAN LOAN	7/31/97 7/31/97 7/31/97 9/15/11 9/15/11 4/16/08 4/16/08 4/16/08 4/16/08 8/18/10 3/23/00 3/23/00 9/8/10 9/15/93 9/8/10 9/8/10 9/8/10 9/8/10	164,931,874 21,294,069 39,770,000 29,561,373 19,100,000 9,450,871 5,212,887 4,436,242 4,435,000 318,606 1,948,209 692,000 145,000 105,000 325,000 845,000	Clovis Unified School District - Retired Central Unified School District Central Valley Support Services Joint Powers Agency Fresno Unified School District Clovis Public Financing Authority Clovis Clovis Clovis Fowler Public Financing Authority Fowler Fowler Fowler Fowler Redevelopment Agency - Failed to Report	Fresno USD Qualified School Construction Bonds Series A, Qualified School Construction Bonds Clovis, Herndon & Hsg Clovis Herndon Housing Consolidated ReAD No 1993-1 Consolidated ReAD No 1994-1 1993 Fowler Sr Center Sublease 1994 Fowler Public Imp Sublease 1994 Wtr Oblig Merced Street Imp	A - 123 A - 124 A - 125 A - 126 A - 127 A - 128 A - 129
Local Obligor Local Obligor Authority Local Obligor Authority LOAN LOAN LOAN Authority Local Obligor Local Obligor LoAN LOAN LOAN LOAN LOAN LOAN LOAN LOAN LO	7/31/97 7/31/97 9/15/11 9/15/11 4/16/08 4/16/08 4/16/08 4/16/08 8/18/10 3/23/00 3/23/00 9/8/10 9/15/93 9/8/10 9/8/10 9/8/10	164,931,874 21,294,069 39,770,000 29,561,373 19,100,000 9,450,871 5,212,887 4,436,242 4,435,000 318,606 1,948,209 692,000 145,000 325,000 845,000	Clovis Unified School District - Retired Central Unified School District Central Valley Support Services Joint Powers Agency Fresno Unified School District Clovis Public Financing Authority Clovis Clovis Clovis Fowler Public Financing Authority Fowler Fowler Fowler Fowler Fowler Fowler Redevelopment Agency - Failed to Report	Fresno USD Qualified School Construction Bonds Series A, Qualified School Construction Bonds Clovis, Herndon & Hsg Clovis Herndon Housing Consolidated ReAD No 1993-1 Consolidated ReAD No 1994-1 1993 Fowler Sr Center Sublease 1994 Fowler Public Imp Sublease 1994 Wtr Oblig Merced Street Imp	A - 123 A - 124 A - 125 A - 126 A - 127 A - 128
Local Obligor Local Obligor Authority Local Obligor Authority LOAN LOAN LOAN Authority Local Obligor Local Obligor Local Obligor LOAN LOAN LOAN LOAN LOAN	7/31/97 7/31/97 7/31/97 9/15/11 9/15/11 4/16/08 4/16/08 4/16/08 4/16/08 8/18/10 3/23/00 3/23/00 9/8/10 9/15/93 9/8/10 9/8/10 9/8/10 9/8/10	164,931,874 21,294,069 39,770,000 29,561,373 19,100,000 9,450,871 5,212,887 4,436,242 4,435,000 318,606 1,948,209 692,000 145,000 105,000 325,000 845,000	Clovis Unified School District - Retired Central Unified School District Central Valley Support Services Joint Powers Agency Fresno Unified School District Clovis Public Financing Authority Clovis Clovis Clovis Fowler Public Financing Authority Fowler Fowler Fowler Fowler Redevelopment Agency - Failed to Report	Fresno USD Qualified School Construction Bonds Series A, Qualified School Construction Bonds Clovis, Herndon & Hsg Clovis Herndon Housing Consolidated ReAD No 1993-1 Consolidated ReAD No 1994-1 1993 Fowler Sr Center Sublease 1994 Fowler Public Imp Sublease 1994 Wtr Oblig Merced Street Imp	A - 123 A - 124 A - 125 A - 126 A - 127 A - 128 A - 129
Local Obligor Local Obligor Authority Local Obligor Authority LOAN LOAN LOAN Authority Local Obligor Local Obligor LOAN LOAN LOAN LOAN LOAN LOAN Authority LOAN LOAN LOAN LOAN LOAN	7/31/97 7/31/97 7/31/97 9/15/11 9/15/11 4/16/08 4/16/08 4/16/08 8/18/10 3/23/00 3/23/00 9/8/10 9/15/93 9/8/10 9/8/10 9/8/10 9/8/10 3/2/01 3/1/01	164,931,874 21,294,069 39,770,000 29,561,373 19,100,000 9,450,871 5,212,887 4,436,242 4,435,000 318,606 1,948,209 692,000 145,000 325,000 845,000 10,000,000	Clovis Unified School District - Retired Central Unified School District Central Valley Support Services Joint Powers Agency Fresno Unified School District Clovis Public Financing Authority Clovis Clovis Clovis Fowler Public Financing Authority Fowler Fowler Redevelopment Agency - Failed to Report	Fresno USD Qualified School Construction Bonds Series A, Qualified School Construction Bonds Clovis, Herndon & Hsg Clovis Herndon Housing Consolidated ReAD No 1993-1 Consolidated ReAD No 1994-1 1993 Fowler Sr Center Sublease 1994 Fowler Public Imp Sublease 1994 Wtr Oblig Merced Street Imp Merger No 2 Merger No 2 Merger No 2	A - 123 A - 124 A - 125 A - 126 A - 127 A - 128 A - 129
Local Obligor Local Obligor Authority Local Obligor Authority LOAN LOAN LOAN Authority Local Obligor Local Obligor LoAN LOAN LOAN LOAN LOAN LOAN LOAN LOAN LO	7/31/97 7/31/97 9/15/11 9/15/11 4/16/08 4/16/08 4/16/08 4/16/08 8/18/10 3/23/00 3/23/00 9/8/10 9/15/93 9/8/10 9/8/10 9/8/10	164,931,874 21,294,069 39,770,000 29,561,373 19,100,000 9,450,871 5,212,887 4,436,242 4,435,000 318,606 1,948,209 692,000 145,000 105,000 325,000 845,000 10,000,000 10,000,000	Clovis Unified School District - Retired Central Unified School District Central Valley Support Services Joint Powers Agency Fresno Unified School District Clovis Public Financing Authority Clovis Clovis Clovis Fowler Public Financing Authority Fowler Fowler Fowler Fowler Fowler Fowler Redevelopment Agency - Failed to Report	Fresno USD Qualified School Construction Bonds Series A, Qualified School Construction Bonds Clovis, Herndon & Hsg Clovis Herndon Housing Consolidated ReAD No 1993-1 Consolidated ReAD No 1994-1 1993 Fowler Sr Center Sublease 1994 Fowler Public Imp Sublease 1994 Wtr Oblig Merced Street Imp	A - 123 A - 124 A - 125 A - 126 A - 127 A - 128 A - 129
Local Obligor Local Obligor Authority Local Obligor Authority LOAN LOAN LOAN Authority Local Obligor Local Obligor LOAN LOAN LOAN LOAN LOAN LOAN Authority LOAN LOAN LOAN LOAN LOAN	7/31/97 7/31/97 7/31/97 9/15/11 9/15/11 4/16/08 4/16/08 4/16/08 8/18/10 3/23/00 3/23/00 9/8/10 9/15/93 9/8/10 9/8/10 9/8/10 9/8/10 3/2/01 3/1/01	164,931,874 21,294,069 39,770,000 29,561,373 19,100,000 9,450,871 5,212,887 4,436,242 4,435,000 318,606 1,948,209 692,000 145,000 325,000 845,000 10,000,000	Clovis Unified School District - Retired Central Unified School District Central Valley Support Services Joint Powers Agency Fresno Unified School District Clovis Public Financing Authority Clovis Clovis Clovis Fowler Public Financing Authority Fowler Fowler Redevelopment Agency - Failed to Report	Fresno USD Qualified School Construction Bonds Series A, Qualified School Construction Bonds Clovis, Herndon & Hsg Clovis Herndon Housing Consolidated ReAD No 1993-1 Consolidated ReAD No 1994-1 1993 Fowler Sr Center Sublease 1994 Fowler Public Imp Sublease 1994 Wtr Oblig Merced Street Imp Merger No 2 Merger No 2 Merger No 2	A - 123 A - 124 A - 125 A - 126 A - 127 A - 128 A - 129
Local Obligor Local Obligor Authority Local Obligor Authority LOAN LOAN LOAN Authority Local Obligor Local Obligor LOAN LOAN LOAN LOAN LOAN LOAN LOAN LOAN	7/31/97 7/31/97 7/31/97 9/15/11 9/15/11 4/16/08 4/16/08 4/16/08 4/16/08 8/18/10 3/23/00 3/23/00 9/8/10 9/8/10 9/8/10 9/8/10 3/2/01 3/1/01	164,931,874 21,294,069 39,770,000 29,561,373 19,100,000 9,450,871 5,212,887 4,436,242 4,435,000 318,606 1,948,209 692,000 145,000 105,000 325,000 845,000 10,000,000 10,000,000	Clovis Unified School District - Retired Central Unified School District Central Valley Support Services Joint Powers Agency Fresno Unified School District Clovis Public Financing Authority Clovis Clovis Clovis Clovis Fowler Public Financing Authority Fowler Fowler Redevelopment Agency - Failed to Report	Fresno USD Qualified School Construction Bonds Series A, Qualified School Construction Bonds Clovis, Herndon & Hsg Clovis Herndon Housing Consolidated ReAD No 1993-1 Consolidated ReAD No 1994-1 1993 Fowler Sr Center Sublease 1994 Fowler Public Imp Sublease 1994 Wtr Oblig Merced Street Imp Merger No 2 Merger No 2 Series B	A - 123 A - 124 A - 125 A - 126 A - 127 A - 128 A - 129

Humboldt						
	Authority	9/29/03	15,250,000	Eureka Public Financing Authority	Phase I & II, & Tomorrow	A - 131
	LOAN	9/29/03	15,250,000	Eureka Redevelopment Agency	Merged Area	
	Authority	10/16/07	17,500,000	Fortuna Public Financing Authority		A - 132
	LOAN	10/16/07	4,220,000	Fortuna	Facilities Lease	A 102
	LOAN	10/16/07	13,280,000	Fortuna Redevelopment Agency	Tabilido Eddo	
			,,	,		
Imperial						
	Authority	6/20/07	9,580,000	Calexico School Financing Authority		A - 133
	Local Obligor	6/20/07	9,069,266	Calexico Unified School District		A - 134
	Authority	4/27/11	11,095,000	El Centro Financing Authority		A - 135
	Local Obligor	4/6/11	11,095,000	El Centro Redevelopment Agency	Series C	A - 136
Vings						
Kings	Authority	4/11/07	9,315,000	Reef-Sunset School Financing Authority		A - 137
	Local Obligor	4/11/07	8,876,536	Reef-Sunset Unified School District		A - 138
	Local Obligor	4/11/01	0,070,000	Neer Guilder Griffing Gerioor Bistriot		A 100
Lake						
	Authority	10/5/06	14,120,000	Clearlake Public Financing Authority	Highlands Park Community Dev Series A	A - 139
	Authority	10/5/06	3,735,000	Clearlake Public Financing Authority	Highlands Park Community Dev Series B	A - 140
	LOAN	10/5/06	12,835,000	Successor Agency to the Clearlake Agency		
	LOAN	10/5/06	1,285,000	Successor Agency to the Clearlake Agency		
	LOAN	10/5/06	3,735,000	Clearlake Redevelopment Agency		
Los Angeles	A 41	0/00/05	4 775 000	Bull Continue Fire and a Audio M	N: 40 0	
	Authority LOAN	6/22/05	4,775,000	Bell Gardens Financing Authority Bell Gardens Community Development	No 1 & Central City	A - 141
	LOAN	6/22/05 6/22/05	1,750,000 3,025,000	Bell Gardens Community Development	CDC No 1 CDC Central City	
	LOAN	6/22/05	3,025,000	Bell Gardens Community Development	CDC Central City	
	Authority	9/19/02	14,000,000	Burbank Public Financing Authority	West Olive Series A	A - 142
	LOAN	9/19/02	14,000,000	Burbank Redevelopment Agency	West Olive	
	Authority	1/29/03	87,265,000	Burbank Public Financing Authority	Golden State Series A	A - 143
	Local Obligor	2/11/03	31,930,000	Burbank Redevelopment Agency	Golden State Series A	A - 144
	Authority	1/29/03	5,235,000	Burbank Public Financing Authority	S San Fernando Series B	A - 145
	Local Obligor	2/11/03	5,235,000	Burbank Redevelopment Agency	South San Fernando	A - 146
	Authority	10/25/06	32,955,000	Carson Public Financing Authority	Dominguez Technology Ctr W Ser A & Sub Ser B	A - 147
	Local Obligor	10/25/06	29,645,000	Carson	Dominguez Technology Ctr W ReAD No 2001-1	A - 148
	Local Obligor	10/23/00	29,043,000	Carson	Domingdez Technology Off W NeAD No 2001-1	A - 140
	Authority	9/25/02	96,260,000	Cerritos Public Financing Authority	Series A	A - 149
	LOAN	9/25/02	31,550,000	Cerritos Redevelopment Agency	Los Cerritos	
	LOAN	9/25/02	64,710,000	Cerritos Redevelopment Agency	Los Coyotes Area	
	Authority	9/25/02	19,775,000	Cerritos Public Financing Authority	Sub Series B	A - 150
	LOAN	9/25/02	7,550,000	Cerritos Redevelopment Agency	Los Cerritos	
	LOAN	9/25/02	12,255,000	Cerritos Redevelopment Agency	Los Coyotes Area	
	A 41	444000		Output Library	0	
	Authority	11/19/03	33,260,000	Commerce Joint Powers Financing Authority	Series A	A - 151
	Authority	11/19/03 11/19/03	9,955,000	Commerce Joint Powers Financing Authority Commerce Joint Powers Financing Authority	Series C Series B	A - 152 A - 153
	Authority Local Obligor	11/19/03	9,310,000 4,865,000	Commerce Community Development Commission	No 4 Series A-H	A - 153 A - 154
	Local Obligor	11/19/03	7,325,000	Commerce Community Development Commission Commerce Community Development Commission	No 4 Series A-F	A - 154 A - 155
	Local Obligor	11/19/03	14,135,000	Commerce Community Development Commission	No 4 Series A-1	A - 156
	Local Obligor	11/19/03	9,220,000	Commerce Community Development Commission	No 1 Sub Series A-1	A - 157
	Local Obligor	11/19/03	2,635,000	Commerce Community Development Commission	No 1 Sub Series A-H	A - 158
	Local Obligor	11/19/03	9,905,000	Commerce Community Development Commission	Merged Series A-1	A - 159
	Local Obligor	11/19/03	2,455,000	Commerce Community Development Commission	Merged Series A-H	A - 160
	Local Obligor	11/19/03	1,985,000	Commerce Community Development Commission	Merged Series A-E	A - 161
	Authority	10/3/07	64,805,000	Commerce Joint Powers Financing Authority	No 1 Series A	A - 162

CAL	STATUS REPORT					
	Authority	10/3/07	7,500,000	Commerce Joint Powers Financing Authority - Final Report	No 1 Series B	A - 163
	Local Obligor	10/3/07	58,885,000	Commerce Community Development Commission	No 1 Series A	A - 164
	Local Obligor	10/3/07	7,500,000	Commerce Community Development Commission - Final Report	No 1 Series B	A - 165
	Authority	2/12/02	10,262,262	Covina Public Financing Authority	Revitalization No 1	A - 166
	LOAN	2/12/02	10,262,262	Covina Redevelopment Agency	Area No 1	
	Authority	11/4/05	38,230,000	Culver City School Facilities Financing Authority		A - 167
	Local Obligor	11/4/05	37,795,000	Culver City Unified School District		A - 168
	Authority	4/4/07	21,030,000	Downey School Facilities Financing Authority	Downey USD	A - 169
	Local Obligor	4/4/07	20,825,000	Downey Unified School District		A - 170
	Authority	5/9/07	16,905,000	East Whittier City School Facilities Financing Authority - Failed to Report	GO Bond Program	
	Local Obligor	5/9/07	16,960,000	East Whittier City School District - Failed to Report		
	Authority	7/3/07	26,875,000	El Monte Public Financing Authority		A - 171
	Authority	7/3/07	3,215,000	El Monte Public Financing Authority		A - 172
	LOAN	7/3/07	10,800,000	El Monte Community Redevelopment Agency	Downtown	
	LOAN	7/3/07	2,590,000	El Monte Community Redevelopment Agency	El Monte Center Amendment No 1	
	LOAN	7/3/07	5,885,000	El Monte Community Redevelopment Agency	El Monte Center	
	LOAN	7/3/07	7,600,000	El Monte Community Redevelopment Agency	Housing	
	LOAN	7/3/07	1,300,000	El Monte Community Redevelopment Agency	Downtown	
	LOAN	7/3/07	645,000	El Monte Community Redevelopment Agency	El Monte Center	
	LOAN	7/3/07	335,000	El Monte Community Redevelopment Agency	El Monte Center Amendment No 1	
	LOAN	7/3/07	935,000	El Monte Community Redevelopment Agency	Housing	
	LOAN	173/01	933,000	Li Worke Community Redevelopment Agency	rousing	
	Authority	9/24/03	11,255,000	Glendora Public Financing Authority	No One Series A	A - 173
	LOAN	10/9/03	11,255,000	Glendora Unified School District	No One	
	Authority	9/24/03	4,815,000	Glendora Public Financing Authority	No One Series B	A - 174
	LOAN	10/9/03	4,815,000	Glendora Unified School District	No One	
	Authority	9/19/07	55,485,000	Hacienda La Puente Unified School District Facilities Financing Authority		A - 175
	Local Obligor	9/19/07	55,428,805	Hacienda-La Puente Unified School District		A - 176
	Authority	4/29/04	34,530,000	Hawaiian Gardens Public Financing Authority	No 1	A - 177
	Local Obligor	4/29/04	31,170,000	Hawaiian Gardens Redevelopment Agency	No 1 Series A	A - 178
	Local Obligor	4/29/04	3,360,000	Hawaiian Gardens Redevelopment Agency	No 1 Series B	A - 179
	Authority	1/26/07	57,645,000	Inglewood Unified School District School Fac FA - Failed to Report		
	Local Obligor	1/26/07	57,645,000	Inglewood Unified School District - Failed to Report	Measure K	
	Authority	12/30/97	3,740,000	Lancaster Financing Authority	Sr Lien Series A	A - 180
	-	12/30/97	2,643,890	Lancaster Financing Authority	Jr Lien Series B	A - 181
	-	12/30/97	360,000	Lancaster CFD No 89-1	E Lancaster Water Storage Tank	A - 182
	Local Obligor	4/17/90	4,895,000	Lancaster CFD No 89-1 - Failed to Report	E Lancaster Water Storage Tank	A 102
	Authority	5/14/03	40,595,000	Lancaster Financing Authority	Lancaster Residential, Amargosa, & Projects No 5 & 6	A - 183
	LOAN	5/14/03	5,267,059	Lancaster Redevelopment Agency	Amargosa	
	LOAN	5/14/03	16,895,000	Lancaster Redevelopment Agency	No 5	
	LOAN	5/14/03	14,425,000	Lancaster Redevelopment Agency	No 6	
	LOAN	5/14/03	6,350,000	Lancaster Redevelopment Agency	Residential	
	Authority	12/12/03	16,560,000	Lancaster Financing Authority	Lancaster Residential, Amargosa & Nos 5 & 6	A - 184
	-	12/12/03	10,305,000	Lancaster Redevelopment Agency	Amargosa	
		12/12/03	1,625,000	Lancaster Redevelopment Agency	No 5	
		12/12/03	2,825,000	Lancaster Redevelopment Agency	No 6	
		12/12/03	1,805,000	Lancaster Redevelopment Agency	Residential	
	Authority	9/9/04	7,830,000	Lancaster Financing Authority	School Districts Nos 5 & 6	A - 185
	addionty	313104	1,030,000	Languages : manoing Additionary	Control Production 1900 J & V	A - 103

SCAL	STATUS REPORT					
	LOAN	9/10/04	2,125,000	Lancaster Redevelopment Agency	No 5	
	LOAN	9/11/04	5,705,000	Lancaster Redevelopment Agency	No 6	
	Authority	11/9/04	11,005,000	Lancaster Financing Authority	Residential, Amargosa & Nos 5 & 6	A - 186
	LOAN	11/9/04	2,440,000	Lancaster Redevelopment Agency	Amargosa	
	LOAN	11/9/04	3,895,000	Lancaster Redevelopment Agency	No 5	
	LOAN	11/9/04	3,595,000	Lancaster Redevelopment Agency	No 6	
	LOAN	11/9/04	1,075,000	Lancaster Redevelopment Agency	Residential	
	Authority	11/8/06	13,655,000	Lancaster Financing Authority	Antelope Vly Un HSD, Lancaster SD, Eastside & Westside Un SD (No 5 & 6)	A - 187
	LOAN	11/8/06	4,895,000	Lancaster Redevelopment Agency	No 5	
	LOAN	11/8/06	8,760,000	Lancaster Redevelopment Agency	No 6	
	Authority	12/7/06	25,660,000	Lancaster Financing Authority	Residential, Fox Field, Amargosa, No 5 & 6 Areas	A - 188
	LOAN	12/7/06	5,080,000	Lancaster Redevelopment Agency	Amargosa	
	LOAN	12/7/06	2,505,000	Lancaster Redevelopment Agency	Fox Field	
	LOAN	12/7/06	4,320,000	Lancaster Redevelopment Agency	No 5	
	LOAN	12/7/06	13,450,000	Lancaster Redevelopment Agency	No 6	
	LOAN	12/7/06	305,000	Lancaster Redevelopment Agency	Residential	
	207.11	121700	000,000	Zanodoli Nodo opinom i goroj	1. Colorida	
	Authority	1/17/02	7,820,000	Long Beach Bond Finance Authority	ADs No 92-1, 90-2 & CFD No 2 Series A	A - 189
	Local Obligor	1/17/02	1,150,000	Long Beach CFD No 2 - Retired	W Long Beach Bus Pks	
	Local Obligor	1/17/02	4,965,000	Long Beach - Retired	Airport Area AD No 90-2	
	Local Obligor	1/17/02	1,705,000	Long Beach	Cherry Ave AD No 92-1	A - 190
	Authority	6/19/02	77,715,000	Long Beach Bond Finance Authority	Downtown, N Long Beach, Poly High & W Beach	A - 191
	Authority			•		
	Authority	1/10/06	35,045,000	Long Beach Bond Finance Authority	Downtown & N Long Beach Series C	A - 192
	Local Obligor	6/19/02	26,820,000	Long Beach Redevelopment Agency	Downtown	A - 193
	Local Obligor	6/19/02	40,290,000	Long Beach Redevelopment Agency	N Long Beach	A - 195
	Local Obligor	6/19/02	1,710,000	Long Beach Redevelopment Agency	Poly High	A - 196
	Local Obligor	6/19/02	8,895,000	Long Beach Redevelopment Agency	W Beach	A - 197
	Authority	11/13/02	47,780,000	Long Beach Bond Finance Authority	Downtown & W Long Beach Industrial Series B	A - 198
	Local Obligor	11/1/02	21,860,000	Long Beach Redevelopment Agency	W Long Beach Industrial	A - 199
	Local Obligor	11/1/02	25,920,000	Long Beach Redevelopment Agency	Downtown	A - 200
	Authority	2/9/05	77,447,306	Long Beach Bond Finance Authority	Hsg, Gas Utility Series A-1 & A-2	A - 201
	Authority	2/9/05	114,985,000	Long Beach Bond Finance Authority	Hsg, Gas Utility Series B CIB	A - 202
	Local Obligor	2/9/05	7,675,000	Long Beach	Gas Utility	A - 203
	Local Obligor	2/9/05	22,690,000	Long Beach Redevelopment Agency	Central CIBs	A - 204
	Local Obligor	2/9/05	39,000,000	Long Beach Redevelopment Agency	North	A - 205
	Local Obligor	2/9/05	2,557,753	Long Beach Redevelopment Agency	Poly High	A - 206
	Local Obligor	2/9/05	839,553	Long Beach Redevelopment Agency	W Beach	A - 207
	Local Obligor	2/9/05	4,685,000	Long Beach Redevelopment Agency	Los Altos	A - 208
	Local Obligor	2/9/05	55,665,000	Long Beach Redevelopment Agency	Series B	A - 209
	Local Obligor	2/9/05	34,240,000	Long Beach Redevelopment Agency - Failed to Report	Central	A 200
	Local Obligor	2/9/05	25,080,000	Long Beach Redevelopment Agency - Failed to Report	North	
		0/00/00	4.500.000	1	Providence Blocker	
	Authority Authority	8/26/03 8/26/03	4,500,000 22,615,000	Los Angeles Community RDA Community RDA FA - Failed to Report Los Angeles Community RDA Community RDA FA - Failed to Report	Reseda/Canoga Pk Series J Council Dist 9, Pacoima/Panorama City, Reseda/Canoga Pk, Laurel Canyon & E	
	LOAN	8/26/03	2,760,000	Los Angeles Community Redevelopment Agency - Failed to Report	Hollywood/Beverly-Normandie Series J & K Laurel Canyon	
	LOAN	8/26/03	1,885,000	Los Angeles Community Redevelopment Agency - Failed to Report	E Hollywood/Beverly-Normandie	
	LOAN	8/26/03	5,500,000	Los Angeles Community Redevelopment Agency - Failed to Report	Council District #9	
	LOAN	8/26/03	1,885,000	Los Angeles Community Redevelopment Agency - Failed to Report		
	LOAN	8/26/03	8,205,000	Los Angeles Community Redevelopment Agency - Failed to Report	Reseda/Canoga Pk	
	LOAN	8/26/03	4,265,000	Los Angeles Community Redevelopment Agency - Failed to Report	Pacoima/Panorama City	
	LOAN	8/26/03	4,500,000	Los Angeles Community Redevelopment Agency - Failed to Report	Reseda/Canoga Park	
			,,0	5 y y y y 	······································	
	Authority	4/22/04	181,510,000	Los Angeles Community RDA Community RDA FA	Bunker Hill Series A	A - 210
	Local Obligor	4/22/04	30,995,000	Los Angeles Community Redevelopment Agency	Bunker Hill Sub Series L	A - 211
	LOAN	4/22/04	181,510,000	Los Angeles Community Redevelopment Agency - Failed to Report		
	Authority	4/22/04	87,550,000	Los Angeles Community RDA Community RDA FA	Bunker Hill Series B	A - 212
	Local Obligor	4/22/04	56,885,000	Los Angeles Community Redevelopment Agency - Failed to Report	Bunker Hill Series K	

CAL	STATUS REPORT					
	LOAN	4/22/04	87,550,000	Los Angeles Community Redevelopment Agency - Failed to Report	Bunker Hill	
	Authority	6/28/06	32,000,000	Los Angeles Community RDA Community RDA FA	Reseda/Canoga Pk, E Hollywood/Beverly Normandie & Pacoima/Panorama City Ser L	A - 213
	-			· · ·		A 2.0
	LOAN	6/28/06	8,000,000	Los Angeles Community Redevelopment Agency - Failed to Report	Pacoima/Panorama City	
	LOAN	6/28/06	8,000,000	Los Angeles Community Redevelopment Agency - Failed to Report	Hollywood/Beverly Normandie	
	LOAN	6/28/06	16,000,000	Los Angeles Community Redevelopment Agency - Failed to Report	Reseda/Canoga Pk	
	Authority	6/28/06	8,000,000	Los Angeles Community RDA Community RDA FA	Pacoima/Panorama City Series N	A - 214
	LOAN	6/28/06	8,000,000	Los Angeles Community Redevelopment Agency - Failed to Report	Pacoima/Panorama City	
	Authority	6/15/06	34,500,000	Los Angeles Community RDA Community RDA FA	Wilshire Ctr/Koreatown, Westlake, Pacific Corridor & Western/Slauson Recovery Series M	A - 215
	Local Obligor	6/15/06	11,000,000	Los Angeles Community Redevelopment Agency - Failed to Report	Westlake Recovery	
	Local Obligor	6/15/06	16,000,000	Los Angeles Community Redevelopment Agency - Failed to Report	Wilshire Ctr/Koreatown Recovery	
	Local Obligor	6/15/06	2,500,000	Los Angeles Community Redevelopment Agency - Failed to Report	Western/Slauson Recovery	
	Local Obligor	6/15/06	5,000,000	Los Angeles Community Redevelopment Agency - Failed to Report	Pacific Corridor	
	Loodi Obligor	0/10/00	0,000,000	200 / Higgies Community (Code velopine) it / geney - Landa to (Copent	Tuoline Corridor	
	Authority	6/19/07	8,000,000	Los Angeles Community RDA Community RDA FA	Broadway/Manchester, Crenshaw/Slauson, Laurel Canyon & Watts Areas	A - 216
	LOAN	6/28/07	2,000,000	Los Angeles Community Redevelopment Agency - Failed to Report	Laurel Canyon Commercial Corridor Earthquake Disaster Assistance	
	LOAN	6/28/07	1,500,000	Los Angeles Community Redevelopment Agency - Failed to Report	Watts No 1	
	LOAN	6/28/07	3,000,000	Los Angeles Community Redevelopment Agency - Failed to Report	Crenshaw/Slauson	
	LOAN	6/28/07	1,500,000	Los Angeles Community Redevelopment Agency - Failed to Report	Broadway/Manchester	
	Authority	6/20/08	14,250,000	Los Angeles Community RDA Community RDA FA	Mid-City Recovery, Pico Union No 2 & Vermont/Manchester Recovery Series P	A - 217
				, ,		A - 217
	LOAN	6/26/08	6,500,000	Los Angeles Community Redevelopment Agency - Failed to Report	Mid-City Recovery RD	
	LOAN	6/26/08	5,500,000	Los Angeles Community Redevelopment Agency - Failed to Report	Pico Union RD No 2	
	LOAN	6/26/08	2,250,000	Los Angeles Community Redevelopment Agency - Failed to Report	Vermont/Manchester Recovery	
	Authority	6/28/02	9,765,000	Los Angeles Community RDA Financing Authority	Crenshaw/Slauson, Mid-City, Vermont/Manchester & Watts Corridor Recovery Series H	A - 218
	LOAN	6/28/02	1,135,000	Crenshaw/Slauson Recovery Rd		
	LOAN	6/28/02	6,500,000	Mid-City Recovery Rd		
	LOAN	6/28/02	1,130,000	Vermont/Manchester Recovery Rd		
	LOAN	6/28/02	1,000,000	Watts Corridors Recovery Rd		
	Authority	6/4/03	14,890,000	Los Angeles Community RDA Financing Authority	Normandie/5, Pico Union 1 & 2 Series I	A - 219
	LOAN	6/4/03	4,330,000	Los Angeles Community Redevelopment Agency - Failed to Report	Normandie 5	
	LOAN	6/4/03	3,250,000	Los Angeles Community Redevelopment Agency - Failed to Report	Pico Union 1	
	LOAN	6/4/03	7,310,000	Los Angeles Community Redevelopment Agency - Failed to Report	Pico Union 2	
	Authority	11/21/96	21,095,000	Los Angeles County Public Works Financing Authority	1996 Sr Lien Series A	A - 220
		11/21/96	3,795,000	Los Angeles County Public Works Financing Authority	1996 Jr Lien Series B	A - 221
		11/21/96	10,265,000	Los Angeles County	Co Imp No 2656M Harbor Blvd-Rowland Hght	A - 222
	Local Obligor	11/21/96	14,180,000	Los Angeles County CFD No 2	Rowland Heights	A - 223
	Loodi Obligor	11/21/00	14,100,000	200 / Highes County of D No 2	Nowaria Holgita	A 220
	Authority	10/7/99	1,310,000	Lynwood Public Financing Authority	Alameda	A - 224
	LOAN	10/7/99	1,310,000	Lynwood Redevelopment Agency		
	Authority	40/7/00	40 225 000	Lympood Bublic Financing Authority	Area A Series A	A 225
	Authority LOAN	10/7/99 10/7/99	10,235,000 10,235,000	Lynwood Public Financing Authority Lynwood Redevelopment Agency	Alea A Series A	A - 225
	207.11	10/1/00	10,200,000	Zymood Nodorolopmani rigoney		
	Authority	10/7/99	3,425,000	Lynwood Public Financing Authority	Area A Series B	A - 226
	LOAN	10/7/99	3,425,000	Lynwood Redevelopment Agency		
	Authority	10/20/03	9,135,000	Maywood Public Financing Authority - Failed to Report	Merged	
	LOAN	10/20/03	9,135,000	Maywood Redevelopment Agency - Failed to Report		
	Authority	9/24/98	11,610,000	Monterey Park PFA - Failed to Report	Merged	
	LOAN	9/24/98	11,610,000	Monterey - Failed to Report		
				·		
	Authority	10/17/00	4,615,000	Pasadena Public Financing Authority	Orange Grove & Villa-Parke	A - 227
	Local Obligor	10/17/00	2,801,000	Pasadena Community Development Commission	Orange Grove	A - 228
	LOAN	10/17/00	1,814,000	Pasadena Community Development Commission	Villa-Parke	A - 229
	Authority	5/17/06	3,985,000	Pasadena Public Financing Authority	Fair Oaks, Villa-Parke, Lake/Washington	A - 230

YFARI Y	こしらしてい	SILLATS	DEDODT

Marin

Mono

	Authority	6/24/03	1,550,000	June Lake Public Financing Authority		A - 269
	Local Obligor	5/16/90	148,000	Tiburon CFD No 1985-1 - Retired	Cibrian Drive ReAD No 1996-1	
	Local Obligor	5/16/90	434,264	Tiburon CFD No 1985-1 - Retired	Hillhaven Underground AD No 1990-2	
	Local Obligor	5/16/90	5,573,000	Tiburon CFD No 1985-1 - Retired	TEN II-I IADAI 4000	
	Local Obligor	7/18/90	225,000	Tiburon - Final Report	Via Capistrano AD No 1990-1	A - 268
	Authority	9/12/96	4,125,000	Tiburon Public Facilities Financing Authority - Final Report		A - 267
						_
	Local Obligor	1/22/97	4,600,000	Mill Valley CFD No 1996-1	Library Renovation/Expansion	A - 266
	Authority	7/6/06	4,000,000	Mill Valley Public Financing Authority	Library	A - 265
	Local Obligor	5/24/02	3,916,000	Marin County Open Space District CFD No 1997-1	Old St Hilary's Open Space	A - 263
	Local Obligor	5/24/02	3,975,000	Marin County Open Space District CFD No 1993-1	Old St Hilary's Open Space	A - 261
	Local Obligor	5/24/02	598,000	Marin County Open Space District	Consolidated ReAD	A - 259
	Authority	5/24/02	8,910,000	Marin County Open Space Financing Authority		A - 258
	-	-	,			
	Local Obligor	3/1/12	2,772,800	Fairfax		A - 257
	Authority	2/15/12	2,880,000	Fairfax Financing Authority		A - 256
			.,,000			
	Local Obligor	8/21/08	1,977,600	Fairfax		A - 255
	Authority	8/21/08	2,231,000	Fairfax Financing Authority		A - 254
	Local Obligot	221700	17,200,000	Thinks. S. Tark Officer Figure Control District Of D 110 00-4		A 200
	Local Obligor	2/21/95	14,200,000	William S Hart Union High School District CFD No 88-4		A - 253
	Local Obligor	2/21/95	1,790,000	William S Hart Union High School District CFD No 89-2		A - 252
	Local Obligor	2/21/95	4,705,000	William S Hart Union High School District CFD No 87-1	•••	A - 251
	Authority	3/17/05	15,020,000	William S Hart Joint School Financing Authority	CFD Nos 87-1, 88-4 & 89-2	A - 250
			-,0,000			2-10
	Local Obligor	5/20/04	6,345,000	Saugus/Hart School Facilities Financing Authority CFD No 2000-1		A - 249
	Local Obligor	5/20/04	1,550,000	William S Hart Union High School District CFD No 99-1		A - 248
	LOAN	6/4/04	840,000	William S Hart Union High School District		
	Authority	5/20/04	8,735,000	William S Hart Joint School Financing Authority	CFD Nos 90-1 & 99-1 of the William S Hart UHSD and 2000-1 of the Saugus/Hart School Fac FA	A - 247
	Local Obligor	7/27/07	6,320,000	Whittier Redevelopment Agency	Whittier Blvd Series C	A - 246
	Local Obligor	7/27/07	9,105,000	Whittier Redevelopment Agency	Earthquake Recovery Series D	A - 245
	Authority	7/27/07	15,425,000	Whittier Public Financing Authority	Forth of Decree On to D	A - 244
	LOAN	11/15/99	3,945,000	West Covina Redevelopment Agency		
	-	11/15/99	3,945,000	West Covina Public Financing Authority		A - 243
		44/45/00	0.04=	When On the Bull's Florest and all of		
	LOAN	9/15/11	52,290,000	Castaic Lake Water Agency		
	Authority	8/26/11	52,290,000	Upper Santa Clara Valley Joint Powers Authority	Santa Clarita Wtr Division Series A	A - 242
		0/00/44	F0 000 000	Harris Oracle Olive William India Brown A. d. 17	Over Olivin We Building Over A	A 040
	LOAN	10/1/02	17,335,000	South Gate Community Redevelopment Agency		
	Authority	10/29/02	17,335,000	South Gate Public Financing Authority	Project No 1	A - 241
	A at the	10/00/00	47.007.007	Post Care Public Provides Andrews	Port of No. 4	A 044
	LOAN	6/28/07	8,375,000	Pomona Redevelopment Agency	Merged	
	Authority	6/28/07	8,375,000	Pomoma Public Financing Authority	Merged	A - 240
	LOAN	12/20/05	10,065,000	Pomona Redevelopment Agency	Merged	
	Authority	12/20/05	10,065,000	Pomoma Public Financing Authority	Merged	A - 239
	LOAN	12/4/03	46,650,000	Pomona Redevelopment Agency	Merged	
	Authority	12/4/03	46,650,000	Pomoma Public Financing Authority	Merged Series AH	A - 238
	Local Obligor	1/30/01	40,710,000	Pico Rivera Redevelopment Agency	No 1	A - 237
	Authority	1/30/01	40,710,000	Pico Rivera Public Financing Authority	No 1 Series A	A - 236
	Local Obligor	5/17/06	1,935,000	Pasadena Community Development Commission	Hsg Set-Aside-Townhouse	A - 235
	Authority	5/17/06	1,935,000	Pasadena Public Financing Authority	Hsg Set-Aside-Townhouse	A - 234
	-					
	Local Obligor	5/17/06	2,470,000	Pasadena Community Development Commission	Fair Oaks	A - 233
	Local Obligor	5/17/06	710,000	Pasadena Community Development Commission	Villa-Parke	A - 232
	Local Obligor	5/17/06	805,000	Pasadena Community Development Commission	Lake/Washington	A - 231
UAL	STATUS REPORT					

YEARLY FISO	CAL STATUS REP	ORT				
12/4(21110)	LOAN	6/1/03	559,000	June Lake Public Utility District		
	Local Obligor	6/12/01	927,925	June Lake Public Utility District		A - 270
	200ai Obiigoi	0/12/01	02.,020	Sand Land Fabric Clinity District		7 210
Monterey						
	Authority	7/11/02	11,415,000	Salinas Public Financing Authority	Sr Series A	A - 271
	Local Obligor	7/11/02	10,232,271	Salinas - Final Report	Consolidated ReAD No 02-2	A - 272
	Local Obligor	7/11/02	6,191,760	Salinas	Bella Vista ReAD No 02-1	A - 273
	Authority	7/11/02	5,090,000	Salinas Public Financing Authority	Sub Series B	A - 274
	Authority	7/11/02	3,090,000	Sallias Fublic Financing Additionty	Sub Series B	A-2/4
Nana						
Napa	Authority	12/17/04	7,255,000	American Canyon Public Financing Authority	ReAD No 2004-1 La Vigne Subdivision	A - 275
	Local Obligor		6,595,000	, , ,	ReAD No 2004-1 La Vigne Subdivision	A - 276
	Local Obligor	12/17/04	0,095,000	American Canyon	Read No 2004-01 La Vigne Subdivision	A - 276
Marrada						
Nevada	Authority	7/26/01	5,085,000	Grass Valley Capital Improvement Authority	Whispering Pines/Morgan Ranch ReAD Series A	A - 277
	Authority	8/7/01				A-211
	Authority		319,000	Grass Valley Capital Improvement Authority - Retired	Whispering Pines/Morgan Ranch ReAD Series B	A 070
	Local Obligor	8/7/01	4,052,000	Grass Valley	Whispering Pines/Morgan Ranch ReAD Series A	A - 278
	Local Obligor	8/7/01	319,000	Grass Valley - Retired	Whispering Pines/Morgan Ranch ReAD Series B	
	Authority	1/27/10	9,385,000	Truckee Bublic Financing Authority	Series A	A - 279
				Truckee Public Financing Authority	Series A	A - 219
	Local Obligor	1/27/10	9,385,000	Truckee Redevelopment Agency - Failed to Report		
	A 41 i4	4/07/40	2 255 000	Truckee Public Financing Authority	December 7ama Carina D	A - 280
	Authority	1/27/10	3,355,000	· ,	Recovery Zone Series B	A - 200
	Local Obligor	1/27/10	3,355,000	Truckee Redevelopment Agency - Failed to Report		
0						
Orange	A th. a with .	E/40/04	44 040 000	Augheim Dublic Financius Authority	CFD Nos 1989-1 & 1989-2	A 004
	Authority	5/19/04	11,210,000	Anaheim Public Financing Authority		A - 281
	Local Obligor	5/19/04	4,220,000	Anaheim CFD No 1989-1	Sycamore Canyon	A - 282
	Local Obligor	5/19/04	6,990,000	Anaheim CFD No 1989-2	The Highlands	A - 283
	A 41 i4	CIOIOE	45 405 000	Dana Bulalia Einamainen Austrauiten	Brea Olinda USD CFD No 95-1 & Brea CFD No 1997-1 Ser A	A 004
	Authority	6/2/05	15,405,000	Brea Public Financing Authority		A - 284
	Local Obligor	6/2/05	2,300,000	Brea Olinda Unified School District CFD No 95-1	Ser B	A - 285
	Local Obligor	6/2/05	6,440,000	Brea Olinda Unified School District CFD No 95-1	Olinda Heights Ser A	A - 286
	Local Obligor	6/2/05	6,665,000	Brea CFD No 1997-1	Olinda Heights	A - 287
	A 41 24	40/00/00	40.000.000	Post B 115 Financia A al care	A 0.0	
	Authority	10/22/08	18,900,000	Brea Public Financing Authority	Area C Series A	A - 288
	LOAN	11/1/08	13,768,000	Brea Redevelopment Agency	Area C	
	LOAN	11/1/08	5,132,000	Brea Redevelopment Agency	Area C	
	Authority	10/22/08	2,025,000	Brea Public Financing Authority	Area C Series B	A - 289
	-	11/1/08			Area C	A - 209
	LOAN	1 1/ 1/06	2,025,000	Brea Redevelopment Agency	Alea C	
	Authority	12/7/05	74,600,000	Fullerton Public Financing Authority	Orangefair, Central & East	A - 290
	LOAN					A - 230
	LOAN	12/1/05 12/1/05	18,090,000 30,485,000	Fullerton Redevelopment Agency Fullerton Redevelopment Agency	Orangefair Central	
	LOAN	12/1/05	26,025,000	Fullerton Redevelopment Agency	East	
	Authority	2/11/99	66,240,000	Irvine Public Facilities and Infrastructure Authority - Final Report	ReADs No 99-1.99-2 Series A	A - 291
	Local Obligor	2/11/99	15,465,000	Irvine - Final Report	ReAD No 99-1	A - 292
	Local Obligor			·		
	Local Obligor	2/11/99	50,775,000	Irvine - Final Report	ReAD No 99-2	A - 293
	Authority	1/9/02	57,575,000	Irvine Public Facilities and Infrastructure Authority	Series B	A - 294
	Local Obligor	1/9/02	48,814,400	Irvine	ReAD No 01-2	A - 295
	ŭ				ReAD No 01-2	
	Local Obligor	1/9/02	8,754,800	Irvine	KEND NO 01-1	A - 296
	Authority	1/24/03	91,175,000	Irvine Public Facilities and Infrastructure Authority	ReAD Nos 03-1 & 03-2 Series C	A - 297
	Local Obligor	1/24/03			ReAD No 03-1 & 03-2 Series C ReAD No 03-1	A - 297 A - 298
	-		9,664,999	Irvine		
	Local Obligor	1/24/03	81,518,590	Irvine	ReAD No 03-2	A - 299
	Authority	11/10/05	103,475,000	Irvine Unified School District Financing Authority	CFD No 01-1	A - 300
				Irvine Unified School District Financing Authority Irvine Unified School District CFD No 01-1	S Irvine Communities	
	Local Obligor	11/10/05	103,475,000	ווייוופ סוווופט סטוטטו שואנווטנ פרש ואט ט ו-'ו	S II VIII e Communities	A - 301
	Authority	4/20/06	82,860,000	Irvine Unified School District Financing Authority	Group II Northwood & Woodbury	A - 302
	Local Obligor	4/20/06	9,000,000	Irvine Unified School District Financing Authority Irvine Unified School District CFD No 04-1	Northwood Master Planned Community	A - 302 A - 303
	Local Obligor	7/20/00	3,000,000	THE STANCE COLOUR DISTRICT OF DIRECTOR	Northwood Master Flammed Community	A - 303

CAL STATUS REPO	ORT				
Local Obligor	4/20/06	38,000,000	Irvine Unified School District CFD No 04-2	Woodbury IA A Master Planned Community	A - 304
Local Obligor	4/20/06	23,935,000	Irvine Unified School District CFD No 04-2	Woodbury IA B Master Planned Community	A - 305
Authority	7/20/99	4,990,000	Mission Viejo Community Development Finance Authority - Final Report	La Paz Channel CFD No 92-1	A - 306
Local Obligor	7/20/99	4,601,699	Mission Viejo CFD No 92-1 - Final Report	La Paz Channel	A - 307
Authority	3/22/00	13,720,000	Orange Unified School District Public Financing Authority		A - 308
Local Obligor	3/22/00	4,625,000	Orange Unified School District CFD No 88-1	Santiago Hills	A - 309
Local Obligor	3/22/00	9,095,000	Orange Unified School District CFD No 89-2		A - 310
Authority	6/28/07	8,375,000	Pomona PFA - Failed to Report	Merged	
LOAN	6/28/07	8,375,000	Pomona RDA - Failed to Report		
Authority	1/8/97	29,484,918	Saddleback Valley Unified School District Public Financing Authority	Ser A Sr Lien	A - 311
Local Obligor	1/8/97	15,686,602	Saddleback Valley Unified School District CFD No 89-2		A - 312
Local Obligor Local Obligor	1/8/97 1/8/97	12,213,718 2,365,000	Saddleback Valley Unified School District CFD No 89-3 Saddleback Valley Unified School District CFD No 88-1		A - 313 A - 314
Authority	12/2/98	13,705,000	Saddleback Valley Unified School District Public Financing Authority	SVUnSD CFD Nos 88-1, 89-2, 89-3, 89-4	A - 315
Local Obligor	12/2/98	8,635,000	Saddleback Valley Unified School District CFD No 88-1	Town Center	A - 316
Local Obligor	12/2/98	3,208,398	Saddleback Valley Unified School District CFD No 89-2	Rancho Trabuco So	A - 317
Local Obligor	12/2/98	891,282	Saddleback Valley Unified School District CFD No 89-3	Rancho Trabuco No	A - 318
Local Obligor	12/2/98	970,000	Saddleback Valley Unified School District CFD No 89-4	Dove Canyon	A - 319
Authority	6/26/07	14,235,000	San Clement Public Financing Authority	ReAD No 98-1	A - 320
Local Obligor	6/26/07	14,235,000	San Clemente	ReAD No 98-1	A - 321
Authority	3/13/03	18,225,000	Santa Margarita/Dana Point Authority	Santa Margarita Water Dist ID Nos 2, 2A & 4B	A - 322
Local Obligor	3/13/03	1,785,000	Santa Margarita Water District	ID No 2 Series A	A - 323
Local Obligor	3/13/03	1,995,000	Santa Margarita Water District	ID No 2A Series A	A - 324
Local Obligor	3/13/03	14,445,000	Santa Margarita Water District	ID No 4B Series A	A - 325
Authority	3/11/04	62,770,000	Santa Margarita/Dana Point Authority	ID Nos 3, 3A, 4 & 4A	A - 326
Local Obligor	3/11/04	1,920,000	Santa Margarita Water District	ID No 3	A - 327
Local Obligor	3/11/04	7,755,000	Santa Margarita Water District	ID No 3A	A - 328
Local Obligor	3/11/04	36,740,000	Santa Margarita Water District	ID No 4	A - 329
Local Obligor	3/11/04	16,355,000	Santa Margarita Water District	ID No 4A	A - 330
Authority	1/22/09	38,490,000	Santa Margarita/Dana Point Authority	ID Nos 2, 3 & 4	A - 331
Local Obligor	1/22/09	6,365,000	Santa Margarita Water District	ID No 2 Reliability Enhancement	A - 332
Local Obligor	1/22/09	4,240,000	Santa Margarita Water District	ID No 3 Reliability Enhancement	A - 333
Local Obligor	1/22/09	27,885,000	Santa Margarita Water District	ID No 4 Reliability Enhancement	A - 334
Authority	11/10/09	36,205,000	Santa Margarita/Dana Point Authority	Series B (ID Nos 2, 2A, 3 & 4)	A - 335
Local Obligor	11/10/09	555,000	Santa Margarita Water District - Final Report	ID No 2	A - 336
Local Obligor	11/10/09	2,105,000	Santa Margarita Water District - Final Report	ID No 2A	A - 337
Local Obligor	11/10/09	3,680,000	Santa Margarita Water District	ID No 3	A - 338
Local Obligor	11/10/09	29,865,000	Santa Margarita Water District	ID No 4	A - 339
Authority	8/23/00	1,435,000	Seal Beach Public Financing Authority		A - 340
Local Obligor	8/23/00	1,370,000	Seal Beach	Surfside Colony ReAD No 2000-1	A - 341
Authority	6/18/98	25,855,000	South Orange County Public Financing Authority	Portola Hills/Lomas Laguna Series A	A - 342
Local Obligor	6/18/98	24,080,000	Orange County CFD No 88-1	Portola Hills	A - 343
Local Obligor	6/18/98	1,775,000	Orange County CFD No 88-1	Lomas Laguna	A - 344
Authority	7/7/99	75,920,000	South Orange County Public Financing Authority		A - 345
Local Obligor	7/7/99	4,050,000	Orange County CFD No 87-9	Santa Teresita	A - 346
Local Obligor	7/7/99	32,335,000	Orange County CFD No 86-1	Rancho Santa Margarita	A - 347
Local Obligor	7/7/99	12,780,000	Orange County CFD No 87-5E	Rancho Santa Margarita	A - 348
Local Obligor	7/7/99	9,330,000	Orange County CFD No 87-6	Baker Ranch	A - 349
Local Obligor	7/7/99	17,425,000	Orange County CFD No 87-7	Los Alisos	A - 350

Placer

CAL STATUS REP	ORT				
Authority	8/5/99	2,335,000	South Orange County Public Financing Authority	CFD No 87-9 Series B	A - 351
Local Obligor	8/5/99	2,335,000	Orange County CFD No 87-9	Santa Teresita	A - 352
A cath a site o	40/45/00	22 825 888	Courth Common Courty Bubble Financian Authority	Newsort Coast Band 00 4B	A 252
Authority	10/15/99	23,835,000	South Orange County Public Financing Authority	Newport Coast ReAD 99-1R	A - 353
Local Obligor	10/15/99	23,835,000	Orange County	Newport Coast ReAD No 99-1R	A - 354
Authority	8/8/01	10,785,000	South Orange County Public Financing Authority	Newport Coast ReAD No 01-1R	A - 355
Local Obligor	8/8/01	10,785,000	Orange County	Newport Coast ReAD No 01-1R	A - 356
Authority	5/21/03	49,845,000	South Orange County Public Financing Authority	Senior Lien	A - 357
Authority	7/23/98	29,010,000	South Orange County Public Financing Authority	Aliso Viejo	A - 358
Local Obligor	5/26/94	207,845,000	Orange County CFD No 88-1	Aliso Viejo	A - 359
Authority	11/16/05	84,015,000	South Orange County Public Financing Authority	Ladera Ranch CFD Nos 99-1, 2000-1 & 2001-1	A - 360
Local Obligor	11/16/05	22,560,000	Orange County CFD No 99-1	Ladera Ranch	A - 361
Local Obligor	11/16/05	28,890,000	Orange County CFD No 2000-1	Ladera Ranch	A - 362
Local Obligor	11/16/05	32,565,000	Orange County CFD No 2001-1	Ladera Ranch	A - 363
Authority	2/21/96	35,705,000	Tustin Public Finance Authority - Final Report	Tustin Ranch ReAD No 95-1	A - 364
Local Obligor	2/21/96	27,976,431	Tustin - Final Report	Tustin Ranch ReAD No 95-1	A - 365
Authority	11/18/98	4,185,000	Tustin Public Finance Authority - Final Report	Tustin Ranch	A - 366
Local Obligor	11/18/98	4,185,000	Tustin - Final Report		A - 367
Authority	11/11/99	4,995,000	Tustin Public Finance Authority - Final Report	Tustin Ranch	A - 368
Local Obligor	11/11/99	4,995,000	Tustin - Final Report	Tustin Ranch ReAD No 95-2	A - 369
Authority	10/25/01	2,245,000	Tustin Public Finance Authority - Final Report	Tustin Ranch	A - 370
Local Obligor	10/25/01	2,245,000	Tustin - Final Report	Tustin Ranch ReAD No 95-2	A - 371
Authority	7/23/03	3,985,000	Auburn Valley Public Financing Authority		A - 372
Local Obligor	7/23/03	1,495,000	Auburn Valley Community Services District	Spyglass Circle ReAD	A - 373
LOAN	7/3/03	2,490,000	Auburn Valley Community Services District		,, ,,,
Authority	6/23/99	47,800,000	Lincoln Public Financing Authority - Final Report	Twelve Bridges AD No 95-1	A - 374
Local Obligor	6/23/99	47,800,000	Lincoln	Twelve Bridges AD No 95-1	A - 375
Authority	12/5/00	12,275,000	Lincoln Public Finance Authority		A - 376
LOAN	12/5/00	425,000	Lincoln	Airport & Master Refunding sublease	
LOAN	12/5/00	1,035,000	Lincoln	Water Water System sub master Refund sublease	
LOAN	12/5/00	2,890,000	Lincoln	Sewer Sys Sub Master Refunding Sublease	
LOAN	12/5/00	660,000	Lincoln - Retired	ReAD No 1994-2 Limited Obligation Refunding	
LOAN	12/5/00	2,470,000	Lincoln	2000 Loan Agreement 1989	
LOAN	12/5/00	3,155,000	Lincoln	1994 Loan Sub Agreement	
LOAN	12/5/00	1,640,000	Lincoln	2000 Loan Agreement	
Authority	7/19/01	15,550,000	Lincoln Public Financing Authority - Final Report	Twelve Bridges	A - 378
Local Obligor	7/19/01	15,550,000	Lincoln	Twelve Bridges AD No 95-1	A - 379
Authority	10/6/04	9 720 000	Lincoln Bublic Finance Authority	Series A	A 200
Authority LOAN	10/6/04 10/6/04	8,720,000 8,720,000	Lincoln Public Finance Authority Lincoln Redevelopment Agency	Series A	A - 380
LOAN	10/0/04	8,720,000	Lincoln Redevelopment Agency		
Authority	10/6/04	2,370,000	Lincoln Public Finance Authority	Hsg Set-Aside Series B	A - 381
LOAN	10/6/04	2,370,000	Lincoln Redevelopment Agency	Hsg Set-Aside	
Authority	5/8/07	102,870,000	Lincoln Public Financing Authority	Series A & Sub Series B, CFD No 2003-1	A - 382
Local Obligor	5/8/07	102,870,000	Lincoln CFD No 2003-1	Lincoln Crossing	A - 383
Authority	10/24/11	41,800,000	Lincoln Public Financing Authority	Twelve Bridges Series A & Sub B	A - 384
Local Obligor	6/23/99	47,800,000	Lincoln Public Financing Authority Lincoln	Twelve Bridges AD No 95-1	A - 384 A - 385
Local Obligor	7/19/01	15,550,000	Lincoln	Twelve Bridges AD No 95-1	A - 386
200a. Obligor	.,,	. 5,555,550		1.110.110 2.110g00 1.10 100 1	A - 300

Riverside

Authority	1/15/04	12,575,000	Rocklin Public Financing Authority	Sr Series CFD Nos 6, 8 & 9	A - 387
Authority	1/15/04	1,455,000	Rocklin Public Financing Authority	Sub Series CFD Nos 6, 8 & 9	A - 388
Local Obligor	7/29/99	5,780,000	Rocklin CFD No 8	Sunset West-Park Dr	A - 389
Local Obligor	7/29/99	6,890,000	Rocklin CFD No 9	Sunset West-West/Blue Oaks	A - 390
Local Obligor	7/29/99	2,240,000	Rocklin CFD No 6	Sunset West-Drainage	A - 391
Local Obligor	1129/93	2,240,000	ROCKIII OI B NO 0	Guilset West-Draillage	A-331
Authority	7/17/98	32,715,000	Roseville Finance Authority	1998 Northeast CFD	A - 392
Local Obligor	7/17/98	32,030,000	Roseville Northwest CFD No 1		A - 393
Local Obligor	7/17/98	13,700,000	Roseville Northeast CFD No 2	Infrastructure	A - 394
Local Obligor	7/17/98	19,000,000	Roseville Northeast CFD No 1 - Retired	Infrastructure	
Authority	3/23/06	35,870,000	Roseville Finance Authority	Highland Reserve No & Woodcreek East Sr Lien Ser A	A - 395
Authority	3/23/06	4,645,000	Roseville Finance Authority	Highland Reserve No & Woodcreek East Jr Lien Ser B	A - 396
Local Obligor	3/23/06	6,245,000	Roseville CFD No 1	Woodcreek East	A - 397
Local Obligor	3/23/06	33,120,000	Roseville CFD No 1	Highland Reserve North	A - 398
Authority	5/3/07	44,075,000	Roseville Finance Authority	Sr Series A, CFD No 1	A - 399
Authority	5/3/07	10,350,000	Roseville Finance Authority	Jr Series B, CFD No 1	A - 400
Local Obligor	5/3/07	2,025,000	Roseville CFD No 1	Stoneridge Parcel 1	A - 401
Local Obligor	5/3/07	13,530,000	Roseville CFD No 1	Stoneridge West	A - 402
Local Obligor	5/3/07	17,285,000	Roseville CFD No 1	Stoneridge East	A - 403
Local Obligor	5/3/07	20,435,000	Roseville CFD No 1	Crocker Ranch	A - 404
Authority	12/4/03	10,930,000	Beaumont Financing Authority	Beaumont CFD 93-1 IA No 17A	A - 405
Local Obligor	12/4/03	10,930,000	Beaumont CFD No 93-1	IA No 17A	A - 406
Authority	3/31/04	4,375,000	Beaumont Financing Authority	CFD No 93-1	A - 407
Local Obligor	3/31/04	4,735,000	Beaumont CFD No 93-1	IA No 18 Series A	A - 408
Authority	8/26/04	5,980,000	Beaumont Financing Authority	CFD No 93-1 IA No 16	A - 409
Local Obligor	8/26/04	5,980,000	Beaumont CFD No 93-1	IA No 16	A - 410
Authority	1/27/05	8,685,000	Beaumont Financing Authority	CFD No 93-1	A - 411
Local Obligor	1/27/05	8,685,000	Beaumont CFD No 93-1	IA No 8A	A - 412
Authority	12/9/04	22,830,000	Beaumont Financing Authority	CFD No 93-1 Series D	A - 413
Local Obligor	12/9/04	22,830,000	Beaumont CFD No 93-1	IA No 19A	A - 414
Authority	6/15/05	12,280,000	Beaumont Financing Authority	IA No 7 CFD No 93-1	A - 415
Local Obligor	6/15/05	12,280,000	Beaumont CFD No 93-1	IA No 7A	A - 416
Authority	12/1/05	19,155,000	Beaumont Financing Authority	CFD No 93-1, IA No 6A1	A - 417
Local Obligor	12/1/05	19,155,000	Beaumont CFD No 93-1	IA No 6A1	A - 418
-					
Authority	5/23/06	14,220,000	Beaumont Financing Authority	CFD No 93-1, IA No 19C	A - 419
Local Obligor	5/23/06	14,220,000	Beaumont CFD No 93-1	IA No 19C	A - 420
Authority	11/16/06	7,110,000	Beaumont Financing Authority	CFD No 93-1, IA No 8B Sundance	A - 421
Local Obligor	11/16/06	7,110,000	Beaumont CFD No 93-1	IA No 8B Sundance	A - 422
Authority	1/18/07	21,175,000	Beaumont Financing Authority	CFD No 93-1, IA Nos 3, 11, 14 & 14B	A - 423
Local Obligor	1/18/07	4,640,000	Beaumont CFD No 93-1	IA No 3	A - 424
Local Obligor	1/18/07	1,845,000	Beaumont CFD No 93-1	IA No 11	A - 425
Local Obligor	1/18/07	12,835,000	Beaumont CFD No 93-1	IA No 14	A - 426
Local Obligor	1/18/07	5,000,000	Beaumont CFD No 93-1	IA No 14B	A - 427
Authority	3/15/07	11,615,000	Beaumont Financing Authority	CFD No 93-1, IA No 8	A - 428
Local Obligor	3/15/07	12,765,000	Beaumont CFD No 93-1	IA No 8 (Sundance)	A - 429
Authority	4/26/07	22,490,000	Beaumont Financing Authority	CFD No 93-1, IA Nos 9, 10A, 12A & 14A Series C	A - 430
Authority	4/26/07	1,105,000	Beaumont Financing Authority	CFD No 93-1, IA Nos 9, 10A, 12A & 14A Series D	A - 431
Local Obligor	4/26/07	20,958,000	Beaumont CFD No 93-1	IA No 14 A	A - 432
200a. Obligor	., 20, 01	20,000,000		***************************************	A - 492

AL STATUS REP	ORT				
Local Obligor	4/26/07	1,644,000	Beaumont CFD No 93-1	IA No 12 A	A - 433
Local Obligor	4/26/07	2,660,000	Beaumont CFD No 93-1	IA No 10 A	A - 434
Local Obligor	4/26/07	757,000	Beaumont CFD No 93-1	IA No 9	A - 435
Authority	11/29/07	6,520,000	Beaumont Financing Authority	CFD No 93-1 IA No 8C Series E	A - 436
Local Obligor	11/29/07	6,520,000	Beaumont CFD No 93-1	IA No 8C Series A	A - 437
Authority	7/24/08	4,090,000	Beaumont Financing Authority	CFD No 93-1, IA No 19C	A - 438
Local Obligor	7/24/08	4,090,000	Beaumont CFD No 93-1	IA No 19C	A - 439
Authority	1/29/09	1,725,000	Beaumont Financing Authority - Final Report	CFD No 93-1	A - 440
Local Obligor	1/29/09	1,240,000	Beaumont CFD No 93-1 - Final Report	IA No 7B	A - 441
Local Obligor	1/29/09	485,000	Beaumont CFD No 93-1 - Final Report	IA No 7C	A - 442
Authority	6/10/09	2,640,000	Beaumont Financing Authority	CFD No 93-1	A - 443
Local Obligor	6/10/09	725,000	Beaumont CFD No 93-1	Pardee Estrella IA No 8D	A - 444
Local Obligor	6/10/09	1,915,000	Beaumont CFD No 93-1 - Final Report	Pardee Tournament Hills IA No 17B	A - 445
Authority	12/15/11	12,145,000	Beaumont Financing Authority	Series A	A - 446
Local Obligor	12/15/11	2,235,000	Beaumont CFD No 93-1	IA No 17B Series A	A - 447
Local Obligor	12/15/11	9,910,000	Beaumont CFD No 93-1 Beaumont CFD No 93-1	IA No 17B Series B	A - 448
Ath. a mit.	2/44/42	E 050 000	Decimant Financian Authority	IA No OC Corina A	A 440
Authority	3/14/12	5,650,000	Beaumont Financing Authority	IA No 8C Series A	A - 449
Local Obligor	3/14/12	5,650,000	Beaumont CFD No 93-1	IA No 8C Series A	A - 450
Authority	4/10/12	3,265,000	Beaumont Financing Authority	CFD No 93-1 IA No 20 Series B	A - 451
Local Obligor	4/10/12	3,265,000	Beaumont CFD No 93-1	IA 20 Series B	A - 452
Authority	5/24/12	3,655,000	Beaumont Financing Authority	Series C (IA 7B & 7C)	A - 453
Local Obligor	5/24/12	1,325,000	Beaumont CFD No 93-1	IA 7B Series C	A - 454
Local Obligor	5/23/12	590,000	Beaumont CFD No 93-1	IA 7B Series D	A - 455
Local Obligor	5/23/12	605,000	Beaumont CFD No 93-1	IA 7C Series E	A - 456
Local Obligor	5/23/12	1,135,000	Beaumont CFD No 93-1	IA 7C Series F	A - 457
Authority	3/19/08	4,260,000	Calimesa Financing Authority	Area Nos 1 & 5	A - 458
LOAN	3/19/08	1,935,000	Calimesa Redevelopment Agency	Area No 5	
LOAN	3/19/08	1,125,000	Calimesa Redevelopment Agency	Area No 1	
Authority	3/30/00	12,311,000	Cathedral City Public Financing Authority	Theater & Parking Structure Merged Series A	A - 459
LOAN	3/30/00	12,311,000	Cathedral City Redevelopment Agency	Theater a randing offuctore merged oction A	A - 403
Local Obligor	9/18/14	46,140,000	Successor Agency to the Cathedral City Redevelopment Agency		
A 41	44/04/00	22 222 222	Cathedral City Bublic Financian Authority	Corrier D	A 460
Authority LOAN	11/21/02 11/21/02	22,820,000 22,820,000	Cathedral City Public Financing Authority Cathedral City Redevelopment Agency	Series D	A - 460
LOAN	11/21/02	22,020,000	Cathedral Gity Redevelopment Agency		
Authority	11/21/02	14,350,000	Cathedral City Public Financing Authority	Series E	A - 461
LOAN	11/21/02	14,350,000	Cathedral City Redevelopment Agency		
Authority	12/10/02	24,220,000	Cathedral City Public Financing Authority	Merged & Area No 3	A - 462
LOAN	12/10/02	16,400,000	Cathedral City Redevelopment Agency	Merged Area	
LOAN	12/10/02	7,820,000	Cathedral City Redevelopment Agency	Area 3	
Authority	12/3/04	15,525,000	Cathedral City Public Financing Authority	Series A	A - 463
Local Obligor	2/26/96	3,560,000	Cathedral City - Retired	AD No 85-1	
Local Obligor	2/26/96	6,887,000	Cathedral City - Retired	AD No 86-1	
Local Obligor	2/26/96	2,779,000	Cathedral City - Retired	AD No 86-5	
Local Obligor	2/26/96	2,006,000	Cathedral City - Retired	AD No 88-2	
Local Obligor	2/26/96	8,673,000	Cathedral City - Final Report	AD No 88-3	A - 465
Local Obligor	12/21/04	4,795,000	Cathedral City	Rio Vista ReAD No 96-1	A - 466
Authority	12/2/04	21,370,000	Cathedral City Public Financing Authority	Series A	A - 468
Authority	12/2/04	8,630,000	Cathedral City Public Financing Authority	Series B	A - 469
Local Obligor	12/16/04	21,370,000	Cathedral City Redevelopment Agency	Area No 3 Series A	A - 470
Local Obligor	12/16/04	8,630,000	Cathedral City Redevelopment Agency	Area No 3 Series B	A - 471
LOAN	12/2/04	8,630,000	Cathedral City Redevelopment Agency - Failed to Report		

AL STATUS REPO	RT				
Authority	6/17/05	13,000,000	Cathedral City Public Financing Authority	Merged & Area No 3	A - 472
Local Obligor	6/17/05	5,000,000	Cathedral City Redevelopment Agency	Area No 3	A - 473
Local Obligor	6/17/05	8,000,000	Cathedral City Redevelopment Agency	Merged	A - 474
Authority	3/9/07	29,740,000	Cathedral City Public Financing Authority	Merged Area Series A	A - 475
Local Obligor	3/9/07	29,740,000	Cathedral City Redevelopment Agency	Merged Area Series A	A - 476
Authority	3/9/07	53,400,000	Cathedral City Public Financing Authority	Merged Area Series B	A - 477
Local Obligor	3/9/07	53,400,000	Cathedral City Redevelopment Agency	Merged Area Series B	A - 478
Authority	3/9/07	31,860,000	Cathedral City Public Financing Authority	Merged Area Sub Series C	A - 479
Local Obligor	3/9/07	31,860,000	Cathedral City Redevelopment Agency	Merged Area Sub Series C	A - 480
A str - miss .	40/0/04	4 0 4 0 0 0 0	Coochelle Financian Authority	Arra Nas 4 8 0 Carios A	A 404
Authority	12/8/04	4,840,000	Coachella Financing Authority	Area Nos 1 & 2 Series A Area No 4 Series B	A - 481 A - 482
Authority LOAN	12/8/04 12/8/04	9,625,000 4,840,000	Coachella Financing Authority	Area NO 4 Series B	A - 402
LOAN	12/8/04	9,625,000	Coachella Redevelopment Agency Coachella Redevelopment Agency		
		-,,	3. 3		
Authority	5/20/99	25,755,000	Corona Public Financing Authority	CFD No 89-1 Superior Series A	A - 483
Authority	5/20/99	10,255,000	Corona Public Financing Authority	Sub Series B	A - 484
Local Obligor	5/20/99	20,295,000	Corona CFD No 89-1	Foothill Ranch Series A	A - 485
Local Obligor	5/20/99	15,715,000	Corona CFD No 89-1	Foothill Ranch Series B	A - 486
Authority	7/18/96	21,300,000	Corona-Norco Unified School District Public Financing Authority		A - 487
Local Obligor	7/18/96	4,525,000	Corona-Norco Unified School District CFD No 6		A - 488
Local Obligor	7/18/96	6,295,000	Corona-Norco Unified School District CFD No 88-1		A - 489
Local Obligor	7/18/96	7,300,000	Corona-Norco Unified School Distric CFD No 3 - Retired		
Local Obligor	7/19/96	3,180,000	Corona-Norco Unified School Distric CFD No 7 - Retired		
Authority	8/29/02	11,230,000	Corona-Norco Unified School District Public Financing Authority		A - 490
Local Obligor	9/12/02	4,000,000	Corona-Norco Unified School District CFD No 01-1	IA A	A - 491
Local Obligor	9/12/02	7,230,000	Corona-Norco Unified School District CFD No 01-1	IA B	A - 492
200ai 02.igo.	0,12,02	7,200,000			7 402
Authority	10/5/04	12,610,000	Corona-Norco Unified School District Public Financing Authority	CFD Nos 01-2, 03-3 & 03-4	A - 493
Local Obligor	10/5/04	4,200,000	Corona-Norco Unified School District CFD No 01-2	IA A	A - 494
Local Obligor	10/5/04	2,850,000	Corona-Norco Unified School District CFD No 03-3	IA A	A - 495
Local Obligor	10/5/04	3,075,000	Corona-Norco Unified School District CFD No 03-3	IA B	A - 496
Local Obligor	10/5/04	2,485,000	Corona-Norco Unified School District CFD No 03-4		A - 497
Authority	3/30/05	14,030,000	Corona-Norco Unified School District Public Financing Authority	CFD Nos 01-2, 03-2 & 03-5	A - 498
Local Obligor	3/30/05	8,500,000	Corona-Norco Unified School District CFD No 01-2	IA C	A - 499
Local Obligor	3/30/05	2,660,000	Corona-Norco Unified School District CFD No 03-2		A - 500
Local Obligor	3/30/05	2,870,000	Corona-Norco Unified School District CFD No 03-5		A - 501
A str miss	7/4 4/05	20.445.000	Course Name Unified Cohool District Bublic Financian Authority		A - 502
Authority Local Obligor	7/14/05 7/14/05	26,145,000 4,875,000	Corona-Norco Unified School District Public Financing Authority Corona-Norco Unified School Distric CFD No 02-2	IA B	A - 502 A - 503
Local Obligor	7/14/05	3,855,000	Corona-Norco Unified School Distric CFD No 02-2	IA A	A - 504
Local Obligor	7/14/05	3,795,000	Corona-Norco Unified School Distric CFD No 99-1	In A	A - 505
Local Obligor	7/14/05	1,575,000	Corona-Norco Unified School Distric CFD No 97-1		A - 506
Local Obligor	7/14/05	2,230,000	Corona-Norco Unified School Distric CFD No 99-2	IA B	A - 507
Local Obligor	7/14/05	2,945,000	Corona-Norco Unified School Distric CFD No 99-2	IA-A	A - 508
Local Obligor	7/14/05	2,640,000	Corona-Norco Unified School Distric CFD No 99-2	IA C	A - 509
Local Obligor	7/14/05	4,230,000	Corona-Norco Unified School Distric CFD No 02-1		A - 510
A 41	0/05/22		O Nov. Hore to Ladour Time Time Time	0FD W. 04.0 M.4.0.0	
Authority	6/28/06	6,000,000	Corona-Norco Unified School District Public Financing Authority	CFD No 04-2, IA 1 & 2	A - 511
Local Obligor	6/28/06	2,700,000	Corona-Norco Unified School District CFD No 04-2	IA 1	A - 512
Local Obligor	6/28/06	3,300,000	Corona-Norco Unified School District CFD No 04-2	IA 2	A - 513
Authority	11/20/06	15,335,000	Corona-Norco Unified School District Public Financing Authority		A - 514
Local Obligor	11/20/06	13,135,000	Corona-Norco Unified School District CFD No 05-1		A - 515
Local Obligor	11/20/06	2,200,000	Corona-Norco Unified School District CFD No 04-2	IA 3	A - 516
Authority	1/8/04	4,415,500	Indio Public Financing Authority	AD Nos 2003-1 & 2003-2	A - 517
Local Obligor	1/8/04	2,450,500	Indio	AD No 2003-1 Shadow Hills	A - 518
Local Obligor	1/8/04	1,965,000	Indio	AD No 2003-2 The Encantos at Villa Montego & Monticello III	A - 519
-				-	

CAL STATUS REPO	ORT				
Authority	7/29/10	66,300,000	Jurupa Public Financing Authority	CFD Nos 1, 3, 5, 6, 10, 14, 24 & 29 Series A	A - 520
Local Obligor	7/29/10	22,215,000.00	Jurupa Community Services District CFD No 1	Mira Loma Area Series A	A - 521
Local Obligor	7/29/10	7,380,000.00	Jurupa Community Services District CFD No 3	Eastvale Area Series A	A - 522
Local Obligor	7/29/10	2,505,000.00	Jurupa Community Services District CFD No 5	Eastvale Area Series A	A - 523
Local Obligor	7/29/10	2,845,000.00	Jurupa Community Services District CFD No 6	Eastvale Area Series A	A - 524
Local Obligor	7/29/10	5,345,000.00	Jurupa Community Services District CFD No 10	Eastvale Area Series A	A - 525
Local Obligor	7/29/10	10,485,000.00	Jurupa Community Services District CFD No 14	Eastvale Area Series A	A - 526
Local Obligor	7/29/10	7,755,000.00	Jurupa Community Services District CFD No 24	Eastvale Area Series A	A - 527
Local Obligor	7/29/10	7,770,000.00	Jurupa Community Services District CFD No 29	Eastvale Area Series A	A - 528
Authority	7/29/10	20,085,000	Jurupa Public Financing Authority	CFD Nos 1,3,5,6,10,14,24 & 29 Series B	A - 529
Local Obligor	7/29/10	2,495,000.00	Jurupa Community Services District CFD No 1	Mira Loma Area Series B	A - 530
Local Obligor	7/29/10	1,860,000.00	Jurupa Community Services District CFD No 3	Eastvale Area Series B	A - 531
Local Obligor	7/29/10	630,000.00	Jurupa Community Services District CFD No 5	Eastvale Area Series B	A - 532
Local Obligor	7/29/10	715,000.00	Jurupa Community Services District CFD No 6	Eastvale Area Series B	A - 533
Local Obligor	7/29/10	1,345,000.00	Jurupa Community Services District CFD No 10	Eastvale Area Series B	A - 534
Local Obligor	7/29/10	2,630,000.00	Jurupa Community Services District CFD No 14	Eastvale Area Series B	A - 535
Local Obligor	7/29/10	4,235,000.00	Jurupa Community Services District CFD No 24	Eastvale Area Series B	A - 536
Local Obligor	7/29/10	6,175,000.00	Jurupa Community Services District CFD No 29	Eastvale Area Series B	A - 537
					4 500
Authority	6/29/04	90,000,000	La Quinta Financing Authority	RDA Areas No 1 & 2	A - 538
LOAN	6/29/04	90,000,000	La Quinta Redevelopment Agency	Area Nos 1 & 2	
A cottle a mite.	C/4.0/4.4	20 050 000	La Ovieta Financia a Authorita	Aves No. 4.9.0 Covins A	A 520
Authority	6/12/11	28,850,000	La Quinta Financing Authority	Area No 1 & 2 Series A	A - 539
LOAN	6/12/11	28,850,000	La Quinta Redevelopment Agency	Area Nos 1 & 2	
Authority	2/16/96	1,750,000	Lake Elsinore Public Finance Authority - Final Report	Lake Elsinore CFD No 95-1	A - 540
Local Obligor	2/14/96	1,600,000	Lake Elsinore CFD No 95-1	City Center	A - 540 A - 541
Local Obligor	2/14/90	1,000,000	Lake Lisiliole CFD No 95-1	City Center	A - 541
Authority	1/26/99	4,035,000	Lake Elsinore Public Finance Authority	NW Sewer AD No 86-1 Series G	A - 542
Local Obligor	1/26/99	3,390,514	Lake Elsinore	NW Sewer AD No 86-1	A - 543
Local Obligor	1720/00	0,000,014	Edito Elanoro	THE CONCLETE HOUSE I	A - 040
Authority	2/5/03	31,570,000	Lake Elsinore Public Finance Authority	CFD No 98-1 Series H	A - 544
Local Obligor	11/16/90	1,780,000	Lake Elsinore	AD No 90-1A	A - 545
Local Obligor	8/4/97	24,550,000	Lake Elsinore CFD No 88-3 - Retired	Ser A	7. 0.0
Local Obligor	8/4/97	4,255,000	Lake Elsinore CFD No 88-3 - Retired	Ser B	
Local Obligor	2/5/03	17,660,000	Lake Elsinore CFD No 98-1	Summerhill	A - 546
·					
Authority	3/18/08	3,265,000	Lake Elsinore Public Finance Authority	CFD No 2005-5 (Villages at Wasson Canyon)	A - 547
Local Obligor	3/18/08	3,265,000	Lake Elsinore CFD No 2005-5	Villages at Wasson Canyon	A - 548
Authority	1/10/08	22,295,000	Lake Elsinore Public Finance Authority	CFD No 88-3	A - 549
Local Obligor	1/10/08	24,670,000	Lake Elsinore CFD No 88-3	West Lake Elsinore	A - 550
Authority	1/26/10	15,435,000	Lake Elsinore Public Finance Authority -Failed to Report	Rancho Laguna Nos I, II & III Series A	
LOAN	1/26/10	3,055,000	Lake Elsinore Redevelopment Agency - Failed to Report	Loan No I	
LOAN	1/26/10	5,505,000	Lake Elsinore Redevelopment Agency - Failed to Report	Loan No II	
LOAN	1/26/10	2,075,000	Lake Elsinore Redevelopment Agency - Failed to Report	Loan No III	
LOAN	1/26/10	4,800,000	Lake Elsinore Redevelopment Agency - Failed to Report	Housing Loan	
Authority	11/4/10	7,430,000	Lake Elsinore Public Finance Authority	CFD No 2003-2 Canyon Hills IA C Series A	A - 551
Local Obligor	11/4/10	7,430,000	Lake Elsinore CFD No 2003-2 - Failed to Report	Canyon Hills IA C	
Authority	10/12/10	29,435,000	Lake Elsinore Public Finance Authority - Failed to Report	Series C	
LOAN	10/12/10	16,220,000	Lake Elsinore Redevelopment Agency - Failed to Report	No I	
LOAN	10/12/10	13,215,000	Lake Elsinore Redevelopment Agency - Failed to Report	No II	
A 41 - 15	416=		Laboration B. D. Program A. Marin C. T. D. Co.	Leaved Brown Burker A	
Authority	1/25/11	5,550,000	Lake Elsinore Public Finance Authority - Failed to Report	Launch Ramp Series A	
LOAN	1/25/11	5,550,000	Lake Elsinore Redevelopment Agency - Failed to Report	Rancho Laguna Redevelopment Agency No 1	
Authorite:	6/00/44	E 005 000	Lake Fleinere Bublic Finance Authority Failed to Barret	Summarly Sories A	
Authority	6/22/11	5,365,000	Lake Elsinore Public Finance Authority - Failed to Report	Summerly Series A	
LOAN	6/22/11	3,260,000	Lake Elsinore Redevelopment Agency - Failed to Report	Area No II	
LOAN	6/22/11	1,350,000	Lake Elsinore Redevelopment Agency - Failed to Report	Area No III	
Local Obligor	6/22/11	3,260,000	Lake Elsinore Redevelopment Agency - Failed to Report	Area No II	
Local Obligor	6/22/11	1,350,000	Lake Elsinore Redevelopment Agency - Failed to Report	Area No III	

Authority	11/4/10	7,430,000	Lake Elsinore Public Finance Authority - Failed to Report	CFD No 2003-2 Canyon Hills IA C Series A	
Local Obligor	11/4/10	7,430,000	Lake Elsinore CFD No 2003-2 - Failed to Report	Canyon Hills IA C	
Authority	11/15/11	1,405,000	Lake Elsinore Public Finance Authority	CFD No 95-1 Series B	A - 552
Local Obligor	11/15/11	1,375,000	Lake Elsinore CFD No 95-1	City Center	A - 553
Authority	4/9/97	6,930,000	Lake Elsinore School Financing Authority		A - 554
Local Obligor	4/9/97	1,930,000	Lake Elsinore Unified School District		A - 555
Local Obligor	4/9/97	2,390,000	Lake Elsinore Unified School District CFD No 89-1		A - 556
Local Obligor	4/9/97	2,610,000	Lake Elsinore Unified School District CFD No 90-1		A - 557
Authority	12/3/98	31,180,000	Lake Elsinore School Financing Authority	Horsethief Canyon	A - 558
Local Obligor	12/3/98	29,640,000	Lake Elsinore Unified School District CFD No 88-1	Horsethief Canyon	A - 559
A cottle a mite.	0/0/07	20 005 000	Later Flairess Cahard Financina Authority	OFD Nov 00 4 2000 4 2004 4 2004 2 2004 2 2000 4 8 2000 4 IA A 8 D	A 500
Authority	2/8/07	39,995,000	Lake Elsinore School Financing Authority	CFD Nos 99-1, 2000-1, 2001-1, 2001-2, 2001-3, 2002-1 & 2003-1 IA A & B	A - 560 A - 561
Local Obligor	2/8/07	5,149,000	Lake Elsinore Unified School District CFD No 99-1		A - 561 A - 562
Local Obligor	2/8/07	3,847,939	Lake Elsinore Unified School District CFD No 2000-1		A - 562 A - 563
Local Obligor	2/8/07	9,390,445	Lake Elsinore Unified School District CFD No 2001-01		A - 563 A - 564
Local Obligor	2/8/07	3,750,463	Lake Elsinore Unified School District CFD No 2001-2		
Local Obligor	2/8/07	2,567,618	Lake Elsinore Unified School District CFD No 2001-3		A - 565
Local Obligor	2/8/07	4,608,000	Lake Elsinore Unified School District CFD No 2002-1	14. 4	A - 566
Local Obligor	2/8/07	4,602,113	Lake Elsinore Unified School District CFD No 2003-1	IA A	A - 567
Local Obligor	2/8/07	1,726,264	Lake Elsinore Unified School District CFD No 2003-1	IA B	A - 568
Authority	1/26/06	37,325,000	Manifes Unified School District Dublic Financing Authority	CFD Nos 94-1, 99-1, 2002-1, 2002-3 & 2003-3	A - 569
Authority			Menifee Unified School District Public Financing Authority	GFD NOS 94-1, 99-1, 2002-1, 2002-3 & 2003-3	
Local Obligor	1/26/06	12,410,000	Menifee Unified School District CFD No 94-1	7 4	A - 570
Local Obligor	1/26/06	5,290,000	Menifee Unified School District CFD No 99-1	Zone 1	A - 571
Local Obligor	1/26/06	5,815,000	Menifee Unified School District CFD No 99-1	Zone 2	A - 572
Local Obligor	1/26/06	1,030,000	Menifee Unified School District CFD No 99-1	IA A	A - 573
Local Obligor	1/26/06	5,565,000	Menifee Unified School District CFD No 2002-1		A - 574
Local Obligor	1/26/06	4,405,000	Menifee Unified School District CFD No 2002-3 Menifee Unified School District CFD No 2003-3		A - 575
Local Obligor	1/26/06	2,810,000	Menifee Unified School District CFD No 2003-3		A - 576
Authority	12/13/02	13,080,000	Moreno Valley Unified School District Financing Authority	CFD No 88-1 Series A	A - 577
Authority	12/13/02	7,730,000	Moreno Valley Unified School District Financing Authority	CFD No 88-1 Sub Series B	A - 578
Local Obligor	12/13/02	1,110,000	Moreno Valley Unified School District CFD No 88-1	GI D NO 00-1 Gub Genes B	A - 579
Local Obligor	12/13/02	20,895,000	Moreno Valley Unified School District CFD No 88-1 - Failed to Report		A-3/3
Local Obligor	12/10/02	20,000,000	Word of Valley Offined Corloor District of B 140 00 1 1 Tailed to Report		
Authority	12/22/05	8,500,000	Murrieta Public Financing Authority	AD Nos 95-1 & 98-1	A - 580
Local Obligor	12/22/05	3,800,000	Murrieta	Murrieta Oaks AD No 95-1	A - 581
Local Obligor	12/22/05	4,290,000	Murrieta	Grizzly Ridge AD No 98-1	A - 582
200ai Obiigoi	12/22/00	1,200,000		ones, mago no no oo n	
Authority	8/12/04	27,110,000	Murrieta Valley Unified School District Public Financing Authority	CFD Nos 90-1, 98-1, 98-2, 98-3, 2001-2 & 2002-5	A - 583
Local Obligor	8/12/04	7,165,950	Murrieta Valley Unified School District CFD No 2002-5	······································	A - 584
Local Obligor	8/12/04	2,705,341	Murrieta Valley Unified School District CFD No 98-3		A - 586
Local Obligor	8/12/04	3,779,074	Murrieta Valley Unified School District CFD No 98-2		A - 588
Local Obligor	8/12/04	4,696,236	Murrieta Valley Unified School District CFD No 90-1		A - 590
Local Obligor	8/12/04	5,836,557	Murrieta Valley Unified School District CFD No 98-1		A - 592
Local Obligor	8/12/04	2,930,928	Murrieta Valley Unified School District CFD No 2001-2		A - 594
· ·			•		
Authority	7/28/06	73,790,000	Murrieta Valley Unified School District Public Financing Authority	CFD Nos 99-1, 2000-1 & 2, 2001-1 & 4, 2002-1, 2, 3 & 5, 2003-1 & 2	A - 596
Local Obligor	7/28/06	6,388,341	Murrieta Valley Unified School District CFD No 99-1	IA A	A - 597
Local Obligor	7/28/06	4,675,897	Murrieta Valley Unified School District CFD No 99-1	IA B	A - 598
Local Obligor	7/28/06	15,337,039	Murrieta Valley Unified School District CFD No 2000-1		A - 599
Local Obligor	7/28/06	11,980,149	Murrieta Valley Unified School District CFD No 2000-2		A - 600
Local Obligor	7/28/06	3,222,945	Murrieta Valley Unified School District CFD No 2001-1		A - 601
Local Obligor	7/28/06	7,685,357	Murrieta Valley Unified School District CFD No 2001-4		A - 602
Local Obligor	7/28/06	3,216,419	Murrieta Valley Unified School District CFD No 2002-1		A - 603
Local Obligor	7/28/06	2,401,058	Murrieta Valley Unified School District CFD No 2002-2		A - 604
Local Obligor	7/28/06	4,467,288	Murrieta Valley Unified School District CFD No 2002-3		A - 605
Local Obligor	7/28/06	8,479,864	Murrieta Valley Unified School District CFD No 2002-5		A - 606
Local Obligor	7/28/06	3,898,469	Murrieta Valley Unified School District CFD No 2003-1		A - 607
Local Obligor	7/28/06	2,037,175	Murrieta Valley Unified School District CFD No 2003-2		A - 608
-					

AL STATUS REPO	ORT				
Authority	11/21/96	7,325,000	Murrieta Water Public Financing Authority - Final Report	Sr Lien Series A	A - 609
Authority	11/21/96	4,965,000	Murrieta Water Public Financing Authority - Final Report	Jr Lien Series B	A - 610
Local Obligor	11/21/96	3,360,000	Murrieta County Water District CFD No 88-1 - Final Report		A - 611
Local Obligor	11/21/96	8,930,000	Murrieta County Water District CFD No 88-1 - Final Report		A - 612
Authority	1/29/98	48,760,000	Palm Desert Financing Authority - Final Report	Housing Set-Aside	A - 613
LOAN	1/29/98	48,760,000	Palm Desert Redevelopment Agency - Final Report		
Authority	3/10/98	11,020,000	Palm Desert Financing Authority	Area No 4	A - 614
LOAN	3/10/98	11,020,000	Palm Desert Redevelopment Agency		
		,,			
Authority	11/28/01	15,695,000	Palm Desert Financing Authority	Area No 4	A - 615
LOAN	11/28/01	15,695,000	Palm Desert Redevelopment Agency		
Authority	3/13/02	22,070,000	Palm Desert Financing Authority	Area No 1	A - 616
LOAN	3/13/02	22,070,000	Palm Desert Redevelopment Agency	Area No 1	
Authority	9/5/02	12 100 000	Palm Docart Financing Authority	Housing Sat Asido	A - 617
Authority LOAN	9/5/02	12,100,000	Palm Desert Financing Authority	Housing Set-Aside	A-017
LOAN	9/5/02	12,100,000	Palm Desert Redevelopment Agency		
Authority	7/17/02	17,310,000	Palm Desert Financing Authority	Area No 2	A - 618
LOAN	7/11/02	17,310,000	Palm Desert Redevelopment Agency		
			, ,		
Authority	3/12/03	15,745,000	Palm Desert Financing Authority	Area No 2	A - 619
LOAN	3/12/03	15,745,000	Palm Desert Redevelopment Agency		
Authority	7/15/03	19,000,000	Palm Desert Financing Authority	Area No 1	A - 620
LOAN	7/15/03	19,000,000	Palm Desert Redevelopment Agency		
Authority	7/21/03	4,745,000	Palm Desert Financing Authority	Area No 3	A - 621
LOAN	7/21/03	4,745,000	Palm Desert Redevelopment Agency	Alea No 3	A-021
LOAN	7721703	4,743,000	Talli Desert Redevelopment Agency		
Authority	6/11/03	4,423,000	Palm Desert Financing Authority	AD Nos 94-2, 94-3 & Utility Undergrounding AD No 01-01	A - 622
Local Obligor	6/11/03	930,000	Palm Desert	Sunterrace Ad No 94-2	A - 623
Local Obligor	6/11/03	1,153,000	Palm Desert	Merano AD No 94-3	A - 624
Local Obligor	6/11/03	2,340,000	Palm Desert	Silver Spur Ranch Utility Undergrounding AD No 01-01	A - 625
Authority	6/9/04	24,945,000	Palm Desert Financing Authority	Area No 1	A - 626
LOAN	6/9/04	24,945,000	Palm Desert Redevelopment Agency		
Authority	6/22/06	37,780,000	Palm Desert Financing Authority	Area No 1 Series A	A - 627
Authority	6/22/06	24,540,000	Palm Desert Financing Authority	Area No 1 Series B	A - 628
LOAN	6/22/06	37,780,000	Palm Desert Redevelopment Agency	Area No 1	•20
LOAN	6/22/06	24,540,000	Palm Desert Redevelopment Agency	Area No 1	
		_ ,,,			
Authority	6/27/06	41,340,000	Palm Desert Financing Authority	Area No 2 Series A	A - 629
Authority	6/27/06	1,567,118	Palm Desert Financing Authority - Retired	Area No 2 Series B	
Authority	6/27/06	7,775,000	Palm Desert Financing Authority - Retired	Area No 2 Series C	
Authority	6/27/06	16,936,095	Palm Desert Financing Authority	Area No 2 Sub Series D	A - 631
LOAN	6/27/06	41,340,000	Palm Desert Redevelopment Agency		
LOAN	6/27/06	24,540,000	Palm Desert Redevelopment Agency - Retired		
LOAN	6/27/06	7,775,000	Palm Desert Redevelopment Agency - Retired		
LOAN	6/27/06	16,936,095	Palm Desert Redevelopment Agency		
Authority	6/27/06	11,915,000	Palm Desert Financing Authority	Area No 3 Sr Series A	A - 632
Authority	6/27/06	383,660	Palm Desert Financing Authority	Area No 3 Sr Series B	A - 633
Authority	6/27/06	2,760,866	Palm Desert Financing Authority	Area No 3 Sub Series C	A - 634
LOAN	6/27/06	11,915,000	Palm Desert Redevelopment Agency		
LOAN	6/27/06	383,660	Palm Desert Redevelopment Agency		
LOAN	6/27/06	2,760,866	Palm Desert Redevelopment Agency	Area No 3	
Authority	7/13/06	14,610,000	Palm Desert Financing Authority	Area No 4 Series A	A - 635
Authority	7/13/06	4,633,089	Palm Desert Financing Authority	Area No 4 Series B	A - 636
LOAN	7/13/06	14,610,000	Palm Desert Redevelopment Agency	Area No 4	

SCAL STATUS	REPORT				
LOAN	7/13/06	4,633,089	Palm Desert Redevelopment Agency	Area No 4	
Authority	12/13/06	32,600,000	Palm Desert Financing Authority	Area No 1	A - 637
LOAN	1/5/07	32,600,000	Palm Desert Redevelopment Agency		
Authority	1/25/07	86,155,000	Palm Desert Financing Authority	Areas No 1 thru 4	A - 638
LOAN	1/25/07	86,155,000	Palm Desert Financing Authority Palm Desert Redevelopment Agency	Area Nos 1 thru 4	A - 030
Authority	6/20/01 6/20/01	10,745,000	Perris Public Financing Authority	Series A Series B	A - 639 A - 640
Authority LOAN	6/20/01	1,280,000 4,275,000	Perris Public Financing Authority Perris Redevelopment Agency	87 Project	A - 640
LOAN	6/20/01	6,470,000	Perris Redevelopment Agency	Housing	
LOAN	6/20/01	1,280,000	Perris Redevelopment Agency	94 Project Area	
Authority	7/16/02	6,335,000	Perris Public Financing Authority	Central & North	A - 641
LOAN	7/16/02	6,335,000	Perris Redevelopment Agency	Central & North	A-041
Authority	8/27/02	3,505,000	Perris Public Financing Authority	Series B	A - 642
Authority LOAN	8/27/02	3,235,000	Perris Public Financing Authority	Series C	A - 643
LOAN	8/27/02 8/28/02	3,505,000 3,235,000	Perris Redevelopment Agency Perris Redevelopment Agency		
	5, 25, 32	-,,	,,		
Authority	9/30/03	12,380,000	Perris Public Financing Authority	May Farms CFD No 2001-1	A - 644
Local Oblig		1,500,000	Perris CFD No 2001-1	May Farms IA No 1 Series A	A - 645
Local Oblig		4,345,000	Perris CFD No 2001-1	May Farms IA No 2 Series B	A - 646 A - 647
Local Oblig	or 9/30/03	6,535,000	Perris CFD No 2001-1	May Farms IA No 3 Series C	A - 047
Authority	7/20/04	8,955,000	Perris Public Financing Authority	Monument Ranch CFD No 2004-3	A - 648
Local Oblig	or 7/20/04	8,955,000	Perris CFD No 2004-3	Monument Ranch IA No 1	A - 649
Authority	4/19/06	31,005,000	Perris Public Financing Authority		A - 650
LOAN	4/19/06	8,185,000	Perris Redevelopment Agency	Housing	A - 000
LOAN	4/19/06	14,395,000	Perris Redevelopment Agency	1994 Project	
LOAN	4/19/06	3,205,000	Perris Redevelopment Agency	Central North	
LOAN	4/19/06	5,220,000	Perris Redevelopment Agency	1987 Project	
Authority	12/6/07	2,775,000	Perris Public Financing Authority	CFD No 2006-1 Meritage	A - 651
Local Oblig		2,775,000	Perris CFD No 2006-1	Meritage	A - 652
Authority Authority	8/7/07 8/7/07	11,895,000 1,865,000	Perris Public Financing Authority Perris Public Financing Authority - Retired	Series A CFD Nos 88-1, 88-3 & 90-1 Sub Series B CFD Nos 88-1, 88-3 & 90-1	A - 653
Local Oblig		5,005,000	Perris CFD No 88-3	3ub 3eries B CFD 1405 60-1, 60-3 & 30-1	A - 655
Local Oblig		7,690,000	Perris CFD No 88-1		A - 656
Local Oblig	or 8/7/07	3,140,000	Perris CFD No 90-1		A - 657
Authority	11/2/07	14 620 000	Parrio Public Financina Authority	CFD No 2001-1 May Farms IA Nos 6 & 7 Series D	A - 658
Authority Local Oblig		14,630,000 6,285,000	Perris Public Financing Authority Perris CFD No 2001-1	May Farms, IA No 6 Series A	A - 659
Local Oblig		8,345,000	Perris CFD No 2001-1	May Farms, IA No 7 Series A	A - 660
	0/44/00	5 0 4 0 0 0 0	Book B. H. Francisco A. Horis	Desire I Desire OFD No coor 4	A CC4
Authority Local Oblig	3/11/08 or 3/11/08	5,640,000 5,640,000	Perris Public Financing Authority Perris CFD No 2005-4	Stratford Ranch CFD No 2005-4 Stratford Ranch	A - 661 A - 662
Eddai Oblig	0/11/00	0,040,000	1 cms of 5 No 2000 4	Citation Parion	A - 002
Authority	5/15/08	4,375,000	Perris Public Financing Authority	CFD No 2005-1 Valley Vistas	A - 663
Local Oblig	or 5/15/08	4,375,000	Perris CFD No 2005-1	Valley Vistas IA No 3	A - 664
Authority	2/3/09	4,055,000	Perris Public Financing Authority	Central North Series A	A - 665
Authority	2/25/09	7,605,000	Perris Public Financing Authority	Series B	A - 666
LOAN	2/3/09	4,055,000	Perris Redevelopment Agency	1987 Project 1 Central & North	
LOAN	2/25/09	7,605,000	Perris Redevelopment Agency		
Authority	5/26/09	5,490,000	Perris Public Financing Authority	Central North Series C	A - 667
LOAN	5/26/09	5,490,000	Perris Redevelopment Agency	Central North	301
Authority	3/30/10 3/30/10	7,180,000	Perris Public Financing Authority	Downtownn Area Series A	A - 668
LOAN	3/30/10	7,180,000	Perris Redevelopment Agency		

Authority	11/16/11	42,345,000	Perris Union High School District Financing Authority	CFD No 91-1 & CFD No 92-1	A - 669
Local Obligor	11/16/11	8,895,000	Perris Union High School District CFD No 91-1		A - 670
Local Obligor	11/16/11	33,450,000	Perris Union High School District CFD No 92-1		A - 671
Authority	7/1/05	15,370,000	Rancho California Water District Financing Authority	Sr Lien Series D	A - 672
Authority	7/1/05	5,125,000	Rancho California Water District Financing Authority	Jr Lien Series E	A - 673
Local Obligor	7/1/05	2,960,000	Rancho California Water District CFD No 99-2	of Lieff defies L	A - 674
Local Obligor	7/1/05	5,340,000	Rancho California Water District CFD No 99-1	IA A	A - 675
Local Obligor	7/1/05	4,080,000	Rancho California Water District CFD No 99-1	IAB	A - 676
Local Obligor	7/1/05	4,435,000	Rancho California Water District CFD No 88-3	IA D	A - 677
Local Obligor	7/1/05	3,540,000	Rancho California Water District	La Cresta Highlands/Tenaja ReAD No 32A	A - 678
Ů					
Authority	7/29/99	38,985,000	Riverside County Public Financing Authority - Final Report	Rancho Villages ReAD No 159 Sr Series A	A - 679
Authority	7/29/99	28,805,000	Riverside County Public Financing Authority - Final Report	Rancho Villages ReAD No 159 Jr Series B	A - 680
Authority	12/21/00	780,000	Riverside County Public Financing Authority	Rancho Villages AD 159 Jr Lien	A - 681
Local Obligor	7/29/99	43,031,000	Riverside County - Final Report	Rancho Villages ReAD No 159R	A - 682
Local Obligor	7/29/99	24,759,000	Riverside County - Final Report	Rancho Villages ReAD No 159R-S	A - 683
Local Obligor	12/21/00	780,000	Riverside County	Rancho Villages ReAD No 159	
Authority	2/9/00	13,085,000	Riverside County Public Financing Authority - Final Report	Menifee Village CFD 86-1 Jr Lien Ser B	A - 684
Authority	2/9/00	12,995,000	Riverside County Public Financing Authority - Final Report	Menifee Village CFD 86-1 Sr Lien Ser A	A - 685
Local Obligor	2/9/00	26,080,000	Riverside County CFD No 86-1 - Final Report	Menifee Village	A - 686
A 41 - 24	0/07/04	40 545 000	Pi with 0 and Pully Francisco Antonio Francisco	Minutes of the Property of the APA No. 404	A CO7
Authority	2/27/01	13,545,000	Riverside County Public Financing Authority - Final Report	Winchester Properties AD No 161	A - 687
Authority	2/27/01	11,290,000	Riverside County Public Financing Authority - Retired	Winchester Properties AD No 161	4 000
Local Obligor	2/27/01	3,971,000	Riverside County - Final Report	Winchester Properties ReAD No 161-R Series A	A - 688
Local Obligor	2/27/01	19,596,000	Riverside County - Final Report	Winchester Properties ReAD No 161-R Series B	A - 689
Local Obligor	2/27/01	4,638,000	Riverside County - Final Report	Winchester Properties ReAD No 161-R Series C	A - 690
Authority	8/5/03	4,550,000	Riverside County Public Financing Authority	Rancho Villages AD No 159	A - 691
Local Obligor	8/5/03	2,835,000	Riverside County	Rancho Villages AD No 159 Series C	A - 692
Local Obligor	8/5/03	1,715,000	Riverside County	Rancho Villages AD No 159 Series D	A - 693
Authority	12/14/04	102,785,000	Riverside County Public Financing Authority	Area No 1/Jurupa Vly/Mid-County/Desert Communities	A - 694
Local Obligor	12/14/04	24,865,000	Riverside County Redevelopment Agency	Area No 1	A - 695
Local Obligor	12/14/04	16,715,000	Riverside County Redevelopment Agency	Jurupa Valley	A - 696
Local Obligor	12/14/04	6,125,000	Riverside County Redevelopment Agency	Mid-County	A - 697
Local Obligor	12/14/04	34,840,000	Riverside County Redevelopment Agency	Desert Communities	A - 698
Local Obligor	12/14/04	20,240,000	Riverside County Redevelopment Agency	Interstate 215 Corridor	A - 699
Authority	8/17/05	144,075,000	Riverside County Public Financing Authority	Area No 1, Jurupa Vly, Mid-Co, Desert Comm & 1-215 Corridor	A - 700
Local Obligor	8/17/05	29,055,000	Riverside County Redevelopment Agency	Area No 1 Series A	A - 701
Local Obligor	8/17/05	60,220,000	Riverside County Redevelopment Agency	Jurupa Vly Ser B	A - 702
Local Obligor	8/17/05	12,385,000	Riverside County Redevelopment Agency	Mid-County Ser C	A - 703
Local Obligor	8/17/05	16,995,000	Riverside County Redevelopment Agency	Desert Communities Series D	A - 704
Local Obligor	8/17/05	25,420,000	Riverside County Redevelopment Agency	Interstate 215 Corridor Series E	A - 705
Authority	10/11/06	160 720 000	Diverside County Dublic Financing Authority	Jurupa Vly, Desert Comm & Interstate 215 Corridor Ser A	A - 706
Authority Local Obligor	10/11/06 10/11/06	169,720,000 68,740,000	Riverside County Public Financing Authority Riverside County Redevelopment Agency	Jurupa Vly Area Ser B	A - 707
Local Obligor			Riverside County Redevelopment Agency Riverside County Redevelopment Agency		
Local Obligor	10/11/06 10/11/06	71,725,000 29,255,000	Riverside County Redevelopment Agency	Desert Communities Area Ser D Interstate 215 Corridor Area Ser E	A - 708 A - 709
Local Obligor	10/11/00	29,233,000	Niverside County Nedevelopment Agency	interstate 213 contact Area del E	A-103
Authority	10/18/06	33,820,000	Riverside County Public Financing Authority	Area No 1 & Mid-County Ser B	A - 710
Local Obligor	10/18/06	22,045,000	Riverside County Redevelopment Agency	Area No 1 Ser A	A - 711
Local Obligor	10/18/06	11,775,000	Riverside County Redevelopment Agency	Mid-County Area Ser C	A - 712
Authority	12/12/01	16,730,000	Riverside Public Financing Authority	Superior Lien Series A	A - 713
Authority	12/12/01	1,620,000	Riverside Public Financing Authority	Sub Series B	A - 714
Local Obligor	12/12/01	4,250,000	Riverside CFD No 86-1 - Retired	Mission Grove IA No 1 Series B	
Local Obligor	12/12/01	14,100,000	Riverside CFD No 86-1	Series A	A - 715
Local Obligor	12/12/01	1,955,000	Riverside CFD No 2002-1	Orangecrest Series C	A - 716
Authority	4/10/07	14,850,000	Riverside Public Financing Authority	Downtown/Aprt Merged & Casa Blanca Ser B	A - 717

CAL STATUS REPO	ORT				
Authority	4/10/07	8,340,000	Riverside Public Financing Authority	Downtown/Aprt Merged & Casa Blanca Ser A	A - 718
Local Obligor	4/10/07	1,030,000	Riverside Redevelopment Agency	Downtown/Airport Merged Area Series B-1	A - 719
Local Obligor	4/10/07	9,110,000	Riverside Redevelopment Agency	Downtown/Airport Merged Area Series B-2	A - 720
Local Obligor	4/10/07	7,310,000	Riverside Redevelopment Agency	Casa Blanca Area Series C-1	A - 721
Local Obligor	4/10/07	5,740,000	Riverside Redevelopment Agency	Casa Blanca Area Series C-2	A - 722
Authority	4/10/07	89,205,000	Riverside Public Financing Authority	Univ Corr/Sycamore Cnyn, Arlington, Hunter Pk/Northside, Magnolia Ctr & La Sierra/Arlanza Ser C	A - 723
Authority	4/10/07	43,875,000	Riverside Public Financing Authority	Univ Corr/Sycamore Cnyn, Arlington, Hunter Pk/Northside, Magnolia Ctr & La Sierra/Arlanza Ser D	A - 725
Local Obligor	4/10/07	9,620,000	Riverside Redevelopment Agency	Univ Corridor/Sycamore Canyon Merged Area Series A-1	A - 726
Local Obligor	4/10/07	15,380,000	Riverside Redevelopment Agency	Univ Corridor/Sycamore Canyon Merged Area Series A-2	A - 727
Local Obligor	4/10/07	11,910,000	Riverside Redevelopment Agency	Arlington Area Series D-1	A - 728
Local Obligor	4/10/07	7,140,000	Riverside Redevelopment Agency	Arlington Area Series D-2	A - 729
Local Obligor	4/10/07	23,500,000	Riverside Redevelopment Agency	Hunter Pk/Northside Area Series E-1	A - 730
Local Obligor	4/10/07	845,000	Riverside Redevelopment Agency - Retired	Hunter Pk/Northside Area Series E-2	
Local Obligor	4/10/07	5,070,000	Riverside Redevelopment Agency	Magnolia Ctr Area Series F-1	A - 731
Local Obligor	4/10/07	12,375,000	Riverside Redevelopment Agency	Magnolia Ctr Area Series F-2	A - 732
Local Obligor	4/10/07	39,105,000	Riverside Redevelopment Agency	La Sierra/Arlanza Area Series G-1	A - 733
Local Obligor	4/10/07	8,135,000	Riverside Redevelopment Agency	La Sierra/Arlanza Area Series G-2	A - 734
Authority	7/24/98	7,180,000	Val Verde Unified School District Financing Authority	Series A	A - 735
Authority	6/27/03	29,450,000	Val Verde Unified School District Financing Authority		A - 736
Local Obligor	7/29/98	15,785,000	Val Verde Unified School District CFD No 87-1		A - 737
Local Obligor	7/29/98	3,465,787	Val Verde Unified School District CFD No 98-1		A - 738
Local Obligor	7/29/98	14,845,000	Perris Union High School District CFD No 87-1		A - 740
Authority	5/20/05	18,255,000	Western Riverside Water and Wastewater Financing Authority	Eastern Municipal Water Dist Multiple Imp Districts	A - 741
Local Obligor	5/20/05	160,000	Eastern Municipal Water District	ID No 15 Series 3	A - 743
Local Obligor	5/20/05	250,000	Eastern Municipal Water District - Retired	ID No 16 Series 6	
Local Obligor	5/20/05	290,000	Eastern Municipal Water District	ID No 18 Series 5	A - 744
Local Obligor	5/20/05	290,000	Eastern Municipal Water District	ID No 20 Series 4	A - 745
Local Obligor	5/20/05	2,350,000	Eastern Municipal Water District	ID No 22 Series 4	A - 746
Local Obligor	5/20/05	700,000	Eastern Municipal Water District	ID No 24 Series 4	A - 747
Local Obligor	5/20/05	1,025,000	Eastern Municipal Water District	ID No U-2 Series 7	A - 748
Local Obligor	5/20/05	400,000	Eastern Municipal Water District	ID No U-4 Series 3	A - 749
Local Obligor	5/20/05	115,000	Eastern Municipal Water District	ID No U-5 Series 3	A - 750
Local Obligor	5/20/05	140,000	Eastern Municipal Water District	ID No U-7 Series 5	A - 751
Local Obligor	5/20/05	5,200,000	Eastern Municipal Water District	ID No U-8 Series 4	A - 752
Local Obligor	5/20/05	550,000	Eastern Municipal Water District	ID No U-10 Series 2	A - 753 A - 754
Local Obligor Local Obligor	5/20/05 5/20/05	400,000 500,000	Eastern Municipal Water District Eastern Municipal Water District - Retired	ID No U-12 Series 1 ID No U-13 Series 4	A - 754
Local Obligor	5/20/05	125,000	Eastern Municipal Water District - Retired	ID No U-16 Series 3	
Local Obligor	5/20/05	1,600,000	Eastern Municipal Water District	ID No U-18 Series 1	A - 755
Local Obligor	5/20/05	650,000	Eastern Municipal Water District	ID No U-19 Series 2	A - 756
Local Obligor	5/20/05	200,000	Eastern Municipal Water District	ID No U-21 Series 1	A - 757
Local Obligor	5/20/05	3,200,000	Eastern Municipal Water District	ID No U-22 Series 1	A - 758
Local Obligor	5/20/05	110,000	Eastern Municipal Water District	ID No U-14 Series 2	A - 759
Authority	8/30/06	40,615,000	Western Riverside Water and Wastewater Financing Authority	Sr Series A	A - 760
Authority	8/30/06	4,400,000	Western Riverside Water and Wastewater Financing Authority	Jr Series B	A - 761
Local Obligor	8/30/06	2,555,000	Eastern Municipal Water District CFD No 2001-01	French Vly IA B	A - 762
Local Obligor	8/30/06	6,680,000	Eastern Municipal Water District CFD No 2001-02	Springfield II/Arbor Glen IA A	A - 763
Local Obligor	8/30/06	1,165,000	Eastern Municipal Water District CFD No 2001-02	Springfield II/Arbor Glen IA B	A - 764
Local Obligor	8/30/06	4,350,000	Eastern Municipal Water District CFD No 2002-03	The Willows	A - 765
Local Obligor	8/30/06	3,480,000	Eastern Municipal Water District CFD No 2002-4	Sheffield/Rancho Bella Vista IA 1	A - 766
Local Obligor	8/30/06	5,750,000	Eastern Municipal Water District CFD No 2002-4	Sheffield/Rancho Bella Vista IA 2	A - 767
Local Obligor	8/30/06	1,900,000	Eastern Municipal Water District CFD No 2002-4	Sheffield/Rancho Bella Vista IA 5	A - 768
Local Obligor	8/30/06	9,940,000	Eastern Municipal Water District CFD No 2002-06	Morgan Hill IA A	A - 769
Local Obligor	8/30/06	4,985,000	Eastern Municipal Water District CFD No 2002-08	Serena Hills	A - 770
Local Obligor	8/30/06	4,210,000	Eastern Municipal Water District CFD No 2002-10	Summit Ridge	A - 771
Authority	8/12/09	31,625,000	Western Riverside Water and Wastewater Financing Authority	Eastern Municipal WD IDs	A - 772
Local Obligor	8/12/09	3,093,000	Eastern Municipal Water District	ID No U-9	A - 773
Local Obligor	8/12/09	9,000,000	Eastern Municipal Water District	ID No U-35	A - 774
Local Obligor	8/12/09	9,012,000	Eastern Municipal Water District	ID No U-36	A - 775
, - 3 -		, , , , , , , , , , , , , , , , , , ,	·		

YEARLY FISCA	L STATUS REPO	RT				
	Local Obligor	8/12/09	400,000	Eastern Municipal Water District	ID No U-15	A - 776
	Local Obligor	8/12/09	2,000,000	Eastern Municipal Water District	ID No U-22	A - 777
	Local Obligor	8/12/09	320,000	Eastern Municipal Water District	ID No U-20	A - 778
	Local Obligor	8/12/09	2,700,000	Eastern Municipal Water District	ID No U-6	A - 779
	Local Obligor	8/12/09	1,150,000	Eastern Municipal Water District	ID No U-17	A - 780
	Local Obligor	8/12/09	2,350,000	Eastern Municipal Water District	ID No 23	A - 781
	Local Obligor	8/12/09	900,000	Eastern Municipal Water District	ID No U-4	A - 782
	Local Obligor	8/12/09	700,000	Eastern Municipal Water District	ID No 21	A - 783
C						
Sacramento	A 41	0/40/07	45 405 000	O.P. and D. and	Harte W. Malth Co., see Old Discount	4 704
	Authority	3/10/97	15,485,000	California Local Government Finance Authority	Marin VIy Mobile Country Club Prk Ser A	A - 784
	LOAN	3/10/97	15,485,000	Novato	Marin Vly Mobile Country Club Park	
	Authority	8/19/05	90,875,000	Elk Grove Finance Authority	East Franklin & Poppy Ridge CFDs	A - 785
	Local Obligor	8/19/05	57,960,000	Elk Grove CFD No 2002-1	East Franklin	A - 786
	Local Obligor	8/19/05	32,915,000	Elk Grove CFD No 2002-1 Elk Grove CFD No 2003-1	Poppy Ridge	A - 787
	Local Obligor	6/19/03	32,913,000	LIK GIOVE CFD NO 2003-1	горру кійде	A - 101
	Authority	5/9/06	15,900,000	Elk Grove Finance Authority	Ponny Pidgo CED No 2002 4	A - 788
	Local Obligor	5/9/06	15,900,000	Elk Grove CFD No 2003-1	Poppy Ridge CFD No 2003-1 Poppy Ridge	A - 789
	Local Obligor	5/9/06	15,900,000	EIR GIOVE CFD NO 2003-1	Рорру Riage	A - 705
	Authority	3/19/98	2,860,000	Folsom Public Financing Authority		A - 790
	Local Obligor	3/24/98	2,105,403	Folsom	Hannaford Cross AD No 1990-1	A - 790 A - 791
	Local Obligor	3/24/90	2,103,403	rosoni	Hallilatora Closs AD No 1990-1	A-791
	Authority	3/18/99	6,125,000	Folsom Public Financing Authority	AD Nos 93-2, 94-3, 95-1 and 95-2	A - 792
	Local Obligor	3/18/99	1,305,000	Folsom	Cresleigh Natoma ADNo 95-2	A - 793
	Local Obligor	3/18/99	1,860,000	Folsom	Ridgeview AD No 95-1	A - 794
	Local Obligor	3/18/99	1,905,000	Folsom	Cobble Hills Ridge AD No 94-3	A - 795
	Local Obligor	3/18/99	680,000	Folsom	Legends AD No 93-2	A - 796
	200a. Obligoi	G/ 1 G/ G G	000,000	1 000111	25g0140715110002	A 100
	Authority	12/18/03	7,430,000	Folsom Public Financing Authority - Final Report	AD No 1989-1	A - 797
	Local Obligor	12/18/03	7,360,000	Folsom CFD No 7	AD No 1989-1	A - 798
			,,,,,,,,,,			
	Authority	5/19/04	14,685,000	Folsom Public Financing Authority	Sr Series A	A - 800
	Authority	5/19/04	7,800,000	Folsom Public Financing Authority	Sub Series B	A - 801
	Local Obligor	5/19/04	17,805,000	Folsom CFD No 7		A - 802
	Local Obligor	5/20/04	4,680,000	Folsom CFD No 8		A - 803
	Authority	6/26/07	70,425,000	Folsom Public Financing Authority	Series A & Sub Series B, CFD Nos 9, 10, 11 & 14	A - 804
	Local Obligor	6/26/07	1,710,000	Folsom CFD No 9	Willow Creek Estates South	A - 805
	Local Obligor	6/26/07	42,165,000	Folsom CFD No 10		A - 806
	Local Obligor	6/26/07	8,900,000	Folsom CFD No 11	Willow Springs	A - 807
	Local Obligor	6/26/07	17,650,000	Folsom CFD No 14	Parkway Phase II	A - 808
	Authority	7/23/08	11,955,000	Folsom Public Financing Authority	Prairie Oaks ReAD No 2008-01	A - 809
	Local Obligor	7/23/08	11,770,000	Folsom	Prairie Oaks ReAD No 2008-01	A - 810
	Authority	6/22/10	23,180,000	Folsom Public Financing Authority	CFD No 10 Series A & Sub B	A - 811
	Local Obligor	6/22/10	23,180,000	Folsom CFD No 10		A - 812
	Authority	7/27/11	10,855,000	Folsom Public Financing Authority	Series A & B	A - 813
	Local Obligor	7/27/11	10,855,000	Folsom CFD No 7		A - 814
	Authority	4/12/12	4,164,002	Folsom Public Financing Authority	AD No 1989-1	A - 815
	Local Obligor	12/18/03	7,360,000	Folsom	AD No 1989-1	A - 816
	Authority	7/12/12	15,034,361	Folsom Public Financing Authority		A - 818
	Local Obligor	7/12/12	11,807,377	Folsom CFD No 7		A - 819
	Local Obligor	7/12/12	3,226,984	Folsom CFD No 8		A - 820
	Authority	12/17/98	7,905,000	Sacramento City Financing Authority	North Natomas CFD No 2	A - 821
	Local Obligor	12/17/98	2,910,000	Sacramento North Natomas CFD No 2	0.4.4	A - 822
	Local Obligor	12/17/98	4,995,000	Sacramento North Natomas CFD No 2	Series A	A - 823

Del Paso Heights & Oak Park

Del Paso Heights

A - 824

Authority

LOAN

12/1/99

12/1/99

71,180,000 Sacramento City Financing Authority

10,060,000 Sacramento Redevelopment Agency

VEADLV	EICC AI	CTATHE	REPORT

	AL STATUS REPO	OINI				
	LOAN	12/1/99	17,855,000	Sacramento Redevelopment Agency	Oak Park	
	Authority	11/17/05	92,372,236	Sacramento City Financing Authority	Merged Downtown & Oak Park Series A	A - 825
	Authority	11/17/05	46,750,000	Sacramento City Financing Authority	Merged Downtown & Oak Park Series B	A - 826
	LOAN	11/1/05	83,528,493	Sacramento Redevelopment Agency	Downtown	
	LOAN	11/1/05	8,843,743	Sacramento Redevelopment Agency	Oak Park	
	LOAN	11/1/05	34,895,000	Sacramento Redevelopment Agency	Downtown	
	LOAN	11/1/05	11,855,000	Sacramento Redevelopment Agency	Oak Park	
				. ,		
	Authority	2/17/06	17,475,000	Sacramento City Financing Authority	Del Paso Heights & Oak Park Series A	A - 827
	Authority	2/17/06	3,735,000	Sacramento City Financing Authority	Del Paso Heights Series B	A - 828
	LOAN	3/1/06	5,630,000	Sacramento Redevelopment Agency	Del Paso Heights	7. 020
	LOAN	3/1/06	11,845,000	Sacramento Redevelopment Agency	Oak Park	
	LOAN	3/1/06	3,735,000	Sacramento Redevelopment Agency	Del Paso Heights	
	20/114	0/1/00	0,700,000	Sastamento reservoispinent rigerity	Don add Holghid	
	Authority	12/12/03	33,695,588	Sacramento County Public Financing Authority	Mather/McClellan Merged & Del Paso Heights Series A	A - 829
	Authority	12/12/03	8,345,000	Sacramento County Public Financing Authority	Mather/McClellan Merged Series B	A - 830
	LOAN					A - 030
		12/12/03	27,630,000	Sacramento County Redevelopment Agency	Mather/McClellan Merged	
	LOAN	12/12/03	6,065,588	Sacramento County Redevelopment Agency	Del Paso Heights	
	LOAN	12/1/03	8,345,000	Sacramento County Redevelopment Agency	Mather/McClellan	
	A 4 lo	40/40/00	40.000.000	Consequents County Bubble Financia A. d. 27	Al Community O. Allistoi Flor Codes C	A 001
	Authority	12/12/03	12,880,000	Sacramento County Public Financing Authority	N Sacramento & Alkalai Flat Series C	A - 831
	LOAN	12/1/03	7,705,000	Sacramento County Redevelopment Agency	N Sacramento	
	LOAN	12/1/03	5,175,000	Sacramento County Redevelopment Agency	Alkalai Flat	
	Authority	2/14/08	24,765,000	Sacramento County Public Financing Authority	Mather/McClellan Merged Area Series A	A - 832
	LOAN	3/5/08	24,765,000	Sacramento County Redevelopment Agency	Mather/McClellan Merged Area	
	Authority	2/14/08	23,780,000	Sacramento County Public Financing Authority	Mather/McClellan Merged Area Series B	A - 833
	LOAN	2/14/08	23,780,000	Sacramento County Redevelopment Agency	Mather/McClellan Merged Area	
San Bernardino						
	Authority	12/14/06	7,530,000	Adelanto Public Financing Authority	AD No 1A & No 1B	A - 834
	Local Obligor	2/23/94	10,210,000	Adelanto Public Financing Authority		A - 835
	Local Obligor	2/23/94	2,075,000	Adelanto Public Financing Authority		A - 836
	Authority	11/22/05	8,875,000	Big Bear Lake Financing Authority	Big Bear Lake & Moonridge	A - 837
	LOAN	12/1/05	8,875,000 7,805,563	Big Bear Lake Financing Authority Big Bear Lake Improvement Agency	Big Bear Lake & Moonridge Big Bear Lake	A - 837
	-				· · · · · · · · · · · · · · · · · · ·	A - 837
	LOAN	12/1/05 12/1/05	7,805,563 1,069,438	Big Bear Lake Improvement Agency	Big Bear Lake Moonridge	
	LOAN	12/1/05	7,805,563	Big Bear Lake Improvement Agency	Big Bear Lake	A - 838
	LOAN LOAN	12/1/05 12/1/05	7,805,563 1,069,438	Big Bear Lake Improvement Agency Big Bear Lake Improvement Agency	Big Bear Lake Moonridge	
	LOAN LOAN Authority	12/1/05 12/1/05 1/26/04	7,805,563 1,069,438 14,560,000	Big Bear Lake Improvement Agency Big Bear Lake Improvement Agency Chino Hills Financing Authority - Final Report	Big Bear Lake Moonridge CFD Nos 1, 2, 4, 5 & 8	A - 838
	LOAN LOAN Authority Local Obligor	12/1/05 12/1/05 1/26/04 1/27/04	7,805,563 1,069,438 14,560,000 5,815,000	Big Bear Lake Improvement Agency Big Bear Lake Improvement Agency Chino Hills Financing Authority - Final Report Chino Hills CFD No 1 - Final Report	Big Bear Lake Moonridge CFD Nos 1, 2, 4, 5 & 8 Rolling Ridge	A - 838 A - 839
	LOAN LOAN Authority Local Obligor Local Obligor	12/1/05 12/1/05 1/26/04 1/27/04 1/27/04	7,805,563 1,069,438 14,560,000 5,815,000 3,725,000	Big Bear Lake Improvement Agency Big Bear Lake Improvement Agency Chino Hills Financing Authority - Final Report Chino Hills CFD No 1 - Final Report Chino Hills CFD No 2 - Final Report	Big Bear Lake Moonridge CFD Nos 1, 2, 4, 5 & 8 Rolling Ridge Los Ranchos	A - 838 A - 839 A - 840
	LOAN LOAN Authority Local Obligor Local Obligor Local Obligor	12/1/05 12/1/05 1/26/04 1/27/04 1/27/04 1/27/04	7,805,563 1,069,438 14,560,000 5,815,000 3,725,000 1,805,000	Big Bear Lake Improvement Agency Big Bear Lake Improvement Agency Chino Hills Financing Authority - Final Report Chino Hills CFD No 1 - Final Report Chino Hills CFD No 2 - Final Report Chino Hills CFD No 4 - Final Report	Big Bear Lake Moonridge CFD Nos 1, 2, 4, 5 & 8 Rolling Ridge Los Ranchos The Oaks Area	A - 838 A - 839 A - 840 A - 841
	LOAN LOAN Authority Local Obligor Local Obligor Local Obligor Local Obligor	12/1/05 12/1/05 1/26/04 1/27/04 1/27/04 1/27/04 1/27/04	7,805,563 1,069,438 14,560,000 5,815,000 3,725,000 1,805,000 1,340,000	Big Bear Lake Improvement Agency Big Bear Lake Improvement Agency Chino Hills Financing Authority - Final Report Chino Hills CFD No 1 - Final Report Chino Hills CFD No 2 - Final Report Chino Hills CFD No 4 - Final Report Chino Hills CFD No 5 - Final Report	Big Bear Lake Moonridge CFD Nos 1, 2, 4, 5 & 8 Rolling Ridge Los Ranchos The Oaks Area Soquel Canyon, Rincon & Woodview	A - 838 A - 839 A - 840 A - 841 A - 842
	LOAN LOAN Authority Local Obligor Local Obligor Local Obligor Local Obligor	12/1/05 12/1/05 1/26/04 1/27/04 1/27/04 1/27/04 1/27/04	7,805,563 1,069,438 14,560,000 5,815,000 3,725,000 1,805,000 1,340,000	Big Bear Lake Improvement Agency Big Bear Lake Improvement Agency Chino Hills Financing Authority - Final Report Chino Hills CFD No 1 - Final Report Chino Hills CFD No 2 - Final Report Chino Hills CFD No 4 - Final Report Chino Hills CFD No 5 - Final Report	Big Bear Lake Moonridge CFD Nos 1, 2, 4, 5 & 8 Rolling Ridge Los Ranchos The Oaks Area Soquel Canyon, Rincon & Woodview	A - 838 A - 839 A - 840 A - 841 A - 842
	LOAN LOAN Authority Local Obligor Local Obligor Local Obligor Local Obligor Local Obligor	12/1/05 12/1/05 1/26/04 1/27/04 1/27/04 1/27/04 1/27/04 1/27/04	7,805,563 1,069,438 14,560,000 5,815,000 3,725,000 1,805,000 1,340,000 1,875,000	Big Bear Lake Improvement Agency Big Bear Lake Improvement Agency Chino Hills Financing Authority - Final Report Chino Hills CFD No 1 - Final Report Chino Hills CFD No 2 - Final Report Chino Hills CFD No 4 - Final Report Chino Hills CFD No 5 - Final Report Chino Hills CFD No 8 - Final Report	Big Bear Lake Moonridge CFD Nos 1, 2, 4, 5 & 8 Rolling Ridge Los Ranchos The Oaks Area Soquel Canyon, Rincon & Woodview Butterfield	A - 838 A - 839 A - 840 A - 841 A - 842 A - 843
	LOAN LOAN Authority Local Obligor Local Obligor Local Obligor Local Obligor Local Obligor Authority	12/1/05 12/1/05 1/26/04 1/27/04 1/27/04 1/27/04 1/27/04 1/27/04 8/17/06	7,805,563 1,069,438 14,560,000 5,815,000 3,725,000 1,805,000 1,340,000 1,875,000	Big Bear Lake Improvement Agency Big Bear Lake Improvement Agency Chino Hills Financing Authority - Final Report Chino Hills CFD No 1 - Final Report Chino Hills CFD No 2 - Final Report Chino Hills CFD No 4 - Final Report Chino Hills CFD No 5 - Final Report Chino Hills CFD No 8 - Final Report Chino Hills Financing Authority	Big Bear Lake Moonridge CFD Nos 1, 2, 4, 5 & 8 Rolling Ridge Los Ranchos The Oaks Area Soquel Canyon, Rincon & Woodview Butterfield CFD Nos 1, 2, 4, 5, 6 & 8	A - 838 A - 839 A - 840 A - 841 A - 842 A - 843
	LOAN LOAN Authority Local Obligor	12/1/05 12/1/05 1/26/04 1/27/04 1/27/04 1/27/04 1/27/04 1/27/04 1/27/04 8/17/06 8/17/06	7,805,563 1,069,438 14,560,000 5,815,000 3,725,000 1,805,000 1,840,000 49,660,000 5,610,000 17,845,000	Big Bear Lake Improvement Agency Big Bear Lake Improvement Agency Chino Hills Financing Authority - Final Report Chino Hills CFD No 1 - Final Report Chino Hills CFD No 2 - Final Report Chino Hills CFD No 4 - Final Report Chino Hills CFD No 5 - Final Report Chino Hills CFD No 8 - Final Report Chino Hills Financing Authority Chino Hills CFD No 1 Chino Hills CFD No 1	Big Bear Lake Moonridge CFD Nos 1, 2, 4, 5 & 8 Rolling Ridge Los Ranchos The Oaks Area Soquel Canyon, Rincon & Woodview Butterfield CFD Nos 1, 2, 4, 5, 6 & 8 Rolling Ridge Los Ranchos	A - 838 A - 839 A - 840 A - 841 A - 842 A - 843 A - 844 A - 845 A - 846
	LOAN LOAN Authority Local Obligor	12/1/05 12/1/05 1/26/04 1/27/04 1/27/04 1/27/04 1/27/04 1/27/04 8/17/06 8/17/06 8/17/06	7,805,563 1,069,438 14,560,000 5,815,000 1,805,000 1,340,000 1,875,000 49,660,000 5,610,000 17,845,000 4,320,000	Big Bear Lake Improvement Agency Big Bear Lake Improvement Agency Chino Hills Financing Authority - Final Report Chino Hills CFD No 1 - Final Report Chino Hills CFD No 2 - Final Report Chino Hills CFD No 4 - Final Report Chino Hills CFD No 5 - Final Report Chino Hills CFD No 8 - Final Report Chino Hills Financing Authority Chino Hills CFD No 1 Chino Hills CFD No 2 Chino Hills CFD No 4	Big Bear Lake Moonridge CFD Nos 1, 2, 4, 5 & 8 Rolling Ridge Los Ranchos The Oaks Area Soquel Canyon, Rincon & Woodview Butterfield CFD Nos 1, 2, 4, 5, 6 & 8 Rolling Ridge Los Ranchos The Oaks Area	A - 838 A - 839 A - 840 A - 841 A - 842 A - 843 A - 844 A - 845 A - 846 A - 847
	LOAN LOAN Authority Local Obligor	12/1/05 12/1/05 1/26/04 1/27/04 1/27/04 1/27/04 1/27/04 1/27/04 8/17/06 8/17/06 8/17/06 8/17/06 8/17/06	7,805,563 1,069,438 14,560,000 5,815,000 1,805,000 1,340,000 1,875,000 49,660,000 5,610,000 17,845,000 4,320,000 18,175,000	Big Bear Lake Improvement Agency Big Bear Lake Improvement Agency Chino Hills Financing Authority - Final Report Chino Hills CFD No 1 - Final Report Chino Hills CFD No 2 - Final Report Chino Hills CFD No 4 - Final Report Chino Hills CFD No 5 - Final Report Chino Hills CFD No 8 - Final Report Chino Hills CFD No 8 - Final Report Chino Hills CFD No 1 Chino Hills CFD No 1 Chino Hills CFD No 2 Chino Hills CFD No 4 Chino Hills CFD No 5	Big Bear Lake Moonridge CFD Nos 1, 2, 4, 5 & 8 Rolling Ridge Los Ranchos The Oaks Area Soquel Canyon, Rincon & Woodview Butterfield CFD Nos 1, 2, 4, 5, 6 & 8 Rolling Ridge Los Ranchos The Oaks Area Soquel Canyon, Rincon & Woodview	A - 838 A - 839 A - 840 A - 841 A - 842 A - 843 A - 844 A - 845 A - 846 A - 847 A - 848
	LOAN LOAN Authority Local Obligor	12/1/05 12/1/05 11/26/04 1/27/04 1/27/04 1/27/04 1/27/04 1/27/04 8/17/06 8/17/06 8/17/06 8/17/06 8/17/06 8/17/06	7,805,563 1,069,438 14,560,000 5,815,000 3,725,000 1,805,000 1,340,000 1,875,000 49,660,000 17,845,000 4,320,000 18,175,000 2,040,000	Big Bear Lake Improvement Agency Big Bear Lake Improvement Agency Chino Hills Financing Authority - Final Report Chino Hills CFD No 1 - Final Report Chino Hills CFD No 2 - Final Report Chino Hills CFD No 4 - Final Report Chino Hills CFD No 5 - Final Report Chino Hills CFD No 8 - Final Report Chino Hills CFD No 1 Chino Hills CFD No 1 Chino Hills CFD No 2 Chino Hills CFD No 4 Chino Hills CFD No 5 Chino Hills CFD No 5 Chino Hills CFD No 6	Big Bear Lake Moonridge CFD Nos 1, 2, 4, 5 & 8 Rolling Ridge Los Ranchos The Oaks Area Soquel Canyon, Rincon & Woodview Butterfield CFD Nos 1, 2, 4, 5, 6 & 8 Rolling Ridge Los Ranchos The Oaks Area Soquel Canyon, Rincon & Woodview Carbon Canyon, Rincon & Woodview Carbon Canyon Area	A - 838 A - 839 A - 840 A - 841 A - 842 A - 843 A - 844 A - 845 A - 846 A - 847 A - 848 A - 849
	LOAN LOAN Authority Local Obligor	12/1/05 12/1/05 1/26/04 1/27/04 1/27/04 1/27/04 1/27/04 1/27/04 8/17/06 8/17/06 8/17/06 8/17/06 8/17/06	7,805,563 1,069,438 14,560,000 5,815,000 1,805,000 1,340,000 1,875,000 49,660,000 5,610,000 17,845,000 4,320,000 18,175,000	Big Bear Lake Improvement Agency Big Bear Lake Improvement Agency Chino Hills Financing Authority - Final Report Chino Hills CFD No 1 - Final Report Chino Hills CFD No 2 - Final Report Chino Hills CFD No 4 - Final Report Chino Hills CFD No 5 - Final Report Chino Hills CFD No 8 - Final Report Chino Hills CFD No 8 - Final Report Chino Hills CFD No 1 Chino Hills CFD No 1 Chino Hills CFD No 2 Chino Hills CFD No 4 Chino Hills CFD No 5	Big Bear Lake Moonridge CFD Nos 1, 2, 4, 5 & 8 Rolling Ridge Los Ranchos The Oaks Area Soquel Canyon, Rincon & Woodview Butterfield CFD Nos 1, 2, 4, 5, 6 & 8 Rolling Ridge Los Ranchos The Oaks Area Soquel Canyon, Rincon & Woodview	A - 838 A - 839 A - 840 A - 841 A - 842 A - 843 A - 844 A - 845 A - 846 A - 847 A - 848
	LOAN LOAN Authority Local Obligor	12/1/05 12/1/05 11/26/04 1/27/04 1/27/04 1/27/04 1/27/04 1/27/04 8/17/06 8/17/06 8/17/06 8/17/06 8/17/06 8/17/06	7,805,563 1,069,438 14,560,000 5,815,000 1,805,000 1,840,000 1,875,000 49,660,000 5,610,000 17,845,000 4,320,000 18,175,000 2,040,000 1,670,000	Big Bear Lake Improvement Agency Big Bear Lake Improvement Agency Chino Hills Financing Authority - Final Report Chino Hills CFD No 1 - Final Report Chino Hills CFD No 2 - Final Report Chino Hills CFD No 4 - Final Report Chino Hills CFD No 5 - Final Report Chino Hills CFD No 8 - Final Report Chino Hills CFD No 1 Chino Hills CFD No 1 Chino Hills CFD No 2 Chino Hills CFD No 4 Chino Hills CFD No 5 Chino Hills CFD No 5 Chino Hills CFD No 6 Chino Hills CFD No 8	Big Bear Lake Moonridge CFD Nos 1, 2, 4, 5 & 8 Rolling Ridge Los Ranchos The Oaks Area Soquel Canyon, Rincon & Woodview Butterfield CFD Nos 1, 2, 4, 5, 6 & 8 Rolling Ridge Los Ranchos The Oaks Area Soquel Canyon, Rincon & Woodview Carbon Canyon Rincon & Woodview Carbon Canyon Area Butterfield	A - 838 A - 839 A - 840 A - 841 A - 842 A - 843 A - 844 A - 845 A - 846 A - 847 A - 848 A - 849 A - 850
	LOAN LOAN Authority Local Obligor	12/1/05 12/1/05 1/26/04 1/27/04 1/27/04 1/27/04 1/27/04 1/27/04 8/17/06 8/17/06 8/17/06 8/17/06 8/17/06 8/17/06	7,805,563 1,069,438 14,560,000 5,815,000 1,805,000 1,340,000 1,875,000 49,660,000 5,610,000 17,845,000 4,320,000 18,175,000 2,040,000 1,670,000	Big Bear Lake Improvement Agency Big Bear Lake Improvement Agency Chino Hills Financing Authority - Final Report Chino Hills CFD No 1 - Final Report Chino Hills CFD No 2 - Final Report Chino Hills CFD No 4 - Final Report Chino Hills CFD No 5 - Final Report Chino Hills CFD No 8 - Final Report Chino Hills CFD No 8 - Final Report Chino Hills CFD No 1 Chino Hills CFD No 1 Chino Hills CFD No 2 Chino Hills CFD No 5 Chino Hills CFD No 6 Chino Hills CFD No 8 Chino Public Financing Authority	Big Bear Lake Moonridge CFD Nos 1, 2, 4, 5 & 8 Rolling Ridge Los Ranchos The Oaks Area Soquel Canyon, Rincon & Woodview Butterfield CFD Nos 1, 2, 4, 5, 6 & 8 Rolling Ridge Los Ranchos The Oaks Area Soquel Canyon, Rincon & Woodview Carbon Canyon, Rincon & Woodview Carbon Canyon Area	A - 838 A - 839 A - 840 A - 841 A - 842 A - 843 A - 844 A - 845 A - 846 A - 847 A - 848 A - 849 A - 850
	LOAN LOAN Authority Local Obligor	12/1/05 12/1/05 1/26/04 1/27/04 1/27/04 1/27/04 1/27/04 1/27/04 8/17/06 8/17/06 8/17/06 8/17/06 8/17/06 8/17/06 8/17/06	7,805,563 1,069,438 14,560,000 5,815,000 1,805,000 1,340,000 1,875,000 49,660,000 5,610,000 17,845,000 4,320,000 18,175,000 2,040,000 1,670,000 10,545,000 8,460,000	Big Bear Lake Improvement Agency Big Bear Lake Improvement Agency Chino Hills Financing Authority - Final Report Chino Hills CFD No 1 - Final Report Chino Hills CFD No 2 - Final Report Chino Hills CFD No 4 - Final Report Chino Hills CFD No 5 - Final Report Chino Hills CFD No 8 - Final Report Chino Hills CFD No 1 - Final Report Chino Hills CFD No 1 Chino Hills CFD No 2 Chino Hills CFD No 2 Chino Hills CFD No 5 Chino Hills CFD No 6 Chino Hills CFD No 8 Chino Public Financing Authority Chino Public Financing Authority Chino CFD No 99-1	Big Bear Lake Moonridge CFD Nos 1, 2, 4, 5 & 8 Rolling Ridge Los Ranchos The Oaks Area Soquel Canyon, Rincon & Woodview Butterfield CFD Nos 1, 2, 4, 5, 6 & 8 Rolling Ridge Los Ranchos The Oaks Area Soquel Canyon, Rincon & Woodview Carbon Canyon Rincon & Woodview Carbon Canyon Area Butterfield	A - 838 A - 839 A - 840 A - 841 A - 842 A - 843 A - 844 A - 845 A - 846 A - 847 A - 848 A - 849 A - 850 A - 851 A - 852
	LOAN LOAN Authority Local Obligor	12/1/05 12/1/05 1/26/04 1/27/04 1/27/04 1/27/04 1/27/04 1/27/04 8/17/06 8/17/06 8/17/06 8/17/06 8/17/06 8/17/06	7,805,563 1,069,438 14,560,000 5,815,000 1,805,000 1,340,000 1,875,000 49,660,000 5,610,000 17,845,000 4,320,000 18,175,000 2,040,000 1,670,000	Big Bear Lake Improvement Agency Big Bear Lake Improvement Agency Chino Hills Financing Authority - Final Report Chino Hills CFD No 1 - Final Report Chino Hills CFD No 2 - Final Report Chino Hills CFD No 4 - Final Report Chino Hills CFD No 5 - Final Report Chino Hills CFD No 8 - Final Report Chino Hills CFD No 8 - Final Report Chino Hills CFD No 1 Chino Hills CFD No 1 Chino Hills CFD No 2 Chino Hills CFD No 5 Chino Hills CFD No 6 Chino Hills CFD No 8 Chino Public Financing Authority	Big Bear Lake Moonridge CFD Nos 1, 2, 4, 5 & 8 Rolling Ridge Los Ranchos The Oaks Area Soquel Canyon, Rincon & Woodview Butterfield CFD Nos 1, 2, 4, 5, 6 & 8 Rolling Ridge Los Ranchos The Oaks Area Soquel Canyon, Rincon & Woodview Carbon Canyon Rincon & Woodview Carbon Canyon Area Butterfield	A - 838 A - 839 A - 840 A - 841 A - 842 A - 843 A - 844 A - 845 A - 846 A - 847 A - 848 A - 849 A - 850
	LOAN LOAN Authority Local Obligor	12/1/05 12/1/05 12/1/05 1/26/04 1/27/04 1/27/04 1/27/04 1/27/04 8/17/06 8/17/06 8/17/06 8/17/06 8/17/06 8/17/06 12/7/06	7,805,563 1,069,438 14,560,000 5,815,000 1,805,000 1,340,000 1,875,000 49,660,000 5,610,000 17,845,000 4,320,000 18,175,000 2,040,000 1,670,000 10,545,000 8,460,000 2,085,000	Big Bear Lake Improvement Agency Big Bear Lake Improvement Agency Chino Hills Financing Authority - Final Report Chino Hills CFD No 1 - Final Report Chino Hills CFD No 2 - Final Report Chino Hills CFD No 5 - Final Report Chino Hills CFD No 8 - Final Report Chino Hills CFD No 8 - Final Report Chino Hills CFD No 1 Chino Hills CFD No 1 Chino Hills CFD No 2 Chino Hills CFD No 2 Chino Hills CFD No 5 Chino Hills CFD No 6 Chino Hills CFD No 6 Chino Hills CFD No 8 Chino Fublic Financing Authority Chino CFD No 99-1 Chino CFD No 2000-1	Big Bear Lake Moonridge CFD Nos 1, 2, 4, 5 & 8 Rolling Ridge Los Ranchos The Oaks Area Soquel Canyon, Rincon & Woodview Butterfield CFD Nos 1, 2, 4, 5, 6 & 8 Rolling Ridge Los Ranchos The Oaks Area Soquel Canyon, Rincon & Woodview Carbon Canyon, Rincon & Woodview Carbon Canyon Area Butterfield CFD Nos 99-1 & 2000-1	A - 838 A - 839 A - 840 A - 841 A - 842 A - 843 A - 844 A - 845 A - 846 A - 847 A - 848 A - 849 A - 850 A - 851 A - 852 A - 853
	LOAN LOAN Authority Local Obligor	12/1/05 12/1/05 12/1/05 11/26/04 1/27/04 1/27/04 1/27/04 1/27/04 8/17/06 8/17/06 8/17/06 8/17/06 8/17/06 12/7/06 12/7/06	7,805,563 1,069,438 14,560,000 5,815,000 3,725,000 1,805,000 1,340,000 1,875,000 49,660,000 17,845,000 4,320,000 18,175,000 2,040,000 1,670,000 10,545,000 8,460,000 2,085,000	Big Bear Lake Improvement Agency Big Bear Lake Improvement Agency Chino Hills Financing Authority - Final Report Chino Hills CFD No 1 - Final Report Chino Hills CFD No 2 - Final Report Chino Hills CFD No 4 - Final Report Chino Hills CFD No 5 - Final Report Chino Hills CFD No 8 - Final Report Chino Hills CFD No 1 - Chino Hills CFD No 1 Chino Hills CFD No 2 Chino Hills CFD No 2 Chino Hills CFD No 5 Chino Hills CFD No 6 Chino Hills CFD No 8 Chino Hills CFD No 8 Chino Public Financing Authority Chino CFD No 99-1 Chino CFD No 2000-1	Big Bear Lake Moonridge CFD Nos 1, 2, 4, 5 & 8 Rolling Ridge Los Ranchos The Oaks Area Soquel Canyon, Rincon & Woodview Butterfield CFD Nos 1, 2, 4, 5, 6 & 8 Rolling Ridge Los Ranchos The Oaks Area Soquel Canyon, Rincon & Woodview Carbon Canyon Rincon & Woodview Carbon Canyon Area Butterfield	A - 838 A - 839 A - 840 A - 841 A - 842 A - 843 A - 844 A - 845 A - 846 A - 847 A - 848 A - 849 A - 850 A - 851 A - 852 A - 853 A - 854
	LOAN LOAN Authority Local Obligor	12/1/05 12/1/05 12/1/05 11/26/04 1/27/04 1/27/04 1/27/04 1/27/04 8/17/06 8/17/06 8/17/06 8/17/06 8/17/06 12/7/06 12/7/06 12/5/96 12/5/96	7,805,563 1,069,438 14,560,000 5,815,000 3,725,000 1,805,000 1,875,000 49,660,000 5,610,000 17,845,000 2,040,000 1,670,000 10,545,000 8,460,000 2,085,000 6,215,000 2,965,000	Big Bear Lake Improvement Agency Big Bear Lake Improvement Agency Chino Hills Financing Authority - Final Report Chino Hills CFD No 1 - Final Report Chino Hills CFD No 2 - Final Report Chino Hills CFD No 4 - Final Report Chino Hills CFD No 5 - Final Report Chino Hills CFD No 8 - Final Report Chino Hills CFD No 8 - Final Report Chino Hills CFD No 1 Chino Hills CFD No 1 Chino Hills CFD No 2 Chino Hills CFD No 2 Chino Hills CFD No 5 Chino Hills CFD No 6 Chino Hills CFD No 8 Chino Public Financing Authority Chino CFD No 99-1 Chino CFD No 2000-1 Colton Public Financing Authority Colton CFD No 89-1	Big Bear Lake Moonridge CFD Nos 1, 2, 4, 5 & 8 Rolling Ridge Los Ranchos The Oaks Area Soquel Canyon, Rincon & Woodview Butterfield CFD Nos 1, 2, 4, 5, 6 & 8 Rolling Ridge Los Ranchos The Oaks Area Soquel Canyon, Rincon & Woodview Carbon Canyon, Rincon & Woodview Carbon Canyon Area Butterfield CFD Nos 99-1 & 2000-1	A - 838 A - 839 A - 840 A - 841 A - 842 A - 843 A - 844 A - 845 A - 846 A - 847 A - 848 A - 849 A - 850 A - 851 A - 852 A - 853 A - 854 A - 855
	LOAN LOAN Authority Local Obligor	12/1/05 12/1/05 12/1/05 12/1/05 1/26/04 1/27/04 1/27/04 1/27/04 1/27/04 1/27/06 8/17/06 8/17/06 8/17/06 8/17/06 12/7/06 12/7/06 12/5/96 12/19/96	7,805,563 1,069,438 14,560,000 5,815,000 1,805,000 1,340,000 1,875,000 49,660,000 5,610,000 17,845,000 4,320,000 18,175,000 2,040,000 1,670,000 10,545,000 8,460,000 2,085,000 6,215,000 2,965,000 2,190,000	Big Bear Lake Improvement Agency Big Bear Lake Improvement Agency Chino Hills Financing Authority - Final Report Chino Hills CFD No 1 - Final Report Chino Hills CFD No 2 - Final Report Chino Hills CFD No 4 - Final Report Chino Hills CFD No 5 - Final Report Chino Hills CFD No 8 - Final Report Chino Hills CFD No 1 - Final Report Chino Hills CFD No 1 Chino Hills CFD No 1 Chino Hills CFD No 2 Chino Hills CFD No 5 Chino Hills CFD No 6 Chino Hills CFD No 6 Chino Hills CFD No 8 Chino Public Financing Authority Chino CFD No 99-1 Chino CFD No 89-1 Colton CFD No 89-1 Colton CFD No 88-1	Big Bear Lake Moonridge CFD Nos 1, 2, 4, 5 & 8 Rolling Ridge Los Ranchos The Oaks Area Soquel Canyon, Rincon & Woodview Butterfield CFD Nos 1, 2, 4, 5, 6 & 8 Rolling Ridge Los Ranchos The Oaks Area Soquel Canyon, Rincon & Woodview Carbon Canyon, Rincon & Woodview Carbon Canyon Area Butterfield CFD Nos 99-1 & 2000-1	A - 838 A - 839 A - 840 A - 841 A - 842 A - 843 A - 844 A - 845 A - 846 A - 847 A - 848 A - 849 A - 850 A - 851 A - 852 A - 853 A - 854 A - 855 A - 856
	LOAN LOAN Authority Local Obligor	12/1/05 12/1/05 12/1/05 11/26/04 1/27/04 1/27/04 1/27/04 1/27/04 8/17/06 8/17/06 8/17/06 8/17/06 8/17/06 12/7/06 12/7/06 12/5/96 12/5/96	7,805,563 1,069,438 14,560,000 5,815,000 3,725,000 1,805,000 1,875,000 49,660,000 5,610,000 17,845,000 2,040,000 1,670,000 10,545,000 8,460,000 2,085,000 6,215,000 2,965,000	Big Bear Lake Improvement Agency Big Bear Lake Improvement Agency Chino Hills Financing Authority - Final Report Chino Hills CFD No 1 - Final Report Chino Hills CFD No 2 - Final Report Chino Hills CFD No 4 - Final Report Chino Hills CFD No 5 - Final Report Chino Hills CFD No 8 - Final Report Chino Hills CFD No 8 - Final Report Chino Hills CFD No 1 Chino Hills CFD No 1 Chino Hills CFD No 2 Chino Hills CFD No 2 Chino Hills CFD No 5 Chino Hills CFD No 6 Chino Hills CFD No 8 Chino Public Financing Authority Chino CFD No 99-1 Chino CFD No 2000-1 Colton Public Financing Authority Colton CFD No 89-1	Big Bear Lake Moonridge CFD Nos 1, 2, 4, 5 & 8 Rolling Ridge Los Ranchos The Oaks Area Soquel Canyon, Rincon & Woodview Butterfield CFD Nos 1, 2, 4, 5, 6 & 8 Rolling Ridge Los Ranchos The Oaks Area Soquel Canyon, Rincon & Woodview Carbon Canyon, Rincon & Woodview Carbon Canyon Area Butterfield CFD Nos 99-1 & 2000-1	A - 838 A - 839 A - 840 A - 841 A - 842 A - 843 A - 844 A - 845 A - 846 A - 847 A - 848 A - 849 A - 850 A - 851 A - 852 A - 853 A - 854 A - 855

SCAL STAT	US REPORT				
Authori	ity 4/14/9	98 44,015,000	Colton Public Financing Authority	Santa Ana River/Cooley Ranch	A - 858
LOAN	4/1/9	98 15,200,000	Colton Redevelopment Agency	Santa Ana River	
LOAN	4/1/9	98 19,575,000	Colton Redevelopment Agency	Cooley Ranch	
LOAN	4/1/9	9,240,000	Colton Redevelopment Agency	Hsg Set-Aside	
Authori	ity 11/19/0	33,260,000	Commerce Joint Powers Financing Authority - Failed to Report	Series A	
Authori	ity 11/19/0	9,955,000	Commerce Joint Powers Financing Authority - Failed to Report	Series C	
Authori	ity 11/19/0	9,310,000	Commerce Joint Powers Financing Authority - Failed to Report	Series B	
Local O	bligor 11/19/0	03 4,865,000	Commerce Community Development Commission - Failed to Report	No 4 Series A-H	
Local O	bligor 11/19/0	7,325,000	Commerce Community Development Commission - Failed to Report	No 4 Series A-E	
Local O	bligor 11/19/0	03 14,135,000	Commerce Community Development Commission - Failed to Report	No 4 Series A-1	
Local O	bligor 11/19/0	9,220,000	Commerce Community Development Commission - Failed to Report	No 1 Sub Series A-1	
Local O	bligor 11/19/0	2,635,000	Commerce Community Development Commission - Failed to Report	No 1 Sub Series A-H	
Local O	Obligor 11/19/0	9,905,000	Commerce Community Development Commission - Failed to Report	Merged Series A-1	
Local O	Obligor 11/19/0	2,455,000	Commerce Community Development Commission - Failed to Report	Merged Series A-H	
Local O	Obligor 11/19/0	1,985,000	Commerce Community Development Commission - Failed to Report	Merged Series A-E	
Authori	ity 1/17/0	08 62,295,000	Etiwanda School District Public Financing Authority	CFD Nos 1 thru 4, 7, 8 & 2001-1	A - 859
Local O	-		Etiwanda School District CFD No 2		A - 860
Local O	-		Rancho Etiwanda Public Facilities CFD No 1		A - 861
Local O	-		Etiwanda School District CFD No 2001-1	Silver Ridge	A - 862
Local O	-		Etiwanda School District CFD No 3	Terra Vista	A - 863
Local O			Etiwanda School District CFD No 4	Torra viola	A - 864
Local O	-		Etiwanda School District CFD No 7		A - 865
Local O	•		Etiwanda School District CFD No 8		A - 866
A 41			Francis B 18 Francis A 4 - 2	0.0.4.050.0.70.40	A 00=
Authori	-		Fontana Public Financing Authority	Sr Ser A CFD Nos 7 & 12 Sub Ser B CFD Nos 7 & 12	A - 867
Authori	-		Fontana Public Financing Authority		A - 868
Local O	-		Fontana CFD No 7	Country Club Estates	A - 869
Local O	Obligor 7/29/0	26,920,000	Fontana CFD No 12	Sierra Lakes Ser A & B	A - 870
Authori	ity 8/30/0	07 132,150,000	Hesperia Public Financing Authority	No 1, 2 & Hsg Series A	A - 871
Authori	ity 8/30/0	07 22,170,000	Hesperia Public Financing Authority	No 1, 2 & Hsg Series B	A - 872
LOAN	9/12/0	07 45,975,000	Hesperia Community Redevelopment Agency	No 1, 2 & Hsg	
LOAN	9/12/0	07 81,235,000	Hesperia Community Redevelopment Agency	No 1, 2 & Hsg	
LOAN	9/12/0	07 4,940,000	Hesperia Community Redevelopment Agency	No 1, 2 & Hsg	
LOAN	9/12/0	765,000	Hesperia Community Redevelopment Agency	No 1, 2 & Hsg	
LOAN	9/12/0	07 11,395,000	Hesperia Community Redevelopment Agency	No 1, 2 & Hsg	
LOAN	9/12/0	10,010,000	Hesperia Community Redevelopment Agency	No 1, 2 & Hsg	
Authori	ity 2/7/0	02 35,290,000	Ontario Redevelopment Financing Authority	Project No 1, Center City & Cimarron	A - 873
Local O	-		Ontario Redevelopment Agency	Project No 1	A - 874
Local O	-		Ontario Redevelopment Agency	Center City	A - 875
Local O	-		Ontario Redevelopment Agency - Failed to Report	Cimarron	5.0
Authori	i 4/40/:	12 45 070 000	Panaha Cusamanga Public Financing Authority	CED Non 2000 04, 2000 03, 9, 2004, 04	A - 876
Authori Local O	-		Rancho Cucamonga Public Financing Authority Rancho Cucamonga CFD No 2000-01	CFD Nos 2000-01, 2000-02 & 2001-01 South Etiwanda	A - 876 A - 877
	-		· · · · · · · · · · · · · · · · · · ·		A - 878
Local O	-		Rancho Cucamonga CFD No 2000-02	RC Corp Pk	
Local O Local O	-		Rancho Cucamonga CFD No 2001-01 Rancho Cucamonga CFD No 2001-01	Imp Area No 1 & No 2 Series A Imp Area No 3 Series B	A - 879 A - 880
				·	
Authori			San Bernardino Joint Powers Financing Authority	Central City Merged	A - 881
LOAN	3/1/9	98 27,590,000	San Bernardino Redevelopment Agency	Central City Merged	
Authori	ity 1/24/0	3,635,000	San Bernardino Joint Powers Financing Authority	Mt Vernon	A - 882
LOAN	1/1/0	3,635,000	San Bernardino Redevelopment Agency	Mt Vernon	
Authori	ity 4/11/0	30,330,000	San Bernardino Joint Powers Financing Authority		A - 883
LOAN	4/1/0		San Bernardino Redevelopment Agency		
Authori	ity 9/30/0	05 55,800,000	San Bernardino Joint Powers Financing Authority	Central City North Series A	A - 884
LOAN	9/1/0		San Bernardino Redevelopment Agency	Central City North	
Authori	ity 9/30/0	05 21,105,000	San Bernardino Joint Powers Financing Authority	Central City North Series B	A - 885
LOAN	9/10/0		San Bernardino Redevelopment Agency	Central City North	666

San Diego

	Authority	4/26/06	28,665,000	San Bernardino Joint Powers Financing Authority	Downtown Area (Central City North)	A - 886
	LOAN	4/1/06	28,665,000	San Bernardino Redevelopment Agency	Downtown Area (Central City North)	
	Authority	12/23/10	7,065,000	San Bernardino Joint Powers Financing Authority	"E" Street & Downtown Series A, Recovery Zone Facility Bonds	A - 887
	LOAN	6/30/10	7,065,000	San Bernardino Redevelopment Agency	"E" Street & Downtown	
	Authority	2/9/11	3,220,000	San Bernardino Joint Powers Financing Authority	Northwest Area Series B	A - 888
	LOAN	1/1/11	3,220,000	San Bernardino Redevelopment Agency	Northwest Area	
jo						
	Authority	9/4/01	25,885,000	Chula Vista Public Financing Authority	Sr Series A	A - 889
	Authority	9/4/01	4,265,000	Chula Vista Public Financing Authority	Sub Series B	A - 890
	Local Obligor	9/4/01	9,705,000	Chula Vista	ReAD No 2001-2	A - 891
	Local Obligor	9/4/01	20,445,000	Chula Vista	ReAD No 2001-1	A - 892
	Authority	8/2/05	93,930,000	Chula Vista Public Financing Authority	ReAD Nos 2005-1 & 2, CFD Nos 97-3, 99-1, 2000-1 & 2001-1	A - 893
	Local Obligor	8/2/05	10,455,000	Chula Vista	ReAD No 2005-2 (AD No 97-2)	A - 894
	Local Obligor	8/2/05	3,525,000	Chula Vista	ReAD No 2005-1 (AD No 87-1 & 88-2)	A - 895
	Local Obligor	8/2/05	12,010,000	Chula Vista CFD No 97-3	Otay Ranch McMillin Spa One	A - 896
	Local Obligor	8/2/05	44,875,000	Chula Vista CFD No 99-1	Otay Ranch Spa One - Village 1, 5, & 1 West	A - 897
	Local Obligor	8/2/05	7,560,000	Chula Vista CFD No 2000-1	Sunbow II - Villiages 5 thru 10	A - 898
	Local Obligor	8/2/05	15,505,000	Chula Vista CFD No 2001-1	San Miguel Ranch IA A	A - 899
	Authority	12/2/03	22,765,000	Imperial Beach Public Financing Authority	Palm Ave/Commercial Loan Agreement No 1 & 2 Series A	A - 900
	LOAN	12/2/03	4,755,000	Imperial Redevelopment Agency		
	LOAN	12/3/03	18,010,000	Imperial Redevelopment Agency		
	Authority	5/12/12	27,485,000	North City West School Facilities Financing Authority	Series A	A - 901
	Local Obligor	9/5/02	21,857,921	North City West School Facilities Financing Authority CFD No 1		A - 902
	Local Obligor	7/21/05	79,805,000	North City West School Facilities Financing Authority CFD No 1	Del Mar UnSD & Carmel Vly MS Sub Ser A, B & C	A - 903
	Authority	3/20/03	21,335,000	Poway Unified School District Public Financing Authority	CFD Nos 2, 3, 5 & 7	A - 904
	Local Obligor	3/20/03	12,635,000	Poway Unified School District CFD No 2	Subarea IV - Torrey Highlands	A - 905
	Local Obligor	3/20/03	1,545,000	Poway Unified School District CFD No 7	Fairbanks Highlands	A - 906
	Local Obligor	3/20/03	1,670,000	Poway Unified School District CFD No 5	Santa Fe Valley Area IV	A - 907
	Local Obligor	3/20/03	5,485,000	Poway Unified School District CFD No 3	Christopherhill	A - 908
	Authority	5/31/07	69,945,000	Poway Unified School District Public Financing Authority	CFD Nos 2, 4, 8, 9, 10 & 12	A - 909
	Local Obligor	5/31/07	1,598,847	Poway Unified School District CFD No 2	Subarea IV - Torrey Highlands	A - 910
	Local Obligor	5/31/07	11,989,000	Poway Unified School District CFD No 4	Black Mountain Ranch	A - 911
	Local Obligor	5/31/07	7,329,000	Poway Unified School District CFD No 8	Black Mountain Ranch Phase II	A - 912
	Local Obligor	5/31/07	1,711,000	Poway Unified School District CFD No 9	Portswood	A - 913
	Local Obligor	5/31/07	38,230,000	Poway Unified School District CFD No 10	Torrey Highlands - Subarea IV, Zones 1 & 2	A - 914
	Local Obligor	5/31/07	7,689,087	Poway Unified School District CFD No 12	Black Mountain Ranch Phase II - Southern Village & The Clusters	A - 915
	Authority	7/2/99	8,995,000	Poway Unified School District Public Financing Authority	CFD No 11 StoneBridge Estates	A - 916
	Local Obligor	7/2/99	5,150,000	Poway Unified School District CFD No 11	StoneBridge Estates Zone 2	A - 917
	Local Obligor	7/2/99	3,845,000	Poway Unified School District CFD No 11	StoneBridge Estates Zone 3	A - 918
	Authority	11/3/11	34,615,000	Poway Unified School District Public Financing Authority		A - 919
	Local Obligor	11/3/11	9,670,000	Poway Unified School District CFD No 10	Imp Area A Torrey Highlands-Subarea IV	A - 920
	Local Obligor	11/3/11	6,360,000	Poway Unified School District CFD No 10	Imp Area B Torrey Highlands-Subarea IV	A - 921
	Local Obligor	11/3/11	18585000	Poway Unified School District CFD No 6	Imp Area A 4S Ranch	A - 922
	Authority	11/20/07	20,685,000	R E Badger Water Facilities Financing Authority	Santa Fe IRD & San Dieguito WD	A - 923
	LOAN	11/20/07	7,705,000	San Dieguito Water District	Santa Fe IRD & San Dieguito WD	
	LOAN	11/20/07	12,980,000	Santa Fe Irrigation District	Santa Fe IRD & San Dieguito WD	
	Authority	7/21/11	22,860,000	Rancho Santa Fe Community Services District Financing Authority	CFD No 1 Series A	A - 924
	Authority	7/21/11	5,570,000	Rancho Santa Fe Community Services District Financing Authority	CFD No 1 Series B	A - 926
	Local Obligor	7/21/11	28,430,000	Rancho Santa Fe Community Services District CFD No 1	Santa Fe Valley	A - 925
	Authority	2/23/99	7,630,000	San Diego Public Facilities Financing Authority	ReAD No 1999-1 Sub Series B	A - 927
	Authority	2/23/99	30,515,000	San Diego Public Facilities Financing Authority	ReAD No 1999-1 Sr Series A	A - 928
			,-	J		020

SCAL	STATUS REPORT					
	Local Obligor	2/23/99	38,145,000	San Diego	ReAD No 1999-1	A - 929
	Authority	6/27/07	17,230,000	San Diego Public Facilities Financing Authority - Failed to Report	Southcrest, Central Imperial & Mount Hope Series A	
	Authority	6/27/07	17,755,000	San Diego Public Facilities Financing Authority - Failed to Report	Southcrest & Central Imperial Series B	
	LOAN	6/27/07	6,515,000	San Diego Redevelopment Agency - Failed to Report	Central Imperial	
	LOAN	6/27/07	7,605,000	San Diego Redevelopment Agency - Failed to Report	Southcrest	
	LOAN	6/27/07	3,110,000	San Diego Redevelopment Agency - Failed to Report	Mount Hope	
	LOAN	6/27/07	8,350,000	San Diego Redevelopment Agency - Failed to Report	Central Imperial	
	LOAN	6/27/07	9,405,000	San Diego Redevelopment Agency - Failed to Report	Southcrest	
	Authority	7/26/06	91,125,000	San Dieguito Public Financing Authority	CFD Nos 94-1, 94-2, 94-3, 95-1, 95-2, 99-1, 99-2, 99-3 & 03-1	A - 930
	LOAN	7/26/06	8,635,405	San Dieguito Union High School District CFD 03-1		
	LOAN	7/26/06	100,267	San Dieguito Union High School District CFD 94-1		
	LOAN	7/26/06	27,798,623	San Dieguito Union High School District CFD 94-2		
	LOAN	7/26/06	8,401,096	San Dieguito Union High School District CFD 94-3		
	LOAN	7/26/06	32,999,271	San Dieguito Union High School District CFD 95-1		
	LOAN	7/26/06	4,577,412	San Dieguito Union High School District CFD 95-2		
	LOAN	7/26/06	5,289,508	San Dieguito Union High School District CFD 99-1		
	LOAN	7/26/06	294,685	San Dieguito Union High School District CFD 99-2		
	LOAN	7/26/06	1,053,732	San Dieguito Union High School District CFD 99-3		
				3		
	Authority	4/16/03	18,640,000	San Elijo Joint Powers Authority - Final Report	Cardiff San Dist, Solana Beach San Dist & San Elijo Wstwtr Treatment Fac	A - 932
	LOAN	4/16/03	9,905,000	Solana Beach - Final Report		
	LOAN	4/16/03	8,735,000	Encinitas - Final Report		
	Authority	12/8/11	923,500	San Elijo Joint Powers Authority	Reclamation Fac	A - 933
	LOAN	12/11/11	8,735,000	Encinitas		
	LOAN	12/11/11	9,905,000	Solana Beach		
	Authority	8/19/98	33,560,000	San Marcos Public Facilities Authority - Final Report	Improvement Areas No 1, 2 & 3	A - 934
	Local Obligor	8/19/98	16,535,000	San Marcos CFD No 88-1 - Final Report	IA No 1	A - 935
	Local Obligor	8/19/98	14,320,000	San Marcos CFD No 88-1 - Final Report	IA No 2	A - 936
	Local Obligor	8/19/98	2,705,000	San Marcos CFD No 88-1 - Final Report	IA No 3	A - 937
	Authority	5/8/03	69,740,000	San Marcos Public Facilities Authority	Area Nos 1, 2, 3 Series A	A - 938
	Authority	5/8/03	21,360,000	San Marcos Public Facilities Authority	Area No 1 Series B	A - 939
	LOAN	5/1/03	33,435,000	San Marcos Redevelopment Agency	Area No 1	
	LOAN	5/1/03	9,155,000	San Marcos Redevelopment Agency	Area No 2	
	LOAN	5/1/03	27,150,000	San Marcos Redevelopment Agency	Area No 3	
	LOAN	5/1/03	21,360,000	San Marcos Redevelopment Agency	Area No 1	
	-	12/15/04	14,035,000	San Marcos Public Facilities Authority	IA Nos I1/I2 & C2B	A - 940
	-	12/15/04	6,350,000	San Marcos CFD No 99-01	IA No I2	A - 941
	-	12/15/04	6,575,000	San Marcos CFD No 99-01	IA No I1	A - 942
	Local Obligor	12/15/04	1,110,000	San Marcos CFD No 99-01	IA No C2B	A - 943
	Authority	9/15/04	33,805,000	San Marcos Public Facilities Authority	CFD Nos 91-01 & 99-01 Series A	A - 944
	Authority	9/15/04	3,690,000	San Marcos Public Facilities Authority	CFD Nos 91-01 & 99-01 Series B	A - 946
	Local Obligor	9/15/04	3,690,000	San Marcos CFD No 91-01		A - 947
	Local Obligor	9/15/04	2,270,000	San Marcos CFD No 99-01	IA A1	A - 948
	Local Obligor	9/15/04	2,360,000	San Marcos CFD No 99-01	IA A2	A - 949
	Local Obligor	9/15/04	2,255,000	San Marcos CFD No 99-01	IA B1	A - 950
	Local Obligor	9/15/04	1,940,000	San Marcos CFD No 99-01	IA B2	A - 951
	Local Obligor	9/15/04	3,565,000	San Marcos CFD No 99-01	IA C1	A - 952
	Local Obligor	9/15/04	1,960,000	San Marcos CFD No 99-01	IA D1	A - 953
	Local Obligor	9/15/04	1,430,000	San Marcos CFD No 99-01	IA G3	A - 954
	Local Obligor	9/15/04	1,555,000	San Marcos CFD No 99-01	IA H1A	A - 955
	Local Obligor	9/15/04	1,410,000	San Marcos CFD No 99-01	IA H1B	A - 956
	Local Obligor	9/15/04	4,560,000	San Marcos CFD No 99-01	IA M	A - 957
	Local Obligor	9/15/04	2,805,000	San Marcos CFD No 99-01	IA N1	A - 958
	Local Obligor	9/15/04	2,575,000	San Marcos CFD No 99-01	IA N2	A - 959
	Local Obligor	9/15/04	2,875,000	San Marcos CFD No 99-01	IA R1	A - 960
	Local Obligor	9/15/04	2,245,000	San Marcos CFD No 99-01	IA R2	A - 961
	3 -		,			
	Authority	5/31/05	30,235,000	San Marcos Public Facilities Authority	Areas Nos 1 & 3 Series A	A - 962

San Francisco

SCAL STATUS F	REPORT				
Authority	5/31/05	33,265,000	San Marcos Public Facilities Authority	Areas No 1 Series B	A - 963
Authority	5/31/05	61,735,000	San Marcos Public Facilities Authority	Areas No 2 & No 3	A - 964
LOAN	6/1/05	2,600,000	San Marcos Redevelopment Agency	Area No 1	
LOAN	6/1/05	27,635,000	San Marcos Redevelopment Agency	Area No 3	
LOAN	6/1/05	33,265,000	San Marcos Redevelopment Agency	Area No 1	
LOAN	6/1/05	34,100,000	San Marcos Redevelopment Agency	Area No 2	
LOAN	6/1/05	27,635,000	San Marcos Redevelopment Agency	Area No 3	
207.11	<i>3/1/00</i>	21,000,000	can marcos recordispinent rigorio;	71001100	
Authority	1/26/06	56,860,000	San Marcos Public Facilities Authority	Area No 3 San Marcos USD Series A	A - 965
LOAN	2/1/06	56,860,000	San Marcos Redevelopment Agency	Area No 3	
		, ,	3,		
Authority	3/30/06	36,165,000	San Marcos Public Facilities Authority	Area No 3	A - 966
LOAN	3/1/06	36,165,000	San Marcos Redevelopment Agency	Area No 3	
Authority	11/9/06	13,660,000	San Marcos Public Facilities Authority	San Elijo Hills CFD No 99-01	A - 967
Local Obligor	11/9/06	3,220,000	San Marcos CFD No 99-01	San Elijo Hills IA F2/V2	A - 968
Local Obligor	11/9/06	4,675,000	San Marcos CFD No 99-01	San Elijo Hills IA J	A - 969
Local Obligor	11/9/06	3,010,000	San Marcos CFD No 99-01	San Elijo Hills IA T	A - 970
Local Obligor	11/9/06	2,755,000	San Marcos CFD No 99-01	San Elijo Hills IA V1A	A - 971
Authority	7/12/07	26,405,000	San Marcos Public Facilities Authority	IAs D2L, D2U, D3, D4, E1, E2, H2 & H3	A - 972
Local Obligor	7/12/07	4,325,000	San Marcos CFD No 99-01	IA D2L, Saverne	A - 973
Local Obligor	7/12/07	4,990,000	San Marcos CFD No 99-01	IA D2U, Azure	A - 974
Local Obligor	7/12/07	2,745,000	San Marcos CFD No 99-01	IA D3, Cambria	A - 975
Local Obligor	7/12/07	3,115,000	San Marcos CFD No 99-01	IA D4, Woodley Glen	A - 976
Local Obligor	7/12/07	2,755,000	San Marcos CFD No 99-01	IA E1, Crestview	A - 977
Local Obligor	7/12/07	2,400,000	San Marcos CFD No 99-01	IA E2	A - 978
Local Obligor	7/12/07	2,045,000	San Marcos CFD No 99-01	IA H2, Village Square	A - 979
Local Obligor	7/12/07	4,030,000	San Marcos CFD No 99-01	IA H3, The Village	A - 980
· ·				•	
Authority	2/16/12	22,425,000	San Marcos Public Financing Authority		A - 981
Local Obligor	2/16/12	8,107,846	San Marcos CFD No 88-1	Imp Area No. 1	A - 982
Local Obligor	2/16/12	12,119,442	San Marcos CFD No 88-1	Imp Area No 2	A - 983
Local Obligor	2/16/12	2,238,600	San Marcos CFD No 88-1	Imp Area No 3	A - 984
Authority	6/6/12	13,820,000	San Marcos Public Financing Authority	CFD No 2002-1, Series B	A - 985
Local Obligor	6/6/12	13,820,000	San Marcos CFD No 2002-1	University Common IA No 1 Series A	A - 986
Authority	6/6/12	4,240,000	San Marcos Public Financing Authority	CFD No 2002-1, Series C	A - 987
Local Obligor	6/6/12	4,240,000	San Marcos CFD No 2002-1	University Common IA No 1 Series B	A - 988
Authority	3/21/01	10,380,000	San Marcos School Financing Authority		A - 989
Local Obligor	3/21/01	2,700,000	San Marcos Unified School District CFD No 3		A - 990
Local Obligor	3/21/01	3,850,000	San Marcos Unified School District CFD No 1		A - 991
Local Obligor	3/21/01	3,830,000	San Marcos Unified School District CFD No 2		A - 992
A disease	0/07/00	0.440.000	Policy Book B 18: Francisco A de S	AD N	A 000
Authority	6/27/06	2,112,000	Solana Beach Public Financing Authority Solano Beach	AD Nos 2005-1 & 2005-2	A - 993 A - 994
Local Obligor	6/27/06 6/27/06	1,577,000	Solano Beach	Barbara-Granados Utility Undergrounding AD No 2005-1 Pacific Utility Undergrounding AD No 2005-2	A - 994 A - 995
Local Obligor	6/27/06	535,000	Solano Beach	Pacific Offility Officergrounding AD No 2005-2	A - 993
n					
Authority	2/24/98	12,915,026	San Francisco City & County Redevelopment Financing Authority	Golden Gateway Series C	A - 996
LOAN	3/10/98	577,192	San Francisco City & County Redevelopment Agency	Hunters Point	
LOAN	3/10/98	5,339,381	San Francisco City & County Redevelopment Agency	Ricon Point	
LOAN	3/10/98	4,166,605	San Francisco City & County Redevelopment Agency	Western Addition	
LOAN	3/10/98	2,831,848	San Francisco City & County Redevelopment Agency	Yerba Buena	
LOAN	3/10/90	2,001,040	San Fancisco Oity & County Redevelopment Agency	Terus Dueria	
Authority	6/16/98	9,165,000	San Francisco City & County Redevelopment Financing Authority	Hunters Pt, Golden Gateway/South of Market Earthquake Recovery, Western Addition A-2 &	A - 997
LOAN	3/16/98	775,000	San Francisco City & County Redevelopment Agency	Yerba Buena Ctr Series D Golden Gateway/South of Market Earthquade Recovery	
			San Francisco City & County Redevelopment Agency San Francisco City & County Redevelopment Agency	·	
LOAN LOAN	3/16/98	375,000 9.165,000	, , , , , ,	Hunters Pt Verba Ruena Ctr	
LOAN	3/16/98	9,165,000	San Francisco City & County Redevelopment Agency	Yerba Buena Ctr	
Authority	6/16/98	11,869,002	San Francisco City & County Redevelopment Financing Authority	Hunters Pt, Golden Gateway/South of Market Earthquake Recovery, Western Addition A-2 & Yerba Buena Ctr Series D	A - 998

VEAD	ıv	EICCVI	SILLATS	RFPORT

	PORT				
LOAN	3/16/98	93,033	San Francisco City & County Redevelopment Agency	Golden Gateway/South of Market Earthquade Recovery	
LOAN	3/16/98	461,538	San Francisco City & County Redevelopment Agency	Hunters Pt	
LOAN	3/16/98	3,526,019	San Francisco City & County Redevelopment Agency	Western Addition A-2	
LOAN	3/16/98	7,788,412	San Francisco City & County Redevelopment Agency	Yerba Buena Ctr	
Authority	2/11/03	78,025,000	San Francisco City & County Redevelopment Financing Authority	Golden Gateway, Yerba Buena, Western Addition, Rincon Pt/So Beach Series A	A - 999
Authority	2/12/03	51,280,000	San Francisco City & County Redevelopment Financing Authority	Golden Gateway, Yerba Buena, Western Addition, Rincon Pt/So Beach Series B	A - 1001
Authority	2/27/03	15,130,000	San Francisco City & County Redevelopment Financing Authority	Yerba Buena Ctr Series C	A - 1002
LOAN	2/11/03	46,895,000	San Francisco City & County Redevelopment Agency	Golden Gateway	
LOAN	2/11/03	6,350,000	San Francisco City & County Redevelopment Agency	Rincon Pt/So Beach	
LOAN	2/11/03	13,205,000	San Francisco City & County Redevelopment Agency - Retired	Yorba Buena Ctr	
LOAN	2/11/03	11,575,000	San Francisco City & County Redevelopment Agency	Western Addition A-2	
LOAN	2/12/03	43,915,000	San Francisco City & County Redevelopment Agency	Yorba Buena Ctr	
LOAN	2/12/03	2,355,000	San Francisco City & County Redevelopment Agency	Rincon Pt/So Beach	
LOAN	2/12/03	4,420,000	San Francisco City & County Redevelopment Agency	Western Addition A-2	
LOAN	2/12/03	590,000	San Francisco City & County Redevelopment Agency	Golden Gateway/So Mkt/Fed Bldg	
LOAN	2/27/03	15,130,000	San Francisco City & County Redevelopment Agency	Yorba Buena Ctr	
			, , ,		
Authority	3/24/04	82,960,000	San Francisco City & County Redevelopment Financing Authority	Rincon Pt/So Beach Series A	A - 1003
LOAN	4/7/04	31,037,116	San Francisco City & County Redevelopment Agency	Yorba Buena Center	
LOAN	4/7/04	2,212,486	San Francisco City & County Redevelopment Agency	India Basin	
LOAN	4/7/04	1,435,538	San Francisco City & County Redevelopment Agency	Hunters Pt	
LOAN	4/7/04	26,230,116	San Francisco City & County Redevelopment Agency	Western Addition A-2	
LOAN	4/7/04	26,292,634	San Francisco City & County Redevelopment Agency	Rincon Pt S Beach	
Authority	6/8/04	7,790,000	San Francisco City & County Redevelopment Financing Authority	Rincon Point/So Beach Series C	A - 1004
Authority	6/8/04	45,865,000	San Francisco City & County Redevelopment Financing Authority	Golden Gateway, Yerba Buena, Western Add, Rincon Pt/So Beach Series D	A - 1005
LOAN	6/8/04	7,790,000	San Francisco City & County Redevelopment Agency	Rincon Point/So Beach	
LOAN	6/8/04	12,086,070	San Francisco City & County Redevelopment Agency	Rincon Pt/So Beach	
LOAN	6/8/04	22,622,590	San Francisco City & County Redevelopment Agency	Yerba Buena Ctr	
LOAN	6/8/04	1,342,881	San Francisco City & County Redevelopment Agency	Western Addition A-2	
LOAN	6/8/04	9,813,459	San Francisco City & County Redevelopment Agency	Golden Gateway/So of Market/Federal Ofc Bldg	
A codd on mide o	CIONIOE	20.250.000	Con Francisco City & County Budgeslander Financia a Authority	Manual Calden Catavara Ca Mid Fad Off Dida Disease Dt C Data Western Addition A C Can A	A - 1006
Authority	6/29/05	20,350,000	San Francisco City & County Redevelopment Financing Authority	Merged Golden Gateway, So Mkt, Fed Off Bldg, Rincon Pt S Bch, Western Addition A-2 Ser A	
	0/00/05	0.000.000	On Francisco Cit. O.O. at. B. I. alamant Fire at. A. d. at.		
Authority	6/29/05	8,090,000	San Francisco City & County Redevelopment Financing Authority	Merged Golden Gateway, So Mkt, Fed Off Bldg, Western Addition A-2 Ser B	A - 1007 A - 1008
Authority	6/29/05	43,940,000	San Francisco City & County Redevelopment Financing Authority	Golden Gateway, Hunters Pt, India Basin, Western Addition A-2, Yerba Buena Ctr Ser C	A - 1007 A - 1008
Authority LOAN	6/29/05 6/29/05	43,940,000 3,330,000	San Francisco City & County Redevelopment Financing Authority San Francisco City & County Redevelopment Agency	Golden Gateway, Hunters Pt, India Basin, Western Addition A-2, Yerba Buena Ctr Ser C Rincon Pt/So Beach	
Authority LOAN LOAN	6/29/05 6/29/05 6/29/05	43,940,000 3,330,000 6,914,629	San Francisco City & County Redevelopment Financing Authority San Francisco City & County Redevelopment Agency San Francisco City & County Redevelopment Agency	Golden Gateway, Hunters Pt, India Basin, Western Addition A-2, Yerba Buena Ctr Ser C Rincon Pt/So Beach Western Addition A-2	
Authority LOAN LOAN LOAN	6/29/05 6/29/05 6/29/05 6/29/05	43,940,000 3,330,000 6,914,629 10,115,000	San Francisco City & County Redevelopment Financing Authority San Francisco City & County Redevelopment Agency San Francisco City & County Redevelopment Agency San Francisco City & County Redevelopment Agency	Golden Gateway, Hunters Pt, India Basin, Western Addition A-2, Yerba Buena Ctr Ser C Rincon Pt/So Beach Western Addition A-2 Golden Gateway/So Market	
Authority LOAN LOAN LOAN LOAN LOAN	6/29/05 6/29/05 6/29/05 6/29/05 6/29/05	43,940,000 3,330,000 6,914,629 10,115,000 4,825,000	San Francisco City & County Redevelopment Financing Authority San Francisco City & County Redevelopment Agency	Golden Gateway, Hunters Pt, India Basin, Western Addition A-2, Yerba Buena Ctr Ser C Rincon Pt/So Beach Western Addition A-2 Golden Gateway/So Market Golden Gateway/So Market	
Authority LOAN LOAN LOAN LOAN LOAN LOAN	6/29/05 6/29/05 6/29/05 6/29/05 6/29/05 6/29/05	43,940,000 3,330,000 6,914,629 10,115,000 4,825,000 3,265,000	San Francisco City & County Redevelopment Financing Authority San Francisco City & County Redevelopment Agency	Golden Gateway, Hunters Pt, India Basin, Western Addition A-2, Yerba Buena Ctr Ser C Rincon Pt/So Beach Western Addition A-2 Golden Gateway/So Market Golden Gateway/So Market Western Addition A-2	
Authority LOAN LOAN LOAN LOAN LOAN LOAN LOAN	6/29/05 6/29/05 6/29/05 6/29/05 6/29/05 6/29/05	43,940,000 3,330,000 6,914,629 10,115,000 4,825,000 3,265,000 21,565,000	San Francisco City & County Redevelopment Financing Authority San Francisco City & County Redevelopment Agency	Golden Gateway, Hunters Pt, India Basin, Western Addition A-2, Yerba Buena Ctr Ser C Rincon Pt/So Beach Western Addition A-2 Golden Gateway/So Market Golden Gateway/So Market Western Addition A-2 Yerba Buena Ctr	
Authority LOAN LOAN LOAN LOAN LOAN LOAN LOAN LOAN	6/29/05 6/29/05 6/29/05 6/29/05 6/29/05 6/29/05 6/29/05	43,940,000 3,330,000 6,914,629 10,115,000 4,825,000 3,265,000 21,565,000 3,150,000	San Francisco City & County Redevelopment Financing Authority San Francisco City & County Redevelopment Agency	Golden Gateway, Hunters Pt, India Basin, Western Addition A-2, Yerba Buena Ctr Ser C Rincon Pt/So Beach Western Addition A-2 Golden Gateway/So Market Golden Gateway/So Market Western Addition A-2 Yerba Buena Ctr Hunters Pt	
Authority LOAN LOAN LOAN LOAN LOAN LOAN LOAN LOAN	6/29/05 6/29/05 6/29/05 6/29/05 6/29/05 6/29/05 6/29/05 6/29/05	43,940,000 3,330,000 6,914,629 10,115,000 4,825,000 3,265,000 21,565,000 3,150,000 3,110,000	San Francisco City & County Redevelopment Financing Authority San Francisco City & County Redevelopment Agency	Golden Gateway, Hunters Pt, India Basin, Western Addition A-2, Yerba Buena Ctr Ser C Rincon Pt/So Beach Western Addition A-2 Golden Gateway/So Market Golden Gateway/So Market Western Addition A-2 Yerba Buena Ctr Hunters Pt India Basin	
Authority LOAN LOAN LOAN LOAN LOAN LOAN LOAN LOAN	6/29/05 6/29/05 6/29/05 6/29/05 6/29/05 6/29/05 6/29/05 6/29/05 6/29/05	43,940,000 3,330,000 6,914,629 10,115,000 4,825,000 3,265,000 21,565,000 3,150,000 3,110,000 6,840,000	San Francisco City & County Redevelopment Financing Authority San Francisco City & County Redevelopment Agency	Golden Gateway, Hunters Pt, India Basin, Western Addition A-2, Yerba Buena Ctr Ser C Rincon Pt/So Beach Western Addition A-2 Golden Gateway/So Market Golden Gateway/So Market Western Addition A-2 Yerba Buena Ctr Hunters Pt India Basin Western Addition A-2	
Authority LOAN LOAN LOAN LOAN LOAN LOAN LOAN LOAN	6/29/05 6/29/05 6/29/05 6/29/05 6/29/05 6/29/05 6/29/05 6/29/05	43,940,000 3,330,000 6,914,629 10,115,000 4,825,000 3,265,000 21,565,000 3,150,000 3,110,000	San Francisco City & County Redevelopment Financing Authority San Francisco City & County Redevelopment Agency	Golden Gateway, Hunters Pt, India Basin, Western Addition A-2, Yerba Buena Ctr Ser C Rincon Pt/So Beach Western Addition A-2 Golden Gateway/So Market Golden Gateway/So Market Western Addition A-2 Yerba Buena Ctr Hunters Pt India Basin	
Authority LOAN LOAN LOAN LOAN LOAN LOAN LOAN LOAN	6/29/05 6/29/05 6/29/05 6/29/05 6/29/05 6/29/05 6/29/05 6/29/05 6/29/05 6/29/05	43,940,000 3,330,000 6,914,629 10,115,000 4,825,000 3,265,000 21,565,000 3,150,000 3,110,000 6,840,000 9,320,000	San Francisco City & County Redevelopment Financing Authority San Francisco City & County Redevelopment Agency	Golden Gateway, Hunters Pt, India Basin, Western Addition A-2, Yerba Buena Ctr Ser C Rincon Pt/So Beach Western Addition A-2 Golden Gateway/So Market Golden Gateway/So Market Western Addition A-2 Yerba Buena Ctr Hunters Pt India Basin Western Addition A-2 Golden Gateway/So Market Mission Bay North	
Authority LOAN LOAN LOAN LOAN LOAN LOAN LOAN LOAN	6/29/05 6/29/05 6/29/05 6/29/05 6/29/05 6/29/05 6/29/05 6/29/05 6/29/05 6/29/05 6/29/05	43,940,000 3,330,000 6,914,629 10,115,000 4,825,000 3,265,000 21,565,000 3,150,000 3,110,000 6,840,000 9,320,000	San Francisco City & County Redevelopment Financing Authority San Francisco City & County Redevelopment Agency	Golden Gateway, Hunters Pt, India Basin, Western Addition A-2, Yerba Buena Ctr Ser C Rincon Pt/So Beach Western Addition A-2 Golden Gateway/So Market Golden Gateway/So Market Western Addition A-2 Yerba Buena Ctr Hunters Pt India Basin Western Addition A-2 Golden Gateway/So Market	A - 1008
Authority LOAN LOAN LOAN LOAN LOAN LOAN LOAN LOAN	6/29/05 6/29/05 6/29/05 6/29/05 6/29/05 6/29/05 6/29/05 6/29/05 6/29/05 6/29/05	43,940,000 3,330,000 6,914,629 10,115,000 4,825,000 3,265,000 21,565,000 3,150,000 3,110,000 6,840,000 9,320,000	San Francisco City & County Redevelopment Financing Authority San Francisco City & County Redevelopment Agency	Golden Gateway, Hunters Pt, India Basin, Western Addition A-2, Yerba Buena Ctr Ser C Rincon Pt/So Beach Western Addition A-2 Golden Gateway/So Market Golden Gateway/So Market Western Addition A-2 Yerba Buena Ctr Hunters Pt India Basin Western Addition A-2 Golden Gateway/So Market Mission Bay North	A - 1008
Authority LOAN LOAN LOAN LOAN LOAN LOAN LOAN LOAN	6/29/05 6/29/05 6/29/05 6/29/05 6/29/05 6/29/05 6/29/05 6/29/05 6/29/05 6/29/05 6/29/05	43,940,000 3,330,000 6,914,629 10,115,000 4,825,000 3,265,000 21,565,000 3,150,000 3,110,000 6,840,000 9,320,000 16,230,000	San Francisco City & County Redevelopment Financing Authority San Francisco City & County Redevelopment Agency San Francisco City & County Redevelopment Financing Authority San Francisco City & County Redevelopment Agency	Golden Gateway, Hunters Pt, India Basin, Western Addition A-2, Yerba Buena Ctr Ser C Rincon Pt/So Beach Western Addition A-2 Golden Gateway/So Market Golden Gateway/So Market Western Addition A-2 Yerba Buena Ctr Hunters Pt India Basin Western Addition A-2 Golden Gateway/So Market Mission Bay North Mission Bay North	A - 1008
Authority LOAN LOAN LOAN LOAN LOAN LOAN LOAN LOAN	6/29/05 6/29/05 6/29/05 6/29/05 6/29/05 6/29/05 6/29/05 6/29/05 6/29/05 6/29/05 6/29/05 6/29/05 6/29/05 6/29/05 6/29/05 6/29/05	43,940,000 3,330,000 6,914,629 10,115,000 4,825,000 3,265,000 21,565,000 3,150,000 3,110,000 6,840,000 9,320,000 16,230,000 34,510,000 34,510,000	San Francisco City & County Redevelopment Financing Authority San Francisco City & County Redevelopment Agency San Francisco City & County Redevelopment Financing Authority San Francisco City & County Redevelopment Financing Authority San Francisco City & County Redevelopment Financing Authority	Golden Gateway, Hunters Pt, India Basin, Western Addition A-2, Yerba Buena Ctr Ser C Rincon Pt/So Beach Western Addition A-2 Golden Gateway/So Market Golden Gateway/So Market Western Addition A-2 Yerba Buena Ctr Hunters Pt India Basin Western Addition A-2 Golden Gateway/So Market Mission Bay North Mission Bay North Mission Bay North Mission Bay North Mission Bay North	A - 1008 A - 1009 A - 1010
Authority LOAN LOAN LOAN LOAN LOAN LOAN LOAN LOAN	6/29/05 6/29/05 6/29/05 6/29/05 6/29/05 6/29/05 6/29/05 6/29/05 6/29/05 6/29/05 6/29/05 6/29/05 6/29/05 6/29/05 6/29/05 8/10/06	43,940,000 3,330,000 6,914,629 10,115,000 4,825,000 3,265,000 21,565,000 3,150,000 3,150,000 6,840,000 9,320,000 16,230,000 34,510,000 34,510,000 50,731,331	San Francisco City & County Redevelopment Financing Authority San Francisco City & County Redevelopment Agency San Francisco City & County Redevelopment Financing Authority	Golden Gateway, Hunters Pt, India Basin, Western Addition A-2, Yerba Buena Ctr Ser C Rincon Pt/So Beach Western Addition A-2 Golden Gateway/So Market Golden Gateway/So Market Western Addition A-2 Yerba Buena Ctr Hunters Pt India Basin Western Addition A-2 Golden Gateway/So Market Mission Bay North Mission Bay North Mission Bay North Mission Bay North Mission Bay North Yerba Buena, Golden Gateway, Rincon Pt & Mission Bay N Series A	A - 1008
Authority LOAN LOAN LOAN LOAN LOAN LOAN LOAN LOAN	6/29/05 6/29/05 6/29/05 6/29/05 6/29/05 6/29/05 6/29/05 6/29/05 6/29/05 6/29/05 6/29/05 6/29/05 6/29/05 6/29/05 6/29/05 6/29/05 6/29/05 8/10/06 8/10/06	43,940,000 3,330,000 6,914,629 10,115,000 4,825,000 3,265,000 21,565,000 3,150,000 3,110,000 6,840,000 9,320,000 16,230,000 34,510,000 34,510,000 50,731,331 10,235,000	San Francisco City & County Redevelopment Financing Authority San Francisco City & County Redevelopment Agency San Francisco City & County Redevelopment Financing Authority San Francisco City & County Redevelopment Agency San Francisco City & County Redevelopment Financing Authority San Francisco City & County Redevelopment Agency San Francisco City & County Redevelopment Financing Authority San Francisco City & County Redevelopment Financing Authority San Francisco City & County Redevelopment Financing Authority	Golden Gateway, Hunters Pt, India Basin, Western Addition A-2, Yerba Buena Ctr Ser C Rincon Pt/So Beach Western Addition A-2 Golden Gateway/So Market Golden Gateway/So Market Western Addition A-2 Yerba Buena Ctr Hunters Pt India Basin Western Addition A-2 Golden Gateway/So Market Mission Bay North Mission Bay North Mission Bay North Mission Bay North Mission Bay North Yerba Buena, Golden Gateway, Rincon Pt & Mission Bay N Series A Yerba Buena Ctr	A - 1008 A - 1009 A - 1010
Authority LOAN LOAN LOAN LOAN LOAN LOAN LOAN LOAN	6/29/05 6/29/05 6/29/05 6/29/05 6/29/05 6/29/05 6/29/05 6/29/05 6/29/05 6/29/05 6/29/05 6/29/05 6/29/05 6/29/05 6/29/05 8/10/06 8/10/06 8/10/06	43,940,000 3,330,000 6,914,629 10,115,000 4,825,000 3,265,000 21,565,000 3,150,000 6,840,000 9,320,000 16,230,000 34,510,000 34,510,000 50,731,331 10,235,000 3,795,000	San Francisco City & County Redevelopment Financing Authority San Francisco City & County Redevelopment Agency San Francisco City & County Redevelopment Financing Authority San Francisco City & County Redevelopment Agency San Francisco City & County Redevelopment Financing Authority San Francisco City & County Redevelopment Agency San Francisco City & County Redevelopment Financing Authority San Francisco City & County Redevelopment Agency San Francisco City & County Redevelopment Agency	Golden Gateway, Hunters Pt, India Basin, Western Addition A-2, Yerba Buena Ctr Ser C Rincon Pt/So Beach Western Addition A-2 Golden Gateway/So Market Golden Gateway/So Market Western Addition A-2 Yerba Buena Ctr Hunters Pt India Basin Western Addition A-2 Golden Gateway/So Market Mission Bay North Mission Bay North Mission Bay North Mission Bay North Mission Bay North Yerba Buena, Golden Gateway, Rincon Pt & Mission Bay N Series A Yerba Buena Ctr Rincon Pt/So Beach	A - 1008 A - 1009 A - 1010
Authority LOAN LOAN LOAN LOAN LOAN LOAN LOAN LOAN	6/29/05 6/29/05 6/29/05 6/29/05 6/29/05 6/29/05 6/29/05 6/29/05 6/29/05 6/29/05 6/29/05 6/29/05 6/29/05 6/29/05 6/29/05 6/29/05 6/29/05 8/10/06 8/10/06	43,940,000 3,330,000 6,914,629 10,115,000 4,825,000 3,265,000 21,565,000 3,150,000 3,110,000 6,840,000 9,320,000 16,230,000 34,510,000 34,510,000 50,731,331 10,235,000	San Francisco City & County Redevelopment Financing Authority San Francisco City & County Redevelopment Agency San Francisco City & County Redevelopment Financing Authority San Francisco City & County Redevelopment Agency San Francisco City & County Redevelopment Financing Authority San Francisco City & County Redevelopment Agency San Francisco City & County Redevelopment Financing Authority San Francisco City & County Redevelopment Financing Authority San Francisco City & County Redevelopment Financing Authority	Golden Gateway, Hunters Pt, India Basin, Western Addition A-2, Yerba Buena Ctr Ser C Rincon Pt/So Beach Western Addition A-2 Golden Gateway/So Market Golden Gateway/So Market Western Addition A-2 Yerba Buena Ctr Hunters Pt India Basin Western Addition A-2 Golden Gateway/So Market Mission Bay North Mission Bay North Mission Bay North Mission Bay North Mission Bay North Yerba Buena, Golden Gateway, Rincon Pt & Mission Bay N Series A Yerba Buena Ctr	A - 1008 A - 1009 A - 1010
Authority LOAN LOAN LOAN LOAN LOAN LOAN LOAN LOAN	6/29/05 6/29/05 6/29/05 6/29/05 6/29/05 6/29/05 6/29/05 6/29/05 6/29/05 6/29/05 6/29/05 6/29/05 6/29/05 6/29/06 8/10/06 8/10/06 8/10/06 8/10/06 8/10/06	43,940,000 3,330,000 6,914,629 10,115,000 4,825,000 21,565,000 3,150,000 3,110,000 6,840,000 9,320,000 16,230,000 34,510,000 34,510,000 50,731,331 10,235,000 32,801,331 3,900,000	San Francisco City & County Redevelopment Financing Authority San Francisco City & County Redevelopment Agency San Francisco City & County Redevelopment Financing Authority San Francisco City & County Redevelopment Agency San Francisco City & County Redevelopment Financing Authority San Francisco City & County Redevelopment Agency	Golden Gateway, Hunters Pt, India Basin, Western Addition A-2, Yerba Buena Ctr Ser C Rincon Pt/So Beach Western Addition A-2 Golden Gateway/So Market Golden Gateway/So Market Western Addition A-2 Yerba Buena Ctr Hunters Pt India Basin Western Addition A-2 Golden Gateway/So Market Mission Bay North Mission Bay North Mission Bay North Mission Bay North Yerba Buena, Golden Gateway, Rincon Pt & Mission Bay N Series A Yerba Buena Ctr Rincon Pt/So Beach Golden Gateway Mission Bay North	A - 1009 A - 1010 A - 1011
Authority LOAN LOAN LOAN LOAN LOAN LOAN LOAN LOAN	6/29/05 6/29/05 6/29/05 6/29/05 6/29/05 6/29/05 6/29/05 6/29/05 6/29/05 6/29/05 6/29/05 6/29/05 6/29/05 6/29/06 8/10/06 8/10/06 8/10/06 8/10/06 8/10/06	43,940,000 3,330,000 6,914,629 10,115,000 4,825,000 3,265,000 21,565,000 3,150,000 3,150,000 16,230,000 16,230,000 34,510,000 34,510,000 34,510,000 32,801,331 3,900,000	San Francisco City & County Redevelopment Financing Authority San Francisco City & County Redevelopment Agency San Francisco City & County Redevelopment Financing Authority San Francisco City & County Redevelopment Agency San Francisco City & County Redevelopment Financing Authority San Francisco City & County Redevelopment Agency San Francisco City & County Redevelopment Financing Authority	Golden Gateway, Hunters Pt, India Basin, Western Addition A-2, Yerba Buena Ctr Ser C Rincon Pt/So Beach Western Addition A-2 Golden Gateway/So Market Golden Gateway/So Market Western Addition A-2 Yerba Buena Ctr Hunters Pt India Basin Western Addition A-2 Golden Gateway/So Market Mission Bay North Mission Bay North Mission Bay North Mission Bay North Yerba Buena, Golden Gateway, Rincon Pt & Mission Bay N Series A Yerba Buena Ctr Rincon Pt/So Beach Golden Gateway Mission Bay North	A - 1008 A - 1009 A - 1010
Authority LOAN LOAN LOAN LOAN LOAN LOAN LOAN LOAN	6/29/05 6/29/05 6/29/05 6/29/05 6/29/05 6/29/05 6/29/05 6/29/05 6/29/05 6/29/05 6/29/05 6/29/05 6/29/05 6/29/05 6/29/05 6/29/05 8/10/06 8/10/06 8/10/06 8/10/06 8/10/06 10/17/07	43,940,000 3,330,000 6,914,629 10,115,000 4,825,000 3,265,000 21,565,000 3,150,000 3,150,000 16,230,000 16,230,000 34,510,000 34,510,000 34,510,000 32,801,331 3,900,000 118,285,000 15,710,000	San Francisco City & County Redevelopment Financing Authority San Francisco City & County Redevelopment Agency San Francisco City & County Redevelopment Financing Authority San Francisco City & County Redevelopment Agency San Francisco City & County Redevelopment Agency San Francisco City & County Redevelopment Agency San Francisco City & County Redevelopment Agency San Francisco City & County Redevelopment Agency San Francisco City & County Redevelopment Agency San Francisco City & County Redevelopment Agency San Francisco City & County Redevelopment Agency San Francisco City & County Redevelopment Agency San Francisco City & County Redevelopment Agency San Francisco City & County Redevelopment Agency San Francisco City & County Redevelopment Financing Authority San Francisco City & County Redevelopment Financing Authority San Francisco City & County Redevelopment Financing Authority	Golden Gateway, Hunters Pt, India Basin, Western Addition A-2, Yerba Buena Ctr Ser C Rincon Pt/So Beach Western Addition A-2 Golden Gateway/So Market Golden Gateway/So Market Western Addition A-2 Yerba Buena Ctr Hunters Pt India Basin Western Addition A-2 Golden Gateway/So Market Mission Bay North Mission Bay North Mission Bay North Mission Bay North Yerba Buena, Golden Gateway, Rincon Pt & Mission Bay N Series A Yerba Buena Ctr Rincon Pt/So Beach Golden Gateway Mission Bay North Series A Yerba Buena Ctr	A - 1009 A - 1010 A - 1011
Authority LOAN LOAN LOAN LOAN LOAN LOAN LOAN LOAN	6/29/05 6/29/05 6/29/05 6/29/05 6/29/05 6/29/05 6/29/05 6/29/05 6/29/05 6/29/05 6/29/05 6/29/05 6/29/05 6/29/05 6/29/05 6/29/05 8/10/06 8/10/06 8/10/06 8/10/06 8/10/06 10/17/07 10/17/07	43,940,000 3,330,000 6,914,629 10,115,000 4,825,000 3,265,000 21,565,000 3,150,000 3,150,000 16,230,000 16,230,000 34,510,000 34,510,000 3795,000 32,801,331 3,900,000 118,285,000 15,710,000 69,835,000	San Francisco City & County Redevelopment Financing Authority San Francisco City & County Redevelopment Agency San Francisco City & County Redevelopment Financing Authority San Francisco City & County Redevelopment Agency San Francisco City & County Redevelopment Financing Authority San Francisco City & County Redevelopment Financing Authority San Francisco City & County Redevelopment Agency San Francisco City & County Redevelopment Financing Authority San Francisco City & County Redevelopment Financing Authority San Francisco City & County Redevelopment Agency	Golden Gateway, Hunters Pt, India Basin, Western Addition A-2, Yerba Buena Ctr Ser C Rincon Pt/So Beach Western Addition A-2 Golden Gateway/So Market Golden Gateway/So Market Western Addition A-2 Yerba Buena Ctr Hunters Pt India Basin Western Addition A-2 Golden Gateway/So Market Mission Bay North Mission Bay North Mission Bay North Mission Bay North Yerba Buena, Golden Gateway, Rincon Pt & Mission Bay N Series A Yerba Buena Ctr Rincon Pt/So Beach Golden Gateway Mission Bay North Series A Yerba Buena Ctr Rincon Pt/So Beach	A - 1009 A - 1010 A - 1011
Authority LOAN LOAN LOAN LOAN LOAN LOAN LOAN LOAN	6/29/05 6/29/05 6/29/05 6/29/05 6/29/05 6/29/05 6/29/05 6/29/05 6/29/05 6/29/05 6/29/05 6/29/05 6/29/05 6/29/05 6/29/05 6/29/05 8/10/06 8/10/06 8/10/06 8/10/06 8/10/06 10/17/07	43,940,000 3,330,000 6,914,629 10,115,000 4,825,000 3,265,000 21,565,000 3,150,000 3,150,000 16,230,000 16,230,000 34,510,000 34,510,000 34,510,000 32,801,331 3,900,000 118,285,000 15,710,000	San Francisco City & County Redevelopment Financing Authority San Francisco City & County Redevelopment Agency San Francisco City & County Redevelopment Financing Authority San Francisco City & County Redevelopment Agency San Francisco City & County Redevelopment Agency San Francisco City & County Redevelopment Agency San Francisco City & County Redevelopment Agency San Francisco City & County Redevelopment Agency San Francisco City & County Redevelopment Agency San Francisco City & County Redevelopment Agency San Francisco City & County Redevelopment Agency San Francisco City & County Redevelopment Agency San Francisco City & County Redevelopment Agency San Francisco City & County Redevelopment Agency San Francisco City & County Redevelopment Financing Authority San Francisco City & County Redevelopment Financing Authority San Francisco City & County Redevelopment Financing Authority	Golden Gateway, Hunters Pt, India Basin, Western Addition A-2, Yerba Buena Ctr Ser C Rincon Pt/So Beach Western Addition A-2 Golden Gateway/So Market Golden Gateway/So Market Western Addition A-2 Yerba Buena Ctr Hunters Pt India Basin Western Addition A-2 Golden Gateway/So Market Mission Bay North Mission Bay North Mission Bay North Mission Bay North Yerba Buena, Golden Gateway, Rincon Pt & Mission Bay N Series A Yerba Buena Ctr Rincon Pt/So Beach Golden Gateway Mission Bay North Series A Yerba Buena Ctr	A - 1009 A - 1010 A - 1011

YEARLY	FISCAL	STATUS	REPORT

CAL STATUS REP	ORT				
LOAN	10/17/07	4,350,000	San Francisco City & County Redevelopment Agency	Bayview Hunters Pt (Area B)	
LOAN	10/17/07	6,200,000	San Francisco City & County Redevelopment Agency	Transbay	
Authority	10/17/07	94,115,000	San Francisco City & County Redevelopment Financing Authority	Series B	A - 1013
LOAN	10/17/07	9,785,000	San Francisco City & County Redevelopment Agency	Yerba Buena Ctr	
LOAN	10/17/07	18,310,000	San Francisco City & County Redevelopment Agency	Rincon Pt/So Beach	
LOAN	10/17/07	725,000	San Francisco City & County Redevelopment Agency	Hunters Pt	
LOAN	10/17/07	625,000	San Francisco City & County Redevelopment Agency	Indian Basin	
LOAN	10/17/07	4,935,000	San Francisco City & County Redevelopment Agency	Western Addition A-2	
LOAN	10/17/07	59,735,000	San Francisco City & County Redevelopment Agency	Golden Gateway/SOMA/FOB	
Authority	8/18/09	75,000,000	San Francisco City & County Redevelopment Financing Authority	Bayview Hunters Pt Area B, Mission Bay N/S, Rincon Pt S Beach, Transbay, W Addition A-2 & Yerba Buena Ctr Ser A	A - 1014
LOAN	8/18/09	26,875,000	San Francisco City & County Redevelopment Agency	Yerba Buena Center	
LOAN	8/18/09	29,680,000	San Francisco City & County Redevelopment Agency	Rincon Pt/So Beach	
LOAN	8/18/09	4,680,000	San Francisco City & County Redevelopment Agency	Mission Bay South	
LOAN	8/18/09	2,920,000	San Francisco City & County Redevelopment Agency	Mission Bay North	
LOAN	8/18/09	5,980,000	San Francisco City & County Redevelopment Agency	Bayview Hunters Pt Area B	
LOAN	8/18/09	1,340,000	San Francisco City & County Redevelopment Agency	Transbay	
LOAN	8/18/09	3,525,000	San Francisco City & County Redevelopment Agency	Western Addition A-2	
Authority	8/14/09	17,625,000	San Francisco City & County Redevelopment Financing Authority	Bayview Hunters Pt Area B, South of Market, Transbay & Yerba Buena Ctr Series B	A - 1015
LOAN	8/14/09	9,590,000	San Francisco City & County Redevelopment Agency	Yerba Buena Center	
LOAN	8/14/09	2,905,000	San Francisco City & County Redevelopment Agency	South of Market	
LOAN	8/14/09	2,800,000	San Francisco City & County Redevelopment Agency	Bayview Hunters Pt Area B	
LOAN	8/14/09	2,330,000	San Francisco City & County Redevelopment Agency	Transbay	
LOAN	0/14/03	2,330,000	Dan't fancisco only & County Nedevelopment Agency	Hansbay	
Authority	8/18/09	25,715,000	San Francisco City & County Redevelopment Financing Authority	Mission Bay North Series C	A -1016
LOAN	8/18/09	25,715,000	San Francisco City & County Redevelopment Agency	Mission Bay North	
Authority	8/20/09	49,810,000	San Francisco City & County Redevelopment Financing Authority	Mission Bay South Series D	A - 1017
LOAN	8/20/09	49,810,000	San Francisco City & County Redevelopment Agency	Mission Bay South	A 1011
		.,,			
Authority	12/3/09	72,565,000	San Francisco City & County Redevelopment Financing Authority	Series E	A - 1018
LOAN	12/3/09	5,230,000	San Francisco City & County Redevelopment Agency	Mission Bay South	
LOAN	12/3/09	19,140,000	San Francisco City & County Redevelopment Agency	Yerba Buena Center	
LOAN	12/3/09	1,780,000	San Francisco City & County Redevelopment Agency	Rincon Pt/So Beach	
LOAN	12/3/09	34,655,000	San Francisco City & County Redevelopment Agency	Western Addition A-2	
LOAN	12/3/09	975,000	San Francisco City & County Redevelopment Agency	Mission Bay North	
LOAN	12/3/09	10,785,000	San Francisco City & County Redevelopment Agency	Bayview Hunters Pt Area B	
Authority	12/3/09	6,610,000	San Francisco City & County Redevelopment Financing Authority	Series F	A - 1019
LOAN	12/3/09	1,385,000	San Francisco City & County Redevelopment Agency	South of Market	
LOAN	12/3/09	3,945,000	San Francisco City & County Redevelopment Agency	Transbay	
LOAN	12/3/09	1,280,000	San Francisco City & County Redevelopment Agency	Bayview Hunters Pt Area B	
					4 4000
Authority	9/16/10	40,055,000	San Francisco City & County Redevelopment Financing Authority	Series A	A - 1020
LOAN	9/16/10	7,535,000	San Francisco City & County Redevelopment Agency	Western Addition Area	
LOAN	9/16/10	7,525,000	San Francisco City & County Redevelopment Agency	Golden Gate Area	
LOAN	9/16/10	24,995,000	San Francisco City & County Redevelopment Agency	Transbay	
Authority	3/17/11	22,370,000	San Francisco City & County Redevelopment Financing Authority	Bayview Hunters Pt (B), Golden Gateway, Hunters Pt, So of Market, Transbay & Western Add A- 2 Series A	A - 1021
LOAN	3/17/11	2,505,000	San Francisco City & County Redevelopment Agency	Bayview Hunters Pt Area B	
LOAN	3/17/11	8,755,000	San Francisco City & County Redevelopment Agency	Golden Gate	
LOAN	3/17/11	1,440,000	San Francisco City & County Redevelopment Agency	Hunters Pt	
LOAN	3/17/11	1,315,000	San Francisco City & County Redevelopment Agency	South of Market	
LOAN	3/17/11	2,355,000	San Francisco City & County Redevelopment Agency	Transbay	
20/111	3/17/11	6,000,000	San Francisco City & County Redevelopment Agency	Western Addition A-2	
LOAN	0, 11, 11				
Authority	4/18/11	16,020,000	San Francisco City & County Redevelopment Financing Authority	Transbay, Byaview Hunters Pt & S of Market RDAs Series B	A - 1022
Authority LOAN	4/18/11 4/16/11	1,165,000	San Francisco City & County Redevelopment Agency	South of Market	A - 1022
Authority	4/18/11				A - 1022

YEARLY FISC	CAL STATUS REP	ORT				
12/11(211100	Authority	3/17/11	27,335,000	San Francisco City & County Redevelopment Financing Authority	Mission Bay North Series C	A - 1023
	-				•	A - 1023
	LOAN	3/18/11	27,335,000	San Francisco City & County Redevelopment Agency	Mission Bay North	
	Authority	3/17/11	36,485,000	San Francisco City & County Redevelopment Financing Authority	Mission Bay South Series D	A - 1024
	LOAN	3/18/11	36,485,000	San Francisco City & County Redevelopment Agency	Mission Bay South	A - 1024
	20/44	0/10/11	00,400,000	Can Transico Orly & County Redevelopment Agency	Mission Bay Count	
	Authority	4/11/11	9,455,000	San Francisco City & County Redevelopment Financing Authority	Mission Bay North & South Series E	A - 1025
	LOAN	4/26/11	7,795,000	San Francisco City & County Redevelopment Agency	Mission Bay South	
	LOAN	4/26/11	1,660,000	San Francisco City & County Redevelopment Agency	Mission Bay North	
	20/44	4/20/11	1,000,000	Can Transico Orly & County Redevelopment Agency	Mission Bay Notal	
San Joaquin						
	Authority	5/27/09	16,115,000	RD 17 Levee Area Public Financing Authority		A - 1026
	LOAN	5/28/09	16,115,000	Reclamation District No 17	17 Levee Improvement	
					·	
	Authority	3/20/98	15,670,000	Stockton Public Financing Authority	Arch Rd & Stockton Ariport Bus Pk AD	A - 1027
	Local Obligor	3/19/98	7,890,000	Stockton	Airport Bus Prk AD No 84-1 Phase IV	A - 1028
	Local Obligor	3/19/98	2,480,000	Stockton	Airport Bus Park AD No 84-1 Phase V	A - 1029
	Local Obligor	3/19/98	4,810,000	Stockton	Arch Rd Indus Pk AD No 84-2	A - 1030
	ŭ					
	Authority	8/5/99	11,610,000	Stockton Public Financing Authority	W Eighth St AD	A - 1031
	Local Obligor	8/5/99	10,619,643	Stockton	W Eighth St AD No 90-5 Phases I and II	A - 1032
	ŭ				Ç	
	Authority	8/18/05	18,035,000	Stockton Public Financing Authority	ADs Sr Lien Ser A and Sub Lien Ser B	A - 1033
	Local Obligor	8/18/05	1,460,953	Stockton	Blossom Ranch AD No 93-1	A - 1034
	Local Obligor	8/18/05	1,087,209	Stockton	La Morada AD No 96-4	A - 1035
	Local Obligor	8/18/05	6,325,802	Stockton	Morada Ranch AD No 2000-01	A - 1036
	Local Obligor	8/18/05	3,912,081	Stockton	Morada North AD No 2002-01	A - 1037
	Local Obligor	8/18/05	3,928,051	Stockton	Waterford Estates East AD No 2002-03	A - 1038
	200ai Obiigoi	0, 10,00	0,020,001	O. Controll	Wateriord Educate Education Fro Education	A 1000
	Authority	6/21/06	75,755,000	Stockton Public Financing Authority	North, Midtown & South Merged Ser A	A - 1039
	Authority	6/21/06	8,445,000	Stockton Public Financing Authority	North, Midtown & South Merged Ser B	A - 1040
	Authority	6/21/06	25,985,000	Stockton Public Financing Authority	Housing Set-Aside Series C	A - 1041
	LOAN	7/1/06	75,755,000	Stockton Redevelopment Agency	North, Midtown & South Merged	A 1041
	LOAN	7/1/06	8,445,000	Stockton Redevelopment Agency	North, Midtown & South Merged	
	LOAN	7/1/06	25,985,000	Stockton Redevelopment Agency	Housing Set-Aside	
	LOAN	771700	25,905,000	Olderton Redevelopment Agency	Hodaling Get-Aside	
	Authority	1/18/08	12,745,000	Stockton Public Financing Authority	Spanos Park (ReAD No 91-1R & CFD No 90-4)	A - 1042
	Local Obligor	4/23/97	17,890,000	Stockton Public Financing Authority CFD No 90-4	Spanos Park	A - 1043
	Local Obligor	4/23/97	7,055,000	Stockton	Spanos Park ReAD 91-R	A - 1044
	200ai Obiigoi	,,20,0,	7,000,000	O. Controll	Spando Fancio de Crit	A 1011
	Authority	1/22/02	4,500,000	Tracy Operating Partnership Joint Powers Authority	AD No 94-1	A - 1045
	Local Obligor	1/22/02	4,150,000	Tracy	AD No 94-1	A - 1046
			,,	•		
	Authority	7/17/03	11,070,000	Tracy Operating Partnership Joint Powers Authority	Sr Series A	A - 1047
	Authority	7/17/03	535,000	Tracy Operating Partnership Joint Powers Authority	Jr Series B	A - 1048
	Local Obligor	7/9/99	10,545,000	Tracy	I-205 ReAD	A - 1049
	ŭ			•		
	Authority	7/17/03	9,930,000	Tracy Operating Partnership Joint Powers Authority - Final Report	AD No 87-3 Sr Series C	A - 1050
	Authority	7/17/03	2,330,000	Tracy Operating Partnership Joint Powers Authority - Final Report	AD No 87-3 Jr Series D	A - 1051
	Local Obligor	6/3/97	14,925,000	Tracy - Final Report	AD No 87-3	A - 1052
	Authority	8/4/05	73,555,000	Tracy Operating Partnership Joint Powers Authority	Sr Lien Series A & Jr Lien Series B	A - 1053
	Local Obligor	8/4/05	65,945,000	Tracy CFD No 98-1	Plan C Properties	A - 1054
	Local Obligor	8/4/05	3,660,000	Tracy CFD No 98-3	Plan C Development Agreements	A - 1055
	ŭ				· -	
	Authority	12/14/05	14,965,000	Tracy Operating Partnership Joint Powers Authority	CFD No 2000-1	A - 1056
	Local Obligor	12/14/05	14,585,000	Tracy CFD No 2000-1	Presidio Planning Area	A - 1057
	-				•	
	Authority	11/9/11	13,685,000	Tracy Operating Partnership Joint Powers Authority	CFD 99-2 & ReAD No 2011-1 Series A	A - 1058
	Local Obligor	11/9/11	10,560,000	Tracy CFD No 99-2	S MacArthur Series A	A - 1059
	Local Obligor	11/9/11	2,220,000	Tracy	ReAD No 2011-1 Morrison Homes:Heartland Three	A - 1060
	-					
San Luis Obisp	10					
	A 41	F/40/44	00 750 000	Cont. In Other Co. of Flooring Add at	Lance Book Long Colden A	A 4004

Lopez Dam Imp Series A

A - 1061

5/12/11

22,750,000 San Luis Obispo County Financing Authority

Authority

YEARLY FISCAL STATUS REPORT							
	LOAN	5/12/11	11,990,000	San Luis Obispo County			
	Local Obligor	5/12/11	10,760,000	San Luis Obispo County Flood Control & Water Conservation District	Zone 3 Series A	A - 1062	
San Mateo	Authority	2/22/01	26,300,000	Brisbane Public Financing Authority	Community RDA Area No 1	A - 1063	
	Authority Authority	2/22/01	8,935,000	Brisbane Public Financing Authority	Marina Blvd & Lagoon Rd Local ID 79-1	A - 1063 A - 1064	
	Local Obligor	2/22/01	7,450,000	Brisbane	LID 79-1 ReAD	A - 1065	
			,,				
	Authority	1/11/07	9,995,000	Jefferson Elementary School Facilities Financing Authority		A - 1066	
	Local Obligor	1/11/07	9,229,269	Jefferson Elementary School District		A - 1067	
	Authority	10/12/06	15,215,000	Ravenswood City School District School Facilities Financing Authority		A - 1068	
	Local Obligor	10/12/06	14,520,226	Ravenswood City School District		A - 1069	
	Authority	10/13/05	79,975,000	San Mateo-Foster City School Facilities Financing Authority		A - 1070	
	Local Obligor	10/13/05	76,752,425	San Mateo-Foster City School District		A - 1071	
	-						
	Authority	2/17/99	31,720,000	South San Francisco Capital Improvements Financing Authority - Failed to Report	S San Francisco USD		
	Local Obligor	2/17/99	3,675,000	South San Francisco Redevelopment Agency	Housing Set-Aside	A - 1072	
	Local Obligor	2/11/33	3,073,000	South San Francisco Nedevelopment Agency	Housing Get-Aside	A- 10/2	
	Authority	1/10/06	39,035,000	South San Francisco Unified School District School Facilities Financing Authority	S San Francisco USD	A - 1073	
					3 San Francisco USD		
	Local Obligor	1/10/06	36,825,170	South San Francisco Unified School District		A - 1074	
	Authority	1/24/07	10,195,000	Woodside Elementary School District School Facilities Financing Authority	ESD GOB Program	A - 1075	
	Local Obligor	1/24/07	9,516,693	Woodside Elementary School District		A - 1076	
Santa Barbara							
Janta Barbara	Authority	11/9/04	9,955,000	Lompoc Public Financing Authority	Aquatic Center	A - 1077	
	Local Obligor	11/9/04	2,605,000	Lompoc	AD No 2002-1	A - 1078	
	LOAN	11/9/04	7,350,000	Lompoc Redevelopment Agency	Aquatic Center		
	Authority	6/28/12	18,000,000	Santa Barbara County Schools Financing Authority		A - 1079	
	Local Obligor	6/28/12	3,000,000	Goleta Union School District		A - 1080	
	Local Obligor	6/28/12	1,000,000	Hope Elementary School District		A - 1081	
	Local Obligor	6/28/12	14,000,000	Santa Barbara Unified School District		A - 1082	
	Authority	7/18/07	23,650,000	Santa Barbara Schools Financing Authority	HSD Ser B	A - 1083	
	Local Obligor	7/18/07	22,149,730	Santa Barbara Secondary/High School District		A - 1084	
	Authority	7/18/07	13,265,000	Santa Barbara Schools Financing Authority	ESD Ser A	A - 1085	
	Local Obligor	7/18/07	12,697,109	Santa Barbara Elementary School District		A - 1086	
Santa Clara							
Janua Clara	Authority	1/28/04	4,795,000	Morgan Hill Financing Authority	Morgan Hill Ranch AD Series 1994-1	A - 1087	
	Local Obligor	1/28/04	4,795,000	Morgan Hill	Morgan Hill Ranch AD Series 1994-1	A - 1088	
	Ü			·	v		
	Authority	2/9/05	9,325,000	Morgan Hill Financing Authority	Madrone Business Park Series A	A - 1089	
	Authority	2/9/05	1,110,000	Morgan Hill Financing Authority	Madrone Business Park Series B	A - 1090	
	Local Obligor	2/9/05	8,620,000		Madrone Business Park AD No 2000-1 Series A	A - 1091	
	Local Obligor	2/9/05	1,110,000	Morgan Hill	Madrone Business Park AD No 2000-1 Series B	A - 1092	
Santa Cruz							
Garita Graz	Authority	8/18/99	895,000	Santa Cruz County Public Financing Authority		A - 1093	
	Local Obligor	8/18/99	266,000	Santa Cruz County - Retired	Place De Mer ReAD		
	Local Obligor	8/18/99	135,000	Santa Cruz County - Retired	San Dollar Beach Re AD		
	Local Obligor	8/18/99	440,535	Santa Cruz County	Sunset Beach AD	A - 1094	
0.1							
Solano	Authority	1/22/09	10 570 000	Divon Public Financing Authority	Sr Lien Series A	A 100E	
	Authority Authority	1/22/98 1/22/98	10,570,000 18,600,000	Dixon Public Financing Authority Dixon Public Financing Authority	Jr Lien Series B	A - 1095 A - 1096	
	Local Obligor	1/22/98	6,847,053	Dixon	West A St AD	A - 1097	
	Local Obligor	1/22/98	20,997,433	Dixon	North First St AD	A - 1099	

VEADLV	FICCAL	CTATHE	REPORT

Sonoma

	CTATUS DEDORT					
SCAL	STATUS REPORT	CIOFIOS	70 455 000	Faidiald Bublic Financian Authority	Deviand Ote House 40 Oite Ote 9 Condulin Coning A	A 4404
	Authority	6/25/03	79,455,000	Fairfield Public Financing Authority	Regional Ctr, Hwy 12, City Ctr & Cordelia Series A Series B	A - 1101 A - 1102
	Authority	6/25/03	4,810,000	Fairfield Public Financing Authority		A - 1102
	LOAN	6/25/03	10,110,000	Fairfield Redevelopment Agency	City Center	
	LOAN	6/25/03	13,320,000	Fairfield Redevelopment Agency	Cordelia	
	LOAN	6/25/03	22,995,000	Fairfield Redevelopment Agency	Regional Ctr	
	LOAN	6/25/03	33,030,000	Fairfield Redevelopment Agency	Highway	
	LOAN	6/25/03	4,810,000	Fairfield Redevelopment Agency		
	Authority	1/30/96	9,250,000	Vacaville Public Financing Authority	Vacaville Community	A - 1103
	LOAN	1/30/96	9,250,000	Vacaville Redevelopment Agency		
	Authority	2/24/00	11,995,000	Vacaville Public Financing Authority		A - 1104
	LOAN	2/24/00	11,995,000	Vacaville Redevelopment Agency		
	Authority	12/8/03	5,100,000	Vallejo Public Financing Authority	Northeast Quadrant AD Nos 58, 64 & 68	A - 1105
	Local Obligor	7/21/86	4,430,000	Vallejo - Final Report	Northeast Quadrant AD No 58	A - 1106
	Local Obligor	6/20/89	4,540,000	Vallejo - Final Report	Northeast Quadrant AD No 64	A - 1107
	Local Obligor	7/7/94	750,000	Vallejo	NEQ Neighborhood F AD No 68	A - 1108
	Local Obligor	12/8/03	8,170,000	Vallejo	Northeast Quadrant ID No 2003-1	A - 1109
	Local Obligor	12/0/03	0,170,000	vanejo	Northeast Quadrant ID No 2005-1	A-1103
	Authority	6/1/09	342,122	Sonoma County Public Financing Authority	Energy Independence Ser B-20	A - 1110
	LOAN	6/1/09	342,122	Sonoma County	Lifetgy independence out 5-20	A- IIIV
	A code a side o	7/4/00	407.055	Consume County Public Firencian Authority	Forever, lander and design Con Con	A - 1111
	Authority	7/1/09	427,655	Sonoma County Public Financing Authority	Energy Independence Ser C-20	A-1111
	LOAN	7/1/09	427,655	Sonoma County		
	Authority	7/1/09	139,813	Sonoma County Public Financing Authority	Energy Independence Series A-10	A - 1112
	LOAN	7/1/09	139,813	Sonoma County		
	Authority	8/3/09	2,806	Sonoma County Public Financing Authority	Energy Independence Program Series A-5	A - 1113
	LOAN	8/3/09	2,806	Sonoma County	Energy independence riogram denes A o	A-1113
	207114	0/0/00	2,000	Contonia County		
	Authority	8/3/09	159,981	Sonoma County Public Financing Authority	Energy Independence Series B-10	A - 1114
	LOAN	8/3/09	159,981	Sonoma County	=no.5) masponasnos conos 2 10	7
			,			
	Authority	8/3/09	957,473	Sonoma County Public Financing Authority	Energy Independence Program Series D-20	A - 1115
	LOAN	8/3/09	957,473	Sonoma County		
	Authority	9/1/09	9,024	Sonoma County Public Financing Authority	Energy Independence Series B-5	A - 1116
	LOAN	9/1/09	9,024	Sonoma County Sonoma County	Energy independence Series b-5	A-1110
	LOAN	3/1/03	3,024	Continua County		
	Authority	9/1/09	146,236	Sonoma County Public Financing Authority	Energy Independence Series C-10	A - 1117
	LOAN	9/1/09	146,236	Sonoma County		
	Authority	9/1/09	3,856,497	Sonoma County Public Financing Authority	Energy Independence Series E 20	A - 1118
	Authority LOAN	9/1/09	3,856,497	Sonoma County	Energy Independence Series E-20	A-1110
	Authority	10/1/09	1,889,774	Sonoma County Public Financing Authority	Energy Independence Series F-20	A - 1119
	LOAN	10/1/09	1,889,774	Sonoma County		
	Authority	10/1/09	1,034,499	Sonoma County Public Financing Authority	Energy Independence Series D-10	A - 1120
	LOAN	10/1/09	1,034,499	Sonoma County	3,	
	Authority	11/2/09	1,665,180	Sonoma County Public Financing Authority	Energy Independence Series G-20	A - 1121
	LOAN	11/9/09	1,665,180	Sonoma County		
	Authority	11/2/09	29,720	Sonoma County Public Financing Authority	Energy Independence Series C-5	A - 1122
	LOAN	11/9/09	29,720	Sonoma County	 ·	
	A 11 - 21	44/0/00	40:	Occupant Date Francisco Antonio	F I. I 2 2 540	
	Authority	11/2/09	164,954	Sonoma County Sonoma County	Energy Independence Series E-10	A - 1123
	LOAN	11/9/09	164,954	Sonoma County		
	Authority	12/1/09	178,432	Sonoma County Public Financing Authority	Energy Independence Program Series F-10	A - 1124
	LOAN	12/1/09	178,432	Sonoma County		

Authority LOAN	12/1/09 12/1/09	2,528,032 2,528,032	Sonoma County Public Financing Authority Sonoma County	Energy Independence Program Series H-20	A - 1125
LOAN	12/1/03	2,320,032	Soficina County		
Authority	12/1/09	3,158	Sonoma County Public Financing Authority	Energy Independence Program Series D-5	A - 1126
LOAN	12/1/09	3,158	Sonoma County		
Authority	1/4/10	303,788	Sonoma County Public Financing Authority	Energy Independence Series A-10	A - 1127
LOAN	1/4/10	303,788	Sonoma County		
Authority	1/4/10	17,073	Sonoma County Public Financing Authority	Energy Independence Series A-5	A - 1128
LOAN	1/4/10	17,073	Sonoma County	•	
Authority	1/4/10	3,099,465	Sonoma County Public Financing Authority	Energy Independence Series A-20	A - 1129
LOAN	1/4/10	3,099,465	Sonoma County Sonoma County	Energy independence Series A-20	A-1129
Authority LOAN	2/1/10 2/1/10	2,220,683 2,220,683	Sonoma County Public Financing Authority Sonoma County	Energy Independence Series B-20	A - 1130
LOAN	2/1/10	2,220,003	Soficina County		
Authority	2/1/10	154,750	Sonoma County Public Financing Authority	Energy Independence Series B-10	A - 1131
LOAN	2/1/10	154,750	Sonoma County		
Authority	3/1/10	2,022,604	Sonoma County Public Financing Authority	Energy Independence Series C-20	A - 1132
LOAN	3/1/10	2,022,604	Sonoma County		
Authority	3/1/10	195,689	Sonoma County Public Financing Authority	Energy Independence Series C-10	A - 1133
LOAN	3/1/10	195,689	Sonoma County		
A 41 - 24	0440	70.040	0	E vo la la volta de la Re	
Authority LOAN	3/1/10 3/1/10	73,013 73,013	Sonoma County Public Financing Authority Sonoma County	Energy Independence Series B-5	A - 1134
		-,-	,		
Authority	4/1/10	16,627	Sonoma County Public Financing Authority	Energy Independence Series C-5	A - 1135
LOAN	4/1/10	16,627	Sonoma County		
Authority	4/1/10	123,251	Sonoma County Public Financing Authority	Energy Independence Series D-10	A - 1136
LOAN	4/1/10	123,251	Sonoma County		
Authority	4/1/10	2,300,901	Sonoma County Public Financing Authority	Energy Independence Series D-20	A - 1137
LOAN	4/1/10	2,300,901	Sonoma County		
Authority	5/3/10	1,955,599	Sonoma County Public Financing Authority	Energy Independence Series E-20	A - 1138
LOAN	5/3/10	1,955,599	Sonoma County		
Authority LOAN	5/3/10 5/3/10	62,438 62,438	Sonoma County Public Financing Authority Sonoma County	Energy Independence Series E-10	A - 1139
	2,2,12	52, 100			
Authority	6/1/10	280,811	Sonoma County Public Financing Authority	Energy Independence Series F-10	A - 1140
LOAN	6/1/10	280,811	Sonoma County		
Authority	6/1/10	2,136,930	Sonoma County Public Financing Authority	Energy Independence Series F-20	A - 1141
LOAN	6/1/10	2,136,930	Sonoma County		
Authority	6/30/10	223,877	Sonoma County Public Financing Authority	Energy Independence Series G-10	A - 1142
LOAN	6/30/10	223,877	Sonoma County		
Authority	6/30/10	1,839,000	Sonoma County Public Financing Authority	Energy Independence Series G-20	A - 1143
LOAN	6/30/10	1,839,000	Sonoma County	Energy macpointaines contact 2 20	A-1140
	0.000		B	From to those to the Control of the	
Authority LOAN	6/30/10 6/30/10	5,058 5,058	Sonoma County Public Financing Authority Sonoma County	Energy Independence Series D-5	A - 1144
	2, 23, 10	0,000			
Authority	8/2/10	246,321	Sonoma County Public Financing Authority	Energy Independence Program Series H-10	A - 1145
LOAN	8/2/10	246,321	Sonoma County		
Authority	8/2/10	2,141,200	Sonoma County Public Financing Authority	Energy Independence Program Series H-20	A - 1146

CAL	STATUS KLEUKT					
	_OAN	8/2/10	2,141,200	Sonoma County		
	8 4 l	0440	204.020	Company Company Bubble Financian Australia	Faces Indianation Property Control 140	44.47
	Authority _OAN	9/1/10 9/1/10	324,930 324,930	Sonoma County Public Financing Authority Sonoma County	Energy Independence Program Series I-10 A -	- 1147
	LOAN	9/1/10	324,930	Soliona County		
	Authority	9/1/10	1,639,853	Sonoma County Public Financing Authority	Energy Independence Program Series I-20 A -	- 1148
	_OAN	9/1/10	1,639,853	Sonoma County		
	Authority	10/1/10	119,995	Sonoma County Public Financing Authority	Energy Independence Program Series J-10 A -	- 1149
	_OAN	10/1/10	119,995	Sonoma County		
	Authority	10/1/10	1,327,264	Sonoma County Public Financing Authority	Energy Independence Program Series J-20 A -	- 1150
	_OAN	10/1/10	1,327,264	Sonoma County		
	Authority	12/1/10	138,689	Sonoma County Public Financing Authority	Energy Independence Program Series K-10 A -	- 1151
	_OAN	12/1/10	138,689	Sonoma County	3	
	Authority	12/1/10	1,428,167	Sonoma County Public Financing Authority	Energy Independence Program Series K-20 A -	- 1152
	LOAN	12/1/10	1,428,167	Sonoma County		
	Authority	12/1/10	348,720	Sonoma County Public Financing Authority	Energy Independence Program Series L-10 A -	- 1153
	LOAN	12/1/10	348,720	Sonoma County		
	Authority	12/1/10	1,582,286	Sonoma County Public Financing Authority	Energy Independence Program Series L-20 A -	- 1154
	_OAN	12/1/10	1,582,286	Sonoma County		
				,		
	Authority	1/3/11	1,278,369	Sonoma County Public Financing Authority	Energy Independence Program Series A-20 A -	- 1155
	_OAN	1/3/11	1,278,369	Sonoma County		
	Authority	1/3/11	45,797	Sonoma County Public Financing Authority	Energy Independence Program Series A-10 A -	- 1156
	LOAN	1/3/11	45,797	Sonoma County		
	Authority	2/1/11	4,372	Sonoma County Public Financing Authority	Energy Independence Program Series A-5 A -	- 1157
	_OAN	2/1/11	4,372	Sonoma County	Line gy independence i regiani ocites A o	1137
				,		
	Authority	2/1/11	118,476	Sonoma County Public Financing Authority	Energy Independence Program Series B-10 A -	- 1158
	_OAN	2/1/11	118,476	Sonoma County		
	Authority	2/1/11	1,280,022	Sonoma County Public Financing Authority	Energy Independence Program Series B-20 A -	- 1159
	LOAN	2/1/11	1,280,022	Sonoma County		
	Authority	3/1/11	1,109,898	Sonoma County Public Financing Authority	Energy Independence Program Series C-20 A -	- 1160
	_OAN	3/1/11	1,109,898	Sonoma County	Energy independence i rogiani denes 0-20	1100
			1,100,000			
	Authority	3/1/11	130,261	Sonoma County Public Financing Authority	Energy Independence Program Series C-10 A -	- 1161
	_OAN	3/1/11	130,261	Sonoma County		
	Authority	4/1/11	1,370,210	Sonoma County Public Financing Authority	Energy Independence Program Series D-20 A -	- 1162
	LOAN	4/1/11	1,370,210	Sonoma County		
	Authority	4/1/11	286,402	Sonoma County Public Financing Authority	Energy Independence Program Series D-10 A -	- 1163
	_OAN	4/1/11	286,402	Sonoma County	Energy independence i regiani dener D To	1105
			,	,		
	Authority	5/2/11	784,004	Sonoma County Public Financing Authority	Energy Independence Program Series E-20 A -	- 1164
	_OAN	5/2/11	784,004	Sonoma County		
	Authority	5/2/11	134,479	Sonoma County Public Financing Authority	Energy Independence Program Series E-10 A -	- 1165
	LOAN	5/2/11	134,479	Sonoma County		
	Authority	6/1/11	731,280	Sonoma County Public Financing Authority	Energy Independence Program Series F-20 A -	- 1166
	_OAN	6/1/11	731,280	Sonoma County	Energy independence - region defices 1-20	
			,			
	Authority	6/1/11	203,142	Sonoma County Public Financing Authority	Energy Independence Program Series F-10 A -	- 1167
	_OAN	6/1/11	203,142	Sonoma County		

CAL	STATUS REPORT					
	Authority LOAN	6/30/11 6/30/11	1,367,654 1,367,654	Sonoma County Public Financing Authority Sonoma County	Energy Independence Program Series G-20	A - 1168
	Authority LOAN	6/30/11 6/30/11	88,131 88,131	Sonoma County Public Financing Authority Sonoma County	Energy Independence Program Series G-10	A - 1169
	Authority LOAN	8/1/11 8/1/11	936,736 936,736	Sonoma County Public Financing Authority Sonoma County	Energy Independence Program Series H-20	A - 1170
	Authority LOAN	8/1/11 8/1/11	275,226 275,226	Sonoma County Public Financing Authority Sonoma County	Energy Independence Program Series H-10	A - 1171
	Authority LOAN	9/1/11 9/1/11	208,200 208,200	Sonoma County Public Financing Authority Sonoma County	Energy Independence Program Series I-10	A - 1172
	Authority LOAN	9/1/11 9/1/11	1,257,073 1,257,073	Sonoma County Public Financing Authority Sonoma County	Energy Independence Program Series I-20	A - 1173
	Authority LOAN	9/1/11 9/1/11	1,600,000 1,600,000	Sonoma County Public Financing Authority Sonoma County	Energy Independence Program Series A-20	A - 1174
	Authority LOAN	10/3/11 10/3/11	310,937 310,937	Sonoma County Public Financing Authority Sonoma County	Energy Independence Program Series J-20	A - 1175
	Authority LOAN	10/3/11 10/3/11	109,067 109,067	Sonoma County Public Financing Authority Sonoma County	Energy Independence Program Series J-10	A - 1176
	Authority LOAN	11/1/11 11/1/11	511,268 511,268	Sonoma County Public Financing Authority Sonoma County	Energy Independence Program Series K-20	A - 1177
	Authority LOAN	11/1/11 11/1/11	124,852 124,852	Sonoma County Public Financing Authority Sonoma County	Energy Independence Program Series K-10	A - 1178
	Authority	12/1/11	29,436	Sonoma County Public Financing Authority	Energy Independence Program Series L-10	A - 1179
	Authority	12/1/11 12/1/11	29,436 270,655	Sonoma County Sonoma County Public Financing Authority	Energy Independence Program Series L-20	A - 1180
	Authority	12/1/11 1/3/12	270,655	Sonoma County Sonoma County Public Financing Authority	Energy Independence Series A-10	A - 1181
	LOAN Authority	1/3/12 1/3/12	26,298 163,594	Sonoma County Sonoma County Public Financing Authority	Energy Independence Series A-20	A - 1182
	LOAN Authority	1/3/12 2/1/12	163,594 85,911	Sonoma County Sonoma County Public Financing Authority	Energy Independence Program Series B-10	A - 1183
	LOAN Authority	2/1/12 2/1/12	85,911 1,089,673	Sonoma County Sonoma County Public Financing Authority	Energy Independence Program Series B-20	A - 1184
	LOAN Authority	2/1/12 3/1/12	1,089,673 12,377	Sonoma County Sonoma County Public Financing Authority	Energy Independence Series C-10	A - 1185
	LOAN Authority	3/1/12 3/1/12	12,377 122,081	Sonoma County Sonoma County Public Financing Authority	Energy Independence Series C-20	A - 1186
	LOAN Authority	3/1/12 4/2/12	122,081 31,108	Sonoma County Sonoma County Public Financing Authority	Energy Independence Program Series D-10	A - 1187
	LOAN Authority	4/2/12 4/2/12	31,108 537,914	Sonoma County Sonoma County Public Financing Authority	Energy Independence Series D-20	A - 1188
	LOAN Authority	4/2/12 5/1/12	537,914 159,553	Sonoma County Sonoma County Public Financing Authority	Energy Independence Program Series E-20	A - 1189
	LOAN	5/1/12	159,553	Sonoma County		

	Authority LOAN	6/1/12 6/1/12	103,504 103,504	Sonoma County Public Financing Authority Sonoma County	Energy Independence Program Series F-10	A - 1190
	Authority	6/1/12	250,885	Sonoma County Public Financing Authority	Series F-20 Energy Independence	A - 1191
	LOAN	6/1/12	250,885	Sonoma County		
	Authority LOAN	6/29/12 6/29/12	7,896 7,896	Sonoma County Public Financing Authority Sonoma County	Energy Independence Program Series G-10	A - 1192
	Authority LOAN	6/29/12 6/29/12	110,898 110,898	Sonoma County Public Financing Authority Sonoma County	Energy Independence Program Series G-20	A - 1193
Stanislaus	Authority	3/7/11	820,000	Oakdale Public Financing Authority	Central City	A - 1194
	LOAN	3/7/11	820,000	Oakdale Redevelopment Agency		
	Authority	3/7/11	2,550,000	Oakdale Public Financing Authority	Central City	A - 1195
	LOAN	3/7/11	2,550,000	Oakdale Redevelopment Agency		
	Authority Local Obligor	8/7/02 8/7/02	7,560,000 6,989,926	Patterson Public Financing Authority Patterson	Heartland Ranch ReAD Heartland Ranch ReAD	A - 1196 A - 1197
	200a. 02.igo.	3,7,52	0,000,020	. 4.6.56.1	Touristic Nation No. 2	
	Authority	8/31/05	945,000	Riverbank Public Financing Authority		A - 1198
	Local Obligor Local Obligor	7/11/01 1/14/92	1,605,000 2,217,000	Riverbank Riverbank	AD No 1991-1 AD 1991-3	A - 1199 A - 1200
	Local Obligor	1/14/32	2,217,000	NVGIDALIK	ND 1881-0	A - 1200
	Authority	7/28/04	38,660,000	Schools Infrastructure Financing Agency	CFD Nos 1994-1, 1997-1 & 1998-1 Riverbank	A - 1201
	Local Obligor	7/28/04	22,915,000	Schools Infrastructure Financing Agency CFD No 1994-1		A - 1202
	Local Obligor Local Obligor	7/28/04 7/28/04	5,885,000 9,860,000	Schools Infrastructure Financing Agency CFD No 1998-1 Schools Infrastructure Financing Agency CFD No 1997-1	Riverbank	A - 1203 A - 1204
	Local Obligor	7/20/04	9,800,000	Schools lilinastructure Financing Agency CFD No 1997-1		A - 1204
	Authority	1/27/11	15,300,000	Turlock Public Financing Authority	Downtown Revitalization	A - 1205
	LOAN	2/1/11	15,300,000	Turlock Redevelopment Agency		
	Authority	8/26/03	5,795,000	Waterford Public Financing Authority - Final Report		A - 1206
	Local Obligor	7/31/96	394,000	Waterford	ReAD 1991-1	A - 1208
	Local Obligor	7/31/96	156,000	Waterford	ReAD 1991-3	A - 1210
	Local Obligor	7/31/96	218,000	Waterford	ReAD 1992-2	A - 1212
	Local Obligor	7/31/96	944,000	Waterford	ReAD 1992-4	A - 1214
	Local Obligor Local Obligor	7/31/96 2/14/97	509,000 2,564,000	Waterford Waterford - Retired	ReAD 1992-5	A - 1216
	Local Obligor	2/14/97	1,950,000	Waterford	ReAD No 1991-5	A - 1218
	Local Obligor	2/14/97	270,000	Waterford	ReAD No 1991-7	A - 1220
	LOAN	2/14/97	408,000	Waterford	ReAD No 1993-1	A - 1222
	LOAN	8/26/03	670,000	Waterford - Retired		
	LOAN	8/26/03	2,345,000	Waterford - Retired		
	Authority	2/13/12	4,095,000	Waterford Public Financing Authority		A - 1224
	Local Obligor	7/31/96	394,000	Waterford	ReAD 1991-1	A - 1226
	Local Obligor	7/31/96	156,000	Waterford	ReAD 1991-3	A - 1228
	Local Obligor	7/31/96	218,000	Waterford	ReAD 1992-2	A - 1230
	Local Obligor Local Obligor	7/31/96 7/31/96	944,000 509,000	Waterford Waterford	ReAD 1992-4 ReAD 1992-5	A - 1232 A - 1234
	Local Obligor	2/14/97	2,564,000	Waterford - Retired	NGND 1392-0	A - 1234
	Local Obligor	2/14/97	1,950,000	Waterford	ReAD No 1991-5	A - 1236
	Local Obligor	2/14/97	270,000	Waterford	ReAD No 1991-7	A - 1238
	LOAN	2/14/97	408,000	Waterford	ReAD No 1993-1	A - 1240
	LOAN	8/26/03	670,000	Waterford - Retired		
	LOAN	8/26/03	2,345,000	Waterford - Retired		
Ventura						
	Authority	2/2/05	13,225,000	Filmore Public Financing Authority	Central City	A - 1242
	LOAN	2/5/05	13,225,000	Filmore Redevelopment Agency		
	Authority	7/29/05	5,180,000	Oxnard Financing Authority	Sr Lien Ser A	A - 1243

VEADLY EICC	AL STATUS REPOR	-				
TEARLT FISCA	Authority	7/29/05	2,355,000	Oxnard Financing Authority	Sub Lien Ser B	A - 1244
	Local Obligor	7/29/05	1,530,000	Oxnard CFD No 88-1	Town Ctr	A - 1245
	Local Obligor	7/29/05	5,855,000	Oxnard	Rose Ave/Hwy 101 Interchange AD No 96-1	A - 1246
	Authority	12/13/06	20,530,000	Oxnard Financing Authority	HERO, Ormond Beach & Southwinds	A - 1247
	Local Obligor	12/13/06	11,490,000	Oxnard Community Development Commission	Historic Enhancement & Revitalization Area (HERO)	A - 1247 A - 1248
	Local Obligor	12/13/06	5,750,000	Oxnard Community Development Commission	Ormond Beach Area	A - 1240 A - 1249
	Local Obligor	12/13/06	3,290,000	Oxnard Community Development Commission	Southwinds Area	A - 1250
	Ath. att	0/07/07	05 675 000	Cimi Vellas Calcal Financia Authority Failed to Barant		
	Authority Local Obligor	6/27/07 6/27/07	95,675,000 93,036,667	Simi Valley School Financing Authority - Failed to Report Simi Valley Unified School District		A - 1251
Yolo	Authority	8/26/09	9,570,000	Davis Public Facilities Financing Authority		A - 1252
	Local Obligor	8/18/99	514,072	Davis CFD No 1990-5	W Davis	A - 1252 A - 1253
	Local Obligor	8/18/99	3,008,173	Davis CFD No 1990-4	S Davis	A - 1253 A - 1254
	Local Obligor	8/18/99	634,472	Davis CFD No 1990-1	E Davis	A - 1254 A - 1255
	-			Davis CFD No 1990-1 Davis CFD No 1990-2		A - 1255 A - 1256
	Local Obligor	8/18/99	3,518,430		E Davis-Mace Ranch	A - 1250 A - 1257
	Local Obligor	8/18/99	2,109,853	Davis CFD No 1990-3	N Central Davis	A - 1237
	Authority	1/8/99	32,225,000	West Sacramento Financing Authority	CFD Nos 8 & 9	A - 1258
	Local Obligor	1/8/99	225,000	West Sacramento CFD No 9	Staples	A - 1259
	Local Obligor	1/8/99	32,000,000	West Sacramento CFD No 8	Southport Industrial Pk	A - 1260
	Authority	5/23/06	53,340,000	West Sacramento Financing Authority	Series A & Sub B CFD Nos 10, 11, 15, 16, 18 & 19	A - 1261
	Local Obligor	5/23/06	24,330,379	West Sacramento CFD No 10	Bridgeway Island	A - 1262
	Local Obligor	5/23/06	4,427,762	West Sacramento CFD No 11	Southport Gateway	A - 1263
	Local Obligor	5/23/06	1,960,220	West Sacramento CFD No 15	Pheasant Hollow	A - 1264
	Local Obligor	5/23/06	14,263,376	West Sacramento CFD No 16	Bridgeway Lakes	A - 1265
	Local Obligor	5/23/06	828,722	West Sacramento CFD No 18	Southport Gateway Unit 4	A - 1266
	Local Obligor	5/23/06	2,780,803	West Sacramento CFD No 19	River Ranch	A - 1267
	Ath with .	0/4/5/04	40 705 000	Weadland Firence Authority Failed to Person	F.Maile Ct. A.D.	
	Authority Local Obligor	2/16/01 2/16/01	12,795,000 12,399,000	Woodland Finance Authority - Failed to Report Woodland - Failed to Report	E Main St AD East Main St AD	
	Local Obligor	2/10/01	12,555,000	woodand - Failed to Report	Last Wall St AD	
Multiple						
	Authority	6/8/07	112,545,000	ABAG Finance Authority for Nonprofit Corporations	Windemere Ranch Infrastructure Sr Series A	A - 1268
	Local Obligor	6/8/07	104,520,000	Association of Bay Area Governments	Windemere Ranch ReAD No 1999-1	A - 1269
	Authority	6/8/07	45,560,000	ABAG Finance Authority for Nonprofit Corporations	Windemere Ranch Infrastructure Sub Series B	A - 1270
	Local Obligor	6/8/07	30,235,000	ABAG Finance Authority for Nonprofit Corporations CFD No 2004-2	Windemere Ranch Series A	A - 1271
	Local Obligor	6/8/07	15,000,000	ABAG Finance Authority for Nonprofit Corporations CFD No 2004-2	Windemere Ranch Series B	A - 1272
	Authority	10/27/05	22,660,000	Alameda-Contra Costa Schools Financing Authority	Sunnyvale SD	A - 1273
	Local Obligor	10/27/05	20,817,178	Sunnyvale School District - Failed to Report	Sam, 1, 1, 1, 1, 1, 1, 1, 1, 1, 1, 1, 1, 1,	
	Authority	7/10/07	10 070 000	Acceptation of Pay Area Covernments	CA DDA Dool Spring AG	A - 1274
	Authority	7/10/97 7/10/97	19,870,000	Association of Bay Area Governments Association of Bay Area Governments	CA RDA Pool Series A6	A - 1274 A - 1275
	Authority		7,845,000	•	CA RDA Pool Series B6	A - 1275 A - 1276
	Local Obligor Local Obligor	7/10/97	1,995,000	Covina Public Finance Authority	CA RDA Pool Series A6	A - 12/6
	•	7/10/97	3,225,000	Tulare Redevelopment Agency - Retired	CA RDA Pool Series A6	
	Local Obligor	7/10/97	2,885,000	Sonoma Community Development Agency - Retired	CA RDA Pool Series A6	
	Local Obligor	7/10/97	14,965,000	Brea Redevelopment Agency - Retired	Area C	
	Local Obligor	7/10/97	4,615,000	Ojai Redevelopment Agency - Retired	Downtown	
	Authority	4/22/98	23,025,000	Association of Bay Area Governments	Coastside Co WD, Fort Bragg, Rialto, San Bernardino MWD, Stinson Beach Co WD & W San	A - 1277
	LOAN	4/22/98	770,000	Fort Bragg	Bernardino Co WD	
	LOAN	4/22/98	7,220,000	Rialto - Failed to Report		
	LOAN	4/22/98	2,855,000	Coastside County Water District - Failed to Report		
	LOAN	4/22/98	1,140,000	Stinson Beach County Water District		
	LOAN	4/22/98	2,430,000	West San Bernardino County Water District - Failed to Report		
	LOAN	4/22/98	8,610,000	San Bernardino Municipal Water - Retired		

Big Bear A Reg Wstw Agy, Stinson Beach Co WD & United Wtr CD

A - 1279

Authority

LOAN

11/23/98

12/8/98

4,640,000 Association of Bay Area Governments

600,000 Stinson Beach County Water District - Failed to Report

CAL STATUS REP	ORT				
LOAN	12/8/98	2,740,000	Big Bear Area Regional Wastewater Agency - Retired		
	12/8/98	1,300,000	United Water Conservation District - Retired		
		.=			
Authority	7/20/01	15,110,000	Association of Bay Area Governments	Antioch, Cypress, Half Moon Bay & Marysville	A - 1280
LOAN LOAN	7/20/01	6,300,000	Antioch		
LOAN	7/20/01 7/20/01	5,505,000 580,000	Cypress Half Moon Bay		
LOAN	7/20/01	2,725,000	Marysville		
LOAN	7/20/01	2,720,000	wai yaviile		
Authority	12/20/01	14,355,000	Association of Bay Area Governments	Grass Valley, Hayward, Solana Beach & S Lake Tahoe	A - 1281
LOAN	12/20/01	7,475,000	Hayward	, ., .,,	
LOAN	12/20/01	2,005,000	Grass Valley		
LOAN	12/1/01	3,465,000	Solana Beach - Failed to Report		
LOAN	12/20/01	1,410,000	South Lake Tahoe - Retired		
Authority	12/1/04	25,205,000	Association of Bay Area Governments	Claremont, Lakeport & W Sacramento RDAs Series A	A - 1282
Local Obligor	12/1/04	1,070,000	Lakeport Redevelopment Agency	Series A	A - 1283
Local Obligor	12/1/04	18,135,000	West Sacramento Redevelopment Agency	Series A	A - 1284
Local Obligor	12/1/04	6,000,000	Claremont Redevelopment Agency		A - 1285
Authority	12/1/04	8,875,000	Association of Bay Area Governments	Lakeport & W Sacramento RDAs Series B	A - 1286
Local Obligor	12/1/04	1,170,000	Lakeport Redevelopment Agency	Series B	A - 1287
Local Obligor	12/1/04	7,705,000	West Sacramento Redevelopment Agency	Series B	A - 1288
Authority	2/20/06	0.605.000	Accesistion of Boy Area Covernments	Vessville BDA & Clanders CBDA	A - 1289
Authority Local Obligor	3/29/06 3/29/06	9,605,000 2,660,000	Association of Bay Area Governments Vacaville Redevelopment Agency	Vacaville RDA & Glendora CRDA I-505/80	A - 1299 A - 1290
Local Obligor	3/29/06	6,945,000	Glendora Community Redevelopment Agency	Area No One	A - 1290 A - 1291
Local Obligor	3/29/00	0,943,000	Glendora Community Redevelopment Agency	Alea No One	A - 1251
Authority	11/27/07	38,835,000	Association of Bay Area Governments	Ojai, W Sacramento, San Carlos RDAs Series A	A - 1292
Local Obligor	11/27/07	22,830,000	West Sacramento Redevelopment Agency	Series A	A - 1293
Local Obligor	11/27/07	13,455,000	West Sacramento Redevelopment Agency	Series B	A - 1294
Local Obligor	11/27/07	3,130,000	Ojai Redevelopment Agency	Downtown Series A	A - 1296
Local Obligor	11/27/07	12,875,000	San Carlos Redevelopment Agency	Series A	A - 1297
Local Obligor	11/27/07	3,135,000	San Carlos Redevelopment Agency	Series B	A - 1298
Authority	11/27/07	16,590,000	Association of Bay Area Governments	San Carlos & W Sacramento RDAs Series B	A - 1300
Local Obligor	11/27/07	13,455,000	West Sacramento Redevelopment Agency	Series B	A - 1301
Local Obligor	11/27/07	3,135,000	San Carlos Redevelopment Agency	Series B	A - 1303
Authority	5/31/03	3,250,000	California Community College Financing Authority	Feather River CCD Series A	A - 1305
LOAN	5/29/03	3,250,000	Feather River Community College District		
Authority	11/5/09	52,540,000	California Community College Financing Authority	West Valley-Mission CCD Series A-1 Build America Bonds	A - 1306
Authority	11/5/09	3,580,000	California Community College Financing Authority	West Valley-Mission CCD Series A	A - 1307
Local Obligor	11/5/09	1,120,000	West Valley-Mission Community College District	Student Ctr	A - 1308
200al Obligo	1170700	1,120,000	West valley illiester community college blank	olddon on	7. 1000
Authority	5/6/10	25,000,000	California Qualified School Bond Joint Powers Authority	San Leandro USD, 2006 Measure B, Qualified School Construction	A - 1309
Local Obligor	5/6/10	18,327,344	San Leandro Unified School District	Series D, 2006 Measure B, Qualified School Construction	A - 1310
Authority	5/26/10	25,000,000	California Qualified School Bond Joint Powers Authority	Palm Springs USD, Qualified School Construction	A - 1311
Local Obligor	5/26/10	19,539,035	Palm Springs Unified School District	Measure E Series A, Qualified School Construction	A - 1312
Authority	7/9/10	25,000,000	California Qualified School Bond Joint Powers Authority	Antioch USD Series C-1, Qualified School Construction	A - 1313
Local Obligor	7/9/10	20,582,056	Antioch Unified School District	ID No 1 Series C-1, Quallified School Construction	A - 1314
A 41	5105144	40.000.000	Outroots Outro Louis at Day 1 Liter Decree And Lite	Octobrillo HOD Octobrillo Locato attaches has be	4 4045
Authority	5/25/11	18,000,000	California Qualified School Bond Joint Powers Authority	Cajon Valley USD, Qualified School Construction Bonds	A - 1315
Local Obligor	5/10/11	13,093,060	Cajon Valley Union School District	Series B, California Qualified School Construction Bond	A - 1316
Authority	6/22/11	14,900,000	California Qualified School Bond Joint Powers Authority	John Swett USD, Qualified School Construction Bonds	A - 1317
Local Obligor	6/22/11	11,963,755	John Swett Unified School District	Series B, Qualified School Construction Bonds	A - 1318
Loodi Obligoi	V/24/11	11,300,733	33 3 Stilliod Soridor District	Cortos D, Qualifica Cortos Cortos abilion Dutido	A- 1310
Authority	7/7/11	25,000,000	California Qualified School Bond Joint Powers Authority	East Side UnHSD, Qualified School Construction Bonds	A - 1319
Local Obligor	7/7/11	20,026,088	East Side Union High School District	Qualified School Construction Bonds, Series C	A - 1320
ŭ			-	•	
Authority	10/10/03	6,270,000	California Statewide Communities Development Authority	Contra Costa/Placer/San Mateo & Ventura Counties AD No 03-01	A - 1321

CAL STATUS REP	ORT				
Local Obligor	10/10/03	192,561	California Statewide Communities Development Authority	Development Impact Fees Ventura Co AD No 03-01	A - 1322
Local Obligor	10/10/03	1,005,338	California Statewide Communities Development Authority	Development Impact Fees Placer Co AD No 03-01	A - 1324
Local Obligor	10/10/03	1,863,488	California Statewide Communities Development Authority	Development Impact Fees San Mateo Co Ad No 03-01	A - 1325
Local Obligor	10/10/03	3,208,613	California Statewide Communities Development Authority	Development Impact Fees Contra Costa Co Ad No 03-01	A - 1326
Authority	6/15/04	197,084,195	California Statewide Communities Development Authority	Pension Obligation Series A-1 & A-2	A - 1327
LOAN	6/15/04	28,020,000	Butte County		
LOAN	6/15/04	36,235,000	Daly City		
LOAN	6/15/04	7,355,000	Merced		
LOAN	6/29/04	17,405,000	Monterey Park		
LOAN	6/15/04	89,540,000	Riverside		
LOAN	6/29/04	7,007,565	Kings County		
LOAN	6/15/09	11,521,630	Millbrae - Failed to Report		
Authority	11/24/04	3,590,000	California Statewide Communities Development Authority	Contra Costa/Napa/Placer & Sacramento Cos AD No 04-01	A - 1328
Local Obligor	11/24/04	447,353	California Statewide Communities Development Authority	Contra Costa County AD No 04-01	A - 1329
Local Obligor	11/24/04	352,496	California Statewide Communities Development Authority	Sacramento County AD No 04-01	A - 1330
Local Obligor	11/24/04	1,580,473	California Statewide Communities Development Authority	Placer County AD No 04-01	A - 1331
Local Obligor	11/24/04	1,209,677	California Statewide Communities Development Authority	Napa County AD No 04-01	A - 1332
Authority	4/13/05	27,020,000	California Statewide Communities Development Authority	CRA/ERAF Loan Program	A - 1333
LOAN	4/13/05	1,828,108	Santa Fe Springs Community Development		
LOAN	4/13/05	743,358	Chula Vista Redevelopment Agency		
LOAN	4/13/05	1,105,458	Fullerton Redevelopment Agency		
LOAN	4/13/05	695,520	Paramount Redevelopment Agency - Failed to Report		
LOAN	4/13/05	1,455,000	Pomona Redevelopment Agency		
LOAN	4/13/05	1,425,276	Riverside Redevelopment Agency		
LOAN	4/13/05	18,626,954	San Jose Redevelopment Agency - Failed to Report		
LOAN	4/13/05	510,347	San Ramon Redevelopment Agency		
Authority	6/15/05	20,635,000	California Statewide Communities Development Authority	Downey Series A	A - 1334
Local Obligor	6/15/05	20,635,000	Downey		A - 1335
Authority	7/21/05	10,645,000	California Statewide Communities Development Authority	SCIP AD Development Impact Fees	A - 1336
Local Obligor	7/21/05	3,786,985	California Statewide Communities Development Authority	Los Trancos Woods San Mateo Co AD No 05-01	A - 1337
Local Obligor	7/21/05	709,728	California Statewide Communities Development Authority	Beltway II & Laguna 5 Sacramento Co AD No 05-01	A - 1338
Local Obligor	7/21/05	3,174,563	California Statewide Communities Development Authority	Rocklin Hwy 65, Blue Oaks Town Ctr, John Mourier/Parkside Estates Placer Co AD No 05-01	A - 1339
Local Obligor	7/21/05	992,136	California Statewide Communities Development Authority	Napa Co AD No 05-01	A - 1341
Local Obligor	7/21/05	1,981,589	California Statewide Communities Development Authority	Sand Creek, Brentwood Asst Living/Medical & B & M Property Contra Costa Co AD No 05-01	A - 1343
Authority	4/13/06	20,135,000	California Statewide Communities Development Authority	CRA/ERAF Loan Program	A - 1345
LOAN	4/13/06	670,342	Alameda Community Improvement		
LOAN	4/13/06	1,843,413	Santa Fe Springs Community Development		
LOAN	4/13/06	1,122,297	Fullerton Redevelopment Agency		
LOAN	4/13/06	512,677	San Ramon Redevelopment Agency		
LOAN	4/13/06	900,367	Chula Vista Redevelopment Agency		
LOAN	4/13/06	14,500,614	San Jose Redevelopment Agency		
Authority	6/15/06	62,813,647	California Statewide Communities Development Authority	Ser A-1 & 2 Auburn, Benicia, Novato, Pacific Grove & Pinole	A - 1346
Local Obligor	6/15/06	4,965,000	Auburn		A - 1347
Local Obligor	6/15/06	13,972,596	Benicia		A - 1348
Local Obligor	6/15/06	18,296,066	Novato		A - 1349
Local Obligor	6/15/06	19,365,355	Pacific Grove	Series A	A - 1350
Local Obligor	6/15/06	6,214,630	Pinole		A - 1351
Authority	10/19/06	19,015,000	California Statewide Communities Development Authority	Alameda, Contra Costa, Placer, Sacramento & San Mateo Counties (SCIP)	A - 1352
Local Obligor	10/19/06	12,240,000	California Statewide Communities Development Authority	Oaks Business Pk, Alameda Co AD No 06-01	A - 1353
Local Obligor	10/19/06	912,411	California Statewide Communities Development Authority	Parkside Villas, Contra Costa Co AD No 06-01	A - 1354
Local Obligor	10/19/06	1,661,672	California Statewide Communities Development Authority	Washington Lofts, Pleasant Grove Mktpl Phase II, Lonetree Prof Ctr, Placer Co AD No 06-01	A - 1355
Local Obligor	10/19/06	1,682,733	California Statewide Communities Development Authority	Sheldon Crossing & Oaks Shp Ctr, Harbour Pt, Hampton Inn & Stes, Sacramento Co AD No 06-01	A - 1356
Local Obligor	10/19/06	2,518,184	California Statewide Communities Development Authority	Cummings Pk-Lofts/Townhomes & Pk Broadway, San Mateo Co AD No 06-01	A - 1357
Authority	4/4/07	87,475,699	California Statewide Communities Development Authority	Baldwin Pk, Marina, Oroville, Palm Springs, Paradise, Port Hueneme, San Marino, Seaside &	A - 1358
Local Obligor	4/4/07	12,810,000	Baldwin Park	Yuba City Ser A-1 & 2 Series A-1	A - 1359

CAL STATUS REPO	RT				
Local Obligor	4/4/07	4,315,000	Marina	Series A-1	A - 1360
Local Obligor	4/4/07	7,260,000	Oroville	Series A-1	A - 1361
Local Obligor	4/4/07	19,832,588	Palm Springs	Series A-1 & A-2	A - 1362
Local Obligor	4/4/07	10,918,154	Paradise	Series A-2	A - 1363
Local Obligor	4/4/07	10,679,956	Port Hueneme	Series A-1 & A-2	A - 1364
Local Obligor	4/4/07	7,095,000	San Marino	Series A-1	A - 1365
Local Obligor	4/4/07	6,880,000	Seaside	Series A-1	A - 1366
Local Obligor	4/4/07	7,685,000	Yuba City	Series A-1	A - 1367
Authority	5/17/07	25,545,000	California Statewide Communities Development Authority	Sonoma, Sacramento, Contra Costa, Placer, El Dorado & Alameda Counties	A - 1368
Local Obligor	5/17/07	6,193,404	California Statewide Communities Development Authority	Sonoma County AD No 07-01	A - 1370
Local Obligor	5/17/07	689,153	California Statewide Communities Development Authority - Retired	Sacramento County AD No 07-01	
Local Obligor	5/17/07	1,250,830	California Statewide Communities Development Authority	Contra Costa County AD No 07-01	A - 1371
Local Obligor	5/17/07	3,993,756	California Statewide Communities Development Authority	Placer County AD No 07-01	A - 1372
Local Obligor	5/17/07	12,281,426	California Statewide Communities Development Authority	El Dorado County AD No 07-01	A - 1373
Local Obligor	5/17/07	1,136,431	California Statewide Communities Development Authority	Alameda County AD No 07-01	A - 1374
Authority	11/7/07	10,460,000	California Statewide Communities Development Authority	El Dorado/Placer/Sacramento/San Diego & San Mateo Counties AD No 07-02	A - 1375
Local Obligor	11/7/07	390,487	California Statewide Communities Development Authority	Estepa, El Dorado Co AD No 07-02	A - 1376
Local Obligor	11/7/07	4,910,149	California Statewide Communities Development Authority	Citadel Dental, Vineyard Pointe & Coastal/KMS Commerce & Corp Ctr, Placer Co AD No 07-02	A - 1377
Local Obligor	11/7/07	1,447,538	California Statewide Communities Development Authority	Parker Indus Ctr & Venture Commerce Ctr Elk Grove, Sacramento Co AD No 07-02	A - 1379
Local Obligor	11/7/07	1,131,679	California Statewide Communities Development Authority	Otay Mesa, San Diego Co AD No 07-02	A - 1381
Local Obligor	11/7/07	2,580,146	California Statewide Communities Development Authority	Pulgas Ave, San Mateo Co AD No 07-02	A - 1383
Authority	6/19/08	21,805,000	California Statewide Communities Development Authority	Alameda/Contra Costa/El Dorado/Napa/Placer/Sacramento & Yolo Counties	A - 1384
Local Obligor	6/19/08	1,104,031	California Statewide Communities Development Authority	Alameda Co AD No 08-01A	A - 1385
Local Obligor	6/19/08	6,519,038	California Statewide Communities Development Authority	Contra Costa Co AD No 08-01	A - 1386
Local Obligor	6/19/08	1,136,758	California Statewide Communities Development Authority	El Dorado Co AD No 08-01	A - 1387
Local Obligor	6/19/08	465,856	California Statewide Communities Development Authority	Napa Co AD No 08-01	A - 1388
Local Obligor	6/19/08	5,977,848	California Statewide Communities Development Authority	Placer Co AD No 08-01	A - 1389
Local Obligor	6/19/08	2,349,262	California Statewide Communities Development Authority	Sacramento Co AD No 08-01	A - 1390
Local Obligor	6/19/08	4,252,207	California Statewide Communities Development Authority	Yolo Co AD No 08-01	A - 1391
Authority	1/6/10	17,650,000	California Statewide Communities Development Authority	San Ramon Series A	A - 1392
Local Obligor	1/6/10	17,650,000	San Ramon	Series A	A - 1393
Authority	6/10/10	6,180,000	California Statewide Communities Development Authority	Placer/Sacramento/Solano/Stanislaus/Yolo Counties AD No 10-01	A - 1394
Local Obligor	6/10/10	2,058,889	California Statewide Communities Development Authority	Rocklin Industrial Park, Placer Co AD No 10-01	A - 1395
Local Obligor	6/10/10	1,003,012	California Statewide Communities Development Authority	Hampton Inn & Suites, Sacramento Co AD No 10-01	A - 1396
Local Obligor	6/10/10	1,924,018	California Statewide Communities Development Authority	Frank-Lin Distillers & Fairfield, Solano Co AD No 10-01	A - 1397
Local Obligor	6/10/10	247,592	California Statewide Communities Development Authority	Candlewood Suites, Stanislaus Co AD No 10-01	A - 1398
Local Obligor	6/10/10	946,489	California Statewide Communities Development Authority	Jefferson Plaza & Fitness System, Yolo Co AD No 10-01	A - 1399
Authority	9/15/11	9,190,000	California Statewide Communities Development Authority	El Dorado, Sutter & San Joaquin Counties Series A	A - 1400
Local Obligor	9/15/11	384,762	California Statewide Communities Development Authority	Sutter Co AD No 11-01	A - 1401
Local Obligor	9/15/11	8,307,426	California Statewide Communities Development Authority	San Joaquin Co AD No 11-01	A - 1402
Local Obligor	9/15/11	497,812	California Statewide Communities Development Authority	El Dorado Co AD No 11-01	A - 1403
Authority	1/11/06	40 750 000	Fairfield-Suisun Unified School District Public Financing Authority	CED Nos 1 2 4 5 8 6	A - 1404
Authority	1/11/06 1/11/06	49,750,000 3,335,000	Fairfield-Suisun Unified School District Public Financing Authority Fairfield-Suisun Unified School District CFD No 1	CFD Nos 1, 2, 4, 5 & 6	
Local Obligor			Fairfield-Suisun Unified School District CFD No 1 Fairfield-Suisun Unified School District CFD No 2	Suisun City Schools	A - 1405 A - 1407
Local Obligor	1/11/06	2,475,000		Rancho Solano	
Local Obligor	1/11/06	1,455,000	Fairfield-Suisun Unified School District CFD No 4 Fairfield-Suisun Unified School District CFD No 5	Lawler Ranch	A - 1409 A - 1411
Local Obligor Local Obligor	1/11/06 1/11/06	39,495,000 2,990,000	Fairfield-Suisun Unified School District CFD No 6		A - 1413
Authority	6/20/97	47,951,524	Golden West Schools Financing Authority	Simi Vly USD, Whisman SD, Fresno USD	A - 1414
Local Obligor	6/20/97	6,131,757	Simi Valley Unified School District		A - 1415
Local Obligor	6/20/97	14,821,025	Whisman Elementary School District	0 · · · · D	A - 1416
Local Obligor	6/20/97	26,998,742	Fresno Unified School District	Series B	A - 1417
Authority	1/29/98	68,491,183	Golden West Schools Financing Authority	Downey USD, Greenfield UnESD, Oxnard	A - 1418
Local Obligor	1/29/98	30,158,731	Victor Valley Union High School District		A - 1419
Local Obligor	1/29/98	9,680,256	Downey Unified School District		A - 1420
Local Obligor	1/29/98	15,052,284	Western Placer Unified School District		A - 1421

CAL STATUS REPO	DRT				
Local Obligor	1/29/98	10,199,913	Oxnard Union High School District - Failed to Report		A - 1422
Local Obligor	1/29/98	3,400,000	Greenfield Union Elementary School District (Kern Co)		A - 1423
Authority	6/9/05	21,765,000	Golden West Schools Financing Authority	Rowland USD	A - 1424
Local Obligor	6/9/05	21,641,739	Rowland Unified School District		A - 1425
Authority	7/9/05	11,915,000	Golden West Schools Financing Authority	Glendora USD	A - 1426
Local Obligor	7/6/05	11,910,306	Glendora Unified School District		A - 1427
Authority	7/21/05	23,895,000	Golden West Schools Financing Authority	Goleta UnSD	A- 1428
Local Obligor	7/21/05	22,420,000	Goleta Union School District		A- 1429
Authority	7/21/05	1,580,000	Golden West Schools Financing Authority	Santa Paula UnHSD	A - 1430
Local Obligor	7/21/05	1,500,000	Santa Paula Union High School District		A - 1431
Authority	6/16/05	82,616,832	Golden West Schools Financing Authority	Beverly Hills USD Ser A & B	A - 1432
Local Obligor	6/16/05	83,739,631	Beverly Hills Unified School District	Consolidated Ser A & B	A - 1433
Authority	8/16/05	5,660,000	Golden West Schools Financing Authority	Jefferson UnHSD	A - 1434
Local Obligor	8/16/05	5,045,000	Jefferson Union High School District		A - 1435
Authority	8/24/05	17,305,000	Golden West Schools Financing Authority	Carpinteria USD	A - 1436
Local Obligor	8/24/05	15,675,000	Carpinteria Unified School District		A - 1437
Authority	9/1/05	33,985,000	Golden West Schools Financing Authority	Peralta CCD	A - 1438
Local Obligor	9/1/05	32,975,000	Peralta Community College District		A - 1439
Authority	8/25/05	29,230,000	Golden West Schools Financing Authority	Chula Vista ESD	A - 1440
Local Obligor	8/25/05	28,160,000	Chula Vista Elementary School District		A - 1441
Authority	12/16/05	3,065,000	Golden West Schools Financing Authority	Pacific Grove USD	A - 1442
Local Obligor	12/16/05	2,745,000	Pacific Grove Unified School District		A - 1443
Authority	11/22/05	5,205,000	Golden West Schools Financing Authority	Hemet USD	A - 1444
Local Obligor	11/22/05	5,205,000	Hemet Unified School District		A - 1445
Authority	12/8/05	37,325,000	Golden West Schools Financing Authority	Placentia-Yorba Linda USD	A - 1446
Local Obligor	12/8/05	35,728,410	Placentia-Yorba Linda Unified School District	Series A	A - 1447
Authority	11/1/06	10,740,000	Merced Community College District School Facilities Financing Authority	ID No 2	A - 1448
Local Obligor	11/1/06	10,434,847	Merced Community College District	Los Banos Campus Area ID No 2	A - 1449
Authority	2/28/06	2,065,000	Pacific Valleys Schools Financing Authority - Failed to Report	Luther Burbank SD	
Local Obligor	2/28/06	1,673,635	Luther Burbank School District	Series A	A - 1450
Authority	10/10/02	17,841,417	San Jacinto Financing Authority		A - 1451
Local Obligor	10/10/02	17,841,417	San Jacinto CFD No 2002-1 - Failed to Report	Rancho San Jacinto Phase 2	
Local Obligor	10/10/02	18,267,763	San Jacinto CFD No 2 - Retired	Sub Series B	
Authority	5/28/08	59,874,157	School Facilities Financing Authority	Grant Joint UnHSD	A - 1452
Local Obligor	5/28/08	51,404,756	Grant Joint Union High School District		A - 1453
Authority	5/1/11	19,770,000	Tracy School Facilities Financing Authority	Series A, Qualified School Construction Bonds	A - 1454
Local Obligor	5/1/11	16,000,000	Tracy Unified School District	ID No 3 Series A	A - 1455
,					

APPENDIX B

B. 2012 List of Draw on Reserve/Default Reports Received by County

Multiple

Authority	California Statewide Communities Development Authority	Contra Costa/Napa/Placer & Sacramento Counties AD No 04-01	B-1
Authority	California Statewide Communities Development Authority	SCIP AD Development Impact Fees	B-3
Authority	California Statewide Communities Development Authority	Alameda, Contra Costa, Placer, Sacramento & San Mateo Counties (SCIP)	B-4

Authority	California Statewide Communities Development Authority	Sonoma, Sacramento, Contra Costa, Placer, El Dorado & Alameda Counties	B-5
Authority	California Statewide Communities Development Authority	El Dorado/Placer/Sacramento/San Diego & San Mateo Counties AD No 07-02	B-7
Authority	California Statewide Communities Development Authority	Alameda/Contra Costa/El Dorado/Napa/Placer/Sacramento & Yolo Counties	B-9
Authority	California Statewide Communities Development Authority	Placer/Sacramento/Solano/Stanislaus/Yolo Counties AD No 10-01	B-10
Authority	California Statewide Communities Development Authority	Hampton Inn & Suites, Sacramento Co AD No 10-01	B-12

APPENDIX C C. Abbreviations

C-1

CALIFORNIA MARKS-ROOS BOND POOLING PARTICIPANTS FISCAL YEAR 2011-2012 YEARLY FISCAL STATUS REPORT SUMMARY

The Marks-Roos Local Bond Pooling Act of 1985, as amended, requires the submission of annual reports to the California Debt and Investment Advisory Commission (CDIAC) on the fiscal status of bonds issued by bond pool participants on or after January 1, 1996 until the bonds are no longer outstanding. The law also requires any participant who does not make principal or interest payments on any outstanding bond issue or who draws below the minimum reserve fund to make principal and interest payments, to report the event to CDIAC.

This is the eleventh summary of Marks-Roos bond pools fiscal status data reported to CDIAC in accordance with Government Code Section 6599.1.

Appendix A provides the fiscal status information on those Marks-Roos bond pool participants who sold debt between January 1, 1996 and June 30, 2012 and whose bonds remain outstanding. Appendix B lists the defaults or draws on reserve reported during Fiscal Year (FY) 2011-12 (July 1, 2011 through June 30, 2012). State law requires issuers of Mark Roos, regardless of when the bonds were issued, to report to CDIAC within ten days of drawing on a bond reserve fund to make a payment to bondholders or defaulting on a payment. Notices of draws on reserve and defaults filed with CDIAC are available online. Appendix C contains a listing of abbreviations used throughout the report.

TYPES OF MARKS-ROOS FINANCINGS

In this report, there are two types of Joint Powers Authorities (JPAs) that issue bonds under the Marks-Roos Bond Pooling Act of 1985: the multijurisdictional JPAs and captive JPAs.

Multijurisdictional JPAs are statewide or regional joint powers agencies that function as conduit issuers on behalf of their members or other local agencies.

Captive JPAs are created when a local agency forms a joint powers agency, usually a public financing authority (PFA), with a separate entity under its political control, e.g., the city and its redevelopment agency.

Illustrations of the multijurisdictional and captive JPA structures are depicted in Figures 1 and 2 on pages 2 and 3.

Whether the JPA is multijurisdictional or captive, it uses the proceeds of the bonds to finance local agency capital improvement projects or to acquire local obligations by either purchasing obligations from local agencies or making loans to local agencies. The recipients of these purchases or loans may be local agencies from within their own jurisdictions or from agencies outside of their jurisdiction. These recipient agencies are referred to as local obligors (LOBs).

The types of debt purchased from LOBs include, but are not limited to, community facility district, assessment district, tax allocation, or general obligation bonds and certificates of participation. Loans from PFAs to LOBs are repaid from varied sources such as special tax, assessments, tax increment, general fund, and enterprise revenues.

Figure 1

MULTIJURISDICTIONAL JPA - POOLED PROJECT FINANCING

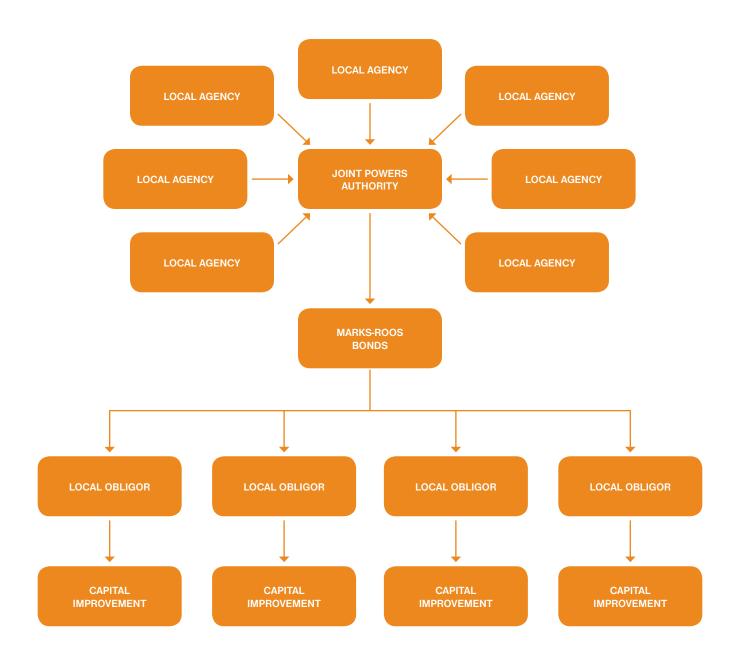
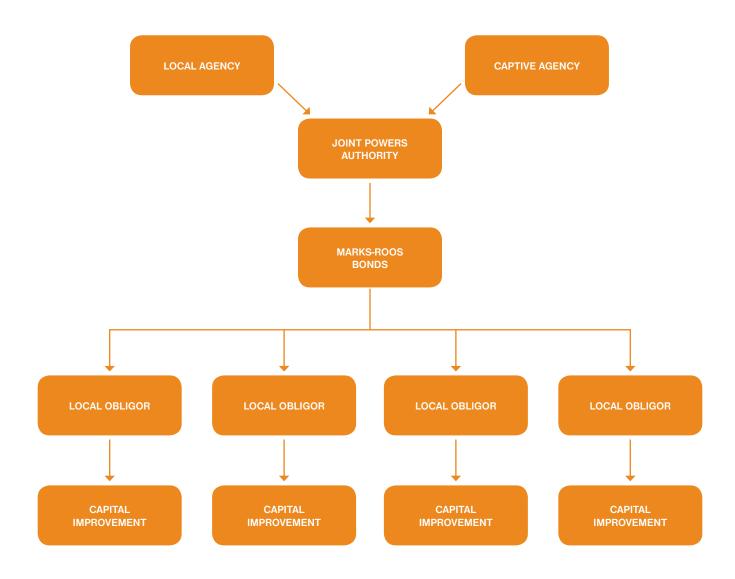


Figure 2

CAPTIVE JPA - POOLED PROJECT FINANCING



ORGANIZATION OF APPENDIX TABLES

Appendix A, the Authority Bond Issues Report, contains data from the fiscal status reports filed with CDIAC for FY 2011-12 and is organized alphabetically by county, authority, and the local obligors associated with the authority issue. Authority issuers that have multicounty boundaries are placed at the end of the section. Authority issue data is displayed first and is followed by the information on each of the local obligors.

Appendix B summarizes the Draw on Reserve Fund/Default Report data filed with CDIAC during FY 2011-2012.

Appendix C serves as reference for the abbreviations used in this report.

Authority Issuers Fiscal Status Reports

The authority bond issue reports are divided into several sections. The first section includes debt issuance information from the issuer's Report of Final Sale originally submitted to CDIAC and published in the CDIAC's monthly newsletter, DEBT LINE.¹

The next section which includes Parts A thru G, provides the fiscal status information for the authority bond issue. It is designed to show the use of funds over time and contains the following information:

 Part A - includes the final fiscal year figures for the following categories: principal amount outstanding, minimum reserve fund required, bond reserve fund balance and capitalized interest fund balance.

- Part B shows the original cost of issuance total for the bond issue. (Initial filing only)
- Part C notes whether or not the agency participates in the county Teeter Plan program.
- Part D shows the terms of any investment contract for the bond funds, including the maturity date of the contract and the investment earnings for the fiscal year.
- Part E contains information on annual professional services fees associated with the issue.
- Part F is the list of local obligations purchased by the authority from the bond pool proceeds or the loans made by the authority from the bond proceeds to local obligors. The list includes the local obligor's name, its CDIAC reference number, the date of the loan, the amount of the purchase or loan, the loan amount outstanding, any administrative fees charged to the local obligor, delinquency information and the type of tax which may be the source of repayment.²
- Part G contains any miscellaneous information reported by the authority to CDIAC.

¹ Copies of past monthly Debt Line newsletters may be found at: http://www.treasurer.ca.gov/cdiac/debtpubs/debtline.asp.

² The "Date of the Loan", "Loan Amount Outstanding", "Delinquency Rate and Reporting Date" and "Tax Type" fields were added to the report in FY 2010-11.

Local Obligors Fiscal Status Reports

For the most part, the local obligor fiscal status information will directly follow the authority report. The fiscal information on each local obligation is divided into four sections. The first section includes information from the issuer's Report of Final Sale originally submitted to CDIAC and published in the CDIAC's monthly newsletter, DEBT LINE.

The next section, which includes Parts A thru G, contains the following local obligor's yearly fiscal status information:

- Part A shows the principal amount outstanding and the minimum bond reserve required or the percentage of the authority's reserve fund apportioned to the local obligor.
- Part B shows the delinquency rate for taxes and assessments supporting the local obligation. This is reported as a percentage of the applicable tax increment, special tax or benefit assessment installment due.
- Part C notes if the agency is under a county Teeter Plan.
- Part D lists the authority name.
- Part E lists the CDIAC reference number. If a seniorsubordinate structure is used in the financing, then both of the bond series are listed.
- Part F lists the principal amount issued.
- Part G includes any miscellaneous information reported by the local obligor. If blank, no additional information has been provided.

CDIAC reports information on issuance, fiscal status, and draws on reserve and defaults from sources believed to be reliable, but does not attempt to verify or audit individual reports. Readers are encouraged to call the contacts listed on this report or the issuer of the financing with specific questions about the individual issues.

Draw on Reserve/Default Reports

There are two parts of the Draw on Reserves/Default portion of this report:

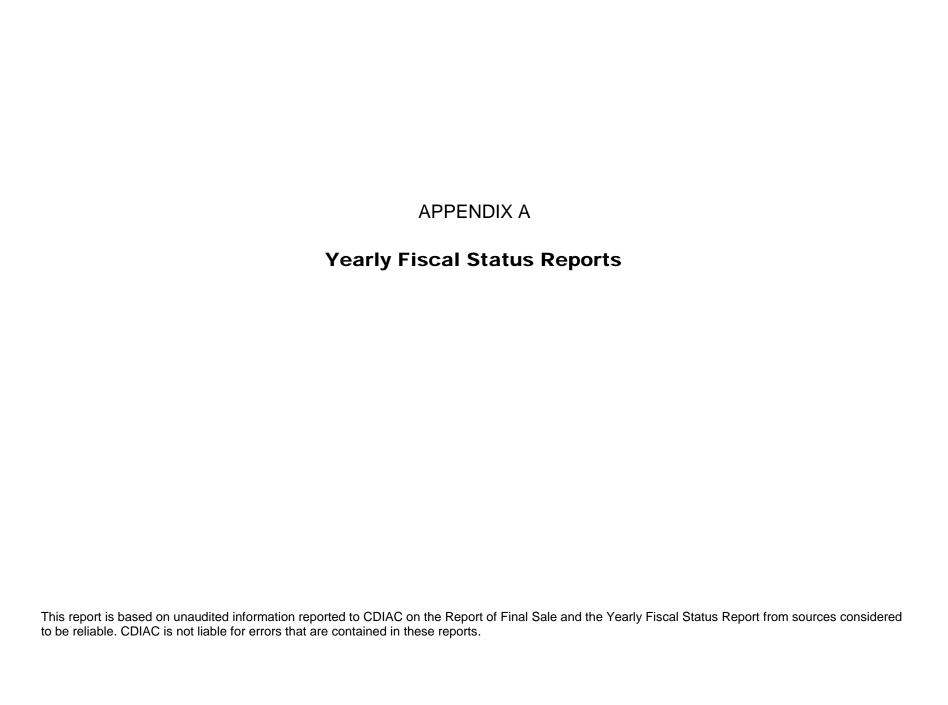
The first section includes information from the issuer's Report of Final Sale originally submitted to CDIAC.

The next section, which includes Parts A thru C, contains the following data on the draw on reserve or default:

- Part A contains the information reported on the draw or default, including the date the report was received by CDIAC the date of the draw or default, and the amount withdrawn or not paid.
- Part B contains a contact name and phone number for the organization reporting the draw on reserve or default.
- Part C contains any additional information that the issuer has submitted to CDIAC about the event.

CDIAC reports information on issuance, fiscal status, and draws on reserve and defaults from sources believed to be reliable, but does not attempt to verify or audit individual reports. Readers are encouraged to call the contacts listed on this report or the issuer of the financing with specific questions about the individual issues.

Draw on Reserve/Default Reports are distributed upon request to interested parties throughout the year as the CDIAC Marks-Roos Draw on Reserve/Default report. The information also appears on CDIAC's website www.treasurer.ca.gov/CDIAC. Five Draw on Reserve/Default Reports were received during FY 2011-12.



2012 MARKS ROOS FISCAL STATUS REPORT

<u>Date</u>	Amount(s)	Issuing Entity, County, Type of Debt, Purpose	Rating(s) Enhancmt	Type of <u>Sale</u>	Role Participant	Maturity Date/ <u>Type</u>	<u>Interest</u>
06-30-2010	\$18,695,000	Alameda Public Financing Authority Alameda CDIAC Number: 2010-0708 Revenue bond Multiple Capital Improvements, Public Works Harbor Bay CFD No 1 & Marina Village AD No 10-1 Series A & B Refunding	S:A/BBB F:A/BBB	Comp	(BC) Quint & Thimmig (FA) Sequoia Financial Group (TR) Union Bank NA (UW) Morgan Stanley	09-02-19 Serial	TIC: NIC:3.954

YEARLY FISCAL STATUS REPORT INFORMATION

A. FUND BALANCES	B. ISSUANCE FEE
------------------	-----------------

	Principal Amt	Minimum Bond	Capitalized	Bond Reserve				
<u>Year</u>	Outstanding	Reserve	<u>Interest</u>	<u>Fund</u>	Issuance Cost			
11/12	\$15,920,000	\$0	\$0	\$0	\$0			
C. TEETER PLAN		D. INVESTMENT CONTRACT (Current Year Only)			E. PROFESSIONAL SERVICE FEE (Current Year Only)			
		Maturity	Commission	Interest		Service		
Teeter Plan P	articipant	<u>Date</u>	Amount	<u>Earn</u>	Type of Service	<u>Amount</u>		
N			NR	NR	Bank	\$3,200		
					Administration	\$11,200		
					Disclosure	\$3,000		

			Purchase or	Loan Amount		Current Year	Delinquency		
Type	<u>Issuer</u>	Date of Loan	Loan Amount	Outstanding	CDIAC Nbr	Admin Fees	Rate	Reported	Tax Type
Purchase	Alameda CFD No 1		\$10,675,000.00		2010-0709	\$0.00			
Purchase	Alameda		\$8,020,000.00		2010-0710	\$2,800.00			
		Total	\$18,695,000.00	\$0.00					

2012 MARKS ROOS FISCAL STATUS REPORT

<u>Date</u>	Amount(s)	Issuing Entity, <u>County, Type of Debt, Purpose</u>	Rating(s) Enhancmt	Type of <u>Sale</u>	Role Participant	Maturity Date/ <u>Type</u>	Interest
07-22-2010	\$10,675,000	Alameda CFD No 1 Alameda CDIAC Number: 2010-0709 Limited tax obligation bond Multiple Capital Improvements, Public Works Harbor Bay Federally Taxable Refunding	NR	Neg	(BC) Quint & Thimmig (FA) Sequoia Financial Group (PU) Alameda PFA (TR) Union Bank NA	08-01-19 Serial	TIC: NIC:4.134

LOCAL OBLIGOR INFORMATION

A. FUND BA	ALANCES				Authority	B. DELINQUENCY	C. TEETER PLAN	
<u>Year</u> 11/12	Principal Amt Outstanding \$9,775,000	Minimum Bond Reserve \$1,067,500	Capitalized <u>Interest</u> \$0	Bond Reserve <u>Fund</u> \$1,067,582	Reserve Fund (%)	Rate(%) 2.23	<u>Teeter Plan Participant</u> N	
D. AUTHOI	RITY							
Issuing Auth	<u>Issuing Authority</u>				Principa	Principal Amt		
Alameda Publi	ic Financing Authority			2010-0708	\$18,695	,000.00		

2012 MARKS ROOS FISCAL STATUS REPORT

<u>Date</u>	Amount(s)	Issuing Entity, County, Type of Debt, Purpose	Rating(s) <u>Enhancmt</u>	Type of <u>Sale</u>	Role Participant	Maturity Date/ <u>Type</u>	<u>Interest</u>
06-30-2010	\$8,020,000	Alameda Alameda CDIAC Number: 2010-0710 Special assessment bond Multiple Capital Improvements, Public Works Marina Village ReAD No 10-1 Federally Taxable Refunding	NR	Neg	(BC) Quint & Thimmig (FA) Sequoia Financial Group (TR) Union Bank NA (UW) Alameda PFA	09-02-14 Serial	TIC: NIC:6.476

LOCAL OBLIGOR INFORMATION

A. FUND BA	LANCES		Authority	B. DELINQUENCY	C. TEETER PLAN					
<u>Year</u> 11/12	Principal Amt Outstanding \$6,145,000	Minimum Bond <u>Reserve</u> \$0	Capitalized <u>Interest</u> \$0	Bond Reserve Fund \$0	Reserve Fund (%)	<u>Rate(%)</u> 5.93	<u>Teeter Plan Participant</u> N			
D AUTHOR	DAUTHODITY									

D. AUTHORITY

Issuing AuthorityCDIAC NbrPrincipal AmtAlameda Public Financing Authority2010-0708\$18,695,000.00

2012 MARKS ROOS FISCAL STATUS REPORT

<u>Date</u>	Amount(s)	Issuing Entity, County, Type of Debt, Purpose	Rating(s) Enhancmt	Type of Sale	f <u>Role Participant</u>	Maturity Date/ <u>Type</u>	<u>Interest</u>
07-23-1998	\$50,640,000	Emeryville Public Financing Authority Alameda CDIAC Number: 1998-1541 Revenue bond Multiple Capital Improvements, Public Works Series B Refunding	S:AAA M:Aaa Ins	Neg	(BC) Quint & Thimmig (EN) MBIA Corp (TR) US Bank Corp Trust (UW) Stone & Youngberg	09-01-28 Comb	TIC: NIC:5.101

YEARLY FISCAL STATUS REPORT INFORMATION

A. FUND BALANCES	B. ISSUANCE FEE
------------------	-----------------

	Principal Amt	Minimum Bond	Capitalized	Bond Reserve	
<u>Year</u>	Outstanding	Reserve	<u>Interest</u>	<u>Fund</u>	Issuance Cost
11/12	\$38,175,000	\$4,004,532	NR	\$4,004,532	

C. TEETER PLAN

D. INVESTMENT CONTRACT (Current Year Only)

E. PROFESSIONAL SERVICE FEE (Current Year Only)

Service Maturity Commission Interest Type of Service **Amount Teeter Plan Participant Date Amount Earn** Ν 9/1/2028 NR Trustee \$1,250 NR

			Purchase or	Loan Amount		Current Year	Delir	quency	
Type	<u>Issuer</u>	Date of Loan	Loan Amount	Outstanding	CDIAC Nbr	Admin Fees	Rate	Reported	Tax Type
Loan	Emeryville Redevelopment Agency	08-01-1998	\$34,495,000.00	\$26,930,000.00					Property Tax
Loan	Emeryville Redevelopment Agency	08-01-1998	\$7,410,000.00	\$5,400,000.00					Property Tax
Loan	Emeryville Redevelopment Agency	08-01-1998	\$8,735,000.00	\$5,845,000.00					Property Tax
		Total	\$50,640,000.00	\$38,175,000.00					

2012 MARKS ROOS FISCAL STATUS REPORT

<u>Date</u>	Amount(s)	Issuing Entity, County, Type of Debt, Purpose	Rating(s) <u>Enhancmt</u>	Type of <u>Sale</u>	Role Participant	Maturity Date/ <u>Type</u>	Interest
07-23-1998	\$17,905,000	Emeryville Public Financing Authority Alameda CDIAC Number: 1998-1543 Revenue bond Multiple Capital Improvements, Public Works Series C Federally Taxable	S:AAA M:Aaa Ins	Neg	(BC) Quint & Thimmig (EN) MBIA Corp (TR) US Bank Corp Trust (UW) E J De La Rosa	09-01-26 Comb	TIC: NIC:6.8

YEARLY FISCAL STATUS REPORT INFORMATION

A. FUND BALANCES

B. ISSUANCE FEE

	Principal Amt	Minimum Bond	Capitalized	Bond Reserve	
<u>Year</u>	Outstanding	Reserve	<u>Interest</u>	<u>Fund</u>	Issuance Cost
11/12	\$13,555,000	\$543,948	NR	\$543,948	

C. TEETER PLAN D. INVESTMENT CONTRACT (Current Year Only) E. PROFESSIONAL SERVICE FEE (Current Year Only)

Teeter Plan ParticipantDateAmountEarnType of ServiceAmountN9/1/2028NRNRTrustee\$1,250

			Purchase or	Loan Amount		Current Year	Delir	quency	
Type	<u>Issuer</u>	Date of Loan	Loan Amount	Outstanding	CDIAC Nbr	Admin Fees	Rate	Reported	Tax Type
Loan	Emeryville Redevelopment Agency	08-01-1998	\$10,390,000.00	\$7,685,000.00					Tax Increment
Loan	nn Emeryville Redevelopment Agency 08-01-1998		\$7,515,000.00	\$5,870,000.00					Tax Increment
		Total	\$17,905,000,00	\$13,555,000.00					

2012 MARKS ROOS FISCAL STATUS REPORT

<u>Date</u>	Amount(s)	Issuing Entity, County, Type of Debt, Purpose	Rating(s) Enhancmt	Type of <u>Sale</u>	Role Participant	Maturity Date/ <u>Type</u>	Interest
06-25-1999	\$14,420,000	Emeryville Public Financing Authority Alameda CDIAC Number: 1999-0733 Revenue bond Multiple Capital Improvements, Public Works	NR	Neg	(BC) Quint & Thimmig (TR) Harris Trust Co (UW) Stone & Youngberg	09-02-21 Comb	TIC: NIC:5.764

YEARLY FISCAL STATUS REPORT INFORMATION

A. FUND BALANCES	B. ISSUANCE FEE
------------------	-----------------

3 7	Principal Amt	Minimum Bond	Capitalized	Bond Reserve	T		
<u>Year</u> 11/12	Outstanding	Reserve	<u>Interest</u>	<u>Fund</u>	Issuance Cost		
11/12	\$7,360,000	\$1,208,173	\$0	\$888,511	\$0		
C. TEETER PLAN		D. INVESTMENT	CONTRACT (Current	Year Only)	E. PROFESSIONAL SERVICE FEE (Current Year On		
		Maturity	Commission	Interest		Service	
Teeter Plan l	Participant Participant	<u>Date</u>	<u>Amount</u>	<u>Earn</u>	Type of Service	<u>Amount</u>	
N			NR	\$0	Trustee	\$4,000	
					Consultant	\$6,412	

			Purchase or	Loan Amount		Current Year	Delin	quency	
Type	<u>Issuer</u>	Date of Loan	Loan Amount	Outstanding	CDIAC Nbr	Admin Fees	Rate	Reported	Tax Type
Purchase	Emeryville		\$1,790,000.00		1999-1385	\$3,500.00			
Purchase	Emeryville		\$6,000,000.00		1999-1386	\$2,400.00			
Purchase	Emeryville		\$5,505,000.00		1999-1387	\$11,500.00			
		Total	\$13,295,000.00	\$0.00					

2012 MARKS ROOS FISCAL STATUS REPORT

<u>Date</u>	Amount(s)	Issuing Entity, County, Type of Debt, Purpose	Rating(s) <u>Enhancmt</u>	Type of <u>Sale</u>	Role Participant	Maturity Date/ <u>Type</u>	<u>Interest</u>
06-25-1999	\$1,790,000	Emeryville Alameda CDIAC Number: 1999-1385 Special assessment bond Multiple Capital Improvements, Public Works W Emeryville AD Federally Taxable Refunding	NR	Neg	(BC) Quint & Thimmig (TR) Harris Trust Co (UW) Emeryville PFA	09-02-12 Serial	TIC: NIC:7.727

LOCAL OBLIGOR INFORMATION

Authority	
Principal Amt Minimum Bond Capitalized Bond Reserve Reserve	
<u>Year Outstanding Reserve Interest Fund Fund (%) Rate(%)</u>	Teeter Plan Participant
11/12 \$0 \$0 \$0 \$0	N

D. AUTHORITY

<u>Issuing Authority</u>	CDIAC Nbr	Principal Amt
Emeryville Public Financing Authority	1999-0733	\$14,420,000.00

2012 MARKS ROOS FISCAL STATUS REPORT

<u>Date</u>	Amount(s)	Issuing Entity, County, Type of Debt, Purpose	Rating(s) Enhancmt	Type of Sale	Role Participant	Maturity Date/ <u>Type</u>	<u>Interest</u>
06-25-1999	\$6,000,000	Emeryville Alameda CDIAC Number: 1999-1386 Special assessment bond Multiple Capital Improvements, Public Works E Baybridge Ctr AD No 1993-1 Federally Taxable Refunding	NR	Neg	(BC) Quint & Thimmig (TR) Harris Trust Co (UW) Emeryville PFA	09-02-21 Comb	TIC: NIC:7.198

LOCAL OBLIGOR INFORMATION

A. FUND BA	LANCES	B. DELINQUENCY	C. TEETER PLAN				
<u>Year</u> 11/12	Principal Amt Outstanding \$3,945,000	Minimum Bond Reserve \$455,031	Capitalized <u>Interest</u> \$0	Bond Reserve Fund \$455,031	Authority Reserve <u>Fund (%)</u>	<u>Rate(%)</u> 0	<u>Teeter Plan Participant</u> N
D. AUTHORITY							

D. AUTHORITY

Issuing AuthorityCDIAC NbrPrincipal AmtEmeryville Public Financing Authority1999-0733\$14,420,000.00

2012 MARKS ROOS FISCAL STATUS REPORT

<u>Date</u>	Amount(s)	Issuing Entity, County, Type of Debt, Purpose	Rating(s) Enhancmt	Type of Sale	Role Participant	Maturity Date/ <u>Type</u>	<u>Interest</u>
06-25-1999	\$5,505,000	Emeryville Alameda CDIAC Number: 1999-1387 Special assessment bond Multiple Capital Improvements, Public Works Bay St-Shellmound St Ext AD Federally Taxable Refunding	NR	Neg	(BC) Quint & Thimmig (TR) Harris Trust Co (UW) Emeryville PFA	09-02-19 Comb	TIC: NIC:6.553

LOCAL OBLIGOR INFORMATION

A. FUND BAI	LANCES		Authority	B. DELINQUENCY	C. TEETER PLAN		
<u>Year</u> 11/12	Principal Amt Outstanding \$3,045,000	Minimum Bond Reserve \$505,288	Capitalized <u>Interest</u> \$0	Bond Reserve <u>Fund</u> \$433,481	Reserve Fund (%)	<u>Rate(%)</u> 1.1	<u>Teeter Plan Participant</u> N

D. AUTHORITY

<u>Issuing Authority</u>	CDIAC Nbr	Principal Amt
Emeryville Public Financing Authority	1999-0733	\$14,420,000.00

2012 MARKS ROOS FISCAL STATUS REPORT

Current Voor

Dolingmoner

<u>Date</u>	Amount(s)	Issuing Entity, County, Type of Debt, Purpose	Rating(s) <u>Enhancmt</u>	Type o Sale	f <u>Role Participant</u>	Maturity Date/ <u>Type</u>	<u>Interest</u>
06-26-2001	\$23,000,000	Emeryville Public Financing Authority Alameda CDIAC Number: 2001-1352 Revenue bond	S:AAA M:Aaa	Neg	(BC) Quint & Thimmig (EN) MBIA Corp (TR) BNY Mellon Capital (UW) Stone & Youngberg	09-01-31 Comb	TIC: 5.086 NIC:
		Redevelopment, Multiple Purposes Emeryville Area & Shellmound Park Series A	Ins				

YEARLY FISCAL STATUS REPORT INFORMATION

A. FUND BALANCES

B. ISSUANCE FEE

 Year
 Outstanding
 Reserve
 Interest
 Fund
 Issuance Cost

 11/12
 \$17,430,000
 \$1,586,538
 \$0
 \$1,586,473
 \$0

C. TEETER PLAN D. INVESTMENT CONTRACT (Current Year Only) E. PROFESSIONAL SERVICE FEE (Current Year Only)

MaturityCommissionInterestServiceDateAmountEarnType of ServiceAmount9/28/2008NR\$0Trustee\$1,855

F. LOCAL OBLIGORS

Teeter Plan Participant

N

			Purchase or	Loan Amount		Current rear	Denn	quency	
Type	<u>Issuer</u>	Date of Loan	Loan Amount	Outstanding	CDIAC Nbr	Admin Fees	Rate	Reported	Tax Type
Purchase	Emeryville Public Financing Authority		\$3,420,000.00		2001-1351				
Loan	Emeryville Redevelopment Agency	07-01-2001	\$18,400,000.00	\$13,430,000.00		\$0.00	0	06-30-2012	Property taxes under R
Loan	Emeryville Redevelopment Agency	07-01-2001	\$4,600,000.00	\$4,000,000.00		\$0.00	0	06-30-2012	Property taxes under R
		Total	\$26,420,000.00	\$17,430,000.00					

2012 MARKS ROOS FISCAL STATUS REPORT

<u>Date</u>	Amount(s)	Issuing Entity, County, Type of Debt, Purpose	Rating(s) <u>Enhancmt</u>	Type of <u>Sale</u>	Role Participant	Maturity Date/ <u>Type</u>	<u>Interest</u>
06-26-2001	\$3,420,000	Emeryville Public Financing Authority Alameda CDIAC Number: 2001-1351 Revenue bond Multifamily Housing Series B Federally Taxable	S:AAA M:Aaa Ins	Neg	(BC) Quint & Thimmig (EN) MBIA Corp (TR) BNY Mellon Capital (UW) Stone & Youngberg	09-01-31 Comb	TIC: 7.33 NIC:

YEARLY FISCAL STATUS REPORT INFORMATION

B. ISSUANCE FEE A. FUND BALANCES

	Principal Amt	Minimum Bond	Capitalized	Bond Reserve	
Year	Outstanding	Reserve	<u>Interest</u>	<u>Fund</u>	Issuance Cost
11/12	\$3,075,000	\$278,000	\$0	\$278.000	\$0

C. TEETER PLAN D. INVESTMENT CONTRACT (Current Year Only) E. PROFESSIONAL SERVICE FEE (Current Year Only)

Service Maturity Commission Interest **Teeter Plan Participant** Type of Service **Amount** Amount **Date Earn** 9/28/2008 NR Trustee \$1,855

			Purchase or	Loan Amount		Current Year	Delir	quency	
Type	Issuer	Date of Loan	Loan Amount	Outstanding	CDIAC Nbr	Admin Fees	Rate	Reported	Tax Type
Loan	Emeryville Redevelopment Agency	07-01-2001	\$3,420,000.00	\$3,075,000.00			0	06-30-2012	Property taxes under R
		Total	\$3,420,000.00	\$3,075,000.00					

2012 MARKS ROOS FISCAL STATUS REPORT

<u>Date</u>	Amount(s)	Issuing Entity, County, Type of Debt, Purpose	Rating(s) <u>Enhancmt</u>	Type of <u>Sale</u>	Role Participant	Maturity Date/ <u>Type</u>	<u>Interest</u>
11-19-2002	\$22,120,000	Emeryville Public Financing Authority Alameda CDIAC Number: 2002-1782 Revenue bond Redevelopment, Multiple Purposes Refunding	S:AAA M:Aaa Ins	Neg	(BC) Quint & Thimmig (EN) MBIA Corp (TR) BNY Mellon Capital (UW) E J De La Rosa	09-01-21 Serial	TIC: 4.331 NIC:

YEARLY FISCAL STATUS REPORT INFORMATION

A. FUND BALANCES	B. ISSUANCE FEE
------------------	-----------------

<u>Year</u> 11/12	Principal Amt Outstanding \$13,870,000	Minimum Bond <u>Reserve</u> \$1,815,475	Capitalized <u>Interest</u> \$0	Bond Reserve Fund \$1,815,505	<u>Issuance Cost</u> \$0	
C. TEETER PLAN		D. INVESTMENT	D. INVESTMENT CONTRACT (Current Year Only)			SERVICE FEE (Current Year Only)
		Maturity	Commission	Interest		Service
Teeter Plan	Participant	Date	Amount	Earn	Type of Service	<u>Amount</u>

Teeter Plan ParticipantDateAmountEarnType of ServiceAmountN9/28/2008NR\$0Trustee\$2,120

			Purchase or	Loan Amount		Current Year Delinquency			
Type	<u>Issuer</u>	Date of Loan	Loan Amount	Outstanding	CDIAC Nbr	Admin Fees	Rate	Reported	Tax Type
Loan	Emeryville Redevelopment Agency	12-01-2002	\$22,120,000.00	\$13,870,000.00			0	06-30-2012	Property taxes under R
		Total	\$22,120,000.00	\$13,870,000.00					



2012 MARKS ROOS FISCAL STATUS REPORT

<u>Date</u>	Amount(s)	Issuing Entity, County, Type of Debt, Purpose	Rating(s) <u>Enhancmt</u>	Type of Sale	Role Participant	Maturity Date/ <u>Type</u>	<u>Interest</u>
08-11-2004	\$78,790,000	Emeryville Public Financing Authority Alameda CDIAC Number: 2004-1355 Revenue bond Redevelopment, Multiple Purposes Emeryville, Shellmound Pk & Hsg	S:AAA/BBB+	Neg	(BC) Quint & Thimmig (EN) Ambac (TR) BNY Mellon Capital (UW) Stone & Youngberg	09-01-34 Comb	TIC: NIC:4.536

YEARLY FISCAL STATUS REPORT INFORMATION

A. FUND BALANCES

B. ISSUANCE FEE

 Year
 Outstanding
 Reserve
 Interest
 Fund
 Issuance Cost

 11/12
 \$66,230,000
 \$5,456,518
 \$0
 \$5,456,518
 \$0

C. TEETER PLAN D. INVESTMENT CONTRACT (Current Year Only) E. PROFESSIONAL SERVICE FEE (Current Year Only)

Service Commission Maturity Interest **Teeter Plan Participant Type of Service Amount Date Amount Earn** Ν 9/28/2008 NR \$0 Trustee \$2,120

			Purchase or	Loan Amount		Current Year	Delin	quency	
Type	<u>Issuer</u>	Date of Loan	Loan Amount	Outstanding	CDIAC Nbr	Admin Fees	Rate	Reported	Tax Type
Loan	Emeryville Redevelopment Agency	08-11-2004	\$34,290,000.00	\$27,425,000.00		\$0.00	0	06-30-2012	Property taxes under R
Loan	Emeryville Redevelopment Agency	08-11-2004	\$27,000,000.00	\$23,680,000.00		\$0.00	0	06-30-2012	Property taxes under R
Loan	Emeryville Redevelopment Agency	08-11-2004	\$17,500,000.00	\$15,125,000.00		\$0.00	0	06-30-2012	Property taxes under R
		Total	\$78,790,000.00	\$66,230,000.00					



2012 MARKS ROOS FISCAL STATUS REPORT

<u>Date</u>	Amount(s)	Issuing Entity, County, Type of Debt, Purpose	Rating(s) <u>Enhancmt</u>	Type of Sale	Role Participant	Maturity Date/ <u>Type</u>	<u>Interest</u>
08-12-1996	\$465,000	Oakland Joint Powers Financing Authority Alameda CDIAC Number: 1996-1302 Revenue bond Other Capital Improvements, Public Works	NR	Neg	(BC) Nossaman Guthner (FA) Stephens McCarthy (TR) First Trust of CA (UW) M L Stern & Co	09-02-20 Serial	TIC: 6.33 NIC:

YEARLY FISCAL STATUS REPORT INFORMATION

A. FUND BALANCES

B. ISSUANCE FEE

Year
11/12Principal Amt
Outstanding
\$155,000Minimum Bond
Reserve
\$0Capitalized
Interest
\$0Bond Reserve
Fund
\$0Issuance Cost
\$0

C. TEETER PLAN D. INVESTMENT CONTRACT (Current Year Only) E. PROFESSIONAL SERVICE FEE (Current Year Only)

MaturityCommissionInterestService<u>Date</u><u>Amount</u><u>Earn</u><u>Type of Service</u><u>Amount</u>9/2/2020NRNRTrustee\$1,600

F. LOCAL OBLIGORS

Teeter Plan Participant

Ν

			Purchase or	Loan Amount		Current Year	Delin	quency	
Type	<u>Issuer</u>	Date of Loan	Loan Amount	Outstanding	CDIAC Nbr	Admin Fees	Rate	Reported	Tax Type
Purchase	Oakland		\$23,238.00		1999-1881				
Purchase	Oakland		\$335,000.00		1999-1882	\$1,377.51			
Purchase	Oakland		\$55,572.00		1999-1883				
Purchase	Oakland		\$6,832.00		1999-1884				
Purchase	Oakland		\$44,358.00		1999-1885				
		Total	\$465,000.00	\$0.00					

MISCELLANEOUS

The following have previously matured: 1999-1881 on 9-1-2000 FY 00/01 1999-1883 on 9-2-2003 FY 03/04 1999-1884 on 9-2-2003 FY 03/04

1999-1885 on 9-3-2000 FY 00/01

Leaving 1 Local Obligor 1999-1882 and the Authority report outstanding.

2012 MARKS ROOS FISCAL STATUS REPORT

<u>Date</u>	Amount(s)	Issuing Entity, County, Type of Debt, Purpose	Rating(s) Enhancmt	Type of Sale	f <u>Role Participant</u>	Maturity Date/ <u>Type</u>	Interest
08-12-1996	\$335,000	Oakland Alameda CDIAC Number: 1999-1882 Special assessment bond Other Capital Improvements, Public Works Skyline Sewer AD	NR	Neg	(UW) Oakland JPFA	Serial	TIC: NIC:

LOCAL OBLIGOR INFORMATION

A. FUND BALANCES		B. DELINQUENCY	C. TEETER PLAN
	Authority	•	

Capitalized Reserve **Bond Reserve** Principal Amt Minimum Bond <u>Year</u> 11/12 Outstanding Interest \$0 **Fund** Rate(%) **Teeter Plan Participant** Reserve Fund (%) \$160,000 \$34,999 \$55,996 100 N 4.77

D. AUTHORITY

Issuing AuthorityCDIAC NbrPrincipal AmtOakland Joint Powers Financing Authority1996-1302\$465,000.00

2012 MARKS ROOS FISCAL STATUS REPORT

Administration

\$29,372

<u>Date</u>	Amount(s)	Issuing Entity, County, Type of Debt, Purpose	Rating(s) Enhancmt	Type of <u>Sale</u>	Role Participant	Maturity Date/ <u>Type</u>	<u>Interest</u>
07-15-1999	\$7,255,000	Oakland Joint Powers Financing Authority Alameda CDIAC Number: 1999-1401 Revenue bond Multiple Capital Improvements, Public Works ReAD No 99-1	S:A-	Neg	(BC) Brown & Wood (FA) The PFM Group (TR) Chase Bk Sec of TX (UW) Henderson Capital	09-02-24 Comb	TIC: 5.523 NIC:

YEARLY FISCAL STATUS REPORT INFORMATION

9/2/2024

A. FUND BALANCES	B. ISSUANCE FEE
------------------	-----------------

<u>Year</u> 11/12	Principal Amt Outstanding \$4,235,000	Minimum Bond <u>Reserve</u> \$423,500	Capitalized <u>Interest</u> \$0	Bond Reserve <u>Fund</u> \$597,231	<u>Issuance Cost</u> \$0	
C. TEETER PLAN		D. INVESTMENT	D. INVESTMENT CONTRACT (Current Year Only)			SERVICE FEE (Current Year Only)
		Maturity	Commission	Interest		Service
Teeter Plan	Participant	<u>Date</u>	Amount	Earn	Type of Service	<u>Amount</u>

NR

F. LOCAL OBLIGORS

N

			Purchase or	Loan Amount		Current Year	Delin	quency	
Type	<u>Issuer</u>	Date of Loan	Loan Amount	Outstanding	CDIAC Nbr	Admin Fees	Rate	Reported	Tax Type
Purchase	Oakland		\$7,095,000.00		1999-1400	\$0.00			
		Total	\$7,095,000.00	\$0.00					

2012 MARKS ROOS FISCAL STATUS REPORT

<u>Date</u>	Amount(s)	Issuing Entity, County, Type of Debt, Purpose	Rating(s) <u>Enhancmt</u>	Type of Sale	f <u>Role Participant</u>	Maturity Date/ <u>Type</u>	Interest
07-15-1999	\$7,095,000	Oakland Alameda CDIAC Number: 1999-1400 Special assessment bond Multiple Capital Improvements, Public Works ReAD No 99-1 Refunding	NR	Neg	(BC) Brown & Wood (FA) The PFM Group (PU) Oakland JPFA (TR) Chase Bk Sec of TX	09-02-24 Serial	TIC: 5.921 NIC:

LOCAL OBLIGOR INFORMATION

A. FUND BALANCES						B. DELINQUENCY	C. TEETER PLAN
	Principal Amt	Minimum Bond	Capitalized	Bond Reserve	Authority Reserve		
<u>Year</u>	Outstanding	Reserve	<u>Interest</u>	Fund	Fund (%)	Rate(%)	Teeter Plan Participant
11/12	\$4,235,000	\$423,500	\$0	\$597,231		2.61	N

D. AUTHORITY

<u>Issuing Authority</u>	CDIAC Nbr	Principal Amt
Oakland Joint Powers Financing Authority	1999-1401	\$7,255,000.00

2012 MARKS ROOS FISCAL STATUS REPORT

<u>Date</u>	Amount(s)	Issuing Entity, County, Type of Debt, Purpose	Rating(s) Enhancmt	Type of <u>Sale</u>	Role Participant	Maturity Date/ <u>Type</u>	<u>Interest</u>
06-02-2005	\$122,170,000	Oakland Joint Powers Financing Authority Alameda CDIAC Number: 2005-0495 Revenue bond Multiple Capital Improvements, Public Works GO Bond Program	S:AAA/A+ M:Aaa/A1 F:AAA/A+ Ins	Neg	(BC) Orrick Herrington (FA) KNN (EN) Ambac (TR) Wells Fargo Bank NA (UW) M R Beal & Co	06-15-25 Comb	TIC: NIC:3.722

YEARLY FISCAL STATUS REPORT INFORMATION

A. FUND BALANCES	B. ISSUANCE FEE

<u>Year Outstanding Reserve Interest</u> <u>Fund Issuance Cost</u>				
11/12 \$80,960,000 \$0 \$0 \$0				
C. TEETER PLAN D. INVESTMENT CONTRACT (Current Year Only) E. PROFESSIONAL SERVICE FEE (Current Year Only)	E. PROFESSIONAL SERVICE FEE (Current Year Only)			
Maturity Commission Interest Service				
Teeter Plan Participant Date Amount Earn Type of Service Amount				

 Teeter Plan Participant
 Date
 Amount
 Earn
 Type of Service
 Amount

 N
 NR
 NR
 Trustee
 \$1,500

Arbitrage Calculation \$3,000

			Purchase or	Loan Amount		Current Year	Delinquency		
Type	<u>Issuer</u>	Date of Loan	Loan Amount	Outstanding	CDIAC Nbr	Admin Fees	Rate	Reported	Tax Type
Purchase	Oakland		\$122,476,041.00		2015-1456				
		Total	\$122,476,041.00	\$0.00					

2012 MARKS ROOS FISCAL STATUS REPORT

<u>Date</u>	Amount(s)	Issuing Entity, <u>County, Type of Debt, Purpose</u>	Rating(s) Enhancmt	Type of <u>Sale</u>	Role Participant	Maturity Date/ <u>Type</u>	<u>Interest</u>
10-16-2002	\$18,255,000	Oroville Public Financing Authority Butte CDIAC Number: 2002-1815 Tax allocation bond Redevelopment, Multiple Purposes Project No 1 Refunding	S:AAA/A F:AAA Ins	Neg	(BC) Jones Hall (FA) Municipal Cap Mgmt (EN) Ambac (TR) Union Bank of CA (UW) US Bancorp Piper	09-15-30 Comb	TIC: 4.59 NIC:

YEARLY FISCAL STATUS REPORT INFORMATION

A. FUND BALANCES	B. ISSUANCE FEE
------------------	-----------------

	Principal Amt	Minimum Bond	Capitalized	Bond Reserve	
<u>Year</u>	Outstanding	Reserve	<u>Interest</u>	<u>Fund</u>	Issuance Cost
11/12	\$14,275,000	\$1,438,500	\$0	\$1,438,510	\$0

C. TEETER PLAN

D. INVESTMENT CONTRACT (Current Year Only)

E. PROFESSIONAL SERVICE FEE (Current Year Only)

MaturityCommissionInterestServiceTeeter Plan ParticipantDateAmountEarnType of ServiceAmountYNRNRTrustee\$1,720

F. LOCAL OBLIGORS

			Purchase or	Loan Amount		Current Year	Current Year Delinquency		
Type	<u>Issuer</u>	Date of Loan	Loan Amount	Outstanding	CDIAC Nbr	Admin Fees	Rate	Reported	Tax Type
Loan	Oroville Redevelopment Agency	10-31-2002	\$18,255,000.00	\$14,275,000.00		\$0.00	0	06-30-2012	Increment Tax Revenue
		Total	\$18,255,000.00	\$14,275,000.00					

2012 MARKS ROOS FISCAL STATUS REPORT

Arbitrage Calculation

\$1,300

<u>Date</u>	Amount(s)	Issuing Entity, County, Type of Debt, Purpose	Rating(s) Enhancmt	Type of <u>Sale</u>	Role Participant	Maturity Date/ <u>Type</u>	<u>Interest</u>
07-12-2004	\$8,480,000	Oroville Public Financing Authority Butte CDIAC Number: 2004-1327 Tax allocation bond Redevelopment, Multiple Purposes No 1 Series A Refunding	S:AAA/A Ins	Neg	(BC) Jones Hall (FA) Municipal Cap Mgmt (EN) XL Capital Assurance (TR) Union Bank of CA (UW) Piper Jaffray & Co	09-15-31 Comb	TIC: NIC:4.972

YEARLY FISCAL STATUS REPORT INFORMATION

A. FUND BALANCES	B. ISSUANCE FEE
------------------	-----------------

<u>Year</u> 11/12	Principal Amt Outstanding \$8,480,000	Minimum Bond <u>Reserve</u> \$425,406	Capitalized <u>Interest</u> \$0	Bond Reserve <u>Fund</u> \$434,765	<u>Issuance Cost</u> \$0		
C. TEETER PLAN		D. INVESTMENT C	D. INVESTMENT CONTRACT (Current Year Only)			ERVICE FEE (Current Year Only)	
		Maturity	Commission	Interest		Service	
Teeter Plan Pa	articipant	<u>Date</u>	Amount	<u>Earn</u>	Type of Service	<u>Amount</u>	
Y		12/15/2015	NR	NR	Trustee	\$19,160	

F. LOCAL OBLIGORS

			Purchase or	Loan Amount		Current Year	Delin	quency	
Type	<u>Issuer</u>	Date of Loan	Loan Amount	Outstanding	CDIAC Nbr	Admin Fees	Rate	Reported	Tax Type
Loan	Oroville Redevelopment Agency	07-12-2004	\$8,480,000.00	\$8,480,000.00		\$0.00	0	06-30-2012	Increment Tax Revenue
		Total	\$8,480,000.00	\$8,480,000.00					

MISCELLANEOUS

Bayerische Landesbank Investment Agreement 4.4% Mkt Value \$425,406

2012 MARKS ROOS FISCAL STATUS REPORT

E. PROFESSIONAL SERVICE FEE (Current Year Only)

<u>Date</u>	Amount(s)	Issuing Entity, County, Type of Debt, Purpose	Rating(s) <u>Enhancmt</u>	Type of Sale	f <u>Role Participant</u>	Maturity Date/ <u>Type</u>	<u>Interest</u>
07-12-2004	\$2,145,000	Oroville Public Financing Authority Butte CDIAC Number: 2004-1328 Tax allocation bond Redevelopment, Multiple Purposes No 1 Series B Federally Taxable	S:AAA/A Ins	Neg	(BC) Jones Hall (FA) Municipal Cap Mgmt (EN) XL Capital Assurance (TR) Union Bank of CA (UW) Piper Jaffray & Co	09-15-16 Comb	TIC: NIC: 5.263

YEARLY FISCAL STATUS REPORT INFORMATION

B. ISSUANCE FEE A. FUND BALANCES

	Principal Amt	Minimum Bond	Capitalized	Bond Reserve	
<u>Year</u>	Outstanding	Reserve	Interest	<u>Fund</u>	Issuance Cost
11/12	\$1.280.000	\$75.973	\$0	\$77.644	\$0

C. TEETER PLAN D. INVESTMENT CONTRACT (Current Year Only)

Service Maturity Commission Interest **Teeter Plan Participant** Type of Service **Amount Date Amount Earn** NR NR Trustee \$2,301

F. LOCAL OBLIGORS

			Purchase or	Loan Amount		Current Year	Delir	quency	
Type	<u>Issuer</u>	Date of Loan	Loan Amount	Outstanding	CDIAC Nbr	Admin Fees	Rate	Reported	Tax Type
Loan	Oroville Redevelopment Agency	07-12-2004	\$2,145,000.00	\$1,280,000.00		\$0.00	0	06-30-2012	Increment Tax Revenue
		Total	\$2,145,000.00	\$1,280,000.00					



<u>Date</u>	Amount(s)	Issuing Entity, <u>County, Type of Debt, Purpose</u>	Rating(s) <u>Enhanemt</u>	Type of Sale	f <u>Role Participant</u>	Maturity Date/ <u>Type</u>	<u>Interest</u>
01-12-2006	\$9,200,000	Angels Public Financing Authority Calaveras CDIAC Number: 2005-2052 Revenue bond Multiple Capital Improvements, Public Works Greenhorn Creek ReAD No 2006-1 Ser A & Sub B	S:AA Ins	Neg	(BC) Orrick Herrington (EN) Radian Asset Assurance (TR) The Bank of NY Trust Co (UW) Westhoff Cone	09-02-21 Comb	TIC: NIC:4.414

YEARLY FISCAL STATUS REPORT INFORMATION

A. FUND BALANCES	B. ISSUANCE FEE
------------------	-----------------

	Principal Amt	Minimum Bond	Capitalized	Bond Reserve		
<u>Year</u>	Outstanding	Reserve	Interest	<u>Fund</u>	Issuance Cost	
11/12	\$6,355,000	\$794,735	\$0	\$794,735	\$312,586	
C. TEETER	PLAN	D. INVESTMENT	CONTRACT (Current Y	Year Only)	E. PROFESSIONAL	SERVICE FEE (Current Year Only)
		Maturity	Commission	Interest		Service
Teeter Plan I	Participant	<u>Date</u>	Amount	<u>Earn</u>	Type of Service	<u>Amount</u>
Y			NR	NR	Trustee	\$2,250
					Administration	\$14,000
					Consultant	\$3,751

F. LOCAL OBLIGORS

			Purchase or	Loan Amount		Current Year	Delin	quency	
Type	<u>Issuer</u>	Date of Loan	Loan Amount	Outstanding	CDIAC Nbr	Admin Fees	Rate	Reported	Tax Type
Purchase	Angels		\$8,781,144.00		2005-2053	\$0.00			
		Total	\$8,781,144.00	\$0.00					

MISCELLANEOUS

The Series 2006 A Bonds reserve fund will be funded one-half from 2006 Bond proceeds and one-half with Debt Service Reserve Surety.

2012 MARKS ROOS FISCAL STATUS REPORT

<u>Date</u>	Amount(s)	Issuing Entity, County, Type of Debt, Purpose	Rating(s) Enhancmt	Type of <u>Sale</u>	Role Participant	Maturity Date/ <u>Type</u>	<u>Interest</u>
01-12-2006	\$8,781,144	Angels Calaveras CDIAC Number: 2005-2053 Special assessment bond Multiple Capital Improvements, Public Works Greenhorn Creek ReAD No 2006-1 Refunding	NR	Neg	(BC) Orrick Herrington (PU) Angels PFA (TR) Angels	09-02-21 Serial	TIC: 5.175 NIC:

LOCAL OBLIGOR INFORMATION

A. FUND BALANCES						B. DELINQUENCY	C. TEETER PLAN
	Principal Amt	Minimum Bond	Capitalized	Bond Reserve	Reserve		
<u>Year</u>	Outstanding	Reserve	<u>Interest</u>	Fund	Fund (%)	Rate(%)	Teeter Plan Participant
11/12	\$6,355,000	\$0	\$0	\$0		5.4	Y

D. AUTHORITY

<u>Issuing Authority</u>	CDIAC Nbr	Principal Amt
Angels Public Financing Authority	2005-2052	\$9,200,000.00

MISCELLANEOUS

The Series 2006 A Bonds reserve fund will be funded one-half from 2006 Bond proceeds and one-half with Debt Service Reserve Surety.

2012 MARKS ROOS FISCAL STATUS REPORT

<u>Date</u>	Amount(s)	Issuing Entity, County, Type of Debt, Purpose	Rating(s) <u>Enhancmt</u>	Type of <u>Sale</u>	Role Participant	Maturity Date/ <u>Type</u>	<u>Interest</u>
12-11-1998	\$93,195,000	Antioch Public Financing Authority Contra Costa CDIAC Number: 1998-2118	M:Aaa	Neg	(BC) Orrick Herrington(FA) Fieldman Rolapp(EN) Ambac	09-02-18 Comb	TIC: NIC:5.159
		Revenue bond Multiple Capital Improvements, Public Works ReAD 27/31R Series A & Sub Series B	Ins		(TR) BNY Mellon Capital (UW) Prager McCarthy		

YEARLY FISCAL STATUS REPORT INFORMATION

A. FUND BALANCES	B. ISSUANCE FEE

	Principal Amt	Minimum Bond	Capitalized	Bond Reserve				
<u>Year</u> 11/12	Outstanding	Reserve	<u>Interest</u>	<u>Fund</u>	Issuance Cost			
11/12	\$20,905,000	\$5,449,244	\$0	\$7,059,616	\$0			
C. TEETER PLAN		D. INVESTMENT	D. INVESTMENT CONTRACT (Current Year Only)			E. PROFESSIONAL SERVICE FEE (Current Year Only)		
		Maturity	Commission	Interest		Service		
Teeter Plan P	<u>articipant</u>	Date	Amount	<u>Earn</u>	Type of Service	<u>Amount</u>		
Y			NR	NR				

F. LOCAL OBLIGORS

			Purchase or	Loan Amount		Current Year	Delin	quency	
Type	<u>Issuer</u>	Date of Loan	Loan Amount	Outstanding	CDIAC Nbr	Admin Fees	Rate	Reported	Tax Type
Purchase	Antioch		\$86,368,500.00		1998-2119	\$88,879.95			
		Total	\$86,368,500.00	\$0.00					

2012 MARKS ROOS FISCAL STATUS REPORT

<u>Date</u>	Amount(s)	Issuing Entity, County, Type of Debt, Purpose	Rating(s) <u>Enhancmt</u>	Type of <u>Sale</u>	Role Participant	Maturity Date/ <u>Type</u>	<u>Interest</u>
12-11-1998	\$86,368,500	Antioch Contra Costa CDIAC Number: 1998-2119 Special assessment bond Multiple Capital Improvements, Public Works ReAD 27/31R Refunding	NR	Neg	(BC) Orrick Herrington (FA) Fieldman Rolapp (TR) Antioch (UW) Antioch PFA	09-02-18 Serial	TIC: 6.438 NIC:

LOCAL OBLIGOR INFORMATION

A. FUND BA	LANCES					B. DELINOUENCY	C. TEETER PLAN
					Authority		
	Principal Amt	Minimum Bond	Capitalized	Bond Reserve	Reserve		
Year	Outstanding	Reserve	Interest	Fund	Fund (%)	Rate(%)	Teeter Plan Participant

 Year
 Outstanding
 Reserve
 Interest
 Fund
 Fund (%)
 Rate(%)

 11/12
 \$22,017,500
 \$0
 \$0
 \$0
 1.83

D. AUTHORITY

Issuing AuthorityCDIAC NbrPrincipal AmtAntioch Public Financing Authority1998-2118\$93,195,000.00

2012 MARKS ROOS FISCAL STATUS REPORT

<u>Date</u>	Amount(s)	Issuing Entity, <u>County, Type of Debt, Purpose</u>	Rating(s) <u>Enhancmt</u>	Type of	f <u>Role Participant</u>	Maturity Date/ <u>Type</u>	<u>Interest</u>
12-20-1996	\$10,980,000	Brentwood Infrastructure Financing Authority Contra Costa CDIAC Number: 1996-1666 Revenue bond Wastewater Collection, Treatment ReAD No 96-1 Sr Ser A Refunding	S:AAA M:Aaa Ins	Neg	(BC) Orrick Herrington (EN) FSA (TR) First Trust of CA (UW) Sutro & Co	09-02-17 Comb	TIC: NIC:6.01

YEARLY FISCAL STATUS REPORT INFORMATION

	D. EGGLIANCE EEE
A. FUND BALANCES	B. ISSUANCE FEE

<u>Year</u>	Principal Amt Outstanding	Minimum Bond Reserve	Capitalized Interest	Bond Reserve <u>Fund</u>	Issuance Cost
11/12	\$0	\$0	\$0	\$0	\$0

C. TEETER PLAN D. INVESTMENT CONTRACT (Current Year Only) E. PROFESSIONAL SERVICE FEE (Current Year Only)

Maturity Commission Interest Service

Teeter Plan ParticipantDateAmountEarnType of ServiceAmountYNRNR

F. LOCAL OBLIGORS

			Purchase or	Loan Amount		Current Year	Delin	quency	
Type	<u>Issuer</u>	Date of Loan	Loan Amount	Outstanding	CDIAC Nbr	Admin Fees	Rate	Reported	Tax Type
Purchase	Brentwood		\$19,620,000.00		1996-1667	\$0.00			
Purchase	Brentwood Infrastructure Financing		\$8,640,000.00		1997-0007				
		Total	\$28,260,000.00	\$0.00					

2012 MARKS ROOS FISCAL STATUS REPORT

<u>Date</u>	Amount(s)	Issuing Entity, County, Type of Debt, Purpose	Rating(s) Enhancmt	Type of <u>Sale</u>	Role Participant	Maturity Date/ <u>Type</u>	<u>Interest</u>
12-20-1996	\$8,640,000	Brentwood Infrastructure Financing Authority Contra Costa CDIAC Number: 1997-0007 Revenue bond Wastewater Collection, Treatment ReAD No 96-1 Sub Series B Refunding	NR	Neg	(BC) Orrick Herrington (TR) First Trust of CA (UW) Sutro & Co	09-02-17 Comb	TIC: NIC:6.01

YEARLY FISCAL STATUS REPORT INFORMATION

A. FUND BALANCES B. IS

	Principal Amt	Minimum Bond	Capitalized	Bond Reserve		
<u>Year</u>	Outstanding	Reserve	Interest	<u>Fund</u>	Issuance Cost	
11/12	\$0	\$0	\$0	\$0	\$0	
C. TEETER	PLAN	D. INVESTMENT CONTRACT (Current Year Only)			E. PROFESSIONAL	SERVICE FEE (Current Year Only)
		Maturity	Commission	Interest		Service
Teeter Plan P	Participant	<u>Date</u>	Amount	<u>Earn</u>	Type of Service	<u>Amount</u>
V			NR	NP		

2012 MARKS ROOS FISCAL STATUS REPORT

Date <u>Amount(s)</u>	Issuing Entity, County, Type of Debt, Purpose	Rating(s) Enhancmt	Type of Sale	f <u>Role Participant</u>	Maturity Date/ <u>Type</u>	<u>Interest</u>
12-20-1996 \$19,620,000	Brentwood Contra Costa CDIAC Number: 1996-1667 Special assessment bond Wastewater Collection, Treatment ReAD No 96-1 Refunding	NR	Neg	(BC) Orrick Herrington (TR) First Trust of CA (UW) Brentwood Infra FA	09-02-17 Serial	TIC: NIC:6.01

LOCAL OBI	LIGOR INFORMATIO	N								
A. FUND B	ALANCES				Authority	B. DELINQUENCY	C. TEETER PLAN			
<u>Year</u> 11/12	Principal Amt Outstanding \$7,335,000	Minimum Bond Reserve \$0	Capitalized <u>Interest</u> \$0	Bond Reserve Fund \$0	Reserve Fund (%)	Rate(%) 4.96	<u>Teeter Plan Participant</u> Y			
D. AUTHO	RITY									
Issuing Autl	<u>hority</u>			CDIAC Nbr	DIAC Nbr Principal Amt					
Brentwood Int	frastructure Financing A	uthority		2012-0810	\$22,395,000.00					
LOCAL OBI	LIGOR INFORMATIO	N								
A. FUND B	ALANCES				Authority	B. DELINQUENCY	C. TEETER PLAN			
<u>Year</u> 11/12	Principal Amt Outstanding \$7,335,000	Minimum Bond Reserve \$0	Capitalized <u>Interest</u> \$0	Bond Reserve Fund \$0	Reserve Fund (%)	<u>Rate(%)</u> 4.96	<u>Teeter Plan Participant</u> Y			
D. AUTHO	RITY									
Issuing Autl	<u>hority</u>			CDIAC Nbr	Principa	ıl Amt				

<u>Issuing Authority</u>	CDIAC Nbr	Principal Amt
Brentwood Infrastructure Financing Authority	1996-1666	\$10,980,000.00

2012 MARKS ROOS FISCAL STATUS REPORT

MISCELLANEOUS

Issue 1996-1666 will be removed from issue 1996-1667 on the 11/12 MKR Calendar after it's been published.

2012 MARKS ROOS FISCAL STATUS REPORT

<u>Date</u>	Amount(s)	Issuing Entity, County, Type of Debt, Purpose	Rating(s) Enhancmt	Type of <u>Sale</u>	Role Participant	Maturity Date/ <u>Type</u>	<u>Interest</u>
06-26-2002	\$16,600,000	Brentwood Infrastructure Financing Authority Contra Costa CDIAC Number: 2002-1333 Revenue bond Multiple Capital Improvements, Public Works Series A	S:AAA F:AAA Ins	Neg	(BC) Orrick Herrington (EN) FSA (TR) US Bank NA (UW) RBC Dain Rauscher	09-02-29 Comb	TIC: NIC:4.976
		Refunding					

YEARLY FISCAL STATUS REPORT INFORMATION

	D. EGGLIANCE EEE
A. FUND BALANCES	B. ISSUANCE FEE

	Principal Amt	Minimum Bond	Capitalized	Bond Reserve	
Year	Outstanding	Reserve	<u>Interest</u>	<u>Fund</u>	Issuance Cost
11/12	\$0	\$0	\$0	\$0	\$0
C. TEE	TER PLAN	D. INVESTMENT	CONTRACT (Current	Year Only)	E. PROFESSIONAL SERVICE FEE (Current Year Only)
			`	• ,	Courtee

Maturity Commission Interest Service
Teeter Plan Participant
Y Commission Interest Service
Earn Type of Service Amount
NR NR

F. LOCAL OBLIGORS

			Purchase or	Loan Amount		Current Year	Delin	quency	
Type	<u>Issuer</u>	Date of Loan	Loan Amount	Outstanding	CDIAC Nbr	Admin Fees	Rate	Reported	Tax Type
Purchase	Brentwood		\$9,995,000.00		1998-1409	\$0.00			
Purchase	Brentwood		\$8,865,000.00		1999-1315	\$0.00			
Purchase	Brentwood Infrastructure Financing		\$2,667,000.00		2002-1334				
		Total	\$21,527,000.00	\$0.00					

MISCELLANEOUS

Issue 2002-1333 will be removed from the 11/12 MKR Calendar after its been published.

2012 MARKS ROOS FISCAL STATUS REPORT

<u>Date</u>	Amount(s)	Issuing Entity, County, Type of Debt, Purpose	Rating(s) Enhancmt	Type of <u>Sale</u>	Role Participant	Maturity Date/ <u>Type</u>	<u>Interest</u>
06-26-2002	\$2,667,000	Brentwood Infrastructure Financing Authority Contra Costa CDIAC Number: 2002-1334 Revenue bond Multiple Capital Improvements, Public Works Sub Series B Refunding	NR	Neg	(BC) Orrick Herrington (TR) US Bank NA (UW) RBC Dain Rauscher	09-02-29 Comb	TIC: 6.008 NIC:

YEARLY FISCAL STATUS REPORT INFORMATION

A FUND RALANCES	B. ISSUANCE FEE

	Principal Amt	Minimum Bond	Capitalized	Bond Reserve				
<u>Year</u>	Outstanding	Reserve	<u>Interest</u>	<u>Fund</u>	Issuance Cost			
11/12	\$0	\$0	\$0	\$0	\$0			
C. TEETER PLAN		D. INVESTMENT CONTRACT (Current Year Only)		r Only)	E. PROFESSIONAL S	E. PROFESSIONAL SERVICE FEE (Current Year Only		
		Maturity	Commission	Interest		Service		
Teeter Plan Pa	articipant	<u>Date</u>	Amount	<u>Earn</u>	Type of Service	<u>Amount</u>		
Y			NR	NR				

MISCELLANEOUS

Issue 2002-1334 will be removed from the 11/12 MKR Calendar after its been published.



<u>Date</u>	Amount(s)	Issuing Entity, County, Type of Debt, Purpose	Rating(s) Enhancmt	Type of <u>Sale</u>	Role Participant	Maturity Date/ <u>Type</u>	<u>Interest</u>
07-23-1998	\$9,995,000	Brentwood Contra Costa CDIAC Number: 1998-1409 Special assessment bond Multiple Capital Improvements, Public Works AD No 98-2	NR	Neg	(BC) Orrick Herrington (TR) Brentwood (UW) Brentwood Infra FA	09-02-28 Comb	TIC: NIC:5.947

LOCAL OBLIGOR INFORMATION

A. FUND BALANCES		B. DELINQUENCY	C. TEETER PLAN
	Authority		

Reserve **Principal Amt** Minimum Bond Capitalized **Bond Reserve** Outstanding Rate(%) <u>Year</u> Reserve **Interest Fund** Fund (%) **Teeter Plan Participant** \$0 \$0 11/12 \$7,295,000 4.05

D. AUTHORITY

Issuing AuthorityCDIAC NbrPrincipal AmtBrentwood Infrastructure Financing Authority2012-0810\$22,395,000.00

LOCAL OBLIGOR INFORMATION

A. FUND BALANCES B. DELINQUENCY C. TEETER PLAN

Authority
Rond Reserve Reserve

Principal Amt Minimum Bond Capitalized **Bond Reserve** Year Outstanding Reserve **Interest Fund** Fund (%) Rate(%) **Teeter Plan Participant** 11/12 \$7,295,000 \$0 \$0 \$0 Y 4.05

D. AUTHORITY

Issuing AuthorityCDIAC NbrPrincipal AmtBrentwood Infrastructure Financing Authority2002-1333\$16,600,000.00

MISCELLANEOUS

Issue 2002-1333 will be removed from issue 1998-1409 on the 11/12 MKR Calendar after it's been published.



<u>Date</u>	Amount(s)	Issuing Entity, County, Type of Debt, Purpose	Rating(s) <u>Enhancmt</u>	Type of <u>Sale</u>	Role Participant	Maturity Date/ <u>Type</u>	<u>Interest</u>
06-24-1999	\$8,865,000	Brentwood Contra Costa CDIAC Number: 1999-1315 Special assessment bond Multiple Capital Improvements, Public Works AD No 99-1	NR	Neg	(BC) Orrick Herrington (TR) US Bank Corp Trust (UW) Brentwood Infra FA	09-02-29 Comb	TIC: NIC:6.038

LOCAL OBLIGOR INFORMATION

A. FUND BALANCES		B. DELINOUENCY	C. TEETER PLAN
	Authority		

	Principal Amt	Minimum Bond	Capitalized	Bond Reserve	Reserve		
Year	Outstanding	Reserve	Interest	Fund	Fund (%)	Rate(%)	Teeter Plan Participant
11/12	\$6,860,000	\$0	\$0	\$0		4.72	Y

D. AUTHORITY

Issuing AuthorityCDIAC NbrPrincipal AmtBrentwood Infrastructure Financing Authority2012-0810\$22,395,000.00

LOCAL OBLIGOR INFORMATION

A. FUND BALANCES	Authority	B. DELINQUENCY	C. TEETER PLAN
------------------	-----------	----------------	----------------

Reserve **Principal Amt Minimum Bond** Capitalized **Bond Reserve** Outstanding <u>Interest</u> **Teeter Plan Participant** <u>Year</u> Reserve **Fund** Fund (%) Rate(%) 11/12 \$6,860,000 \$0 \$0 \$0 Y 4.72

D. AUTHORITY

Issuing AuthorityCDIAC NbrPrincipal AmtBrentwood Infrastructure Financing Authority2002-1333\$16,600,000.00

MISCELLANEOUS

Issue 2002-1333 will be removed from issue 1999-1315 on the 11/12 MKR Calendar after it's been published.

2012 MARKS ROOS FISCAL STATUS REPORT

<u>Date</u>	Amount(s)	Issuing Entity, County, Type of Debt, Purpose	Rating(s) <u>Enhancmt</u>	Type of <u>Sale</u>	Role Participant	Maturity Date/ <u>Type</u>	<u>Interest</u>
02-12-2004	\$35,295,000	Brentwood Infrastructure Financing Authority	S:AAA	Neg	(BC) Orrick Herrington	09-02-29	TIC:
		Contra Costa			(EN) FSA	Comb	NIC:4.226
		CDIAC Number: 2004-0064	F:AAA		(TR) US Bank NA		
		Revenue bond			(UW) RBC Dain Rauscher		
		Multiple Capital Improvements, Public Works	Ins		(,		
		AD Nos 93-2, 93-3, 94-2 & 94-3 Series A					
		Refunding					

YEARLY FISCAL STATUS REPORT INFORMATION

A. FUND BALANCES	B. ISSUANCE FEE

	Principal Amt	Minimum Bond	Capitalized	Bond Reserve				
<u>Year</u>	Outstanding	Reserve	Interest	<u>Fund</u>	Issuance Cost			
11/12	\$26,415,000	\$2,322,585	\$0	\$2,322,585	\$0			
C. TEETER	R PLAN	D. INVESTMENT	D. INVESTMENT CONTRACT (Current Year Only)			E. PROFESSIONAL SERVICE FEE (Current Year Only)		
		Maturity	Commission	Interest		Service		
Teeter Plan	<u>Participant</u>	<u>Date</u>	<u>Amount</u>	<u>Earn</u>	Type of Service	Amount		
Y			\$0	\$0	City Government	\$6,323		
					County Government	\$3,663		
					Consultant	\$39,711		
					Disclosure	\$2,549		
					Trustee	\$3,140		

F. LOCAL OBLIGORS

			Purchase or	Loan Amount		Current Year	Delin	quency	
Type	<u>Issuer</u>	Date of Loan	Loan Amount	Outstanding	CDIAC Nbr	Admin Fees	Rate	Reported	Tax Type
Purchase	Brentwood		\$484,336.00		1995-1456	\$0.00			
Purchase	Brentwood		\$3,424,994.00		1995-1457	\$0.00			
Purchase	Brentwood		\$5,164,122.00		1995-1458				
Purchase	Brentwood		\$2,445,004.00		1995-1459	\$0.00			
Purchase	Brentwood		\$4,422,371.00		1996-1516	\$0.00			
Purchase	Brentwood		\$559,682.00		1996-1517	\$0.00			
Purchase	Brentwood		\$3,327,947.00		1996-1518	\$0.00			

2012 MARKS ROOS FISCAL STATUS REPORT

F. LOCAL OBLIGORS

			Purchase or	Loan Amount		Current Year	Delin	quency	
Type	<u>Issuer</u>	Date of Loan	Loan Amount	Outstanding	CDIAC Nbr	Admin Fees	Rate	Reported	Tax Type
Purchase	Brentwood		\$4,346,359.00		1997-1628	\$0.00			
Purchase	Brentwood		\$1,164,036.00		1997-1629	\$0.00			
Purchase	Brentwood		\$239,605.00		1997-1632	\$0.00			
Purchase	Brentwood		\$2,203,438.00		1999-0066	\$0.00			
Purchase	Brentwood		\$9,800,657.00		1999-0067	\$0.00			
Purchase	Brentwood		\$2,295,085.00		1999-0068	\$0.00			
Purchase	Brentwood		\$1,970,820.00		1999-0069	\$0.00			
Purchase	Brentwood Infrastructure Financing		\$700,000.00		2004-0198				
		Total	\$42,548,456.00	\$0.00					

2012 MARKS ROOS FISCAL STATUS REPORT

<u>Date</u>	Amount(s)	Issuing Entity, County, Type of Debt, Purpose	Rating(s) Enhancmt	Type of Sale	Role Participant	Maturity Date/ <u>Type</u>	<u>Interest</u>
02-12-2004	\$700,000	Brentwood Infrastructure Financing Authority Contra Costa CDIAC Number: 2004-0198 Revenue bond Multiple Capital Improvements, Public Works AD Nos 93-2, 93-3, 94-2 & 94-3 Sub Series B Refunding	NR	Neg	(BC) Orrick Herrington (TR) US Bank NA (UW) RBC Dain Rauscher	09-02-25 Comb	TIC: NIC:4.226

YEARLY FISCAL STATUS REPORT INFORMATION

A. FUND	BALANCES	
---------	----------	--

<u>Year</u> 11/12	Principal Amt Outstanding \$505,000	Minimum Bond Reserve \$54,045	Capitalized <u>Interest</u> \$0	Bond Reserve Fund \$54,052				
C. TEETER PLAN		D. INVESTMENT O	D. INVESTMENT CONTRACT (Current Year Only)					
<u>Teeter Plan Participant</u> Y		Maturity <u>Date</u> 9/2/2025	Commission <u>Amount</u> \$0	Interest Earn \$0				

B. ISSUANCE FEE

Issuance Cost \$0

E. PROFESSIONAL SERVICE FEE (Current Year Only)

	Service
Type of Service	Amount
City Government	\$125
County Government	\$73
Consultant	\$788
Disclosure	\$51
Trustee	\$62



<u>Date</u>	Amount(s)	Issuing Entity, County, Type of Debt, Purpose	Rating(s) Enhancmt	Type of <u>Sale</u>	f <u>Role Participant</u>	Maturity Date/ <u>Type</u>	<u>Interest</u>
12-18-1995	\$484,336	Brentwood Contra Costa CDIAC Number: 1995-1456 Special assessment bond Multiple Capital Improvements, Public Works AD No 94-2	NR	Neg	(BC) Orrick Herrington (TR) First Trust of CA (UW) Brentwood Infra FA	09-02-25 Comb	TIC: NIC:7.203

LOCAL OBLIGOR INFORMATION

A. FUND BALANCES		B. DELINQUENCY	C. TEETER PLAN
	Authority		

	Principal Amt	Minimum Bond	Capitalized	Bond Reserve	Reserve		
<u>Year</u>	Outstanding	Reserve	Interest	Fund	Fund (%)	Rate(%)	Teeter Plan Participant
11/12	\$341,933	\$0	\$0	\$0		3.91	Y

D. AUTHORITY

Issuing AuthorityCDIAC NbrPrincipal AmtBrentwood Infrastructure Financing Authority2014-1294\$74,400,000.00

LOCAL OBLIGOR INFORMATION

A. FUND BALANCES	B. DELINQUENCY	C. TEETER PLAN
	A41	

Authority Principal Amt Minimum Bond Capitalized Bond Reserve Reserve

	Principal Amt	Minimum Bond	Capitalized	Bond Reserve	Reserve		
<u>Year</u>	Outstanding	Reserve	<u>Interest</u>	Fund	Fund (%)	Rate(%)	Teeter Plan Participant
11/12	\$341,933	\$0	\$0	\$0		3.91	Y

D. AUTHORITY

<u>Issuing Authority</u>	CDIAC Nbr	Principal Amt
Brentwood Infrastructure Financing Authority	2004-0064	\$35,295,000.00

MISCELLANEOUS

Issue 2004-0064 will be removed from issue 1995-1456 on the 14/15 MKR Calendar after it's been published.



<u>Date</u>	Amount(s)	Issuing Entity, County, Type of Debt, Purpose	Rating(s) Enhancmt	Type of <u>Sale</u>	f <u>Role Participant</u>	Maturity Date/ <u>Type</u>	<u>Interest</u>
12-18-1995	\$3,424,994	Brentwood Contra Costa CDIAC Number: 1995-1457 Special assessment bond Multiple Capital Improvements, Public Works AD No 93-3	NR	Neg	(BC) Orrick Herrington (TR) First Trust of CA (UW) Brentwood Infra FA	09-02-25 Comb	TIC: NIC:7.203

LOCAL OBLIGOR INFORMATION

A. FUND BAL	ANCES					B. DELINOUENCY	C. TEETER PLAN	
					Authority			
	Principal Amt	Minimum Bond	Capitalized	Bond Reserve	Reserve			

	Principal Amt	Minimum Bond	Capitalized	Bond Reserve	Reserve		
<u>Year</u>	Outstanding	Reserve	<u>Interest</u>	Fund	Fund (%)	Rate(%)	Teeter Plan Participant
11/12	\$2,028,334	\$0	\$0	\$0		3.91	Y

D. AUTHORITY

<u>Issuing Authority</u>	CDIAC Nbr	Principal Amt
Brentwood Infrastructure Financing Authority	2014-1294	\$74,400,000.00

LOCAL OBLIGOR INFORMATION

A. FUND BALANCES						B. DELINQUENCY	C. TEETER PLAN	
	Principal Amt	Minimum Bond	Capitalized	Bond Reserve	Authority Reserve			
<u>Year</u>	Outstanding	Reserve	Interest	Fund	Fund (%)	Rate(%)	Teeter Plan Participant	
11/12	\$2,028,334	\$0	\$0	\$0		3 91	Y	

D. AUTHORITY

Issuing Authority	CDIAC Nbr	Principal Amt
Brentwood Infrastructure Financing Authority	2004-0064	\$35,295,000.00

MISCELLANEOUS

Issue 2004-0064 will be removed from issue 1995-1457 on the 14/15 MKR Calendar after it's been published.



<u>Date</u>	Amount(s)	Issuing Entity, County, Type of Debt, Purpose	Rating(s) Enhanemt	Type of <u>Sale</u>	Role Participant	Maturity Date/ <u>Type</u>	Interest
12-18-1995	\$5,164,122	Brentwood Contra Costa CDIAC Number: 1995-1458 Special assessment bond Multiple Capital Improvements, Public Works AD No 94-3	NR	Neg	(BC) Orrick Herrington (TR) First Trust of CA (UW) Brentwood Infra FA	09-02-25 Comb	TIC: NIC:7.203

LOCAL OBLIGOR INFORMATION

A. FUND BALANCES		B. DELINOUENCY	C. TEETER PLAN
	Authority		

	Principal Amt	Minimum Bond	Capitalized	Bond Reserve	Reserve		
Year	Outstanding	Reserve	Interest	Fund	Fund (%)	Rate(%)	Teeter Plan Participant
11/12	\$3,487,453	\$0	\$0	\$0		3 91	Y

D. AUTHORITY

Issuing Authority	CDIAC Nbr	Principal Amt
Brentwood Infrastructure Financing Authority	2014-1294	\$74,400,000.00

LOCAL OBLIGOR INFORMATION

A. FUND BALANCES	Anthonity	B. DELINQUENCY	C. TEETER PLAN
	Authority		

	Principal Amt	Minimum Bond	Capitalized	Bond Reserve	Reserve		
<u>Year</u>	Outstanding	Reserve	Interest	<u>Fund</u>	Fund (%)	Rate(%)	Teeter Plan Participant
11/12	\$3,487,453	\$0	\$0	\$0		3 91	Y

D. AUTHORITY

Issuing Authority	CDIAC Nbr	Principal Amt
Brentwood Infrastructure Financing Authority	2004-0064	\$35,295,000,00

MISCELLANEOUS

Issue 2004-0064 will be removed from issue 1995-1458 on the 14/15 MKR Calendar after it's been published.



<u>Date</u>	Amount(s)	Issuing Entity, County, Type of Debt, Purpose	Rating(s) Enhancmt	Type of <u>Sale</u>	f <u>Role Participant</u>	Maturity Date/ <u>Type</u>	<u>Interest</u>
12-18-1995	\$2,445,004	Brentwood Contra Costa CDIAC Number: 1995-1459 Special assessment bond Multiple Capital Improvements, Public Works AD No 93-2	NR	Neg	(BC) Orrick Herrington (TR) First Trust of CA (UW) Brentwood Infra FA	09-02-25 Comb	TIC: NIC:7.203

LOCAL OBLIGOR INFORMATION

A. FUND BA	LANCES					B. DELINOUENCY	C. TEETER PLAN	
					Authority			
	Principal Amt	Minimum Bond	Capitalized	Bond Reserve	Reserve			

	i i incipai Aint	Millimum Dona	Capitanzeu	Dona Reserve			
<u>Year</u>	Outstanding	Reserve	<u>Interest</u>	<u>Fund</u>	Fund (%)	Rate(%)	Teeter Plan Participant
11/12	\$1,699,668	\$0	\$0	\$0		3.91	Y

D. AUTHORITY

<u>Issuing Authority</u>	CDIAC Nbr	Principal Amt
Brentwood Infrastructure Financing Authority	2014-1294	\$74,400,000.00

LOCAL OBLIGOR INFORMATION

A. FUND BALA	NCES					B. DELINOUENCY	C. TEETER PLAN
					Authority		
1	Principal Amt	Minimum Bond	Capitalized	Bond Reserve	Reserve		

	Principal Amt	Minimum Bond	Capitalized	Bond Reserve	Kesei ve		
Year	Outstanding	Reserve	<u>Interest</u>	Fund	Fund (%)	Rate(%)	Teeter Plan Participant
11/12	\$1,699,668	\$0	\$0	\$0		3.91	Y

D. AUTHORITY

<u>Issuing Authority</u>	CDIAC Nbr	Principal Amt
Brentwood Infrastructure Financing Authority	2004-0064	\$35,295,000.00

MISCELLANEOUS

Issue 2004-0064 will be removed from issue 1995-1459 on the 14/15 MKR Calendar after it's been published.



<u>Date</u>	Amount(s)	Issuing Entity, County, Type of Debt, Purpose	Rating(s) Enhancmt	Type of Sale	f <u>Role Participant</u>	Maturity Date/ <u>Type</u>	<u>Interest</u>
10-18-1996	\$4,422,371	Brentwood Contra Costa CDIAC Number: 1996-1516 Special assessment bond Multiple Capital Improvements, Public Works AD No 93-3	NR	Neg	(BC) Orrick Herrington (FA) Kadie-Jensen Johnson (TR) First Trust of CA (UW) Brentwood Infra FA	09-02-26 Comb	TIC: NIC:6.62

LOCAL OBLIGOR INFORMATION

A. FUND BALANCES		B. DELINQUENCY	C. TEETER PLAN
	Authority	•	

	Principal Amt	Minimum Bond	Capitalized	Bond Reserve	Reserve		
<u>Year</u>	Outstanding	Reserve	<u>Interest</u>	Fund	Fund (%)	Rate(%)	Teeter Plan Participant
11/12	\$2,701,605	\$0	\$0	\$0		3.91	Y

D. AUTHORITY

Issuing AuthorityCDIAC NbrPrincipal AmtBrentwood Infrastructure Financing Authority2014-1294\$74,400,000.00

LOCAL OBLIGOR INFORMATION

A. FUND BALANCES	B. DELINQUENCY	C. TEETER PLAN

Authority
Principal Amt Minimum Bond Capitalized Bond Reserve Reserve
Vear Outstanding Reserve Interest Fund Fund (%) Rate(%)

D. AUTHORITY

Issuing AuthorityCDIAC NbrPrincipal AmtBrentwood Infrastructure Financing Authority2004-0064\$35,295,000.00

MISCELLANEOUS

Issue 2004-0064 will be removed from issue 1996-1516 on the 14/15 MKR Calendar after it's been published.



3.91

		Issuing Entity,	Rating(s)	Type of	f	Maturity Date/	
<u>Date</u>	Amount(s)	County, Type of Debt, Purpose	<u>Enhancmt</u>	<u>Sale</u>	Role Participant	Type	<u>Interest</u>
10-18-1996	\$559,682	Brentwood Contra Costa CDIAC Number: 1996-1517 Special assessment bond Multiple Capital Improvements, Public Works AD No 94-3	NR	Neg	(BC) Orrick Herrington (FA) Kadie-Jensen Johnson (TR) First Trust of CA (UW) Brentwood Infra FA	09-02-26 Comb	TIC: NIC:6.62

LOCAL OBLIGOR INFORMATION

A. FUND BALANCES		B. DELINQUENCY	C. TEETER PLAN
	Authority		
	_		

	Principal Amt	Minimum Bond	Capitalized	Bond Reserve	Kesei ve		
<u>Year</u>	Outstanding	Reserve	<u>Interest</u>	Fund	Fund (%)	Rate(%)	Teeter Plan Participant
11/12	\$296.815	\$0	\$0	\$0		3 01	V

D. AUTHORITY

<u>Issuing Authority</u>	CDIAC Nbr	Principal Amt
Brentwood Infrastructure Financing Authority	2014-1294	\$74,400,000.00

LOCAL OBLIGOR INFORMATION

A. FUND BALANCES						B. DELINQUENCY	C. TEETER PLAN	
	Principal Amt	Minimum Bond	Capitalized	Bond Reserve	Reserve			
<u>Year</u>	Outstanding	Reserve	<u>Interest</u>	Fund	Fund (%)	<u>Rate(%)</u>	Teeter Plan Participant	
11/12	\$296,815	\$0	\$0	\$0		3.91	Y	

D. AUTHORITY

<u>Issuing Authority</u>	CDIAC Nbr	Principal Amt
Brentwood Infrastructure Financing Authority	2004-0064	\$35,295,000.00

MISCELLANEOUS

Issue 2004-0064 will be removed from issue 1996-1517 on the 14/15 MKR Calendar after it's been published.



		Issuing Entity,	Rating(s)	Type of	f	Maturity Date/	
<u>Date</u>	Amount(s)	County, Type of Debt, Purpose	<u>Enhancmt</u>	Sale	Role Participant	Type	Interest
10-18-1996	\$3,327,947	Brentwood Contra Costa CDIAC Number: 1996-1518 Special assessment bond Multiple Capital Improvements, Public Works AD No 93-2	NR	Neg	(BC) Orrick Herrington (FA) Kadie-Jensen Johnson (TR) First Trust of CA (UW) Brentwood Infra FA	09-02-26 Comb	TIC: NIC:6.62

LOCAL OBLIGOR INFORMATION

A. FUND BALANCES		B. DELINQUENCY	C. TEETER PLAN
	Authority		

	Principal Amt	Minimum Bond	Capitalized	Bond Reserve	Reserve		
<u>Year</u>	Outstanding	Reserve	<u>Interest</u>	<u>Fund</u>	Fund (%)	Rate(%)	Teeter Plan Participant
11/12	\$2,286,180	\$0	\$0	\$0		3.91	Y

D. AUTHORITY

Issuing Authority	CDIAC Nbr	Principal Amt
Brentwood Infrastructure Financing Authority	2014-1294	\$74,400,000.00

LOCAL OBLIGOR INFORMATION

A. FUND BALANCES		B. DELINQUENCY	C. TEETER PLAN
	Authority	•	

	Principal Amt	Minimum Bond	Capitalized	Bond Reserve	Reserve		
<u>Year</u>	Outstanding	Reserve	Interest	Fund	Fund (%)	Rate(%)	Teeter Plan Participant
11/12	\$2,286,180	\$0	\$0	\$0		3.91	Y

D. AUTHORITY

<u>Issuing Authority</u>	CDIAC Nbr	Principal Amt
Brentwood Infrastructure Financing Authority	2004-0064	\$35,295,000.00

MISCELLANEOUS

Issue 2004-0064 will be removed from issue 1996-1518 on the 14/15 MKR Calendar after it's been published.



		Issuing Entity,	Rating(s)	Type of	f	Maturity Date/	
<u>Date</u>	Amount(s)	County, Type of Debt, Purpose	Enhancmt	Sale	Role Participant	Type	<u>Interest</u>
11-20-1997	\$4,346,359	Brentwood Contra Costa CDIAC Number: 1997-1628 Special assessment bond Multiple Capital Improvements, Public Works AD No 94-3	NR	Neg	(BC) Orrick Herrington (FA) Kadie-Jensen Johnson (TR) First Trust of CA (UW) Brentwood Infra FA	09-02-27 Comb	TIC: NIC:6.042

LOCAL OBLIGOR INFORMATION

A. FUND BALANCES		B. DELINQUENCY	C. TEETER PLAN
	Authority	•	

	Principal Amt	Minimum Bond	Capitalized	Bond Reserve	Reserve		
<u>Year</u>	Outstanding	Reserve	<u>Interest</u>	Fund	Fund (%)	Rate(%)	Teeter Plan Participant
11/12	\$3,099,905	\$0	\$0	\$0		2.01	v

D. AUTHORITY

Issuing Authority	CDIAC Nbr	Principal Amt
Brentwood Infrastructure Financing Authority	2014-1294	\$74,400,000.00

LOCAL OBLIGOR INFORMATION

A. FUND BALANCES		B. DELINQUENCY	C. TEETER PLAN
	Authority		

	Principal Amt	Minimum Bond	Capitalized	Bond Reserve	Reserve		
<u>Year</u>	Outstanding	Reserve	Interest	Fund	Fund (%)	Rate(%)	Teeter Plan Participant
11/12	\$3.099.905	\$0	\$0	\$0		3.01	Y

D. AUTHORITY

<u>Issuing Authority</u>	CDIAC Nbr	Principal Amt
Brentwood Infrastructure Financing Authority	2004-0064	\$35,295,000.00

MISCELLANEOUS

Issue 2004-0064 will be removed from issue 1997-1628 on the 14/15 MKR Calendar after it's been published.



		Issuing Entity,	Rating(s)	Type of	f	Maturity Date/	
<u>Date</u>	Amount(s)	County, Type of Debt, Purpose	Enhancmt	Sale	Role Participant	Type	<u>Interest</u>
11-20-1997	\$1,164,036	Brentwood Contra Costa CDIAC Number: 1997-1629 Special assessment bond Multiple Capital Improvements, Public Works AD No 93-3	NR	Neg	(BC) Orrick Herrington (FA) Kadie-Jensen Johnson (TR) First Trust of CA (UW) Brentwood Infra FA	09-02-27 Comb	TIC: NIC:6.042

LOCAL OBLIGOR INFORMATION

A. FUND BALANCES	В	B. DELINQUENCY	C. TEETER PLAN
	Authority	•	

	Principal Amt	Minimum Bond	Capitalized	Bond Reserve	Reserve		
<u>Year</u>	Outstanding	Reserve	<u>Interest</u>	Fund	Fund (%)	Rate(%)	Teeter Plan Participant
11/12	\$708 964	\$0	\$0	\$0		2.01	V

D. AUTHORITY

Issuing Authority	CDIAC Nbr	Principal Amt
Brentwood Infrastructure Financing Authority	2014-1294	\$74,400,000.00

LOCAL OBLIGOR INFORMATION

A. FUND BALANCES	B. DELINQUENCY	C. TEETER PLAN
	A41	

				Authority
Principal Amt	Minimum Bond	Capitalized	Bond Reserve	Reserve

Year	Outstanding	Reserve	Interest	Fund	Fund (%)	<u>Rate(%)</u>	Teeter Plan Participant
11/12	\$708,964	\$0	\$0	\$0		3.91	Y

D. AUTHORITY

<u>Issuing Authority</u>	CDIAC Nbr	Principal Amt
Brentwood Infrastructure Financing Authority	2004-0064	\$35,295,000.00

MISCELLANEOUS

Issue 2004-0064 will be removed from issue 1997-1629 on the 14/15 MKR Calendar after it's been published.



		Issuing Entity,	Rating(s)	Type of	f	Maturity Date/	
<u>Date</u>	Amount(s)	County, Type of Debt, Purpose	Enhancmt	<u>Sale</u>	Role Participant	<u>Type</u>	Interest
11-20-1997	\$239,605	Brentwood Contra Costa CDIAC Number: 1997-1632 Special assessment bond Water Supply, Storage, Distribution AD No 93-2	NR	Neg	(BC) Orrick Herrington (FA) Kadie-Jensen Johnson (TR) First Trust of CA (UW) Brentwood Infra FA	09-02-27 Comb	TIC: NIC:6.042

LOCAL OBLIGOR INFORMATION

A. FUND BALANCES		B. DELINQUENCY	C. TEETER PLAN
	Authority	•	

	Principal Amt	Minimum Bond	Capitalized	Bond Reserve	Reserve		
<u>Year</u>	Outstanding	Reserve	Interest	Fund	Fund (%)	Rate(%)	Teeter Plan Participant
11/12	\$163.435	\$0	\$0	\$0		3 01	Y

D. AUTHORITY

Issuing Authority	CDIAC Nbr	Principal Amt
Brentwood Infrastructure Financing Authority	2014-1294	\$74,400,000.00

LOCAL OBLIGOR INFORMATION

A. FUND BALANCES	B. DELINQUENO	CY C. TEETER PLAN
	A 41	

	Principal Amt	Minimum Bond	Capitalized	Bond Reserve	Reserve		
<u>Year</u>	Outstanding	Reserve	Interest	Fund	Fund (%)	Rate(%)	Teeter Plan Participant
11/12	\$163,435	\$0	\$0	\$0		3.91	Y

D. AUTHORITY

<u>Issuing Authority</u>	CDIAC Nbr	Principal Amt
Brentwood Infrastructure Financing Authority	2004-0064	\$35,295,000.00

MISCELLANEOUS

Issue 2004-0064 will be removed from issue 1997-1632 on the 14/15 MKR Calendar after it's been published.



<u>Date</u>	Amount(s)	Issuing Entity, County, Type of Debt, Purpose	Rating(s) <u>Enhancmt</u>	Type of <u>Sale</u>	f <u>Role Participant</u>	Maturity Date/ <u>Type</u>	<u>Interest</u>
01-29-1999	\$2,203,438	Brentwood Contra Costa CDIAC Number: 1999-0066 Special assessment bond Multiple Capital Improvements, Public Works AD No 93-2	NR	Neg	(BC) Orrick Herrington (TR) US Bank Corp Trust (UW) Brentwood Infra FA	09-02-29 Comb	TIC: NIC:5.578

LOCAL OBLIGOR INFORMATION

A. FUND BAI						B. DELINQUENCY	C. TEETER PLAN	
					Authority	•		
	Principal Amt	Minimum Bond	Capitalized	Bond Reserve	Reserve			

	i i incipai i inc	William Dona	Capitalizea	Dona Reserv			
<u>Year</u>	Outstanding	Reserve	<u>Interest</u>	Fund	Fund (%)	Rate(%)	Teeter Plan Participant
11/12	\$1.572.679	\$0	\$0	\$0		3 01	V

D. AUTHORITY

<u>Issuing Authority</u>	CDIAC Nbr	Principal Amt
Brentwood Infrastructure Financing Authority	2014-1294	\$74,400,000.00

LOCAL OBLIGOR INFORMATION

A. FUND BALANCES						B. DELINQUENCY	C. TEETER PLAN
	Principal Amt	Minimum Bond	Capitalized	Bond Reserve	Reserve		
<u>Year</u>	Outstanding	Reserve	<u>Interest</u>	Fund	Fund (%)	Rate(%)	Teeter Plan Participant
11/12	\$1,572,679	\$0	\$0	\$0		3.91	Y

D. AUTHORITY

Issuing Authority	CDIAC Nbr	Principal Amt
Brentwood Infrastructure Financing Authority	2004-0064	\$35,295,000.00

MISCELLANEOUS

Issue 2004-0064 will be removed from issue 1999-0066 on the 14/15 MKR Calendar after it's been published.



<u>Date</u>	Amount(s)	Issuing Entity, County, Type of Debt, Purpose	Rating(s) Enhancmt	Type of <u>Sale</u>	f <u>Role Participant</u>	Maturity Date/ <u>Type</u>	Interest
01-29-1999	\$9,800,657	Brentwood Contra Costa CDIAC Number: 1999-0067 Special assessment bond Multiple Capital Improvements, Public Works AD No 93-3	NR	Neg	(BC) Orrick Herrington (TR) US Bank Corp Trust (UW) Brentwood Infra FA	09-02-29 Comb	TIC: NIC:5.578

LOCAL OBLIGOR INFORMATION

A. FUND BALANCES		B. DELINQUENCY	C. TEETER PLAN
	Authority	•	

	Principal Amt	Minimum Bond	Capitalized	Bond Reserve	Reserve		
<u>Year</u>	Outstanding	Reserve	Interest	Fund	Fund (%)	Rate(%)	Teeter Plan Participant
11/12	\$6.245.287	\$0	\$0	\$0		2.01	V

D. AUTHORITY

Issuing Authority	CDIAC Nbr	Principal Amt
Brentwood Infrastructure Financing Authority	2014-1294	\$74,400,000.00

LOCAL OBLIGOR INFORMATION

A. FUND BALANCES	LINQUENCY	C. TEETER PLAN

	Principal Amt	Minimum Bond	Capitalized	Bond Reserve	Authority Reserve		
<u>Year</u>	Outstanding	Reserve	Interest	Fund	Fund (%)	Rate(%)	Teeter Plan Participant
11/12	\$6,245,287	\$0	\$0	\$0		3.91	Y

D. AUTHORITY

<u>Issuing Authority</u>	CDIAC Nbr	Principal Amt
Brentwood Infrastructure Financing Authority	2004-0064	\$35,295,000.00

MISCELLANEOUS

Issue 2004-0064 will be removed from issue 1999-0067 on the 14/15 MKR Calendar after it's been published.



<u>Date</u>	Amount(s)	Issuing Entity, County, Type of Debt, Purpose	Rating(s) Enhancmt	Type of Sale	f <u>Role Participant</u>	Maturity Date/ <u>Type</u>	<u>Interest</u>
01-29-1999	\$2,295,085	Brentwood Contra Costa CDIAC Number: 1999-0068 Special assessment bond Multiple Capital Improvements, Public Works AD No 94-2	NR	Neg	(BC) Orrick Herrington (TR) US Bank Corp Trust (UW) Brentwood Infra FA	09-02-29 Comb	TIC: NIC:5.578

LOCAL OBLIGOR INFORMATION

A. FUND BALANCES		B. DELINQUENCY	C. TEETER PLAN
	Authority		

	Principal Amt	Minimum Bond	Capitalized	Bond Reserve	Kesei ve		
<u>Year</u>	Outstanding	Reserve	Interest	Fund	Fund (%)	Rate(%)	Teeter Plan Participant
11/12	\$1.767.197	\$0	\$0	\$0		3 01	Y

D. AUTHORITY

Issuing Authority	CDIAC Nbr	Principal Amt
Brentwood Infrastructure Financing Authority	2014-1294	\$74,400,000.00

LOCAL OBLIGOR INFORMATION

A. FUND BALANCES						B. DELINQUENCY	C. TEETER PLAN
	Principal Amt	Minimum Bond	Capitalized	Bond Reserve	Authority Reserve		
<u>Year</u>	Outstanding	Reserve	<u>Interest</u>	Fund	Fund (%)	<u>Rate(%)</u>	Teeter Plan Participant
11/12	\$1,767,197	\$0	\$0	\$0		3.91	Y

D. AUTHORITY

Issuing Authority	CDIAC Nbr	Principal Amt
Brentwood Infrastructure Financing Authority	2004-0064	\$35,295,000.00

MISCELLANEOUS

Issue 2004-0064 will be removed from issue 1999-0068 on the 14/15 MKR Calendar after it's been published.



<u>Date</u>	Amount(s)	Issuing Entity, County, Type of Debt, Purpose	Rating(s) Enhancmt	Type of <u>Sale</u>	f <u>Role Participant</u>	Maturity Date/ <u>Type</u>	<u>Interest</u>
01-29-1999	\$1,970,820	Brentwood Contra Costa CDIAC Number: 1999-0069 Special assessment bond Multiple Capital Improvements, Public Works AD No 94-3	NR	Neg	(BC) Orrick Herrington (TR) US Bank Corp Trust (UW) Brentwood Infra FA	09-02-29 Comb	TIC: NIC:5.578

LOCAL OBLIGOR INFORMATION

A. FUND BALANCES						B. DELINQUENCY	C. TEETER PLAN	
	Principal Amt	Minimum Bond	Capitalized	Bond Reserve	Authority Reserve			
<u>Year</u>	Outstanding	Reserve	Interest	Fund	Fund (%)	<u>Rate(%)</u>	Teeter Plan Participant	
11/12	\$1,489,533	\$0	\$0	\$0		3.91	Y	

D. AUTHORITY

Issuing Authority	CDIAC Nbr	Principal Amt
Brentwood Infrastructure Financing Authority	2014-1294	\$74,400,000.00

LOCAL OBLIGOR INFORMATION

A. FUND BALANCES						B. DELINQUENCY	C. TEETER PLAN	
	Principal Amt	Minimum Bond	Capitalized	Bond Reserve	Reserve			
<u>Year</u>	Outstanding	Reserve	<u>Interest</u>	Fund	Fund (%)	Rate(%)	Teeter Plan Participant	
11/12	\$1,489,533	\$0	\$0	\$0		3.91	Y	

D. AUTHORITY

<u>Issuing Authority</u>	CDIAC Nbr	Principal Amt
Brentwood Infrastructure Financing Authority	2004-0064	\$35,295,000.00

MISCELLANEOUS

Issue 2004-0064 will be removed from issue 1999-0069 on the 14/15 MKR Calendar after it's been published.

2012 MARKS ROOS FISCAL STATUS REPORT

B. ISSUANCE FEE

Consultant

Disclosure

\$7,953

\$2,600

<u>Date</u>	Amount(s)	Issuing Entity, County, Type of Debt, Purpose	Rating(s) Enhancmt	Type of <u>Sale</u>	Role Participant	Maturity Date/ <u>Type</u>	<u>Interest</u>
11-19-2004	\$12,450,000	Brentwood Infrastructure Financing Authority Contra Costa CDIAC Number: 2004-1790 Revenue bond Multiple Capital Improvements, Public Works Series C Refunding	S:AAA/A- Ins	Neg	(BC) Orrick Herrington (EN) FSA (TR) US Bank NA (UW) RBC Dain Rauscher	09-02-30 Comb	TIC: NIC:4.614

YEARLY FISCAL STATUS REPORT INFORMATION

	Principal Amt	Minimum Bond	Capitalized	Bond Reserve		
<u>Year</u>	Outstanding	Reserve	<u>Interest</u>	<u>Fund</u>	Issuance Cost	
11/12	\$10,000,000	\$823,775	\$0	\$823,775	\$0	
C. TEETER I	PLAN	D. INVESTMENT	CONTRACT (Current	Year Only)	E. PROFESSIONAL S	ERVICE FEE (Current Year Only)
		Maturity	Commission	Interest		Service
Teeter Plan P	articipant	<u>Date</u>	<u>Amount</u>	<u>Earn</u>	Type of Service	<u>Amount</u>
Y		9/2/2030	\$0	\$0	City Government	\$4,067
					County Government	\$1,085
					Trustee	\$3,325

F. LOCAL OBLIGORS

A. FUND BALANCES

			Purchase or	Loan Amount		Current Year	ear Delinquency		
Type	<u>Issuer</u>	Date of Loan	Loan Amount	Outstanding	CDIAC Nbr	Admin Fees	Rate	Reported	Tax Type
Purchase	Brentwood		\$12,740,000.00		2000-1758	\$0.00			
		Total	\$12,740,000.00	\$0.00					

2012 MARKS ROOS FISCAL STATUS REPORT

<u>Date</u>	Amount(s)	Issuing Entity, County, Type of Debt, Purpose	Rating(s) Enhancmt	Type of Sale	Role Participant	Maturity Date/ <u>Type</u>	<u>Interest</u>
11-30-2000	\$12,740,000	Brentwood Contra Costa CDIAC Number: 2000-1758 Special assessment bond Multiple Capital Improvements, Public Works AD No 2000-1 Refunding	NR	Neg	(BC) Orrick Herrington (TR) US Bank Corp Trust (UW) Brentwood Infra FA	09-02-30 Comb	TIC: NIC:6.493

LOCAL OBLIGOR INFORMATION

A. FUND BALANCES					Authority	B. DELINQUENCY	C. TEETER PLAN				
<u>Year</u> 11/12	Principal Amt Outstanding \$10,329,268	Minimum Bond Reserve \$0	Capitalized <u>Interest</u> \$0	Bond Reserve Fund \$0	Reserve Fund (%)	<u>Rate(%)</u> 4.88	<u>Teeter Plan Participant</u> Y				
D. AUTHOR	D. AUTHORITY										
<u>Issuing Authority</u>					CDIAC Nbr Principal Amt						
Brentwood Infrastructure Financing Authority			2014-1294	2014-1294 \$74,400,000.00							
LOCAL OBLI	GOR INFORMATION										
A. FUND BALANCES			Authority		B. DELINQUENCY	C. TEETER PLAN					
<u>Year</u> 11/12	Principal Amt Outstanding \$10,329,268	Minimum Bond <u>Reserve</u> \$0	Capitalized <u>Interest</u> \$0	Bond Reserve Fund \$0	Reserve Fund (%)	<u>Rate(%)</u> 4.88	<u>Teeter Plan Participant</u> Y				

D. AUTHORITY

<u>Issuing Authority</u>	CDIAC Nbr	Principal Amt
Brentwood Infrastructure Financing Authority	2004-1790	\$12,450,000.00

2012 MARKS ROOS FISCAL STATUS REPORT

MISCELLANEOUS

Issue 2004-1790 will be removed from issue 2000-1758 on the 14/15 MKR Calendar after it's been published.

2012 MARKS ROOS FISCAL STATUS REPORT

<u>Date</u>	Amount(s)	Issuing Entity, County, Type of Debt, Purpose	Rating(s) <u>Enhancmt</u>	Type of <u>Sale</u>	Role Participant	Maturity Date/ <u>Type</u>	<u>Interest</u>
06-16-2005	\$16,565,000	Brentwood Infrastructure Financing Authority Contra Costa CDIAC Number: 2005-0655 Revenue bond Multiple Capital Improvements, Public Works AD No 2002-1 Ser A & Sub Ser B Refunding	S:AAA F:AAA Ins	Neg	(BC) Orrick Herrington (EN) FSA (TR) US Bank NA (UW) RBC Dain Rauscher	09-02-32 Comb	TIC: NIC:4.539

YEARLY FISCAL STATUS REPORT INFORMATION

<u>Year</u> 11/12	Principal Amt Outstanding \$13,777,000	Minimum Bond <u>Reserve</u> \$1,056,083	Capitalized <u>Interest</u> \$0	Bond Reserve <u>Fund</u> \$1,056,823	<u>Issuance Cost</u> \$0	
C. TEETER PLAN		D. INVESTMENT	D. INVESTMENT CONTRACT (Current Yea		at Year Only) E. PROFESSIONAL SERVICE	
		Maturity	Commission	Interest		Service
Teeter Plan	Participant	<u>Date</u>	<u>Amount</u>	<u>Earn</u>	Type of Service	<u>Amount</u>
Y		9/2/2032	NR	NR	City Government	\$9,561

Type of ServiceAmountCity Government\$9,561County Government\$1,015Consultant\$7,373Trustee\$3,300Disclosure\$2,600

B. ISSUANCE FEE

F. LOCAL OBLIGORS

A. FUND BALANCES

			Purchase or	Loan Amount		Current Year	r Delinquency		
Type	<u>Issuer</u>	Date of Loan	Loan Amount	Outstanding	CDIAC Nbr	Admin Fees	Rate	Reported	Tax Type
Purchase	Brentwood		\$16,585,000.00		2002-1505	\$0.00			
		Total	\$16,585,000.00	\$0.00					



<u>Date</u>	Amount(s)	Issuing Entity, County, Type of Debt, Purpose	Rating(s) Enhancmt	Type of	f <u>Role Participant</u>	Maturity Date/ <u>Type</u>	<u>Interest</u>
08-22-2002	\$16,585,000	Brentwood Contra Costa CDIAC Number: 2002-1505 Special assessment bond Multiple Capital Improvements, Public Works AD No 2002-1	NR	Neg	(BC) Orrick Herrington (PU) Brentwood Infra FA (TR) US Bank NA	09-02-32 Comb	TIC: NIC:6.092

LOCAL OBLIGOR INFORMATION

A. FUND BALANCES		B. DELINQUENCY	C. TEETER PLAN
	Authority		

	Principal Amt	Minimum Bond	Capitalized	Bond Reserve	Reserve		
Year	Outstanding	Reserve	Interest	Fund	Fund (%)	Rate(%)	Teeter Plan Participant
11/12	\$13,930,000	\$0	\$0	\$0		3.02	Y

D. AUTHORITY

Issuing AuthorityCDIAC NbrPrincipal AmtBrentwood Infrastructure Financing Authority2005-0655\$16,565,000.00

2012 MARKS ROOS FISCAL STATUS REPORT

<u>Date</u>	Amount(s)	Issuing Entity, <u>County, Type of Debt, Purpose</u>	Rating(s) <u>Enhancmt</u>	Type of <u>Sale</u>	f <u>Role Participant</u>	Maturity Date/ <u>Type</u>	<u>Interest</u>
08-03-2005	\$40,145,000	Brentwood Infrastructure Financing Authority Contra Costa CDIAC Number: 2005-1363 Revenue bond Multiple Capital Improvements, Public Works AD No 2005-1 CIFP	NR	Neg	(BC) Orrick Herrington (TR) US Bank NA (UW) RBC Dain Rauscher	09-02-35 Comb	TIC: NIC:5.06

YEARLY FISCAL STATUS REPORT INFORMATION

A. FUND BALANCES	B. ISSUANCE FEE
------------------	-----------------

<u>Year</u> 11/12	Principal Amt Outstanding \$35,855,000	Minimum Bond <u>Reserve</u> \$2,600,771	Capitalized <u>Interest</u> \$0	Bond Reserve <u>Fund</u> \$2,617,426	<u>Issuance Cost</u> \$0	
C. TEETER	PLAN	D. INVESTMENT C	ONTRACT (Current Year	Only)	E. PROFESSIONAL S	ERVICE FEE (Current Year Only)
		Maturity	Commission	Interest		Service
Teeter Plan P	articipant	<u>Date</u>	<u>Amount</u>	<u>Earn</u>	Type of Service	<u>Amount</u>
Y		9/2/2035	NR	NR	Consultant	\$7,783
					Disclosure	\$2,600
					Trustee	\$3,300
					County Government	\$1,064
					City Government	\$116,205

			Purchase or	Loan Amount		Current Year	Delir	quency	
Type	<u>Issuer</u>	Date of Loan	Loan Amount	Outstanding	CDIAC Nbr	Admin Fees	Rate	Reported	Tax Type
Purchase	Brentwood		\$40,145,000.00		2005-1364	\$0.00			
		Total	\$40,145,000.00	\$0.00					



<u>Date</u>	Amount(s)	Issuing Entity, <u>County, Type of Debt, Purpose</u>	Rating(s) <u>Enhancmt</u>	Type of Sale	f <u>Role Participant</u>	Maturity Date/ <u>Type</u>	<u>Interest</u>
08-03-2005	\$40,145,000	Brentwood Contra Costa CDIAC Number: 2005-1364 Special assessment bond Multiple Capital Improvements, Public Works AD No 2005-1	NR	Neg	(BC) Orrick Herrington (TR) US Bank NA (UW) Brentwood Infra FA	09-02-35 Comb	TIC: NIC:5.06

LOCAL OBLIGOR INFORMATION

A. FUND BALANCES		B. DELINQUENCY	C. TEETER PLAN
	Authority	•	

	Principal Amt	Minimum Bond	Capitalized	Bond Reserve	Reserve		
<u>Year</u>	Outstanding	Reserve	<u>Interest</u>	Fund	Fund (%)	Rate(%)	Teeter Plan Participant
11/12	\$35,855,000	\$0	\$0	\$0		1.32	Y

D. AUTHORITY

Issuing AuthorityCDIAC NbrPrincipal AmtBrentwood Infrastructure Financing Authority2014-1294\$74,400,000.00

LOCAL OBLIGOR INFORMATION

A. FUND BALANCES	B. DELINQUENCY	C. TEETER PLAN

Authority Reserve

Reserve **Principal Amt Minimum Bond** Capitalized **Bond Reserve** Outstanding <u>Interest</u> <u>Year</u> Reserve **Fund** Fund (%) Rate(%) **Teeter Plan Participant** 11/12 \$35,855,000 \$0 \$0 \$0 Y 1.32

D. AUTHORITY

Issuing AuthorityCDIAC NbrPrincipal AmtBrentwood Infrastructure Financing Authority2005-1363\$40,145,000.00

MISCELLANEOUS

Issue 2005-1363 will be removed from issue 2005-1364 on the 14/15 MKR Calendar after it's been published.

2012 MARKS ROOS FISCAL STATUS REPORT

<u>Date</u>	Amount(s)	Issuing Entity, County, Type of Debt, Purpose	Rating(s) Enhancmt	Type of <u>Sale</u>	Role Participant	Maturity Date/ <u>Type</u>	<u>Interest</u>
07-26-2006	\$17,195,000	Brentwood Infrastructure Financing Authority Contra Costa CDIAC Number: 2006-0878 Revenue bond Multiple Capital Improvements, Public Works CIFP AD No 2006-1	NR	Neg	(BC) Orrick Herrington (TR) US Bank NA (UW) RBC Capital Mkts LLC	09-02-36 Comb	TIC: NIC:5.215

YEARLY FISCAL STATUS REPORT INFORMATION

A. FUND BALANCES	B. ISSUANCE FEE
------------------	-----------------

<u>Year</u> 11/12	Principal Amt Outstanding \$15,400,000	Minimum Bond <u>Reserve</u> \$1,102,705	Capitalized <u>Interest</u> \$0	Bond Reserve <u>Fund</u> \$1,105,894	<u>Issuance Cost</u> \$0	
C. TEETER PLAN		D. INVESTMENT C	D. INVESTMENT CONTRACT (Current Year Only)			ERVICE FEE (Current Year Only)
		Maturity	Commission	Interest		Service
Teeter Plan P	articipant	<u>Date</u>	<u>Amount</u>	<u>Earn</u>	Type of Service	<u>Amount</u>
Y		9/2/2036	NR	NR	Consultant	\$5,181
					Disclosure	\$2,600
					Trustee	\$3,300
					County Government	\$752
					City Government	\$43,668

			Purchase or	Loan Amount		Current Year	Delin	quency	
Type	<u>Issuer</u>	Date of Loan	Loan Amount	Outstanding	CDIAC Nbr	Admin Fees	Rate	Reported	Tax Type
Purchase	Brentwood		\$17,195,000.00		2006-0877	\$0.00			
		Total	\$17,195,000.00	\$0.00					



<u>Date</u>	Amount(s)	Issuing Entity, County, Type of Debt, Purpose	Rating(s) Enhancmt	Type of <u>Sale</u>	Role Participant	Maturity Date/ <u>Type</u>	Interest
07-26-2006	\$17,195,000	Brentwood Contra Costa CDIAC Number: 2006-0877 Special assessment bond Multiple Capital Improvements, Public Works AD No 2006-1	NR	Neg	(BC) Orrick Herrington (TR) US Bank NA (UW) Brentwood Infra FA	09-02-36 Comb	TIC: NIC:5.215

LOCAL OBLIGOR INFORMATION

A. FUND BALANCES		B. DELINQUENCY	C. TEETER PLAN
	Authority		

Reserve **Principal Amt** Minimum Bond Capitalized **Bond Reserve** Outstanding <u>Year</u> Reserve **Interest Fund** Fund (%) Rate(%) **Teeter Plan Participant** \$0 \$0 11/12 \$15,400,000 0.36

D. AUTHORITY

Issuing AuthorityCDIAC NbrPrincipal AmtBrentwood Infrastructure Financing Authority2014-1294\$74,400,000.00

LOCAL OBLIGOR INFORMATION

A. FUND BALANCES

B. DELINQUENCY

C. TEETER PLAN

Authority

Reserve **Principal Amt** Minimum Bond Capitalized **Bond Reserve** Year **Outstanding** Reserve **Interest Fund** Fund (%) Rate(%) **Teeter Plan Participant** 11/12 \$15,400,000 \$0 \$0 \$0 Y 0.36

D. AUTHORITY

Issuing AuthorityCDIAC NbrPrincipal AmtBrentwood Infrastructure Financing Authority2006-0878\$17,195,000.00

MISCELLANEOUS

Issue 2006-0878 will be removed from issue 2006-0877 on the 14/15 MKR Calendar after it's been published.

2012 MARKS ROOS FISCAL STATUS REPORT

Consultant

Disclosure

\$14,368 \$2,092

<u>Date</u>	Amount(s)	Issuing Entity, County, Type of Debt, Purpose	Rating(s) <u>Enhancmt</u>	Type of <u>Sale</u>	Role Participant	Maturity Date/ <u>Type</u>	<u>Interest</u>
12-19-2006	\$28,800,000	Brentwood Infrastructure Financing Authority Contra Costa CDIAC Number: 2007-0026 Revenue bond Multiple Capital Improvements, Public Works AD Nos 2003-1 & 2004-1 Ser A Refunding	S:AAA M:Aaa Ins	Neg	(BC) Orrick Herrington (EN) Ambac (TR) US Bank NA (UW) RBC Capital Mkts LLC	09-02-34 Comb	TIC: NIC:4.399

YEARLY FISCAL STATUS REPORT INFORMATION

A. FUND BALANCES	B. ISSUANCE FEE

	Principal Amt	Minimum Bond	Capitalized	Bond Reserve		
<u>Year</u>	Outstanding	Reserve	<u>Interest</u>	<u>Fund</u>	Issuance Cost	
11/12	\$26,180,000	\$1,905,000	\$0	\$1,905,000	\$0	
C. TEETER P	PLAN	D. INVESTMENT	CONTRACT (Current Y	Year Only)	E. PROFESSIONAL S	ERVICE FEE (Current Year Only)
		Maturity	Commission	Interest		Service
Teeter Plan Pa	articipant	<u>Date</u>	<u>Amount</u>	<u>Earn</u>	Type of Service	<u>Amount</u>
Y		9/2/2034	NR	NR	City Government	\$23,644
					County Government	\$1,935
					Trustee	\$2,712

			Purchase or	Loan Amount		Current Year	Delin	quency	
<u>Type</u>	<u>Issuer</u>	Date of Loan	Loan Amount	Outstanding	CDIAC Nbr	Admin Fees	Rate	Reported	Tax Type
Purchase	Brentwood		\$17,335,000.00		2003-1334	\$0.00			
Purchase	Brentwood		\$21,915,000.00		2004-1274	\$0.00			
Purchase	Brentwood Infrastructure Financing		\$6,950,000.00		2007-0038				
		Total	\$46,200,000.00	\$0.00					

2012 MARKS ROOS FISCAL STATUS REPORT

<u>Date</u>	Amount(s)	Issuing Entity, County, Type of Debt, Purpose	Rating(s) Enhancmt	Type of Sale	Role Participant	Maturity Date/ <u>Type</u>	Interest
12-19-2006	\$6,950,000	Brentwood Infrastructure Financing Authority Contra Costa CDIAC Number: 2007-0038 Revenue bond Multiple Capital Improvements, Public Works AD Nos 2003-1 & 2004-1 Sub Ser B Refunding	NR	Neg	(BC) Orrick Herrington (TR) US Bank NA (UW) RBC Capital Mkts LLC	09-02-34 Comb	TIC: NIC:4.399

YEARLY FISCAL STATUS REPORT INFORMATION

A.	FU	UND	BAL	ıA	NCES	
----	----	-----	-----	----	------	--

<u>Year</u> 11/12	Principal Amt Outstanding \$6,365,000	Minimum Bond <u>Reserve</u> \$472,000	Capitalized <u>Interest</u> \$0	Bond Reserve Fund \$472,062			
C. TEETER PLAN		D. INVESTMENT CONTRACT (Current Year Only)					
		Maturity	Commission	Interest			
Teeter Plan Par	rticipant	Date	Amount	Earn			
Y		9/2/2034	\$0	\$0			

B. ISSUANCE FEE

Issuance Cost \$0

E. PROFESSIONAL SERVICE FEE (Current Year Only)

	Service
Type of Service	Amount
City Government	\$5,749
County Government	\$471
Trustee	\$659
Consultant	\$3,493
Disclosure	\$509

2012 MARKS ROOS FISCAL STATUS REPORT

<u>Date</u>	Amount(s)	Issuing Entity, County, Type of Debt, Purpose	Rating(s) Enhancmt	Type of <u>Sale</u>	f <u>Role Participant</u>	Maturity Date/ <u>Type</u>	<u>Interest</u>
08-01-2003	\$17,335,000	Brentwood Contra Costa CDIAC Number: 2003-1334 Special assessment bond Multiple Capital Improvements, Public Works AD No 2003-1	NR	Neg	(BC) Orrick Herrington (TR) US Bank NA (UW) Brentwood Infra FA	09-02-33 Serial	TIC: NIC:6.374

LOCAL OBLIGOR INFORMATION

A. FUND BALANCES		B. DELINQUENCY	C. TEETER PLAN
	Authority		

	Principal Amt	Minimum Bond	Capitalized	Bond Reserve	Reserve		
<u>Year</u>	Outstanding	Reserve	Interest	Fund	Fund (%)	Rate(%)	Teeter Plan Participant
11/12	\$14,555,000	\$0	\$0	\$0		3.02	Y

D. AUTHORITY

Issuing Authority	CDIAC Nbr	Principal Amt
Brentwood Infrastructure Financing Authority	2007-0026	\$28,800,000.00

2012 MARKS ROOS FISCAL STATUS REPORT

<u>Date</u>	Amount(s)	Issuing Entity, County, Type of Debt, Purpose	Rating(s) Enhancmt	Type of <u>Sale</u>	Role Participant	Maturity Date/ <u>Type</u>	<u>Interest</u>
08-05-2004	\$21,915,000	Brentwood Contra Costa CDIAC Number: 2004-1274 Special assessment bond Multiple Capital Improvements, Public Works AD No 2004-1 Refunding	NR	Neg	(BC) Orrick Herrington (TR) US Bank NA (UW) Brentwood Infra FA	09-02-34 Comb	TIC: NIC:5.898

LOCAL OBLIGOR INFORMATION

A. FUND B	ALANCES					B. DELINOUENCY	C. TEETER PLAN
11/1 01/12 2	12111(026				Authority	2,2221,4621,61	OV IZZIZIVI ZIZIV
	Principal Amt	Minimum Bond	Capitalized	Bond Reserve	Reserve		
<u>Year</u>	Outstanding	Reserve	Interest	Fund	Fund (%)	Rate(%)	Teeter Plan Participant

Reserve \$0 Interest \$0 11/12 \$19,325,000 \$0 2.54

D. AUTHORITY

Issuing Authority CDIAC Nbr Principal Amt Brentwood Infrastructure Financing Authority 2007-0026 \$28,800,000.00

2012 MARKS ROOS FISCAL STATUS REPORT

		Issuing Entity,	Rating(s)	Type of	•	Maturity Date/	
<u>Date</u>	Amount(s)	County, Type of Debt, Purpose	Enhancmt	<u>Sale</u>	Role Participant	<u>Type</u>	Interest
10-16-2009	\$43,945,000	Brentwood Infrastructure Financing Authority Contra Costa CDIAC Number: 2009-1294 Public lease revenue bond Public Building Sr Activity, Civic, Community Ctrs, Library Imp & CFD Nos 3, 4 & 5 Ser B Build America Bonds Federally Taxable	S:AA-	Neg	(BC) Orrick Herrington (FA) Del Rio Advisors (TR) US Bank NA (UW) RBC Capital Mkts LLC	10-01-39 Comb	TIC: NIC:4.856

YEARLY FISCAL STATUS REPORT INFORMATION

B. ISSUANCE FEE A. FUND BALANCES

Principal Amt Minimum Bond Capitalized **Bond Reserve** <u>Year</u> 11/12 **Issuance Cost** Outstanding Reserve Interest **Fund** \$43,945,000 \$1,866,504 \$0 \$1,935,266

NR

E. PROFESSIONAL SERVICE FEE (Current Year Only) C. TEETER PLAN D. INVESTMENT CONTRACT (Current Year Only)

Service Maturity Commission Interest Type of Service Amount **Date Amount Earn** NR

F. LOCAL OBLIGORS

Y

Teeter Plan Participant

			Purchase or	Loan Amount		Current Year	Delin	quency	
Type	<u>Issuer</u>	Date of Loan	Loan Amount	Outstanding	CDIAC Nbr	Admin Fees	Rate	Reported	Tax Type
Purchase	Brentwood Infrastructure Financing		\$4,055,000.00		2009-1091				
Purchase	Brentwood CFD No 3		\$15,388,544.00		2009-1092				
Purchase	Brentwood CFD No 4		\$3,691,998.00		2009-1093				
Purchase	Brentwood CFD No 5		\$1,129,985.00		2009-1094				
		Total	\$24,265,527.00	\$0.00					

2012 MARKS ROOS FISCAL STATUS REPORT

<u>Date</u>	Amount(s)	Issuing Entity, County, Type of Debt, Purpose	Rating(s) Enhancmt	Type of <u>Sale</u>	Role Participant	Maturity Date/ <u>Type</u>	<u>Interest</u>
10-16-2009	\$4,055,000	Brentwood Infrastructure Financing Authority Contra Costa CDIAC Number: 2009-1091 Public lease revenue bond Public Building Sr Activity, Civic, Community Ctrs, Library Imp & CFD Nos 3, 4 & 5 Ser A	S:AA-	Neg	(BC) Orrick Herrington (FA) Del Rio Advisors (TR) US Bank NA (UW) RBC Capital Mkts LLC	10-01-16 Serial	TIC: NIC:3.09

YEARLY FISCAL STATUS REPORT INFORMATION

A. FUND BALANCES	B. ISSUANCE FEE
A. FUND BALANCES	B. ISSUANCE F

<u>Year</u> 11/12	Principal Amt Outstanding \$4,055,000	Minimum Bond <u>Reserve</u> \$0	Capitalized <u>Interest</u> \$0	Bond Reserve Fund \$0	<u>Issuance Cost</u> \$0	
C. TEETER	PLAN	D. INVESTMENT (CONTRACT (Current Yea	r Only)	E. PROFESSIONAL	SERVICE FEE (Current Year Only)
		Maturity	Commission	Interest		Service
Teeter Plan I	Participant	Date	Amount	<u>Earn</u>	Type of Service	<u>Amount</u>
Y			NR	NR		

2012 MARKS ROOS FISCAL STATUS REPORT

<u>Date</u>	Amount(s)	Issuing Entity, <u>County, Type of Debt, Purpose</u>	Rating(s) <u>Enhancmt</u>	Type of <u>Sale</u>	Role Participant	Maturity Date/ <u>Type</u>	<u>Interest</u>
10-16-2009	\$15,388,544	Brentwood CFD No 3 Contra Costa CDIAC Number: 2009-1092 Limited tax obligation bond Multiple Capital Improvements, Public Works	NR	Neg	(BC) Orrick Herrington (FA) Del Rio Advisors (PU) Brentwood Infra FA (TR) US Bank NA	09-15-39 Comb	TIC: NIC:4.819

LOCAL OBLIGOR INFORMATION

A. FUND BALANCES		B. DELINQUENCY	C. TEETER PLAN
	Authority		

	Principal Amt	Minimum Bond	Capitalized	Bond Reserve	Reserve		
<u>Year</u>	Outstanding	Reserve	<u>Interest</u>	Fund	Fund (%)	Rate(%)	Teeter Plan Participant
11/12	\$15,388,544	\$1,033,585	\$0	\$1,071,645	100	0	Y

D. AUTHORITY

Issuing AuthorityCDIAC NbrPrincipal AmtBrentwood Infrastructure Financing Authority2009-1294\$43,945,000.00

2012 MARKS ROOS FISCAL STATUS REPORT

<u>Date</u>	Amount(s)	Issuing Entity, <u>County, Type of Debt, Purpose</u>	Rating(s) <u>Enhancmt</u>	Type of <u>Sale</u>	Role Participant	Maturity Date/ <u>Type</u>	<u>Interest</u>
10-16-2009	\$3,691,998	Brentwood CFD No 4 Contra Costa CDIAC Number: 2009-1093 Limited tax obligation bond Multiple Capital Improvements, Public Works	NR	Neg	(BC) Orrick Herrington (FA) Del Rio Advisors (PU) Brentwood Infra FA (TR) US Bank NA	09-15-39 Comb	TIC: NIC:4.819

LOCAL OBLIGOR INFORMATION

A. FUND BALANCES		B. DELINQUENCY	C. TEETER PLAN
	Authority		

	Principal Amt	Minimum Bond	Capitalized	Bond Reserve	Reserve		
<u>Year</u>	Outstanding	Reserve	<u>Interest</u>	Fund	Fund (%)	Rate(%)	Teeter Plan Participant
11/12	\$3,691,998	\$247,976	\$0	\$257,003	100	0	Y

D. AUTHORITY

Issuing AuthorityCDIAC NbrPrincipal AmtBrentwood Infrastructure Financing Authority2009-1294\$43,945,000.00

2012 MARKS ROOS FISCAL STATUS REPORT

<u>Date</u>	Amount(s)	Issuing Entity, County, Type of Debt, Purpose	Rating(s) <u>Enhancmt</u>	Type of <u>Sale</u>	Role Participant	Maturity Date/ <u>Type</u>	<u>Interest</u>
10-16-2009	\$1,129,985	Brentwood CFD No 5 Contra Costa CDIAC Number: 2009-1094 Limited tax obligation bond Multiple Capital Improvements, Public Works	NR	Neg	(BC) Orrick Herrington (FA) Del Rio Advisors (PU) Brentwood Infra FA (TR) US Bank NA	09-15-39 Comb	TIC: NIC:4.819

LOCAL OBLIGOR INFORMATION

A. FUND BALANCES		B. DELINQUENCY	C. TEETER PLAN
	Authority		

	Principal Amt	Minimum Bond	Capitalized	Bond Reserve	Reserve		
<u>Year</u>	Outstanding	Reserve	Interest	Fund	Fund (%)	Rate(%)	Teeter Plan Participant
11/12	\$1,129,985	\$75,896	\$0	\$78,660	100	0	Y

D. AUTHORITY

Issuing AuthorityCDIAC NbrPrincipal AmtBrentwood Infrastructure Financing Authority2009-1294\$43,945,000.00

2012 MARKS ROOS FISCAL STATUS REPORT

<u>Date</u>	Amount(s)	Issuing Entity, County, Type of Debt, Purpose	Rating(s) <u>Enhancmt</u>	Type of <u>Sale</u>	Role Participant	Maturity Date/ <u>Type</u>	<u>Interest</u>
06-07-2012	\$22,395,000	Brentwood Infrastructure Financing Authority Contra Costa CDIAC Number: 2012-0810 Revenue bond Multiple Capital Improvements, Public Works Series A Refunding	S:AA-/A-	Neg	(BC) Orrick Herrington (FA) Del Rio Advisors (EN) Assured Guaranty Corp (TR) US Bank NA (UW) RBC Capital Mkts LLC	09-02-29 Comb	TIC: 3.531 NIC:3.559

YEARLY FISCAL STATUS REPORT INFORMATION

A. FUND BALANCES	B. ISSUANCE FEE
------------------	-----------------

	Principal Amt	Minimum Bond	Capitalized	Bond Reserve		
Year	Outstanding	Reserve	Interest	<u>Fund</u>	Issuance Cost	
11/12	\$22,395,000	\$2,063,923	\$0	\$2,063,923	\$698,561	
C. TEE	TER PLAN	D. INVESTMENT	CONTRACT (Current	Year Only)	E. PROFESSIONAL S	ERVICE FEE (Current Year Only)
		Maturity	Commission	Interest		Service
Teeter I	Plan Participant	<u>Date</u>	Amount	<u>Earn</u>	Type of Service	<u>Amount</u>
Y			\$0	\$0	City Government	\$54,168
					County Government	\$4,062
					Trustee	\$7,800
					Consultant	\$30,562
					Disclosure	\$5.200

			Purchase or	Loan Amount		Current Year	rent Year Delinquency		
Type	<u>Issuer</u>	Date of Loan	Loan Amount	Outstanding	CDIAC Nbr	Admin Fees	Rate	Reported	Tax Type
Purchase	Brentwood		\$19,620,000.00		1996-1667	\$0.00			
Purchase	Brentwood		\$9,995,000.00		1998-1409	\$0.00			
Purchase	Brentwood		\$8,865,000.00		1999-1315	\$0.00			
		Total	\$38,480,000.00	\$0.00					

2012 MARKS ROOS FISCAL STATUS REPORT

<u>Date</u>	Amount(s)	Issuing Entity, County, Type of Debt, Purpose	Rating(s) <u>Enhancmt</u>	Type of	f <u>Role Participant</u>	Maturity Date/ <u>Type</u>	<u>Interest</u>
12-20-1996	\$19,620,000	Brentwood Contra Costa CDIAC Number: 1996-1667 Special assessment bond Wastewater Collection, Treatment ReAD No 96-1 Refunding	NR	Neg	(BC) Orrick Herrington (TR) First Trust of CA (UW) Brentwood Infra FA	09-02-17 Serial	TIC: NIC:6.01
LOCAL OPI	ICOD INFORMA	TION					

LOCAL OBLIGOR INFORMATION

LOCAL OBLI	GOR INFORMATION	N									
A. FUND BALANCES				Authority	B. DELINQUENCY	C. TEETER PLAN					
<u>Year</u> 11/12	Principal Amt Outstanding \$7,335,000	Minimum Bond Reserve \$0	Capitalized <u>Interest</u> \$0	Bond Reserve Fund \$0	Reserve Fund (%)	<u>Rate(%)</u> 4.96	<u>Teeter Plan Participant</u> Y				
D. AUTHOR	ITY										
Issuing Autho	<u>ority</u>			CDIAC Nbr	Principa	l Amt					
Brentwood Infrastructure Financing Authority 201				2012-0810	\$22,395,	\$22,395,000.00					
LOCAL OBLI	GOR INFORMATION	N									
A. FUND BA	LANCES				Authority	B. DELINQUENCY	C. TEETER PLAN				
<u>Year</u> 11/12	Principal Amt Outstanding \$7,335,000	Minimum Bond Reserve \$0	Capitalized <u>Interest</u> \$0	Bond Reserve Fund \$0	Reserve Fund (%)	<u>Rate(%)</u> 4.96	<u>Teeter Plan Participant</u> Y				
D. AUTHOR	D. AUTHORITY										

<u>Issuing Authority</u>	CDIAC Nbr	Principal Amt
Brentwood Infrastructure Financing Authority	1996-1666	\$10,980,000.00

2012 MARKS ROOS FISCAL STATUS REPORT

MISCELLANEOUS

Issue 1996-1666 will be removed from issue 1996-1667 on the 11/12 MKR Calendar after it's been published.



<u>Date</u>	Amount(s)	Issuing Entity, County, Type of Debt, Purpose	Rating(s) Enhancmt	Type of <u>Sale</u>	Role Participant	Maturity Date/ <u>Type</u>	<u>Interest</u>
07-23-1998	\$9,995,000	Brentwood Contra Costa CDIAC Number: 1998-1409 Special assessment bond Multiple Capital Improvements, Public Works AD No 98-2	NR	Neg	(BC) Orrick Herrington (TR) Brentwood (UW) Brentwood Infra FA	09-02-28 Comb	TIC: NIC:5.947

LOCAL OBLIGOR INFORMATION

A. FUND BALANCES	Authority	B. DELINQUENCY	C. TEETER PLAN
------------------	-----------	----------------	----------------

	Principal Amt	Minimum Bond	Capitalized	Bond Reserve	Reserve		
<u>Year</u>	Outstanding	Reserve	Interest	Fund	Fund (%)	Rate(%)	Teeter Plan Participant
11/12	\$7,295,000	\$0	\$0	\$0		4.05	Y

D. AUTHORITY

Issuing Authority	CDIAC Nbr	Principal Amt
Brentwood Infrastructure Financing Authority	2012-0810	\$22,395,000.00

LOCAL OBLIGOR INFORMATION

A. FUND BALANCES	B. DELINQUENCY	C. TEETER PLAN
	A41	

					Authority		
	Principal Amt	Minimum Bond	Capitalized	Bond Reserve	Reserve		
<u>Year</u>	Outstanding	Reserve	Interest	Fund	Fund (%)	Rate(%)	Teeter Plan Participant
11/12	\$7.295.000	\$0	\$0	\$0		4.05	V

D. AUTHORITY

Issuing Authority	CDIAC Nbr	Principal Amt
Brentwood Infrastructure Financing Authority	2002-1333	\$16,600,000,00

MISCELLANEOUS

Issue 2002-1333 will be removed from issue 1998-1409 on the 11/12 MKR Calendar after it's been published.



		Issuing Entity,	Rating(s)	Type of	f	Maturity Date/	
<u>Date</u>	Amount(s)	County, Type of Debt, Purpose	Enhancmt	<u>Sale</u>	Role Participant	<u>Type</u>	Interest
06-24-1999	\$8,865,000	Brentwood Contra Costa CDIAC Number: 1999-1315 Special assessment bond Multiple Capital Improvements, Public Works AD No 99-1	NR	Neg	(BC) Orrick Herrington (TR) US Bank Corp Trust (UW) Brentwood Infra FA	09-02-29 Comb	TIC: NIC:6.038

LOCAL OBLIGOR INFORMATION

A. FUND E	BALANCES					B. DELINOUENCY	C. TEETER PLAN
11,101,21					Authority	zvzzzn (gezne z	0, 122, 121, 121, 1
	Principal Amt	Minimum Bond	Capitalized	Bond Reserve	Reserve		
<u>Year</u>	Outstanding	Reserve	Interest	Fund	Fund (%)	Rate(%)	Teeter Plan Participant

 Year
 Outstanding
 Reserve
 Interest
 Fund
 Fund (%)
 Rate(%)
 Te

 11/12
 \$6,860,000
 \$0
 \$0
 \$0
 4,72
 Y

D. AUTHORITY

Issuing AuthorityCDIAC NbrPrincipal AmtBrentwood Infrastructure Financing Authority2012-0810\$22,395,000.00

LOCAL OBLIGOR INFORMATION

A. FUND BAI	LANCES		Authority	B. DELINQUENCY	C. TEETER PLAN		
	Principal Amt	Minimum Bond	Capitalized	Bond Reserve	Reserve	7	
<u>Year</u>	Outstanding	Reserve	<u>Interest</u>	<u>Fund</u>	<u>Fund (%)</u>	Rate(%)	Teeter Plan Participant
11/12	\$6,860,000	\$0	\$0	\$0		4.72	Y

D. AUTHORITY

Issuing Authority	CDIAC Nbr	Principal Amt
Brentwood Infrastructure Financing Authority	2002-1333	\$16,600,000.00

MISCELLANEOUS

Issue 2002-1333 will be removed from issue 1999-1315 on the 11/12 MKR Calendar after it's been published.

2012 MARKS ROOS FISCAL STATUS REPORT

<u>Date</u>	Amount(s)	Issuing Entity, County, Type of Debt, Purpose	Rating(s) Enhancmt	Type of <u>Sale</u>	f <u>Role Participant</u>	Maturity Date/ <u>Type</u>	<u>Interest</u>
04-20-1999	\$44,615,000	Contra Costa County Public Financing Authority Contra Costa CDIAC Number: 1999-0105 Revenue bond Redevelopment, Multiple Purposes Pleasant Hill BART, N Richmond, Bay Pt, Oakley & Rodeo Refunding	S:BBB	Neg	(BC) Quint & Thimmig (TR) US Bank Corp Trust (UW) Stone & Youngberg	08-01-28 Comb	TIC: NIC:5.315

YEARLY FISCAL STATUS REPORT INFORMATION

A. FUND BALANCES

B. ISSUANCE FEE

		Principal Amt	Minimum Bond	Capitalized	Bond Reserve			
	<u>Year</u>	Outstanding	Reserve	<u>Interest</u>	<u>Fund</u>	Issuance Cost		
	11/12	\$9,630,000	\$1,089,813	NR	\$1,089,813	\$0		
	C. TEETER PI	LAN	D. INVESTMENT CONTRACT (Current Year Only)			E. PROFESSIONAL SERVICE FEE (Current Year Only)		
			Maturity	Commission	Interest		Service	
Teeter Plan Participant		<u>Date</u>	Amount	<u>Earn</u>	Type of Service	<u>Amount</u>		
	Y			NR	NR			

F. LOCAL OBLIGORS

			Purchase or	Loan Amount		Current Year	Delir	ıquency	
Type	<u>Issuer</u>	Date of Loan	Loan Amount	Outstanding	CDIAC Nbr	Admin Fees	Rate	Reported	Tax Type
Loan	Contra Costa County Redevelopment	04-20-1999	\$21,675,000.00	\$9,120,000.00		\$1,123.23			Tax Increment
Loan	Contra Costa County Redevelopment	04-20-1999	\$3,295,000.00	\$0.00		\$301.64			Tax Increment
Loan	Contra Costa County Redevelopment	04-20-1999	\$8,030,000.00	\$510,000.00		\$553.46			Tax Increment
Loan	Contra Costa County Redevelopment	04-20-1999	\$3,970,000.00	\$0.00		\$226.67			Tax Increment
		Total	\$36,970,000.00	\$9,630,000.00					

MISCELLANEOUS

Loan - Contra Costa County RDA Redeo - Loan was paid off with cash on August 1, 2012.

Loan - Contra Costa County RDA North Richmond - Loan was paid off with cash on August 1, 2012.

Oakley \$7,645,000 - Loan was previously refunded.

2012 MARKS ROOS FISCAL STATUS REPORT

<u>Date</u>	Amount(s)	Issuing Entity, County, Type of Debt, Purpose	Rating(s) Enhancmt	Type of <u>Sale</u>	f <u>Role Participant</u>	Maturity Date/ <u>Type</u>	<u>Interest</u>
06-07-2001	\$6,575,000	Contra Costa County Public Financing Authority Contra Costa CDIAC Number: 2001-1196 Revenue bond Multiple Capital Improvements, Public Works ReAD of 2001	NR	Neg	(BC) Jones Hall (TR) BNY Mellon Capital (UW) E Wagner & Assoc	09-02-16 Serial	TIC: NIC:5.327

YEARLY FISCAL STATUS REPORT INFORMATION

A. FUND BALANCES	B. ISSUANCE FEE
A. FUND BALANCES	B. ISSUANCE F

	Principal Amt	Minimum Bond	Capitalized	Bond Reserve				
<u>Year</u>	Outstanding	Reserve	<u>Interest</u>	<u>Fund</u>	<u>Issuance Cost</u>			
11/12	\$2,110,000	\$657,500	NR	\$403,428				
C. TEETER PLAN		D. INVESTMENT	CONTRACT (Current	Year Only)	E. PROFESSIONAL SERVICE FEE (Current Year Only)			
		Maturity	Commission	Interest		Service		
Teeter Plan l	<u>Participant</u>	<u>Date</u>	Amount	<u>Earn</u>	Type of Service	<u>Amount</u>		
Y			NR	NR	Administration	\$2,332		

			Purchase or	Loan Amount		Current Year	Delin	quency	
Type	<u>Issuer</u>	Date of Loan	Loan Amount	Outstanding	CDIAC Nbr	Admin Fees	Rate	Reported	Tax Type
Purchase	Contra Costa County		\$6,280,582.00		2001-1195				
		Total	\$6,280,582.00	\$0.00					

2012 MARKS ROOS FISCAL STATUS REPORT

<u>Date</u>	Amount(s)	Issuing Entity, County, Type of Debt, Purpose	Rating(s) <u>Enhancmt</u>	Type of Sale	f <u>Role Participant</u>	Maturity Date/ <u>Type</u>	<u>Interest</u>
06-07-2001	\$6,280,582	Contra Costa County Contra Costa CDIAC Number: 2001-1195 Special assessment bond Multiple Capital Improvements, Public Works ReAD of 2001 Federally Taxable Refunding	NR	Neg	(BC) Jones Hall (PU) Contra Costa Co PFA (TR) BNY Mellon Capital	09-02-16 Serial	TIC: NIC:5.877

LOCAL OBLIGOR INFORMATION

A. FUND BALANCES		B. DELINQUENCY	C. TEETER PLAN
	Authority		

	Principal Amt	Minimum Bond	Capitalized	Bond Reserve	Reserve		
Year	Outstanding	Reserve	Interest	Fund	Fund (%)	Rate(%)	Teeter Plan Participant
11/12	\$2,110,000	\$0	\$0	\$404,159	0	0	Y

D. AUTHORITY

<u>Issuing Authority</u>	CDIAC Nbr	Principal Amt
Contra Costa County Public Financing Authority	2001-1196	\$6,575,000.00

2012 MARKS ROOS FISCAL STATUS REPORT

		Issuing Entity,	Rating(s)	Type of	î	Maturity Date/	
<u>Date</u>	Amount(s)	County, Type of Debt, Purpose	Enhancmt	Sale	Role Participant	<u>Type</u>	<u>Interest</u>
08-22-2003	\$43,345,000	Contra Costa County Public Financing Authority Contra Costa CDIAC Number: 2003-1554 Tax allocation bond Redevelopment, Multiple Purposes N Richmond, Rodeo, Pleasant Hill BART & Bay Point Series A Refunding	S:BBB	Neg	(BC) Quint & Thimmig (TR) US Bank NA (UW) Stone & Youngberg	08-01-33 Comb	TIC: 5.775 NIC:

YEARLY FISCAL STATUS REPORT INFORMATION

A. FUND BALANCES

B. ISSUANCE FEE

 Year
 Outstanding
 Reserve
 Interest
 Fund
 Issuance Cost

 11/12
 \$6,370,000
 \$824,046
 NR
 \$824,046
 \$0

C. TEETER PLAN D. INVESTMENT CONTRACT (Current Year Only) E. PROFESSIONAL SERVICE FEE (Current Year Only)

F. LOCAL OBLIGORS

			Purchase or	Loan Amount		Current Year	Delir	quency	
Type	<u>Issuer</u>	Date of Loan	Loan Amount	Outstanding	CDIAC Nbr	Admin Fees	Rate	Reported	Tax Type
Loan	Contra Costa County Redevelopment	08-22-2003	\$32,485,000.00	\$6,370,000.00		\$0.00			Tax Increment
		Total	\$32,485,000.00	\$6,370,000.00					

MISCELLANEOUS

Now 1 Loan reportable: Contra Costa Centre/PH BART \$32,485,000

The other 3 Loans were refunded on 5-30-2007 by Issues 2007-0567 & 2007-0568:

North Richmond \$3,255,000 Now refunded. Bay Point \$4,210,000 Now refunded. Rodeo \$3,395,000 Now refunded.

Loan Information - Contra Costa RDA - North Richmond, Rodeo & Bay Point Areas - Principal amount of Loan outstanding - Prepaid by 2007 Tax Allocation RBs Series A 2007-0568 & A-T 2007-0567.



<u>Date</u>	Amount(s)	Issuing Entity, County, Type of Debt, Purpose	Rating(s) Enhancmt	Type of <u>Sale</u>	Role Participant	Maturity Date/ <u>Type</u>	<u>Interest</u>
05-30-2007	\$25,500,000	Contra Costa County Public Financing Authority Contra Costa CDIAC Number: 2007-0567 Tax allocation bond Redevelopment, Multiple Purposes N Richmond, Bay Pt, Rodeo & Montalvin Manor Ser A-T Federally Taxable	S:AAA/A- Ins	Neg	(BC) Quint & Thimmig (EN) MBIA Corp (TR) US Bank NA (UW) Stone & Youngberg	08-01-37 Comb	TIC: NIC: 6.168

YEARLY FISCAL STATUS REPORT INFORMATION

B. ISSUANCE FEE A. FUND BALANCES

Principal Amt **Minimum Bond** Capitalized **Bond Reserve Issuance Cost Year Outstanding** Reserve **Interest** Fund 11/12 \$24,575,000 NR \$0

C. TEETER PLAN D. INVESTMENT CONTRACT (Current Year Only) E. PROFESSIONAL SERVICE FEE (Current Year Only)

Service Maturity Commission Interest Type of Service **Amount**

Teeter Plan Participant

Date

Amount NR

Earn NR

F. LOCAL OBLIGORS

			Purchase or	Loan Amount		Current Year	Delin	quency	
Type	<u>Issuer</u>	Date of Loan	Loan Amount	Outstanding	CDIAC Nbr	Admin Fees	Rate	Reported	Tax Type
Loan	Contra Costa County Redevelopment	05-30-2007	\$2,995,000.00	\$2,875,000.00		\$171.84			Tax Increment
Loan	Contra Costa County Redevelopment	05-30-2007	\$18,885,000.00	\$18,245,000.00		\$1,091.04			Tax Increment
Loan	Contra Costa County Redevelopment	05-30-2007	\$2,830,000.00	\$2,700,000.00		\$161.28			Tax Increment
Loan	Contra Costa County Redevelopment	05-30-2007	\$790,000.00	\$755,000.00		\$45.12			Tax Increment
		Total	\$25,500,000.00	\$24,575,000.00					

MISCELLANEOUS

Bond Reserve Fund is under Surety Bond MBIA.

2012 MARKS ROOS FISCAL STATUS REPORT

<u>Date</u>	Amount(s)	Issuing Entity, County, Type of Debt, Purpose	Rating(s) Enhancmt	Type of <u>Sale</u>	Role Participant	Maturity Date/ <u>Type</u>	<u>Interest</u>
05-30-2007	\$78,870,000	Contra Costa County Public Financing Authority Contra Costa CDIAC Number: 2007-0568 Tax allocation bond Redevelopment, Multiple Purposes Contra Costa Ctr, N Richmond, Bay Pt, Rodeo & Montalvin Manor Ser A & Sub B Refunding	S:AAA/A-/ Ins	Neg	(BC) Quint & Thimmig (EN) MBIA Corp (TR) US Bank NA (UW) Stone & Youngberg	08-01-37 Comb	TIC: NIC:4.604

YEARLY FISCAL STATUS REPORT INFORMATION

B. ISSUANCE FEE A. FUND BALANCES

	Principal Amt	Minimum Bond	Capitalized	Bond Reserve	
<u>Year</u>	Outstanding	Reserve	<u>Interest</u>	<u>Fund</u>	Issuance Cost
11/12	\$55,695,000	\$562,669	NR	\$562,669	\$0

C. TEETER PLAN D. INVESTMENT CONTRACT (Current Year Only) E. PROFESSIONAL SERVICE FEE (Current Year Only)

Service Commission Interest

Maturity Type of Service **Teeter Plan Participant Amount Date** Earn **Amount** NR NR

			Purchase or	Loan Amount		Current Year	Delir	quency	
Type	<u>Issuer</u>	Date of Loan	Loan Amount	Outstanding	CDIAC Nbr	Admin Fees	Rate	Reported	Tax Type
Loan	Contra Costa County Redevelopment	05-30-2007	\$10,325,000.00	\$7,290,000.00		\$435.84			Tax Increment
Loan	Contra Costa County Redevelopment	05-30-2007	\$10,710,000.00	\$6,665,000.00		\$398.40			Tax Increment
Loan	Contra Costa County Redevelopment	05-30-2007	\$2,195,000.00	\$1,560,000.00		\$93.12			Tax Increment
Loan	Contra Costa County Redevelopment	05-30-2007	\$37,775,000.00	\$36,015,000.00		\$2,154.24			Tax Increment
Loan	Contra Costa County Redevelopment	05-30-2007	\$17,865,000.00	\$4,165,000.00		\$249.12			Tax Increment
		Total	\$78,870,000,00	\$55,695,000.00					

2012 MARKS ROOS FISCAL STATUS REPORT

<u>Date</u>	Amount(s)	Issuing Entity, County, Type of Debt, Purpose	Rating(s) Enhancmt	Type of <u>Sale</u>	f <u>Role Participant</u>	Maturity Date/ <u>Type</u>	<u>Interest</u>
01-21-1998	\$10,660,000	Danville Financing Authority Contra Costa CDIAC Number: 1998-0057 Revenue bond Multiple Capital Improvements, Public Works Tassajara Ranch ReAD No 1997-2	NR	Neg	(BC) Brown & Wood (FA) William Euphrat (TR) First Trust of CA (UW) Piper Jaffray Inc	09-02-13 Serial	TIC: NIC:5.022

YEARLY FISCAL STATUS REPORT INFORMATION

A. FUND BALANCES	B. ISSUANCE FEE

<u>Year</u> 11/12	Principal Amt Outstanding \$1,480,000	Minimum Bond <u>Reserve</u> \$74,000	Capitalized <u>Interest</u> \$0	Bond Reserve <u>Fund</u> \$76,253	<u>Issuance Cost</u> \$0			
C. TEETER PLAN		D. INVESTMENT CONTRACT (Current Year Only)			E. PROFESSIONAL SERVICE FEE (Current Year On			
		Maturity	Commission	Interest		Service		
Teeter Plan I	Participant	<u>Date</u>	<u>Amount</u>	<u>Earn</u>	Type of Service	<u>Amount</u>		
Y		9/2/2014	NR	NR	Bank	\$65		
					Administration	\$9,285		

			Purchase or	Loan Amount		Current Year	Delinquency		
Type	<u>Issuer</u>	Date of Loan	Loan Amount	Outstanding	CDIAC Nbr	Admin Fees	Rate	Reported	Tax Type
Purchase	Danville		\$10,610,000.00		1998-0055	\$22,887.00			
		Total	\$10,610,000.00	\$0.00					

2012 MARKS ROOS FISCAL STATUS REPORT

<u>Date</u>	Amount(s)	Issuing Entity, County, Type of Debt, Purpose	Rating(s) <u>Enhancmt</u>	Type o <u>Sale</u>	f <u>Role Participant</u>	Maturity Date/ <u>Type</u>	<u>Interest</u>
01-21-199	98 \$10,610,000	Danville Contra Costa CDIAC Number: 1998-0055 Special assessment bond Multiple Capital Improvements, Public Works Tassajara Ranch ReAD No 1997-2 Refunding	NR	Neg	(BC) Brown & Wood (FA) William Euphrat (TR) First Trust of CA (UW) Danville FA	09-02-13 Serial	TIC: NIC:5.001

LOCAL OBLIGOR INFORMATION

A. FUND BALANCES						B. DELINQUENCY	C. TEETER PLAN
	Principal Amt	Minimum Bond	Capitalized	Bond Reserve	Reserve		
Year	Outstanding	Reserve	<u>Interest</u>	Fund	Fund (%)	Rate(%)	Teeter Plan Participant
11/12	\$1,480,000	\$74,000	\$0	\$76,253	5	0	Y

D. AUTHORITY

Issuing Authority	CDIAC Nbr	Principal Amt
Danville Financing Authority	1998-0057	\$10,660,000.00

2012 MARKS ROOS FISCAL STATUS REPORT

<u>Date</u>	Amount(s)	Issuing Entity, County, Type of Debt, Purpose	Rating(s) <u>Enhancmt</u>	Type of Sale	f <u>Role Participant</u>	Maturity Date/ <u>Type</u>	<u>Interest</u>
12-12-2001	\$3,570,000	Danville Financing Authority Contra Costa CDIAC Number: 2001-1964 Revenue bond Redevelopment, Multiple Purposes Downtown Redevelopment Federally Taxable	M:Baa1	Neg	(BC) Quint & Thimmig (FA) William Euphrat (TR) BNY Mellon Capital (UW) Stone & Youngberg	08-01-28 Comb	TIC: NIC:8.461

YEARLY FISCAL STATUS REPORT INFORMATION

B. ISSUANCE FEE A. FUND BALANCES

	Principal Amt	Minimum Bond	Capitalized	Bond Reserve	
Year	Outstanding	Reserve	Interest	<u>Fund</u>	Issuance Cost
11/12	\$3,275,000	\$374,950	\$0	\$375,015	\$0

C. TEETER PLAN D. INVESTMENT CONTRACT (Current Year Only) E. PROFESSIONAL SERVICE FEE (Current Year Only)

Service Maturity Commission Interest Type of Service Amount **Teeter Plan Participant Date Amount Earn** \$0 8/31/2029 Bank \$1

			Purchase or	Loan Amount		Current Year	Delin	quency	
Type	<u>Issuer</u>	Date of Loan	Loan Amount	Outstanding	CDIAC Nbr	Admin Fees	Rate	Reported	Tax Type
Loan	Danville Redevelopment Agency	12-12-2001	\$3,570,000.00	\$3,275,000.00		\$1,073.00	0		Tax increment revenue:
		Total	\$3,570,000.00	\$3,275,000.00					

2012 MARKS ROOS FISCAL STATUS REPORT

<u>Date</u>	Amount(s)	Issuing Entity, County, Type of Debt, Purpose	Rating(s) Enhancmt	Type of <u>Sale</u>	f <u>Role Participant</u>	Maturity Date/ <u>Type</u>	<u>Interest</u>
01-28-2005	\$3,855,000	Danville Financing Authority Contra Costa CDIAC Number: 2005-0059 Special assessment bond Multiple Capital Improvements, Public Works ReAD No 1997-1 Refunding	S:AAA/A-	Neg	(BC) Quint & Thimmig (FA) William Euphrat (EN) XL Capital Assurance (TR) The Bank of NY Trust Co (UW) Brandis Tallman LLC	09-02-15 Serial	TIC: 3.38 NIC:

YEARLY FISCAL STATUS REPORT INFORMATION

<u>Year</u> 11/12	Principal Amt Outstanding \$1,590,000	Minimum Bond Reserve \$79,500	Capitalized <u>Interest</u> \$0	Bond Reserve <u>Fund</u> \$192,757	Issuance Cost			
C. TEETER PLAN		D. INVESTMENT CONTRACT (Current Year Only)			E. PROFESSIONAL SERVICE FEE (Current Year Only)			
<u>Teeter Plan Participant</u> Y		Maturity	Commission	Interest		Service		
		Date	<u>Amount</u>	<u>Earn</u>	Type of Service	<u>Amount</u>		
		9/2/2016 NR		NR	Administration	\$3,000		
					Bank	\$5,662		

			Purchase or	Loan Amount		Current Year	Delinquency		
Type	<u>Issuer</u>	Date of Loan	Loan Amount	Outstanding	CDIAC Nbr	Admin Fees	Rate	Reported	Tax Type
Purchase	Danville		\$5,569,000.00		1997-1443	\$22,887.00			
		Total	\$5,569,000.00	\$0.00					

2012 MARKS ROOS FISCAL STATUS REPORT

<u>Date</u>	Amount(s)	Issuing Entity, County, Type of Debt, Purpose	Rating(s) Enhancmt	Type of <u>Sale</u>	Role Participant	Maturity Date/ <u>Type</u>	<u>Interest</u>
10-07-1997	\$5,569,000	Danville Contra Costa CDIAC Number: 1997-1443 Special assessment bond Street Construction and Improvements ReAD No 1997-1 Refunding	NR	Neg	(BC) Brown & Wood (FA) William Euphrat (PU) Danville FA (TR) First Trust of CA	09-02-15 Serial	TIC: NIC:5.416

LOCAL OBLIGOR INFORMATION

A. FUND BA	ALANCES					B. DELINQUENCY	C. TEETER PLAN
					Authority	•	
	Principal Amt	Minimum Bond	Capitalized	Bond Reserve	Reserve		
Year	Outstanding	Reserve	<u>Interest</u>	Fund	Fund (%)	Rate(%)	Teeter Plan Participant
11/12	\$1,480,000	\$74,000	\$0	\$76,253		0	Y

D. AUTHORITY

Issuing Authority	CDIAC Nbr	Principal Amt
Danville Financing Authority	2005-0059	\$3,855,000.00



<u>Date</u>	Amount(s)	Issuing Entity, <u>County, Type of Debt, Purpose</u>	Rating(s) Enhancmt	Type of <u>Sale</u>	f <u>Role Participant</u>	Maturity Date/ <u>Type</u>	<u>Interest</u>
08-03-2004	\$17,150,000	Oakley Public Financing Authority Contra Costa CDIAC Number: 2004-1275 Revenue bond Multiple Capital Improvements, Public Works AD No 2004-1	NR	Neg	(BC) Orrick Herrington (FA) Bartle Wells (TR) Wells Fargo Bank NA (UW) RBC Dain Rauscher	09-02-34 Comb	TIC: NIC:5.938

YEARLY FISCAL STATUS REPORT INFORMATION

A. FUND BALANCES	B. ISSUANCE FEE
------------------	-----------------

<u>Year</u> 11/12	Principal Amt <u>Outstanding</u> \$0	Minimum Bond <u>Reserve</u> \$1,147,800	Capitalized <u>Interest</u> \$0	Bond Reserve <u>Fund</u> \$0	<u>Issuance Cost</u> \$0		
C. TEETER I	PLAN	D. INVESTMENT	CONTRACT (Current	Year Only)	E. PROFESSIONAL	SERVICE FEE (Cur	rent Year Only)
		Maturity	Commission	Interest		Service	
Teeter Plan P	articipant	<u>Date</u>	<u>Amount</u>	<u>Earn</u>	Type of Service	<u>Amount</u>	
Y			NR	NR	Trustee	\$2,500	
					Accounting	\$1,627	

F. LOCAL OBLIGORS

			Purchase or	Loan Amount		Current Year	Delin	quency	
Type	<u>Issuer</u>	Date of Loan	Loan Amount	Outstanding	CDIAC Nbr	Admin Fees	Rate	Reported	Tax Type
Purchase	Oakley		\$17,150,000.00		2004-1276	\$9,977.95			
		Total	\$17,150,000.00	\$0.00					

MISCELLANEOUS

Issue 2004-1275 will be removed from the 11/12 MKR Calendar after its been published.



.		Issuing Entity,	Rating(s)	Type of		Maturity Date/	Intorost
<u>Date</u>	Amount(s)	County, Type of Debt, Purpose	<u>Enhancmt</u>	<u>Sale</u>	Role Participant	Type	<u>Interest</u>
08-03-2004	\$17,150,000	Oakley Contra Costa CDIAC Number: 2004-1276 Special assessment bond Multiple Capital Improvements, Public Works AD No 2004-1	NR	Neg	(BC) Orrick Herrington (FA) Bartle Wells (TR) Wells Fargo Bank NA (UW) Oakley PFA	09-02-34 Comb	TIC: NIC:5.938

LOCAL OBLIGOR INFORMATION

A. FUND BALANCES		B. DELINQUENCY	C. TEETER PLAN
	Authority	•	

	Principal Amt	Minimum Bond	Capitalized	Bond Reserve	Reserve		
<u>Year</u>	Outstanding	Reserve	Interest	Fund	Fund (%)	Rate(%)	Teeter Plan Participant
11/12	\$14,175,000	\$0	\$0	\$0		2 84	Y

D. AUTHORITY

Issuing AuthorityCDIAC NbrPrincipal AmtOakley Public Financing Authority2012-0453\$14,775,000.00

LOCAL OBLIGOR INFORMATION

A. FUND BALANCES	B. DELINQUENCY	C. TEETER PLAN

Authority
Principal Amt Minimum Bond Capitalized Bond Reserve Reserve

	Principai Amt	Minimum Bona	Capitanzed	Bona Keserve	ICSCI VC		
<u>Year</u>	Outstanding	Reserve	<u>Interest</u>	Fund	Fund (%)	Rate(%)	Teeter Plan Participant
11/12	\$14,175,000	\$0	\$0	\$0		2.84	Y

D. AUTHORITY

Issuing Authority	CDIAC Nbr	Principal Amt
Oakley Public Financing Authority	2004-1275	\$17,150,000.00

MISCELLANEOUS

Issue 2004-1275 will be removed from issue 2004-1276 on the 11/12 MKR Calendar after it's been published.

2012 MARKS ROOS FISCAL STATUS REPORT

<u>Date</u>	Amount(s)	Issuing Entity, County, Type of Debt, Purpose	Rating(s) Enhancmt	Type of <u>Sale</u>	Role Participant	Maturity Date/ <u>Type</u>	Interest
07-19-2006	\$11,460,000	Oakley Public Financing Authority Contra Costa CDIAC Number: 2006-0275 Revenue bond Multiple Capital Improvements, Public Works AD No 2006-1	NR	Neg	(BC) Orrick Herrington (TR) Wells Fargo Bank NA (UW) RBC Capital Mkts LLC	09-02-36 Comb	TIC: NIC:5.226

YEARLY FISCAL STATUS REPORT INFORMATION

A. FUND BALANCES	B. ISSUANCE FEE

<u>Year</u> 11/12	Principal Amt Outstanding \$10,245,000	Minimum Bond <u>Reserve</u> \$745,788	Capitalized <u>Interest</u> \$0	Bond Reserve <u>Fund</u> \$745,819	<u>Issuance Cost</u> \$0			
C. TEETER PLAN		D. INVESTMENT CONTRACT (Current Year Only)			E. PROFESSIONAL SERVICE FEE (Current Year Only)			
		Maturity	Commission	Interest		Service		
Teeter Plan F	articipant	<u>Date</u>	<u>Amount</u>	<u>Earn</u>	Type of Service	<u>Amount</u>		
Y		\$0		\$0	Accounting	\$1,891		
					Trustee	\$2,000		

			Purchase or	Loan Amount		Current Year	Delinquency		
Type	<u>Issuer</u>	Date of Loan	Loan Amount	Outstanding	CDIAC Nbr	Admin Fees	Rate	Reported	Tax Type
Purchase	Oakley		\$11,460,000.00		2006-0276				
		Total	\$11,460,000.00	\$0.00					



1.19

<u>Date</u>	Amount(s)	Issuing Entity, County, Type of Debt, Purpose	Rating(s) Enhancmt	Type of <u>Sale</u>	f <u>Role Participant</u>	Maturity Date/ <u>Type</u>	<u>Interest</u>
07-19-2006	\$11,460,000	Oakley Contra Costa CDIAC Number: 2006-0276 Special assessment bond Multiple Capital Improvements, Public Works Pulte & Centex AD No 2006-1	NR	Neg	(BC) Orrick Herrington (PU) Oakley PFA (TR) Wells Fargo Bank NA	09-02-36 Comb	TIC: NIC:5.226

LOCAL OBLIGOR INFORMATION

A. FUND BALANCES						B. DELINQUENCY	C. TEETER PLAN		
					Authority	_			
	Principal Amt	Minimum Bond	Capitalized	Bond Reserve	Reserve				
<u>Year</u>	Outstanding	Reserve	Interest	Fund	Fund (%)	<u>Rate(%)</u>	Teeter Plan Participant		
11/12	\$10,245,000	\$0	\$0	\$0		1.19	Y		

D. AUTHORITY

Issuing Authority CDIAC Nbr **Principal Amt** Oakley Public Financing Authority 2014-1522 \$9,070,000.00

LOCAL OBLIGOR INFORMATION

A. FUND B.	ALANCES		Authority	B. DELINQUENCY	C. TEETER PLAN		
	Principal Amt	Minimum Bond	Capitalized	Bond Reserve	Reserve		
<u>Year</u>	Outstanding	Reserve	Interest	Fund	Fund (%)	Rate(%)	Teeter Plan Participant
11/12	\$10,245,000	\$0	\$0	\$0		1.19	Y

D. AUTHORITY

Issuing Authority	CDIAC Nbr	Principal Amt
Oakley Public Financing Authority	2006-0275	\$11,460,000.00

MISCELLANEOUS

Issue 2006-0275 will be removed from issue 2006-0276 on the 14/15 MKR Calendar after it's been published.

2012 MARKS ROOS FISCAL STATUS REPORT

B. ISSUANCE FEE

<u>Date</u>	Amount(s)	Issuing Entity, County, Type of Debt, Purpose	Rating(s) <u>Enhancmt</u>	Type of <u>Sale</u>	f <u>Role Participant</u>	Maturity Date/ <u>Type</u>	<u>Interest</u>
03-20-2012	\$14,775,000	Oakley Public Financing Authority Contra Costa CDIAC Number: 2012-0453 Revenue bond Multiple Capital Improvements, Public Works Refunding	S:BBB-	Neg	(BC) Orrick Herrington (FA) The PFM Group (TR) Wells Fargo Bank NA (UW) RBC Capital Mkts LLC	09-02-34 Comb	TIC: 4.868 NIC:

YEARLY FISCAL STATUS REPORT INFORMATION

11/12 C. TEETE	\$14,775,000	\$857,633	\$0	\$857,633	\$349,877 E. DROGESSIONAL SERVICE FEE (Current Voor Only)		
C. TEETER PLAN		D. INVESTMENT	D. INVESTMENT CONTRACT (Current Year Only)		E. PROFESSIONAL SERVICE FEE (Current Year Only		
					Convice		

Maturity Commission Interest Service Type of Service **Teeter Plan Participant Amount Date Amount** Earn Y NR \$2,000 NR Accounting \$422 Trustee

F. LOCAL OBLIGORS

A. FUND BALANCES

			Purchase or	Loan Amount		Current Year	Delinquency		
Type	<u>Issuer</u>	Date of Loan	Loan Amount	Outstanding	CDIAC Nbr	Admin Fees	Rate	Reported	Tax Type
Purchase	Oakley		\$17,150,000.00		2004-1276	\$9,977.95			
		Total	\$17,150,000.00	\$0.00					



<u>Date</u>	Amount(s)	Issuing Entity, County, Type of Debt, Purpose	Rating(s) <u>Enhancmt</u>	Type of Sale	f <u>Role Participant</u>	Maturity Date/ <u>Type</u>	<u>Interest</u>
08-03-2004	\$17,150,000	Oakley Contra Costa CDIAC Number: 2004-1276 Special assessment bond Multiple Capital Improvements, Public Works AD No 2004-1	NR	Neg	(BC) Orrick Herrington (FA) Bartle Wells (TR) Wells Fargo Bank NA (UW) Oakley PFA	09-02-34 Comb	TIC: NIC:5.938

LOCAL OBLIGOR INFORMATION

A. FUND E	BALANCES					B. DELINOUENCY	C. TEETER PLAN
11,101,21					Authority	zvzzzn (gezne z	0, 122, 121, 121, 1
	Principal Amt	Minimum Bond	Capitalized	Bond Reserve	Reserve		
<u>Year</u>	Outstanding	Reserve	Interest	Fund	Fund (%)	Rate(%)	Teeter Plan Participant

 Year
 Outstanding
 Reserve
 Interest
 Fund
 Fund (%)
 Rate(%)
 Tec

 11/12
 \$14,175,000
 \$0
 \$0
 \$0
 2.84
 Y

D. AUTHORITY

Issuing AuthorityCDIAC NbrPrincipal AmtOakley Public Financing Authority2012-0453\$14,775,000.00

LOCAL OBLIGOR INFORMATION

A. FUND BALANCES						B. DELINQUENCY	C. TEETER PLAN
	Principal Amt	Minimum Bond	Capitalized	Bond Reserve	Authority Reserve		
<u>Year</u>	Outstanding	Reserve	Interest	Fund	Fund (%)	Rate(%)	Teeter Plan Participant
11/12	\$14,175,000	\$0	\$0	\$0		2.84	Y

D. AUTHORITY

Issuing Authority	CDIAC Nbr	Principal Amt
Oakley Public Financing Authority	2004-1275	\$17,150,000.00

MISCELLANEOUS

Issue 2004-1275 will be removed from issue 2004-1276 on the 11/12 MKR Calendar after it's been published.

2012 MARKS ROOS FISCAL STATUS REPORT

<u>Date</u>	Amount(s)	Issuing Entity, County, Type of Debt, Purpose	Rating(s) <u>Enhancmt</u>	Type of	f <u>Role Participant</u>	Maturity Date/ <u>Type</u>	<u>Interest</u>
07-15-1998	\$6,610,000	Pittsburg Infrastructure Financing Authority Contra Costa CDIAC Number: 1998-1406 Revenue bond Multiple Capital Improvements, Public Works ReAD No 1998 Series A Refunding	M:Baa3	Neg	(BC) Orrick Herrington (TR) US Bank Corp Trust (UW) Piper Jaffray Inc	09-02-24 Comb	TIC: NIC:5.677

YEARLY FISCAL STATUS REPORT INFORMATION

A. FUND BALANCES B.	B. ISSUANCE FEE
---------------------	-----------------

<u>Year</u> 11/12	Principal Amt Outstanding \$0	Minimum Bond <u>Reserve</u> \$0	Capitalized <u>Interest</u> \$0	Bond Reserve Fund \$0	<u>Issuance Cost</u> \$0	
C. TEETER PLAN		D. INVESTMENT CONTRACT (Current Year Only)		r Only)	E. PROFESSIONAL	SERVICE FEE (Current Year Only)
		Maturity	Commission	Interest		Service
Teeter Plan P	articipant	<u>Date</u>	Amount	<u>Earn</u>	Type of Service	<u>Amount</u>
Y		9/2/2024	NR	NR	Trustee	\$1,281
					Consultant	\$7,826

F. LOCAL OBLIGORS

			Purchase or	Loan Amount		Current Year	Delin	quency	
Type	<u>Issuer</u>	Date of Loan	Loan Amount	Outstanding	CDIAC Nbr	Admin Fees	Rate	Reported	Tax Type
Purchase	Pittsburg		\$11,996,000.00		1998-1407	\$15,656.18			
Purchase	Pittsburg Infrastructure Financing Authority		\$6,290,000.00		2002-0014				
		Total	\$18,286,000.00	\$0.00					

MISCELLANEOUS

Issue 1998-1406 will be removed from issue 1998-1407 on the 11/12 MKR Calendar after it's been published.

2012 MARKS ROOS FISCAL STATUS REPORT

<u>Date</u>	Amount(s)	Issuing Entity, <u>County, Type of Debt, Purpose</u>	Rating(s) Enhancmt	Type of <u>Sale</u>	Role Participant	Maturity Date/ <u>Type</u>	<u>Interest</u>
07-15-1998	\$6,290,000	Pittsburg Infrastructure Financing Authority Contra Costa CDIAC Number: 2002-0014 Revenue bond Multiple Capital Improvements, Public Works ReAD No 1998-1 Series B Refunding	NR	Neg	(BC) Orrick Herrington (TR) US Bank Corp Trust (UW) Piper Jaffray Inc	09-02-24 Comb	TIC: NIC:5.677

YEARLY FISCAL STATUS REPORT INFORMATION

A FUND RALANCES	B. ISSUANCE FEE

	Principal Amt	Minimum Bond	Capitalized	Bond Reserve		
<u>Year</u>	Outstanding	Reserve	Interest	<u>Fund</u>	Issuance Cost	
11/12	\$0	\$0	\$0	\$0	\$0	
C. TEETER	PLAN	D. INVESTMENT	CONTRACT (Current Y	Year Only)	E. PROFESSIONAL	SERVICE FEE (Current Year Only)
		Maturity	Commission	Interest		Service
Teeter Plan I	<u>Participant</u>	<u>Date</u>	Amount	<u>Earn</u>	Type of Service	<u>Amount</u>
Y		9/2/2024	NR	NR	Trustee	\$1,219
					Consultant	\$7,447

2012 MARKS ROOS FISCAL STATUS REPORT

<u>Date</u>	Amount(s)	Issuing Entity, County, Type of Debt, Purpose	Rating(s) Enhancmt	Type of Sale	Role Participant	Maturity Date/ <u>Type</u>	<u>Interest</u>
07-15-1998	\$11,996,000	Pittsburg Contra Costa CDIAC Number: 1998-1407 Special assessment bond Multiple Capital Improvements, Public Works ReAD No 1998-1 Refunding	NR	Neg	(BC) Orrick Herrington (TR) Pittsburg (UW) Pittsburg Infra FA	09-02-24 Serial	TIC: NIC:6.459

LOCAL OBLIGOR INFORMATION

A. FUND BALANCES	Authority	B. DELINQUENCY	C. TEETER PLAN

	Principal Amt	Minimum Bond	Capitalized	Bond Reserve	Reserve		
<u>Year</u>	Outstanding	Reserve	Interest	<u>Fund</u>	Fund (%)	Rate(%)	Teeter Plan Participant
11/12	\$0	\$0	\$0	\$0		2.46	Y

D. AUTHORITY

Issuing Authority	CDIAC Nbr	Principal Amt
Pittsburg Infrastructure Financing Authority	1998-1406	\$6,610,000.00

2012 MARKS ROOS FISCAL STATUS REPORT

<u>Date</u>	Amount(s)	Issuing Entity, County, Type of Debt, Purpose	Rating(s) <u>Enhancmt</u>	Type of Sale	f <u>Role Participant</u>	Maturity Date/ <u>Type</u>	<u>Interest</u>
08-16-2011	\$17,840,000	Pittsburg Infrastructure Financing Authority Contra Costa CDIAC Number: 2011-1062 Revenue bond Multiple Capital Improvements, Public Works Senior Series A & Sub Series B Refunding	S:AA+/A Ins	Neg	(BC) Meyers Nave (FA) The PFM Group (EN) Assured Guaranty Corp (TR) The Bank of NY Mellon (UW) Piper Jaffray & Co	09-02-31 Comb	TIC: 4.615 NIC:

YEARLY FISCAL STATUS REPORT INFORMATION

A. FUND BALANCES	B. ISSUANCE FEE
------------------	-----------------

	Principal Amt	Minimum Bond	Capitalized	Bond Reserve				
Year	Outstanding	Reserve	<u>Interest</u>	<u>Fund</u>	Issuance Cost			
11/12	\$17,840,000	\$1,588,621	\$0	\$1,616,392	\$581,695			
C. TEETER PLAN		D. INVESTMENT CONTRACT (Current Year Only)			E. PROFESSIONAL SERVICE FEE (Current Year Only)			
		Maturity	Commission	Interest		Service		
Teeter Plan P	Participant	<u>Date</u>	<u>Amount</u>	<u>Earn</u>	Type of Service	<u>Amount</u>		
Y		9/2/2031	\$0	\$0	Trustee	\$11,200		
					Consultant	\$23,859		

			Purchase or	Loan Amount		Current Year	Delin	quency	
Type	<u>Issuer</u>	Date of Loan	Loan Amount	Outstanding	CDIAC Nbr	Admin Fees	Rate	Reported	Tax Type
Purchase	Pittsburg		\$18,580,000.00		2012-1776				
		Total	\$18,580,000.00	\$0.00					

2012 MARKS ROOS FISCAL STATUS REPORT

<u>Date</u>	Amount(s)	Issuing Entity, County, Type of Debt, Purpose	Rating(s) Enhancmt	Type of <u>Sale</u>	f <u>Role Participant</u>	Maturity Date/ <u>Type</u>	<u>Interest</u>
08-16-2011	\$18,580,000	Pittsburg Contra Costa CDIAC Number: 2012-1776 Special assessment bond Multiple Capital Improvements, Public Works Reassessment Dist No 2011-1 Refunding	NR	Neg	(BC) Meyers Nave (PU) Pittsburg Infra FA (TR) Pittsburg	09-02-31 Serial	TIC: NIC:

LOCAL OBLIGOR INFORMATION

A. FUND BALANCES				B. DELINQUENCY	C. TEETER PLAN
			Authority	•	
	 	~	 Dagamera		

	r filicipai Ailit	Millillium Dona	Capitanzeu	Dona Reserve	reser ve		
<u>Year</u>	Outstanding	Reserve	<u>Interest</u>	Fund	Fund (%)	Rate(%)	Teeter Plan Participant
11/12	\$17,511,947	\$0	\$0	\$0		2.16	Y

D. AUTHORITY

Issuing Authority	CDIAC Nbr	Principal Amt
Pittsburg Infrastructure Financing Authority	2011-1062	\$17,840,000.00

2012 MARKS ROOS FISCAL STATUS REPORT

<u>Date</u>	Amount(s)	Issuing Entity, County, Type of Debt, Purpose	Rating(s) Enhancmt	Type of <u>Sale</u>	Role Participant	Maturity Date/ <u>Type</u>	<u>Interest</u>
11-16-2000	\$25,720,000	Richmond Joint Powers Financing Authority Contra Costa CDIAC Number: 2000-1736 Tax allocation bond Redevelopment, Multiple Purposes Series A	S:AAA M:Aaa Ins	Neg	(BC) Orrick Herrington (FA) C M de Crinis (EN) MBIA Corp (TR) Union Bank of CA (UW) Stone & Youngberg	09-01-29 Comb	TIC: NIC:4.87

YEARLY FISCAL STATUS REPORT INFORMATION

A. FUND BALANCES	B. ISSUANCE FEE
A. FUND BALANCES	B. ISSUANCE FEE

<u>Year</u> 11/12	Principal Amt Outstanding \$13,825,000	Minimum Bond <u>Reserve</u> \$1,759,462	Capitalized <u>Interest</u> \$0	Bond Reserve <u>Fund</u> \$1,808,215	<u>Issuance Cost</u> \$0
C. TEETER PLAN		D. INVESTMENT	CONTRACT (Current)	Year Only)	E. PROFESSIONAL SERVICE FEE (Current Year Only)
		Maturity	Commission	Interest	Service

Teeter Plan ParticipantDateAmountEarnType of ServiceAmountY11/1/2030NRNRTrustee\$2,135Disclosure\$1,550

			Purchase or	Loan Amount		Current Year	Delir	quency	
Type	<u>Issuer</u>	Date of Loan	Loan Amount	Outstanding	CDIAC Nbr	Admin Fees	Rate	Reported	Tax Type
Loan	Richmond Community Redevelopment	11-01-2000	\$25,720,000.00	\$13,825,000.00		\$0.00	0		Tax Increment
		Total	\$25,720,000.00	\$13,825,000.00					

2012 MARKS ROOS FISCAL STATUS REPORT

Disclosure

\$1,550

<u>Date</u>	Amount(s)	Issuing Entity, County, Type of Debt, Purpose	Rating(s) <u>Enhancmt</u>	Type of <u>Sale</u>	f <u>Role Participant</u>	Maturity Date/ <u>Type</u>	<u>Interest</u>
11-16-2000	\$5,795,000	Richmond Joint Powers Financing Authority Contra Costa CDIAC Number: 2000-1737 Tax allocation bond Redevelopment, Multiple Purposes Series B Federally Taxable	S:AAA M:Aaa Ins	Neg	(BC) Orrick Herrington (FA) C M de Crinis (EN) MBIA Corp (TR) Union Bank of CA (UW) Stone & Youngberg	09-01-29 Comb	TIC: NIC:7.624

YEARLY FISCAL STATUS REPORT INFORMATION

<u>Year</u> 11/12	Principal Amt Outstanding \$3,155,000	Minimum Bond <u>Reserve</u> \$466,371	Capitalized <u>Interest</u> \$0	Bond Reserve <u>Fund</u> \$480,448	<u>Issuance Cost</u> \$0	
C. TEETER PLAN		D. INVESTMENT	D. INVESTMENT CONTRACT (Current Year Only)		E. PROFESSIONAL	SERVICE FEE (Current Year Only)
		Maturity	Commission	Interest		Service
Teeter Plan Pa	articipant	<u>Date</u>	<u>Amount</u>	<u>Earn</u>	Type of Service	<u>Amount</u>
Y		11/1/2030	NR	NR	Trustee	\$2,135

			Purchase or	Loan Amount		Current Year	Delin	quency	
Type	<u>Issuer</u>	Date of Loan	Loan Amount	Outstanding	CDIAC Nbr	Admin Fees	Rate	Reported	Tax Type
Loan	Richmond Community Redevelopment	11-01-2000	\$5,795,000.00	\$3,155,000.00		\$0.00	0		Tax Increment
		Total	\$5,795,000,00	\$3,155,000,00					

2012 MARKS ROOS FISCAL STATUS REPORT

<u>Date</u>	Amount(s)	Issuing Entity, County, Type of Debt, Purpose	Rating(s) Enhancmt	Type of <u>Sale</u>	Role Participant	Maturity Date/ <u>Type</u>	<u>Interest</u>
07-01-2003	\$11,075,000	Richmond Joint Powers Financing Authority Contra Costa CDIAC Number: 2003-0823 Revenue bond Street Construction and Improvements ReAD No 2003-01 Series 2003 A	NR	Neg	(BC) Orrick Herrington (TR) Union Bank of CA (UW) Stone & Youngberg	09-02-19 Serial	TIC: NIC:4.833
YEARLY FISO	CAL STATUS REP	ORT INFORMATION					

A. FUND BALANCES	B. ISSUANCE FEE

	Principal Amt	Minimum Bond	Capitalized	Bond Reserve		
Year	Outstanding	Reserve	<u>Interest</u>	<u>Fund</u>	Issuance Cost	
<u>Year</u> 11/12	\$0	\$0	\$0	\$0	\$0	
C. TEETER	PLAN	D. INVESTMENT	CONTRACT (Current Y	Year Only)	E. PROFESSIONAL	SERVICE FEE (Current Year Only)
		Maturity	Commission	Interest		Service
Teeter Plan I	<u>Participant</u>	Date	Amount	Earn	Type of Service	<u>Amount</u>
Y			NR	NR		

			Purchase or	Loan Amount		Current Year	Delin	quency	
Type	<u>Issuer</u>	Date of Loan	Loan Amount	Outstanding	CDIAC Nbr	Admin Fees	Rate	Reported	Tax Type
Purchase	Richmond		\$9,740,000.00		2003-0825				
		Total	\$9,740,000.00	\$0.00					

2012 MARKS ROOS FISCAL STATUS REPORT

<u>Date</u>	Amount(s)	Issuing Entity, County, Type of Debt, Purpose	Rating(s) Enhancmt	Type of Sale	Role Participant	Maturity Date/ <u>Type</u>	Interest
07-01-2003	\$9,740,000	Richmond Contra Costa CDIAC Number: 2003-0825 Special assessment bond Street Construction and Improvements ReAD No 2003-01 Refunding	NR	Neg	(BC) Orrick Herrington (TR) Richmond (UW) Richmond JPFA	09-02-19 Serial	TIC: NIC:5.769

LOCAL OBI	LOCAL OBLIGOR INFORMATION									
A. FUND B	ALANCES				Authority	B. DELINQUENCY	C. TEETER PLAN			
<u>Year</u> 11/12	Principal Amt Outstanding \$5,585,000	Minimum Bond Reserve \$564,000	Capitalized <u>Interest</u> \$0	Bond Reserve Fund \$564,000	Reserve Fund (%) 100	Rate(%) 0.73	<u>Teeter Plan Participant</u> Y			
D. AUTHO	RITY									
Issuing Aut	<u>hority</u>			CDIAC Nbr	Principa	al Amt				
Richmond Joi	nt Powers Financing Auth	nority		2011-1310	\$5,640,0	00.00				
LOCAL OBI	LIGOR INFORMATION	N								
A. FUND B	ALANCES				Authority	B. DELINQUENCY	C. TEETER PLAN			
<u>Year</u> 11/12	Principal Amt Outstanding \$5,585,000	Minimum Bond Reserve \$564,000	Capitalized <u>Interest</u> \$0	Bond Reserve Fund \$564,000	Reserve Fund (%) 100	Rate(%) 0.73	<u>Teeter Plan Participant</u> Y			
D. AUTHORITY										
<u>Issuing Authority</u> <u>CDIAC Nbr</u> <u>Principal Amt</u>										
Richmond Joi	nt Powers Financing Auth	nority		2003-0823	\$11,075,	,000.00				

2012 MARKS ROOS FISCAL STATUS REPORT

MISCELLANEOUS

Issue 2003-0823 will be removed from issue 2003-0825 on the 11/12 MKR Calendar after it's been published.

2012 MARKS ROOS FISCAL STATUS REPORT

<u>Date</u>	Amount(s)	Issuing Entity, County, Type of Debt, Purpose	Rating(s) Enhancmt	Type of <u>Sale</u>	Role Participant	Maturity Date/ <u>Type</u>	<u>Interest</u>
08-14-2003	\$16,080,000	Richmond Joint Powers Financing Authority Contra Costa CDIAC Number: 2003-1282 Tax allocation bond	S:AAA/A- F:AAA	Neg	(BC) Orrick Herrington (EN) MBIA Corp (TR) Union Bank of CA (UW) RBC Dain Rauscher	09-01-25 Comb	TIC: NIC:4.946
		Redevelopment, Multiple Purposes Series A	Ins		(CW) KDC Dail Rauscher		

YEARLY FISCAL STATUS REPORT INFORMATION

A. FUND BALANCES	B. ISSUANCE FEE
A. FUND BALANCES	B. ISSUANCE FEE

	Principal Amt	Minimum Bond	Capitalized	Bond Reserve	
<u>Year</u>	Outstanding	Reserve	<u>Interest</u>	<u>Fund</u>	Issuance Cost
11/12	\$14,290,000	\$804,000	\$0	\$804,000	\$0

C. TEETER PLAN

D. INVESTMENT CONTRACT (Current Year Only)

E. PROFESSIONAL SERVICE FEE (Current Year Only)

Service

	Maturity	Commission	Interest		Sel vice
Teeter Plan Participant	Date	Amount	<u>Earn</u>	Type of Service	<u>Amount</u>
Y	9/1/2025	NR	NR	Trustee	\$1,678
				Disclosure	\$300

			Purchase or	Loan Amount		Current Year	Delir	quency	
Type	<u>Issuer</u>	Date of Loan	Loan Amount	Outstanding	CDIAC Nbr	Admin Fees	Rate	Reported	Tax Type
Loan	Richmond Community Redevelopment	08-01-2003	\$16,080,000.00	\$14,290,000.00		\$0.00	0		Tax Increment
		Total	\$16,080,000,00	\$14.290.000.00					

2012 MARKS ROOS FISCAL STATUS REPORT

<u>Date</u>	Amount(s)	Issuing Entity, County, Type of Debt, Purpose	Rating(s) Enhancmt	Type of <u>Sale</u>	Role Participant	Maturity Date/ <u>Type</u>	<u>Interest</u>
08-14-2003	\$12,500,000	Richmond Joint Powers Financing Authority Contra Costa CDIAC Number: 2003-1283 Tax allocation bond Redevelopment, Multiple Purposes Series B Federally Taxable	S:AAA/A- F:AAA Ins	Neg	(BC) Orrick Herrington (EN) MBIA Corp (TR) Union Bank of CA (UW) RBC Dain Rauscher	09-01-25 Comb	TIC: 5.502 NIC:

YEARLY FISCAL STATUS REPORT INFORMATION

A. FUND BALANCES	B. ISSUANCE FEE

<u>Year</u> 11/12	Principal Amt Outstanding \$10,990,000	Minimum Bond Reserve \$625,000	Capitalized <u>Interest</u> \$0	Bond Reserve Fund \$625,000	<u>Issuance Cost</u> \$0
C. TEETER PLAN		D. INVESTMENT	CONTRACT (Current	Year Only)	E. PROFESSIONAL SERVICE FEE (Current Year Only)

Service Maturity Commission Interest **Teeter Plan Participant** Date Type of Service <u>Amount</u> **Amount Earn** Y 9/1/2025 NR NR Trustee \$1,678 Disclosure \$300

			Purchase or	Loan Amount		Current Year	Delir	quency	
Type	Issuer	Date of Loan	Loan Amount	Outstanding	CDIAC Nbr	Admin Fees	Rate	Reported	Tax Type
Loan	Richmond Community Redevelopment	08-01-2003	\$12,500,000.00	\$10,990,000.00			0		Tax Increment
		Total	\$12,500,000.00	\$10,990,000.00					

2012 MARKS ROOS FISCAL STATUS REPORT

E. PROFESSIONAL SERVICE FEE (Current Year Only)

<u>Date</u>	Amount(s)	Issuing Entity, County, Type of Debt, Purpose	Rating(s) Enhancmt	Type of <u>Sale</u>	Role Participant	Maturity Date/ <u>Type</u>	<u>Interest</u>
10-15-2004	\$15,000,000	Richmond Joint Powers Financing Authority Contra Costa CDIAC Number: 2004-1515 Tax allocation bond Redevelopment, Multiple Purposes Series A Federally Taxable	S:AAA/A- F:AAA Ins	Neg	(BC) Orrick Herrington (EN) XL Capital Assurance (TR) Union Bank of CA (UW) RBC Dain Rauscher	09-01-26 Comb	TIC: NIC:5.302

YEARLY FISCAL STATUS REPORT INFORMATION

A. FUND BALANCES

B. ISSUANCE FEE

	Principal Amt	Minimum Bond	Capitalized	Bond Reserve	
<u>Year</u>	Outstanding	Reserve	Interest	<u>Fund</u>	Issuance Cost
11/12	\$13,785,000	\$1,499,729	\$0	\$1,499,753	\$0

C. TEETER PLAN

D. INVESTMENT CONTRACT (Current Year Only)

Service Maturity Commission Interest Type of Service **Teeter Plan Participant Earn Amount Date Amount** NR NR Trustee \$1,730 Disclosure \$300

			Purchase or	Loan Amount		Current Year	Delin	iquency		
Type	<u>Issuer</u>	Date of Loan	Loan Amount	Outstanding	CDIAC Nbr	Admin Fees	Rate	Reported	Tax Type	
Loan	Richmond Community Redevelopment	10-01-2004	\$10,000,000.00	\$9,190,000.00		\$0.00	0		Tax Increment	
Loan	Richmond Community Redevelopment	10-01-2004	\$5,000,000.00	\$4,595,000.00		\$0.00	0		Tax Increment	
Purchase	Richmond Joint Powers Financing Authority		\$2,000,000.00		2004-1513					
		Total	\$17,000,000.00	\$13,785,000.00						

2012 MARKS ROOS FISCAL STATUS REPORT

Disclosure

\$300

<u>Date</u>	Amount(s)	Issuing Entity, County, Type of Debt, Purpose	Rating(s) <u>Enhancmt</u>	Type of Sale	f <u>Role Participant</u>	Maturity Date/ <u>Type</u>	<u>Interest</u>
10-15-2004	\$2,000,000	Richmond Joint Powers Financing Authority Contra Costa	S:AAA/A-	Neg	(BC) Orrick Herrington (EN) XL Capital Assurance	09-01-26 Comb	TIC: NIC:4.27
		CDIAC Number: 2004-1513	F:AAA		(TR) Union Bank of CA		1,10.
		Tax allocation bond			(UW) RBC Dain Rauscher		
		Multifamily Housing	Ins				
		Hsg Set-Aside Series B					

YEARLY FISCAL STATUS REPORT INFORMATION

A. FUND BALANCES	B. ISSUANCE FEE
A. FUND BALANCES	B. ISSUANCE FEE

<u>Year</u> 11/12	Outstanding \$1,510,000	Reserve \$199,964	Interest \$0	Fund \$199,967	<u>Issuance Cost</u> \$0			
C. TEETER PLAN		D. INVESTMENT	CONTRACT (Current	Year Only)	E. PROFESSIONAL SERVICE FEE (Current Year Onl			
		Maturity	Commission	Interest		Service		
Teeter Plan	Participant	Date	Amount	<u>Earn</u>	Type of Service	<u>Amount</u>		
Y			NR	NR	Trustee	\$1,740		

			Purchase or	Loan Amount		Current Year	Delir	quency	
Type	<u>Issuer</u>	Date of Loan	Loan Amount	Outstanding	CDIAC Nbr	Admin Fees	Rate	Reported	Tax Type
Loan	Richmond Community Redevelopment	10-01-2004	\$2,000,000.00	\$1,510,000.00		\$0.00	0		Tax Increment
		Total	\$2,000,000.00	\$1.510.000.00					

2012 MARKS ROOS FISCAL STATUS REPORT

<u>Date</u>	Amount(s)	Issuing Entity, County, Type of Debt, Purpose	Rating(s) <u>Enhancmt</u>	Type of <u>Sale</u>	Role Participant	Maturity Date/ <u>Type</u>	<u>Interest</u>
02-14-2006	\$9,770,000	Richmond Joint Powers Financing Authority Contra Costa CDIAC Number: 2006-0020 Revenue bond Multiple Capital Improvements, Public Works Country Club Vista ReAD No 1999-01 Ser A & Sub Ser B	S:AAA M:Aaa Ins	Neg	(BC) Orrick Herrington (FA) RBC Capital Mkts LLC (EN) Ambac (TR) Union Bank of CA (UW) M L Stern & Co	09-02-30 Comb	TIC: NIC:5.038

YEARLY FISCAL STATUS REPORT INFORMATION

A. FUND BALANCES	B. ISSUANCE FEE

<u>Year</u> 11/12	Principal Amt Outstanding \$7,930,000	Minimum Bond Reserve \$839,190	Capitalized <u>Interest</u> \$0	Bond Reserve <u>Fund</u> \$864,544	<u>Issuance Cost</u> \$0		
C. TEETER PLAN		D. INVESTMENT	CONTRACT (Current	Year Only)	E. PROFESSIONAL	SERVICE FEE (Cur	rent Year Only)
		Maturity	Commission	Interest		Service	
Teeter Plan l	<u>Participant</u>	<u>Date</u>	Amount	<u>Earn</u>	Type of Service	Amount	
Y			NR	NR	Consultant	\$5,427	
					Disclosure	\$1,600	

			Purchase or	Loan Amount		Current Year	Delin	quency	
Type	<u>Issuer</u>	Date of Loan	Loan Amount	Outstanding	CDIAC Nbr	Admin Fees	Rate	Reported	Tax Type
Purchase	Richmond		\$12,310,000.00		2006-0021				
		Total	\$12,310,000.00	\$0.00					

Richmond Joint Powers Financing Authority

2012 MARKS ROOS FISCAL STATUS REPORT

<u>Date</u>	Amount(s)	Issuing Entity, County, Type of Debt, F	<u>Purpose</u>			ating(s) nhancmt	Type of <u>Sale</u>		articipant	Maturity Date/ <u>Type</u>	<u>Interest</u>
02-14-2006	\$12,310,000	Richmond Contra Costa CDIAC Number: 2006-C Special assessment bond Multiple Capital Improve Country Club Vista ReA Refunding	ements, Public Works		N	R	Neg	(BC) (FA) (TR) (UW)	Orrick Herrington RBC Capital Mkts LLC Union Bank of CA Richmond JPFA	09-02-30 Serial	TIC: NIC:5.038
LOCAL OBI	LIGOR INFORMAT	ION									
A. FUND B	ALANCES				Authority	B. DE	LINQUEN	CY	C. TEETER PLAN		
<u>Year</u> 11/12	Principal Amt Outstanding \$10,470,000	Minimum Bond <u>Reserve</u> \$0	Capitalized Interest \$0	Bond Reserve Fund \$0	Reserve Fund (%)	Rate(<u>%)</u>		<u>Teeter Plan Participant</u> Y		
D. AUTHO	RITY										
Issuing Aut	<u>hority</u>			CDIAC Nbr	<u>Princi</u>	pal Amt					
Richmond Joi	nt Powers Financing	Authority		2006-0207	\$2,540	0,000.00					
LOCAL OBI	LIGOR INFORMAT	ION									
A. FUND B	ALANCES				Authority	B. DE	LINQUEN	CY	C. TEETER PLAN		
<u>Year</u> 11/12	Principal Amt Outstanding \$10,470,000	Minimum Bond <u>Reserve</u> \$0	Capitalized <u>Interest</u> \$0	Bond Reserve Fund \$0	Reserve Fund (%)	<u>Rate(</u>	<u>%)</u>		<u>Teeter Plan Participant</u> Y		
D. AUTHO	RITY										
Issuing Aut	<u>hority</u>			CDIAC Nbr	Princi	pal Amt					

\$9,770,000.00

2006-0020

2012 MARKS ROOS FISCAL STATUS REPORT

<u>Date</u>	Amount(s)	Issuing Entity, County, Type of Debt, Purpose	Rating(s) <u>Enhancmt</u>	Type of <u>Sale</u>	Role Participant	Maturity Date/ <u>Type</u>	<u>Interest</u>
02-14-2006	\$2,540,000	Richmond Joint Powers Financing Authority Contra Costa CDIAC Number: 2006-0207 Revenue bond Multiple Capital Improvements, Public Works Country Club Vista ReAD No 1999-01 Ser A-T Federally Taxable	S:AAA M:Aaa Ins	Neg	(BC) Orrick Herrington (FA) RBC Capital Mkts LLC (EN) Ambac (TR) Union Bank of CA (UW) M L Stern & Co	09-02-30 Term	TIC: NIC:5.038

YEARLY FISCAL STATUS REPORT INFORMATION

UANCE FI	EЕ
UP	NCE F

	Principal Amt	Minimum Bond	Capitalized	Bond Reserve		
Year	Outstanding	Reserve	Interest	<u>Fund</u>	Issuance Cost	
11/12	\$2,540,000	\$0	\$0	\$0	\$0	
C. TEETER PLAN		D. INVESTMENT O	CONTRACT (Current)	Year Only)	E. PROFESSIONAL	SERVICE FEE (Current Year Only)
		Maturity	Commission	Interest		Service
Teeter Plan Pa	articipant	<u>Date</u>	<u>Amount</u>	<u>Earn</u>	Type of Service	<u>Amount</u>
Y			NR	NR	Consultant	\$5,427
					Disclosure	\$1,600

			Purchase or	Loan Amount		Current Year	Delir	quency	
Type	Issuer	Date of Loan	Loan Amount	Outstanding	CDIAC Nbr	Admin Fees	Rate	Reported	Tax Type
Purchase	Richmond		\$12,310,000.00		2006-0021				
		Total	\$12,310,000.00	\$0.00					

D. AUTHORITY **Issuing Authority**

Richmond Joint Powers Financing Authority

2012 MARKS ROOS FISCAL STATUS REPORT

Principal Amt

\$9,770,000.00

<u>Date</u>	Amount(s)	Issuing Entity, County, Type of Debt, F	<u>Purpose</u>			nting(s) nhancmt	Type of <u>Sale</u>		articipant	Maturity Date/ <u>Type</u>	<u>Interest</u>
02-14-2006	\$12,310,000	Richmond Contra Costa CDIAC Number: 2006-0 Special assessment bond Multiple Capital Improve Country Club Vista ReA Refunding	ements, Public Works		N	3	Neg	(BC) (FA) (TR) (UW)	Orrick Herrington RBC Capital Mkts LLC Union Bank of CA Richmond JPFA	09-02-30 Serial	TIC: NIC:5.038
LOCAL OBL	IGOR INFORMAT	ION									
A. FUND BA	ALANCES				Authority	B. DE	LINQUEN	ICY	C. TEETER PLAN		
<u>Year</u> 11/12	Principal Amt Outstanding \$10,470,000	Minimum Bond Reserve \$0	Capitalized Interest \$0	Bond Reserve Fund \$0	Reserve Fund (%)	Rate(4	<u>%)</u>		<u>Teeter Plan Participant</u> Y		
D. AUTHOI	RITY										
Issuing Auth	<u>ority</u>			CDIAC Nbr	<u>Princi</u>	pal Amt					
Richmond Join	t Powers Financing A	Authority		2006-0207	\$2,540	,000.00					
LOCAL OBL	IGOR INFORMAT	ION									
A. FUND BA					Authority	B. DE	LINQUEN	ICY	C. TEETER PLAN		
<u>Year</u> 11/12	Principal Amt Outstanding \$10,470,000	Minimum Bond <u>Reserve</u> \$0	Capitalized <u>Interest</u> \$0	Bond Reserve Fund \$0	Reserve Fund (%)	Rate(*	<u>%)</u>		<u>Teeter Plan Participant</u> Y		

CDIAC Nbr

2006-0020

2012 MARKS ROOS FISCAL STATUS REPORT

<u>Date</u>	Amount(s)	Issuing Entity, County, Type of Debt, Purpose	Rating(s) Enhancmt	Type of <u>Sale</u>	Role Participant	Maturity Date/ <u>Type</u>	<u>Interest</u>
04-12-2007	\$12,540,000	Richmond Joint Powers Financing Authority Contra Costa CDIAC Number: 2006-1391 Conduit revenue bond Multifamily Housing Westridge at Hilltop Apts Refunding	M:Baa3	Neg	(BC) Orrick Herrington (TR) Wells Fargo Bank NA (UW) M L Stern & Co	12-15-33 Comb	TIC: NIC:4.837

YEARLY FISCAL STATUS REPORT INFORMATION

<u>Year</u> 11/12	Principal Amt Outstanding \$11,635,000	Minimum Bond <u>Reserve</u> \$889,438	Capitalized <u>Interest</u> \$0	Bond Reserve Fund \$889,446	<u>Issuance Cost</u> \$0			
C. TEETER PLAN		D. INVESTMENT C	ONTRACT (Current Year	Only)	E. PROFESSIONAL SERVICE FEE (Current Year Only)			
		Maturity	Commission	Interest		Service		
<u>Teeter Plan Participant</u> Y		<u>Date</u>	<u>Amount</u>	<u>Earn</u>	Type of Service	<u>Amount</u>		
			NR	NR	Trustee	\$3,000		
					Disclosure	\$1,250		

			Purchase or	Loan Amount		Current Year	Delinquency		
Type	Issuer	Date of Loan	Loan Amount	Outstanding	CDIAC Nbr	Admin Fees	Rate	Reported	Tax Type
Loan	Richmond Community Redevelopment	04-01-2007	\$12,540,000.00	\$11,635,000.00		\$0.00	0		Tax Increment
		Total	\$12,540,000.00	\$11,635,000.00					

2012 MARKS ROOS FISCAL STATUS REPORT

Disclosure

\$1,600

<u>Date</u>	Amount(s)	Issuing Entity, County, Type of Debt, Purpose	Rating(s) <u>Enhancmt</u>	Type o <u>Sale</u>	f <u>Role Participant</u>	Maturity Date/ <u>Type</u>	<u>Interest</u>
12-16-20	\$5,640,000	Richmond Joint Powers Financing Authority Contra Costa CDIAC Number: 2011-1310 Revenue bond Multiple Capital Improvements, Public Works Series A Refunding	NR	Neg	(BC) Orrick Herrington (TR) Union Bank NA (UW) E J De La Rosa	09-02-19 Serial	TIC: NIC:3.854

YEARLY FISCAL STATUS REPORT INFORMATION

A TUND DAY ANGEG	B. ISSUANCE FEE
A. FUND BALANCES	D. ISSUANCE FEE

<u>Year</u> 11/12	Principal Amt Outstanding \$5,640,000	Minimum Bond Reserve \$564,000	Capitalized <u>Interest</u> \$0	Bond Reserve <u>Fund</u> \$564,000	Issuance Cost \$222,918			
C. TEETER PLAN		D. INVESTMENT CONTRACT (Current Year Only)			E. PROFESSIONAL SERVICE FEE (Current Year Only)			
<u>Teeter Plan Participant</u> Y		Maturity	Commission	Interest	Service			
		<u>Date</u>	Amount	<u>Earn</u>	Type of Service	<u>Amount</u>		
		NR		NR	Trustee	\$833		
					Consultant	\$3,639		

		Purchase or		Loan Amount		Current Year Delinquency				
Type	<u>Issuer</u>	Date of Loan	Loan Amount	Outstanding	CDIAC Nbr	Admin Fees	Rate	Reported	Tax Type	
Purchas	e Richmond		\$9,740,000.00		2003-0825					
		Total	\$9,740,000.00	\$0.00						

2012 MARKS ROOS FISCAL STATUS REPORT

<u>Date</u>	Amount(s)	Issuing Entity, County, Type of Debt, Purpose	Rating(s) Enhancmt	Type of <u>Sale</u>	Role Participant	Maturity Date/ <u>Type</u>	<u>Interest</u>
07-01-2003	\$9,740,000	Richmond Contra Costa CDIAC Number: 2003-0825 Special assessment bond Street Construction and Improvements ReAD No 2003-01 Refunding	NR	Neg	(BC) Orrick Herrington (TR) Richmond (UW) Richmond JPFA	09-02-19 Serial	TIC: NIC:5.769

LOCAL OBLIGOR INFORMATION

A. FUND I	BALANCES				Authority	B. DELINQUENCY	C. TEETER PLAN			
<u>Year</u> 11/12	Principal Amt Outstanding \$5,585,000	Minimum Bond Reserve \$564,000	Capitalized <u>Interest</u> \$0	Bond Reserve Fund \$564,000	Reserve Fund (%) 100	Rate(%) 0.73	<u>Teeter Plan Participant</u> Y			
D. AUTHO	ORITY									
Issuing Au	<u>thority</u>			CDIAC Nbr	<u>Principa</u>	Principal Amt				
Richmond Joint Powers Financing Authority				2011-1310	\$5,640,0	\$5,640,000.00				
LOCAL OB	LIGOR INFORMATIO	N								
A. FUND I	BALANCES				Authority	B. DELINQUENCY	C. TEETER PLAN			
<u>Year</u> 11/12	Principal Amt Outstanding \$5,585,000	Minimum Bond Reserve \$564,000	Capitalized <u>Interest</u> \$0	Bond Reserve Fund \$564,000	Reserve Fund (%) 100	Rate(%) 0.73	<u>Teeter Plan Participant</u> Y			
D. AUTHO	ORITY									
Issuing Au	<u>thority</u>			CDIAC Nbr	Principa	<u>ll Amt</u>				
Richmond Jo	int Powers Financing Aut	hority		2003-0823	\$11,075,	\$11,075,000.00				

2012 MARKS ROOS FISCAL STATUS REPORT

MISCELLANEOUS

Issue 2003-0823 will be removed from issue 2003-0825 on the 11/12 MKR Calendar after it's been published.



2012 MARKS ROOS FISCAL STATUS REPORT

<u>Date</u>	Amount(s)	Issuing Entity, <u>County, Type of Debt, Purpose</u>	Rating(s) <u>Enhancmt</u>	Type of	f <u>Role Participant</u>	Maturity Date/ <u>Type</u>	<u>Interest</u>
04-05-2001	\$12,997,670	San Pablo Joint Powers Financing Authority Contra Costa CDIAC Number: 2001-0047 Tax allocation bond Redevelopment, Multiple Purposes Tenth Township, Legacy	S:AAA M:Aaa Ins	Neg	(BC) Orrick Herrington (EN) MBIA Corp (TR) US Trust Co of CA (UW) US Bancorp Piper	12-01-29 Comb	TIC: NIC:5.181

YEARLY FISCAL STATUS REPORT INFORMATION

A. FUND BALANCES

B. ISSUANCE FEE

YearOutstandingReserveInterestFundIssuance Cost11/12\$10,658,719\$0\$0\$0

C. TEETER PLAN D. INVESTMENT CONTRACT (Current Year Only) E. PROFESSIONAL SERVICE FEE (Current Year Only)

Teeter Plan ParticipantDateAmountEarnType of ServiceAmountYNRNRTrustee\$2,000

F. LOCAL OBLIGORS

			Purchase or	Loan Amount		Current Year	ar Delinquency		
Type	<u>Issuer</u>	Date of Loan	Loan Amount	Outstanding	CDIAC Nbr	Admin Fees	Rate	Reported	Tax Type
Purchase	San Pablo Redevelopment Agency		\$11,732,670.00		2001-0048	\$0.00			
Purchase	San Pablo Redevelopment Agency		\$1,265,000.00		2001-0049	\$0.00			
		Total	\$12,997,670.00	\$0.00					

MISCELLANEOUS

Email sent to Customer regarding clarification on the 10/11 & 11/12 MKR report figures.

2012 MARKS ROOS FISCAL STATUS REPORT

<u>Date</u>	Amount(s)	Issuing Entity, County, Type of Debt, Purpose	Rating(s) <u>Enhancmt</u>	Type of <u>Sale</u>	f <u>Role Participant</u>	Maturity Date/ <u>Type</u>	<u>Interest</u>
04-05-2001	\$11,732,670	San Pablo Redevelopment Agency Contra Costa CDIAC Number: 2001-0048 Tax allocation bond Redevelopment, Multiple Purposes Tenth Township Refunding	S:AAA M:Aaa Ins	Neg	(BC) Orrick Herrington (EN) MBIA Corp (TR) US Trust Co of CA (UW) San Pablo JPFA	12-01-29 Serial	TIC: NIC: Variable

LOCAL OBLIGOR INFORMATION

A. FUND BALANCES		B. DELINQUENCY	C. TEETER PLAN
	Authority		

	Principal Amt	Minimum Bond	Capitalized	Bond Reserve	Reserve		
<u>Year</u>	Outstanding	Reserve	<u>Interest</u>	Fund	Fund (%)	Rate(%)	Teeter Plan Participant
11/12	\$10,658,719	\$0	\$0	\$0		0	Y

D. AUTHORITY

<u>Issuing Authority</u>	CDIAC Nbr	Principal Amt
San Pablo Joint Powers Financing Authority	2001-0047	\$12,997,670.00

MISCELLANEOUS

Email sent to Customer regarding clarification on the 10/11 & 11/12 MKR report figures.

2012 MARKS ROOS FISCAL STATUS REPORT

<u>Date</u>	Amount(s)	Issuing Entity, County , Type of Debt, Purpose	Rating(s) <u>Enhancmt</u>	Type of <u>Sale</u>	r <u>Role Participant</u>	Maturity Date/ <u>Type</u>	Interest
04-05-2001	\$1,265,000	San Pablo Redevelopment Agency Contra Costa CDIAC Number: 2001-0049 Tax allocation bond Redevelopment, Multiple Purposes Legacy	S:AAA M:Aaa Ins	Neg	(BC) Orrick Herrington (EN) MBIA Corp (TR) US Trust Co of CA (UW) San Pablo JPFA	12-01-29 Serial	TIC: NIC: Variable

LOCAL OBLIGOR INFORMATION

A. FUND BALANCES		B. DELINQUENCY	C. TEETER PLAN
	Authority		

	Principal Amt	Minimum Bond	Capitalized	Bond Reserve	Reserve		
<u>Year</u>	Outstanding	Reserve	<u>Interest</u>	Fund	Fund (%)	Rate(%)	Teeter Plan Participant
11/12	\$1,265,000	\$0	\$0	\$0		0	Y

D. AUTHORITY

Issuing AuthorityCDIAC NbrPrincipal AmtSan Pablo Joint Powers Financing Authority2001-0047\$12,997,670.00

2012 MARKS ROOS FISCAL STATUS REPORT

<u>Date</u>	Amount(s)	Issuing Entity, County, Type of Debt, Purpose	Rating(s) <u>Enhancmt</u>	Type of Sale	f <u>Role Participant</u>	Maturity Date/ <u>Type</u>	<u>Interest</u>
03-03-2004	\$37,755,000	San Pablo Joint Powers Financing Authority Contra Costa	S:AAA	Neg	(BC) Orrick Herrington (EN) Ambac	12-01-32 Comb	TIC: NIC:4.419
		CDIAC Number: 2004-0088	F:AAA		(TR) Wells Fargo Bank NA		
		Tax allocation bond			(UW) Piper Jaffray & Co		
		Redevelopment, Multiple Purposes	Ins		-		
		Tenth Township & Legacy					

YEARLY FISCAL STATUS REPORT INFORMATION

A. FUND BALANCES

B. ISSUANCE FEE

YearOutstandingReserveInterestFundIssuance Cost11/12\$32,830,000\$0\$0\$0

C. TEETER PLAN D. INVESTMENT CONTRACT (Current Year Only) E. PROFESSIONAL SERVICE FEE (Current Year Only)

			Purchase or	Loan Amount		Current Year	Delinquency		
Type	<u>Issuer</u>	Date of Loan	Loan Amount	Outstanding	CDIAC Nbr	Admin Fees	Rate	Reported	Tax Type
Purchase	San Pablo Redevelopment Agency		\$5,795,000.00		2004-0089	\$0.00			
Purchase	San Pablo Redevelopment Agency		\$31,960,000.00		2004-0090	\$0.00			
		Total	\$37,755,000.00	\$0.00					

2012 MARKS ROOS FISCAL STATUS REPORT

<u>Date</u>	Amount(s)	Issuing Entity, County, Type of Debt, Purpose	Rating(s) Enhancmt	Type of <u>Sale</u>	Role Participant	Maturity Date/ <u>Type</u>	<u>Interest</u>
03-03-2004	\$5,795,000	San Pablo Redevelopment Agency Contra Costa CDIAC Number: 2004-0089 Tax allocation bond Redevelopment, Multiple Purposes Legacy	NR	Neg	(BC) Orrick Herrington (TR) Wells Fargo Bank NA (UW) San Pablo JPFA	12-01-32 Serial	TIC: NIC:4.65

LOCAL OBLIGOR INFORMATION

A. FUND BALANCES				B. DELINOUENCY	C. TEETER PLAN
			Authority		
	 	~	 Doggamero		

	Principal Amt	Minimum Bond	Capitalized	Bond Reserve	Reserve		
Year	Outstanding	Reserve	Interest	Fund	Fund (%)	Rate(%)	Teeter Plan Participant
11/12	\$5,675,000	\$0	\$0	\$0		0	Y

D. AUTHORITY

Issuing AuthorityCDIAC NbrPrincipal AmtSan Pablo Joint Powers Financing Authority2004-0088\$37,755,000.00

2012 MARKS ROOS FISCAL STATUS REPORT

<u>Date</u>	Amount(s)	Issuing Entity, County, Type of Debt, Purpose	Rating(s) Enhancmt	Type of <u>Sale</u>	Role Participant	Maturity Date/ <u>Type</u>	Interest
03-03-2004	\$31,960,000	San Pablo Redevelopment Agency Contra Costa CDIAC Number: 2004-0090 Tax allocation bond Redevelopment, Multiple Purposes Tenth Township Refunding	NR	Neg	(BC) Orrick Herrington (TR) Wells Fargo Bank NA (UW) San Pablo JPFA	12-01-30 Serial	TIC: NIC:4.35

LOCAL OBLIGOR INFORMATION

A. FUND BALANCES	4 43 44	B. DELINQUENCY	C. TEETER PLAN
	Authority		

Principal Amt Reserve Capitalized **Minimum Bond Bond Reserve** Interest \$0 **Year** Outstanding Reserve **Fund** Fund (%) Rate(%) Teeter Plan Participant \$0 11/12 \$27,155,000 0

D. AUTHORITY

Issuing AuthorityCDIAC NbrPrincipal AmtSan Pablo Joint Powers Financing Authority2004-0088\$37,755,000.00

2012 MARKS ROOS FISCAL STATUS REPORT

E. PROFESSIONAL SERVICE FEE (Current Year Only)

<u>Date</u>	Amount(s)	Issuing Entity, County, Type of Debt, Purpose	Rating(s) <u>Enhancmt</u>	Type of <u>Sale</u>	Role Participant	Maturity Date/ <u>Type</u>	<u>Interest</u>
10-11-2006	\$31,866,570	San Ramon Public Financing Authority Contra Costa CDIAC Number: 2006-1139 Tax allocation bond Redevelopment, Multiple Purposes Crow Canyon & Alcosta Areas Series A	S:AAA/A- M:Aaa Ins	Neg	(BC) Jones Hall (FA) Gardner Underwood & Bacor (EN) Ambac (TR) The Bank of NY Trust Co (UW) RBC Capital Mkts LLC	02-01-38 1 Comb	TIC: NIC:5.878

YEARLY FISCAL STATUS REPORT INFORMATION

A. FUND BALANCES

B. ISSUANCE FEE

	Principal Amt	Minimum Bond	Capitalized	Bond Reserve	
<u>Year</u>	Outstanding	Reserve	<u>Interest</u>	Fund	Issuance Cost
11/12	\$31,866,570	\$3,186,657	\$0	\$3,186,657	\$0

C. TEETER PLAN D. INVESTMENT CONTRACT (Current Year Only)

Service Commission Interest Maturity **Teeter Plan Participant** Type of Service **Amount Date Amount Earn** NR NR Administration \$1,484 Disclosure \$588

			Purchase or	Loan Amount		Current Year	Delir	iquency	
Type	<u>Issuer</u>	Date of Loan	Loan Amount	Outstanding	CDIAC Nbr	Admin Fees	Rate	Reported	Tax Type
Loan	San Ramon Redevelopment Agency	10-11-2006	\$31,866,570.00	\$31,866,570.00			0		
Purchase	San Ramon Public Financing Authority		\$22,665,000.00		2006-1140				
		Total	\$54,531,570.00	\$31,866,570.00					

2012 MARKS ROOS FISCAL STATUS REPORT

<u>Date</u>	Amount(s)	Issuing Entity, County, Type of Debt, Purpose	Rating(s) <u>Enhancmt</u>	Type of Sale	Role Participant	Maturity Date/ <u>Type</u>	Interest
10-11-2006	\$22,665,000	San Ramon Public Financing Authority Contra Costa CDIAC Number: 2006-1140 Tax allocation bond Redevelopment, Multiple Purposes Crow Canyon & Alcosta Areas Series B Federally Taxable	S:AAA/A- M:Aaa Ins	Neg	(BC) Jones Hall (FA) Gardner Underwood & Bacon (EN) Ambac (TR) The Bank of NY Trust Co (UW) RBC Capital Mkts LLC	02-01-38 Comb	TIC: NIC:5.897

YEARLY FISCAL STATUS REPORT INFORMATION

A. FUND BALANCES	B. ISSUANCE FEE

<u>Year</u> 11/12	Principal Amt Outstanding \$19,335,000	Minimum Bond <u>Reserve</u> \$1,764,287	Capitalized <u>Interest</u> \$0	Bond Reserve <u>Fund</u> \$1,764,287	<u>Issuance Cost</u> \$0		
C. TEETER PLAN		D. INVESTMENT (D. INVESTMENT CONTRACT (Current Year Only)			SERVICE FEE (Current Year Only)	
		Maturity	Commission	Interest	Service		
Teeter Plan Pa	articipant	<u>Date</u>	<u>Amount</u>	<u>Earn</u>	Type of Service	<u>Amount</u>	
Y			NR	NR	Administration	\$1,484	
					Disclosure	\$294	

			Purchase or	Loan Amount		Current Year	nt Year Delinquency		
Type	<u>Issuer</u>	Date of Loan	Loan Amount	Outstanding	CDIAC Nbr	Admin Fees	Rate	Reported	Tax Type
Loan	San Ramon Redevelopment Agency	10-11-2006	\$13,460,000.00	\$11,667,000.00			0		
Loan	San Ramon Redevelopment Agency	10-11-2006	\$9,205,000.00	\$7,668,000.00			0		
		Total	\$22,665,000.00	\$19,335,000.00					

2012 MARKS ROOS FISCAL STATUS REPORT

<u>Date</u>	Amount(s)	Issuing Entity, County, Type of Debt, Purpose	Rating(s) Enhancmt	Type of Sale	Role Participant	Maturity Date/ <u>Type</u>	Interest
03-25-1999	\$9,295,000	South Tahoe Joint Powers Financing Authority El Dorado CDIAC Number: 1999-0162 Revenue bond Redevelopment, Multiple Purposes Area No 1 Refunding	S:BBB-	Neg	(BC) Orrick Herrington (FA) Project Fin Assoc (TR) BNY Mellon Capital (UW) Stone & Youngberg	10-01-30 Comb	TIC: NIC:5.444

YEARLY FISCAL STATUS REPORT INFORMATION

A. FUND BAI	B. ISSUANCE FEE				
	Principal Amt	Minimum Bond	Capitalized	Bond Reserve	

<u>Year</u>	Outstanding	Reserve	<u>Interest</u>	Fund	Issuance Cost			
11/12	\$8,090,000	\$558,651	\$0	\$558,651	\$0			
C. TEETER PLAN		D. INVESTMEN	T CONTRACT (Current Y	Year Only)	E. PROFESSIONAL SERVICE FEE (Current Year Only)			
		Maturity	Commission	Interest		Service		
Teeter Plan	<u>Participant</u>	<u>Date</u>	<u>Amount</u>	<u>Earn</u>	Type of Service	<u>Amount</u>		
N			\$0	\$0	Bank	\$2,550		

			Purchase or	Loan Amount	Current Year Delin		quency		
Type	<u>Issuer</u>	Date of Loan	Loan Amount	Outstanding	CDIAC Nbr	Admin Fees	Rate	Reported	Tax Type
Loan	South Tahoe Redevelopment Agency	04-14-1999	\$9,295,000.00	\$8,090,000.00			0	01-01-2012	Property Tax
		Total	\$9,295,000.00	\$8,090,000.00					

2012 MARKS ROOS FISCAL STATUS REPORT

<u>Date</u>	Amount(s)	Issuing Entity, County, Type of Debt, Purpose	Rating(s) <u>Enhancmt</u>	Type of <u>Sale</u>	Role Participant	Maturity Date/ <u>Type</u>	<u>Interest</u>
07-31-1997	\$186,225,944	Central Valley School Districts Financing Authority Fresno CDIAC Number: 1997-1285 Revenue bond K-12 School Facility Central USD & Clovis USD Refunding	S:AAA M:Aaa Ins	Neg	(BC) Jones Hall (FA) Seidler-Fitzgerald (EN) MBIA Corp (TR) US Trust Co of CA (UW) Miller & Schroeder	02-01-18 Comb	TIC: NIC: 6.224

YEARLY FISCAL STATUS REPORT INFORMATION

A. FUND BALANCES	B. ISSUANCE FEE
------------------	-----------------

	Principal Amt	Minimum Bond	Capitalized	Bond Reserve	
<u>Year</u>	Outstanding	Reserve	<u>Interest</u>	<u>Fund</u>	Issuance Cost
11/12	\$7,388,386	\$0	\$0	\$0	\$0

C. TEETER PLAN

D. INVESTMENT CONTRACT (Current Year Only)

E. PROFESSIONAL SERVICE FEE (Current Year Only)

F. LOCAL OBLIGORS

			Purchase or	Loan Amount		Current Year	Delin	quency	
Type	<u>Issuer</u>	Date of Loan	Loan Amount	Outstanding	CDIAC Nbr	Admin Fees	Rate	Reported	Tax Type
Purchase	Clovis Unified School District		\$164,931,874.00		1997-1286				
Purchase	Central Unified School District		\$21,294,069.00		1997-1287				
		Total	\$186,225,943.00	\$0.00					

MISCELLANEOUS

Issue 1997-1286 Matured on 2-1-2011. 10/11 YFS.

2012 MARKS ROOS FISCAL STATUS REPORT

	Type of Debt, Purpose	Enhancmt	Sale	Role Participant	<u>Type</u>	<u>Interest</u>
Fresno CDIAC N General o	Inified School District Number: 1997-1287 obligation bond ool Facility	S:A	Neg	(BC) Jones Hall (FA) Seidler-Fitzgerald (TR) US Trust Co of CA (UW) Cent Vly SD FA	02-01-18 Serial	TIC: NIC:6.41

LOCAL OBLIGOR INFORMATION

A. FUND BALANCES		B. DELINQUENCY	C. TEETER PLAN
	Authority	-	

Principal Amt Minimum Bond Capitalized Bond Reserve Reserve

Year Outstanding Reserve Interest Fund Fund (%) Rate(%)
11/12 \$9,306,615 \$0 \$0 \$0

D. AUTHORITY

Issuing AuthorityCDIAC NbrPrincipal AmtCentral Valley School Districts Financing Authority1997-1285\$186,225,944.00

2012 MARKS ROOS FISCAL STATUS REPORT

Data	A 4(-)	Issuing Entity,	Rating(s) Enhancmt	Type of Sale		Maturity Date/	<u>Interest</u>
<u>Date</u>	Amount(s)	County, Type of Debt, Purpose	Elmancint	Sale	Role Participant	<u>Type</u>	interest
09-15-2011	\$39,770,000	Central Valley Support Services Joint Powers Agency Fresno CDIAC Number: 2011-1215 Revenue bond K-12 School Facility Fresno USD Qualified School Construction Bonds Federally Taxable	S:A+	Neg	(BC) Jones Hall (FA) Dale Scott & Co Inc (TR) US Bank NA (UW) Stone & Youngberg	08-01-29 Comb	TIC: 1.366 NIC:

YEARLY FISCAL STATUS REPORT INFORMATION

UANCE FI	EЕ
UP	NCE F

\$0

9/1/2029

<u>Year</u> 11/12	Outstanding \$39,770,000	Minimum Bond <u>Reserve</u> \$0	Capitalized <u>Interest</u> \$0	Fund \$0	<u>Issuance Cost</u> \$508,306
C. TEETER	PLAN	D. INVESTMENT	CONTRACT (Current	Year Only)	E. PROFESSIONAL SERVICE FEE (Current Year Only)

Service Maturity Commission Interest Type of Service **Teeter Plan Participant Amount Date Amount Earn**

F. LOCAL OBLIGORS

N

			Purchase or	Loan Amount		Current Year	Delin	quency	
Type	<u>Issuer</u>	Date of Loan	Loan Amount	Outstanding	CDIAC Nbr	Admin Fees	Rate	Reported	Tax Type
Purchase	Fresno Unified School District		\$29,561,373.00		2011-1216	\$0.00			
		Total	\$29,561,373.00	\$0.00					

2012 MARKS ROOS FISCAL STATUS REPORT

<u>Date</u>	Amount(s)	Issuing Entity, County, Type of Debt, Purpose	Rating(s) Enhancmt	Type of <u>Sale</u>	Role Participant	Maturity Date/ <u>Type</u>	<u>Interest</u>
09-15-2011	\$29,561,373	Fresno Unified School District Fresno CDIAC Number: 2011-1216 General obligation bond K-12 School Facility Series A, Qualified School Construction Bonds Federally Taxable	NR	Neg	(BC) Jones Hall (FA) Dale Scott & Co Inc (TR) US Bank NA (UW) Central Vly Sup Serv JPA	09-01-29 Serial	TIC: NIC: ⁴

LOCAL OBLIGOR INFORMATION

A. FUND BA	ALANCES				Authority	B. DELINQUENCY	C. TEETER PLAN
	Principal Amt	Minimum Bond	Capitalized	Bond Reserve	Reserve		
<u>Year</u>	Outstanding	Reserve	<u>Interest</u>	Fund	Fund (%)	Rate(%)	Teeter Plan Participant
11/12	\$28,861,373	\$0	\$0	\$0		0	N

D. AUTHORITY

<u>Issuing Authority</u>	CDIAC Nbr	Principal Amt
Central Valley Support Services Joint Powers Agency	2011-1215	\$39,770,000.00

2012 MARKS ROOS FISCAL STATUS REPORT

<u>Date</u>	Amount(s)	Issuing Entity, <u>County, Type of Debt, Purpose</u>	Rating(s) <u>Enhancmt</u>	Type of <u>Sale</u>	Role Participant	Maturity Date/ <u>Type</u>	<u>Interest</u>
04-16-2008	\$19,100,000	Clovis Public Financing Authority Fresno CDIAC Number: 2008-0211 Tax allocation bond Redevelopment, Multiple Purposes Clovis, Herndon & Hsg Refunding	S:AAA/A-	Neg	(BC) Jones Hall (FA) HdL Coren & Cone (EN) MBIA Ins Corp (TR) US Bank NA (UW) RBC Capital Mkts LLC	08-01-37 Comb	TIC: NIC:4.686

YEARLY FISCAL STATUS REPORT INFORMATION

A. FUND BALANCES	B. ISSUANCE FEE
------------------	-----------------

	Principal Amt	Minimum Bond	Capitalized	Bond Reserve				
<u>Year</u> 11/12	Outstanding	Reserve	<u>Interest</u>	<u>Fund</u>	<u>Issuance Cost</u>			
11/12	\$17,445,000	\$1,018,061	\$0	\$1,018,061	\$0			
C. TEETER PLAN		D. INVESTMENT	CONTRACT (Current	Year Only)	E. PROFESSIONAL SERVICE FEE (Current Year Only)			
		Maturity	Commission	Interest		Service		
Teeter Plan	<u>Participant</u>	<u>Date</u>	<u>Amount</u>	<u>Earn</u>	Type of Service	<u>Amount</u>		
N		8/1/2037	NR	NR				

F. LOCAL OBLIGORS

			Purchase or	Loan Amount		Current Year	Delin	quency	
Type	<u>Issuer</u>	Date of Loan	Loan Amount	Outstanding	CDIAC Nbr	Admin Fees	Rate	Reported	Tax Type
Loan	Clovis	04-16-2008	\$9,450,871.00	\$8,631,960.45		\$7,979.00	3.18	02-15-2013	Tax Increment in July ε
Loan	Clovis	04-16-2008	\$5,212,886.60	\$4,761,194.07		\$4,401.00	1.06	02-15-2013	Tax Increment in July ε
Loan	Clovis	04-16-2008	\$4,436,242.40	\$4,051,845.48		\$3,745.00	3.18	02-15-2013	Tax Increment in July ε
		Total	\$19,100,000.00	\$17,445,000.00					

2012 MARKS ROOS FISCAL STATUS REPORT

<u>Date</u>	Amount(s)	Issuing Entity, <u>County, Type of Debt, Purpose</u>	Rating(s) <u>Enhancmt</u>	Type of <u>Sale</u>	Role Participant	Maturity Date/ <u>Type</u>	<u>Interest</u>
08-18-2010	\$4,435,000	Fowler Public Financing Authority Fresno CDIAC Number: 2010-0901 Public enterprise revenue bond Multiple Capital Improvements, Public Works Refunding	NR	Neg	(BC) Jones Hall (TR) Union Bank NA (UW) Brandis Tallman LLC	09-15-23 Comb	TIC: 5.176 NIC:

YEARLY FISCAL STATUS REPORT INFORMATION

A. FUND BALANCES

B. ISSUANCE FEE

	Princ	cipal Amt Minimum	m Bond Capita	alized Bond I	Reserve	
		standing Reserve	Interes	<u>Fund</u>	Issuance (Cost
11/12 \$4,135,000 \$354,700 \$0 \$354,700 \$0	11/12 \$4,13	35,000 \$354,700	90	\$354,70	00 \$0	

C. TEETER PLAN

D. INVESTMENT CONTRACT (Current Year Only)

E. PROFESSIONAL SERVICE FEE (Current Year Only)

MaturityCommissionInterestServiceTeeter Plan ParticipantDateAmountEarnType of ServiceAmountN\$0\$0Administration\$17,149

			Purchase or	Loan Amount		Current Year	Delir	quency	
Type	<u>Issuer</u>	Date of Loan	Loan Amount	Outstanding	CDIAC Nbr	Admin Fees	Rate	Reported	Tax Type
Purchase	Fowler		\$1,948,209.00		2000-1132				
Purchase	Fowler		\$318,606.00		2000-0230				
Loan	Fowler Redevelopment Agency	09-08-2010	\$692,000.00			\$0.00			
Loan	Fowler Redevelopment Agency	09-15-1993	\$145,000.00			\$0.00			
Loan	Fowler Redevelopment Agency		\$105,000.00			\$0.00			
Loan	Fowler Redevelopment Agency	09-08-2010	\$325,000.00						
Loan	Fowler Redevelopment Agency	09-08-2010	\$845,000.00						
		Total	\$4,378,815.00	\$0.00					

2012 MARKS ROOS FISCAL STATUS REPORT

<u>Date</u>	Amount(s)	Issuing Entity, County, Type of Debt, Purpose	Rating(s) <u>Enhancmt</u>	Type of	f <u>Role Participant</u>	Maturity Date/ <u>Type</u>	<u>Interest</u>
03-23-2000	\$318,606	Fowler Fresno CDIAC Number: 2000-0230 Special assessment bond Multiple Capital Improvements, Public Works Consolidated ReAD No 1993-1 Refunding	NR	Neg	(BC) Jones Hall (FA) Munisoft (TR) Union Bank of CA (UW) Fowler PFA	09-02-23 Serial	TIC: NIC:8.25

LOCAL OBLIGOR INFORMATION

A. FUND BA	ALANCES				Authority	B. DELINQUENCY	C. TEETER PLAN
	Principal Amt	Minimum Bond	Capitalized	Bond Reserve	Reserve		
<u>Year</u>	Outstanding	Reserve	Interest	Fund	Fund (%)	Rate(%)	Teeter Plan Participant
11/12	\$178,487	\$0	\$0	\$0		0	N

D. AUTHORITY

Issuing Authority	CDIAC Nbr	Principal Amt
Fowler Public Financing Authority	2010-0901	\$4,435,000.00

2012 MARKS ROOS FISCAL STATUS REPORT

<u>Date</u>	Amount(s)	Issuing Entity, <u>County, Type of Debt, Purpose</u>	Rating(s) <u>Enhancmt</u>	Type of	f <u>Role Participant</u>	Maturity Date/ <u>Type</u>	<u>Interest</u>
03-23-2000	\$1,948,209	Fowler Fresno CDIAC Number: 2000-1132 Special assessment bond Multiple Capital Improvements, Public Works Consolidated ReAD No 1994-1 Refunding	NR	Neg	(BC) Jones Hall (FA) Munisoft (TR) Union Bank of CA (UW) Fowler PFA	09-02-23 Serial	TIC: NIC:7.85

LOCAL OBLIGOR INFORMATION

A. FUND BA	LANCES				Authority	B. DELINQUENCY	C. TEETER PLAN
	Principal Amt	Minimum Bond	Capitalized	Bond Reserve	Reserve		
<u>Year</u>	Outstanding	Reserve	<u>Interest</u>	Fund	Fund (%)	Rate(%)	Teeter Plan Participant
11/12	\$1,191,032	\$0	\$0	\$0		0	N

D. AUTHORITY

Issuing Authority	CDIAC Nbr	Principal Amt
Fowler Public Financing Authority	2010-0901	\$4,435,000.00

2012 MARKS ROOS FISCAL STATUS REPORT

<u>Date</u>	Amount(s)	Issuing Entity, County, Type of Debt, Purpose	Rating(s) <u>Enhancmt</u>	Type o	f <u>Role Participant</u>	Maturity Date/ <u>Type</u>	<u>Interest</u>
03-02-2001	\$10,000,000	Fresno Joint Powers Financing Authority Fresno CDIAC Number: 2000-1751 Tax allocation bond Redevelopment, Multiple Purposes Merger No 2	S:AAA/A- M:Aaa Ins	Neg	(BC) Orrick Herrington (EN) Ambac (TR) BNY Mellon Capital (UW) Sutro & Co	08-01-18 Comb	TIC: NIC:4.733

YEARLY FISCAL STATUS REPORT INFORMATION

A. FUND BALANCES	B. ISSUANCE FEE
------------------	-----------------

	Principal Amt	Minimum Bond	Capitalized	Bond Reserve	
Year	Outstanding	Reserve	<u>Interest</u>	<u>Fund</u>	Issuance Cost
11/12	\$4,910,000	\$889,228	\$0	\$0	\$175,386

C. TEETER PLAN

D. INVESTMENT CONTRACT (Current Year Only)

Maturity

Commission

Interest

E. PROFESSIONAL SERVICE FEE (Current Year Only)

Service

Maturity	Commission	mierest		
Date	<u>Amount</u>	<u>Earn</u>	Type of Service	<u>Amount</u>
	NR	NR	Trustee	\$2,597
			Arbitrage Calculation	\$850
			Disclosure	\$1,400
	•	<u>Date</u> <u>Amount</u>	<u>Date</u> <u>Amount</u> <u>Earn</u>	DateAmountEarnType of ServiceNRNRTrusteeArbitrage Calculation

			Purchase or	Loan Amount		Current Year	Delinquency		
Type	Issuer	Date of Loan	Loan Amount	Outstanding	CDIAC Nbr	Admin Fees	Rate	Reported	Tax Type
Loan	Fresno Redevelopment Agency	03-01-2001	\$10,000,000.00	\$4,910,000.00			1.475	06-13-2012	Tax Increment
		Total	\$10,000,000.00	\$4,910,000.00					

2012 MARKS ROOS FISCAL STATUS REPORT

<u>Date</u>	Amount(s)	Issuing Entity, <u>County, Type of Debt, Purpose</u>	Rating(s) Enhanemt	Type of <u>Sale</u>	f <u>Role Participant</u>	Maturity Date/ <u>Type</u>	<u>Interest</u>
09-29-2003	\$15,250,000	Eureka Public Financing Authority Humboldt CDIAC Number: 2003-1638 Tax allocation bond Redevelopment, Multiple Purposes Phase I & II, & Tomorrow Refunding	S:AAA/A-	Neg	(BC) Orrick Herrington (FA) The PFM Group (EN) FGIC (TR) US Bank NA (UW) US Bancorp Piper	11-01-23 Serial	TIC: NIC:4.478

YEARLY FISCAL STATUS REPORT INFORMATION

A. FUND BALANCES	B. ISSUANCE FEE
------------------	-----------------

<u>Year</u>	Principal Amt Outstanding	Minimum Bond <u>Reserve</u>	Capitalized <u>Interest</u>	Bond Reserve <u>Fund</u>	Issuance Cost	
11/12	\$15,250,000	\$0	\$0	\$0	\$0	
C. TEETER PLAN		D. INVESTMENT	D. INVESTMENT CONTRACT (Current Year Only)			SERVICE FEE (Current Year Only)
		Maturity	Commission	Interest		Service
Teeter Plan Pa	<u>articipant</u>	<u>Date</u>	Amount	Earn	Type of Service	<u>Amount</u>
Y			NR	NR		

			Purchase or	Loan Amount		Current Year	Delinquency		
Type	Issuer	Date of Loan	Loan Amount	Outstanding	CDIAC Nbr	Admin Fees	Rate	Reported	Tax Type
Loan	Eureka Redevelopment Agency	10-01-2003	\$15,250,000.00	\$15,250,000.00			0		Property
		Total	\$15,250,000.00	\$15,250,000.00					

2012 MARKS ROOS FISCAL STATUS REPORT

<u>Date</u>	Amount(s)	Issuing Entity, County, Type of Debt, Purpose	Rating(s) <u>Enhancmt</u>	Type of <u>Sale</u>	f <u>Role Participant</u>	Maturity Date/ <u>Type</u>	Interest
10-16-2007	\$17,500,000	Fortuna Public Financing Authority Humboldt CDIAC Number: 2007-1364 Revenue bond Redevelopment, Multiple Purposes	S:AAA/BBB	Neg	(BC) Orrick Herrington (FA) The PFM Group (EN) Assured Guaranty Corp (TR) Deutsche Bank Natl Trust (UW) Piper Jaffray & Co	11-01-38 Comb	TIC: NIC:4.812

Refunding

YEARLY FISCAL STATUS REPORT INFORMATION

A. FUND BALANCES	B. ISSUANCE FEE
------------------	-----------------

	Principal Amt	Minimum Bond	Capitalized	Bond Reserve				
<u>Year</u>	Outstanding	<u>Reserve</u>	<u>Interest</u>	<u>Fund</u>	<u>Issuance Cost</u>			
11/12	\$16,405,000	\$0	\$0	\$1,103,936	\$0			
C. TEETER PLAN		D. INVESTMENT	CONTRACT (Current	Year Only)	E. PROFESSIONAL SERVICE FEE (Current Year Only)			
		Maturity	Commission	Interest		Service		
Teeter Plan P	articipant	<u>Date</u>	Amount	<u>Earn</u>	Type of Service	<u>Amount</u>		
Y		11/1/2038	NR	NR	Arbitrage Calculation	\$2,250		
					Trustee	\$350		

			Purchase or	Loan Amount		Current Year Delinquency			
Type	<u>Issuer</u>	Date of Loan	Loan Amount	Outstanding	CDIAC Nbr	Admin Fees	Rate	Reported	Tax Type
Loan	Fortuna	10-16-2007	\$4,220,000.00						
Loan	Fortuna Redevelopment Agency	10-16-2007	\$13,280,000.00						
		Total	\$17,500,000.00	\$0.00					

2012 MARKS ROOS FISCAL STATUS REPORT

<u>Date</u>	Amount(s)	Issuing Entity, County, Type of Debt, Purpose	Rating(s) Enhancmt	Type of Sale	Role Participant	Maturity Date/ <u>Type</u>	Interest
06-20-2007	\$9,580,000	Calexico School Financing Authority Imperial CDIAC Number: 2007-0834 Revenue bond K-12 School Facility	S:AAA/BBB+	Neg	(BC) Jones Hall (EN) FSA (TR) The Bank of NY Trust Co (UW) Piper Jaffray & Co	08-01-33 Comb	TIC: NIC:4.394

YEARLY FISCAL STATUS REPORT INFORMATION

A. FUND BALANCES

B. ISSUANCE FEE

YearOutstandingReserveInterestFundIssuance Cost11/12\$9,265,000\$0\$0\$0\$72,500

8/1/2033

C. TEETER PLAN D. INVESTMENT CONTRACT (Current Year Only) E. PROFESSIONAL SERVICE FEE (Current Year Only)

\$0

MaturityCommissionInterestServiceTeeter Plan ParticipantDateAmountEarnType of ServiceAmount

F. LOCAL OBLIGORS

Ν

			Purchase or	Loan Amount		Current Year	Delinquency		
Type	<u>Issuer</u>	Date of Loan	Loan Amount	Outstanding	CDIAC Nbr	Admin Fees	Rate	Reported	Tax Type
Purch	ase Calexico Unified School District		\$9,069,266.00		2007-0836				
		Total	\$9,069,266.00	\$0.00					

2012 MARKS ROOS FISCAL STATUS REPORT

<u>Date</u>	Amount(s)	Issuing Entity, County, Type of Debt, Purpose	Rating(s) Enhancmt	Type of <u>Sale</u>	Role Participant	Maturity Date/ <u>Type</u>	<u>Interest</u>
06-20-2007	\$9,069,266	Calexico Unified School District Imperial CDIAC Number: 2007-0836 General obligation bond K-12 School Facility Refunding	NR	Neg	(BC) Jones Hall (TR) The Bank of NY Trust Co (UW) Calexico School FA	08-01-33 Serial	TIC: NIC:4.781

LOCAL OBLIGOR INFORMATION

A. FUND BALANCES		B. DELINQUENCY	C. TEETER PLAN
	Authority	•	

D. AUTHORITY

Issuing AuthorityCDIAC NbrPrincipal AmtCalexico School Financing Authority2007-0834\$9,580,000.00

2012 MARKS ROOS FISCAL STATUS REPORT

<u>Date</u>	Amount(s)	Issuing Entity, County, Type of Debt, Purpose	Rating(s) Enhancmt	Type of <u>Sale</u>	Role Participant	Maturity Date/ <u>Type</u>	<u>Interest</u>
04-27-2011	\$11,095,000	El Centro Financing Authority Imperial CDIAC Number: 2011-0260 Tax allocation bond Redevelopment, Multiple Purposes	S:A	Neg	(BC) Fulbright & Jaworski (TR) US Bank NA (UW) Estrada Hinojosa & Co Inc	11-01-25 Comb	TIC: 6.797 NIC:

YEARLY FISCAL STATUS REPORT INFORMATION

A. FUND BALANCES B. I.	ISSUANCE FEE
-------------------------	--------------

<u>Year</u> 11/12	Principal Amt Outstanding \$10,415,000	Minimum Bond <u>Reserve</u> \$1,109,500	Capitalized <u>Interest</u> \$0	Bond Reserve <u>Fund</u> \$1,118,573	<u>Issuance Cost</u> \$0	
C. TEETEI	R PLAN	D. INVESTMENT	CONTRACT (Current	Year Only)	E. PROFESSIONAL	SERVICE FEE (Current Year Only)
m . m	D. dt.t.	Maturity	Commission	Interest	True of Couries	Service A mount

 Teeter Plan Participant
 Date
 Amount
 Earn
 Type of Service
 Amount

 Y
 8/31/2012
 NR
 \$75,200
 Bank
 \$3,950

			Purchase or	Loan Amount		Current Year	Delir	quency	
Type	<u>Issuer</u>	Date of Loan	Loan Amount	Outstanding	CDIAC Nbr	Admin Fees	Rate	Reported	Tax Type
Purchase	El Centro Redevelopment Agency		\$11,095,000.00		2011-0365				
		Total	\$11,095,000.00	\$0.00					

2012 MARKS ROOS FISCAL STATUS REPORT

<u>Date</u>	Amount(s)	Issuing Entity, <u>County, Type of Debt, Purpose</u>	Rating(s) <u>Enhancmt</u>	Type of <u>Sale</u>	f <u>Role Participant</u>	Maturity Date/ <u>Type</u>	<u>Interest</u>
04-06-2011	\$11,095,000	El Centro Redevelopment Agency Imperial CDIAC Number: 2011-0365 Tax allocation bond Redevelopment, Multiple Purposes Series C	NR	Neg	(BC) Fulbright & Jaworski (PU) Estrada Hinojosa & Co Inc (TR) US Bank NA	11-01-25 Comb	TIC: 7.007 NIC:

LOCAL OBLIGOR INFORMATION

A. FUND BALANCES		B. DELINQUENCY	C. TEETER PLAN
	Authority	-	

	Principal Amt	Minimum Bond	Capitalized	Bond Reserve	Reserve		
<u>Year</u>	Outstanding	Reserve	Interest	<u>Fund</u>	Fund (%)	Rate(%)	Teeter Plan Participant
11/12	\$10,415,000	\$0	\$0	\$0	0	0	Y

D. AUTHORITY

Issuing AuthorityCDIAC NbrPrincipal AmtEl Centro Financing Authority2011-0260\$11,095,000.00

2012 MARKS ROOS FISCAL STATUS REPORT

<u>Date</u>	Amount(s)	Issuing Entity, County, Type of Debt, Purpose	Rating(s) Enhancmt	Type of Sale	Role Participant	Maturity Date/ <u>Type</u>	<u>Interest</u>
04-11-2007	\$9,315,000	Reef-Sunset School Financing Authority Kings CDIAC Number: 2007-0343 Revenue bond K-12 School Facility	M:Aaa/Baa1 F:AAA/BBB+ Ins	Neg	(BC) Jones Hall (FA) A M Peche (EN) FSA (TR) US Bank NA (UW) Piper Jaffray & Co	08-15-20 Comb	TIC: NIC:4.131

YEARLY FISCAL STATUS REPORT INFORMATION

A. FUND BALANCES	B. ISSUANCE FEE

	Principal Amt	Minimum Bond	Capitalized	Bond Reserve	
<u>Year</u>	Outstanding	Reserve	<u>Interest</u>	<u>Fund</u>	<u>Issuance Cost</u>
11/12	\$6,890,000	\$0	\$0	\$0	\$0
C. TEETER I	PLAN	D. INVESTMENT CO	ONTRACT (Current Year	Only)	E. PROFESSIONAL SERVICE FEE (Current Year Only)

Service Maturity Commission Interest Type of Service **Amount Teeter Plan Participant Date Earn Amount** Ν NR Disclosure \$2,063 NR

Trustee \$1,250

			Purchase or	Loan Amount		Current Year	Delir	quency	
Type	<u>Issuer</u>	Date of Loan	Loan Amount	Outstanding	CDIAC Nbr	Admin Fees	Rate	Reported	Tax Type
Purchase	Reef-Sunset Unified School District		\$8,876,536.00		2007-0342	\$0.00			
		Total	\$8,876,536.00	\$0.00					

2012 MARKS ROOS FISCAL STATUS REPORT

<u>Date</u>	Amount(s)	Issuing Entity, <u>County, Type of Debt, Purpose</u>	Rating(s) Enhancmt	Type of <u>Sale</u>	Role Participant	Maturity Date/ <u>Type</u>	Interest
04-11-2007	\$8,876,536	Reef-Sunset Unified School District Kings CDIAC Number: 2007-0342 General obligation bond K-12 School Facility Federally Taxable Refunding	NR	Neg	(BC) Jones Hall (FA) A M Peche (TR) US Bank NA (UW) Reef-Sunset School FA	08-01-20 Serial	TIC: NIC:5.028

LOCAL OBLIGOR INFORMATION

A. FUND BAI	LANCES		Authority	B. DELINQUENCY	C. TEETER PLAN		
	Principal Amt	Minimum Bond	Capitalized	Bond Reserve	Reserve		
<u>Year</u>	Outstanding	Reserve	<u>Interest</u>	Fund	Fund (%)	<u>Rate(%)</u>	Teeter Plan Participant
11/12	\$6,482,094	\$0	\$0	\$0		2.01	N

D. AUTHORITY

Issuing AuthorityCDIAC NbrPrincipal AmtReef-Sunset School Financing Authority2007-0343\$9,315,000.00

2012 MARKS ROOS FISCAL STATUS REPORT

<u>Date</u>	Amount(s)	Issuing Entity, <u>County, Type of Debt, Purpose</u>	Rating(s) Enhancmt	Type of <u>Sale</u>	Role Participant	Maturity Date/ <u>Type</u>	<u>Interest</u>
10-05-2006	\$14,120,000	Clearlake Public Financing Authority Lake CDIAC Number: 2006-1163 Revenue bond Multifamily Housing Highlands Park Community Dev Series A Refunding	S:AAA/A-	Neg	(BC) Quint & Thimmig (EN) MBIA Corp (TR) US Bank NA (UW) RBC Capital Mkts LLC	10-01-36 Comb	TIC: 4.567 NIC:

YEARLY FISCAL STATUS REPORT INFORMATION

A. FUND BALANCES	B. ISSUANCE FEE
------------------	-----------------

<u>Year</u> 11/12	Principal Amt Outstanding \$12,735,000	Minimum Bond Reserve \$867,803	Capitalized <u>Interest</u> \$0	Bond Reserve Fund \$873,313	<u>Issuance Cost</u> \$0	
C. TEETER PLAN		D. INVESTMENT	D. INVESTMENT CONTRACT (Current Year Only)			SERVICE FEE (Current Year Only)
		Maturity	Commission	Interest		Service
Teeter Plan l	<u>Participant</u>	Date	<u>Amount</u>	<u>Earn</u>	Type of Service	<u>Amount</u>
Y			NR	NR	Fiscal Agent	\$2,475

			Purchase or	Loan Amount		Current Year	Delir	quency	
Type	Issuer	Date of Loan	Loan Amount	Outstanding	CDIAC Nbr	Admin Fees	Rate	Reported	Tax Type
Loan	Successor Agency to the Clearlake	10-01-2006	\$12,835,000.00	\$11,570,000.00		\$0.00			Tax Increment
Loan	Successor Agency to the Clearlake	10-01-2006	\$1,285,000.00	\$1,165,000.00		\$0.00			Tax Increment
Purchase	Clearlake Public Financing Authority		\$3,735,000.00		2006-1164				
		Total	\$17,855,000.00	\$12,735,000.00					

2012 MARKS ROOS FISCAL STATUS REPORT

<u>Date</u>	Amount(s)	Issuing Entity, County, Type of Debt, Purpose	Rating(s) Enhancmt	Type of Sale	Role Participant	Maturity Date/ <u>Type</u>	Interest
10-05-2006	\$3,735,000	Clearlake Public Financing Authority Lake CDIAC Number: 2006-1164 Revenue bond Multifamily Housing Highlands Park Community Dev Series B Federally Taxable	S:AAA/BBB+	Neg	(BC) Quint & Thimmig (EN) MBIA Corp (TR) US Bank NA (UW) RBC Capital Mkts LLC	10-01-36 Comb	TIC: 5.984 NIC:

YEARLY FISCAL STATUS REPORT INFORMATION

B. ISSUANCE FEE A. FUND BALANCES

	Principal Amt	Minimum Bond	Capitalized	Bond Reserve	
Year	Outstanding	Reserve	<u>Interest</u>	<u>Fund</u>	Issuance Cost
11/12	\$3,440,000	\$265,825	\$0	\$265,828	\$0

C. TEETER PLAN D. INVESTMENT CONTRACT (Current Year Only) E. PROFESSIONAL SERVICE FEE (Current Year Only)

Service Maturity Commission Interest **Teeter Plan Participant** Date Type of Service **Amount** Amount **Earn** NR NR Fiscal Agent \$1,925

			Purchase or	Loan Amount		Current Year	Delir	quency	
Type	<u>Issuer</u>	Date of Loan	Loan Amount	Outstanding	CDIAC Nbr	Admin Fees	Rate	Reported	Tax Type
Loan	Clearlake Redevelopment Agency	10-05-2006	\$3,735,000.00	\$3,440,000.00		\$0.00	0		Property Tax former Re
		Total	\$3,735,000.00	\$3,440,000.00					

2012 MARKS ROOS FISCAL STATUS REPORT

<u>Date</u>	Amount(s)	Issuing Entity, <u>County, Type of Debt, Purpose</u>	Rating(s) Enhancmt	Type of <u>Sale</u>	Role Participant	Maturity Date/ <u>Type</u>	<u>Interest</u>
06-22-2005	\$4,775,000	Bell Gardens Financing Authority Los Angeles CDIAC Number: 2005-1144 Revenue bond Redevelopment, Multiple Purposes No 1 & Central City Federally Taxable	NR	Neg	(BC) Quint & Thimmig (FA) Harrell & Co Advisors (TR) US Bank NA (UW) Kinsell Newcomb	10-01-29 Term	TIC: 6.911 NIC:

YEARLY FISCAL STATUS REPORT INFORMATION

A. FUND BALANCES

B. ISSUANCE FEE

	Principal Amt	Minimum Bond	Capitalized	Bond Reserve	
Year	Outstanding	Reserve	Interest	<u>Fund</u>	Issuance Cost
11/12	\$4,145,000	\$607,669	\$0	\$634,362	\$0

C. TEETER PLAN

D. INVESTMENT CONTRACT (Current Year Only)

E. PROFESSIONAL SERVICE FEE (Current Year Only)

Service Maturity Commission Interest **Teeter Plan Participant** Type of Service **Amount Date** Amount **Earn** Ν 10/1/2029 NR NR Disclosure \$4,020

			Purchase or	Loan Amount		Current Year	Delin	quency	
Type	<u>Issuer</u>	Date of Loan	Loan Amount	Outstanding	CDIAC Nbr	Admin Fees	Rate	Reported	Tax Type
Loan	Bell Gardens Community Development	06-22-2005	\$1,750,000.00	\$1,385,000.00			0		Property Tax
Loan	Bell Gardens Community Development	06-22-2005	\$3,025,000.00	\$2,760,000.00			0		Property Tax
		Total	\$4,775,000.00	\$4,145,000.00					

2012 MARKS ROOS FISCAL STATUS REPORT

Issuance Cost

<u>Date</u>	Amount(s)	Issuing Entity, County, Type of Debt, Purpose	Rating(s) <u>Enhancmt</u>	Type of <u>Sale</u>	Role Participant	Maturity Date/ <u>Type</u>	<u>Interest</u>
09-19-2002	\$14,000,000	Burbank Public Financing Authority Los Angeles CDIAC Number: 2002-1462 Revenue bond Redevelopment, Multiple Purposes	S:AAA M:Aaa Ins	Neg	(BC) Quint & Thimmig (FA) Ross Financial (EN) Ambac (TR) Wells Fargo Bank NA	12-01-26 Comb	TIC: 4.471 NIC:
		West Olive Series A	IIIS		(UW) E J De La Rosa		

YEARLY FISCAL STATUS REPORT INFORMATION

A. FUND BALANCES

B. ISSUANCE FEE

NR

 Year
 Outstanding
 Reserve
 Interest
 Fund

 11/12
 \$10,110,000
 \$951,540
 \$0
 \$951,475

C. TEETER PLAN D. INVESTMENT CONTRACT (Current Year Only) E. PROFESSIONAL SERVICE FEE (Current Year Only)

MaturityCommissionInterestService<u>Date</u><u>Amount</u><u>Earn</u><u>Type of Service</u><u>Amount</u>

NR

N

F. LOCAL OBLIGORS

Teeter Plan Participant

			Purchase or	Loan Amount		Current Year	Delin	quency	
Type	<u>Issuer</u>	Date of Loan	Loan Amount	Outstanding	CDIAC Nbr	Admin Fees	Rate	Reported	Tax Type
Loan	Burbank Redevelopment Agency	10-01-2002	\$14,000,000.00	\$10,110,000.00		\$2,000.00	0		Redevelopment Proper
		Total	\$14,000,000.00	\$10,110,000.00					

2012 MARKS ROOS FISCAL STATUS REPORT

<u>Date</u>	Amount(s)	Issuing Entity, <u>County, Type of Debt, Purpose</u>	Rating(s) <u>Enhancmt</u>	Type of <u>Sale</u>	Role Participant	Maturity Date/ <u>Type</u>	<u>Interest</u>
01-29-2003	\$87,265,000	Burbank Public Financing Authority Los Angeles CDIAC Number: 2002-2062 Revenue bond Redevelopment, Multiple Purposes Golden State Series A	S:AAA/A3 M:Aaa/A- Ins	Neg	(BC) Quint & Thimmig (FA) Ross Financial (EN) Ambac (TR) Wells Fargo Bank NA (UW) E J De La Rosa	12-01-24 Serial	TIC: NIC:4.534

YEARLY FISCAL STATUS REPORT INFORMATION

A. FUND BALANCES

B. ISSUANCE FEE

NR

 Year
 Outstanding
 Reserve
 Interest
 Fund
 Issuance Cost

 11/12
 \$62,980,000
 \$2,707,775
 \$0
 \$2,707,775
 \$0

C. TEETER PLAN D. INVESTMENT CONTRACT (Current Year Only) E. PROFESSIONAL SERVICE FEE (Current Year Only)

MaturityCommissionInterestService<u>Date</u><u>Amount</u><u>Earn</u><u>Type of Service</u><u>Amount</u>

NR

N

F. LOCAL OBLIGORS

Teeter Plan Participant

			Purchase or	Loan Amount		Current Year	Delin	quency	
Type	<u>Issuer</u>	Date of Loan	Loan Amount	Outstanding	CDIAC Nbr	Admin Fees	Rate	Reported	Tax Type
Purchase	Burbank Redevelopment Agency		\$31,930,000.00		2003-0075	\$3,300.00			
		Total	\$31,930,000.00	\$0.00					

2012 MARKS ROOS FISCAL STATUS REPORT

<u>Date</u>	Amount(s)	Issuing Entity, <u>County, Type of Debt, Purpose</u>	Rating(s) Enhancmt	Type of <u>Sale</u>	f <u>Role Participant</u>	Maturity Date/ <u>Type</u>	<u>Interest</u>
02-11-2003	\$31,930,000	Burbank Redevelopment Agency Los Angeles CDIAC Number: 2003-0075 Tax allocation bond Redevelopment, Multiple Purposes Golden State Series A	NR	Neg	(BC) Quint & Thimmig (FA) Ross Financial (PU) Burbank PFA (TR) Wells Fargo Bank NA	12-01-20 Serial	TIC: NIC:4.534

LOCAL OBLIGOR INFORMATION

A. FUND BAL	ANCES					B. DELINOUENCY	C. TEETER PLAN	
					Authority			
	Principal Amt	Minimum Bond	Capitalized	Bond Reserve	Reserve			

 Year
 Outstanding
 Reserve
 Interest
 Fund (%)
 Rate(%)
 Teeter Plan Participant

 11/12
 \$19,425,000
 \$2,707,775
 \$0
 \$2,707,775
 0
 N

D. AUTHORITY

Issuing AuthorityCDIAC NbrPrincipal AmtBurbank Public Financing Authority2002-2062\$87,265,000.00

2012 MARKS ROOS FISCAL STATUS REPORT

Issuance Cost

<u>Date</u>	Amount(s)	Issuing Entity, County, Type of Debt, Purpose	Rating(s) Enhancmt	Type of <u>Sale</u>	f <u>Role Participant</u>	Maturity Date/ <u>Type</u>	Interest
01-29-2003	\$5,235,000	Burbank Public Financing Authority Los Angeles CDIAC Number: 2002-2142 Revenue bond Redevelopment, Multiple Purposes S San Fernando Series B	S:BBB	Neg	(BC) Quint & Thimmig (FA) Ross Financial (TR) Wells Fargo Bank NA (UW) E J De La Rosa	12-01-33 Comb	TIC: NIC:5.235

YEARLY FISCAL STATUS REPORT INFORMATION

A. FUND BALANCES

B. ISSUANCE FEE

NR

 Year
 Outstanding
 Reserve
 Interest
 Fund

 11/12
 \$4,385,000
 \$349,825
 \$0
 \$349,825

C. TEETER PLAN D. INVESTMENT CONTRACT (Current Year Only) E. PROFESSIONAL SERVICE FEE (Current Year Only)

MaturityCommissionInterestService<u>Date</u><u>Amount</u><u>Earn</u><u>Type of Service</u><u>Amount</u>

NR

F. LOCAL OBLIGORS

N

Teeter Plan Participant

Purchase or **Current Year** Delinquency Loan Amount Rate Reported **Date of Loan** Loan Amount **Outstanding** CDIAC Nbr Admin Fees Tax Type **Type** <u>Issuer</u> 2003-0090 Purchase Burbank Redevelopment Agency \$5,235,000.00 \$3,800.00 \$5,235,000.00 \$0.00 Total

2012 MARKS ROOS FISCAL STATUS REPORT

<u>Date</u>	Amount(s)	Issuing Entity, <u>County, Type of Debt, Purpose</u>	Rating(s) Enhancmt	Type of Sale	Role Participant	Maturity Date/ <u>Type</u>	<u>Interest</u>
02-11-2003	\$5,235,000	Burbank Redevelopment Agency Los Angeles CDIAC Number: 2003-0090 Tax allocation bond Redevelopment, Multiple Purposes South San Fernando Federally Taxable	NR	Neg	(BC) Quint & Thimmig (FA) Ross Financial (PU) Burbank PFA (TR) Wells Fargo Bank NA	12-01-33 Serial	TIC: NIC:5.235
		TYON.					

LOCAL OBLIGOR INFORMATION

A. FUND BAI	LANCES				Authority	B. DELINQUENCY	C. TEETER PLAN
<u>Year</u> 11/12	Principal Amt Outstanding \$4,385,000	Minimum Bond Reserve \$349,825	Capitalized <u>Interest</u> \$0	Bond Reserve Fund \$349,825	Reserve Fund (%)	<u>Rate(%)</u> 0	<u>Teeter Plan Participant</u> N

D. AUTHORITY

Issuing AuthorityCDIAC NbrPrincipal AmtBurbank Public Financing Authority2002-2142\$5,235,000.00

2012 MARKS ROOS FISCAL STATUS REPORT

<u>Date</u>	Amount(s)	Issuing Entity, <u>County, Type of Debt, Purpose</u>	Rating(s) <u>Enhancmt</u>	Type of <u>Sale</u>	Role Participant	Maturity Date/ <u>Type</u>	<u>Interest</u>
10-25-2006	\$32,955,000	Carson Public Financing Authority Los Angeles CDIAC Number: 2006-1396 Revenue bond Multiple Capital Improvements, Public Works Dominguez Technology Ctr W Ser A & Sub Ser B	S:AA Ins	Neg	(BC) Fulbright & Jaworski (FA) C M de Crinis (EN) Radian Asset Assurance (TR) The Bank of NY Trust Co (UW) Stone & Youngberg	09-02-31 Comb	TIC: NIC:4.654
YEARLY FISC	CAL STATUS REP	ORT INFORMATION					

A. FUND BALANCES	B. ISSUANCE FEE
------------------	-----------------

<u>Year</u> 11/12	Principal Amt Outstanding \$29,305,000	Minimum Bond Reserve \$2,416,535	Capitalized <u>Interest</u> \$0	Bond Reserve Fund \$2,416,535	<u>Issuance Cost</u> \$0			
C. TEETER PLAN		D. INVESTMENT CO	ONTRACT (Current Year	Only)	E. PROFESSIONAL SERVICE FEE (Current Year Only)			
		Maturity	Commission	Interest		Service		
Teeter Plan Participant		<u>Date</u>	<u>Amount</u>	Earn Type of Service		<u>Amount</u>		
N			NR	NR	Fiscal Agent	\$1,060		
					Consultant	\$2,550		
					Arbitrage Calculation	\$1,500		
					Administration	\$2,758		
					Trustee	\$3,180		

			Purchase or	Loan Amount		Current Year	Delir	quency	
<u>Type</u>	<u>Issuer</u>	Date of Loan	Loan Amount	Outstanding	CDIAC Nbr	Admin Fees	Rate	Reported	Tax Type
Purchase	Carson		\$29,645,000.00		2006-1397				
		Total	\$29,645,000.00	\$0.00					

2012 MARKS ROOS FISCAL STATUS REPORT

<u>Date</u>	Amount(s)	Issuing Entity, County, Type of Debt, Purpose	Rating(s) Enhancmt	Type of <u>Sale</u>	Role Participant	Maturity Date/ <u>Type</u>	<u>Interest</u>
10-25-2006	\$29,645,000	Carson Los Angeles CDIAC Number: 2006-1397 Special assessment bond Multiple Capital Improvements, Public Works Dominguez Technology Ctr W ReAD No 2001-1 Refunding	NR	Neg	(BC) Fulbright & Jaworski (FA) C M de Crinis (TR) The Bank of NY Trust Co (UW) Carson PFA	09-02-31 Term	TIC: NIC:5.68

LOCAL OBLIGOR INFORMATION

A. FUND BALANCES				Authority	B. DELINQUENCY	C. TEETER PLAN		
Year Outstanding 11/12 \$26,990,000	Minimum Bond <u>Reserve</u> \$2,298,984	Capitalized <u>Interest</u> \$0	Bond Reserve <u>Fund</u> \$2,416,535	Reserve Fund (%)	<u>Rate(%)</u> 0	<u>Teeter Plan Participant</u> N		
D. AUTHORITY								
Issuing Authority			CDIAC Nbr	Principa	al Amt			
Carson Public Financing Authority	1		2006-1396	\$32,955	,000.00			

2012 MARKS ROOS FISCAL STATUS REPORT

<u>Date</u>	Amount(s)	Issuing Entity, County, Type of Debt, Purpose	Rating(s) <u>Enhancmt</u>	Type of <u>Sale</u>	Role Participant	Maturity Date/ <u>Type</u>	<u>Interest</u>
09-25-2002	\$96,260,000	Cerritos Public Financing Authority Los Angeles CDIAC Number: 2002-1626 Tax allocation bond	S:AAA F:AAA	Neg	(BC) Jones Hall (FA) Urban Futures (EN) Ambac (TR) BNY Mellon Capital	11-01-24 Comb	TIC: NIC:4.442
		Redevelopment, Multiple Purposes Series A Refunding	Ins		(UW) Kinsell Newcomb		

YEARLY FISCAL STATUS REPORT INFORMATION

A. FUND BALANCES	B. ISSUANCE FEE
------------------	-----------------

	Principal Amt	Minimum Bond	Capitalized	Bond Reserve	
<u>Year</u>	Outstanding	Reserve	<u>Interest</u>	<u>Fund</u>	Issuance Cost
11/12	\$82,025,000	\$14,415,775	\$0	\$14,415,676	\$0

C. TEETER PLAN

D. INVESTMENT CONTRACT (Current Year Only)

Maturity

Commission

Interest

E. PROFESSIONAL SERVICE FEE (Current Year Only)

Service

 Teeter Plan Participant
 Date
 Amount
 Earn
 Type of Service
 Amount

 N
 11/1/2024
 NR
 NR
 Fiscal Agent
 \$2,144

			Purchase or	Loan Amount		Current Year	Delin	quency	
Type	Issuer	Date of Loan	Loan Amount	Outstanding	CDIAC Nbr	Admin Fees	Rate	Reported	Tax Type
Loan	Cerritos Redevelopment Agency	09-25-2002	\$31,550,000.00	\$26,685,000.00		\$0.00	0		Property Tax Allocation
Loan	Cerritos Redevelopment Agency	09-25-2002	\$64,710,000.00	\$55,340,000.00		\$0.00	0		Property Tax Allocation
		Total	\$96,260,000.00	\$82,025,000.00					

2012 MARKS ROOS FISCAL STATUS REPORT

<u>Date</u>	Amount(s)	Issuing Entity, County, Type of Debt, Purpose	Rating(s) <u>Enhancmt</u>	Type of <u>Sale</u>	Role Participant	Maturity Date/ <u>Type</u>	<u>Interest</u>
09-25-2002	\$19,775,000	Cerritos Public Financing Authority Los Angeles CDIAC Number: 2002-1627 Tax allocation bond Redevelopment, Multiple Purposes Sub Series B	S:BBB	Neg	(BC) Jones Hall (FA) Urban Futures (TR) BNY Mellon Capital (UW) Kinsell Newcomb	11-01-24 Comb	TIC: NIC:4.442

YEARLY FISCAL STATUS REPORT INFORMATION

A. FUND BALANCES

B. ISSUANCE FEE

 Year
 Outstanding
 Reserve
 Interest
 Fund
 Issuance Cost

 11/12
 \$14,880,000
 \$1,840,960
 \$0
 \$1,867,064
 \$0

C. TEETER PLAN D. INVESTMENT CONTRACT (Current Year Only) E. PROFESSIONAL SERVICE FEE (Current Year Only)

MaturityCommissionInterestServiceDateAmountEarnType of ServiceAmount11/1/2024NRNRFiscal Agent\$1,996

F. LOCAL OBLIGORS

Teeter Plan Participant

N

			Purchase or	Loan Amount		Current Year	Delin	quency	
Type	<u>Issuer</u>	Date of Loan	Loan Amount	Outstanding	CDIAC Nbr	Admin Fees	Rate	Reported	Tax Type
Loan	Cerritos Redevelopment Agency	09-25-2002	\$7,550,000.00	\$4,410,000.00		\$0.00	0		Property Tax Allocation
Loan	Cerritos Redevelopment Agency	09-25-2002	\$12,225,000.00	\$10,470,000.00		\$0.00	0		Property Tax Allocation
		Total	\$19,775,000.00	\$14,880,000.00					



2012 MARKS ROOS FISCAL STATUS REPORT

Issuance Cost

<u>Date</u>	Amount(s)	Issuing Entity, County, Type of Debt, Purpose	Rating(s) <u>Enhancmt</u>	Type of <u>Sale</u>	Role Participant	Maturity Date/ <u>Type</u>	<u>Interest</u>
11-19-2003	\$33,260,000	Commerce Joint Powers Financing Authority Los Angeles CDIAC Number: 2003-1988 Revenue bond Redevelopment, Multiple Purposes	S:AA/BBB- F:AA Ins	Neg	(BC) Orrick Herrington (FA) Ross Financial (EN) Radian Asset Assurance (TR) US Bank NA (UW) E J De La Rosa	08-01-35 Comb	TIC: NIC:5.02
		Series A			, , , , , , , , , , , , , , , , , , , ,		

YEARLY FISCAL STATUS REPORT INFORMATION

A. FUND BALANCES

B. ISSUANCE FEE

YearOutstandingReserveInterestFund11/12\$29,190,000\$0\$0\$0

C. TEETER PLAN D. INVESTMENT CONTRACT (Current Year Only) E. PROFESSIONAL SERVICE FEE (Current Year Only)

Service Commission Maturity Interest **Teeter Plan Participant Type of Service Amount Date Amount Earn** N \$0 \$0 Trustee \$3,000 Disclosure \$1,075

			Purchase or	Loan Amount		Current Year Delinquency		quency	
Type	<u>Issuer</u>	Date of Loan	Loan Amount	Outstanding	CDIAC Nbr	Admin Fees	Rate	Reported	Tax Type
Purchase	Commerce Community Development		\$4,865,000.00		2003-1980	\$1,000.00			
Purchase	Commerce Community Development		\$7,325,000.00		2003-1981	\$1,250.00			
Purchase	Commerce Community Development		\$14,135,000.00		2003-1982	\$1,000.00			
Purchase	Commerce Community Development		\$9,220,000.00		2003-1983	\$750.00			
Purchase	Commerce Community Development		\$2,635,000.00		2003-1984	\$0.00			
Purchase	Commerce Community Development		\$9,905,000.00		2003-1985	\$750.00			
Purchase	Commerce Community Development		\$2,455,000.00		2003-1986	\$0.00			
Purchase	Commerce Community Development		\$1,985,000.00		2003-1987	\$1,250.00			
Purchase	Commerce Joint Powers Financing		\$9,955,000.00		2003-1989				
Purchase	Commerce Joint Powers Financing		\$9,310,000.00		2003-1990				
	-	Total	\$71,790,000.00	\$0.00					

2012 MARKS ROOS FISCAL STATUS REPORT

<u>Date</u>	Amount(s)	Issuing Entity, County, Type of Debt, Purpose	Rating(s) <u>Enhancmt</u>	Type of Sale	Role Participant	Date/ Type	<u>Interest</u>
11-19-2003	\$9,955,000	Commerce Joint Powers Financing Authority Los Angeles CDIAC Number: 2003-1989 Revenue bond	S:AA/BBB- F:AA	Neg	(BC) Orrick Herrington (FA) Ross Financial (EN) Radian Asset Assurance (TR) US Bank NA	08-01-35 Comb	TIC: NIC:5.02
		Redevelopment, Multiple Purposes Series C	Ins		(UW) E J De La Rosa		

YEARLY FISCAL STATUS REPORT INFORMATION

A. FUND BALANCES	B. ISSUANCE FEE

<u>Year</u> 11/12	Principal Amt Outstanding \$8,790,000	Minimum Bond <u>Reserve</u> \$0	Capitalized <u>Interest</u> \$0	Bond Reserve Fund \$0	<u>Issuance Cost</u> \$0	
C. TEETER PLAN		D. INVESTMENT CONTRACT (Current Year Only)		E. PROFESSIONAL SERVICE FEE (Current Year Only)		
		Maturity	Commission	Interest		Service
Teeter Plan	Participant	<u>Date</u>	Amount	<u>Earn</u>	Type of Service	<u>Amount</u>
N			\$0	\$0	Trustee	\$3,000
					Disclosure	\$1,075

2012 MARKS ROOS FISCAL STATUS REPORT

<u>Date</u>	Amount(s)	Issuing Entity, County, Type of Debt, Purpose	Rating(s) Enhancmt	Type of <u>Sale</u>	Role Participant	Maturity Date/ <u>Type</u>	Interest
11-19-2003	\$9,310,000	Commerce Joint Powers Financing Authority Los Angeles CDIAC Number: 2003-1990 Revenue bond	S:AA/BBB- F:AA	Neg	(BC) Orrick Herrington (FA) Ross Financial (EN) Radian Asset Assurance	08-01-35 Term	TIC: NIC:5.02
		Redevelopment, Multiple Purposes Series B	Ins		(TR) US Bank NA (UW) E J De La Rosa		

YEARLY FISCAL STATUS REPORT INFORMATION

A. FUND BALANCES	B. ISSUANCE FEE

	Principal Amt	Minimum Bond	Capitalized	Bond Reserve			
<u>Year</u>	Outstanding	Reserve	<u>Interest</u>	<u>Fund</u>	Issuance Cost		
11/12	\$8,435,000	\$0	\$0	\$0	\$0		
C TEETED I	NT A NI	D INVESTMENT C	CONTERNA CITE (C)	0.1.)	E DDOEECCIONAL	CEDVICE FEE (C	
C. TEETER PLAN		D. INVESTMENT CONTRACT (Current Year Only)		r Only)	E. PROFESSIONAL SERVICE FEE (Current Year Only)		
		Maturity	Commission	Interest		Service	
Teeter Plan P	articipant	<u>Date</u>	<u>Amount</u>	<u>Earn</u>	Type of Service	<u>Amount</u>	
N			\$0	\$0	Trustee	\$3,000	
					Disclosure	\$1,075	

2012 MARKS ROOS FISCAL STATUS REPORT

<u>Date</u>	Amount(s)	Issuing Entity, County, Type of Debt, Purpose	Rating(s) <u>Enhancmt</u>	Type of	f <u>Role Participant</u>	Maturity Date/ <u>Type</u>	<u>Interest</u>
11-19-2003	\$4,865,000	Commerce Community Development Commission Los Angeles CDIAC Number: 2003-1980 Tax allocation bond Redevelopment, Multiple Purposes No 4 Series A-H	NR	Neg	(BC) Orrick Herrington (FA) Ross Financial (TR) US Bank NA (UW) Commerce JPFA	08-01-35 Term	TIC: NIC:6.256

LOCAL OBLIGOR INFORMATION

A. FUND BAL						B. DELINQUENCY	C. TEETER PLAN	
					Authority			
	Principal Amt	Minimum Rond	Canitalized	Bond Reserve	Reserve			

	i i incipai Aint	Millimum Dona	Capitanzeu	Dona Reserve			
<u>Year</u>	Outstanding	Reserve	Interest	Fund	Fund (%)	Rate(%)	Teeter Plan Participant
11/12	\$4,505,000	\$1,953,122	\$0	\$1,953,122	0	3.09	N

D. AUTHORITY

Issuing Authority	CDIAC Nbr	Principal Amt
Commerce Joint Powers Financing Authority	2003-1988	\$33,260,000.00

2012 MARKS ROOS FISCAL STATUS REPORT

<u>Date</u>	Amount(s)	Issuing Entity, County, Type of Debt, Purpose	Rating(s) <u>Enhancmt</u>	Type of	f <u>Role Participant</u>	Maturity Date/ <u>Type</u>	<u>Interest</u>
11-19-2003	\$7,325,000	Commerce Community Development Commission Los Angeles CDIAC Number: 2003-1981 Tax allocation bond Redevelopment, Multiple Purposes No 4 Series A-E	NR	Neg	(BC) Orrick Herrington (FA) Ross Financial (TR) US Bank NA (UW) Commerce JPFA	08-01-35 Term	TIC: NIC:6.282

LOCAL OBLIGOR INFORMATION

A. FUND B	BALANCES					B. DELINOUENCY	C. TEETER PLAN
111 2 01 12 2					Authority	ZVZZZZ (QCZZ) (CT	0,12212111211
	Principal Amt	Minimum Bond	Capitalized	Bond Reserve	Reserve		
<u>Year</u>	Outstanding	Reserve	Interest	Fund	Fund (%)	Rate(%)	Teeter Plan Participant

 Year
 Outstanding
 Reserve
 Interest
 Fund
 Fund (%)
 Rate(%)
 Tec

 11/12
 \$6,790,000
 \$1,953,122
 \$0
 \$1,953,122
 0
 3.09
 N

D. AUTHORITY

Issuing AuthorityCDIAC NbrPrincipal AmtCommerce Joint Powers Financing Authority2003-1988\$33,260,000.00

2012 MARKS ROOS FISCAL STATUS REPORT

<u>Date</u>	Amount(s)	Issuing Entity, County, Type of Debt, Purpose	Rating(s) <u>Enhancmt</u>	Type o <u>Sale</u>	f <u>Role Participant</u>	Maturity Date/ <u>Type</u>	<u>Interest</u>
11-19-2003	\$14,135,000	Commerce Community Development Commission Los Angeles CDIAC Number: 2003-1982 Tax allocation bond Redevelopment, Multiple Purposes No 4 Series A-1	NR	Neg	(BC) Orrick Herrington (FA) Ross Financial (TR) US Bank NA (UW) Commerce JPFA	08-01-35 Term	TIC: NIC: 6.247

LOCAL OBLIGOR INFORMATION

A. FUND BAL	ANCES					B. DELINOUENCY	C. TEETER PLAN	
					Authority			
	Principal Amt	Minimum Bond	Capitalized	Bond Reserve	Reserve			

 Year
 Outstanding
 Reserve
 Interest
 Fund
 Fund (%)
 Rate(%)
 Teeter Plan Participant

 11/12
 \$13,080,000
 \$1,953,122
 \$0
 \$1,953,122
 0
 3.09
 N

D. AUTHORITY

Issuing AuthorityCDIAC NbrPrincipal AmtCommerce Joint Powers Financing Authority2003-1988\$33,260,000.00

2012 MARKS ROOS FISCAL STATUS REPORT

<u>Date</u>	Amount(s)	Issuing Entity, County, Type of Debt, Purpose	Rating(s) <u>Enhancmt</u>	Type of	f <u>Role Participant</u>	Maturity Date/ <u>Type</u>	<u>Interest</u>
11-19-2003	\$9,220,000	Commerce Community Development Commission Los Angeles CDIAC Number: 2003-1983 Tax allocation bond Redevelopment, Multiple Purposes No 1 Sub Series A-1	NR	Neg	(BC) Orrick Herrington (FA) Ross Financial (TR) US Bank NA (UW) Commerce JPFA	08-01-24 Term	TIC: NIC:6.245

LOCAL OBLIGOR INFORMATION

A. FUND BALA	NCES					B. DELINOUENCY	C. TEETER PLAN	
					Authority			
	Principal Amt	Minimum Bond	Canitalized	Bond Reserve	Reserve			

	r fincipai Aint	Millillinii Dolla	Capitanzeu	Dona Reserve	reser ve		
<u>Year</u>	Outstanding	Reserve	<u>Interest</u>	Fund	Fund (%)	Rate(%)	Teeter Plan Participant
11/12	\$7,715,000	\$1,208,230	\$0	\$1,290,271	0	3.09	N

D. AUTHORITY

Issuing Authority	CDIAC Nbr	Principal Amt
Commerce Joint Powers Financing Authority	2003-1988	\$33,260,000.00



2012 MARKS ROOS FISCAL STATUS REPORT

		Issuing Entity,	Rating(s)	Type of	f	Maturity Date/	
<u>Date</u>	Amount(s)	County, Type of Debt, Purpose	Enhancmt	Sale	Role Participant	Type	<u>Interest</u>
11-19-2003	\$2,635,000	Commerce Community Development Commission Los Angeles CDIAC Number: 2003-1984 Tax allocation bond Redevelopment, Multiple Purposes No 1 Sub Series A-H	NR	Neg	(BC) Orrick Herrington (FA) Ross Financial (TR) US Bank NA (UW) Commerce JPFA	08-01-24 Term	TIC: NIC:6.255

LOCAL OBLIGOR INFORMATION

A. FUND BALANCES				B. DELINQUENCY	C. TEETER PLAN
			Authority		
			D		

	Principal Amt	Minimum Bond	Capitalized	Bond Reserve	Reserve		
<u>Year</u>	Outstanding	Reserve	Interest	Fund	Fund (%)	Rate(%)	Teeter Plan Participant
11/12	\$2,165,000	\$1,208,230	\$0	\$1,290,271	0	3.09	N

D. AUTHORITY

Issuing Authority	CDIAC Nbr	Principal Amt
Commerce Joint Powers Financing Authority	2003-1988	\$33,260,000.00



2012 MARKS ROOS FISCAL STATUS REPORT

<u>Date</u>	Amount(s)	Issuing Entity, County, Type of Debt, Purpose	Rating(s) Enhancmt	Type of <u>Sale</u>	f <u>Role Participant</u>	Maturity Date/ <u>Type</u>	<u>Interest</u>
11-19-2003	\$9,905,000	Commerce Community Development Commission Los Angeles CDIAC Number: 2003-1985 Tax allocation bond Redevelopment, Multiple Purposes Merged Series A-1	NR	Neg	(BC) Orrick Herrington (FA) Ross Financial (TR) US Bank NA (UW) Commerce JPFA	08-01-34 Term	TIC: NIC:6.249

LOCAL OBLIGOR INFORMATION

A. FUND BAL	ANCES					B. DELINQUENCY	C. TEETER PLAN	
					Authority	•		
	Principal Amt	Minimum Bond	Capitalized	Bond Reserve	Reserve			

 Year
 Outstanding
 Reserve
 Interest
 Fund (%)
 Rate(%)
 Teeter Plan Participant

 11/12
 \$9,050,000
 \$1,214,000
 \$0
 \$1,241,995
 0
 3.09
 N

D. AUTHORITY

Issuing AuthorityCDIAC NbrPrincipal AmtCommerce Joint Powers Financing Authority2003-1988\$33,260,000.00

2012 MARKS ROOS FISCAL STATUS REPORT

3.09

<u>Date</u>	Amount(s)	Issuing Entity, County, Type of Debt, Purpose	Rating(s) Enhancmt	Type of <u>Sale</u>	Role Participant	Maturity Date/ <u>Type</u>	<u>Interest</u>
11-19-2003	\$2,455,000	Commerce Community Development Commission Los Angeles CDIAC Number: 2003-1986 Tax allocation bond Redevelopment, Multiple Purposes Merged Series A-H	NR	Neg	(BC) Orrick Herrington (FA) Ross Financial (TR) US Bank NA (UW) Commerce JPFA	08-01-34 Term	TIC: NIC:6.26

LOCAL OBLIGOR INFORMATION

A. FUND BALANCES						B. DELINOUENCY	C. TEETER PLAN		
11/1 01/12 21/	2.11(025				Authority	DVD ZZZZY Q CZYYO I	0, 122 121 1211		
	Principal Amt	Minimum Bond	Capitalized	Bond Reserve	Reserve				
<u>Year</u>	Outstanding	Reserve	Interest	Fund	Fund (%)	<u>Rate(%)</u>	Teeter Plan Participant		
11/12	\$2,245,000	\$1,214,000	\$0	\$1,241,995	0	3.09	N		

D. AUTHORITY

<u>Issuing Authority</u>	CDIAC Nbr	Principal Amt
Commerce Joint Powers Financing Authority	2003-1988	\$33,260,000.00



2012 MARKS ROOS FISCAL STATUS REPORT

<u>Date</u>	Amount(s)	Issuing Entity, County, Type of Debt, Purpose	Rating(s) Enhancmt	Type of <u>Sale</u>	Role Participant	Maturity Date/ <u>Type</u>	<u>Interest</u>
11-19-2003	\$1,985,000	Commerce Community Development Commission Los Angeles CDIAC Number: 2003-1987 Tax allocation bond Redevelopment, Multiple Purposes Merged Series A-E	NR	Neg	(BC) Orrick Herrington (FA) Ross Financial (TR) US Bank NA (UW) Commerce JPFA	08-01-30 Term	TIC: NIC:6.283

LOCAL OBLIGOR INFORMATION

A. FUND BA	LANCES				Authority	B. DELINQUENCY	C. TEETER PLAN
	Principal Amt	Minimum Bond	Capitalized	Bond Reserve	Reserve		
<u>Year</u>	Outstanding	Reserve	Interest	Fund	Fund (%)	Rate(%)	Teeter Plan Participant
11/12	\$1,795,000	\$1,214,000	\$0	\$1,241,995	0	3.09	N

D. AUTHORITY

<u>Issuing Authority</u>	CDIAC Nbr	Principal Amt
Commerce Joint Powers Financing Authority	2003-1988	\$33,260,000.00



2012 MARKS ROOS FISCAL STATUS REPORT

<u>Date</u>	Amount(s)	Issuing Entity, <u>County, Type of Debt, Purpose</u>	Rating(s) <u>Enhancmt</u>	Type of Sale	f <u>Role Participant</u>	Maturity Date/ <u>Type</u>	<u>Interest</u>
10-03-2007	\$64,805,000	Commerce Joint Powers Financing Authority Los Angeles CDIAC Number: 2007-1345 Revenue bond Redevelopment, Multiple Purposes No 1 Series A	S:AAA/BBB	Neg	(BC) Orrick Herrington (EN) Ambac (TR) Wells Fargo Bank NA (UW) E J De La Rosa	07-01-27 Serial	TIC: 4.642 NIC:

YEARLY FISCAL STATUS REPORT INFORMATION

A. FUND BALANCES

B. ISSUANCE FEE

 Principal Amt
 Minimum Bond
 Capitalized
 Bond Reserve

 Year
 Outstanding
 Reserve
 Interest
 Fund
 Issuance Cost

 11/12
 \$62,185,000
 \$4,533,450
 \$0
 \$4,533,451
 \$0

C. TEETER PLAN D. INVESTMENT CONTRACT (Current Year Only) E. PROFESSIONAL SERVICE FEE (Current Year Only)

Service Commission Maturity Interest **Teeter Plan Participant Type of Service Amount Date Amount Earn** N \$0 \$0 Trustee \$3,500 Disclosure \$1,075

			Purchase or	Loan Amount		Current Year	Delin	quency	
Type	Issuer	Date of Loan	Loan Amount	Outstanding	CDIAC Nbr	Admin Fees	Rate	Reported	Tax Type
Purchase	Commerce Community Development		\$58,885,000.00		2007-1343	\$7,500.00			
Purchase	Commerce Community Development		\$7,500,000.00		2007-1344	\$1,205.00			
Purchase	Commerce Joint Powers Financing		\$7,500,000.00		2007-1346				
		Total	\$73,885,000.00	\$0.00					

2012 MARKS ROOS FISCAL STATUS REPORT

<u>Date</u>	Amount(s)	Issuing Entity, County, Type of Debt, Purpose	Rating(s) Enhancmt	Type of <u>Sale</u>	Role Participant	Maturity Date/ <u>Type</u>	<u>Interest</u>
10-03-2007	\$7,500,000	Commerce Joint Powers Financing Authority Los Angeles CDIAC Number: 2007-1346 Revenue bond Redevelopment, Multiple Purposes No 1 Series B Federally Taxable	S:AAA/BBB	Neg	(BC) Orrick Herrington (EN) Ambac (TR) Wells Fargo Bank NA (UW) E J De La Rosa	08-01-11 Serial	TIC: 6.518 NIC:

YEARLY FISCAL STATUS REPORT INFORMATION

	D. MONIANCE FEE
A. FUND BALANCES	B. ISSUANCE FEE

	Principal Amt	Minimum Bond	Capitalized	Bond Reserve		
<u>Year</u>	Outstanding	Reserve	Interest	<u>Fund</u>	<u>Issuance Cost</u>	
11/12	\$0	\$0	\$0	\$0	\$0	
C. TEETER	PLAN	D. INVESTMENT	CONTRACT (Current Y	Vear Only)	E. PROFESSIONAL	SERVICE FEE (Current Year Only)
		Maturity	Commission	Interest		Service
Teeter Plan I	Participant	<u>Date</u>	<u>Amount</u>	<u>Earn</u>	Type of Service	<u>Amount</u>
N			\$0	\$0	Trustee	\$2,000
					Disclosure	\$1,075

2012 MARKS ROOS FISCAL STATUS REPORT

<u>Date</u>	Amount(s)	Issuing Entity, County, Type of Debt, Purpose	Rating(s) Enhancmt	Type of Sale	Role Participant	Maturity Date/ <u>Type</u>	Interest
10-03-2007	\$58,885,000	Commerce Community Development Commission Los Angeles CDIAC Number: 2007-1343 Tax allocation bond Redevelopment, Multiple Purposes No 1 Series A Refunding	NR	Neg	(BC) Orrick Herrington (TR) Wells Fargo Bank NA (UW) Commerce JPFA	07-01-27 Serial	TIC: 5.875 NIC:

LOCAL OBLIGOR INFORMATION

A. FUND B.	ALANCES				Authority	B. DELINQUENCY	C. TEETER PLAN
	Principal Amt	Minimum Bond	Capitalized	Bond Reserve	Reserve		
<u>Year</u>	Outstanding	Reserve	<u>Interest</u>	Fund	Fund (%)	<u>Rate(%)</u>	Teeter Plan Participant
11/12	\$53,120,000	\$4,533,450	\$0	\$4,533,451	0	3.09	N

D. AUTHORITY

<u>Issuing Authority</u>	CDIAC Nbr	Principal Amt
Commerce Joint Powers Financing Authority	2007-1345	\$64,805,000.00

2012 MARKS ROOS FISCAL STATUS REPORT

<u>Date</u>	Amount(s)	Issuing Entity, County, Type of Debt, Purpose	Rating(s) Enhancmt	Type of Sale	f <u>Role Participant</u>	Maturity Date/ <u>Type</u>	<u>Interest</u>
10-03-2007	\$7,500,000	Commerce Community Development Commission Los Angeles CDIAC Number: 2007-1344 Tax allocation bond Redevelopment, Multiple Purposes No 1 Series B Federally Taxable Refunding	NR	Neg	(BC) Orrick Herrington (TR) Wells Fargo Bank NA (UW) Commerce JPFA	08-01-11 Serial	TIC: 6.518 NIC:

LOCAL OBLIGOR INFORMATION

A. FUND BALANCES		B. DELINQUENCY	C. TEETER PLAN
	Authority	-	

	Principal Amt	Minimum Bond	Capitalized	Bond Reserve	Reserve		
Year	Outstanding	Reserve	Interest	<u>Fund</u>	Fund (%)	Rate(%)	Teeter Plan Participant
11/12	\$0	\$0	\$0	\$0	0	3.09	N

D. AUTHORITY

Issuing Authority	CDIAC Nbr	Principal Amt
Commerce Joint Powers Financing Authority	2007-1345	\$64,805,000.00

2012 MARKS ROOS FISCAL STATUS REPORT

<u>Date</u>	Amount(s)	Issuing Entity, County, Type of Debt, Purpose	Rating(s) Enhancmt	Type of <u>Sale</u>	Role Participant	Maturity Date/ <u>Type</u>	<u>Interest</u>
02-12-2002	\$10,262,262	Covina Public Finance Authority Los Angeles CDIAC Number: 2002-0005 Revenue bond Redevelopment, Multiple Purposes Revitalization No 1	S:AAA/A-	Neg	(BC) Jones Hall (EN) Ambac (TR) BNY Mellon Capital (UW) Stone & Youngberg	12-01-23 Serial	TIC: 5.6 NIC:

YEARLY FISCAL STATUS REPORT INFORMATION

B. ISSUANCE FEE A. FUND BALANCES

Bond Reserve Principal Amt Minimum Bond Capitalized **Year** Outstanding Reserve Interest **Fund Issuance Cost** 11/12 \$7,477,262 \$732,426 \$0 \$732,426

NR

C. TEETER PLAN E. PROFESSIONAL SERVICE FEE (Current Year Only) D. INVESTMENT CONTRACT (Current Year Only)

> Service Commission Maturity Interest Type of Service **Amount Date Amount Earn**

NR

F. LOCAL OBLIGORS

N

Teeter Plan Participant

		Purchase or		Loan Amount		Current Year	Delin	quency	
Type	Issuer	Date of Loan	Loan Amount	Outstanding	CDIAC Nbr	Admin Fees	Rate	Reported	Tax Type
Loan	Covina Redevelopment Agency	02-19-2002	\$10,262,262.00	\$7,477,261.70		\$0.00	0	06-30-2012	Tax Increment
		Total	\$10,262,262.00	\$7,477,261.70					

2012 MARKS ROOS FISCAL STATUS REPORT

<u>Date</u>	Amount(s)	Issuing Entity, County, Type of Debt, Purpose	Rating(s) Enhancmt	Type of <u>Sale</u>	Role Participant	Maturity Date/ <u>Type</u>	<u>Interest</u>
11-04-2005	\$38,230,000	Culver City School Facilities Financing Authority Los Angeles CDIAC Number: 2005-1730 Revenue bond K-12 School Facility	S:AAA/A+ M:Aaa/A1	Neg	(BC) Orrick Herrington (EN) FSA (TR) US Bank NA (UW) George K Baum	08-01-33 Comb	TIC: 4.552 NIC:

YEARLY FISCAL STATUS REPORT INFORMATION

A. FUND BALANCES	B. ISSUANCE FEE
------------------	-----------------

	Principal Amt	Minimum Bond	Capitalized	Bond Reserve	
Year	Outstanding	Reserve	Interest	<u>Fund</u>	Issuance Cost
11/12	\$34,700,000	\$0	\$0	\$0	\$0

C. TEETER PLAN D. INVESTMENT CONTRACT (Current Year Only) E. PROFESSIONAL SERVICE FEE (Current Year Only)

MaturityCommissionInterestServiceDateAmountEarnType of ServiceAmount8/1/2033\$0\$0Administration\$1,500

F. LOCAL OBLIGORS

Teeter Plan Participant

			Purchase or	Loan Amount		Current Year	Delin	quency	
Type	<u>Issuer</u>	Date of Loan	Loan Amount	Outstanding	CDIAC Nbr	Admin Fees	Rate	Reported	Tax Type
Purchase	Culver City Unified School District		\$37,795,000.00		2005-1731	\$1,500.00			
		Total	\$37,795,000.00	\$0.00					

2012 MARKS ROOS FISCAL STATUS REPORT

<u>Date</u>	Amount(s)	Issuing Entity, County, Type of Debt, Purpose	Rating(s) Enhancmt	Type of <u>Sale</u>	Role Participant	Maturity Date/ <u>Type</u>	<u>Interest</u>
11-04-2005	\$37,795,000	Culver City Unified School District Los Angeles CDIAC Number: 2005-1731 General obligation bond K-12 School Facility Refunding	NR	Neg	(BC) Orrick Herrington (TR) US Bank NA (UW) Culver City School Fac FA	08-01-33 Serial	TIC: 5.491 NIC:

LOCAL OBLIGOR INFORMATION

A. FUND BALANCES		B. DELINQUENCY	C. TEETER PLAN
	Authority	-	

Reserve Principal Amt **Minimum Bond** Capitalized **Bond Reserve** Outstanding <u>Year</u> 11/12 Interest \$0 Reserve **Fund** Fund (%) Rate(%) **Teeter Plan Participant** \$34,700,000 \$3,598,193 Y 0.01

D. AUTHORITY

Issuing AuthorityCDIAC NbrPrincipal AmtCulver City School Facilities Financing Authority2005-1730\$38,230,000.00

2012 MARKS ROOS FISCAL STATUS REPORT

<u>Date</u>	Amount(s)	Issuing Entity, <u>County, Type of Debt, Purpose</u>	Rating(s) <u>Enhancmt</u>	Type of <u>Sale</u>	Role Participant	Maturity Date/ <u>Type</u>	<u>Interest</u>
04-04-2007	\$21,030,000	Downey School Facilities Financing Authority Los Angeles CDIAC Number: 2007-0351 Revenue bond K-12 School Facility Downey USD	S:AAA/A+ Ins	Neg	(BC) Jones Hall (FA) Dale Scott & Co Inc (EN) MBIA Corp (TR) US Bank NA (UW) George K Baum	08-01-26 Comb	TIC: NIC:3.934

YEARLY FISCAL STATUS REPORT INFORMATION

B. ISSUANCE FEE A. FUND BALANCES

Bond Reserve Principal Amt Minimum Bond Capitalized **Year** Outstanding Reserve Interest **Fund**

Issuance Cost 11/12 \$20,640,000 \$0 \$0 \$0

NR

C. TEETER PLAN D. INVESTMENT CONTRACT (Current Year Only) E. PROFESSIONAL SERVICE FEE (Current Year Only)

> Service Commission Interest Maturity Type of Service **Amount Date Amount Earn**

NR

N

F. LOCAL OBLIGORS

Teeter Plan Participant

			Purchase or	Loan Amount		Current Year	Delin	quency	
Type	<u>Issuer</u>	Date of Loan	Loan Amount	Outstanding	CDIAC Nbr	Admin Fees	Rate	Reported	Tax Type
Purchase	Downey Unified School District		\$20,825,000.00		2007-0350				
		Total	\$20,825,000.00	\$0.00					

2012 MARKS ROOS FISCAL STATUS REPORT

<u>Date</u>	Amount(s)	Issuing Entity, <u>County, Type of Debt, Purpose</u>	Rating(s) <u>Enhancmt</u>	Type of <u>Sale</u>	Role Participant	Maturity Date/ <u>Type</u>	<u>Interest</u>
04-04-2007	\$20,825,000	Downey Unified School District Los Angeles CDIAC Number: 2007-0350 General obligation bond K-12 School Facility	NR	Neg	(BC) Jones Hall (FA) Dale Scott & Co Inc (TR) Los Angeles Co (UW) Downey School FFA	08-01-26 Comb	TIC: NIC:5.305
		Refunding					

LOCAL OBLIGOR INFORMATION

A. FUND BALANCES		B. DELINQUENCY	C. TEETER PLAN
	Authority	•	

Reserve Principal Amt **Minimum Bond** Capitalized **Bond Reserve** Outstanding Interest \$0 **Year** Reserve **Fund** Fund (%) Rate(%) **Teeter Plan Participant** 11/12 \$20,440,000 N 2.21

D. AUTHORITY

Issuing AuthorityCDIAC NbrPrincipal AmtDowney School Facilities Financing Authority2007-0351\$21,030,000.00

2012 MARKS ROOS FISCAL STATUS REPORT

<u>Date</u>	Amount(s)	Issuing Entity, <u>County, Type of Debt, Purpose</u>	Rating(s) Enhancmt	Type of Sale	Role Participant	Maturity Date/ <u>Type</u>	Interest
07-03-2007	\$26,875,000	El Monte Public Financing Authority Los Angeles CDIAC Number: 2007-0756 Tax allocation bond Redevelopment, Multiple Purposes	S:AAA/BBB-	Neg	(BC) Lewis Brisbois Bisgaard (FA) Connolly Capital Group (EN) Ambac (TR) Wells Fargo Bank NA (UW) E J De La Rosa	06-01-38 Comb	TIC: 5.124 NIC:

Refunding

YEARLY FISCAL STATUS REPORT INFORMATION

A. FUND BALANCES	B. ISSUANCE FEE
------------------	-----------------

	Principal Amt	Minimum Bond	Capitalized	Bond Reserve				
<u>Year</u>	Outstanding	<u>Reserve</u>	<u>Interest</u>	<u>Fund</u>	<u>Issuance Cost</u>			
11/12	\$24,330,000	\$1,775,556	\$0	\$1,775,556	\$978,032			
C. TEETER PLAN		D. INVESTMENT CONTRACT (Current Year Only)			E. PROFESSIONAL SERVICE FEE (Current Year Only)			
		Maturity	Commission	Interest		Service		
Teeter Plan P	articipant	<u>Date</u>	<u>Amount</u>	<u>Earn</u>	Type of Service	<u>Amount</u>		
N			NR	NR	Trustee	\$2,000		
					Miscellaneous	\$1,500		

			Purchase or	Loan Amount		Current Year	Delir	iquency	
Type	<u>Issuer</u>	Date of Loan	Loan Amount	Outstanding	CDIAC Nbr	Admin Fees	Rate	Reported	Tax Type
Loan	El Monte Community Redevelopment	07-03-2007	\$10,800,000.00	\$10,040,000.00			0		
Loan	El Monte Community Redevelopment	07-03-2007	\$2,590,000.00	\$2,265,000.00			0		
Loan	El Monte Community Redevelopment	07-03-2007	\$5,885,000.00	\$5,150,000.00			0		
Loan	El Monte Community Redevelopment	07-03-2007	\$7,600,000.00	\$6,875,000.00			0		
Purchase	El Monte Public Financing Authority		\$3,215,000.00		2007-0757				
		Total	\$30,090,000.00	\$24,330,000.00 A - 171					

2012 MARKS ROOS FISCAL STATUS REPORT

<u>Date</u>	Amount(s)	Issuing Entity, County, Type of Debt, Purpose	Rating(s) Enhancmt	Type of <u>Sale</u>	f <u>Role Participant</u>	Maturity Date/ <u>Type</u>	<u>Interest</u>
07-03-2007	\$3,215,000	El Monte Public Financing Authority Los Angeles CDIAC Number: 2007-0757 Tax allocation bond Redevelopment, Multiple Purposes	NR	Neg	(BC) Lewis Brisbois Bisgaard (FA) Connolly Capital Group (TR) Wells Fargo Bank NA (UW) E J De La Rosa	06-01-38 Comb	TIC: 5.124 NIC:

YEARLY FISCAL STATUS REPORT INFORMATION

Refunding

A. FUND BALANCES

B. ISSUANCE FEE

<u>Year</u> 11/12	Principal Amt <u>Outstanding</u> \$2,920,000	Minimum Bond <u>Reserve</u> \$234,077	Capitalized <u>Interest</u> \$0	Bond Reserve <u>Fund</u> \$234,077	<u>Issuance Cost</u> \$77,522
C. TEETER PLAN		D. INVESTMENT	CONTRACT (Current	Year Only)	E. PROFESSIONAL SERVICE FEE (Current Year Only)

			Purchase or	Loan Amount		Current Year	Delir	quency	
Type	<u>Issuer</u>	Date of Loan	Loan Amount	Outstanding	CDIAC Nbr	Admin Fees	Rate	Reported	Tax Type
Loan	El Monte Community Redevelopment	07-03-2007	\$1,300,000.00	\$1,210,000.00			0		
Loan	El Monte Community Redevelopment	07-03-2007	\$645,000.00	\$560,000.00			0		
Loan	El Monte Community Redevelopment	07-03-2007	\$335,000.00	\$295,000.00			0		
Loan	El Monte Community Redevelopment	07-03-2007	\$935,000.00	\$885,000.00			0		
		Total	\$3,215,000.00	\$2,950,000.00					

2012 MARKS ROOS FISCAL STATUS REPORT

<u>Date</u>	Amount(s)	Issuing Entity, County, Type of Debt, Purpose	Rating(s) <u>Enhancmt</u>	Type of <u>Sale</u>	Role Participant	Maturity Date/ <u>Type</u>	<u>Interest</u>
09-24-2003	\$11,255,000	Glendora Public Financing Authority Los Angeles CDIAC Number: 2003-1716 Tax allocation bond Redevelopment, Multiple Purposes No One Series A Refunding	S:AAA/A- F:AAA Ins	Neg	(BC) Stradling Yocca (FA) Harrell & Co Advisors (EN) MBIA Corp (TR) US Bank NA (UW) Henderson Capital	09-01-24 Comb	TIC: 5.027 NIC:

YEARLY FISCAL STATUS REPORT INFORMATION

A. FUND BALANCES	B. ISSUANCE FEE
------------------	-----------------

	Principal Amt	Minimum Bond	Capitalized	Bond Reserve	
<u>Year</u>	Outstanding	Reserve	<u>Interest</u>	<u>Fund</u>	Issuance Cost
11/12	\$9,985,000	\$0	\$0	\$0	\$11,255,000

C. TEETER PLAN

D. INVESTMENT CONTRACT (Current Year Only)

E. PROFESSIONAL SERVICE FEE (Current Year Only)

			Purchase or	Loan Amount		Current Year	Delin	quency	
Type	Issuer	Date of Loan	Loan Amount	Outstanding	CDIAC Nbr	Admin Fees	Rate	Reported	Tax Type
Loan	Glendora Community Redevelopment	10-09-2003	\$11,255,000.00	\$9,985,000.00			0		Tax Increment
		Total	\$11,255,000,00	\$9.985.000.00					

2012 MARKS ROOS FISCAL STATUS REPORT

<u>Date</u>	Amount(s)	Issuing Entity, County, Type of Debt, Purpose	Rating(s) Enhancmt	Type of Sale	Role Participant	Maturity Date/ <u>Type</u>	<u>Interest</u>
09-24-2003	\$4,815,000	Glendora Public Financing Authority Los Angeles CDIAC Number: 2003-1717 Tax allocation bond Redevelopment, Multiple Purposes No One Series B Federally Taxable	S:AAA/A- F:AAA Ins	Neg	(BC) Stradling Yocca (FA) Harrell & Co Advisors (EN) MBIA Corp (TR) US Bank NA (UW) Henderson Capital	09-01-19 Comb	TIC: 5.792 NIC:

YEARLY FISCAL STATUS REPORT INFORMATION

A. FUND BALANCES	B. ISSUANCE FEE
A. FUND DALANCES	D. 188 C. I. (CE 1 EE

	Principal Amt	Minimum Bond	Capitalized	Bond Reserve	
<u>Year</u>	Outstanding	Reserve	<u>Interest</u>	<u>Fund</u>	Issuance Cost
11/12	\$3,215,000	\$0	\$0	\$0	\$0

C. TEETER PLAN D. INVESTMENT CONTRACT (Current Year Only) E. PROFESSIONAL SERVICE FEE (Current Year Only)

Service Maturity Commission Interest Type of Service **Teeter Plan Participant Amount Date Amount Earn** NR NR

			Purchase or	Loan Amount		Current Year Delinquency			
Type	<u>Issuer</u>	Date of Loan	Loan Amount	Outstanding	CDIAC Nbr	Admin Fees	Rate	Reported	Tax Type
Loan	Glendora Community Redevelopment	10-09-2003	\$4,815,000.00	\$3,215,000.00		\$0.00			Tax Increment
		Total	\$4.815.000.00	\$3,215,000.00					

2012 MARKS ROOS FISCAL STATUS REPORT

Issuance Cost

<u>Date</u>	Amount(s)	Issuing Entity, <u>County, Type of Debt, Purpose</u>	Rating(s) Enhancmt	Type of	f <u>Role Participant</u>	Maturity Date/ <u>Type</u>	<u>Interest</u>
09-19-2007	\$55,485,000	Hacienda La Puente Unified School District Facilities Financing Authority Los Angeles CDIAC Number: 2007-1211 Revenue bond K-12 School Facility	S:AAA/A+ M:Aaa/A2	Neg	(BC) Orrick Herrington (EN) FSA (TR) US Bank NA (UW) George K Baum	08-01-27 Serial	TIC: NIC:4.203

YEARLY FISCAL STATUS REPORT INFORMATION

A. FUND BALANCES	B. ISSUANCE FEE
------------------	-----------------

	Principal Amt	Minimum Bond	Capitalized	Bond Reserve
<u>Year</u>	Outstanding	Reserve	Interest	<u>Fund</u>
11/12	\$55,235,000		\$0	\$0

C. TEETER PLAN D. INVESTMENT CONTRACT (Current Year Only) E. PROFESSIONAL SERVICE FEE (Current Year Only)

MaturityCommissionInterestServiceDateAmountEarnType of ServiceAmountNRNRTrustee\$2,250

F. LOCAL OBLIGORS

Teeter Plan Participant

			Purchase or	Loan Amount		Current Year	Delin	quency	
Type	<u>Issuer</u>	Date of Loan	Loan Amount	Outstanding	CDIAC Nbr	Admin Fees	Rate	Reported	Tax Type
Purchase	Hacienda-La Puente Unified School District		\$55,428,805.00		2007-1212	\$0.00			
		Total	\$55,428,805.00	\$0.00					

2012 MARKS ROOS FISCAL STATUS REPORT

<u>Date</u>	Amount(s)	Issuing Entity, County, Type of Debt, Purpose	Rating(s) Enhancmt	Type of Sale	Role Participant	Maturity Date/ <u>Type</u>	<u>Interest</u>
09-19-2007	\$55,428,805	Hacienda-La Puente Unified School District Los Angeles CDIAC Number: 2007-1212 General obligation bond K-12 School Facility Federally Taxable Refunding	NR	Neg	(BC) Orrick Herrington (PU) Hacienda La Puente USD FA (TR) US Bank NA	08-01-27 Serial	TIC: NIC:5.009

LOCAL OBLIGOR INFORMATION

A. FUND BALANCES		B. DELINQUENCY	C. TEETER PLAN
	Authority		

	Principal Amt	Minimum Bond	Capitalized	Bond Reserve	Reserve		
Year	Outstanding	Reserve	<u>Interest</u>	Fund	Fund (%)	Rate(%)	Teeter Plan Participant
11/12	\$55,210,000		\$0	\$0		6	N

D. AUTHORITY

Issuing Authority	CDIAC Nbr	Principal Amt
Hacienda La Puente Unified School District Facilities Financing Authority	2007-1211	\$55,485,000.00

2012 MARKS ROOS FISCAL STATUS REPORT

Fiscal Agent

\$7,579

<u>Date</u>	Amount(s)	Issuing Entity, <u>County, Type of Debt, Purpose</u>	Rating(s) Enhancmt	Type of <u>Sale</u>	Role Participant	Maturity Date/ <u>Type</u>	<u>Interest</u>
04-29-2004	\$34,530,000	Hawaiian Gardens Public Financing Authority Los Angeles CDIAC Number: 2004-0468 Tax allocation bond Redevelopment, Multiple Purposes No 1	S:AAA/BBB+	Neg	(BC) Jones Hall (FA) Stone & Youngberg (EN) Ambac (TR) BNY Mellon Capital (UW) Chilton & Assoc	12-01-33 Comb	TIC: NIC:5.052

YEARLY FISCAL STATUS REPORT INFORMATION

Date

B. ISSUANCE FEE A. FUND BALANCES

Bond Reserve Principal Amt Minimum Bond Capitalized **Year** Outstanding Reserve Interest **Fund Issuance Cost** 11/12 \$33,530,000 \$2,674,745 \$0 \$2,674,745

\$0

C. TEETER PLAN D. INVESTMENT CONTRACT (Current Year Only) E. PROFESSIONAL SERVICE FEE (Current Year Only)

\$0

Service Commission Maturity Interest Type of Service **Amount Amount Earn**

F. LOCAL OBLIGORS

N

Teeter Plan Participant

			Purchase or	Loan Amount		Current Year	Delin	quency	
Type	<u>Issuer</u>	Date of Loan	Loan Amount	Outstanding	CDIAC Nbr	Admin Fees	Rate	Reported	Tax Type
Purchase	Hawaiian Gardens Redevelopment Agency		\$31,170,000.00		2004-0357				
Purchase	Hawaiian Gardens Redevelopment Agency		\$3,360,000.00		2004-0469				
		Total	\$34,530,000.00	\$0.00					

2012 MARKS ROOS FISCAL STATUS REPORT

<u>Date</u>	Amount(s)	Issuing Entity, <u>County, Type of Debt, Purpose</u>	Rating(s) <u>Enhancmt</u>	Type of <u>Sale</u>	Role Participant	Maturity Date/ <u>Type</u>	Interest
04-29-2004	\$31,170,000	Hawaiian Gardens Redevelopment Agency Los Angeles CDIAC Number: 2004-0357 Tax allocation bond Redevelopment, Multiple Purposes No 1 Series A Federally Taxable Refunding	NR	Neg	(BC) Jones Hall (FA) Stone & Youngberg (TR) BNY Mellon Capital (UW) Hawaiian Gardens PFA	12-01-33 Comb	TIC: NIC:5.074

LOCAL OBLIGOR INFORMATION

A. FUND BALANCES		B. DELINOUENCY	C. TEETER PLAN
	Authority		

	Principal Amt	Minimum Bond	Capitalized	Bond Reserve	Reserve		
<u>Year</u>	Outstanding	Reserve	Interest	Fund	Fund (%)	Rate(%)	Teeter Plan Participant
11/12	\$31,170,000	\$0	\$0	\$0		0	N

D. AUTHORITY

<u>Issuing Authority</u>	CDIAC Nbr	Principal Amt
Hawaiian Gardens Public Financing Authority	2004-0468	\$34,530,000.00

2012 MARKS ROOS FISCAL STATUS REPORT

<u>Date</u>	Amount(s)	Issuing Entity, County, Type of Debt, Purpose	Rating(s) Enhancmt	Type of Sale	Role Participant	Maturity Date/ <u>Type</u>	<u>Interest</u>
04-29-2004	\$3,360,000	Hawaiian Gardens Redevelopment Agency Los Angeles CDIAC Number: 2004-0469 Tax allocation bond Redevelopment, Multiple Purposes No 1 Series B Federally Taxable	NR	Neg	(BC) Jones Hall (FA) Stone & Youngberg (TR) BNY Mellon Capital (UW) Hawaiian Gardens PFA	12-01-23 Comb	TIC: NIC:4.67

LOCAL OBLIGOR INFORMATION

A. FUND BALANCES	B. DELINOUENCY	C. TEETER PLAN
INT CITE BILLINGED	Di Deen Que no 1	O. ILLIER I LIN

Authority

Reserve Capitalized **Bond Reserve Principal Amt Minimum Bond** Outstanding Interest **Year** Reserve **Fund** Fund (%) Rate(%) **Teeter Plan Participant** 11/12 \$2,360,000 \$0 \$0 \$0 N

D. AUTHORITY

Issuing AuthorityCDIAC NbrPrincipal AmtHawaiian Gardens Public Financing Authority2004-0468\$34,530,000.00

2012 MARKS ROOS FISCAL STATUS REPORT

Legal, Law Firm

\$7,000

<u>Date</u>	Amount(s)	Issuing Entity, <u>County, Type of Debt, Purpose</u>	Rating(s) Enhancmt	Type of <u>Sale</u>	Role Participant	Maturity Date/ <u>Type</u>	<u>Interest</u>
12-30-1997	\$3,740,000	Lancaster Financing Authority Los Angeles CDIAC Number: 1997-1769 Revenue bond Water Supply, Storage, Distribution Sr Lien Series A Refunding	NR	Neg	(BC) Stradling Yocca (FA) Urban Futures (TR) First Trust of WA (UW) OConnor & Co Sec	09-01-20 Term	TIC: NIC: 6.344

YEARLY FISCAL STATUS REPORT INFORMATION

A. FUND BALANCES	B. ISSUANCE FEE
------------------	-----------------

<u>Year</u> 11/12	Principal Amt Outstanding \$2,035,000	Minimum Bond Reserve \$302,100	Capitalized <u>Interest</u> \$0	Bond Reserve <u>Fund</u> \$302,383	<u>Issuance Cost</u> \$0		
C. TEETER PLAN		D. INVESTMENT CONTRACT (Current Year Only)			E. PROFESSIONAL SERVICE FEE (Current Year Only)		
		Maturity	Commission	Interest		Service	
Teeter Plan P	articipant	<u>Date</u>	<u>Amount</u>	<u>Earn</u>	Type of Service	<u>Amount</u>	
N			NR	NR	Bank	\$1,500	
					Consultant	\$18,500	

			Purchase or	Loan Amount		Current Year	Delin	quency	
Type	<u>Issuer</u>	Date of Loan	Loan Amount	Outstanding	CDIAC Nbr	Admin Fees	Rate	Reported	Tax Type
Purchase	Lancaster CFD No 89-1		\$4,895,000.00		1990-0149				
Purchase	Lancaster Financing Authority		\$2,643,890.00		1997-1770				
Purchase	Lancaster CFD No 89-1		\$360,000.00		1997-1771	\$0.00			
		Total	\$7,898,890.00	\$0.00					

2012 MARKS ROOS FISCAL STATUS REPORT

<u>Date</u>	Amount(s)	Issuing Entity, County, Type of Debt, Purpose	Rating(s) Enhancmt	Type of <u>Sale</u>	Role Participant	Maturity Date/ <u>Type</u>	Interest
12-30-1997	\$2,643,890	Lancaster Financing Authority Los Angeles CDIAC Number: 1997-1770 Revenue bond Water Supply, Storage, Distribution Jr Lien Series B Federally Taxable	NR	Neg	(BC) Stradling Yocca (FA) Urban Futures (TR) First Trust of WA (UW) OConnor & Co Sec	09-01-20 Comb	TIC: NIC: 10.384

YEARLY FISCAL STATUS REPORT INFORMATION

A FUND RALANCES	B. ISSUANCE FEE

<u>Year</u> 11/12	Principal Amt Outstanding \$2,166,899	Minimum Bond <u>Reserve</u> \$0	Capitalized <u>Interest</u> \$0	Bond Reserve <u>Fund</u> \$0	<u>Issuance Cost</u> \$0	
C. TEETER PLAN D. INVESTMENT CONTRACT (Current Year Only)			Year Only)	E. PROFESSIONAL SERVICE FEE (Current Year Only)		
		Maturity	Commission	Interest		Service
Teeter Plan	<u>Participant</u>	<u>Date</u>	Amount	<u>Earn</u>	Type of Service	<u>Amount</u>
N			NR	NR	Bank	\$1,500
					Consultant	\$18,500
					Legal, Law Firm	\$7,000

2012 MARKS ROOS FISCAL STATUS REPORT

<u>Date</u>	Amount(s)	Issuing Entity, County , Type of Debt, Purpose	Rating(s) <u>Enhancmt</u>	Type o	f <u>Role Participant</u>	Maturity Date/ <u>Type</u>	<u>Interest</u>
12-30-1997	\$360,000	Lancaster CFD No 89-1 Los Angeles CDIAC Number: 1997-1771 Limited tax obligation bond Water Supply, Storage, Distribution E Lancaster Water Storage Tank Federally Taxable Refunding	NR	Neg	(BC) Stradling Yocca (FA) Urban Futures (PU) Lancaster FA (TR) First Trust of WA	09-01-20 Term	TIC: NIC:7.263

LOCAL OBLIGOR INFORMATION

A. FUND BALANCES						B. DELINQUENCY	C. TEETER PLAN
<u>Year</u> 11/12	Principal Amt Outstanding \$360,000	Minimum Bond Reserve \$0	Capitalized <u>Interest</u> \$0	Bond Reserve Fund \$0	Authority Reserve <u>Fund (%)</u>	Rate(%)	Teeter Plan Participant
D. AUTHORI	, ,	\$0	\$0	\$ 0		1.63	N

Issuing AuthorityCDIAC NbrPrincipal AmtLancaster Financing Authority1997-1769\$3,740,000.00

2012 MARKS ROOS FISCAL STATUS REPORT

<u>Date</u>	Amount(s)	Issuing Entity, County, Type of Debt, Purpose	Rating(s) Enhancmt	Type of <u>Sale</u>	f <u>Role Participant</u>	Maturity Date/ <u>Type</u>	<u>Interest</u>
05-14-2003	\$40,595,000	Lancaster Financing Authority Los Angeles CDIAC Number: 2002-2106 Tax allocation bond Redevelopment, Multiple Purposes Lancaster Residential, Amargosa, & Projects No 5 & 6 Refunding	S:AAA M:Aaa F:AAA Ins	Neg	(BC) Stradling Yocca (FA) Urban Futures (EN) MBIA Corp (TR) US Bank NA (UW) US Bancorp Piper	02-01-34 Comb	TIC: 4.504 NIC:

YEARLY FISCAL STATUS REPORT INFORMATION

A. FUND BALANCES	B. ISSUANCE FEE
------------------	-----------------

	Principal Amt	Minimum Bond	Capitalized	Bond Reserve			
<u>Year</u>	Outstanding	Reserve	<u>Interest</u>	<u>Fund</u>	<u>Issuance Cost</u>		
11/12	\$36,860,000	\$3,025,835	\$0	\$2,861,094	\$0		
C. TEETER PLAN		D. INVESTMENT CONTRACT (Current Year Only)			E. PROFESSIONAL SERVICE FEE (Current Year Only)		
		Maturity	Commission	Interest		Service	
Teeter Plan P	articipant	<u>Date</u>	Amount	<u>Earn</u>	Type of Service	<u>Amount</u>	
N		8/1/2034	NR	\$135,406	Disclosure	\$1,725	
					Trustee	\$2,000	

			Purchase or	Loan Amount		Current Year	Delin	quency	
Type	<u>Issuer</u>	Date of Loan	Loan Amount	Outstanding	CDIAC Nbr	Admin Fees	Rate	Reported	Tax Type
Loan	Lancaster Redevelopment Agency	05-14-2003	\$5,267,059.15	\$4,521,582.00		\$0.00	0		tax-increment
Loan	Lancaster Redevelopment Agency	05-14-2003	\$16,895,000.00	\$14,503,809.00		\$0.00	0		tax-increment
Loan	Lancaster Redevelopment Agency	05-14-2003	\$14,425,000.00	\$12,383,350.00		\$0.00	0		tax-increment
Loan	Lancaster Redevelopment Agency	05-14-2003	\$6,350,000.00	\$5,451,259.00		\$0.00			tax-increment
		Total	\$42,937,059.15	\$36,860,000.00					

2012 MARKS ROOS FISCAL STATUS REPORT

<u>Date</u>	Amount(s)	Issuing Entity, County, Type of Debt, Purpose	Rating(s) <u>Enhancmt</u>	Type of <u>Sale</u>	f <u>Role Participant</u>	Maturity Date/ <u>Type</u>	<u>Interest</u>
12-12-2003	\$16,560,000	Lancaster Financing Authority Los Angeles CDIAC Number: 2003-2146 Tax allocation bond Redevelopment, Multiple Purposes Lancaster Residential, Amargosa & Nos 5 & 6 Refunding	S:AAA M:Aaa F:AAA Ins	Neg	(BC) Stradling Yocca (FA) Urban Futures (EN) FGIC (TR) US Bank NA (UW) US Bancorp Piper	02-01-34 Comb	TIC: NIC:4.704

YEARLY FISCAL STATUS REPORT INFORMATION

A. FUND BALANCES	B. ISSUANCE FEE
------------------	-----------------

<u>Year</u> 11/12	Principal Amt Outstanding \$12,140,000	Minimum Bond <u>Reserve</u> \$1,016,730	Capitalized <u>Interest</u> \$0	Bond Reserve Fund \$1,016,744	<u>Issuance Cost</u> \$0		
C. TEETER PLAN		D. INVESTMENT CONTRACT (Current Year Only)			E. PROFESSIONAL SERVICE FEE (Current Year Only)		
		Maturity	Commission	Interest		Service	
Teeter Plan I	Participant	<u>Date</u>	<u>Amount</u>	<u>Earn</u>	Type of Service	<u>Amount</u>	
N		7/24/2034	NR	\$47,481	Disclosure	\$1,725	
					Trustee	\$2,000	

			Purchase or	Loan Amount		Current Year	Delir	quency	
Type	<u>Issuer</u>	Date of Loan	Loan Amount	Outstanding	CDIAC Nbr	Admin Fees	Rate	Reported	Tax Type
Loan	Lancaster Redevelopment Agency	12-12-2003	\$10,305,000.00	\$7,554,499.00		\$0.00	0		tax-increment
Loan	Lancaster Redevelopment Agency	12-12-2003	\$1,625,000.00	\$1,191,294.00		\$0.00	0		tax-increment
Loan	Lancaster Redevelopment Agency	12-12-2003	\$2,825,000.00	\$2,070,978.00		\$0.00			tax-increment
Loan	Lancaster Redevelopment Agency	12-12-2003	\$1,805,000.00	\$1,323,229.00		\$0.00	0		tax-increment
		Total	\$16,560,000.00	\$12,140,000.00					

2012 MARKS ROOS FISCAL STATUS REPORT

<u>Date</u>	Amount(s)	Issuing Entity, County, Type of Debt, Purpose	Rating(s) <u>Enhancmt</u>	Type o <u>Sale</u>	f <u>Role Participant</u>	Maturity Date/ <u>Type</u>	<u>Interest</u>
09-09-2004	\$7,830,000	Lancaster Financing Authority Los Angeles CDIAC Number: 2004-0472 Tax allocation bond K-12 School Facility School Districts Nos 5 & 6 Refunding	S:BBB-	Neg	(BC) Stradling Yocca (FA) Urban Futures (TR) US Bank NA (UW) Piper Jaffray & Co	02-01-34 Comb	TIC: NIC:5.473

YEARLY FISCAL STATUS REPORT INFORMATION

A. FUND BALANCES	B. ISSUANCE FEE
------------------	-----------------

<u>Year</u> 11/12	Principal Amt Outstanding \$7,025,000	Minimum Bond <u>Reserve</u> \$696,680	Capitalized <u>Interest</u> \$0	Fund \$451,940	<u>Issuance Cost</u> \$0			
C. TEETER PLAN		D. INVESTMENT	CONTRACT (Current	Year Only)	E. PROFESSIONAL SERVICE FEE (Current Year Only)			
		Maturity	Commission	Interest		Service		
Teeter Plan Pa	articipant	<u>Date</u>	<u>Amount</u>	<u>Earn</u>	Type of Service	Amount		
N		8/1/2014	\$0	\$27,240	Disclosure	\$1,500		
					Trustee	\$2,000		

			Purchase or	Loan Amount		Current Year	Delin	quency	
Type	<u>Issuer</u>	Date of Loan	Loan Amount	Outstanding	CDIAC Nbr	Admin Fees	Rate	Reported	Tax Type
Loan	Lancaster Redevelopment Agency	09-23-2004	\$2,125,000.00	\$1,906,523.00		\$0.00	0		tax-increment
Loan	Lancaster Redevelopment Agency	09-23-2004	\$5,705,000.00	\$5,118,477.00		\$0.00	0		tax-increment
		Total	\$7,830,000.00	\$7,025,000.00					



2012 MARKS ROOS FISCAL STATUS REPORT

Date Amount	Issuing Entity, Solution Science Service Serv	Rating(s) Type of <u>Enhancmt</u> <u>Sale</u> <u>Rol</u>	1	Maturity Date/ <u>Type</u>	<u>Interest</u>
11-09-2004 \$11,005,	Lancaster Financing Authority Los Angeles CDIAC Number: 2004-1730 Tax allocation bond Redevelopment, Multiple Purposes Residential, Amargosa & Nos 5 & 6	S:AAA/A- Neg (Be (FA (EI (T) Ins (U	A) Urban Futures N) FGIC		ΓΙC: 4.822 NIC:

YEARLY FISCAL STATUS REPORT INFORMATION

A. FUND BALANCES

B. ISSUANCE FEE

	Principal Amt	Minimum Bond	Capitalized	Bond Reserve	
<u>Year</u>	Outstanding	Reserve	Interest	<u>Fund</u>	Issuance Cost
11/12	\$10,035,000	\$580,574	\$0	\$581,082	\$0

C. TEETER PLAN D. INVESTMENT CONTRACT (Current Year Only) E. PROFESSIONAL SERVICE FEE (Current Year Only)

Service Maturity Commission Interest **Teeter Plan Participant** Type of Service **Amount Date Amount Earn** N NR NR Disclosure \$1,725 Trustee \$2,000

			Purchase or	Loan Amount		Current Year	Delir	quency	
Type	<u>Issuer</u>	Date of Loan	Loan Amount	Outstanding	CDIAC Nbr	Admin Fees	Rate	Reported	Tax Type
Loan	Lancaster Redevelopment Agency	11-09-2004	\$2,440,000.00	\$2,224,364.00		\$0.00	0		tax-increment
Loan	Lancaster Redevelopment Agency	11-09-2004	\$3,895,000.00	\$3,551,814.00		\$0.00	0		tax-increment
Loan	Lancaster Redevelopment Agency	11-09-2004	\$3,595,000.00	\$3,278,591.00		\$0.00	0		tax-increment
Loan	Lancaster Redevelopment Agency	11-09-2004	\$1,075,000.00	\$980,231.00		\$0.00	0		tax-increment
		Total	\$11,005,000.00	\$10,035,000.00					



2012 MARKS ROOS FISCAL STATUS REPORT

Trustee

\$2,000

<u>Date</u>	Amount(s)	Issuing Entity, <u>County, Type of Debt, Purpose</u>	Rating(s) Enhancmt	Type of <u>Sale</u>	f <u>Role Participant</u>	Maturity Date/ <u>Type</u>	<u>Interest</u>
11-08-2006	\$13,655,000	Lancaster Financing Authority Los Angeles CDIAC Number: 2006-1374 Tax allocation bond K-12 School Facility Antelope Vly Un HSD, Lancaster SD, Eastside & Westside Un SD (No 5 & 6)	S:BBB+	Neg	(BC) Stradling Yocca (FA) Urban Futures (TR) US Bank NA (UW) E J De La Rosa	02-01-37 Comb	TIC: NIC:4.787

YEARLY FISCAL STATUS REPORT INFORMATION

A. FUND BALANCES	B. ISSUANCE FEE
------------------	-----------------

<u>Year</u> 11/12	Principal Amt Outstanding \$12,620,000	Minimum Bond Reserve \$938,188	Capitalized <u>Interest</u> \$0	Bond Reserve Fund \$507,628	<u>Issuance Cost</u> \$0			
C. TEETER PLAN		D. INVESTMENT C	D. INVESTMENT CONTRACT (Current Year Only)			E. PROFESSIONAL SERVICE FEE (Current Year Only)		
		Maturity	Commission	Interest		Service		
Teeter Plan Pa	articipant	<u>Date</u>	<u>Amount</u>	<u>Earn</u>	Type of Service	<u>Amount</u>		
N			NR	NR	Disclosure	\$1,897		

			Purchase or	Loan Amount		Current Year	Delinquency		
Type	<u>Issuer</u>	Date of Loan	Loan Amount	Outstanding	CDIAC Nbr	Admin Fees	Rate	Reported	Tax Type
Loan	Lancaster Redevelopment Agency	11-16-2006	\$4,895,000.00	\$4,523,953.00		\$0.00	0		tax-increment
Loan	Lancaster Redevelopment Agency	11-16-2006	\$8,760,000.00	\$8,096,047.00		\$0.00	0		tax-increment
		Total	\$13,655,000.00	\$12,620,000.00					

2012 MARKS ROOS FISCAL STATUS REPORT

<u>Date</u>	Amount(s)	Issuing Entity, County, Type of Debt, Purpose	Rating(s) Enhancmt	Type of <u>Sale</u>	Role Participant	Maturity Date/ <u>Type</u>	<u>Interest</u>
12-07-2006	\$25,660,000	Lancaster Financing Authority Los Angeles CDIAC Number: 2006-1493 Tax allocation bond Redevelopment, Multiple Purposes Residential, Fox Field, Amargosa, No 5 & 6 Areas Refunding	S:AAA/A- Ins	Neg	(BC) Stradling Yocca (FA) Urban Futures (EN) Ambac (TR) US Bank NA (UW) Wedbush Morgan Sec	02-01-39 Comb	TIC: NIC:4.621

YEARLY FISCAL STATUS REPORT INFORMATION

A. FUND BALANCES	B. ISSUANCE FEE
------------------	-----------------

<u>Year</u> 11/12	Principal Amt Outstanding \$22,495,000	Minimum Bond <u>Reserve</u> \$1,956,933	Capitalized <u>Interest</u> \$0	Bond Reserve <u>Fund</u> \$1,958,339	<u>Issuance Cost</u> \$0				
C. TEETER PLAN		D. INVESTMENT	CONTRACT (Current	Year Only)	E. PROFESSIONAL SERVICE FEE (Current Year Only)				
		Maturity	Commission	Interest		Service			
Teeter Plan P	articipant	<u>Date</u>	Amount	<u>Earn</u>	Type of Service	Amount			
N			NR	NR	Disclosure	\$2,127			
					Trustee	\$2,000			

			Purchase or	Loan Amount		Current Year	Delin	iquency	
Type	<u>Issuer</u>	Date of Loan	Loan Amount	Outstanding	CDIAC Nbr	Admin Fees	Rate	Reported	Tax Type
Loan	Lancaster Redevelopment Agency	12-07-2006	\$5,080,000.00	\$4,453,330.00		\$0.00	0		tax-increment
Loan	Lancaster Redevelopment Agency	12-07-2006	\$2,505,000.00	\$2,196,096.00		\$0.00	0		tax-increment
Loan	Lancaster Redevelopment Agency	12-07-2006	\$4,320,000.00	\$3,787,014.00		\$0.00	0		tax-increment
Loan	Lancaster Redevelopment Agency	12-07-2006	\$13,450,000.00	\$11,791,222.00		\$0.00	0		tax-increment
Loan	Lancaster Redevelopment Agency	12-07-2006	\$305,000.00	\$267,337.00		\$0.00	0		tax-increment
		Total	\$25,660,000.00	\$22,494,999.00					



2012 MARKS ROOS FISCAL STATUS REPORT

<u>Date</u>	Amount(s)	Issuing Entity, County, Type of Debt, Purpose	Rating(s) Enhancmt	Type of <u>Sale</u>	Role Participant	Maturity Date/ <u>Type</u>	<u>Interest</u>
01-17-2002	\$7,820,000	Long Beach Bond Finance Authority Los Angeles CDIAC Number: 2000-1936 Revenue bond Multiple Capital Improvements, Public Works ADs No 92-1, 90-2 & CFD No 2 Series A	NR	Neg	(BC) NBS (FA) Montague DeRose (TR) BNY Mellon Capital (UW) E J De La Rosa	10-01-13 Serial	TIC: NIC:5.022

YEARLY FISCAL STATUS REPORT INFORMATION

A. FUND BALANCES

B. ISSUANCE FEE

NR

C. TEETER PLAN D. INVESTMENT CONTRACT (Current Year Only) E. PROFESSIONAL SERVICE FEE (Current Year Only)

MaturityCommissionInterestService<u>Date</u><u>Amount</u><u>Earn</u><u>Type of Service</u><u>Amount</u>

NR

F. LOCAL OBLIGORS

N

Teeter Plan Participant

			Purchase or	Loan Amount		Current Year	Current Year Delinquency		
Type	<u>Issuer</u>	Date of Loan	Loan Amount	Outstanding	CDIAC Nbr	Admin Fees	Rate	Reported	Tax Type
Purchase	Long Beach CFD No 2		\$1,150,000.00		2000-1937				
Purchase	Long Beach		\$4,965,000.00		2000-1938				
Purchase	Long Beach		\$1,705,000.00		2000-1939	\$0.00			
		Total	\$7,820,000.00	\$0.00					

MISCELLANEOUS

The following Issues have matured 2000-1937 on 2-1-2010 09/10, 2000-1938 on 9-2-2011 11/12 & 2000-1939 on 9-2-13 13/14 Calendars.

2012 MARKS ROOS FISCAL STATUS REPORT

<u>Date</u>		Amount(s)	Issuing Entity, County, Type of Debt, Purpose	Rating(s) <u>Enhancmt</u>	Type of <u>Sale</u>	f <u>Role Participant</u>	Maturity Date/ <u>Type</u>	Interest
01-17	7-2002	\$1,705,000	Long Beach Los Angeles CDIAC Number: 2000-1939 Special assessment bond Multiple Capital Improvements, Public Works Cherry Ave AD No 92-1 Refunding	NR	Neg	(BC) Quint & Thimmig (FA) Montague DeRose (PU) Long Beach Bond FA (TR) BNY Mellon Capital	09-02-13 Term	TIC: 5.75 NIC:

LOCAL OBLIGOR INFORMATION

A. FUND BA	LANCES		Authority	B. DELINQUENCY	C. TEETER PLAN		
<u>Year</u> 11/12	Principal Amt Outstanding \$345,000	Minimum Bond Reserve \$170.500	Capitalized <u>Interest</u> \$0	Bond Reserve Fund \$174,387	Reserve Fund (%)	Rate(%)	<u>Teeter Plan Participant</u> N
11/12	ψ3+3,000	Ψ170,500	ΨΟ	Ψ174,507		0	IN .

D. AUTHORITY

Issuing Authority	CDIAC Nbr	Principal Amt
Long Beach Bond Finance Authority	2000-1936	\$7,820,000.00



2012 MARKS ROOS FISCAL STATUS REPORT

<u>Date</u>	Amount(s)	Issuing Entity, County, Type of Debt, Purpose	Rating(s) <u>Enhancmt</u>	Type of <u>Sale</u>	f <u>Role Participant</u>	Maturity Date/ <u>Type</u>	<u>Interest</u>
06-19-2002	\$77,715,000	Long Beach Bond Finance Authority Los Angeles CDIAC Number: 2002-0506 Tax allocation bond Redevelopment, Multiple Purposes Downtown, N Long Beach, Poly High & W Beach	S:AAA M:Aaa Ins	Neg	(BC) Quint & Thimmig (FA) Montague DeRose (EN) Ambac (TR) BNY Mellon Capital (UW) UBS PaineWebber	08-01-31 Comb	TIC: 4.926 NIC:

YEARLY FISCAL STATUS REPORT INFORMATION

B. ISSUANCE FEE A. FUND BALANCES

Principal Amt Minimum Bond Capitalized **Bond Reserve** Year Outstanding Reserve Interest **Fund Issuance Cost** 11/12 \$25,864,789 NR NR

C. TEETER PLAN D. INVESTMENT CONTRACT (Current Year Only) E. PROFESSIONAL SERVICE FEE (Current Year Only)

Service Maturity Commission Interest **Teeter Plan Participant Type of Service Amount Date** Earn **Amount** 8/1/2031 \$6,871 \$139,410

F. LOCAL OBLIGORS

N

			Purchase or	Loan Amount		Current Year	Current Year Delinquency		
Type	<u>Issuer</u>	Date of Loan	Loan Amount	Outstanding	CDIAC Nbr	Admin Fees	Rate	Reported	Tax Type
Purchase	Long Beach Redevelopment Agency		\$26,820,000.00		2002-0507				
Purchase	Long Beach Redevelopment Agency		\$40,290,000.00		2002-0508				
Purchase	Long Beach Redevelopment Agency		\$1,710,000.00		2002-0509				
Purchase	Long Beach Redevelopment Agency		\$8,895,000.00		2002-0510				
Purchase	Long Beach Bond Finance Authority		\$35,045,000.00		2006-0090				
		Total	\$112,760,000.00	\$0.00					

MISCELLANEOUS

Reserve Fund Minimum Balance Required: Reserves funds at Local Obligor levels.

Bond Reserve Fund: Reserve accounts under designated Local Obligations.

2012 MARKS ROOS FISCAL STATUS REPORT

<u>Date</u>	Amount(s)	Issuing Entity, <u>County, Type of Debt, Purpose</u>	Rating(s) Enhancmt	Type of <u>Sale</u>	Role Participant	Maturity Date/ <u>Type</u>	Interest
01-10-2006	\$35,045,000	Long Beach Bond Finance Authority Los Angeles CDIAC Number: 2006-0090 Tax allocation bond Redevelopment, Multiple Purposes Downtown & N Long Beach Series C Refunding	S:AAA M:Aaa Ins	Neg	(BC) Quint & Thimmig (FA) Gardner Underwood & Bacon (EN) Ambac (TR) The Bank of NY Trust Co (UW) E J De La Rosa	08-01-31 Comb	TIC: 4.242 NIC:

YEARLY FISCAL STATUS REPORT INFORMATION

A. FUND BALANCES	B. ISSUANCE FEE
------------------	-----------------

<u>Year</u> 11/12	Principal Amt Outstanding \$34,785,000	Minimum Bond <u>Reserve</u>	Capitalized <u>Interest</u> NR	Bond Reserve <u>Fund</u> NR	<u>Issuance Cost</u>
C. TEETER PLAN		D. INVESTMENT	CONTRACT (Current	Year Only)	E. PROFESSIONAL SERVICE FEE (Current Year Only)

Teeter Plan ParticipantDateAmountEarnType of ServiceAmountN\$31,000\$651,662Trustee\$2,650

\$31,000 \$651,662 Trustee \$2,650 Arbitrage Calculation \$1,000

F. LOCAL OBLIGORS

			Purchase or	Loan Amount	Current Year		Delinquency		
Type	<u>Issuer</u>	Date of Loan	Loan Amount	Outstanding	CDIAC Nbr	Admin Fees	Rate	Reported	Tax Type
Purchase	Long Beach Redevelopment Agency		\$26,820,000.00		2002-0507				
Purchase	Long Beach Redevelopment Agency		\$40,290,000.00		2002-0508				
		Total	\$67,110,000.00	\$0.00					

MISCELLANEOUS

Reserve Fund Minimum Balance Required: Reserve amounts retained under the 2002 Tax Allocation RRBs Issue that the 2005 C partially refunded).

Bond Reserve Fund: (Escrow only, reserve funds relate to 2002 refunded bonds).

2012 MARKS ROOS FISCAL STATUS REPORT

<u>Date</u>	Amount(s)	Issuing Entity, County, Type of Debt, F	<u>Purpose</u>			Rating(s) Enhancmt	Type of <u>Sale</u>		<u>articipant</u>	Maturity Date/ <u>Type</u>	<u>Interest</u>
06-19-2002	\$26,820,000	Long Beach Redevelopm Los Angeles CDIAC Number: 2002-0 Tax allocation bond Redevelopment, Multiple Downtown Refunding	0507		1	NR	Neg	(BC) (FA) (PU) (TR)	Quint & Thimmig Montague DeRose Long Beach Bond FA BNY Mellon Capital	08-01-25 Comb	TIC: 4.891 NIC:
LOCAL OBI	LIGOR INFORMAT	TION									
A. FUND BALANCES				Authority	B. DE	B. DELINQUENCY		C. TEETER PLAN			
<u>Year</u> 11/12	Principal Amt Outstanding \$13,560,989	Minimum Bond Reserve \$1,989,560	Capitalized <u>Interest</u> \$0	Bond Reserve <u>Fund</u> \$2,363,663	Reserve Fund (%)	Rate(*	<u>%)</u>		<u>Teeter Plan Participant</u> N		
D. AUTHO	RITY										
Issuing Autl	<u>hority</u>			CDIAC Nbr	CDIAC Nbr Principal Amt						
Long Beach B	ond Finance Authorit	у		2006-0090	\$35,0	\$35,045,000.00					
LOCAL OBI	LIGOR INFORMAT	TION									
A. FUND B		W		D 10	Authority Reserve	B. DE	LINQUEN	ICY	C. TEETER PLAN		
<u>Year</u> 11/12	Principal Amt Outstanding \$13,560,989	Minimum Bond <u>Reserve</u> \$1,989,560	Capitalized <u>Interest</u> \$0	Bond Reserve <u>Fund</u> \$2,363,663	Fund (%)	Rate(5	<u>%)</u>		<u>Teeter Plan Participant</u> N		
D. AUTHO	RITY										
Issuing Autl	<u>hority</u>			CDIAC Nbr	Princ	cipal Amt					
Long Beach B	ond Finance Authorit	у		2002-0506	\$77,7	15,000.00					

2012 MARKS ROOS FISCAL STATUS REPORT

MISCELLANEOUS

Issue 2002-0507 was partially refunded by issues 2006-0090 on 8-1-2012 12/13 FY & 2015-1304 on 7-24-2015 15/16 FY.



2012 MARKS ROOS FISCAL STATUS REPORT

D DELINOTENION

O TERRED DI ANI

<u>Date</u>	Amount(s)	Issuing Entity, County, Type of Debt, Purpose	Rating(s) Enhancmt	Type o <u>Sale</u>	of <u>Role Participant</u>	Maturity Date/ <u>Type</u>	<u>Interest</u>
06-19-2002	\$40,290,000	Long Beach Redevelopment Agency Los Angeles CDIAC Number: 2002-0508 Tax allocation bond Redevelopment, Multiple Purposes N Long Beach	NR	Neg	(BC) Quint & Thimmig (FA) Montague DeRose (PU) Long Beach Bond FA (TR) BNY Mellon Capital	08-01-31 Comb	TIC: 5.208 NIC:

LOCAL OBLIGOR INFORMATION

A. FUND BAI	LANCES					B. DELINOUENCY	C. TEETER PLAN	
					Authority			
	Principal Amt	Minimum Bond	Capitalized	Bond Reserve	Reserve			

 Year
 Outstanding
 Reserve
 Interest
 Fund (%)
 Rate(%)
 Teeter Plan Participant

 11/12
 \$7,304,000
 \$3,129,000
 \$0
 \$8,260,357
 2.75
 N

D. AUTHORITY

A ETINID DAT ANGEG

Issuing AuthorityCDIAC NbrPrincipal AmtLong Beach Bond Finance Authority2006-0090\$35,045,000.00

LOCAL OBLIGOR INFORMATION

A. FUND B	ALANCES					B. DELINOUENCY	C. TEETER PLAN
					Authority	_,	
	Principal Amt	Minimum Bond	Capitalized	Bond Reserve	Reserve		
Year	Outstanding	Reserve	<u>Interest</u>	Fund	Fund (%)	Rate(%)	Teeter Plan Participant

 Year
 Outstanding
 Reserve
 Interest
 Fund
 Fund (%)
 Rate(%)
 Teeter Plan Par

 11/12
 \$7,304,000
 \$3,129,000
 \$0
 \$8,260,357
 2.75
 N

D. AUTHORITY

Issuing AuthorityCDIAC NbrPrincipal AmtLong Beach Bond Finance Authority2002-0506\$77,715,000.00

MISCELLANEOUS

Issue 2002-0508 was partially refunded by issues 2006-0090 on 8-1-2012 12/13 FY & 2015-1304 on 7-24-2015 15/16 FY.

2012 MARKS ROOS FISCAL STATUS REPORT

<u>Date</u>	Amount(s)	Issuing Entity, County, Type of Debt, Purpose	Rating(s) <u>Enhancmt</u>	Type of Sale	f <u>Role Participant</u>	Maturity Date/ <u>Type</u>	<u>Interest</u>
06-19-2002	\$1,710,000	Long Beach Redevelopment Agency Los Angeles CDIAC Number: 2002-0509 Tax allocation bond Redevelopment, Multiple Purposes Poly High	NR	Neg	(BC) Quint & Thimmig (FA) Montague DeRose (PU) Long Beach Bond FA (TR) BNY Mellon Capital	08-01-12 Serial	TIC: 3.904 NIC:

LOCAL OBLIGOR INFORMATION

A. FUND BALANCES	Authority	B. DELINQUENCY	C. TEETER PLAN
------------------	-----------	----------------	----------------

	Principal Amt	Minimum Bond	Capitalized	Bond Reserve	Reserve		
<u>Year</u>	Outstanding	Reserve	<u>Interest</u>	Fund	Fund (%)	Rate(%)	Teeter Plan Participant
11/12	\$206,000	\$132,802	\$0	\$107,840		1	N

D. AUTHORITY

Issuing AuthorityCDIAC NbrPrincipal AmtLong Beach Bond Finance Authority2002-0506\$77,715,000.00

2012 MARKS ROOS FISCAL STATUS REPORT

<u>Date</u>	Amount(s)	Issuing Entity, <u>County, Type of Debt, Purpose</u>	Rating(s) Enhancmt	Type of Sale	Role Participant	Maturity Date/ <u>Type</u>	<u>Interest</u>
06-19-2002	\$8,895,000	Long Beach Redevelopment Agency Los Angeles CDIAC Number: 2002-0510 Tax allocation bond Redevelopment, Multiple Purposes W Beach Refunding	NR	Neg	(BC) Quint & Thimmig (FA) Montague DeRose (PU) Long Beach Bond FA (TR) BNY Mellon Capital	08-01-18 Serial	TIC: 4.556 NIC:

LOCAL OBLIGOR INFORMATION

A. FUND BALANCES	Authority	B. DELINQUENCY	C. TEETER PLAN

	Principal Amt	Minimum Bond	Capitalized	Bond Reserve	Reserve		
Year	Outstanding	Reserve	<u>Interest</u>	Fund	Fund (%)	Rate(%)	Teeter Plan Participant
11/12	\$4,793,800	\$690,803	\$0	\$790,847		0.77	N

D. AUTHORITY

Issuing Authority	CDIAC Nbr	Principal Amt
Long Beach Bond Finance Authority	2002-0506	\$77,715,000.00



2012 MARKS ROOS FISCAL STATUS REPORT

Issuance Cost

<u>Date</u>	Amount(s)	Issuing Entity, <u>County, Type of Debt, Purpose</u>	Rating(s) <u>Enhanemt</u>	Type of <u>Sale</u>	Role Participant	Maturity Date/ <u>Type</u>	<u>Interest</u>
11-13-2002	\$47,780,000	Long Beach Bond Finance Authority Los Angeles CDIAC Number: 2002-1809 Tax allocation bond Redevelopment, Multiple Purposes Downtown & W Long Beach Industrial Series B	S:AAA M:Aaa Ins	Neg	(BC) Quint & Thimmig (FA) Gardner Underwood & Bacor (EN) Ambac (TR) US Bank NA (UW) E J De La Rosa	11-01-24 Comb	TIC: 4.539 NIC:

YEARLY FISCAL STATUS REPORT INFORMATION

A. FUND BALANCES

B. ISSUANCE FEE

C. TEETER PLAN D. INVESTMENT CONTRACT (Current Year Only) E. PROFESSIONAL SERVICE FEE (Current Year Only)

MaturityCommissionInterestServiceTeeter Plan ParticipantDateAmountEarnType of ServiceAmount

N 11/1/2024 \$8,885 \$180,334

F. LOCAL OBLIGORS

			Purchase or	Loan Amount		Current Year	Delinquency		
Type	<u>Issuer</u>	Date of Loan	Loan Amount	Outstanding	CDIAC Nbr	Admin Fees	Rate	Reported	Tax Type
Purchase	Long Beach Redevelopment Agency		\$21,860,000.00		2002-1810				
Purchase	Long Beach Redevelopment Agency		\$25,920,000.00		2002-1811				
		Total	\$47,780,000.00	\$0.00					

MISCELLANEOUS

Reserve Funds at Local Obligor levels.

Reserve Accounts under designated Local Obligations.

2012 MARKS ROOS FISCAL STATUS REPORT

<u>Date</u>	Amount(s)	Issuing Entity, County, Type of Debt, Purpose	Rating(s) <u>Enhancmt</u>	Type of <u>Sale</u>	Role Participant	Maturity Date/ <u>Type</u>	<u>Interest</u>
11-01-2002	\$21,860,000	Long Beach Redevelopment Agency Los Angeles CDIAC Number: 2002-1810 Tax allocation bond Redevelopment, Multiple Purposes W Long Beach Industrial Federally Taxable Refunding	NR	Neg	(BC) Quint & Thimmig (FA) Gardner Underwood & Bacor (TR) US Bank NA (UW) Long Beach Bond FA	11-01-24 Comb	TIC: 2.25 NIC:

LOCAL OBLIGOR INFORMATION

A. FUND BALANCES		B. DELINQUENCY	C. TEETER PLAN
	Authority		

	Principal Amt	Minimum Bond	Capitalized	Bond Reserve	Reserve		
<u>Year</u>	Outstanding	Reserve	Interest	Fund	Fund (%)	Rate(%)	Teeter Plan Participant
11/12	\$18,875,000		\$0	\$3,150,986		0.97	N

D. AUTHORITY

<u>Issuing Authority</u>	CDIAC Nbr	Principal Amt
Long Beach Bond Finance Authority	2002-1809	\$47,780,000.00

MISCELLANEOUS

Reserve Fund Minimum Balance Required: Unspecified.

2012 MARKS ROOS FISCAL STATUS REPORT

<u>Date</u>	Amount(s)	Issuing Entity, County, Type of Debt, Purpose	Rating(s) Enhancmt	Type of Sale	Role Participant	Maturity Date/ <u>Type</u>	<u>Interest</u>
11-01-2002	\$25,920,000	Long Beach Redevelopment Agency Los Angeles CDIAC Number: 2002-1811 Tax allocation bond Redevelopment, Multiple Purposes Downtown Federally Taxable Refunding	NR	Neg	(BC) Quint & Thimmig (FA) Gardner Underwood & Bacon (TR) US Bank NA (UW) Long Beach Bond FA	11-01-22 Comb	TIC: 2.25 NIC:

LOCAL OBLIGOR INFORMATION

A. FUND BALANCES		B. DELINQUENCY	C. TEETER PLAN
	Authority		

	Principal Amt	Minimum Bond	Capitalized	Bond Reserve	Reserve		
<u>Year</u>	Outstanding	Reserve	Interest	Fund	Fund (%)	Rate(%)	Teeter Plan Participant
11/12	\$22,615,000		\$0	\$5,755,282		3.19	N

D. AUTHORITY

<u>Issuing Authority</u>	CDIAC Nbr	Principal Amt
Long Beach Bond Finance Authority	2002-1809	\$47,780,000,00

MISCELLANEOUS

Reserve Fund Minimum Balance Required: Unspecified.



2012 MARKS ROOS FISCAL STATUS REPORT

<u>Date</u>	Amount(s)	Issuing Entity, <u>County, Type of Debt, Purpose</u>	Rating(s) Enhancmt	Type of <u>Sale</u>	Role Participant	Maturity Date/ <u>Type</u>	<u>Interest</u>
02-09-2005	\$77,447,306	Long Beach Bond Finance Authority Los Angeles CDIAC Number: 2005-0040 Revenue bond Redevelopment, Multiple Purposes Hsg, Gas Utility Series A-1 & A-2	S:AAA/BBB M:Aaa/Baa2 Ins	Neg	(BC) Quint & Thimmig (FA) Gardner Underwood & Bacor (EN) Ambac (TR) The Bank of NY Trust Co (UW) E J De La Rosa	08-01-40 Comb	TIC: NIC:5.034

YEARLY FISCAL STATUS REPORT INFORMATION

A. FUND BALANCES

B. ISSUANCE FEE

\$28,720

YearOutstanding
11/12ReserveInterest
NRFund
NRIssuance CostNR

8/1/2040

C. TEETER PLAN D. INVESTMENT CONTRACT (Current Year Only) E. PROFESSIONAL SERVICE FEE (Current Year Only)

\$727,851

MaturityCommissionInterestServiceTeeter Plan ParticipantDateAmountEarnType of ServiceAmount

F. LOCAL OBLIGORS

Ν

			Purchase or	Loan Amount		Current Year	Delinquency		
Type	<u>Issuer</u>	Date of Loan	Loan Amount	Outstanding	CDIAC Nbr	Admin Fees	Rate	Reported	Tax Type
Purchase	Long Beach		\$7,675,000.00		2005-0041				
Purchase	Long Beach Redevelopment Agency		\$22,690,000.00		2005-0042				
Purchase	Long Beach Redevelopment Agency		\$39,000,000.00		2005-0043				
Purchase	Long Beach Redevelopment Agency		\$2,557,753.00		2005-0044				
Purchase	Long Beach Redevelopment Agency		\$839,553.00		2005-0045				
Purchase	Long Beach Redevelopment Agency		\$4,685,000.00		2005-0046				
Purchase	Long Beach Redevelopment Agency		\$55,665,000.00		2005-0047				
Purchase	Long Beach Bond Finance Authority		\$114,985,000.00		2005-0316				
		Total	\$248,097,306.00	\$0.00					

2012 MARKS ROOS FISCAL STATUS REPORT

<u>Date</u>	Amount(s)	Issuing Entity, County, Type of Debt, Purpose	Rating(s) Enhancmt	Type of <u>Sale</u>	Role Participant	Maturity Date/ <u>Type</u>	<u>Interest</u>
02-09-2005	\$114,985,000	Long Beach Bond Finance Authority Los Angeles CDIAC Number: 2005-0316 Revenue bond Redevelopment, Multiple Purposes Hsg, Gas Utility Series B CIB Federally Taxable	S:AAA/BBB M:Aaa/Baa2 Ins	Neg	(BC) Quint & Thimmig (FA) Gardner Underwood & Bacor (EN) Ambac (TR) The Bank of NY Trust Co (UW) E J De La Rosa	08-01-40 n Comb	TIC: NIC:5.034

YEARLY FISCAL STATUS REPORT INFORMATION

B. ISSUANCE FEE A. FUND BALANCES

Principal Amt Minimum Bond Capitalized **Bond Reserve Year Outstanding** Reserve **Interest** Fund **Issuance Cost** 11/12 \$99,520,000 NR NR

C. TEETER PLAN D. INVESTMENT CONTRACT (Current Year Only) E. PROFESSIONAL SERVICE FEE (Current Year Only)

> Service Maturity Commission Interest Type of Service **Amount Amount** <u>Earn</u>

Teeter Plan Participant Date Ν 8/1/2040 \$28,720 \$727,851

			Purchase or	Loan Amount	Current Year		Delinquency		
Type	Issuer	Date of Loan	Loan Amount	Outstanding	CDIAC Nbr	Admin Fees	Rate	Reported	Tax Type
Purchase	Long Beach Redevelopment Agency		\$34,240,000.00		2015-0385				
Purchase	Long Beach Redevelopment Agency		\$25,080,000.00		2015-0386				
		Total	\$59,320,000.00	\$0.00					

2012 MARKS ROOS FISCAL STATUS REPORT

<u>Date</u>	Amount(s)	Issuing Entity, County, Type of Debt, Purpose	Rating(s) Enhancmt	Type of Sale	Role Participant	Maturity Date/ <u>Type</u>	Interest
02-09-2005	\$7,675,000	Long Beach Los Angeles CDIAC Number: 2005-0041 Public enterprise revenue bond Power Generation/Transmission Gas Utility Refunding	NR	Neg	(BC) Quint & Thimmig (FA) Gardner Underwood & Bacon (TR) The Bank of NY Trust Co (UW) Long Beach Bond FA	08-01-13 Serial	TIC: NIC:2.953

LOCAL OBLIGOR INFORMATION

A. FUND BALANCES		B. DELINQUENCY	C. TEETER PLAN
	Authority		

Reserve Principal Amt Capitalized **Minimum Bond Bond Reserve** Interest \$0 Teeter Plan Participant Year Outstanding Reserve Fund Fund (%) Rate(%) 11/12 \$1,770,000 \$763,733 \$650,000

D. AUTHORITY

2012 MARKS ROOS FISCAL STATUS REPORT

<u>Date</u>	Amount(s)	Issuing Entity, County, Type of Debt, Purpose	Rating(s) Enhancmt	Type of Sale	Role Participant	Maturity Date/ <u>Type</u>	Interest
02-09-2005	\$22,690,000	Long Beach Redevelopment Agency Los Angeles CDIAC Number: 2005-0042 Tax allocation bond Redevelopment, Multiple Purposes Central CIBs	NR	Neg	(BC) Quint & Thimmig (FA) Gardner Underwood & Bacon (PU) Long Beach Bond FA (TR) The Bank of NY Trust Co	08-01-40 Serial	TIC: NIC:4.85

LOCAL OBLIGOR INFORMATION

A. FUND BALANCES		B. DELINQUENCY	C. TEETER PLAN
	Authority	-	

	Principal Amt	Minimum Bond	Capitalized	Bond Reserve	Reserve		
<u>Year</u>	Outstanding	Reserve	<u>Interest</u>	Fund	Fund (%)	Rate(%)	Teeter Plan Participant
11/12	\$22,690,000	\$1,782,773	\$0	\$1,782,773		6.68	N

D. AUTHORITY

2012 MARKS ROOS FISCAL STATUS REPORT

<u>Date</u>	Amount(s)	Issuing Entity, <u>County, Type of Debt, Purpose</u>	Rating(s) Enhancmt	Type of <u>Sale</u>	Role Participant	Maturity Date/ <u>Type</u>	<u>Interest</u>
02-09-2005	\$39,000,000	Long Beach Redevelopment Agency Los Angeles CDIAC Number: 2005-0043 Tax allocation bond Redevelopment, Multiple Purposes North	NR	Neg	(BC) Quint & Thimmig (FA) Gardner Underwood & Bacon (PU) Long Beach Bond FA (TR) The Bank of NY Trust Co	08-01-35 Serial	TIC: NIC:4.807

LOCAL OBLIGOR INFORMATION

A. FUND BALANCES		B. DELINQUENCY	C. TEETER PLAN
	Authority	•	

	Principal Amt	Minimum Bond	Capitalized	Bond Reserve	Reserve		
<u>Year</u>	Outstanding	Reserve	<u>Interest</u>	Fund	Fund (%)	Rate(%)	Teeter Plan Participant
11/12	\$39,000,000	\$5,031,825	\$0	\$5,031,825		2.75	N

D. AUTHORITY

2012 MARKS ROOS FISCAL STATUS REPORT

<u>Date</u>	Amount(s)	Issuing Entity, County, Type of Debt, Purpose	Rating(s) Enhancmt	Type of <u>Sale</u>	Role Participant	Maturity Date/ <u>Type</u>	<u>Interest</u>
02-09-2005	\$2,557,753	Long Beach Redevelopment Agency Los Angeles CDIAC Number: 2005-0044 Tax allocation bond Redevelopment, Multiple Purposes Poly High	NR	Neg	(BC) Quint & Thimmig (FA) Gardner Underwood & Bacor (PU) Long Beach Bond FA (TR) The Bank of NY Trust Co	08-01-24 Serial	TIC: NIC:6.307

LOCAL OBLIGOR INFORMATION

A. FUND BALANCES		B. DELINQUENCY	C. TEETER PLAN
	Authority	-	

	Principal Amt	Minimum Bond	Capitalized	Bond Reserve	Reserve		
<u>Year</u>	Outstanding	Reserve	Interest	Fund	Fund (%)	Rate(%)	Teeter Plan Participant
11/12	\$2,557,753	\$132,802	\$0	\$109,498		1	N

D. AUTHORITY

2012 MARKS ROOS FISCAL STATUS REPORT

<u>Date</u>	Amount(s)	Issuing Entity, County, Type of Debt, Purpose	Rating(s) Enhancmt	Type of Sale	Role Participant	Maturity Date/ <u>Type</u>	<u>Interest</u>
02-09-2005	\$839,553	Long Beach Redevelopment Agency Los Angeles CDIAC Number: 2005-0045 Tax allocation bond Redevelopment, Multiple Purposes W Beach	NR	Neg	(BC) Quint & Thimmig (FA) Gardner Underwood & Bacon (PU) Long Beach Bond FA (TR) The Bank of NY Trust Co	08-01-20 Serial	TIC: NIC:6.594

LOCAL OBLIGOR INFORMATION

A. FUND BALANCES		B. DELINQUENCY	C. TEETER PLAN
	Authority	-	

	Principal Amt	Minimum Bond	Capitalized	Bond Reserve	Reserve		
<u>Year</u>	Outstanding	Reserve	<u>Interest</u>	Fund	Fund (%)	Rate(%)	Teeter Plan Participant
11/12	\$839,553	\$0	\$0	\$0		0.77	N

D. AUTHORITY

2012 MARKS ROOS FISCAL STATUS REPORT

<u>Date</u>	Amount(s)	Issuing Entity, <u>County, Type of Debt, Purpose</u>	Rating(s) Enhancmt	Type of <u>Sale</u>	Role Participant	Maturity Date/ <u>Type</u>	<u>Interest</u>
02-09-2005	\$4,685,000	Long Beach Redevelopment Agency Los Angeles CDIAC Number: 2005-0046 Tax allocation bond Redevelopment, Multiple Purposes Los Altos	NR	Neg	(BC) Quint & Thimmig (FA) Gardner Underwood & Bacon (TR) The Bank of NY Trust Co (UW) Long Beach Bond FA	08-01-20 Serial	TIC: NIC:3.595

LOCAL OBLIGOR INFORMATION

A. FUND BALANCES		B. DELINQUENCY	C. TEETER PLAN
	Authority		

	Principal Amt	Minimum Bond	Capitalized	Bond Reserve	Reserve		
<u>Year</u>	Outstanding	Reserve	<u>Interest</u>	Fund	Fund (%)	Rate(%)	Teeter Plan Participant
11/12	\$3,050,000	\$407,798	\$0	\$407,798		1.54	N

D. AUTHORITY

2012 MARKS ROOS FISCAL STATUS REPORT

<u>Date</u>	Amount(s)	Issuing Entity, County, Type of Debt, Purpose	Rating(s) Enhanemt	Type of <u>Sale</u>	Role Participant	Maturity Date/ <u>Type</u>	Interest
02-09-2005	\$55,665,000	Long Beach Redevelopment Agency Los Angeles CDIAC Number: 2005-0047 Tax allocation bond Multifamily Housing Series B	NR	Neg	(BC) Quint & Thimmig (FA) Gardner Underwood & Bacon (PU) Long Beach Bond FA (TR) The Bank of NY Trust Co	08-01-40 Serial	TIC: NIC:5.308

LOCAL OBLIGOR INFORMATION

A. FUND BALANCES		B. DELINQUENCY	C. TEETER PLAN
	Authority	•	

Principal AmtMinimum BondCapitalizedBond ReserveReserveYearOutstandingReserveInterestFundFund (%)Rate(%)Teeter Plan Participant11/12\$51,400,000\$4,053,642\$0\$4,053,642N

D. AUTHORITY

2012 MARKS ROOS FISCAL STATUS REPORT

<u>Date</u>	Amount(s)	Issuing Entity, <u>County, Type of Debt, Purpose</u>	Rating(s) <u>Enhancmt</u>	Type of <u>Sale</u>	Role Participant	Maturity Date/ <u>Type</u>	Interest
04-22-2004	\$181,510,000	Los Angeles Community RDA Community RDA FA	S:AAA	Neg	(BC) Orrick Herrington	12-01-28	TIC: 4.901
		Los Angeles	M:Aaa		(EN) FSA	Comb	NIC:
		CDIAC Number: 2004-0414			(TR) US Bank NA		
		Revenue bond			(UW) Stone & Youngberg		
		Redevelopment, Multiple Purposes	Ins		(***, *********************************		
		Bunker Hill Series A					
		Refunding					

YEARLY FISCAL STATUS REPORT INFORMATION

A. FUND BALANCES	B. ISSUANCE FEE
------------------	-----------------

<u>Year</u> 11/12	Principal Amt Outstanding \$176,260,000	Minimum Bond Reserve \$0	Capitalized <u>Interest</u> \$0	Fund \$0	<u>Issuance Cost</u> \$0		
C. TEETER	R PLAN	D. INVESTMENT	CONTRACT (Current	Year Only)	E. PROFESSIONAL	`	rent Year Only)
TO 4 DI	D 41.1	Maturity	Commission	Interest	True of Couries	Service	
Teeter Plan	<u>Participant</u>	<u>Date</u>	Amount	<u>Earn</u>	Type of Service	Amount	
N			NR	NR	Fiscal Agent	\$12,608	
					Disclosure	\$750	

			Purchase or	Loan Amount		Current Year	Delir	quency	
Type	Issuer	Date of Loan	Loan Amount	Outstanding	CDIAC Nbr	Admin Fees	Rate	Reported	Tax Type
Loan	Los Angeles Community Redevelopment	04-22-2004	\$181,510,000.00			\$0.00			
Purchase	Los Angeles Community Redevelopment		\$30,995,000.00		2004-0413				
		Total	\$212,505,000.00	\$0.00					

2012 MARKS ROOS FISCAL STATUS REPORT

<u>Date</u>	Amount(s)	Issuing Entity, County, Type of Debt, Purpose	Rating(s) Enhancmt	Type of <u>Sale</u>	Role Participant	Maturity Date/ <u>Type</u>	<u>Interest</u>
04-22-2004	\$30,995,000	Los Angeles Community Redevelopment Agency Los Angeles CDIAC Number: 2004-0413 Tax allocation bond Redevelopment, Multiple Purposes Bunker Hill Sub Series L Refunding	S:BBB-	Neg	(BC) Orrick Herrington (TR) US Bank NA (UW) Stone & Youngberg	03-01-19 Serial	TIC: 4.698 NIC:

LOCAL OBLIGOR INFORMATION

A. FUND BA	ALANCES				Authority	B. DELINQUENCY	C. TEETER PLAN
	Principal Amt	Minimum Bond	Capitalized	Bond Reserve	Reserve		
<u>Year</u>	Outstanding	Reserve	<u>Interest</u>	<u>Fund</u>	Fund (%)	Rate(%)	Teeter Plan Participant
11/12	\$17,705,000	\$3,053,620	\$0	\$3,053,620	0	0	N

D. AUTHORITY

Issuing Authority	CDIAC Nbr	Principal Amt
Los Angeles Community RDA Community RDA FA	2004-0414	\$181,510,000.00

2012 MARKS ROOS FISCAL STATUS REPORT

<u>Date</u>	Amount(s)	Issuing Entity, County, Type of Debt, Purpose	Rating(s) <u>Enhancmt</u>	Type of	f <u>Role Participant</u>	Maturity Date/ <u>Type</u>	<u>Interest</u>
04-22-2004	\$87,550,000	Los Angeles Community RDA Community RDA FA Los Angeles CDIAC Number: 2004-0415 Revenue bond Redevelopment, Multiple Purposes Bunker Hill Series B Federally Taxable Refunding	S:AAA M:Aaa Ins	Neg	(BC) Orrick Herrington (EN) Ambac (TR) US Bank NA (UW) Stone & Youngberg	12-01-17 Comb	TIC: 5.366 NIC:

YEARLY FISCAL STATUS REPORT INFORMATION

A. FUND BALANCES	B. ISSUANCE FEE
------------------	-----------------

	Principal Amt	Minimum Bond	Capitalized	Bond Reserve		
<u>Year</u>	Outstanding	Reserve	<u>Interest</u>	<u>Fund</u>	<u>Issuance Cost</u>	
11/12	\$42,965,000	\$0	\$0	\$0	\$0	
C. TE	EETER PLAN	D. INVESTMENT	CONTRACT (Current	t Year Only)	E. PROFESSIONAL SERVICE FEE (Current Year Only)	
		Maturity	Commission	Interest	Service	
T4-	Dl D	T			Type of Corving Amount	

Teeter Plan Participant Date Amount NR NR Fiscal Agent \$12,608

Disclosure \$750

			Purchase or	Loan Amount		Current Year	Delin	quency	
Type	<u>Issuer</u>	Date of Loan	Loan Amount	Outstanding	CDIAC Nbr	Admin Fees	Rate	Reported	Tax Type
Loan	Los Angeles Community Redevelopment	04-22-2004	\$87,550,000.00			\$0.00			
Purchase	Los Angeles Community Redevelopment		\$56,885,000.00		2004-1926				
		Total	\$144,435,000.00	\$0.00					

2012 MARKS ROOS FISCAL STATUS REPORT

<u>Date</u>	Amount(s)	Issuing Entity, County, Type of Debt, Purpose	Rating(s) Enhancmt	Type of Sale	f <u>Role Participant</u>	Maturity Date/ <u>Type</u>	<u>Interest</u>
06-28-2006	\$32,000,000	Los Angeles Community RDA Community RDA FA Los Angeles CDIAC Number: 2006-0495 Revenue bond Redevelopment, Multiple Purposes Reseda/Canoga Pk, E Hollywood/Beverly Normandie & Pacoima/Panorama City Ser L Federally Taxable	S:AAA/A- M:Aaa F:AAA Ins	Neg	(BC) Robinson & Pearman (EN) MBIA Corp (TR) US Bank NA (UW) Sutter Securities	09-01-26 Comb	TIC: 6.14 NIC:

YEARLY FISCAL STATUS REPORT INFORMATION

A. FUND BALANCES	B. ISSUANCE FEE
------------------	-----------------

	Principal Amt	Minimum Bond	Capitalized	Bond Reserve		
<u>Year</u>	Outstanding	Reserve	<u>Interest</u>	<u>Fund</u>	Issuance Cost	
11/12	\$27,295,000	\$0	\$0	\$0	\$0	
C. TEETER PLAN		D. INVESTMENT	CONTRACT (Current	Year Only)	E. PROFESSIONAL	SERVICE FEE (Current Year Only)
		Maturity	Commission	Interest		Service
Teeter Plan	Participant	<u>Date</u>	<u>Amount</u>	<u>Earn</u>	Type of Service	<u>Amount</u>
N			NR	NR	Fiscal Agent	\$2,135
					Disclosure	\$250

			Purchase or	Loan Amount		Current Year	Delir	quency	
Type	<u>Issuer</u>	Date of Loan	Loan Amount	Outstanding	CDIAC Nbr	Admin Fees	Rate	Reported	Tax Type
Loan	Los Angeles Community Redevelopment	06-28-2006	\$8,000,000.00			\$0.00			
Loan	Los Angeles Community Redevelopment	06-28-2006	\$8,000,000.00			\$0.00			
Loan	Los Angeles Community Redevelopment	06-28-2006	\$16,000,000.00			\$0.00			
		Total	\$32,000,000.00	\$0.00					

2012 MARKS ROOS FISCAL STATUS REPORT

<u>Date</u>	Amount(s)	Issuing Entity, <u>County, Type of Debt, Purpose</u>	Rating(s) <u>Enhancmt</u>	Type of <u>Sale</u>	f <u>Role Participant</u>	Maturity Date/ <u>Type</u>	<u>Interest</u>
06-28-2006	\$8,000,000	Los Angeles Community RDA Community RDA FA Los Angeles CDIAC Number: 2006-0496 Revenue bond Redevelopment, Multiple Purposes Pacoima/Panorama City Series N	S:AAA/A- M:Aaa F:AAA Ins	Neg	(BC) Robinson & Pearman (EN) MBIA Corp (TR) US Bank NA (UW) Sutter Securities	09-01-26 Comb	TIC: 4.52 NIC:

YEARLY FISCAL STATUS REPORT INFORMATION

A. FUND BALANCES	B. ISSUANCE FEE
A. FUND BALANCES	B. ISSUANCE FE

	Principal Amt	Minimum Bond	Capitalized	Bond Reserve	
<u>Year</u>	Outstanding	Reserve	<u>Interest</u>	<u>Fund</u>	Issuance Cost
11/12	\$6,670,000	\$0	\$0	\$0	\$0

E. PROFESSIONAL SERVICE FEE (Current Year Only) C. TEETER PLAN D. INVESTMENT CONTRACT (Current Year Only)

Service Commission Interest Maturity **Teeter Plan Participant** Type of Service **Amount Date Amount** Earn NR NR Fiscal Agent \$2,135

Disclosure \$250

F. LOCAL OBLIGORS

Ν

			Purchase or	Loan Amount		Current Year	Delir	quency	
Type	<u>Issuer</u>	Date of Loan	Loan Amount	Outstanding	CDIAC Nbr	Admin Fees	Rate	Reported	Tax Type
Loan	Los Angeles Community Redevelopment	06-28-2006	\$8,000,000.00			\$0.00			
		Total	\$8,000,000.00	\$0.00					

2012 MARKS ROOS FISCAL STATUS REPORT

<u>Date</u>	Amount(s)	Issuing Entity, County, Type of Debt, Purpose	Rating(s) <u>Enhancmt</u>	Type of Sale	Role Participant	Maturity Date/ <u>Type</u>	<u>Interest</u>
06-15-2006	\$34,500,000	Los Angeles Community RDA Community RDA FA Los Angeles CDIAC Number: 2006-0643 Revenue bond Redevelopment, Multiple Purposes Wilshire Ctr/Koreatown, Westlake, Pacific Corridor & Western/Slauson Recovery Series M Federally Taxable	S:AA/BBB	Neg	(BC) Orrick Herrington (FA) Katz Hollis (EN) Radian Asset Assurance (TR) The Bank of NY Trust Co (UW) E J De La Rosa	09-01-36 Comb	TIC: NIC:6.73

YEARLY FISCAL STATUS REPORT INFORMATION

A. FUND BALANCES	B. ISSUANCE FEE

<u>Year</u> 11/12	Principal Amt Outstanding \$32,540,000	Minimum Bond Reserve \$2,725,680	Capitalized <u>Interest</u> \$0	Bond Reserve Fund \$2,725,680	<u>Issuance Cost</u> \$0	
C. TEETER	PLAN	D. INVESTMENT	CONTRACT (Current Yea	r Only)	E. PROFESSIONAL	SERVICE FEE (Current Year Only)
		Maturity	Commission	Interest		Service
Teeter Plan I	Participant	<u>Date</u>	<u>Amount</u>	<u>Earn</u>	Type of Service	<u>Amount</u>
N			NR	NR	Fiscal Agent	\$3,500

			Purchase or	Loan Amount		Current Year	Delin	quency	
Type	<u>Issuer</u>	Date of Loan	Loan Amount	Outstanding	CDIAC Nbr	Admin Fees	Rate	Reported	Tax Type
Purchase	Los Angeles Community Redevelopment		\$11,000,000.00		2006-0644				
Purchase	Los Angeles Community Redevelopment		\$16,000,000.00		2006-0645				
Purchase	Los Angeles Community Redevelopment		\$2,500,000.00		2006-0646				
Purchase	Los Angeles Community Redevelopment		\$5,000,000.00		2006-0647				
		Total	\$34,500,000.00	\$0.00					

2012 MARKS ROOS FISCAL STATUS REPORT

Disclosure

\$250

<u>Date</u>	Amount(s)	Issuing Entity, County, Type of Debt, Purpose	Rating(s) Enhancmt	Type of <u>Sale</u>	Role Participant	Maturity Date/ <u>Type</u>	<u>Interest</u>
06-19-2007	\$8,000,000	Los Angeles Community RDA Community RDA FA Los Angeles	S:AA	Neg	(BC) Robinson & Pearman (EN) Radian Asset Assurance	09-01-37 Comb	TIC: NIC:
		CDIAC Number: 2008-0114 Revenue bond	F:AA		(TR) US Bank NA (UW) First Albany Capital Inc	Come	NIC.
		Redevelopment, Multiple Purposes Broadway/Manchester, Crenshaw/Slauson, Laurel Canyon & Watts Areas Federally Taxable	Ins		(Ovi) 11001100mj capimi 110		

YEARLY FISCAL STATUS REPORT INFORMATION

A. FUND BALANCES	B. ISSUANCE FEE

<u>Year</u> 11/12	Principal Amt Outstanding \$7,515,000	Minimum Bond <u>Reserve</u> \$907,497	Capitalized <u>Interest</u> \$0	Bond Reserve Fund \$940,763	<u>Issuance Cost</u> \$0		
C. TEETER PLAN		D. INVESTMENT C	ONTRACT (Current Year	Only)	E. PROFESSIONAL SERVICE FEE (Current Year Only)		
		Maturity	Commission	Interest		Service	
Teeter Plan P	articipant	<u>Date</u>	Amount	<u>Earn</u>	Type of Service	<u>Amount</u>	
N			NR	NR	Fiscal Agent	\$2,135	

			Purchase or	Loan Amount		Current Year	Delin	quency	
Type	<u>Issuer</u>	Date of Loan	Loan Amount	Outstanding	CDIAC Nbr	Admin Fees	Rate	Reported	Tax Type
Loan	Los Angeles Community Redevelopment	06-28-2007	\$2,000,000.00			\$0.00			
Loan	Los Angeles Community Redevelopment	06-28-2007	\$1,500,000.00			\$0.00			
Loan	Los Angeles Community Redevelopment	06-28-2007	\$3,000,000.00			\$0.00			
Loan	Los Angeles Community Redevelopment	06-28-2007	\$1,500,000.00			\$0.00			
		Total	\$8,000,000.00	\$0.00					

2012 MARKS ROOS FISCAL STATUS REPORT

<u>Date</u>	Amount(s)	Issuing Entity, County, Type of Debt, Purpose	Rating(s) Enhancmt	Type of <u>Sale</u>	Role Participant	Maturity Date/ <u>Type</u>	Interest
06-20-2008	\$14,250,000	Los Angeles Community RDA Community RDA FA Los Angeles CDIAC Number: 2008-0542 Revenue bond Redevelopment, Multiple Purposes Mid-City Recovery, Pico Union No 2 & Vermont/Manchester Recovery Series P Federally Taxable	S:A-	Neg	(BC) Orrick Herrington (TR) US Bank NA (UW) DEPFA First Albany Sec	09-01-38 Term	TIC: NIC:8.2

YEARLY FISCAL STATUS REPORT INFORMATION

A. FUND BALANCES	B. ISSUANCE FEE
------------------	-----------------

	Principal Amt	Minimum Bond	Capitalized	Bond Reserve			
<u>Year</u>	Outstanding	Reserve	<u>Interest</u>	<u>Fund</u>	<u>Issuance Cost</u>		
11/12	\$13,820,000	\$1,657,800	\$0	\$1,669,275	\$0		
C. TEETER PLAN		D. INVESTMENT CONTRACT (Current Year Only)			E. PROFESSIONAL SERVICE FEE (Current Year Only		
		Maturity	Commission	Interest		Service	
Teeter Plan I	Participant	<u>Date</u>	<u>Amount</u>	<u>Earn</u>	Type of Service	Amount	
N			NR	NR	Fiscal Agent	\$2,000	
					Disclosure	\$250	

			Purchase or	Loan Amount		Current Year	Delir	quency	
Type	<u>Issuer</u>	Date of Loan	Loan Amount	Outstanding	CDIAC Nbr	Admin Fees	Rate	Reported	Tax Type
Loan	Los Angeles Community Redevelopment	06-26-2008	\$6,500,000.00			\$0.00			
Loan	Los Angeles Community Redevelopment	06-26-2008	\$5,500,000.00			\$0.00			
Loan	Los Angeles Community Redevelopment	06-26-2008	\$2,250,000.00			\$0.00			
		Total	\$14,250,000.00	\$0.00					

2012 MARKS ROOS FISCAL STATUS REPORT

<u>Date</u>	Amount(s)	Issuing Entity, County, Type of Debt, Purpose	Rating(s) Enhancmt	Type of <u>Sale</u>	Role Participant	Maturity Date/ <u>Type</u>	<u>Interest</u>
06-28-2002	\$9,765,000	Los Angeles Community RDA Financing Authority Los Angeles CDIAC Number: 2002-0360 Revenue bond Redevelopment, Multiple Purposes Crenshaw/Slauson, Mid-City, Vermont/Manchester & Watts Corridor Recovery Series H Federally Taxable Refunding	F:BBB	Neg	(BC) Kutak Rock (TR) US Bank NA (UW) RBC Dain Rauscher	09-01-32 Comb	TIC: 10.017 NIC:

YEARLY FISCAL STATUS REPORT INFORMATION

A. FUND BALANCES	B. ISSUANCE FEE
------------------	-----------------

	Principal Amt	Minimum Bond	Capitalized	Bond Reserve				
<u>Year</u>	Outstanding	Reserve	Interest	<u>Fund</u>	Issuance Cost			
11/12	\$8,355,000	\$1,088,538	\$0	\$1,088,538	\$0			
C. TEETER PLAN		D. INVESTMENT CONTRACT (Current Year Only)			E. PROFESSIONAL SERVICE FEE (Current Year Only)			
		Maturity	Commission	Interest		Service		
Teeter Plan F	'articipant	<u>Date</u>	Amount	<u>Earn</u>	Type of Service	<u>Amount</u>		
N			NR	NR	Fiscal Agent	\$2,250		
					Disclosure	\$500		

			Purchase or	Loan Amount		Current Year	Delin	quency	
Type	Issuer	Date of Loan	Loan Amount	Outstanding	CDIAC Nbr	Admin Fees	Rate	Reported	Tax Type
Loan	Crenshaw/Slauson	06-28-2002	\$1,135,000.00			\$0.00			
Loan	Mid-City	06-28-2002	\$6,500,000.00			\$0.00			
Loan	Vermont/Manchester	06-28-2002	\$1,130,000.00			\$0.00			
Loan	Watts Corridors	06-28-2002	\$1,000,000.00			\$0.00			
		Total	\$9,765,000.00	\$0.00					

2012 MARKS ROOS FISCAL STATUS REPORT

E. PROFESSIONAL SERVICE FEE (Current Year Only)

<u>Date</u>	Amount(s)	Issuing Entity, County, Type of Debt, Purpose	Rating(s) <u>Enhancmt</u>	Type of <u>Sale</u>	Role Participant	Maturity Date/ <u>Type</u>	<u>Interest</u>
06-04-2003	\$14,890,000	Los Angeles Community RDA Financing Authority Los Angeles CDIAC Number: 2003-0542 Revenue bond Redevelopment, Multiple Purposes Normandie/5, Pico Union 1 & 2 Series I Federally Taxable	S:A/BBB+ M:Baa2 Ins	Neg	(BC) Hawkins Delafield (EN) ACA Financial (TR) US Bank NA (UW) Sutter Securities	09-01-19 Comb	TIC: 5.809 NIC:

YEARLY FISCAL STATUS REPORT INFORMATION

A. FUND BALANCES

B. ISSUANCE FEE

	Principal Amt	Minimum Bond	Capitalized	Bond Reserve	
Year	Outstanding	Reserve	Interest	<u>Fund</u>	Issuance Cost
11/12	\$8,890,000	\$1,413,650	\$0	\$1,413,650	\$0

C. TEETER PLAN D. INVESTMENT CONTRACT (Current Year Only)

	Maturity	Commission	Interest		Service
Teeter Plan Participant	Date	Amount	<u>Earn</u>	Type of Service	Amount
N		NR	NR	Fiscal Agent	\$3,350
				Disclosure	\$500

			Purchase or	Loan Amount		Current Year	Delir	quency	
Type	<u>Issuer</u>	Date of Loan	Loan Amount	Outstanding	CDIAC Nbr	Admin Fees	Rate	Reported	Tax Type
Loan	Los Angeles Community Redevelopment	06-04-2003	\$4,330,000.00			\$0.00			
Loan	Los Angeles Community Redevelopment	06-04-2003	\$3,250,000.00			\$0.00			
Loan	Los Angeles Community Redevelopment	06-04-2003	\$7,310,000.00			\$0.00			
		Total	\$14,890,000.00	\$0.00					

2012 MARKS ROOS FISCAL STATUS REPORT

<u>Date</u>	Amount(s)	Issuing Entity, County, Type of Debt, Purpose	Rating(s) <u>Enhancmt</u>	Type of <u>Sale</u>	Role Participant	Maturity Date/ <u>Type</u>	<u>Interest</u>
11-21-1996	\$21,095,000	Los Angeles County Public Works Financing Authority Los Angeles CDIAC Number: 1996-1490 Revenue bond Street Construction and Improvements 1996 Sr Lien Series A Refunding	S:AAA M:Aaa Ins	Neg	(BC) Buchalter Nemer (EN) FSA (TR) BNY Mellon Capital (UW) OConnor & Co Sec	10-01-18 Comb	TIC: NIC: 5.776

YEARLY FISCAL STATUS REPORT INFORMATION

A FUND RALANCES	B. ISSUANCE FEE

<u>Year</u>	Principal Amt Outstanding	Minimum Bond <u>Reserve</u>	Capitalized <u>Interest</u>	Bond Reserve Fund	Issuance Cost
11/12	\$9,405,000	\$515,800	\$0	\$515,800	\$0

C. TEETER PLAN

D. INVESTMENT CONTRACT (Current Year Only)

E. PROFESSIONAL SERVICE FEE (Current Year Only)

			Purchase or	Loan Amount		Current Year	Delin	quency	
Type	<u>Issuer</u>	Date of Loan	Loan Amount	Outstanding	CDIAC Nbr	Admin Fees	Rate	Reported	Tax Type
Purchase	Los Angeles County Public Works		\$3,795,000.00		1996-1901				
Purchase	Los Angeles County		\$10,265,000.00		1997-0009				
Purchase	Los Angeles County CFD No 2		\$14,180,000.00		1997-0010				
		Total	\$28,240,000.00	\$0.00					

2012 MARKS ROOS FISCAL STATUS REPORT

<u>Date</u>	Amount(s)	Issuing Entity, <u>County, Type of Debt, Purpose</u>	Rating(s) Enhancmt	Type of <u>Sale</u>	f <u>Role Participant</u>	Maturity Date/ <u>Type</u>	<u>Interest</u>
11-21-1996	\$3,795,000	Los Angeles County Public Works Financing Authority Los Angeles CDIAC Number: 1996-1901 Revenue bond Street Construction and Improvements 1996 Jr Lien Series B Refunding	NR	Neg	(BC) Buchalter Nemer (TR) BNY Mellon Capital (UW) OConnor & Co Sec	10-01-18 Comb	TIC: NIC:5.776

YEARLY FISCAL STATUS REPORT INFORMATION

A. FUND BALANCES B. IS

	Principal Amt	Minimum Bond	Capitalized	Bond Reserve		
<u>Year</u>	Outstanding	Reserve	<u>Interest</u>	<u>Fund</u>	Issuance Cost	
11/12	\$1,755,000	\$175,000	\$0	\$175,000	\$0	
C. TEETER	PLAN	D. INVESTMENT	CONTRACT (Current Y	/ear Only)	E. PROFESSIONAL	SERVICE FEE (Current Year Only)
		Maturity	Commission	Interest		Service
Teeter Plan	<u>Participant</u>	<u>Date</u>	Amount	<u>Earn</u>	Type of Service	<u>Amount</u>
N			NR	NR		

2012 MARKS ROOS FISCAL STATUS REPORT

<u>Date</u>	Amount(s)	Issuing Entity, <u>County, Type of Debt, Purpose</u>	Rating(s) Enhancmt	Type of <u>Sale</u>	Role Participant	Maturity Date/ <u>Type</u>	<u>Interest</u>
11-21-1996	\$10,265,000	Los Angeles County Los Angeles CDIAC Number: 1997-0009 Special assessment bond Street Construction and Improvements Co Imp No 2656M Harbor Blvd-Rowland Hght Refunding	NR	Neg	(BC) Buchalter Nemer (TR) Los Angeles Co (UW) Los Angeles Co PWFA	10-01-18 Comb	TIC: NIC:6.741

LOCAL OBLIGOR INFORMATION

A. FUND BA	LANCES					B. DELINQUENCY	C. TEETER PLAN
					Authority		
	Principal Amt	Minimum Bond	Capitalized	Bond Reserve	Reserve		
<u>Year</u>	Outstanding	Reserve	<u>Interest</u>	Fund	Fund (%)	<u>Rate(%)</u>	Teeter Plan Participant
11/12	\$4,762,300	\$163,257	\$0	\$164,548		1.33	N

D. AUTHORITY

Issuing Authority	CDIAC Nbr	Principal Amt
Los Angeles County Public Works Financing Authority	1996-1490	\$21,095,000.00

2012 MARKS ROOS FISCAL STATUS REPORT

<u>Date</u>	Amount(s)	Issuing Entity, <u>County, Type of Debt, Purpose</u>	Rating(s) Enhancmt	Type of <u>Sale</u>	Role Participant	Maturity Date/ <u>Type</u>	<u>Interest</u>
11-21-1996	\$14,180,000	Los Angeles County CFD No 2 Los Angeles CDIAC Number: 1997-0010 Limited tax obligation bond Street Construction and Improvements Rowland Heights Refunding	NR	Neg	(BC) Buchalter Nemer (PU) Los Angeles Co PWFA (TR) Los Angeles Co	10-01-18 Comb	TIC: NIC:6.712

LOCAL OBLIGOR INFORMATION

A. FUND BA	ALANCES				Authority	B. DELINQUENCY	C. TEETER PLAN
	Principal Amt	Minimum Bond	Capitalized	Bond Reserve	Reserve		
<u>Year</u>	Outstanding	Reserve	<u>Interest</u>	Fund	Fund (%)	Rate(%)	Teeter Plan Participant
11/12	\$6,584,300	\$1,199,963	\$0	\$1,209,446		1.12	N

D. AUTHORITY

<u>Issuing Authority</u>	CDIAC Nbr	Principal Amt
Los Angeles County Public Works Financing Authority	1996-1490	\$21,095,000.00

2012 MARKS ROOS FISCAL STATUS REPORT

<u>Date</u>	Amount(s)	Issuing Entity, <u>County, Type of Debt, Purpose</u>	Rating(s) <u>Enhancmt</u>	Type of Sale	Role Participant	Maturity Date/ <u>Type</u>	<u>Interest</u>
10-07-1999	\$1,310,000	Lynwood Public Financing Authority Los Angeles CDIAC Number: 1999-1717 Tax allocation bond Redevelopment, Multiple Purposes Alameda Refunding	F:BBB-	Neg	(BC) Brown & Wood (FA) C M de Crinis (TR) US Bank Corp Trust (UW) The Chapman Co	09-01-24 Comb	TIC: NIC:6.32

YEARLY FISCAL STATUS REPORT INFORMATION

A. FUND BALANCES	B. ISSUANCE FEE
------------------	-----------------

	Principal Amt	Minimum Bond	Capitalized	Bond Reserve	
<u>Year</u>	Outstanding	Reserve	<u>Interest</u>	Fund	Issuance Cost
11/12	\$915,000	\$107,956	\$0	\$107,956	\$0

C. TEETER PLAN D. INVESTMENT CONTRACT (Current Year Only) E. PROFESSIONAL SERVICE FEE (Current Year Only)

MaturityCommissionInterestServiceDateAmountEarnType of ServiceAmountNRNRTrustee\$2,530

F. LOCAL OBLIGORS

Teeter Plan Participant

Ν

			Purchase or	Loan Amount		Current Year	Delin	quency	
Type	<u>Issuer</u>	Date of Loan	Loan Amount	Outstanding C	CDIAC Nbr	Admin Fees	Rate	Reported	Tax Type
Loan	Lynwood Redevelopment Agency	10-07-1999	\$1,310,000.00	\$915,000.00			0		Tax Increment Funds
		Total	\$1,310,000.00	\$915,000.00					

2012 MARKS ROOS FISCAL STATUS REPORT

<u>Date</u>	Amount(s)	Issuing Entity, County, Type of Debt, Purpose	Rating(s) Enhancmt	Type of Sale	f <u>Role Participant</u>	Maturity Date/ <u>Type</u>	<u>Interest</u>
10-07-1999	\$10,235,000	Lynwood Public Financing Authority Los Angeles CDIAC Number: 1999-1719 Tax allocation bond Redevelopment, Multiple Purposes Area A Series A Refunding	S:AAA F:AAA Ins	Neg	(BC) Brown & Wood (FA) C M de Crinis (EN) FSA (TR) US Bank Corp Trust (UW) The Chapman Co	09-01-28 Comb	TIC: NIC:5.957

YEARLY FISCAL STATUS REPORT INFORMATION

A. FUND BALANCES	B. ISSUANCE FEE
------------------	-----------------

	Principal Amt	Minimum Bond	Capitalized	Bond Reserve	
Year	Outstanding	Reserve	<u>Interest</u>	<u>Fund</u>	Issuance Cost
11/12	\$10,235,000	\$770,922	\$0	\$770,922	\$0

C. TEETER PLAN

D. INVESTMENT CONTRACT (Current Year Only)

Maturity

Commission

Interest

Service

Teeter Plan ParticipantDateAmountEarnType of ServiceAmountNNRNRTrustee\$2,530

			Purchase or	Loan Amount		Current Year	Delii	quency	
Type	<u>Issuer</u>	Date of Loan	Loan Amount	Outstanding	CDIAC Nbr	Admin Fees	Rate	Reported	Tax Type
Loan	Lynwood Redevelopment Agency	10-07-1999	\$10,235,000.00	\$10,235,000.00			0		Tax Increment Funds
		Total	\$10.235,000.00	\$10.235,000.00					

2012 MARKS ROOS FISCAL STATUS REPORT

Current Year

Delinquency

<u>Date</u>	Amount(s)	Issuing Entity, County, Type of Debt, Purpose	Rating(s) Enhanemt	Type of <u>Sale</u>	Role Participant	Maturity Date/ <u>Type</u>	<u>Interest</u>
10-07-1999	\$3,425,000	Lynwood Public Financing Authority Los Angeles	S:AAA	Neg	(BC) Brown & Wood (FA) C M de Crinis	09-01-12 Comb	TIC: NIC:7.718
		CDIAC Number: 1999-1909 Tax allocation bond	F:AAA		(EN) FSA (TR) US Bank Corp Trust		
		Redevelopment, Multiple Purposes Area A Series B Federally Taxable	Ins		(UW) The Chapman Co		

YEARLY FISCAL STATUS REPORT INFORMATION

A. FUND B	ALANCES				B. ISSUANCE FEE
	D	M:: D1	C:4-1: J	D J D	

<u>Year</u> 11/12	Principal Amt Outstanding \$395,000	Minimum Bond Reserve \$256,778	Capitalized <u>Interest</u> \$0	Bond Reserve <u>Fund</u> \$256,778	<u>Issuance Cost</u> \$0
C. TEETER PLAN		D. INVESTMENT	CONTRACT (Current Y	ear Only)	E. PROFESSIONAL SERVICE FEE (Current Year Only)

Service Maturity Commission Interest **Teeter Plan Participant Type of Service Amount Date Amount Earn** N NR NR Trustee \$2,530

Purchase or

F. LOCAL OBLIGORS

			I di chase oi	Loan Amount		Demiquency	
Type	<u>Issuer</u>	Date of Loan	Loan Amount	Outstanding CDIAC	Nbr Admin Fees	Rate Reported	l <u>Tax Type</u>
Loan	Lynwood Redevelopment Agency	10-07-1999	\$3,425,000.00	\$395,000.00		0	Tax Increments Funds
		Total	\$3,425,000.00	\$395,000.00			

Loan Amount

2012 MARKS ROOS FISCAL STATUS REPORT

Disclosure

\$800

<u>Date</u>	Amount(s)	Issuing Entity, County, Type of Debt, Purpose	Rating(s) Enhancmt	Type of Sale	f <u>Role Participant</u>	Maturity Date/ <u>Type</u>	<u>Interest</u>
10-17-2000	\$4,615,000	Pasadena Public Financing Authority Los Angeles CDIAC Number: 2000-1512 Revenue bond Redevelopment, Multiple Purposes Orange Grove & Villa-Parke	NR	Neg	(BC) Quint & Thimmig (TR) BNY Mellon Capital (UW) Wulff Hansen & Co	06-01-14 Serial	TIC: NIC:5.337

YEARLY FISCAL STATUS REPORT INFORMATION

A. FUND BALANCES	B. ISSUANCE FEE

	Principal Amt	Minimum Bond	Capitalized	Bond Reserve		
Year	Outstanding	Reserve	<u>Interest</u>	<u>Fund</u>	Issuance Cost	
11/12	\$899,000	\$0	\$0	\$0	\$0	
C. TEETER P	PLAN	D. INVESTMENT (CONTRACT (Current	t Year Only)	E. PROFESSIONAL SI	ERVICE FEE (Current Year Only)
		Maturity	Commission	Interest		Service
Teeter Plan Pa	articipant	<u>Date</u>	Amount	<u>Earn</u>	Type of Service	<u>Amount</u>
N			NR	NR	Fiscal Agent	\$2,299
					Arbitrage Calculation	\$1,600

			Purchase or	Loan Amount		Current Year	Delir	quency	
Type	<u>Issuer</u>	Date of Loan	Loan Amount	Outstanding	CDIAC Nbr	Admin Fees	Rate	Reported	Tax Type
Purchase	Pasadena Community Development		\$2,801,000.00		2000-1513				
Purchase	Pasadena Community Development		\$1,814,000.00		2000-1514	\$0.00			
		Total	\$4,615,000.00	\$0.00					

2012 MARKS ROOS FISCAL STATUS REPORT

<u>Date</u>	Amount(s)	Issuing Entity, <u>County, Type of Debt, Purpose</u>	Rating(s) Enhancmt	Type of <u>Sale</u>	Role Participant	Maturity Date/ <u>Type</u>	<u>Interest</u>
10-17-2000	\$2,801,000	Pasadena Community Development Commission Los Angeles CDIAC Number: 2000-1513 Tax allocation bond Redevelopment, Multiple Purposes Orange Grove Refunding	NR	Neg	(BC) Quint & Thimmig (TR) BNY Mellon Capital (UW) Pasadena PFA	06-01-14 Serial	TIC: NIC:6.329

LOCAL OBLIGOR INFORMATION

A. FUND B	BALANCES				Authority	B. DELINQUENCY	C. TEETER PLAN
<u>Year</u> 11/12	Principal Amt Outstanding \$546,000	Minimum Bond Reserve \$280,100	Capitalized <u>Interest</u> \$0	Bond Reserve Fund \$280,100	Reserve Fund (%)	<u>Rate(%)</u> 0	<u>Tecter Plan Participant</u> N
D ATTENTO	D. F. F. F. T.						

D. AUTHORITY

Issuing Authority	CDIAC Nbr	Principal Amt
Pasadena Public Financing Authority	2000-1512	\$4,615,000.00

2012 MARKS ROOS FISCAL STATUS REPORT

<u>Date</u>	Amount(s)	Issuing Entity, County, Type of Debt, Purpose	Rating(s) Enhancmt	Type of Sale	f <u>Role Participant</u>	Maturity Date/ <u>Type</u>	<u>Interest</u>
10-17-2000	\$1,814,000	Pasadena Community Development Commission Los Angeles CDIAC Number: 2000-1514 Tax allocation bond Redevelopment, Multiple Purposes Villa-Parke Refunding	NR	Neg	(BC) Quint & Thimmig (TR) BNY Mellon Capital (UW) Pasadena PFA	06-01-14 Serial	TIC: NIC:6.329

LOCAL OBLIGOR INFORMATION

A. FUND BA	ALANCES				Authority	B. DELINQUENCY	C. TEETER PLAN
	Principal Amt	Minimum Bond	Capitalized	Bond Reserve	Reserve		
<u>Year</u>	Outstanding	Reserve	<u>Interest</u>	Fund	Fund (%)	Rate(%)	Teeter Plan Participant
11/12	\$353,000	\$181,400	\$0	\$181,400		0	N

D. AUTHORITY

Issuing Authority	CDIAC Nbr	Principal Amt
Pasadena Public Financing Authority	2000-1512	\$4,615,000.00

2012 MARKS ROOS FISCAL STATUS REPORT

Disclosure

\$1,200

<u>Date</u>	Amount(s)	Issuing Entity, County, Type of Debt, Purpose	Rating(s) <u>Enhancmt</u>	Type of <u>Sale</u>	f <u>Role Participant</u>	Maturity Date/ <u>Type</u>	<u>Interest</u>
05-17-2006	\$3,985,000	Pasadena Public Financing Authority Los Angeles CDIAC Number: 2005-2046 Revenue bond Redevelopment, Multiple Purposes Fair Oaks, Villa-Parke, Lake/Washington	NR	Neg	(BC) Quateman LLP (TR) The Bank of NY Trust Co (UW) Wulff Hansen & Co	07-01-21 Serial	TIC: NIC:4.777

YEARLY FISCAL STATUS REPORT INFORMATION

A. FUND BALANCES	B. ISSUANCE FEE
A. FUND BALANCES	B. ISSUANCE FEE

<u>Year</u> 11/12	Principal Amt Outstanding \$2,495,000	Minimum Bond <u>Reserve</u> \$0	Capitalized <u>Interest</u> \$0	Bond Reserve Fund \$0	<u>Issuance Cost</u> \$0	
C. TEETER	PLAN	D. INVESTMENT C	ONTRACT (Current Year	Only)	E. PROFESSIONAL SI	ERVICE FEE (Current Year Only)
		Maturity	Commission	Interest		Service
Teeter Plan P	articipant	<u>Date</u>	<u>Amount</u>	<u>Earn</u>	Type of Service	<u>Amount</u>
N			NR	NR	Fiscal Agent	\$1,935
					Arbitrage Calculation	\$1,600

			Purchase or	Loan Amount		Current Year	Delin	quency	
Type	<u>Issuer</u>	Date of Loan	Loan Amount	Outstanding	CDIAC Nbr	Admin Fees	Rate	Reported	Tax Type
Purchase	Pasadena Community Development		\$805,000.00		2005-2042	\$0.00			
Purchase	Pasadena Community Development		\$710,000.00		2005-2043	\$0.00			
Purchase	Pasadena Community Development		\$2,470,000.00		2005-2045	\$0.00			
		Total	\$3,985,000.00	\$0.00					

2012 MARKS ROOS FISCAL STATUS REPORT

<u>Date</u>	Amount(s)	Issuing Entity, County, Type of Debt, Purpose	Rating(s) Enhancmt	Type of Sale	Role Participant	Maturity Date/ <u>Type</u>	<u>Interest</u>
05-17-2006	\$805,000	Pasadena Community Development Commission Los Angeles CDIAC Number: 2005-2042 Tax allocation bond Redevelopment, Multiple Purposes Lake/Washington Refunding	NR	Neg	(BC) Quateman LLP (TR) The Bank of NY Trust Co (UW) Pasadena PFA	07-01-17 Serial	TIC: 4.732 NIC:

LOCAL OBLIGOR INFORMATION

A. FUND BALANCES						B. DELINQUENCY	C. TEETER PLAN
	Principal Amt	Minimum Bond	Capitalized	Bond Reserve	Reserve		
<u>Year</u>	Outstanding	Reserve	Interest	<u>Fund</u>	Fund (%)	Rate(%)	Teeter Plan Participant
11/12	\$485,000	\$80,500	\$0	\$31,307		0	N

D. AUTHORITY

Issuing Authority	CDIAC Nbr	Principal Amt
Pasadena Public Financing Authority	2005-2046	\$3,985,000.00

2012 MARKS ROOS FISCAL STATUS REPORT

<u>Date</u>	Amount(s)	Issuing Entity, County, Type of Debt, Purpose	Rating(s) Enhancmt	Type of <u>Sale</u>	Role Participant	Maturity Date/ <u>Type</u>	<u>Interest</u>
05-17-2006	\$710,000	Pasadena Community Development Commission Los Angeles CDIAC Number: 2005-2043 Tax allocation bond Redevelopment, Multiple Purposes Villa-Parke Refunding	NR	Neg	(BC) Quateman LLP (TR) The Bank of NY Trust Co (UW) Pasadena PFA	06-01-14 Serial	TIC: 4.605 NIC:

LOCAL OBLIGOR INFORMATION

A. FUND I	BALANCES					B. DELINOUENCY	C. TEETER PLAN
1111 0112 1					Authority	DV DEEEL (QCEL (CT	
	Principal Amt	Minimum Bond	Capitalized	Bond Reserve	Reserve		
Voor	Outstanding	Recerve	Interest	Fund	Fund (%)	Rate(%)	Tootor Plan Participant

Year Outstanding Reserve Interest Fund Fund (%) Rate(%) Teeter Plan Participant
11/12 \$190,000 \$71,000 \$0 \$105,030 0 N

D. AUTHORITY

Issuing AuthorityCDIAC NbrPrincipal AmtPasadena Public Financing Authority2005-2046\$3,985,000.00

2012 MARKS ROOS FISCAL STATUS REPORT

<u>Date</u>	Amount(s)	Issuing Entity, County, Type of Debt, Purpose	Rating(s) Enhancmt	Type of <u>Sale</u>	Role Participant	Maturity Date/ <u>Type</u>	<u>Interest</u>
05-17-2006	\$2,470,000	Pasadena Community Development Commission Los Angeles CDIAC Number: 2005-2045 Tax allocation bond Redevelopment, Multiple Purposes Fair Oaks Refunding	NR	Neg	(BC) Quateman LLP (TR) The Bank of NY Trust Co (UW) Pasadena PFA	07-01-21 Serial	TIC: 4.854 NIC:

LOCAL OBLIGOR INFORMATION

A. FUND BA	LANCES				Authority	B. DELINQUENCY	C. TEETER PLAN
<u>Year</u> 11/12	Principal Amt Outstanding \$1,820,000	Minimum Bond Reserve \$240,829	Capitalized <u>Interest</u> \$0	Bond Reserve Fund \$242,690	Reserve Fund (%)	<u>Rate(%)</u>	<u>Teeter Plan Participant</u> N

D. AUTHORITY

Issuing Authority	CDIAC Nbr	Principal Amt
Pasadena Public Financing Authority	2005-2046	\$3,985,000.00

2012 MARKS ROOS FISCAL STATUS REPORT

<u>Date</u>	Amount(s)	Issuing Entity, County, Type of Debt, Purpose	Rating(s) Enhancmt	Type of <u>Sale</u>	Role Participant	Maturity Date/ <u>Type</u>	<u>Interest</u>
05-17-2006	\$1,935,000	Pasadena Public Financing Authority Los Angeles CDIAC Number: 2005-2048 Revenue bond Multifamily Housing Hsg Set-Aside-Townhouse	S:A	Neg	(BC) Quateman LLP (TR) The Bank of NY Trust Co (UW) Wulff Hansen & Co	08-01-14 Serial	TIC: NIC:4.423

YEARLY FISCAL STATUS REPORT INFORMATION

A. FUND BALANCES	B. ISSUANCE FEE
------------------	-----------------

<u>Year</u>	Principal Amt Outstanding	Minimum Bond <u>Reserve</u>	Capitalized <u>Interest</u>	Bond Reserve <u>Fund</u>	Issuance Cost
11/12	\$800,000	\$0	\$0	\$0	\$0

C. TEETER PLAN

D. INVESTMENT CONTRACT (Current Year Only)

Maturity

Commission

Interest

E. PROFESSIONAL SERVICE FEE (Current Year Only)

Service

Teeter Plan Participant Date Amount NR Earn Type of Service Amount NR Fiscal Agent \$1,860

Arbitrage Calculation \$1,600

Disclosure \$400

F. LOCAL OBLIGORS

			I di chase oi	Loan Amount		Current rem	Demiquency		
Type	<u>Issuer</u>	Date of Loan	Loan Amount	Outstanding	CDIAC Nbr	Admin Fees	Rate	Reported	Tax Type
Purchase	Pasadena Community Development		\$1,935,000.00		2005-2044				
		Total	\$1,935,000.00	\$0.00					

Purchase or

I oon Amount

Current Year

Delinquency

2012 MARKS ROOS FISCAL STATUS REPORT

<u>Date</u>	Amount(s)	Issuing Entity, County, Type of Debt, Purpose	Rating(s) Enhancmt	Type of <u>Sale</u>	Role Participant	Maturity Date/ <u>Type</u>	<u>Interest</u>
05-17-2006	\$1,935,000	Pasadena Community Development Commission Los Angeles CDIAC Number: 2005-2044 Tax allocation bond Multifamily Housing Hsg Set-Aside-Townhouse Refunding	NR	Neg	(BC) Quateman LLP (TR) The Bank of NY Trust Co (UW) Pasadena PFA	08-01-14 Serial	TIC: 4.537 NIC:

LOCAL OBLIGOR INFORMATION

A. FUND BALANCES Authority						B. DELINQUENCY	C. TEETER PLAN
<u>Year</u> 11/12	Principal Amt Outstanding \$800,000	Minimum Bond Reserve \$193,500	Capitalized <u>Interest</u> \$0	Bond Reserve Fund \$195,441	Reserve Fund (%)	<u>Rate(%)</u> 0	<u>Teeter Plan Participant</u> N

Issuing Authority	CDIAC Nbr	Principal Amt
Pasadena Public Financing Authority	2005-2048	\$1,935,000.00

2012 MARKS ROOS FISCAL STATUS REPORT

<u>Date</u>	Amount(s)	Issuing Entity, County, Type of Debt, Purpose	Rating(s) Enhancmt	Type of <u>Sale</u>	Role Participant	Maturity Date/ <u>Type</u>	<u>Interest</u>
01-24-2001	\$40,710,000	Pico Rivera Water Authority Los Angeles CDIAC Number: 2001-0014 Revenue bond Redevelopment, Multiple Purposes No 1 Series A	NR	Neg	(BC) Fulbright & Jaworski (FA) Rod Gunn (TR) State Street Bank Corp (UW) OConnor & Co Sec	12-01-32 Comb	TIC: NIC:6.438

YEARLY FISCAL STATUS REPORT INFORMATION

A. FUND BALANCES

B. ISSUANCE FEE

	Principal Amt	Minimum Bond	Capitalized	Bond Reserve	
<u>Year</u>	Outstanding	Reserve	<u>Interest</u>	<u>Fund</u>	Issuance Cost
11/12	\$32,160,000	\$3,134,762	\$0	\$3,134,762	\$364,915

C. TEETER PLAN

D. INVESTMENT CONTRACT (Current Year Only)

E. PROFESSIONAL SERVICE FEE (Current Year Only)

Service Commission Interest Maturity **Teeter Plan Participant** Type of Service **Amount Date Amount Earn** Ν NR NR Issuing Agency \$11,889 Underwriter \$34,115

			Purchase or	Loan Amount		Current Year	Delin	quency	
Type	<u>Issuer</u>	Date of Loan	Loan Amount	Outstanding	CDIAC Nbr	Admin Fees	Rate	Reported	Tax Type
Purchase	Pico Rivera Redevelopment Agency		\$40,710,000.00		2001-0027	\$0.00			
		Total	\$40,710,000.00	\$0.00					

2012 MARKS ROOS FISCAL STATUS REPORT

<u>Dat</u>	<u>te</u>	Amount(s)	Issuing Entity, County, Type of Debt, Purpose	Rating(s) Enhancmt	Type of <u>Sale</u>	Role Participant	Maturity Date/ <u>Type</u>	Interest
01-	30-2001	\$40,710,000	Pico Rivera Redevelopment Agency Los Angeles CDIAC Number: 2001-0027 Tax allocation bond Redevelopment, Multiple Purposes No 1 Refunding	NR	Neg	(BC) Fulbright & Jaworski (FA) Rod Gunn (TR) State Street Bank Corp (UW) Pico Rivera WA	12-01-32 Term	TIC: NIC:7.65

LOCAL OBLIGOR INFORMATION

A. FUND B	ALANCES				Authority	B. DELINQUENCY	C. TEETER PLAN
<u>Year</u> 11/12	Principal Amt Outstanding \$33,010,000	Minimum Bond Reserve \$2,800,000	Capitalized <u>Interest</u> \$0	Bond Reserve <u>Fund</u> \$2,800,000	Reserve Fund (%)	<u>Rate(%)</u> 0	<u>Teeter Plan Participant</u> N
	D. T. T. T.						

Issuing Authority	CDIAC Nbr	Principal Amt
Pico Rivera Water Authority	2001-0014	\$40,710,000.00

2012 MARKS ROOS FISCAL STATUS REPORT

<u>Date</u>	Amount(s)	Issuing Entity, County, Type of Debt, Purpose	Rating(s) <u>Enhancmt</u>	Type of	f <u>Role Participant</u>	Maturity Date/ <u>Type</u>	<u>Interest</u>
12-04-2003	\$46,650,000	Pomona Public Financing Authority Los Angeles CDIAC Number: 2003-2118 Revenue bond Redevelopment, Multiple Purposes Merged Series AH Refunding	S:AAA/A M:Aaa Ins	Neg	(BC) Jones Hall (FA) Structured Finance (EN) Ambac (TR) BNY Mellon Capital (UW) E J De La Rosa	02-01-34 Comb	TIC: NIC:4.592

YEARLY FISCAL STATUS REPORT INFORMATION

A. FUND RALANCES	B. ISSUANCE FEE

	Principal Amt	Minimum Bond	Capitalized	Bond Reserve	
<u>Year</u>	Outstanding	Reserve	Interest	<u>Fund</u>	Issuance Cost
11/12	\$23,435,000	\$1,086,542	\$0	\$1,104,027	\$0
C. TEETER	PLAN	D. INVESTMENT	CONTRACT (Current	Year Only)	E. PROFESSIONAL SERVICE FEE (Current Year Only)

Maturity Commission Interest Service

Service

Service

Service

Amount Earn Type of Service Amount

<u> Ceeter Plan Participant</u>	<u>Date</u>	Amount	<u>Earn</u>	Type of Service	Amount
1		NR	NR	Trustee	\$1,413
				Disclosure	\$1,850
				Audit	\$147
				Administration	\$2,000

			Purchase or	Loan Amount		Current Year	Delir	quency	
Type	<u>Issuer</u>	Date of Loan	Loan Amount	Outstanding	CDIAC Nbr	Admin Fees	Rate	Reported	Tax Type
Loan	Pomona Redevelopment Agency	12-04-2003	\$46,650,000.00	\$23,435,000.00			0		Pleadged Tax Incremer
		Total	\$46,650,000.00	\$23,435,000.00					

2012 MARKS ROOS FISCAL STATUS REPORT

<u>Date</u>	Amount(s)	Issuing Entity, County, Type of Debt, Purpose	Rating(s) <u>Enhancmt</u>	Type of <u>Sale</u>	f <u>Role Participant</u>	Maturity Date/ <u>Type</u>	<u>Interest</u>
12-20-2005	\$10,065,000	Pomona Public Financing Authority Los Angeles CDIAC Number: 2005-1884 Tax allocation bond Redevelopment, Multiple Purposes Merged Federally Taxable	S:AAA/A M:Aaa Ins	Neg	(BC) Jones Hall (FA) Structured Finance (EN) Ambac (TR) The Bank of NY Trust Co (UW) Chilton & Assoc	02-01-31 Comb	TIC: NIC:6.081

YEARLY FISCAL STATUS REPORT INFORMATION

A. FUND BALANCES	B. ISSUANCE FEE
------------------	-----------------

<u>Year</u> 11/12	Principal Amt Outstanding \$9,080,000	Minimum Bond Reserve \$798,254	Capitalized Interest \$0	Bond Reserve Fund \$827,283	<u>Issuance Cost</u> \$0	
C. TEETER P	LAN	D. INVESTMENT CO	ONTRACT (Current Year (Only)	E. PROFESSIONAL SE	RVICE FEE (Current Year Only)
		Maturity	Commission	Interest		Service
Teeter Plan Pa	rticipant_	<u>Date</u>	Amount	<u>Earn</u>	Type of Service	<u>Amount</u>
N			NR	NR	Trustee	\$2,703
					Disclosure	\$1,850
					Audit	\$147
					Administration	\$5,405

			Purchase or	Loan Amount		Current Year	Delin	quency	
Type	<u>Issuer</u>	Date of Loan	Loan Amount	Outstanding	CDIAC Nbr	Admin Fees	Rate	Reported	Tax Type
Loan	Pomona Redevelopment Agency	12-20-2005	\$10,065,000.00	\$9,080,000.00			0		Pleadged Tax Incremer
		Total	\$10,065,000.00	\$9,080,000.00					

2012 MARKS ROOS FISCAL STATUS REPORT

Administration

\$5,405

<u>Date</u>	Amount(s)	Issuing Entity, County, Type of Debt, Purpose	Rating(s) Enhancmt	Type of	f <u>Role Participant</u>	Maturity Date/ <u>Type</u>	<u>Interest</u>
06-28-2007	\$8,375,000	Pomona Public Financing Authority Los Angeles CDIAC Number: 2007-1052 Revenue bond Redevelopment, Multiple Purposes Merged	S:BBB-	Neg	(BC) Jones Hall (FA) Structured Finance (TR) The Bank of NY Trust Co (UW) E J De La Rosa	02-01-33 Comb	TIC: NIC:5.198

YEARLY FISCAL STATUS REPORT INFORMATION

A. FUND BALANCES	B. ISSUANCE FEE

<u>Year</u>	Principal Amt Outstanding	Minimum Bond Reserve	Capitalized Interest	Bond Reserve <u>Fund</u>	Issuance Cost	
11/12	\$8,375,000	\$563,893	\$0	\$561,893	\$0	
C. TEETER P	LAN	D. INVESTMENT	CONTRACT (Current Ye	ear Only)	E. PROFESSIONAL SI	ERVICE FEE (Current Year Only)
		Maturity	Commission	Interest		Service
Teeter Plan Pa	rticipant	<u>Date</u>	Amount	<u>Earn</u>	Type of Service	<u>Amount</u>
N			NR	NR	Trustee	\$2,320
					Arbitrage Calculation	\$1,250
					Disclosure	\$1,850
					Audit	\$147

			Purchase or	Loan Amount		Current Year	Delin	quency	
Type	<u>Issuer</u>	Date of Loan	Loan Amount	Outstanding	CDIAC Nbr	Admin Fees	Rate	Reported	Tax Type
Loan	Pomona Redevelopment Agency	06-28-2007	\$8,375,000.00	\$8,375,000.00			0		Pleadged Tax Incremer
		Total	\$8,375,000.00	\$8,375,000.00					

2012 MARKS ROOS FISCAL STATUS REPORT

<u>Date</u>	Amount(s)	Issuing Entity, County, Type of Debt, Purpose	Rating(s) Enhancmt	Type of <u>Sale</u>	Role Participant	Maturity Date/ <u>Type</u>	<u>Interest</u>
10-29-2002	\$17,335,000	South Gate Public Financing Authority Los Angeles CDIAC Number: 2002-0079 Tax allocation bond Redevelopment, Multiple Purposes Project No 1 Refunding	S:AAA/BBB+	Neg	(BC) Fulbright & Jaworski (FA) ETE & Associates (EN) XL Capital Assurance (TR) US Bank NA (UW) O'Connor SWS Securities	09-01-24 Comb	TIC: NIC:5.271

YEARLY FISCAL STATUS REPORT INFORMATION

A. FUND BALANCES	B. ISSUANCE FEE
------------------	-----------------

<u>Year</u>	Principal Amt Outstanding	Minimum Bond Reserve	Capitalized Interest	Bond Reserve Fund	Issuance Cost
11/12	\$12,270,000	\$1,336,006	NR	\$1,336,006	\$0

C. TEETER PLAN

D. INVESTMENT CONTRACT (Current Year Only)

E. PROFESSIONAL SERVICE FEE (Current Year Only)

 Maturity
 Commission
 Interest
 Service

 Date
 Amount
 Earn
 Type of Service
 Amount

 NR
 NR

F. LOCAL OBLIGORS

Teeter Plan Participant

			Purchase or	Loan Amount		Current Year	Delin	quency	
Type	Issuer	Date of Loan	Loan Amount	Outstanding	CDIAC Nbr	Admin Fees	Rate	Reported	Tax Type
Loan	South Gate Community Redevelopment	10-01-2002	\$17,335,000.00	\$12,270,000.00					Property Tax Incremen
		Total	\$17,335,000.00	\$12,270,000.00					

2012 MARKS ROOS FISCAL STATUS REPORT

<u>Date</u>	Amount(s)	Issuing Entity, County, Type of Debt, Purpose	Rating(s) <u>Enhancmt</u>	Type of <u>Sale</u>	Role Participant	Maturity Date/ <u>Type</u>	<u>Interest</u>
08-26-2011	\$52,290,000	Upper Santa Clara Valley Joint Powers Authority Los Angeles CDIAC Number: 2011-1048 Public enterprise revenue bond Water Supply, Storage, Distribution Santa Clarita Wtr Division Series A Refunding	S:AA M:Aa3	Neg	(BC) Stradling Yocca (FA) Fieldman Rolapp (TR) US Bank NA (UW) Citigroup Global Markets	08-01-27 Serial	TIC: 3.522 NIC:

YEARLY FISCAL STATUS REPORT INFORMATION

A. FUND BALANCES	B. ISSUANCE FEE
------------------	-----------------

	Principal Amt	Minimum Bond	Capitalized	Bond Reserve	
<u>Year</u>	Outstanding	Reserve	<u>Interest</u>	<u>Fund</u>	Issuance Cost
11/12	\$52,290,000	\$0	\$0	\$0	\$0

C. TEETER PLAN

D. INVESTMENT CONTRACT (Current Year Only)

Meturity

Commission

Interest

Service

Maturity Commission Interest Service

Teeter Plan Participant
N

NR

Maturity Commission Interest Service

Amount
Earn Type of Service Amount
NR

			Purchase or	Loan Amount		Current Year	Delir	quency	
Type	Issuer	Date of Loan	Loan Amount	Outstanding	CDIAC Nbr	Admin Fees	Rate	Reported	Tax Type
Loan	Castaic Lake Water Agency	09-15-2011	\$52,290,000.00	\$52,290,000.00			0		
		Total	\$52,290,000.00	\$52,290,000.00					

2012 MARKS ROOS FISCAL STATUS REPORT

<u>Date</u>	Amount(s)	Issuing Entity, County, Type of Debt, Purpose	Rating(s) Enhancmt	Type of <u>Sale</u>	Role Participant	Maturity Date/ <u>Type</u>	<u>Interest</u>
11-15-1999	\$3,945,000	West Covina Public Financing Authority Los Angeles CDIAC Number: 1999-1547 Tax allocation bond Redevelopment, Multiple Purposes	S:A+/A-1	Neg	(BC) Quint & Thimmig (FA) Pacific Alliance Cap (EN) Allied Irish Bank (TR) US Bank Corp Trust (UW) Seidler-Fitzgerald	11-01-29 Term	TIC: NIC: Variable

Federally Taxable

11-15-1999

Total

YEARLY FISCAL STATUS REPORT INFORMATION

West Covina Redevelopment Agency

Loan

A. FUND B	BALANCES					B. ISSU	ANCE FEE			
<u>Year</u> 11/12	Principal Amt Outstanding \$3,545,000	Minimum Bond <u>Reserve</u> \$0	Capitalize <u>Interest</u> \$0	ed	Bond Reserve Fund \$0	<u>Issuance</u> \$168,039				
C. TEETE	R PLAN	D. INVESTMENT	CONTRACT	(Current Year O	only)	E. PRO	FESSIONAL SE	RVICE F	EE (Current	Year Only)
		Maturity	Commiss	ion	Interest			Service		
Teeter Plan	<u> Participant</u>	<u>Date</u>	Amount		Earn	Type of	<u>Service</u>	Amount		
N			NR		NR	Adminis	stration	\$4,675		
						Bank		\$56,833	;	
						Consult	ant	\$3,461		
						Miscella	aneous	\$2,000		
F. LOCAL (OBLIGORS									
				Purchase or	Loan Amount		Current Year	Delin	quency	
Type Is	ssuer	<u>Dat</u>	e of Loan	Loan Amount	Outstanding	CDIAC Nbr	Admin Fees	Rate	Reported	Tax Type

\$3,945,000.00

\$3,945,000.00

\$3,545,000.00

\$3,545,000.00

\$0.00

5.37 06-30-2011 Tax Increment

2012 MARKS ROOS FISCAL STATUS REPORT

<u>Date</u>	Amount(s)	Issuing Entity, County, Type of Debt, Purpose	Rating(s) Enhancmt	Type of	f <u>Role Participant</u>	Maturity Date/ <u>Type</u>	<u>Interest</u>
07-27-2007	\$15,425,000	Whittier Public Financing Authority Los Angeles CDIAC Number: 2007-1113 Revenue bond Redevelopment, Multiple Purposes	S:AAA/A-	Neg	(BC) Quint & Thimmig (FA) Ross Financial (EN) Ambac (TR) US Bank NA (UW) Stone & Youngberg	11-01-38 Comb	TIC: 4.73 NIC:

YEARLY FISCAL STATUS REPORT INFORMATION

A. FUND BALANCES

B. ISSUANCE FEE

 Year
 Outstanding
 Reserve
 Interest
 Fund
 Issuance Cost

 11/12
 \$13,950,000
 \$0
 \$0
 \$0
 \$0

NR

11/1/2038

C. TEETER PLAN D. INVESTMENT CONTRACT (Current Year Only) E. PROFESSIONAL SERVICE FEE (Current Year Only)

NR

MaturityCommissionInterestServiceDateAmountEarnType of ServiceAmount

N

F. LOCAL OBLIGORS

Teeter Plan Participant

			Purchase or	Loan Amount		Current Year	Delin	quency	
Type	<u>Issuer</u>	Date of Loan	Loan Amount	Outstanding	CDIAC Nbr	Admin Fees	Rate	Reported	Tax Type
Purchase	Whittier Redevelopment Agency		\$9,105,000.00		2007-1111	\$1,700.00			
Purchase	Whittier Redevelopment Agency		\$6,320,000.00		2007-1112	\$1,700.00			
		Total	\$15,425,000.00	\$0.00					

2012 MARKS ROOS FISCAL STATUS REPORT

<u>Date</u>	Amount(s)	Issuing Entity, County, Type of Debt, Purpose	Rating(s) Enhancmt	Type of <u>Sale</u>	Role Participant	Maturity Date/ <u>Type</u>	<u>Interest</u>
07-27-2007	\$9,105,000	Whittier Redevelopment Agency Los Angeles CDIAC Number: 2007-1111 Tax allocation bond Redevelopment, Multiple Purposes Earthquake Recovery Series D Federally Taxable	NR	Neg	(BC) Quint & Thimmig (FA) Ross Financial (TR) US Bank NA (UW) Whittier PFA	11-01-38 Serial	TIC: 5.023 NIC:

LOCAL OBLIGOR INFORMATION

A. FUND BALANCES	B. DELINOUENCY	C. TEETER PLAN
A. FUND DALANCES	D. DELINOUENCI	C. IEETEK ILAN

Authority

Reserve **Principal Amt** Capitalized **Bond Reserve Minimum Bond** Outstanding Interest **Year** Reserve **Fund** Fund (%) Rate(%) **Teeter Plan Participant** 11/12 \$8,290,000 \$0 \$0 \$0 N

D. AUTHORITY

Issuing AuthorityCDIAC NbrPrincipal AmtWhittier Public Financing Authority2007-1113\$15,425,000.00

2012 MARKS ROOS FISCAL STATUS REPORT

<u>Date</u>	Amount(s)	Issuing Entity, County, Type of Debt, Purpose	Rating(s) <u>Enhancmt</u>	Type of <u>Sale</u>	Role Participant	Maturity Date/ <u>Type</u>	<u>Interest</u>
07-27-2007	\$6,320,000	Whittier Redevelopment Agency Los Angeles CDIAC Number: 2007-1112 Tax allocation bond Redevelopment, Multiple Purposes Whittier Blvd Series C Federally Taxable Refunding	NR	Neg	(BC) Quint & Thimmig (FA) Ross Financial (TR) US Bank NA (UW) Whittier PFA	11-01-31 Serial	TIC: 4.957 NIC:

LOCAL OBLIGOR INFORMATION

A. FUND BAI	LANCES		Authority	B. DELINQUENCY	C. TEETER PLAN		
	Principal Amt	Minimum Bond	Capitalized	Bond Reserve	Reserve		
<u>Year</u>	Outstanding	Reserve	<u>Interest</u>	Fund	Fund (%)	Rate(%)	Teeter Plan Participant
11/12	\$5,660,000	\$448,000	\$0	\$448,469		0	N

<u>Issuing Authority</u>	CDIAC Nbr	Principal Amt
Whittier Public Financing Authority	2007-1113	\$15,425,000.00

2012 MARKS ROOS FISCAL STATUS REPORT

<u>Date</u>	Amount(s)	Issuing Entity, County, Type of Debt, Purpose	Rating(s) Enhancmt	Type of <u>Sale</u>	f <u>Role Participant</u>	Maturity Date/ <u>Type</u>	<u>Interest</u>
05-20-2004	\$8,735,000	William S Hart Joint School Financing Authority Los Angeles CDIAC Number: 2004-0474 Revenue bond K-12 School Facility CFD Nos 90-1 & 99-1 of the William S Hart UHSD and 2000-1 of the Saugus/Hart School Fac FA	S:BBB+	Neg	(BC) Bowie Arneson Wiles (TR) Zions First Natl Bank (UW) Stone & Youngberg	09-01-34 Comb	TIC: NIC:5.666

YEARLY FISCAL STATUS REPORT INFORMATION

B. ISSUANCE FEE A. FUND BALANCES

	Principal Amt	Minimum Bond	Capitalized	Bond Reserve	
<u>Year</u>	Outstanding	Reserve	<u>Interest</u>	<u>Fund</u>	Issuance Cost
11/12	\$7,425,000	\$630,700	\$0	\$647,906	\$0

D. INVESTMENT CONTRACT (Current Year Only) E. PROFESSIONAL SERVICE FEE (Current Year Only) C. TEETER PLAN

Service Commission Interest

Maturity Type of Service **Teeter Plan Participant Amount Date** Amount **Earn** NR NR

			Purchase or	Loan Amount		Current Year	Delir	iquency	
Type	<u>Issuer</u>	Date of Loan	Loan Amount	Outstanding	CDIAC Nbr	Admin Fees	Rate	Reported	Tax Type
Loan	William S Hart Union High School District	06-02-2004	\$840,000.00	\$605,000.00			0.78	06-30-2012	Mello Roos Special Ta:
Purchas	e William S Hart Union High School District		\$1,550,000.00		2004-0473	\$0.00			
Purchas	e Saugus/Hart School Facilities Financing		\$6,345,000.00		2004-0475	\$0.00			
		Total	\$8,735,000.00	\$605,000.00					

2012 MARKS ROOS FISCAL STATUS REPORT

<u>Date</u>	Amount(s)	Issuing Entity, <u>County, Type of Debt, Purpose</u>	Rating(s) <u>Enhancmt</u>	Type of <u>Sale</u>	Role Participant	Maturity Date/ <u>Type</u>	<u>Interest</u>
05-20-2004	\$1,550,000	William S Hart Union High School District CFD No 99-1 Los Angeles CDIAC Number: 2004-0473 Limited tax obligation bond K-12 School Facility Federally Taxable State Taxable	NR	Neg	(BC) Bowie Arneson Wiles (PU) Wm S Hart Jt SFA (TR) Zions First Natl Bank	09-01-34 Comb	TIC: NIC:5.691

LOCAL OBLIGOR INFORMATION

A. FUND BALANCES		B. DELINQUENCY	C. TEETER PLAN
	Authority		

	Principal Amt	Minimum Bond	Capitalized	Bond Reserve	Keserve		
<u>Year</u>	Outstanding	Reserve	Interest	Fund	Fund (%)	Rate(%)	Teeter Plan Participant
11/12	\$1,360,000	\$0	\$0	\$0	18.32	3.31	N

D. AUTHORITY

Issuing AuthorityCDIAC NbrPrincipal AmtWilliam S Hart Joint School Financing Authority2004-0474\$8,735,000.00

2012 MARKS ROOS FISCAL STATUS REPORT

<u>Date</u>	Amount(s)	Issuing Entity, County, Type of Debt, Purpose	Rating(s) Enhancmt	Type of Sale	f <u>Role Participant</u>	Maturity Date/ <u>Type</u>	<u>Interest</u>
05-20-2004	\$6,345,000	Saugus/Hart School Facilities Financing Authority CFD No 2000-1 Los Angeles CDIAC Number: 2004-0475 Limited tax obligation bond K-12 School Facility Federally Taxable State Taxable	NR	Neg	(BC) Bowie Arneson Wiles (PU) Wm S Hart Jt SFA (TR) Zions First Natl Bank	09-01-34 Comb	TIC: NIC:5.676

LOCAL OBLIGOR INFORMATION

A. FUND BAI						B. DELINQUENCY	C. TEETER PLAN	
					Authority	•		
	Principal Amt	Minimum Bond	Capitalized	Bond Reserve	Reserve			

	P		<u>F</u>				
<u>Year</u>	Outstanding	Reserve	Interest	<u>Fund</u>	Fund (%)	Rate(%)	Teeter Plan Participant
11/12	\$5,460,000	\$0	\$0	\$0	73.54	3.22	N

D. AUTHORITY

Issuing AuthorityCDIAC NbrPrincipal AmtWilliam S Hart Joint School Financing Authority2004-0474\$8,735,000.00

2012 MARKS ROOS FISCAL STATUS REPORT

Amount

<u>Date</u>	Amount(s)	Issuing Entity, County, Type of Debt, Purpose	Rating(s) <u>Enhancmt</u>	Type of <u>Sale</u>	Role Participant	Maturity Date/ <u>Type</u>	<u>Interest</u>
03-17-2005	\$15,020,000	William S Hart Joint School Financing Authority Los Angeles CDIAC Number: 2004-1360 Revenue bond K-12 School Facility CFD Nos 87-1, 88-4 & 89-2 Refunding	S:AAA/A- Ins	Neg	(BC) Bowie Arneson Wiles (EN) Ambac (TR) The Bank of NY Trust Co (UW) Prager Sealy & Co LLC	09-01-18 Comb	TIC: 4.341 NIC:

YEARLY FISCAL STATUS REPORT INFORMATION

A. FUND BALANCES	B. ISSUANCE FEE
------------------	-----------------

<u>Year</u>	Principal Amt Outstanding	Minimum Bond Reserve	Capitalized <u>Interest</u>	Bond Reserve Fund	Issuance Cost
11/12	\$6,565,000	\$1,319,906	\$0	\$1,503,681	\$0

C. TEETER PLAN

D. INVESTMENT CONTRACT (Current Year Only)

Maturity

Commission

Interest

Service

Teeter Plan ParticipantMaturityCommissionInterestNAmountEarnType of ServiceNRNR

			Purchase or	Loan Amount		Current Year	Delin	quency	
Type	<u>Issuer</u>	Date of Loan	Loan Amount	Outstanding	CDIAC Nbr	Admin Fees	Rate	Reported	Tax Type
Purchase	William S Hart Union High School District		\$4,705,000.00		1995-0257	\$0.00			
Purchase	William S Hart Union High School District		\$1,790,000.00		1995-0258	\$0.00			
Purchase	William S Hart Union High School District		\$14,200,000.00		1995-0259	\$0.00			
		Total	\$20,695,000.00	\$0.00					

2012 MARKS ROOS FISCAL STATUS REPORT

<u>Date</u>	Amount(s)	Issuing Entity, County, Type of Debt, Purpose	Rating(s) Enhancmt	Type of Sale	Role Participant	Maturity Date/ <u>Type</u>	<u>Interest</u>
02-21-1995	\$4,705,000	William S Hart Union High School District CFD No 87-1 Los Angeles CDIAC Number: 1995-0257 Limited tax obligation bond K-12 School Facility Refunding	NR	Neg	(BC) Bowie Arneson Kadi (PU) Wm S Hart Jt SFA (TR) First Interstate CA	08-15-18 Comb	TIC: NIC:6.575

LOCAL OBLIGOR INFORMATION

A. FUND BA	ALANCES				Authority	B. DELINQUENCY	C. TEETER PLAN
	Principal Amt	Minimum Bond	Capitalized	Bond Reserve	Reserve		
<u>Year</u>	Outstanding	Reserve	Interest	Fund	Fund (%)	<u>Rate(%)</u>	Teeter Plan Participant
11/12	\$2,180,000	\$0	\$0	\$0	32.46	2.03	N

<u>Issuing Authority</u>	CDIAC Nbr	Principal Amt
William S Hart Joint School Financing Authority	2004-1360	\$15,020,000.00

2012 MARKS ROOS FISCAL STATUS REPORT

<u>Date</u>	Amount(s)	Issuing Entity, County, Type of Debt, Purpose	Rating(s) Enhancmt	Type of <u>Sale</u>	Role Participant	Maturity Date/ <u>Type</u>	<u>Interest</u>
02-21-1995	\$1,790,000	William S Hart Union High School District CFD No 89-2 Los Angeles CDIAC Number: 1995-0258 Limited tax obligation bond K-12 School Facility Refunding	NR	Neg	(BC) Bowie Arneson Kadi (PU) Wm S Hart Jt SFA (TR) First Interstate CA	08-15-14 Comb	TIC: NIC:6.75

LOCAL OBLIGOR INFORMATION

A. FUND B	ALANCES					B. DELINOUENCY	C. TEETER PLAN
					Authority		
	Principal Amt	Minimum Bond	Capitalized	Bond Reserve	Reserve		
<u>Year</u>	Outstanding	Reserve	Interest	Fund	Fund (%)	<u>Rate(%)</u>	Teeter Plan Participant
11/12	\$440,000	\$0	\$0	\$0	6.55	1.62	N

<u>Issuing Authority</u>	CDIAC Nbr	Principal Amt
William S Hart Joint School Financing Authority	2004-1360	\$15,020,000.00

2012 MARKS ROOS FISCAL STATUS REPORT

<u>Date</u>	Amount(s)	Issuing Entity, County, Type of Debt, Purpose	Rating(s) Enhancmt	Type of <u>Sale</u>	Role Participant	Maturity Date/ <u>Type</u>	<u>Interest</u>
02-21-1995	\$14,200,000	William S Hart Union High School District CFD No 88-4 Los Angeles CDIAC Number: 1995-0259 Limited tax obligation bond K-12 School Facility Refunding	NR	Neg	(BC) Bowie Arneson Kadi (PU) Wm S Hart Jt SFA (TR) First Interstate CA	08-15-14 Comb	TIC: NIC:6.85

LOCAL OBLIGOR INFORMATION

A. FUND BALANCES						B. DELINQUENCY	C. TEETER PLAN
	Principal Amt	Minimum Bond	Capitalized	Bond Reserve	Authority Reserve		
<u>Year</u>	Outstanding	Reserve	<u>Interest</u>	Fund	Fund (%)	Rate(%)	Teeter Plan Participant
11/12	\$4,095,000	\$0	\$0	\$0	60.98	1.94	N

<u>Issuing Authority</u>	CDIAC Nbr	Principal Amt
William S Hart Joint School Financing Authority	2004-1360	\$15,020,000.00

2012 MARKS ROOS FISCAL STATUS REPORT

<u>Date</u>	Amount(s)	Issuing Entity, <u>County, Type of Debt, Purpose</u>	Rating(s) Enhancmt	Type of <u>Sale</u>	Role Participant	Maturity Date/ <u>Type</u>	<u>Interest</u>
08-21-2008	\$2,231,000	Fairfax Financing Authority Marin CDIAC Number: 2008-0927 Revenue bond Multiple Capital Improvements, Public Works	S:AA-	Neg	(BC) Jones Hall (TR) US Bank NA (UW) Wulff Hansen & Co	08-01-25 Comb	TIC: 4.527 NIC:

YEARLY FISCAL STATUS REPORT INFORMATION

A. FUND BALANCES	B. ISSUANCE FEE
------------------	-----------------

<u>Year</u> 11/12	Principal Amt Outstanding \$2,020,000	Minimum Bond Reserve \$0	Capitalized <u>Interest</u> \$0	Bond Reserve Fund \$0	<u>Issuance Cost</u> \$0	
C. TEETER	PLAN	D. INVESTMENT O	D. INVESTMENT CONTRACT (Current Year C		E. PROFESSIONAL	SERVICE FEE (Current Year Only)
		Maturity	Commission	Interest		Service
Teeter Plan l	Participant	<u>Date</u>	<u>Amount</u>	<u>Earn</u>	Type of Service	<u>Amount</u>
N			NR	NR	Administration	\$1,245

			Purchase or	Loan Amount		Current Year	ear Delinquency		
Type	<u>Issuer</u>	Date of Loan	Loan Amount	Outstanding	CDIAC Nbr	Admin Fees	Rate	Reported	Tax Type
Purchase	Fairfax		\$1,977,600.00		2008-1122	\$0.00			
		Total	\$1,977,600.00	\$0.00					

2012 MARKS ROOS FISCAL STATUS REPORT

<u>Date</u>	Amount(s)	Issuing Entity, <u>County, Type of Debt, Purpose</u>	Rating(s) Enhancmt	Type o <u>Sale</u>	f <u>Role Participant</u>	Maturity Date/ <u>Type</u>	<u>Interest</u>
08-21-2008	\$1,977,600	Fairfax Marin CDIAC Number: 2008-1122 General obligation bond Multiple Capital Improvements, Public Works Refunding	NR	Neg	(BC) Jones Hall (TR) US Bank NA (UW) Fairfax FA	08-01-25 Serial	TIC: 5.81 NIC:

LOCAL OBLIGOR INFORMATION

A. FUND BA	LANCES				Authority	B. DELINQUENCY	C. TEETER PLAN
<u>Year</u>	Principal Amt Outstanding	Minimum Bond <u>Reserve</u>	Capitalized <u>Interest</u>	Bond Reserve <u>Fund</u>	Reserve Fund (%)	Rate(%)	<u>Teeter Plan Participant</u>
11/12	\$1,838,400	\$0	\$0	\$0	0	0.83	N

<u>Issuing Authority</u>	CDIAC Nbr	Principal Amt
Fairfax Financing Authority	2008-0927	\$2,231,000.00

2012 MARKS ROOS FISCAL STATUS REPORT

<u>Date</u>	Amount(s)	Issuing Entity, County, Type of Debt, Purpose	Rating(s) <u>Enhancmt</u>	Type of <u>Sale</u>	Role Participant	Maturity Date/ <u>Type</u>	<u>Interest</u>
02-15-2012	\$2,880,000	Fairfax Financing Authority Marin CDIAC Number: 2012-0085 Revenue bond Multiple Capital Improvements, Public Works	S:AA	Comp	(BC) Quint & Thimmig (FA) Wulff Hansen & Co (TR) US Bank NA (UW) Mitsubishi UFJ Securities	08-01-27 Serial	TIC: 2.119 NIC:

YEARLY FISCAL STATUS REPORT INFORMATION

A. FUND BALANCES	B. ISSUANCE FEE
------------------	-----------------

<u>Year</u> 11/12	Principal Amt Outstanding \$2,880,000	Minimum Bond <u>Reserve</u> \$0	Capitalized <u>Interest</u> \$0	Bond Reserve Fund \$0	<u>Issuance Cost</u> \$0
C. TEETER I	PLAN	D. INVESTMENT C	ONTRACT (Current Year	Only)	E. PROFESSIONAL SERVICE FEE (Current Year Only)

Service Commission Interest Maturity Type of Service **Amount Teeter Plan Participant Date Earn Amount** N

F. LOCAL OBLIGORS

			Purchase or	Loan Amount		Current Year	Delir	quency	
Type	<u>Issuer</u>	Date of Loan	Loan Amount	Outstanding	CDIAC Nbr	Admin Fees	Rate	Reported	Tax Type
Purchase	Fairfax		\$2,772,800.00		2012-0027	\$0.00			
		Total	\$2,772,800.00	\$0.00					

\$0

2012 MARKS ROOS FISCAL STATUS REPORT

<u>Date</u>	Amount(s)	Issuing Entity, County, Type of Debt, Purpose	Rating(s) <u>Enhancmt</u>	Type of <u>Sale</u>	f <u>Role Participant</u>	Maturity Date/ <u>Type</u>	<u>Interest</u>
03-01-2012	\$2,772,800	Fairfax Marin CDIAC Number: 2012-0027 General obligation bond Multiple Capital Improvements, Public Works Federally Taxable Refunding	NR	Comp	(BC) Quint & Thimmig (FA) Wulff Hansen & Co (PU) Fairfax FA (TR) US Bank NA	08-01-27 Term	TIC: 2.95 NIC:

LOCAL OBLIGOR INFORMATION

A. FUND BA	LANCES		Authority	B. DELINQUENCY	C. TEETER PLAN		
<u>Year</u> 11/12	Principal Amt Outstanding \$2,772,800	Minimum Bond Reserve \$0	Capitalized <u>Interest</u> \$0	Bond Reserve Fund \$0	Reserve Fund (%)	<u>Rate(%)</u> 0	<u>Teeter Plan Participant</u> N
D AUTHOR	ITV						

D. AUTHORITY

Issuing AuthorityCDIAC NbrPrincipal AmtFairfax Financing Authority2012-0085\$2,880,000.00

2012 MARKS ROOS FISCAL STATUS REPORT

<u>Date</u>	Amount(s)	Issuing Entity, <u>County, Type of Debt, Purpose</u>	Rating(s) <u>Enhancmt</u>	Type of Sale	Role Participant	Maturity Date/ <u>Type</u>	<u>Interest</u>
05-24-2002	\$8,910,000	Marin County Open Space Financing Authority Marin CDIAC Number: 2002-1110 Revenue bond Parks, Open Space	S:AAA/A M:Aaa F:AAA Ins	Neg	(BC) Orrick Herrington (FA) Wulff Hansen & Co (EN) MBIA Corp (TR) BNY Mellon Capital (UW) Salomon Smith Barney	09-15-27 Comb	TIC: NIC:4.695

YEARLY FISCAL STATUS REPORT INFORMATION

A. FUND BALANCES B. ISSUA	NCE FEE
---------------------------	---------

<u>Year</u> 11/12	Principal Amt Outstanding \$6,185,000	Minimum Bond <u>Reserve</u> \$632,831	Capitalized <u>Interest</u> \$0	Bond Reserve Fund \$632,831	Issuance Cost		
C. TEETER PLAN		D. INVESTMENT CONTRACT (Current Year Only)			E. PROFESSIONAL SERVICE FEE (Current Year Only)		
		Maturity	Commission	Interest		Service	
Teeter Plan Pa	rticipant	<u>Date</u>	<u>Amount</u>	<u>Earn</u>	Type of Service	<u>Amount</u>	
Y			NR	NR	Trustee	\$3,129	
					Disclosure	\$2,100	
					Arbitrage Calculation	\$1,500	

			Purchase or	Loan Amount	t Current Year		Delinquency		
Type	<u>Issuer</u>	Date of Loan	Loan Amount	Outstanding	CDIAC Nbr	Admin Fees	Rate	Reported	Tax Type
Purchase	Marin County Open Space District		\$598,000.00		2002-1118	\$390.00			
Purchase	Marin County Open Space District CFD No		\$3,975,000.00		2002-1119	\$3,066.00			
Purchase	Marin County Open Space District CFD No		\$3,916,000.00		2002-1120	\$3,273.00			
		Total	\$8,489,000.00	\$0.00					

CALIFORNIA ADVISORY COMMISSION

2012 MARKS ROOS FISCAL STATUS REPORT

<u>Date</u>	Amount(s)	Issuing Entity, County, Type of Debt, Pu	r <u>pose</u>			ng(s) ancmt	Type of Sale		articipant	Maturity Date/ <u>Type</u>	<u>Interest</u>
05-24-2002	\$598,000	Marin County Open Space Marin CDIAC Number: 2002-11 Special assessment bond Parks, Open Space Consolidated ReAD Refunding			NR		Neg	(BC) (FA) (TR) (UW)	Orrick Herrington Wulff Hansen & Co BNY Mellon Capital Marin Co Open Space FA	09-02-20 Serial	TIC: NIC:5.897
LOCAL OBLI	GOR INFORMAT	ION									
A. FUND BA	LANCES Principal Amt	Minimum Bond	Capitalized	Bond Reserve	Authority Reserve	B. DEI	LINQUEN	CY	C. TEETER PLAN		

Principal Amt	Minimum Bond	Capitalized	Bond Reserve
<u>Outstanding</u>	Reserve	Interest	Fund
348 000		\$0	\$0

Fund (%)

Rate(%) 2.43

Teeter Plan Participant

D. AUTHORITY

Year

11/12

<u>Issuing Authority</u>	CDIAC Nbr	Principal Amt		
Marin County Open Space Financing Authority	2013-1616	\$6.163.324.00		

LOCAL OBLIGOR INFORMATION

A. FUND B	SALANCES				Authority	B. DELINQUENCY	C. TEETER PLAN		
<u>Year</u> 11/12	Principal Amt Outstanding \$348,000	Minimum Bond <u>Reserve</u>	Capitalized <u>Interest</u> \$0	Bond Reserve Fund \$0	Reserve Fund (%)	<u>Rate(%)</u> 2.43	<u>Teeter Plan Participant</u> Y		
D. AUTHO	RITY								
Issuing Aut	<u>hority</u>			CDIAC Nbr	Principa	al Amt			
Marin County	Open Space Financing A	Authority		2002-1110	\$8,910,0	00.00			

2012 MARKS ROOS FISCAL STATUS REPORT

MISCELLANEOUS

Issue 2002-1110 will be removed from the 13/14 MKR Calendar after it's been published.

2012 MARKS ROOS FISCAL STATUS REPORT

2.45

<u>Date</u>	Amount(s)	Issuing Entity, <u>County, Type of Debt, Purpose</u>		ting(s) hancmt	Type of Sale	Role Pa	articipant	Maturity Date/ <u>Type</u>	Interest
05-24-2002	\$3,975,000	Marin County Open Space District CFD No 1993-1 Marin CDIAC Number: 2002-1119 Limited tax obligation bond Parks, Open Space Old St Hilary's Open Space Refunding	NR	8	Neg	(BC) (FA) (PU) (TR)	Orrick Herrington Wulff Hansen & Co Marin Co Open Space FA BNY Mellon Capital	09-02-24 Serial	TIC: NIC:5.161
LOCAL OBLI	GOR INFORMAT	ION							
A. FUND BA	LANCES			B. DEL	INQUEN	CY	C. TEETER PLAN		

A. FUND BA	LANCES				Authority	B. DELINQUENCY	C. TEETER PLAN			
<u>Year</u> 11/12	Principal Amt Outstanding \$2,732,000	Minimum Bond <u>Reserve</u>	Capitalized <u>Interest</u> \$0	Bond Reserve Fund \$0	Reserve Fund (%)	Rate(%) 2.45	<u>Teeter Plan Participant</u> Y			
D. AUTHOR	ITY									
<u>Issuing Authority</u>				CDIAC Nbr	Principal Amt					
Marin County (Open Space Financing A	Authority		2013-1616	\$6,163,3	324.00				
LOCAL OBLI	GOR INFORMATIO	N								
A. FUND BA	LANCES				Authority	B. DELINQUENCY	C. TEETER PLAN			
<u>Year</u>	Principal Amt Outstanding	Minimum Bond <u>Reserve</u>	Capitalized <u>Interest</u>	Bond Reserve <u>Fund</u>	Reserve Fund (%)	Rate(%)	Teeter Plan Participant			

Fund \$0

<u>Year</u> 11/12 \$2,732,000 D. AUTHORITY

<u>Issuing Authority</u>	CDIAC Nbr	Principal Amt
Marin County Open Space Financing Authority	2002-1110	\$8,910,000.00

Interest \$0

2012 MARKS ROOS FISCAL STATUS REPORT

MISCELLANEOUS

Issue 2002-1110 will be removed from the 13/14 MKR Calendar after it's been published.

2012 MARKS ROOS FISCAL STATUS REPORT

<u>Date</u>	Amount(s)	Issuing Entity, County, Type of Debt, Po	urpose		Rati <u>Enh</u> :		Type of Sale	Role Pa	rticipant	Maturity Date/ <u>Type</u>	<u>Interest</u>
05-24-2002	\$3,916,000	Marin County Open Space Marin CDIAC Number: 2002-1: Limited tax obligation both Parks, Open Space Old St Hilary's Open Space Refunding	120 nd	-1	NR		Neg	(BC) (FA) (PU) (TR)	Orrick Herrington Wulff Hansen & Co Marin Co Open Space FA BNY Mellon Capital	09-02-27 Serial	TIC: NIC:5.305
LOCAL OBLI	GOR INFORMAT	ION									
A. FUND BA					Authority	B. DELI	INQUENC	C Y	C. TEETER PLAN		
<u>Year</u> 11/12	Principal Amt Outstanding \$2,916,000	Minimum Bond <u>Reserve</u>	Capitalized <u>Interest</u> \$0	Bond Reserve Fund \$0	Reserve Fund (%)	Rate(%)	<u>)</u>		<u>Teeter Plan Participant</u> Y		

D. AUTHORITY	

<u>Issuing Authority</u>	CDIAC Nbr	Principal Amt
Marin County Open Space Financing Authority	2013-1616	\$6,163,324.00

LOCAL OBLIGOR INFORMATION

DO C.ID ODDI		• •							
A. FUND BALANCES					Authority	B. DELINQUENCY	C. TEETER PLAN		
<u>Year</u> 11/12	Principal Amt Outstanding \$2,916,000	Minimum Bond <u>Reserve</u>	Capitalized <u>Interest</u> \$0	Bond Reserve Fund \$0	Reserve Fund (%)	<u>Rate(%)</u> 2.45	<u>Teeter Plan Participant</u> Y		
D. AUTHORITY									
<u>Issuing Authority</u>				CDIAC Nbr	Principa				
Marin County Open Space Financing Authority				2002-1110	\$8,910,0	\$8,910,000.00			

2012 MARKS ROOS FISCAL STATUS REPORT

MISCELLANEOUS

Issue 2002-1110 will be removed from the 13/14 MKR Calendar after it's been published.

2012 MARKS ROOS FISCAL STATUS REPORT

<u>Date</u>	Amount(s)	Issuing Entity, County, Type of Debt, Purpose	Rating(s) <u>Enhancmt</u>	Type of Sale	Role Participant	Maturity Date/ <u>Type</u>	<u>Interest</u>
07-06-2006	\$4,000,000	Mill Valley Public Financing Authority Marin CDIAC Number: 2006-0338 Revenue bond Public Building Library	S:AAA/AA- Ins	Comp	(BC) Quint & Thimmig (FA) Wulff Hansen & Co (EN) Ambac (TR) The Bank of NY Trust Co (UW) Griffin Kubik	08-01-27 Comb	TIC: NIC:4.416

YEARLY FISCAL STATUS REPORT INFORMATION

A. FUND BALANCES

B. ISSUANCE FEE

 Year
 Outstanding
 Reserve
 Interest
 Fund
 Issuance Cost

 11/12
 \$3,350,000
 \$300,913
 \$0
 \$300,913
 \$0

C. TEETER PLAN D. INVESTMENT CONTRACT (Current Year Only) E. PROFESSIONAL SERVICE FEE (Current Year Only)

Maturity Commission Interest Service Amount

F. LOCAL OBLIGORS

Purchase or **Current Year** Delinquency Loan Amount Rate Reported **Date of Loan** Loan Amount **Outstanding** CDIAC Nbr Admin Fees Tax Type **Type** <u>Issuer</u> Purchase Mill Valley CFD No 1996-1 \$4,600,000.00 1996-1909 \$25,371.35 \$4,600,000.00 \$0.00 Total

2012 MARKS ROOS FISCAL STATUS REPORT

<u>Date</u>	Amount(s)	Issuing Entity, County, Type of Debt, Purpose	Rating(s) <u>Enhancmt</u>	Type of	f <u>Role Participant</u>	Maturity Date/ <u>Type</u>	<u>Interest</u>
01-22-1997	\$4,600,000	Mill Valley CFD No 1996-1 Marin CDIAC Number: 1996-1909 Limited tax obligation bond Public Building Library Renovation/Expansion	NR	Neg	(BC) Orrick Herrington (FA) Mark Pressman (TR) Dai-Ichi Kangyo (UW) Piper Jaffray Inc	08-01-27 Comb	TIC: NIC:5.7

LOCAL OBLIGOR INFORMATION

A. FUND BALANCES		B. DELINQUENCY	C. TEETER PLAN
	Authority	•	

D. AUTHORITY

Issuing AuthorityCDIAC NbrPrincipal AmtMill Valley Public Financing Authority2006-0338\$4,000,000.00

2012 MARKS ROOS FISCAL STATUS REPORT

<u>Date</u>	Amount(s)	Issuing Entity, <u>County, Type of Debt, Purpose</u>	Rating(s) Enhancmt	Type of <u>Sale</u>	Role Participant	Maturity Date/ <u>Type</u>	<u>Interest</u>
09-12-1996	\$4,125,000	Tiburon Public Facilities Financing Authority Marin CDIAC Number: 1996-1414 Revenue bond Multiple Capital Improvements, Public Works Refunding	NR	Neg	(BC) Sturgis Ness (TR) BNY Mellon Capital (UW) Mark Pressman	09-02-15 Serial	TIC: NIC:5.314

YEARLY FISCAL STATUS REPORT INFORMATION

A. FUND BALANCES	B. ISSUANCE FEE
------------------	-----------------

	Principal Amt	Minimum Bond	Capitalized	Bond Reserve		
<u>Year</u>	Outstanding	Reserve	<u>Interest</u>	<u>Fund</u>	<u>Issuance Cost</u>	
11/12	\$0	\$0	\$0	\$0	\$0	
C. TEETER	PLAN	D. INVESTMENT	CONTRACT (Current Y	Year Only)	E. PROFESSIONAL	SERVICE FEE (Current Year Only)
		Maturity	Commission	Interest		Service
Teeter Plan l	<u>Participant</u>	<u>Date</u>	Amount	<u>Earn</u>	Type of Service	<u>Amount</u>
Y			NR	NR		

F. LOCAL OBLIGORS

			Purchase or	Loan Amount		Current Year	Delin	quency	
Type	<u>Issuer</u>	Date of Loan	Loan Amount	Outstanding	CDIAC Nbr	Admin Fees	Rate	Reported	Tax Type
Purchase	Tiburon		\$225,000.00		1989-1225	\$0.00			
Purchase	Tiburon CFD No 1985-1		\$5,573,000.00		1990-0516				
Purchase	Tiburon		\$434,264.00		1991-0487				
Purchase	Tiburon		\$148,000.00		1996-1413				
		Total	\$6,380,264.00	\$0.00					

MISCELLANEOUS

The following Issues have matured 1989-1225 on 9-2-2011 11/12, 1990-0516 on 9-2-2008 08/09, 1991-0487 on 9-2-2005 05/06 & 1996-1413 on 9-2-01 01/02 and Calendars.

2012 MARKS ROOS FISCAL STATUS REPORT

<u>Date</u>	Amount(s)	Issuing Entity, County, Type of Debt, Purpose	Rating(s) Enhancmt	Type of Sale	Role Participant	Maturity Date/ <u>Type</u>	<u>Interest</u>
07-18-1990	\$225,000	Tiburon Marin CDIAC Number: 1989-1225 Special assessment bond Street Construction and Improvements Via Capistrano AD No 1990-1	NR	Neg	(BC) Sturgis Ness (FA) Mark Pressman (UW) Tiburon Public Faci	Serial	TIC: NIC:7.887

LOCAL OBLIGOR INFORMATION

A. FUND BALANCES		B. DELINQUENCY	C. TEETER PLAN
	Authority		

	Principal Amt	Minimum Bond	Capitalized	Bond Reserve	Reserve		
<u>Year</u>	Outstanding	Reserve	Interest	Fund	Fund (%)	Rate(%)	Teeter Plan Participant
11/12	\$0	\$0	\$0	\$0	0	0	Y

D. AUTHORITY

Issuing AuthorityCDIAC NbrPrincipal AmtTiburon Public Facilities Financing Authority1996-1414\$4,125,000.00

2012 MARKS ROOS FISCAL STATUS REPORT

<u>Date</u>	Amount(s)	Issuing Entity, County, Type of Debt, Purpose	Rating(s) <u>Enhancmt</u>	Type of <u>Sale</u>	f <u>Role Participant</u>	Maturity Date/ <u>Type</u>	<u>Interest</u>
06-24-2003	\$1,550,000	June Lake Public Financing Authority Mono CDIAC Number: 2003-1318 Revenue bond Wastewater Collection, Treatment	NR	Neg	(BC) Cameron Weist (FA) Delta Public Finance (TR) US Bank NA (UW) M L Stern & Co	09-02-20 Serial	TIC: NIC:4.69
		Refunding					

YEARLY FISCAL STATUS REPORT INFORMATION

	D ICCULANCE DEEP
A. FUND BALANCES	B. ISSUANCE FEE

	Principal Amt	Minimum Bond	Capitalized	Bond Reserve				
<u>Year</u>	Outstanding	Reserve	<u>Interest</u>	<u>Fund</u>	Issuance Cost			
11/12	\$925,000	\$0	\$0	\$0	\$0			
C. TEETER PLAN		D. INVESTMENT CONTRACT (Current Year Only)			E. PROFESSIONAL SERVICE FEE (Current Year Only)			
C. TEETERTERIV		`		• /	2.11.012.00101.112	Service	Tem (III)	
		Maturity	Commission	Interest				
<u>Teeter Plan Pa</u>	articipant	<u>Date</u>	<u>Amount</u>	<u>Earn</u>	Type of Service	<u>Amount</u>		
N			NR	NR	Trustee	\$2,500		
					Consultant	\$4,357		

			Purchase or	Loan Amount		Current Year	Delir	quency	
Type	Issuer	Date of Loan	Loan Amount	Outstanding	CDIAC Nbr	Admin Fees	Rate	Reported	Tax Type
Purchase	June Lake Public Utility District		\$927,925.00		2001-1695	\$3,215.00			
Loan	June Lake Public Utility District	06-01-2003	\$559,000.00	\$323,000.00			0		
		Total	\$1,486,925.00	\$323,000.00					

2012 MARKS ROOS FISCAL STATUS REPORT

<u>Date</u>	Amount(s)	Issuing Entity, County, Type of Debt, Purpose	Rating(s) Enhancmt	Type of <u>Sale</u>	Role Participant	Maturity Date/ <u>Type</u>	Interest
06-12-2001	\$927,925	June Lake Public Utility District Mono CDIAC Number: 2001-1695 Special assessment bond Water Supply, Storage, Distribution	NR	Neg	(BC) Cameron Weist (FA) Delta Public Finance (UW) June Lake Pub Financing A	09-02-20 Comb	TIC: 6.55 NIC:

LOCAL OBLIGOR INFORMATION

A. FUND BALANCES		B. DELINQUENCY	C. TEETER PLAN
	Authority	•	

	Principal Amt	Minimum Bond	Capitalized	Bond Reserve	Reserve		
<u>Year</u>	Outstanding	Reserve	Interest	Fund	Fund (%)	Rate(%)	Teeter Plan Participant
11/12	\$580,000	\$58,000	\$0	\$62,506		0.08	N

D. AUTHORITY

Issuing AuthorityCDIAC NbrPrincipal AmtJune Lake Public Financing Authority2003-1318\$1,550,000.00



<u>Date</u>	Amount(s)	Issuing Entity, County, Type of Debt, Purpose	Rating(s) <u>Enhancmt</u>	Type of Sale	f <u>Role Participant</u>	Maturity Date/ <u>Type</u>	<u>Interest</u>
07-11-2002	\$11,415,000	Salinas Public Financing Authority Monterey CDIAC Number: 2002-1238 Revenue bond Multiple Capital Improvements, Public Works Sr Series A	S:AAA Ins	Neg	(BC) Stradling Yocca (EN) Ambac (TR) BNY Mellon Capital (UW) Stone & Youngberg	09-02-21 Serial	TIC: NIC:4.204

YEARLY FISCAL STATUS REPORT INFORMATION

A. FUND BALANCES

B. ISSUANCE FEE

 Year
 Outstanding
 Reserve
 Interest
 Fund
 Issuance Cost

 11/12
 \$3,025,000
 \$189,946
 \$0
 \$189,988
 \$0

C. TEETER PLAN D. INVESTMENT CONTRACT (Current Year Only) E. PROFESSIONAL SERVICE FEE (Current Year Only)

Service Commission Maturity Interest **Teeter Plan Participant Type of Service Amount Date Amount** Earn N NR NR Administration \$5,530 Arbitrage Calculation \$1,383

F. LOCAL OBLIGORS

			Purchase or	Loan Amount		Current Year	Delin	quency	
Type	<u>Issuer</u>	Date of Loan	Loan Amount	Outstanding	CDIAC Nbr	Admin Fees	Rate	Reported	Tax Type
Purchase	Salinas		\$10,232,271.00		2002-1236	\$170,005.00			
Purchase	Salinas		\$6,191,760.00		2002-1237	\$0.00			
Purchase	Salinas Public Financing Authority		\$5,090,000.00		2002-1788				
		Total	\$21,514,031.00	\$0.00					

MISCELLANEOUS

Issue 2002-1236 was Redeemd on 9-2-2011 11/12 YF.

2012 MARKS ROOS FISCAL STATUS REPORT

<u>Date</u>	Amount(s)	Issuing Entity, County, Type of Debt, Purpose	Rating(s) Enhancmt	Type of <u>Sale</u>	Role Participant	Maturity Date/ <u>Type</u>	<u>Interest</u>
07-11-2002	\$10,232,271	Salinas Monterey CDIAC Number: 2002-1236 Special assessment bond Multiple Capital Improvements, Public Works Consolidated ReAD No 02-2 Refunding	NR	Neg	(BC) Stradling Yocca (TR) BNY Mellon Capital (UW) Salinas PFA	09-02-21 Serial	TIC: NIC:4.031

LOCAL OBLIGOR INFORMATION

A. FUND BA	ALANCES					B. DELINQUENCY	C. TEETER PLAN
					Authority		
	Principal Amt	Minimum Bond	Capitalized	Bond Reserve	Reserve		
<u>Year</u>	Outstanding	Reserve	Interest	Fund	Fund (%)	Rate(%)	Teeter Plan Participant
11/12	\$0	\$306,995	\$0	\$0	·	0	N

D. AUTHORITY

Issuing Authority	CDIAC Nbr	Principal Amt
Salinas Public Financing Authority	2002-1238	\$11,415,000.00

MISCELLANEOUS

Redeemed on 9-2-2011.

2012 MARKS ROOS FISCAL STATUS REPORT

<u>Date</u>	Amount(s)	Issuing Entity, County, Type of Debt, Purpose	Rating(s) Enhancmt	Type of Sale	Role Participant	Maturity Date/ <u>Type</u>	<u>Interest</u>
07-11-2002	\$6,191,760	Salinas Monterey CDIAC Number: 2002-1237 Special assessment bond Multiple Capital Improvements, Public Works Bella Vista ReAD No 02-1 Refunding	NR	Neg	(BC) Stradling Yocca (TR) BNY Mellon Capital (UW) Salinas PFA	09-02-21 Serial	TIC: NIC:5.413

LOCAL OBLIGOR INFORMATION

A. FUND B	ALANCES				Authority	B. DELINQUENCY	C. TEETER PLAN
<u>Year</u> 11/12	Principal Amt Outstanding \$3,801,205	Minimum Bond Reserve \$185,769	Capitalized <u>Interest</u> \$0	Bond Reserve Fund \$189,988	Authority Reserve <u>Fund (%)</u>	<u>Rate(%)</u> 0.6	<u>Teeter Plan Participant</u> N
D AUTHO	DITV						

Issuing Authority	CDIAC Nbr	Principal Amt
Salinas Public Financing Authority	2002-1238	\$11,415,000.00

2012 MARKS ROOS FISCAL STATUS REPORT

		Issuing Entity,	Rating(s)	Type of		Maturity Date/	.
<u>Date</u>	Amount(s)	County, Type of Debt, Purpose	<u>Enhancmt</u>	<u>Sale</u>	Role Participant	Type	<u>Interest</u>
07-11-2002	\$5,090,000	Salinas Public Financing Authority Monterey CDIAC Number: 2002-1788 Revenue bond Multiple Capital Improvements, Public Works Sub Series B	NR	Neg	(BC) Stradling Yocca (TR) BNY Mellon Capital (UW) Stone & Youngberg	09-02-21 Serial	TIC: NIC:4.204

LOCAL OBLIGOR INFORMATION

A. FUND BAL						B. DELINQUENCY	C. TEETER PLAN	
					Authority			
	Principal Amt	Minimum Bond	Capitalized	Bond Reserve	Reserve			

 Year
 Outstanding
 Reserve
 Interest
 Fund
 Fund (%)
 Rate(%)
 Teeter Plan Participant

 11/12
 \$750,000
 \$277,475
 \$0
 \$339,866
 0.9
 N

D. AUTHORITY

Issuing AuthorityCDIAC NbrPrincipal AmtSalinas Public Financing Authority2002-1238\$11,415,000.00

2012 MARKS ROOS FISCAL STATUS REPORT

<u>Date</u>	Amount(s)	Issuing Entity, County, Type of Debt, Purpose	Rating(s) Enhancmt	Type of <u>Sale</u>	Role Participant	Maturity Date/ <u>Type</u>	<u>Interest</u>
12-17-2004	\$7,255,000	American Canyon Financing Authority Napa CDIAC Number: 2004-1856 Revenue bond Multiple Capital Improvements, Public Works ReAD No 2004-1 La Vigne Subdivision	S:AA Ins	Neg	(BC) Orrick Herrington (EN) Radian Asset Assurance (TR) US Bank NA (UW) RBC Dain Rauscher	09-02-31 Comb	TIC: NIC:4.739

YEARLY FISCAL STATUS REPORT INFORMATION

A. FUND BALANCES	B. ISSUANCE FEE

	Principal Amt	Minimum Bond	Capitalized	Bond Reserve			
<u>Year</u>	Outstanding	Reserve	<u>Interest</u>	<u>Fund</u>	Issuance Cost		
11/12	\$6,105,000	\$488,250	\$0	\$488,250	\$0		
C. TEETER PLAN		D. INVESTMENT CONTRACT (Current Year Only)			E. PROFESSIONAL SERVICE FEE (Current Year Only)		
		Maturity	Commission	Interest		Service	
Teeter Plan P	articipant	<u>Date</u>	Amount	<u>Earn</u>	Type of Service	<u>Amount</u>	
N			NR	NR	Trustee	\$3,300	
					Consultant	\$4,952	
					Disclosure	\$1,500	

			Purchase or Loan Amount			Current Year Delinquency		quency	
Type	<u>Issuer</u>	Date of Loan	Loan Amount	Outstanding	CDIAC Nbr	Admin Fees	Rate	Reported	Tax Type
Purchase	American Canyon		\$6,595,000.00		2004-1857	\$13,345.50			
		Total	\$6,595,000.00	\$0.00					

2012 MARKS ROOS FISCAL STATUS REPORT

<u>Date</u>	Amount(s)	Issuing Entity, County, Type of Debt, Purpose	Rating(s) <u>Enhancmt</u>	Type of Sale	f <u>Role Participant</u>	Maturity Date/ <u>Type</u>	<u>Interest</u>
12-17-2004	\$6,595,000	American Canyon Napa CDIAC Number: 2004-1857 Special assessment bond Multiple Capital Improvements, Public Works ReAD No 2004-01 La Vigne Subdivision Refunding	NR	Neg	(BC) Orrick Herrington (TR) American Canyon (UW) American Canyon FA	09-02-31 Serial	TIC: NIC:5.598

LOCAL OBLIGOR INFORMATION

A. FUND B.	ALANCES					B. DELINQUENCY	C. TEETER PLAN
					Authority		
	Principal Amt	Minimum Bond	Capitalized	Bond Reserve	Reserve		
<u>Year</u>	Outstanding	Reserve	<u>Interest</u>	Fund	Fund (%)	<u>Rate(%)</u>	Teeter Plan Participant
11/12	\$5,754,085	\$0	\$0	\$0		3.59	N

Issuing Authority	CDIAC Nbr	Principal Amt
American Canyon Financing Authority	2004-1856	\$7,255,000.00



<u>Date</u>	Amount(s)	Issuing Entity, County, Type of Debt, Purpose	Rating(s) Enhancmt	Type of	f <u>Role Participant</u>	Maturity Date/ <u>Type</u>	<u>Interest</u>
07-26-2001	\$5,085,000	Grass Valley Capital Improvements Authority Nevada CDIAC Number: 2001-1518 Revenue bond Multiple Capital Improvements, Public Works Whispering Pines/Morgan Ranch ReAD Series A	NR	Neg	(BC) Quint & Thimmig (FA) Delta Public Finance (TR) Union Bank of CA (UW) Wedbush Morgan Sec	09-02-20 Comb	TIC: 6.021 NIC:

YEARLY FISCAL STATUS REPORT INFORMATION

A. FUND BALANCES

B. ISSUANCE FEE

YearOutstanding
11/12Reserve
\$2,647,000Minimum Bond
ReserveCapitalized
Interest
\$0Bond Reserve
Fund
\$0Issuance Cost
\$0

\$0

C. TEETER PLAN D. INVESTMENT CONTRACT (Current Year Only) E. PROFESSIONAL SERVICE FEE (Current Year Only)

MaturityCommissionInterestService<u>Date</u><u>Amount</u><u>Earn</u><u>Type of Service</u><u>Amount</u>

\$0

F. LOCAL OBLIGORS

N

Teeter Plan Participant

			Purchase or	Loan Amount		Current Year Delinquency		quency	
Type	<u>Issuer</u>	Date of Loan	Loan Amount	Outstanding	CDIAC Nbr	Admin Fees	Rate	Reported	Tax Type
Purchase	Grass Valley		\$4,052,000.00		2001-1516	\$0.00			
Purchase	Grass Valley		\$319,000.00		2001-1517				
Purchase	Grass Valley Capital Improvements		\$319,000.00		2001-1519				
		Total	\$4,690,000.00	\$0.00					

MISCELLANEOUS

The following Issues are no longer reportable 2001-1517 on 3-2-2003 & 2001-1519 on 02/03 Calendars.

2012 MARKS ROOS FISCAL STATUS REPORT

<u>Date</u>	Amount(s)	Issuing Entity, County, Type of Debt, Purpose	Rating(s) Enhancmt	Type of <u>Sale</u>	f <u>Role Participant</u>	Maturity Date/ <u>Type</u>	Interest
08-07-2001	\$4,052,000	Grass Valley Nevada CDIAC Number: 2001-1516 Special assessment bond Multiple Capital Improvements, Public Works Whispering Pines/Morgan Ranch ReAD Series A Federally Taxable Refunding	NR	Neg	(BC) Quint & Thimmig (FA) Delta Public Finance (PU) Grass Valley Cap Imp (TR) Union Bank of CA	09-02-20 Term	TIC: 7.02 NIC:

LOCAL OBLIGOR INFORMATION

A. FUND BALANCES		B. DELINOUENCY	C. TEETER PLAN
	Authority		

	Principal Amt	Minimum Bond	Capitalized	Bond Reserve	Reserve		
<u>Year</u>	Outstanding	Reserve	<u>Interest</u>	Fund	Fund (%)	Rate(%)	Teeter Plan Participant
11/12	\$2,008,000	\$0	\$0	\$0	0	3.13	N

<u>Issuing Authority</u>	CDIAC Nbr	Principal Amt
Grass Valley Capital Improvements Authority	2001-1518	\$5,085,000.00

2012 MARKS ROOS FISCAL STATUS REPORT

<u>Date</u>	Amount(s)	Issuing Entity, County, Type of Debt, Purpose	Rating(s) Enhancmt	Type of <u>Sale</u>	Role Participant	Maturity Date/ <u>Type</u>	<u>Interest</u>
01-27-2010	\$9,385,000	Truckee Public Financing Authority Nevada CDIAC Number: 2010-0007 Tax allocation bond Redevelopment, Multiple Purposes Series A	S:AAA/A Ins	Neg	(BC) Orrick Herrington (FA) JNA Consulting Group (EN) Assured Guaranty Corp (TR) Wells Fargo Bank NA (UW) Piper Jaffray & Co	09-01-37 Comb	TIC: NIC:5.206

YEARLY FISCAL STATUS REPORT INFORMATION

A. FUND BALANCES	B. ISSUANCE FEE
------------------	-----------------

<u>Year</u> 11/12	Principal Amt Outstanding \$9,385,000	Minimum Bond Reserve \$896,463	Capitalized <u>Interest</u> \$0	Bond Reserve <u>Fund</u> \$896,705	<u>Issuance Cost</u> \$418,468				
C. TEETER PLAN		D. INVESTMENT	D. INVESTMENT CONTRACT (Current Year Only)			E. PROFESSIONAL SERVICE FEE (Current Year Only			
		Maturity		Interest		Service			
Teeter Plan Participant		<u>Date</u>	Amount	<u>Earn</u>	Type of Service	Amount			
Y			NR	NR	Trustee	\$3,100			
					Bond Counsel	\$8,250			

			Purchase or	Loan Amount		Current Year	Delir	quency	
Type	<u>Issuer</u>	Date of Loan	Loan Amount	Outstanding	CDIAC Nbr	Admin Fees	Rate	Reported	Tax Type
Loan	Truckee	01-27-2010	\$9,385,000.00						
		Total	\$9,385,000.00	\$0.00					

2012 MARKS ROOS FISCAL STATUS REPORT

<u>Date</u>	Amount(s)	Issuing Entity, County, Type of Debt, Purpose	Rating(s) <u>Enhancmt</u>	Type of <u>Sale</u>	Role Participant	Maturity Date/ <u>Type</u>	<u>Interest</u>
01-27-2010	\$3,355,000	Truckee Public Financing Authority Nevada CDIAC Number: 2010-0113 Tax allocation bond Redevelopment, Multiple Purposes Recovery Zone Series B Federally Taxable	S:A	Neg	(BC) Orrick Herrington (FA) JNA Consulting Group (TR) Wells Fargo Bank NA (UW) Piper Jaffray & Co	09-01-40 Term	TIC: NIC:8.192

YEARLY FISCAL STATUS REPORT INFORMATION

A. FUND B	ALANCES				B. ISSUANCE FEE
	D	M:: D1	C:4-1: J	D J D	

<u>Year</u> 11/12	Principal Amt Outstanding \$3,355,000	Minimum Bond Reserve \$320,472	Capitalized <u>Interest</u> \$0	Bond Reserve Fund \$320,559	<u>Issuance Cost</u> \$78,026	
C. TEETER PLAN		D. INVESTMENT	D. INVESTMENT CONTRACT (Current Year Only)			SERVICE FEE (Current Year Only)
		Maturity	Commission	Interest		Service
Teeter Plan Participant		<u>Date</u>	Amount	<u>Earn</u>	Type of Service	<u>Amount</u>
Y			NR	NR		

			Purchase or	Loan Amount		Current Year	Delir	quency	
Type	<u>Issuer</u>	Date of Loan	Loan Amount	Outstanding	CDIAC Nbr	Admin Fees	Rate	Reported	Tax Type
Loan	Truckee	01-27-2010	\$3,355,000.00						
		Total	\$3,355,000.00	\$0.00					

2012 MARKS ROOS FISCAL STATUS REPORT

<u>Date</u>	Amount(s)	Issuing Entity, County, Type of Debt, Purpose	Rating(s) <u>Enhancmt</u>	Type of <u>Sale</u>	Role Participant	Maturity Date/ <u>Type</u>	<u>Interest</u>
05-19-2004	\$11,210,000	Anaheim Public Financing Authority Orange CDIAC Number: 2004-0272 Revenue bond Multiple Capital Improvements, Public Works CFD Nos 1989-1 & 1989-2	S:AAA/A Ins	Neg	(BC) Orrick Herrington (FA) The PFM Group (EN) FGIC (TR) US Bank NA (UW) Stone & Youngberg	09-01-14 Serial	TIC: NIC:4.974

YEARLY FISCAL STATUS REPORT INFORMATION

A. FUND BALANCES	B. ISSUANCE FEE
A. FUND BALANCES	B. ISSUANCE FE

	Principal Amt	Minimum Bond	Capitalized	Bond Reserve	
<u>Year</u>	Outstanding	Reserve	Interest	<u>Fund</u>	Issuance Cost
11/12	\$3,890,000	\$0	\$0	\$0	\$312,325

C. TEETER PLAN

D. INVESTMENT CONTRACT (Current Year Only)

E. PROFESSIONAL SERVICE FEE (Current Year Only)

Maturity Commission Interest Service
Teeter Plan Participant Date Amount
NR NR Service

NR NR

			Purchase or	Loan Amount		Current Year	Delin	quency	
Type	<u>Issuer</u>	Date of Loan	Loan Amount	Outstanding	CDIAC Nbr	Admin Fees	Rate	Reported	Tax Type
Purchase	Anaheim CFD No 1989-1		\$4,220,000.00		2004-0273	\$0.00			
Purchase	Anaheim CFD No 1989-2		\$6,990,000.00		2004-0274	\$0.00			
		Total	\$11,210,000.00	\$0.00					

2012 MARKS ROOS FISCAL STATUS REPORT

<u>Date</u>	Amount(s)	Issuing Entity, County, Type of Debt, Purpose	Rating(s) Enhancmt	Type of Sale	f <u>Role Participant</u>	Maturity Date/ <u>Type</u>	<u>Interest</u>
05-19-2004	\$4,220,000	Anaheim CFD No 1989-1 Orange CDIAC Number: 2004-0273 Limited tax obligation bond Multiple Capital Improvements, Public Works Sycamore Canyon Federally Taxable Refunding	NR	Neg	(BC) Orrick Herrington (FA) The PFM Group (PU) Anaheim PFA (TR) US Bank NA	09-01-14 Serial	TIC: NIC:4.974

LOCAL OBLIGOR INFORMATION

A. FUND BALANCES						B. DELINQUENCY	C. TEETER PLAN	
<u>Year</u> 11/12	Principal Amt Outstanding \$1,465,000	Minimum Bond Reserve \$295,400	Capitalized Interest \$0	Bond Reserve Fund \$295,410	Authority Reserve <u>Fund (%)</u>	<u>Rate(%)</u> 0	<u>Teeter Plan Participant</u> N	
D. AUTHO	RITY							
Issuing Auth	<u>hority</u>			CDIAC Nbr	Principa	al Amt		

2012 MARKS ROOS FISCAL STATUS REPORT

<u>Date</u>	Amount(s)	Issuing Entity, County, Type of Debt, Purpose	Rating(s) Enhancmt	Type of <u>Sale</u>	Role Participant	Maturity Date/ <u>Type</u>	<u>Interest</u>
05-19-2004	\$6,990,000	Anaheim CFD No 1989-2 Orange CDIAC Number: 2004-0274 Limited tax obligation bond Multiple Capital Improvements, Public Works The Highlands Federally Taxable Refunding	NR	Neg	(BC) Orrick Herrington (FA) The PFM Group (PU) Anaheim PFA (TR) US Bank NA	09-01-14 Serial	TIC: NIC:4.974

LOCAL OBLIGOR INFORMATION

A. FUND BALANCES		B. DELINQUENCY	C. TEETER PLAN
	Authority	•	

	Principal Amt	Minimum Bond	Capitalized	Bond Reserve	Reserve		
<u>Year</u>	Outstanding	Reserve	Interest	<u>Fund</u>	Fund (%)	Rate(%)	Teeter Plan Participant
11/12	\$2,425,000	\$489,300	\$0	\$489,316	62	0	N

<u>Issuing Authority</u>	CDIAC Nbr	<u>Principal Amt</u>
Anaheim Public Financing Authority	2004-0272	\$11,210,000.00



<u>Date</u>	Amount(s)	Issuing Entity, <u>County, Type of Debt, Purpose</u>	Rating(s) Enhancmt	Type of Sale	Role Participant	Maturity Date/ <u>Type</u>	Interest
06-02-2005	\$15,405,000	Brea Public Financing Authority Orange CDIAC Number: 2005-0636 Revenue bond K-12 School Facility Brea Olinda USD CFD No 95-1 & Brea CFD No 1997-1 Ser A	S:AAA/BBB+	Neg	(BC) Quint & Thimmig (EN) Ambac (TR) The Bank of NY Trust Co (UW) Stone & Youngberg	09-01-35 Comb	TIC: NIC:4.278

YEARLY FISCAL STATUS REPORT INFORMATION

B. ISSUANCE FEE A. FUND BALANCES

Bond Reserve Principal Amt **Minimum Bond** Capitalized **Year** Outstanding Reserve Interest **Fund Issuance Cost** 11/12 \$12,920,000 \$0 \$0 \$0

C. TEETER PLAN D. INVESTMENT CONTRACT (Current Year Only) E. PROFESSIONAL SERVICE FEE (Current Year Only)

Service Commission Interest Maturity **Teeter Plan Participant** Type of Service **Amount Date Amount Earn** NR NR

			Purchase or	Loan Amount		Current Year	Delin	quency	
Type	<u>Issuer</u>	Date of Loan	Loan Amount	Outstanding	CDIAC Nbr	Admin Fees	Rate	Reported	Tax Type
Purchase	Brea Olinda Unified School District CFD		\$2,300,000.00		2005-0634	\$0.00			
Purchase	Brea Olinda Unified School District CFD		\$6,440,000.00		2005-0635	\$0.00			
Purchase	Brea CFD No 1997-1		\$6,665,000.00		2005-0637	\$0.00			
		Total	\$15,405,000.00	\$0.00					

2012 MARKS ROOS FISCAL STATUS REPORT

<u>Date</u>	Amount(s)	Issuing Entity, County, Type of Debt, Purpose	Rating(s) Enhancmt	Type of Sale	Role Participant	Maturity Date/ <u>Type</u>	<u>Interest</u>
06-02-2005	\$2,300,000	Brea Olinda Unified School District CFD No 95-1 Orange CDIAC Number: 2005-0634 Limited tax obligation bond K-12 School Facility Ser B	NR	Neg	(BC) Quint & Thimmig (PU) Brea PFA (TR) The Bank of NY Trust Co	09-01-35 Serial	TIC: NIC:4.278

LOCAL OBLIGOR INFORMATION

A. FUND BAL	ANCES					B. DELINOUENCY	C. TEETER PLAN
					Authority		
	D 1 . 1 . 1 A . 4	M:	0 4 1 1	D 1 D	Rocorvo		

	Principal Amt	Minimum Bond	Capitalized	Bond Reserve	Reserve		
Year	Outstanding	Reserve	<u>Interest</u>	Fund	Fund (%)	Rate(%)	Teeter Plan Participant
11/12	\$2,300,000	\$141,696	\$0	\$141,696		1.5	Y

D. AUTHORITY

Issuing AuthorityCDIAC NbrPrincipal AmtBrea Public Financing Authority2005-0636\$15,405,000.00

2012 MARKS ROOS FISCAL STATUS REPORT

<u>Date</u>	Amount(s)	Issuing Entity, County, Type of Debt, Purpose	Rating(s) Enhancmt	Type of <u>Sale</u>	Role Participant	Maturity Date/ <u>Type</u>	<u>Interest</u>
06-02-2005	\$6,440,000	Brea Olinda Unified School District CFD No 95-1 Orange CDIAC Number: 2005-0635 Limited tax obligation bond K-12 School Facility Olinda Heights Ser A Refunding	NR	Neg	(BC) Quint & Thimmig (PU) Brea PFA (TR) The Bank of NY Trust Co	09-01-28 Serial	TIC: NIC:4.182

LOCAL OBLIGOR INFORMATION

A. FUND BA	LANCES		A41	B. DELINQUENCY	C. TEETER PLAN		
	Principal Amt	Minimum Bond	Capitalized	Bond Reserve	Authority Reserve		
<u>Year</u>	Outstanding	Reserve	Interest	Fund	Fund (%)	Rate(%)	Teeter Plan Participant
11/12	\$5,220,000	\$396,749	\$0	\$396,749		1.5	Y

Issuing Authority	CDIAC Nbr	Principal Amt
Brea Public Financing Authority	2005-0636	\$15,405,000.00

2012 MARKS ROOS FISCAL STATUS REPORT

<u>Date</u>	Amount(s)	Issuing Entity, County, Type of Debt, Purpose	Rating(s) Enhancmt	Type of Sale	Role Participant	Maturity Date/ <u>Type</u>	<u>Interest</u>
06-02-2005	\$6,665,000	Brea CFD No 1997-1 Orange CDIAC Number: 2005-0637 Limited tax obligation bond Multiple Capital Improvements, Public Works Olinda Heights Refunding	NR	Neg	(BC) Quint & Thimmig (PU) Brea PFA (TR) The Bank of NY Trust Co	09-01-28 Serial	TIC: NIC:4.182

LOCAL OBLIGOR INFORMATION

A. FUND BA	LANCES				Authority	B. DELINQUENCY	C. TEETER PLAN
	Principal Amt	Minimum Bond	Capitalized	Bond Reserve	Reserve		
<u>Year</u>	Outstanding	Reserve	Interest	Fund	Fund (%)	Rate(%)	Teeter Plan Participant
11/12	\$5,400,000	\$450,649	\$0	\$468,023		1.3	Y

Issuing Authority	CDIAC Nbr	Principal Amt
Brea Public Financing Authority	2005-0636	\$15,405,000.00

2012 MARKS ROOS FISCAL STATUS REPORT

<u>Date</u>	Amount(s)	Issuing Entity, <u>County, Type of Debt, Purpose</u>	Rating(s) Enhancmt	Type of <u>Sale</u>	Role Participant	Maturity Date/ <u>Type</u>	Interest
10-22-2008	\$18,900,000	Brea Public Financing Authority Orange CDIAC Number: 2008-0528 Tax allocation bond Redevelopment, Multiple Purposes Area C Series A Refunding	S:BBB+	Neg	(BC) Jones Hall (TR) The Bank of NY Mellon (UW) Stone & Youngberg	09-01-26 Comb	TIC: 6.965 NIC:

YEARLY FISCAL STATUS REPORT INFORMATION

A. FUND BALANCES B. IS	ISSUANCE FEE
-------------------------	--------------

<u>Year</u> 11/12	Principal Amt Outstanding \$16,565,000	Minimum Bond <u>Reserve</u> \$1,855,869	Capitalized <u>Interest</u> \$0	Bond Reserve <u>Fund</u> \$1,927,141	<u>Issuance Cost</u> \$0	
C. TEETER PLAN		D. INVESTMENT	D. INVESTMENT CONTRACT (Current Year Only)		E. PROFESSIONAL	SERVICE FEE (Current Year Only)
		Maturity	Commission	Interest		Service
Teeter Plan l	<u>Participant</u>	Date	Amount	Earn	Type of Service	<u>Amount</u>

 Teeter Plan Participant
 Date
 Amount
 Earn
 Type of Service
 Amount

 Y
 9/1/2026
 NR
 NR
 Fiscal Agent
 \$1,855

			Purchase or	Loan Amount		Current Year	Delir	quency	
Type	<u>Issuer</u>	Date of Loan	Loan Amount	Outstanding	CDIAC Nbr	Admin Fees	Rate	Reported	Tax Type
Loan	Brea Redevelopment Agency	11-01-2008	\$13,768,000.00	\$12,025,000.00		\$0.00	0		Tax increment revenue
Loan	Brea Redevelopment Agency	11-01-2008	\$5,132,000.00	\$4,540,444.00			0		Tax increment revenue
		Total	\$18,900,000.00	\$16,565,444.00					

2012 MARKS ROOS FISCAL STATUS REPORT

<u>Date</u>	Amount(s)	Issuing Entity, County, Type of Debt, Purpose	Rating(s) Enhancmt	Type of <u>Sale</u>	Role Participant	Maturity Date/ <u>Type</u>	<u>Interest</u>
10-22-2008	\$2,025,000	Brea Public Financing Authority Orange CDIAC Number: 2008-0529 Tax allocation bond Multifamily Housing Area C Series B Federally Taxable	S:BBB+	Neg	(BC) Jones Hall (TR) The Bank of NY Mellon (UW) Stone & Youngberg	09-01-26 Comb	TIC: 9.174 NIC:

YEARLY FISCAL STATUS REPORT INFORMATION

B. ISSUANCE FEE A. FUND BALANCES

	Principal Amt	Minimum Bond	Capitalized	Bond Reserve	
Year	Outstanding	Reserve	<u>Interest</u>	<u>Fund</u>	Issuance Cost
11/12	\$1.830.000	\$202.500	\$0	\$210.427	\$0

C. TEETER PLAN D. INVESTMENT CONTRACT (Current Year Only) E. PROFESSIONAL SERVICE FEE (Current Year Only)

Service Maturity Commission Interest **Teeter Plan Participant** Type of Service **Amount Date Amount Earn** 9/1/2026 NR NR Fiscal Agent \$1,855

			Purchase or	Loan Amount		Current Year	Delin	quency	
Type	<u>Issuer</u>	Date of Loan	Loan Amount	Outstanding	CDIAC Nbr	Admin Fees	Rate	Reported	Tax Type
Loan	Brea Redevelopment Agency	11-01-2008	\$2,025,000.00	\$1,830,000.00			0		Tax increment revenue:
		Total	\$2,025,000,00	\$1.830.000.00					



<u>Date</u>	Amount(s)	Issuing Entity, County, Type of Debt, Purpose	Rating(s) Enhancmt	Type of Sale	f <u>Role Participant</u>	Maturity Date/ <u>Type</u>	<u>Interest</u>
12-07-2005	\$74,600,000	Fullerton Public Financing Authority Orange CDIAC Number: 2005-1848 Revenue bond Redevelopment, Multiple Purposes	S:AAA/A- M:Aaa Ins	Neg	(BC) Jones Hall (EN) Ambac (TR) US Bank NA (UW) RBC Capital Mkts LLC	09-01-27 Comb	TIC: NIC:4.706
		Orangefair, Central & East					

YEARLY FISCAL STATUS REPORT INFORMATION

B. ISSUANCE FEE A. FUND BALANCES

Principal Amt **Minimum Bond** Capitalized **Bond Reserve Year** Outstanding Reserve Interest **Fund Issuance Cost** 11/12 \$65,123,000 \$0 \$0 \$0 \$1,755,877

C. TEETER PLAN D. INVESTMENT CONTRACT (Current Year Only) E. PROFESSIONAL SERVICE FEE (Current Year Only)

Service Commission Maturity Interest **Teeter Plan Participant Type of Service Amount Date Amount Earn** NR NR Trustee \$2,158

F. LOCAL OBLIGORS

Ν

			Purchase or	Loan Amount		Current Year Delinque		quency	
Type	<u>Issuer</u>	Date of Loan	Loan Amount	Outstanding	CDIAC Nbr	Admin Fees	Rate	Reported	Tax Type
Loan	Fullerton Redevelopment Agency	12-01-2005	\$30,485,000.00	\$25,410,000.00		\$0.00	0		Property Tax
Loan	Fullerton Redevelopment Agency	12-01-2005	\$26,025,000.00	\$23,705,000.00		\$0.00	0		Property Tax
Loan	Fullerton Redevelopment Agency	12-01-2005	\$18,090,000.00	\$16,020,000.00		\$0.00	0		Property Tax
		Total	\$74,600,000.00	\$65,135,000.00					



<u>Date</u>	Amount(s)	Issuing Entity, County, Type of Debt, Purpose	Rating(s) <u>Enhancmt</u>	Type o Sale	of <u>Role Participant</u>	Maturity Date/ <u>Type</u>	Interest
02-11-1999	\$66,240,000	Irvine Public Facilities and Infrastructure Authority Orange CDIAC Number: 1999-0030 Revenue bond Multiple Capital Improvements, Public Works	S:AAA M:Aaa Ins	Neg	(BC) Rutan & Tucker LLP (FA) Fieldman Rolapp (EN) Ambac (TR) Chase Bk Sec of TX (UW) PaineWebber	09-02-22 Comb	TIC: NIC:4.664
		ReADs No 99-1,99-2 Series A			(5) 1 amo 66661		

YEARLY FISCAL STATUS REPORT INFORMATION

A. FUND BALANCES	B. ISSUANCE FEE

	Principal Amt	Minimum Bond	Capitalized	Bond Reserve			
<u>Year</u>	Outstanding	Reserve	<u>Interest</u>	<u>Fund</u>	Issuance Cost		
11/12	\$0	\$0	\$0	\$0	\$0		
C. TEETER PLAN		D. INVESTMENT CONTRACT (Current Year Only)			E. PROFESSIONAL SERVICE FEE (Current Year Only)		
O. ILLIERI LAIV		Maturity	Commission	Interest		Service	
Teeter Plan P	articipant	<u>Date</u>	Amount	Earn	Type of Service	<u>Amount</u>	
Y		<u> </u>	NR	NR	Trustee	\$1,484	
					Administration	\$17,340	

			Purchase or	Loan Amount		Current Year Delinquency		quency	
Type	<u>Issuer</u>	Date of Loan	Loan Amount	Outstanding	CDIAC Nbr	Admin Fees	Rate	Reported	Tax Type
Purchase	Irvine		\$15,465,000.00		1999-0028	\$0.00			
Purchase	Irvine		\$50,775,000.00		1999-0029	\$0.00			
		Total	\$66,240,000.00	\$0.00					

2012 MARKS ROOS FISCAL STATUS REPORT

<u>Date</u>	Amount(s)	Issuing Entity, County, Type of Debt, Purpose	Rating(s) <u>Enhancmt</u>	Type o <u>Sale</u>	f Role Participant	Maturity Date/ <u>Type</u>	Interest
02-11-1999	\$15,465,000	Irvine Orange CDIAC Number: 1999-0028 Special assessment bond Multiple Capital Improvements, Public Works ReAD No 99-1 Refunding	NR	Neg	(BC) Rutan & Tucker LLP (FA) Fieldman Rolapp (TR) Chase Bk Sec of TX (UW) Irvine Pub Facilities	09-02-15 Serial	TIC: NIC:4.664

LOCAL OBLIGOR INFORMATION

A. FUND BA	LANCES				Authority	B. DELINQUENCY	C. TEETER PLAN
	Principal Amt	Minimum Bond	Capitalized	Bond Reserve	Reserve		
<u>Year</u>	Outstanding	Reserve	<u>Interest</u>	Fund	Fund (%)	<u>Rate(%)</u>	Teeter Plan Participant
11/12	\$0	\$0	\$0	\$0		0	Y

Issuing Authority	CDIAC Nbr	Principal Amt
Irvine Public Facilities and Infrastructure Authority	1999-0030	\$66,240,000.00

2012 MARKS ROOS FISCAL STATUS REPORT

<u>Date</u>	Amount(s)	Issuing Entity, County, Type of Debt, Purpose	Rating(s) Enhancmt	Type of <u>Sale</u>	Role Participant	Maturity Date/ <u>Type</u>	<u>Interest</u>
02-11-1999	\$50,775,000	Irvine Orange CDIAC Number: 1999-0029 Special assessment bond Multiple Capital Improvements, Public Works ReAD No 99-2 Refunding	NR	Neg	(BC) Rutan & Tucker LLP (FA) Fieldman Rolapp (TR) Chase Bk Sec of TX (UW) Irvine Pub Facilities	09-02-22 Serial	TIC: NIC:4.664

LOCAL OBLIGOR INFORMATION

A. FUND BAI	LANCES				Authority	B. DELINQUENCY	C. TEETER PLAN
	Principal Amt	Minimum Bond	Capitalized	Bond Reserve	Reserve		
<u>Year</u>	Outstanding	Reserve	Interest	Fund	Fund (%)	Rate(%)	Teeter Plan Participant
11/12	\$0	\$0	\$0	\$0		0.17	Y

Issuing Authority	CDIAC Nbr	Principal Amt
Irvine Public Facilities and Infrastructure Authority	1999-0030	\$66,240,000.00

2012 MARKS ROOS FISCAL STATUS REPORT

<u>Date</u>	Amount(s)	Issuing Entity, County, Type of Debt, Purpose	Rating(s) <u>Enhancmt</u>	Type of Sale	f <u>Role Participant</u>	Maturity Date/ <u>Type</u>	<u>Interest</u>
01-09-2002	\$57,575,000	Irvine Public Facilities and Infrastructure Authority Orange CDIAC Number: 2001-2167 Revenue bond Multiple Capital Improvements, Public Works Series B	S:Aaa M:Aaa Ins	Neg	(BC) Rutan & Tucker LLP (FA) Fieldman Rolapp (EN) Ambac (TR) JP Morgan Chase Bank (UW) UBS PaineWebber	09-02-26 Comb	TIC: NIC:4.978

YEARLY FISCAL STATUS REPORT INFORMATION

A. FUND BALANCES	B. ISSUANCE FEE

	Principal Amt	Minimum Bond	Capitalized	Bond Reserve		
<u>Year</u>	Outstanding	Reserve	<u>Interest</u>	<u>Fund</u>	Issuance Cost	
11/12	\$32,410,000	\$5,479,391	\$0	\$7,006,096	\$0	
C. TEETER	PLAN	D. INVESTMENT	CONTRACT (Current	Year Only)	E. PROFESSIONAL	SERVICE FEE (Current Year Only)
		Maturity	Commission	Interest		Service
Teeter Plan I	Participant	<u>Date</u>	Amount	<u>Earn</u>	Type of Service	<u>Amount</u>
Y			NR	NR	Trustee	\$1,484
					Administration	\$15,990

			Purchase or	Loan Amount		Current Year	Delin	quency	
Type	<u>Issuer</u>	Date of Loan	Loan Amount	Outstanding	CDIAC Nbr	Admin Fees	Rate	Reported	Tax Type
Purchase	Irvine		\$48,814,400.00		2001-2165	\$0.00			
Purchase	Irvine		\$8,754,800.00		2001-2166	\$0.00			
		Total	\$57,569,200.00	\$0.00					

2012 MARKS ROOS FISCAL STATUS REPORT

<u>Date</u>		Amount(s)	Issuing Entity, <u>County, Type of Debt, Purpose</u>	Rating(s) <u>Enhancmt</u>	Type of	f <u>Role Participant</u>	Maturity Date/ <u>Type</u>	<u>Interest</u>
01-09-	-2002	\$48,814,400	Irvine Orange CDIAC Number: 2001-2165 Special assessment bond Multiple Capital Improvements, Public Works ReAD No 01-2 Refunding	NR	Neg	(BC) Rutan & Tucker LLP (FA) Fieldman Rolapp (TR) JP Morgan Chase Bank (UW) Irvine Pub Facilities	09-02-26 Serial	TIC: NIC:

LOCAL OBLIGOR INFORMATION

A. FUND BALANCES		B. DELINQUENCY	C. TEETER PLAN
	Authority		

	Principal Amt	Minimum Bond	Capitalized	Bond Reserve	Reserve		
Year	Outstanding	Reserve	<u>Interest</u>	Fund	Fund (%)	Rate(%)	Teeter Plan Participant
11/12	\$6,098,586	\$281,803	\$0	\$281,805		2.78	Y

<u>Issuing Authority</u>	CDIAC Nbr	Principal Amt
Irvine Public Facilities and Infrastructure Authority	2001-2167	\$57,575,000.00

2012 MARKS ROOS FISCAL STATUS REPORT

<u>Date</u>	Amount(s)	Issuing Entity, <u>County, Type of Debt, Purpose</u>	Rating(s) <u>Enhancmt</u>	Type of Sale	f <u>Role Participant</u>	Maturity Date/ <u>Type</u>	<u>Interest</u>
01-09-2002	\$8,754,800	Irvine Orange CDIAC Number: 2001-2166 Special assessment bond Multiple Capital Improvements, Public Works ReAD No 01-1 Refunding	NR	Neg	(BC) Rutan & Tucker LLP (FA) Fieldman Rolapp (TR) JP Morgan Chase Bank (UW) Irvine Pub Facilities	09-02-24 Serial	TIC: NIC:

LOCAL OBLIGOR INFORMATION

A. FUND F	BALANCES					B. DELINOUENCY	C. TEETER PLAN
					Authority		
	Principal Amt	Minimum Bond	Capitalized	Bond Reserve	Reserve		
<u>Year</u>	Outstanding	Reserve	Interest	Fund	Fund (%)	Rate(%)	Teeter Plan Participant

 Year
 Outstanding
 Reserve
 Interest
 Fund
 Fund (%)
 Rate(%)

 11/12
 \$6,098,586
 \$281,803
 \$0
 \$281,805
 2.78

D. AUTHORITY

Issuing AuthorityCDIAC NbrPrincipal AmtIrvine Public Facilities and Infrastructure Authority2001-2167\$57,575,000.00

2012 MARKS ROOS FISCAL STATUS REPORT

<u>Date</u>	Amount(s)	Issuing Entity, County, Type of Debt, Purpose	Rating(s) <u>Enhancmt</u>	Type of <u>Sale</u>	f <u>Role Participant</u>	Maturity Date/ <u>Type</u>	<u>Interest</u>
01-24-2003	\$91,175,000	Irvine Public Facilities and Infrastructure Authority Orange CDIAC Number: 2002-2031 Revenue bond Multiple Capital Improvements, Public Works ReAD Nos 03-1 & 03-2 Series C	S:AAA M:Aaa Ins	Neg	(BC) Rutan & Tucker LLP (FA) Fieldman Rolapp (EN) Ambac (TR) JP Morgan Chase & Co (UW) UBS PaineWebber	09-02-26 Comb	TIC: NIC:4.592

YEARLY FISCAL STATUS REPORT INFORMATION

A. FUND BALANCES	B. ISSUANCE FEE
------------------	-----------------

<u>Year</u> 11/12	Principal Amt Outstanding \$57,630,000	Minimum Bond Reserve \$5,479,391	Capitalized <u>Interest</u> \$0	Bond Reserve <u>Fund</u> \$5,859,142	<u>Issuance Cost</u> \$0		
C. TEETER	PLAN	D. INVESTMENT	CONTRACT (Current	Year Only)	E. PROFESSIONAL	SERVICE FEE (Cur	rent Year Only)
		Maturity	Commission	Interest		Service	
Teeter Plan l	Participant	<u>Date</u>	<u>Amount</u>	<u>Earn</u>	Type of Service	<u>Amount</u>	
Y			NR	NR	Trustee	\$1,484	
					Administration	\$15,990	

			Purchase or	Loan Amount		Current Year	Delinquency		
Type	<u>Issuer</u>	Date of Loan	Loan Amount	Outstanding	CDIAC Nbr	Admin Fees	Rate	Reported	Tax Type
Purchase	Irvine		\$9,664,999.00		2002-2032	\$0.00			
Purchase	Irvine		\$81,518,590.00		2002-2033	\$0.00			
		Total	\$91,183,589.00	\$0.00					

2012 MARKS ROOS FISCAL STATUS REPORT

<u>Date</u>	Amount(s)	Issuing Entity, County, Type of Debt, Purpose	Rating(s) <u>Enhancmt</u>	Type of	f <u>Role Participant</u>	Maturity Date/ <u>Type</u>	<u>Interest</u>
01-24-2003	\$9,664,999	Irvine Orange CDIAC Number: 2002-2032 Special assessment bond Multiple Capital Improvements, Public Works ReAD No 03-1 Refunding	NR	Neg	(BC) Rutan & Tucker LLP (FA) Fieldman Rolapp (PU) Irvine Pub Facilities (TR) JP Morgan Chase & Co	09-02-24 Serial	TIC: NIC:4.592

LOCAL OBLIGOR INFORMATION

A. FUND B	ALANCES			A41 1 4	B. DELINQUENCY	C. TEETER PLAN	
					Authority		
	Principal Amt	Minimum Bond	Capitalized	Bond Reserve	Reserve		
<u>Year</u>	Outstanding	Reserve	Interest	Fund	Fund (%)	Rate(%)	Teeter Plan Participant
11/12	\$7,021,000	\$317,865	\$0	\$317,867		0.16	N

<u>Issuing Authority</u>	CDIAC Nbr	Principal Amt
Irvine Public Facilities and Infrastructure Authority	2002-2031	\$91,175,000,00

2012 MARKS ROOS FISCAL STATUS REPORT

<u>Date</u>	Amount(s)	Issuing Entity, County, Type of Debt, Purpose	Rating(s) <u>Enhancmt</u>	Type o <u>Sale</u>	f <u>Role Participant</u>	Maturity Date/ <u>Type</u>	<u>Interest</u>
01-24-200	33 \$81,518,590	Irvine Orange CDIAC Number: 2002-2033 Special assessment bond Multiple Capital Improvements, Public Works ReAD No 03-2 Refunding	NR	Neg	(BC) Rutan & Tucker LLP (FA) Fieldman Rolapp (PU) Irvine Pub Facilities (TR) JP Morgan Chase & Co	09-02-26 Serial	TIC: NIC:4.592

LOCAL OBLIGOR INFORMATION

A. FUND BAI	LANCES				Authority	B. DELINQUENCY	C. TEETER PLAN
*7	Principal Amt	Minimum Bond	Capitalized	Bond Reserve	Reserve	D (0)	
<u>Year</u>	<u>Outstanding</u>	Reserve	<u>Interest</u>	<u>Fund</u>	Fund (%)	Rate(%)	Teeter Plan Participant
11/12	\$52,438,500	\$2,228,287	\$0	\$2,229,359		0.14	Y

Issuing Authority	CDIAC Nbr	Principal Amt
Irvine Public Facilities and Infrastructure Authority	2002-2031	\$91,175,000.00

2012 MARKS ROOS FISCAL STATUS REPORT

<u>Date</u>	Amount(s)	Issuing Entity, County, Type of Debt, Purpose	Rating(s) <u>Enhancmt</u>	Type of <u>Sale</u>	Role Participant	Maturity Date/ <u>Type</u>	<u>Interest</u>
11-10-2005	\$103,475,000	Irvine Unified School District Financing Authority Orange CDIAC Number: 2005-1849 Revenue bond K-12 School Facility CFD No 01-1	S:AAA/BBB M:Aaa/Baa1 Ins	Neg	(BC) Orrick Herrington (FA) Fieldman Rolapp (EN) Ambac (TR) The Bank of NY Trust Co (UW) Banc of America Sec	09-01-38 Comb	TIC: NIC:4.916

YEARLY FISCAL STATUS REPORT INFORMATION

A. FUND BALANCES	B. ISSUANCE FEE
A. FUND BALANCES	B. ISSUANCE FE

	Principal Amt	Minimum Bond	Capitalized	Bond Reserve	
<u>Year</u>	Outstanding	Reserve	<u>Interest</u>	<u>Fund</u>	Issuance Cost
11/12	\$100,315,000	\$0	\$0	\$0	\$0

D. INVESTMENT CONTRACT (Current Year Only) E. PROFESSIONAL SERVICE FEE (Current Year Only) C. TEETER PLAN

Service Maturity Commission Interest Type of Service **Teeter Plan Participant Amount Date Amount** Earn NR

F. LOCAL OBLIGORS

			Purcnase or	Loan Amount		Current Year	Dennquency		
Type	<u>Issuer</u>	Date of Loan	Loan Amount	Outstanding	CDIAC Nbr	Admin Fees	Rate	Reported	Tax Type
Purchase	Irvine Unified School District CFD No 01-1		\$103,475,000.00		2005-1850	\$0.00			
		Total	\$103,475,000.00	\$0.00					

NR

2012 MARKS ROOS FISCAL STATUS REPORT

<u>Date</u>	Amount(s)	Issuing Entity, County, Type of Debt, Purpose	Rating(s) Enhancmt	Type of <u>Sale</u>	Role Participant	Maturity Date/ <u>Type</u>	<u>Interest</u>
11-10-2005	\$103,475,000	Irvine Unified School District CFD No 01-1 Orange CDIAC Number: 2005-1850 Limited tax obligation bond K-12 School Facility S Irvine Communities Refunding	NR	Neg	(BC) Orrick Herrington (FA) Fieldman Rolapp (PU) Irvine USD FA (TR) The Bank of NY Trust Co	09-01-38 Comb	TIC: NIC:4.916

LOCAL OBLIGOR INFORMATION

A. FUND BAI	LANCES				Authority	B. DELINQUENCY	C. TEETER PLAN
	Principal Amt	Minimum Bond	Capitalized	Bond Reserve	Reserve		
<u>Year</u>	Outstanding	Reserve	<u>Interest</u>	Fund	Fund (%)	Rate(%)	Teeter Plan Participant
11/12	\$100,315,000	\$8,649,846	\$0	\$8,649,846		1.37	Y

Issuing Authority	CDIAC Nbr	Principal Amt
Irvine Unified School District Financing Authority	2005-1849	\$103,475,000.00



<u>Date</u>	Amount(s)	Issuing Entity, County, Type of Debt, Purpose	Rating(s) Enhancmt	Type of <u>Sale</u>	Role Participant	Maturity Date/ <u>Type</u>	<u>Interest</u>
04-20-2006	\$82,860,000	Irvine Unified School District Financing Authority Orange CDIAC Number: 2006-0328 Revenue bond Multiple Capital Improvements, Public Works Group II Northwood & Woodbury	NR	Neg	(BC) Orrick Herrington (FA) Fieldman Rolapp (TR) The Bank of NY Trust Co (UW) Banc of America Sec	09-01-36 Comb	TIC: NIC:5.147

YEARLY FISCAL STATUS REPORT INFORMATION

A. FUND BALANCES

B. ISSUANCE FEE

YearOutstanding
11/12Reserve
\$76,230,000Interest
\$0Fund
\$0Issuance Cost
\$0

NR

C. TEETER PLAN D. INVESTMENT CONTRACT (Current Year Only) E. PROFESSIONAL SERVICE FEE (Current Year Only)

MaturityCommissionInterestService<u>Date</u><u>Amount</u><u>Earn</u><u>Type of Service</u><u>Amount</u>

NR

Y

F. LOCAL OBLIGORS

Teeter Plan Participant

			Purchase or	Loan Amount		Current Year	Delin	quency	
Type	<u>Issuer</u>	Date of Loan	Loan Amount	Outstanding	CDIAC Nbr	Admin Fees	Rate	Reported	Tax Type
Purcl	nase Irvine Unified School District CFD No 04-1		\$9,000,000.00		2006-0249	\$0.00			
Purcl	nase Irvine Unified School District CFD No 04-2		\$38,000,000.00		2006-0329	\$0.00			
Purcl	nase Irvine Unified School District CFD No 04-2		\$23,935,000.00		2006-0330	\$0.00			
		Total	\$70,935,000.00	\$0.00					



<u>Date</u>	Amount(s)	Issuing Entity, County, Type of Debt, Purpose	Rating(s) <u>Enhancmt</u>	Type of <u>Sale</u>	Role Participant	Maturity Date/ <u>Type</u>	<u>Interest</u>
04-20-2006	\$9,000,000	Irvine Unified School District CFD No 04-1 Orange CDIAC Number: 2006-0249 Limited tax obligation bond Multiple Capital Improvements, Public Works Northwood Master Planned Community	NR	Neg	(BC) Orrick Herrington (FA) Fieldman Rolapp (PU) Irvine USD FA (TR) The Bank of NY Trust Co	09-01-36 Comb	TIC: NIC:5.147

LOCAL OBLIGOR INFORMATION

A. FUND BALANCES		B. DELINOUENCY	C. TEETER PLAN
	Authority		

	Principal Amt	Minimum Bond	Capitalized	Bond Reserve	Kesei ve		
<u>Year</u>	Outstanding	Reserve	Interest	Fund	Fund (%)	Rate(%)	Teeter Plan Participant
11/12	\$8,815,000	\$790,672	\$0	\$790,701		1.18	Y

Issuing Authority	CDIAC Nbr	Principal Amt
Irvine Unified School District Financing Authority	2006-0328	\$82,860,000.00



<u>Date</u>	Amount(s)	Issuing Entity, <u>County, Type of Debt, Purpose</u>	Rating(s) Enhancmt	Type of <u>Sale</u>	Role Participant	Maturity Date/ <u>Type</u>	<u>Interest</u>
04-20-2006	\$38,000,000	Irvine Unified School District CFD No 04-2 Orange CDIAC Number: 2006-0329 Limited tax obligation bond Multiple Capital Improvements, Public Works Woodbury IA A Master Planned Community	NR	Neg	(BC) Orrick Herrington (FA) Fieldman Rolapp (PU) Irvine USD FA (TR) The Bank of NY Trust Co	09-01-36 Comb	TIC: NIC:5.147

LOCAL OBLIGOR INFORMATION

A. FUND BALANCES		B. DELINOUENCY	C. TEETER PLAN
	Authority		

	Principal Amt	Minimum Bond	Capitalized	Bond Reserve	Reserve		
Year	Outstanding	Reserve	Interest	Fund	Fund (%)	Rate(%)	Teeter Plan Participant
11/12	\$35,950,838	\$4,341,640	\$0	\$4,341,784		1.09	Υ

<u>Issuing Authority</u>	CDIAC Nbr	Principal Amt
Irvine Unified School District Financing Authority	2006-0328	\$82,860,000.00



<u>Date</u>	Amount(s)	Issuing Entity, <u>County, Type of Debt, Purpose</u>	Rating(s) <u>Enhancmt</u>	Type of <u>Sale</u>	Role Participant	Maturity Date/ <u>Type</u>	<u>Interest</u>
04-20-2006	\$23,935,000	Irvine Unified School District CFD No 04-2 Orange CDIAC Number: 2006-0330 Limited tax obligation bond Multiple Capital Improvements, Public Works Woodbury IA B Master Planned Community	NR	Neg	(BC) Orrick Herrington (FA) Fieldman Rolapp (PU) Irvine USD FA (TR) The Bank of NY Trust Co	09-01-36 Comb	TIC: NIC:5.147

LOCAL OBLIGOR INFORMATION

A. FUND BALANCES		B. DELINQUENCY	C. TEETER PLAN
	Authority		

	Principal Amt	Minimum Bond	Capitalized	Bond Reserve	Reserve		
<u>Year</u>	Outstanding	Reserve	<u>Interest</u>	Fund	Fund (%)	Rate(%)	Teeter Plan Participant
11/12	\$21,785,000	\$2,012,910	\$0	\$2,012,977		0	Y

<u>Issuing Authority</u>	CDIAC Nbr	Principal Amt
Irvine Unified School District Financing Authority	2006-0328	\$82,860,000.00

2012 MARKS ROOS FISCAL STATUS REPORT

Disclosure

\$872

<u>Date</u>	Amount(s)	Issuing Entity, County, Type of Debt, Purpose	Rating(s) Enhancmt	Type of <u>Sale</u>	Role Participant	Maturity Date/ <u>Type</u>	<u>Interest</u>
07-20-1999	\$4,990,000	Mission Viejo Community Development Finance Authority Orange CDIAC Number: 1999-1333 Revenue bond Multiple Capital Improvements, Public Works La Paz Channel CFD No 92-1	NR	Neg	(BC) Quint & Thimmig (FA) KNN (TR) US Trust Co of CA (UW) Fidelity Capital Markets	08-01-17 Serial	TIC: NIC:5.393

YEARLY FISCAL STATUS REPORT INFORMATION

A. FUND BALANCES	B. ISSUANCE FEE
------------------	-----------------

	Principal Amt	Minimum Bond	Capitalized	Bond Reserve				
<u>Year</u>	Outstanding	Reserve	<u>Interest</u>	<u>Fund</u>	<u>Issuance Cost</u>			
11/12	\$0	\$0	\$0	\$0	\$0			
C. TEETER PLAN		D. INVESTMENT CONTRACT (Current Year Only)			E. PROFESSIONAL SERVICE FEE (Current Year Only)			
		Maturity	Commission	Interest		Service		
Teeter Plan P	articipant	<u>Date</u>	Amount	<u>Earn</u>	Type of Service	<u>Amount</u>		
N			NR	NR	Trustee	\$2,800		
					Tax Consultant	\$2,265		

			Purchase or	Loan Amount		Current Year	rrent Year Delinquency		
Type	Issuer	Date of Loan	Loan Amount	Outstanding	CDIAC Nbr	Admin Fees	Rate	Reported	Tax Type
Purchase	Mission Viejo CFD No 92-1		\$4,601,699.00		1999-1334				
		Total	\$4,601,699.00	\$0.00					

2012 MARKS ROOS FISCAL STATUS REPORT

<u>Date</u>	Amount(s)	Issuing Entity, County, Type of Debt, Purpose	Rating(s) <u>Enhancmt</u>	Type of Sale	f <u>Role Participant</u>	Maturity Date/ <u>Type</u>	<u>Interest</u>
07-20-1999	\$4,601,699	Mission Viejo CFD No 92-1 Orange CDIAC Number: 1999-1334 Limited tax obligation bond Multiple Capital Improvements, Public Works La Paz Channel Federally Taxable Refunding	NR	Neg	(BC) Quint & Thimmig (FA) KNN (PU) Mission Viejo CDFA (TR) US Trust Co of CA	08-01-17 Term	TIC: NIC:6.3

LOCAL OBLIGOR INFORMATION

A. FUND BA	LANCES				Authority	B. DELINQUENCY	C. TEETER PLAN
<u>Year</u> 11/12	Principal Amt Outstanding \$0	Minimum Bond Reserve \$435,530	Capitalized <u>Interest</u> \$0	Bond Reserve Fund \$0	Reserve Fund (%)	Rate(%)	<u>Teeter Plan Participant</u> N

<u>Issuing Authority</u>	CDIAC Nbr	Principal Amt
Mission Viejo Community Development Finance Authority	1999-1333	\$4,990,000.00

2012 MARKS ROOS FISCAL STATUS REPORT

<u>Date</u>	Amount(s)	Issuing Entity, County, Type of Debt, Purpose	Rating(s) <u>Enhancmt</u>	Type of Sale	Role Participant	Maturity Date/ <u>Type</u>	<u>Interest</u>
03-22-2000	\$13,720,000	Orange Unified School District Public Financing Authority Orange CDIAC Number: 1999-1553 Revenue bond K-12 School Facility	S:AAA M:Aaa Ins	Neg	(BC) Stradling Yocca (FA) PMG Financial (EN) FSA (TR) US Bank Corp Trust (UW) Stone & Youngberg	09-01-14 Serial	TIC: 5.367 NIC:

YEARLY FISCAL STATUS REPORT INFORMATION

B. ISSUANCE FEE A. FUND BALANCES

Principal Amt Minimum Bond Capitalized **Bond Reserve** <u>Year</u> 11/12 Outstanding **Issuance Cost** Interest Reserve **Fund** \$3,670,000 \$0 \$0

NR

C. TEETER PLAN D. INVESTMENT CONTRACT (Current Year Only) E. PROFESSIONAL SERVICE FEE (Current Year Only)

> Service Maturity Commission Interest Type of Service **Amount Date** Amount **Earn** NR

F. LOCAL OBLIGORS

Teeter Plan Participant

			Purchase or	Loan Amount		Current Year	Delir	quency	
Type	<u>Issuer</u>	Date of Loan	Loan Amount	Outstanding	CDIAC Nbr	Admin Fees	Rate	Reported	Tax Type
Purchase	Orange Unified School District CFD No		\$4,625,000.00		1999-1552	\$16,194.04			
Purchase	Orange Unified School District CFD No		\$9,095,000.00		1999-1557	\$22,605.39			
		Total	\$13,720,000.00	\$0.00					

2012 MARKS ROOS FISCAL STATUS REPORT

<u>Date</u>	Amount(s)	Issuing Entity, <u>County, Type of Debt, Purpose</u>	Rating(s) <u>Enhancmt</u>	Type of Sale	f <u>Role Participant</u>	Maturity Date/ <u>Type</u>	Interest
03-22-2000	\$4,625,000	Orange Unified School District CFD No 88-1 Orange CDIAC Number: 1999-1552 Limited tax obligation bond K-12 School Facility Santiago Hills Refunding	NR	Neg	(BC) Stradling Yocca (FA) PMG Financial (PU) Orange USD PFA (TR) US Bank Corp Trust	09-01-14 Serial	TIC: 5.368 NIC:

LOCAL OBLIGOR INFORMATION

A. FUND BA	LANCES				Authority	B. DELINQUENCY	C. TEETER PLAN
	Principal Amt	Minimum Bond	Capitalized	Bond Reserve	Reserve		
<u>Year</u>	Outstanding	Reserve	<u>Interest</u>	Fund	Fund (%)	Rate(%)	Teeter Plan Participant
11/12	\$1,310,000	\$458,334	\$0	\$458,455	33.71	1.01	Y

Issuing Authority	CDIAC Nbr	Principal Amt
Orange Unified School District Public Financing Authority	1999-1553	\$13,720,000.00

2012 MARKS ROOS FISCAL STATUS REPORT

<u>Date</u>	Amount(s)	Issuing Entity, County, Type of Debt, Purpose	Rating(s) <u>Enhancmt</u>	Type of <u>Sale</u>	Role Participant	Maturity Date/ <u>Type</u>	Interest
03-22-2000	\$9,095,000	Orange Unified School District CFD No 89-2 Orange CDIAC Number: 1999-1557 Limited tax obligation bond K-12 School Facility Refunding	NR	Neg	(BC) Stradling Yocca (FA) PMG Financial (PU) Orange USD PFA (TR) US Bank Corp Trust	09-01-14 Serial	TIC: 5.364 NIC:
		Refunding					

LOCAL OBLIGOR INFORMATION

A. FUND BALANCES	B. DELINQUENCY	C. TEETER PLAN
------------------	----------------	----------------

	Principal Amt	Minimum Bond	Capitalized	Bond Reserve	Reserve		
<u>Year</u>	Outstanding	Reserve	Interest	Fund	Fund (%)	Rate(%)	Teeter Plan Participant
11/12	\$2,590,000	\$901,225	\$0	\$901,546	66.29	0.92	Y

<u>Issuing Authority</u>	CDIAC Nbr	Principal Amt
Orange Unified School District Public Financing Authority	1999-1553	\$13,720,000.00

2012 MARKS ROOS FISCAL STATUS REPORT

<u>Date</u>	Amount(s)	Issuing Entity, County, Type of Debt, Purpose	Rating(s) Enhancmt	Type of <u>Sale</u>	Role Participant	Maturity Date/ <u>Type</u>	<u>Interest</u>
01-08-1997	\$29,484,918	Saddleback Valley Unified School District Public Financing Authority Orange CDIAC Number: 1996-1505 Revenue bond K-12 School Facility Ser A Sr Lien Refunding	S:AAA M:Aaa Ins	Neg	(BC) Rutan & Tucker LLP (FA) Fieldman Rolapp (EN) FSA (TR) Dai-Ichi Kangyo (UW) Stone & Youngberg	09-01-20 Comb	TIC: 5.923 NIC:

YEARLY FISCAL STATUS REPORT INFORMATION

A. FUND BALANCES	B. ISSUANCE FEE
------------------	-----------------

<u>Year</u> 11/12	Principal Amt Outstanding \$14,184,918	Minimum Bond <u>Reserve</u> \$2,063,944	Capitalized <u>Interest</u> \$0	Bond Reserve <u>Fund</u> \$2,063,944	<u>Issuance Cost</u> \$0
C. TEETER I	PLAN	D. INVESTMENT C	ONTRACT (Current Year	Only)	E. PROFESSIONAL SERVICE FEE (Current Year Only)

Maturity Commission Interest Service
Teeter Plan Participant Date Amount Earn Type of Service Amount

Teeter Plan ParticipantDateAmountEarnType of ServiceAmountYNRNRTrustee\$2,915Arbitrage Calculation\$1,350

F. LOCAL OBLIGORS

				Purchase or	Loan Amount		Current Year	Delin	quency	
-	Type	<u>Issuer</u>	Date of Loan	Loan Amount	Outstanding	CDIAC Nbr	Admin Fees	Rate	Reported	Tax Type
]	Purchase	Saddleback Valley Unified School District		\$15,686,602.00		1996-1503	\$0.00			
]	Purchase	Saddleback Valley Unified School District		\$12,213,718.00		1996-1504	\$0.00			
]	Purchase	Saddleback Valley Unified School District		\$2,365,000.00		1996-1506	\$0.00			
			Total	\$30,265,320.00	\$0.00					

2012 MARKS ROOS FISCAL STATUS REPORT

<u>Date</u>	Amount(s)	Issuing Entity, <u>County, Type of Debt, Purpose</u>	Rating(s) <u>Enhancmt</u>	Type o Sale	f <u>Role Participant</u>	Maturity Date/ <u>Type</u>	<u>Interest</u>
01-08-1997	\$15,686,602	Saddleback Valley Unified School District CFD No 89-2 Orange CDIAC Number: 1996-1503 Limited tax obligation bond K-12 School Facility	NR	Neg	(BC) Rutan & Tucker LLP (FA) Fieldman Rolapp (PU) Saddleback Vy USDPFA (TR) Dai-Ichi Kangyo	09-01-20 Comb	TIC: 6.392 NIC:

LOCAL OBLIGOR INFORMATION

Refunding

A. FUND BALANCES		B. DELINQUENCY	C. TEETER PLAN
	Authority	•	

Reserve **Minimum Bond** Capitalized **Bond Reserve** Principal Amt **Year** Outstanding Reserve Interest **Fund** Fund (%) Rate(%) **Teeter Plan Participant** 11/12 \$0 \$458,372 \$7,771,602 \$458,372 Y 0.39

D. AUTHORITY

Issuing AuthorityCDIAC NbrPrincipal AmtSaddleback Valley Unified School District Public Financing Authority1996-1505\$29,484,918.00

2012 MARKS ROOS FISCAL STATUS REPORT

<u>Date</u>	Amount(s)	Issuing Entity, <u>County, Type of Debt, Purpose</u>	Rating(s) Enhancmt	Type o <u>Sale</u>	f <u>Role Participant</u>	Maturity Date/ <u>Type</u>	<u>Interest</u>
01-08-1997	\$12,213,718	Saddleback Valley Unified School District CFD No 89-3 Orange CDIAC Number: 1996-1504 Limited tax obligation bond K-12 School Facility	NR	Neg	(BC) Rutan & Tucker LLP (FA) Fieldman Rolapp (PU) Saddleback Vy USDPFA (TR) Dai-Ichi Kangyo	09-01-20 Comb	TIC: 6.388 NIC:

LOCAL OBLIGOR INFORMATION

Refunding

A. FUND BALANCES		B. DELINQUENCY	C. TEETER PLAN
	Authority	•	

	Principal Amt	Minimum Bond	Capitalized	Bond Reserve	Reserve		
<u>Year</u>	Outstanding	Reserve	<u>Interest</u>	Fund	Fund (%)	Rate(%)	Teeter Plan Participant
11/12	\$6,048,718	\$357,006	\$0	\$357,006		0.2	N

<u>Issuing Authority</u>	CDIAC Nbr	Principal Amt
Saddleback Valley Unified School District Public Financing Authority	1996-1505	\$29,484,918.00

2012 MARKS ROOS FISCAL STATUS REPORT

<u>Date</u>	Amount(s)	Issuing Entity, County, Type of Debt, Purpose	Rating(s) <u>Enhancmt</u>	Type of <u>Sale</u>	Role Participant	Maturity Date/ <u>Type</u>	<u>Interest</u>
01-08-1997	\$2,365,000	Saddleback Valley Unified School District CFD No 88-1 Orange CDIAC Number: 1996-1506 Limited tax obligation bond K-12 School Facility	NR	Neg	(BC) Rutan & Tucker LLP (FA) Fieldman Rolapp (PU) Saddleback Vy USDPFA (TR) Dai-Ichi Kangyo	09-01-20 Comb	TIC: 6.601 NIC:

LOCAL OBLIGOR INFORMATION

A. FUND BALANCES		B. DELINQUENCY	C. TEETER PLAN
	Authority		

	Principal Amt	Minimum Bond	Capitalized	Bond Reserve	Reserve		
<u>Year</u>	Outstanding	Reserve	Interest	Fund	Fund (%)	Rate(%)	Teeter Plan Participant
11/12	\$1,610,000	\$69,170	\$0	\$69,170		0.24	Y

D. AUTHORITY

Issuing AuthorityCDIAC NbrPrincipal AmtSaddleback Valley Unified School District Public Financing Authority1996-1505\$29,484,918.00



<u>Date</u>	Amount(s)	Issuing Entity, County, Type of Debt, Purpose	Rating(s) Enhancmt	Type o <u>Sale</u>	f <u>Role Participant</u>	Maturity Date/ <u>Type</u>	<u>Interest</u>
12-02-1998	\$13,705,000	Saddleback Valley Unified School District Public Financing Authority Orange CDIAC Number: 1998-1634 Revenue bond K-12 School Facility SVUnSD CFD Nos 88-1, 89-2, 89-3, 89-4	S:AAA M:Aaa Ins	Neg	(BC) Rutan & Tucker LLP (FA) Fieldman Rolapp (EN) FSA (TR) Dai-Ichi Kangyo (UW) Stone & Youngberg	09-01-20 Comb	TIC: 5.313 NIC:

YEARLY FISCAL STATUS REPORT INFORMATION

A. FUND BALANCES

B. ISSUANCE FEE

 Year
 Outstanding
 Reserve
 Interest
 Fund
 Issuance Cost

 11/12
 \$8,395,000
 \$959,350
 \$0
 \$959,350
 \$0

C. TEETER PLAN D. INVESTMENT CONTRACT (Current Year Only) E. PROFESSIONAL SERVICE FEE (Current Year Only)

Service Commission Maturity Interest **Teeter Plan Participant Type of Service Amount Date Amount Earn** NR NR Trustee \$2,915 Arbitrage Calculation \$1,350

F. LOCAL OBLIGORS

			Purchase or	Loan Amount		Current Year	Delin	quency	
Type	Issuer	Date of Loan	Loan Amount	Outstanding	CDIAC Nbr	Admin Fees	Rate	Reported	Tax Type
Purchase	Saddleback Valley Unified School District		\$8,635,000.00		1998-1630	\$0.00			
Purchase	Saddleback Valley Unified School District		\$3,208,398.00		1998-1631	\$0.00			
Purchase	Saddleback Valley Unified School District		\$891,282.00		1998-1632	\$0.00			
Purchase	Saddleback Valley Unified School District		\$970,000.00		1998-1633	\$0.00			
		Total	\$13,704,680.00	\$0.00					



<u>Date</u>	Amount(s)	Issuing Entity, County, Type of Debt, Purpose	Rating(s) Enhancmt	Type of <u>Sale</u>	f <u>Role Participant</u>	Maturity Date/ <u>Type</u>	<u>Interest</u>
12-02-1998	\$8,635,000	Saddleback Valley Unified School District CFD No 88-1 Orange CDIAC Number: 1998-1630 Limited tax obligation bond	S:AAA M:Aaa	Neg	(BC) Rutan & Tucker LLP (FA) Fieldman Rolapp (EN) FSA	09-01-20 Comb	TIC: 5.91 NIC:
		K-12 School Facility Town Center	Ins		(TR) Dai-Ichi Kangyo (UW) Saddleback Vy USDPFA		

LOCAL OBLIGOR INFORMATION

A. FUND BALANCES		B. DELINQUENCY	C. TEETER PLAN
	Authority		

	Principal Amt	Minimum Bond	Capitalized	Bond Reserve	Reserve		
<u>Year</u>	Outstanding	Reserve	Interest	Fund	Fund (%)	Rate(%)	Teeter Plan Participant
11/12	\$5,725,000	\$216,134	\$0	\$216,134		0.24	Y

Issuing Authority	CDIAC Nbr	Principal Amt
Saddleback Valley Unified School District Public Financing Authority	1998-1634	\$13,705,000.00



<u>Date</u>	Amount(s)	Issuing Entity, <u>County, Type of Debt, Purpose</u>	Rating(s) <u>Enhancmt</u>	Type of <u>Sale</u>	f <u>Role Participant</u>	Maturity Date/ <u>Type</u>	<u>Interest</u>
12-02-1998	\$3,208,398	Saddleback Valley Unified School District CFD No 89-2 Orange CDIAC Number: 1998-1631 Limited tax obligation bond K-12 School Facility Rancho Trabuco So	S:AAA M:Aaa Ins	Neg	(BC) Rutan & Tucker LLP (FA) Fieldman Rolapp (EN) FSA (TR) Dai-Ichi Kangyo (UW) Saddleback Vy USDPFA	09-01-20 Comb	TIC: 5.9 NIC:

LOCAL OBLIGOR INFORMATION

A. FUND BALANCES		B. DELINQUENCY	C. TEETER PLAN
	Authority	•	

	Principal Amt	Minimum Bond	Capitalized	Bond Reserve	Reserve		
<u>Year</u>	Outstanding	Reserve	<u>Interest</u>	Fund	Fund (%)	Rate(%)	Teeter Plan Participant
11/12	\$2,045,000	\$80,306	\$0	\$80,306		0.39	Y

Issuing Authority	CDIAC Nbr	Principal Amt
Saddleback Valley Unified School District Public Financing Authority	1998-1634	\$13,705,000.00



<u>Date</u>	Amount(s)	Issuing Entity, County, Type of Debt, Purpose	Rating(s) <u>Enhancmt</u>	Type o <u>Sale</u>	of Role Participant	Maturity Date/ <u>Type</u>	<u>Interest</u>
12-02-1998	\$891,282	Saddleback Valley Unified School District CFD No 89-3 Orange CDIAC Number: 1998-1632 Limited tax obligation bond K-12 School Facility	S:AAA M:Aaa Ins	Neg	(BC) Rutan & Tucker LLP (FA) Fieldman Rolapp (EN) FSA (TR) Dai-Ichi Kangyo (UW) Saddleback Vy USDPFA	09-01-20 Comb	TIC: 5.915 NIC:
		Rancho Trabuco No			, ,		

LOCAL OBLIGOR INFORMATION

A. FUND BALANCES		B. DELINQUENCY	C. TEETER PLAN
	Authority	•	

	Principal Amt	Minimum Bond	Capitalized	Bond Reserve	Reserve		
<u>Year</u>	Outstanding	Reserve	Interest	Fund	Fund (%)	Rate(%)	Teeter Plan Participant
11/12	\$565,000	\$22,309	\$0	\$22,309		0.2	Υ

Issuing Authority	CDIAC Nbr	Principal Amt
Saddleback Valley Unified School District Public Financing Authority	1998-1634	\$13,705,000.00



<u>Date</u>	Amount(s)	Issuing Entity, County, Type of Debt, Purpose	Rating(s) Enhancmt	Type o <u>Sale</u>	of Role Participant	Maturity Date/ <u>Type</u>	<u>Interest</u>
12-02-1998	\$970,000	Saddleback Valley Unified School District CFD No 89-4 Orange CDIAC Number: 1998-1633 Limited tax obligation bond	S:AAA M:Aaa	Neg	(BC) Rutan & Tucker LLP (FA) Fieldman Rolapp (EN) FSA (TR) Dai-Ichi Kangyo	09-01-20 Comb	TIC: 5.88 NIC:
		K-12 School Facility Dove Canyon	Ins		(UW) Saddleback Vy USDPFA		

LOCAL OBLIGOR INFORMATION

A. FUND BALANCES		B. DELINQUENCY	C. TEETER PLAN
	Authority	•	

	Principal Amt	Minimum Bond	Capitalized	Bond Reserve	Reserve		
<u>Year</u>	Outstanding	Reserve	Interest	Fund	Fund (%)	Rate(%)	Teeter Plan Participant
11/12	\$635,000	\$24,279	\$0	\$24,279		0.29	Y

Issuing Authority	CDIAC Nbr	Principal Amt
Saddleback Valley Unified School District Public Financing Authority	1998-1634	\$13,705,000.00

2012 MARKS ROOS FISCAL STATUS REPORT

<u>Date</u>	Amount(s)	Issuing Entity, County, Type of Debt, Purpose	Rating(s) Enhancmt	Type of <u>Sale</u>	Role Participant	Maturity Date/ <u>Type</u>	<u>Interest</u>
06-26-2007	\$14,235,000	San Clemente Public Financing Authority Orange CDIAC Number: 2007-0684 Revenue bond Multiple Capital Improvements, Public Works ReAD No 98-1	S:AAA Ins	Neg	(BC) Rutan & Tucker LLP (FA) Fieldman Rolapp (EN) FSA (TR) The Bank of NY Trust Co (UW) UBS Securities	09-02-28 Comb	TIC: NIC:4.767

YEARLY FISCAL STATUS REPORT INFORMATION

A. FUND BALANCES	B. ISSUANCE FEE
A. FUND BALANCES	B. ISSUANCE FEE

NR

			Maturity	Commission	Interest	Service
C. TEETER PLAN		LAN	D. INVESTMENT CO	ONTRACT (Current Year C	Only)	E. PROFESSIONAL SERVICE FEE (Current Year Only)
	11/12	\$12,680,000	\$1,099,885	\$0	\$1,547,499	\$0
	<u>Year</u>	Outstanding	Reserve	<u>Interest</u>	Fund	<u>Issuance Cost</u>
		Principal Amt	Minimum Bond	Capitalized	Bond Reserve	

MaturityCommissionInterestServiceTeeter Plan ParticipantDateAmountEarnType of ServiceAmount

N

F. LOCAL OBLIGORS

			Purchase or	Loan Amount		Current Year	Delin	quency	
Type	<u>Issuer</u>	Date of Loan	Loan Amount	Outstanding	CDIAC Nbr	Admin Fees	Rate	Reported	Tax Type
Purchase	San Clemente		\$14,235,000.00		2007-0685	\$22,182.20			
		Total	\$14,235,000.00	\$0.00					

NR

2012 MARKS ROOS FISCAL STATUS REPORT

<u>Date</u>	Amount(s)	Issuing Entity, County, Type of Debt, Purpose	Rating(s) <u>Enhancmt</u>	Type o <u>Sale</u>	f <u>Role Participant</u>	Maturity Date/ <u>Type</u>	<u>Interest</u>
06-26-20	07 \$14,235,000	San Clemente Orange CDIAC Number: 2007-0685 Special assessment bond Multiple Capital Improvements, Public Works ReAD No 98-1 Refunding	NR	Neg	(BC) Rutan & Tucker LLP (FA) Fieldman Rolapp (TR) The Bank of NY Trust Co (UW) San Clemente PFA	09-02-28 Comb	TIC: NIC:4.767

LOCAL OBLIGOR INFORMATION

A. FUND BALANCES				B. DELINQUENCY	C. TEETER PLAN
			Authority		
	 	~	 Doggamero		

	Principai Amt	Minimum Bona	Capitalized	Bona Keserve	ICSCI VC		
<u>Year</u>	Outstanding	Reserve	<u>Interest</u>	Fund	Fund (%)	Rate(%)	Teeter Plan Participant
11/12	\$13,015,000	\$0	\$0	\$0		0.73	N

Issuing Authority	CDIAC Nbr	Principal Amt
San Clemente Public Financing Authority	2007-0684	\$14,235,000.00



Issuance Cost

<u>Date</u>	Amount(s)	Issuing Entity, County, Type of Debt, Purpose	Rating(s) <u>Enhancmt</u>	Type o Sale	f <u>Role Participant</u>	Maturity Date/ <u>Type</u>	<u>Interest</u>
03-13-2003	\$18,225,000	Santa Margarita/Dana Point Authority Orange	S:AAA	Neg	(BC) Stradling Yocca (FA) RBC Dain Rauscher	08-01-32 Comb	TIC: 4.605 NIC:
		CDIAC Number: 2002-1724	F:AAA		(EN) MBIA Corp		ruc.
		Revenue bond			(TR) BNY Mellon Capital		
		Water Supply, Storage, Distribution Santa Margarita Water Dist ID Nos 2, 2A & 4B	Ins		(UW) UBS PaineWebber		

YEARLY FISCAL STATUS REPORT INFORMATION

A. FUND BALANCES

B. ISSUANCE FEE

NR

YearOutstanding
\$13,640,000Reserve
\$0Interest
\$0Fund
\$0\$0\$0\$0

C. TEETER PLAN D. INVESTMENT CONTRACT (Current Year Only) E. PROFESSIONAL SERVICE FEE (Current Year Only)

MaturityCommissionInterestService<u>Date</u><u>Amount</u><u>Earn</u><u>Type of Service</u><u>Amount</u>

NR

N

F. LOCAL OBLIGORS

Teeter Plan Participant

			Purchase or	Loan Amount		Current Year	Delin	quency	
Type	<u>Issuer</u>	Date of Loan	Loan Amount	Outstanding	CDIAC Nbr	Admin Fees	Rate	Reported	Tax Type
Purchase	Santa Margarita Water District		\$1,785,000.00		2002-1738	\$0.00			
Purchase	Santa Margarita Water District		\$1,995,000.00		2002-1739	\$0.00			
Purchase	Santa Margarita Water District		\$14,445,000.00		2002-1740	\$0.00			
		Total	\$18,225,000.00	\$0.00					

2012 MARKS ROOS FISCAL STATUS REPORT

<u>Date</u>	Amount(s)	Issuing Entity, County, Type of Debt, Purpose	Rating(s) Enhancmt	Type of <u>Sale</u>	Role Participant	Maturity Date/ <u>Type</u>	<u>Interest</u>
03-13-2003	\$1,785,000	Santa Margarita Water District Orange CDIAC Number: 2002-1738 General obligation bond Water Supply, Storage, Distribution ID No 2 Series A	NR	Neg	(BC) Stradling Yocca (FA) RBC Dain Rauscher (TR) BNY Mellon Capital (UW) Sta Mgta / Dana Pt Auth	08-01-17 Serial	TIC: 3.763 NIC:

LOCAL OBLIGOR INFORMATION

A. FUND BALANCES				B. DELINOUENCY	C. TEETER PLAN
			Authority		
			D.		

	Principal Amt	Minimum Bona	Capitalized	Bona Reserve	Reserve		
<u>Year</u>	Outstanding	Reserve	<u>Interest</u>	Fund	Fund (%)	Rate(%)	Teeter Plan Participant
11/12	\$850,000	\$0	\$0	\$0		2.3	N

D. AUTHORITY

Issuing AuthorityCDIAC NbrPrincipal AmtSanta Margarita/Dana Point Authority2002-1724\$18,225,000.00

2012 MARKS ROOS FISCAL STATUS REPORT

<u>Date</u>	Amount(s)	Issuing Entity, County, Type of Debt, Purpose	Rating(s) <u>Enhancmt</u>	Type of Sale	Role Participant	Maturity Date/ <u>Type</u>	<u>Interest</u>
03-13-2003	\$1,995,000	Santa Margarita Water District Orange CDIAC Number: 2002-1739 General obligation bond Water Supply, Storage, Distribution ID No 2A Series A	NR	Neg	(BC) Stradling Yocca (FA) RBC Dain Rauscher (TR) BNY Mellon Capital (UW) Sta Mgta / Dana Pt Auth	08-01-17 Serial	TIC: 3.767 NIC:

LOCAL OBLIGOR INFORMATION

A. FUND BALANCES		B. DELINQUENCY	C. TEETER PLAN
	Authority		

	Principal Amt	Minimum Bond	Capitalized	Bond Reserve	Reserve		
<u>Year</u>	Outstanding	Reserve	<u>Interest</u>	Fund	Fund (%)	Rate(%)	Teeter Plan Participant
11/12	\$955,000	\$0	\$0	\$0		2.2	N

D. AUTHORITY

Issuing AuthorityCDIAC NbrPrincipal AmtSanta Margarita/Dana Point Authority2002-1724\$18,225,000.00

2012 MARKS ROOS FISCAL STATUS REPORT

<u>Date</u>	Amount(s)	Issuing Entity, County, Type of Debt, Purpose	Rating(s) Enhancmt	Type of <u>Sale</u>	f <u>Role Participant</u>	Maturity Date/ <u>Type</u>	Interest
03-13-2003	\$14,445,000	Santa Margarita Water District Orange CDIAC Number: 2002-1740 General obligation bond Water Supply, Storage, Distribution ID No 4B Series A	NR	Neg	(BC) Stradling Yocca (FA) RBC Dain Rauscher (TR) BNY Mellon Capital (UW) Sta Mgta / Dana Pt Auth	08-01-32 Serial	TIC: 4.732 NIC:

LOCAL OBLIGOR INFORMATION

A. FUND BALA	NCES								B. DELINOUENCY	C. TEETER PLAN
								Authority		
-		 		~ •		-		Dogonyo		

	Principal Amt	Minimum Bond	Capitalized	Bond Reserve	Reserve		
Year	Outstanding	Reserve	Interest	Fund	Fund (%)	Rate(%)	Teeter Plan Participant
11/12	\$11,835,000	\$0	\$0	\$0		0.8	N

D. AUTHORITY

Issuing AuthorityCDIAC NbrPrincipal AmtSanta Margarita/Dana Point Authority2002-1724\$18,225,000.00

2012 MARKS ROOS FISCAL STATUS REPORT

Issuance Cost

<u>Date</u>	Amount(s)	Issuing Entity, County, Type of Debt, Purpose	Rating(s) <u>Enhancmt</u>	Type of <u>Sale</u>	Role Participant	Maturity Date/ <u>Type</u>	<u>Interest</u>
03-11-2004	\$62,770,000	Santa Margarita/Dana Point Authority Orange	S:AAA/AA-	Neg	(BC) Stradling Yocca (FA) Fieldman Rolapp	08-01-20 Serial	TIC: 4.212 NIC:
		CDIAC Number: 2004-0053	F:AAA/AA		(EN) Ambac		
		Revenue bond			(TR) BNY Mellon Capital		
		Multiple Capital Improvements, Public Works ID Nos 3, 3A, 4 & 4A	Ins		(UW) UBS Financial Services		

YEARLY FISCAL STATUS REPORT INFORMATION

A. FUND BALANCES

B. ISSUANCE FEE

NR

YearOutstanding
\$1/12Reserve
\$62,770,000Interest
\$0Fund
\$0\$0\$0\$0

C. TEETER PLAN D. INVESTMENT CONTRACT (Current Year Only) E. PROFESSIONAL SERVICE FEE (Current Year Only)

MaturityCommissionInterestServiceDateAmountEarnType of ServiceAmount

NR

N

F. LOCAL OBLIGORS

Teeter Plan Participant

			Purchase or	Loan Amount		Current Year	Delin	quency	
Type	<u>Issuer</u>	Date of Loan	Loan Amount	Outstanding	CDIAC Nbr	Admin Fees	Rate	Reported	Tax Type
Purchase	Santa Margarita Water District		\$1,920,000.00		2004-0054	\$0.00			
Purchase	Santa Margarita Water District		\$7,755,000.00		2004-0055	\$0.00			
Purchase	Santa Margarita Water District		\$36,740,000.00		2004-0056	\$0.00			
Purchase	Santa Margarita Water District		\$16,355,000.00		2004-0057	\$0.00			
		Total	\$62,770,000.00	\$0.00					

2012 MARKS ROOS FISCAL STATUS REPORT

<u>Date</u>	Amount(s)	Issuing Entity, County, Type of Debt, Purpose	Rating(s) Enhancmt	Type of Sale	Role Participant	Maturity Date/ <u>Type</u>	<u>Interest</u>
03-11-2004	\$1,920,000	Santa Margarita Water District Orange CDIAC Number: 2004-0054 General obligation bond Multiple Capital Improvements, Public Works ID No 3 Refunding	NR	Neg	(BC) Stradling Yocca (FA) Fieldman Rolapp (TR) BNY Mellon Capital (UW) Sta Mgta / Dana Pt Auth	08-01-20 Serial	TIC: 4.022 NIC:

LOCAL OBLIGOR INFORMATION

A. FUND BALANCES						B. DELINQUENCY	C. TEETER PLAN
	Principal Amt	Minimum Bond	Capitalized	Bond Reserve	Authority Reserve		
Year	Outstanding	Reserve	Interest	Fund	Fund (%)	Rate(%)	Teeter Plan Participant
11/12	\$1,920,000	\$0	\$0	\$0		1.3	N

Issuing Authority	CDIAC Nbr	Principal Amt
Santa Margarita/Dana Point Authority	2004-0053	\$62,770,000.00

2012 MARKS ROOS FISCAL STATUS REPORT

<u>Date</u>	Amount(s)	Issuing Entity, County, Type of Debt, Purpose	Rating(s) Enhancmt	Type of Sale	Role Participant	Maturity Date/ <u>Type</u>	<u>Interest</u>
03-11-2004	\$7,755,000	Santa Margarita Water District Orange CDIAC Number: 2004-0055 General obligation bond Multiple Capital Improvements, Public Works ID No 3A Refunding	NR	Neg	(BC) Stradling Yocca (FA) Fieldman Rolapp (TR) BNY Mellon Capital (UW) Sta Mgta / Dana Pt Auth	08-01-20 Serial	TIC: 4.023 NIC:

LOCAL OBLIGOR INFORMATION

A. FUND BALANCES						B. DELINQUENCY	C. TEETER PLAN
	Principal Amt	Minimum Bond	Capitalized	Bond Reserve	Authority Reserve		
<u>Year</u>	Outstanding	Reserve	Interest	Fund	Fund (%)	Rate(%)	Teeter Plan Participant
11/12	\$7,755,000	\$0	\$0	\$0		1.3	N

<u>Issuing Authority</u>	CDIAC Nbr	Principal Amt
Santa Margarita/Dana Point Authority	2004-0053	\$62,770,000.00

2012 MARKS ROOS FISCAL STATUS REPORT

<u>Date</u>	Amount(s)	Issuing Entity, County, Type of Debt, Purpose	Rating(s) Enhancmt	Type of <u>Sale</u>	Role Participant	Maturity Date/ <u>Type</u>	<u>Interest</u>
03-11-2004	\$36,740,000	Santa Margarita Water District Orange CDIAC Number: 2004-0056 General obligation bond Multiple Capital Improvements, Public Works ID No 4 Refunding	NR	Neg	(BC) Stradling Yocca (FA) Fieldman Rolapp (TR) BNY Mellon Capital (UW) Sta Mgta / Dana Pt Auth	08-01-20 Serial	TIC: 4.022 NIC:

LOCAL OBLIGOR INFORMATION

A. FUND BALANCES		B. DELINQUENCY	C. TEETER PLAN
	Authority	•	

	Principal Amt	Minimum Bond	Capitalized	Bond Reserve	Reserve		
<u>Year</u>	Outstanding	Reserve	<u>Interest</u>	Fund	Fund (%)	Rate(%)	Teeter Plan Participant
11/12	\$36,740,000	\$0	\$0	\$0		1.6	N

Issuing Authority	CDIAC Nbr	Principal Amt
Santa Margarita/Dana Point Authority	2004-0053	\$62,770,000.00

2012 MARKS ROOS FISCAL STATUS REPORT

<u>Date</u>	Amount(s)	Issuing Entity, County, Type of Debt, Purpose	Rating(s) <u>Enhanemt</u>	Type of <u>Sale</u>	Role Participant	Maturity Date/ <u>Type</u>	<u>Interest</u>
03-11-2004	\$16,355,000	Santa Margarita Water District Orange CDIAC Number: 2004-0057 General obligation bond Multiple Capital Improvements, Public Works ID No 4A Refunding	NR	Neg	(BC) Stradling Yocca (FA) Fieldman Rolapp (TR) BNY Mellon Capital (UW) Sta Mgta / Dana Pt Auth	08-01-20 Serial	TIC: 4.022 NIC:

LOCAL OBLIGOR INFORMATION

A. FUND BALANCES	Authority	B. DELINQUENCY	C. TEETER PLAN

	Principal Amt	Minimum Bond	Capitalized	Bond Reserve	Keserve		
Year	Outstanding	Reserve	<u>Interest</u>	Fund	Fund (%)	Rate(%)	Teeter Plan Participant
11/12	\$16,355,000	\$0	\$0	\$0		1.1	N

Issuing Authority	CDIAC Nbr	Principal Amt
Santa Margarita/Dana Point Authority	2004-0053	\$62,770,000.00



<u>Date</u>	Amount(s)	Issuing Entity, County, Type of Debt, Purpose	Rating(s) Enhancmt	Type of <u>Sale</u>	Role Participant	Maturity Date/ <u>Type</u>	<u>Interest</u>
01-22-2009	\$38,490,000	Santa Margarita/Dana Point Authority Orange CDIAC Number: 2008-1261 Revenue bond Multiple Capital Improvements, Public Works	S:AA	Neg	(BC) Brownstein Hyatt Farber (FA) Fieldman Rolapp (TR) The Bank of NY Mellon (UW) Stone & Youngberg	08-01-38 Comb	TIC: 5.091 NIC:
		ID Nos 2, 3 & 4					

YEARLY FISCAL STATUS REPORT INFORMATION

A. FUND BALANCES

B. ISSUANCE FEE

 Year
 Outstanding
 Reserve
 Interest
 Fund
 Issuance Cost

 11/12
 \$37,140,000
 \$0
 \$0
 \$0

NR

C. TEETER PLAN D. INVESTMENT CONTRACT (Current Year Only) E. PROFESSIONAL SERVICE FEE (Current Year Only)

MaturityCommissionInterestService<u>Date</u><u>Amount</u><u>Earn</u><u>Type of Service</u><u>Amount</u>

NR

N

F. LOCAL OBLIGORS

Teeter Plan Participant

			Purchase or	Loan Amount		Current Year Delinquency		quency	
Type	<u>Issuer</u>	Date of Loan	Loan Amount	Outstanding	CDIAC Nbr	Admin Fees	Rate	Reported	Tax Type
Purchase	Santa Margarita Water District		\$6,365,000.00		2008-1260	\$0.00			
Purchase	Santa Margarita Water District		\$4,240,000.00		2008-1262	\$0.00			
Purchase	Santa Margarita Water District		\$27,885,000.00		2008-1263	\$0.00			
		Total	\$38,490,000.00	\$0.00					

2012 MARKS ROOS FISCAL STATUS REPORT

<u>Date</u>	Amount(s)	Issuing Entity, County, Type of Debt, Purpose	Rating(s) Enhancmt	Type of <u>Sale</u>	Role Participant	Maturity Date/ <u>Type</u>	Interest
01-22-2009	\$6,365,000	Santa Margarita Water District Orange CDIAC Number: 2008-1260 General obligation bond Multiple Capital Improvements, Public Works ID No 2 Reliability Enhancement	NR	Neg	(BC) Brownstein Hyatt Farber (FA) Fieldman Rolapp (TR) The Bank of NY Mellon (UW) Sta Mgta / Dana Pt Auth	08-01-38 Comb	TIC: 5.091 NIC:

LOCAL OBLIGOR INFORMATION

A. FUND BAL	ANCES					B. DELINOUENCY	C. TEETER PLAN
					Authority		
	Principal Amt	Minimum Rond	Canitalized	Rond Poserve	Reserve		

	Principai Amt	Minimum Bona	Capitanzed	Bona Reserve	IXESCI VE		
<u>Year</u>	Outstanding	Reserve	<u>Interest</u>	Fund	Fund (%)	Rate(%)	Teeter Plan Participant
11/12	\$6,140,000	\$0	\$0	\$0		0	N

D. AUTHORITY

Issuing AuthorityCDIAC NbrPrincipal AmtSanta Margarita/Dana Point Authority2008-1261\$38,490,000.00

2012 MARKS ROOS FISCAL STATUS REPORT

<u>Date</u>	Amount(s)	Issuing Entity, County, Type of Debt, Purpose	Rating(s) Enhancmt	Type of	f <u>Role Participant</u>	Maturity Date/ <u>Type</u>	<u>Interest</u>
01-22-2009	\$4,240,000	Santa Margarita Water District Orange CDIAC Number: 2008-1262 General obligation bond Multiple Capital Improvements, Public Works ID No 3 Reliability Enhancement	NR	Neg	(BC) Brownstein Hyatt Farber (FA) Fieldman Rolapp (TR) The Bank of NY Mellon (UW) Sta Mgta / Dana Pt Auth	08-01-38 Comb	TIC: 5.091 NIC:

LOCAL OBLIGOR INFORMATION

A. FUND BALANCES		B. DELINQUENCY	C. TEETER PLAN
	Authority	-	

	Principal Amt	Minimum Bond	Capitalized	Bond Reserve	Reserve		
<u>Year</u>	Outstanding	Reserve	<u>Interest</u>	Fund	Fund (%)	Rate(%)	Teeter Plan Participant
11/12	\$4,090,000	\$0	\$0	\$0		0	N

D. AUTHORITY

Issuing AuthorityCDIAC NbrPrincipal AmtSanta Margarita/Dana Point Authority2008-1261\$38,490,000.00

2012 MARKS ROOS FISCAL STATUS REPORT

<u>Date</u>	Amount(s)	Issuing Entity, County, Type of Debt, Purpose	Rating(s) <u>Enhancmt</u>	Type of Sale	f <u>Role Participant</u>	Maturity Date/ <u>Type</u>	Interest
01-22-2009	\$27,885,000	Santa Margarita Water District Orange CDIAC Number: 2008-1263 General obligation bond Multiple Capital Improvements, Public Works ID No 4 Reliability Enhancement	NR	Neg	(BC) Brownstein Hyatt Farber (FA) Fieldman Rolapp (TR) The Bank of NY Mellon (UW) Sta Mgta / Dana Pt Auth	08-01-38 Comb	TIC: 5.091 NIC:

LOCAL OBLIGOR INFORMATION

A. FUND BALANCES		B. DELINQUENCY	C. TEETER PLAN
	Authority	-	

	Principal Amt	Minimum Bond	Capitalized	Bond Reserve	Reserve		
<u>Year</u>	Outstanding	Reserve	<u>Interest</u>	Fund	Fund (%)	Rate(%)	Teeter Plan Participant
11/12	\$26,910,000	\$0	\$0	\$0		0	N

D. AUTHORITY

Issuing AuthorityCDIAC NbrPrincipal AmtSanta Margarita/Dana Point Authority2008-1261\$38,490,000.00



<u>Date</u>	Amount(s)	Issuing Entity, County, Type of Debt, Purpose	Rating(s) <u>Enhancmt</u>	Type of Sale	f <u>Role Participant</u>	Maturity Date/ <u>Type</u>	<u>Interest</u>
11-10-2009	\$36,205,000	Santa Margarita/Dana Point Authority	S:AA	Neg	(BC) Brownstein Hyatt Farber	08-01-18	TIC: 2.545
		Orange			(FA) Fieldman Rolapp	Serial	NIC:
		CDIAC Number: 2009-1193	F:AA		(TR) Union Bank NA		
		Revenue bond			(UW) Stone & Youngberg		
		Multiple Capital Improvements, Public Works			()		
		Series B (ID Nos 2, 2A, 3 & 4)					

YEARLY FISCAL STATUS REPORT INFORMATION

A. FUND BALANCES

B. ISSUANCE FEE

Principal Amt Minimum Bond Capitalized Bond Reserve
Year Outstanding Reserve Interest Fund

 Year
 Outstanding
 Reserve
 Interest
 Fund
 Issuance Cost

 11/12
 \$28,930,000
 \$0
 \$0
 \$0

C. TEETER PLAN D. INVESTMENT CONTRACT (Current Year Only) E. PROFESSIONAL SERVICE FEE (Current Year Only)

NR

MaturityCommissionInterestServiceTeeter Plan ParticipantDateAmountEarnType of ServiceAmount

N

F. LOCAL OBLIGORS

			Purchase or	Loan Amount		Current Year	Delin	quency	
Type	<u>Issuer</u>	Date of Loan	Loan Amount	Outstanding	CDIAC Nbr	Admin Fees	Rate	Reported	Tax Type
Purchase	Santa Margarita Water District		\$555,000.00		2009-1195	\$0.00			
Purchase	Santa Margarita Water District		\$2,105,000.00		2009-1196	\$0.00			
Purchase	Santa Margarita Water District		\$3,680,000.00		2009-1197	\$0.00			
Purchase	Santa Margarita Water District		\$29,865,000.00		2009-1198	\$0.00			
		Total	\$36,205,000.00	\$0.00					

NR

2012 MARKS ROOS FISCAL STATUS REPORT

<u>Date</u>	Amount(s)	Issuing Entity, <u>County, Type of Debt, Purpose</u>	Rating(s) Enhancmt	Type of <u>Sale</u>	Role Participant	Maturity Date/ <u>Type</u>	<u>Interest</u>
11-10-2009	\$555,000	Santa Margarita Water District Orange CDIAC Number: 2009-1195 General obligation bond Multiple Capital Improvements, Public Works ID No 2 Refunding	NR	Neg	(BC) Brownstein Hyatt Farber (FA) Fieldman Rolapp (TR) Union Bank NA (UW) Sta Mgta / Dana Pt Auth	08-01-11 Serial	TIC: 0.905 NIC:

LOCAL OBLIGOR INFORMATION

A. FUND BAI	LANCES		A 41 . 44	B. DELINQUENCY	C. TEETER PLAN		
	Principal Amt	Minimum Bond	Capitalized	Bond Reserve	Authority Reserve		
<u>Year</u>	Outstanding	Reserve	Interest	Fund	Fund (%)	Rate(%)	Teeter Plan Participant
11/12	\$0	\$0	\$0	\$0		0	N

Issuing Authority	CDIAC Nbr	Principal Amt
Santa Margarita/Dana Point Authority	2009-1193	\$36,205,000.00

2012 MARKS ROOS FISCAL STATUS REPORT

<u>Date</u>	Amount(s)	Issuing Entity, <u>County, Type of Debt, Purpose</u>	Rating(s) Enhancmt	Type of <u>Sale</u>	Role Participant	Maturity Date/ <u>Type</u>	<u>Interest</u>
11-10-2009	\$2,105,000	Santa Margarita Water District Orange CDIAC Number: 2009-1196 General obligation bond Multiple Capital Improvements, Public Works ID No 2A Refunding	NR	Neg	(BC) Brownstein Hyatt Farber (FA) Fieldman Rolapp (TR) Union Bank NA (UW) Sta Mgta / Dana Pt Auth	08-01-11 Serial	TIC: 0.906 NIC:

LOCAL OBLIGOR INFORMATION

A. FUND BAI	LANCES			B. DELINQUENCY	C. TEETER PLAN		
					Authority		
	Principal Amt	Minimum Bond	Capitalized	Bond Reserve	Reserve		
<u>Year</u>	Outstanding	Reserve	Interest	Fund	Fund (%)	Rate(%)	Teeter Plan Participant
11/12	\$0	\$0	\$0	\$0		0	N

Issuing Authority	CDIAC Nbr	Principal Amt
Santa Margarita/Dana Point Authority	2009-1193	\$36,205,000.00

2012 MARKS ROOS FISCAL STATUS REPORT

<u>Date</u>	Amount(s)	Issuing Entity, County, Type of Debt, Purpose	Rating(s) Enhancmt	Type of <u>Sale</u>	Role Participant	Maturity Date/ <u>Type</u>	<u>Interest</u>
11-10-2009	\$3,680,000	Santa Margarita Water District Orange CDIAC Number: 2009-1197 General obligation bond Multiple Capital Improvements, Public Works ID No 3 Refunding	NR	Neg	(BC) Brownstein Hyatt Farber (FA) Fieldman Rolapp (TR) Union Bank NA (UW) Sta Mgta / Dana Pt Auth	08-01-18 Serial	TIC: 2.574 NIC:

LOCAL OBLIGOR INFORMATION

A. FUND BA	LANCES				Authority	B. DELINQUENCY	C. TEETER PLAN
	Principal Amt	Minimum Bond	Capitalized	Bond Reserve	Reserve		
<u>Year</u>	<u>Outstanding</u>	Reserve	<u>Interest</u>	<u>Fund</u>	<u>Fund (%)</u>	Rate(%)	Teeter Plan Participant
11/12	\$3,175,000	\$0	\$0	\$0		0	N

Issuing Authority	CDIAC Nbr	Principal Amt
Santa Margarita/Dana Point Authority	2009-1193	\$36,205,000.00

2012 MARKS ROOS FISCAL STATUS REPORT

<u>Date</u>	Amount(s)	Issuing Entity, County, Type of Debt, Purpose	Rating(s) Enhancmt	Type of <u>Sale</u>	Role Participant	Maturity Date/ <u>Type</u>	<u>Interest</u>
11-10-2009	\$29,865,000	Santa Margarita Water District Orange CDIAC Number: 2009-1198 General obligation bond Multiple Capital Improvements, Public Works ID No 4 Refunding	NR	Neg	(BC) Brownstein Hyatt Farber (FA) Fieldman Rolapp (TR) Union Bank NA (UW) Sta Mgta / Dana Pt Auth	08-01-18 Serial	TIC: 2.575 NIC:

LOCAL OBLIGOR INFORMATION

A. FUND BAI	LANCES				A41 -	B. DELINQUENCY	C. TEETER PLAN
	Principal Amt	Minimum Bond	Capitalized	Bond Reserve	Authority Reserve		
<u>Year</u>	Outstanding	Reserve	Interest	Fund	Fund (%)	Rate(%)	Teeter Plan Participant
11/12	\$25,755,000	\$0	\$0	\$0		0	N

Issuing Authority	CDIAC Nbr	Principal Amt
Santa Margarita/Dana Point Authority	2009-1193	\$36,205,000.00

2012 MARKS ROOS FISCAL STATUS REPORT

Administration

\$2,240

<u>Date</u>	Amount(s)	Issuing Entity, County, Type of Debt, Purpose	Rating(s) Enhancmt	Type of Sale	Role Participant	Maturity Date/ <u>Type</u>	<u>Interest</u>
08-23-2000	\$1,435,000	Seal Beach Public Financing Authority Orange CDIAC Number: 2000-1491 Revenue bond Multiple Capital Improvements, Public Works	S:BBB+	Neg	(BC) Orrick Herrington (TR) BNY Mellon Capital (UW) Sutro & Co	09-02-15 Serial	TIC: NIC:5.391

YEARLY FISCAL STATUS REPORT INFORMATION

A. FUND BALANCES	B. ISSUANCE FEE
------------------	-----------------

<u>Year</u> 11/12	Principal Amt Outstanding \$465,000	Minimum Bond <u>Reserve</u> \$141,585	Capitalized <u>Interest</u> \$0	Bond Reserve Fund \$141,585	<u>Issuance Cost</u> \$0		
C. TEETER I	PLAN	D. INVESTMENT	CONTRACT (Current	Year Only)	E. PROFESSIONAL	SERVICE FEE (Current Year	Only)
		Maturity	Commission	Interest		Service	
Teeter Plan P	articipant	<u>Date</u>	<u>Amount</u>	<u>Earn</u>	Type of Service	<u>Amount</u>	
N			NR	NR	Consultant	\$5,700	
					Trustee	\$2,500	

F. LOCAL OBLIGORS

			Purchase or	Loan Amount		Current Year	Delin	quency	
Type	<u>Issuer</u>	Date of Loan	Loan Amount	Outstanding	CDIAC Nbr	Admin Fees	Rate	Reported	Tax Type
Purchase	Seal Beach		\$1,370,000.00		2000-1507				
		Total	\$1,370,000.00	\$0.00					

2012 MARKS ROOS FISCAL STATUS REPORT

<u>Date</u>	Amount(s)	Issuing Entity, County, Type of Debt, Purpose	Rating(s) Enhancmt	Type of <u>Sale</u>	Role Participant	Maturity Date/ <u>Type</u>	<u>Interest</u>
08-23-2000	\$1,370,000	Seal Beach Orange CDIAC Number: 2000-1507 Special assessment bond Multiple Capital Improvements, Public Works Surfside Colony ReAD No 2000-1 Refunding	NR	Neg	(BC) Orrick Herrington (TR) Seal Beach (UW) Seal Beach PFA	09-02-15 Term	TIC: NIC:6.148

LOCAL OBLIGOR INFORMATION

A. FUND B	ALANCES	B. DELINQUENCY	C. TEETER PLAN					
<u>Year</u> 11/12	Principal Amt Outstanding \$470,000	Minimum Bond Reserve \$141,585	Capitalized <u>Interest</u> \$0	Bond Reserve Fund \$141,585	Authority Reserve <u>Fund (%)</u> 100	<u>Rate(%)</u> 0	<u>Teeter Plan Participant</u> N	
D. AVIDNODANY								

Issuing Authority	CDIAC Nbr	Principal Amt
Seal Beach Public Financing Authority	2000-1491	\$1,435,000.00

2012 MARKS ROOS FISCAL STATUS REPORT

<u>Date</u>	Amount(s)	Issuing Entity, County, Type of Debt, Purpose	Rating(s) Enhancmt	Type of <u>Sale</u>	Role Participant	Maturity Date/ <u>Type</u>	<u>Interest</u>
06-18-1998	\$25,855,000	South Orange County Public Financing Authority Orange CDIAC Number: 1998-0462 Revenue bond Multiple Capital Improvements, Public Works Portola Hills/Lomas Laguna Series A Refunding	S:AAA M:Aaa Ins	Neg	(BC) Stradling Yocca (FA) Fieldman Rolapp (EN) Ambac (TR) US Bank Corp Trust (UW) Stone & Youngberg	08-15-16 Comb	TIC: NIC:4.685

YEARLY FISCAL STATUS REPORT INFORMATION

A. FUND BALANCES	B. ISSUANCE FEE

<u>Year</u> 11/12	Principal Amt Outstanding \$7,035,000	Minimum Bond Reserve \$2,539,225	Capitalized Interest \$0	Bond Reserve <u>Fund</u> \$2,539,338	<u>Issuance Cost</u> \$0			
C. TEETER PLAN		D. INVESTMENT CONTRACT (Current Year Only)			E. PROFESSIONAL SERVICE FEE (Current Year Only)			
		Maturity	Commission	Interest		Service		
Teeter Plan Pa	articipant	<u>Date</u>	<u>Amount</u>	<u>Earn</u>	Type of Service	<u>Amount</u>		
Y			NR	NR	Administration	\$48,528		
					Tax Consultant	\$6,187		
					Trustee	\$3,090		
					Arbitrage Calculation	\$500		
					Consultant	\$1,800		

F. LOCAL OBLIGORS

			Purchase or	Loan Amount		Current Year	Delinquency		
<u>Tvpe</u>	<u>Issuer</u>	Date of Loan	Loan Amount	Outstanding	CDIAC Nbr	Admin Fees	Rate	Reported	Tax Type
Purchase	Orange County CFD No 87-2		\$24,080,000.00		1998-0460	\$25,504.00			
Purchase	Orange County CFD No 88-2		\$1,775,000.00		1998-0461	\$23,024.00			
		Total	\$25,855,000.00	\$0.00					

2012 MARKS ROOS FISCAL STATUS REPORT

<u>Date</u>	Amount(s)	Issuing Entity, County, Type of Debt, Purpose	Rating(s) <u>Enhancmt</u>	Type o Sale	f <u>Role Participant</u>	Maturity Date/ <u>Type</u>	<u>Interest</u>
06-18-199	98 \$24,080,000	Orange County CFD No 87-2 Orange CDIAC Number: 1998-0460 Limited tax obligation bond Multiple Capital Improvements, Public Works Portola Hills Refunding	NR	Neg	(BC) Stradling Yocca (FA) Fieldman Rolapp (TR) US Bank Corp Trust (UW) So Whittier ESD	08-15-16 Comb	TIC: NIC:4.757

LOCAL OBLIGOR INFORMATION

A. FUND B.	ALANCES			B. DELINQUENCY	C. TEETER PLAN		
					Authority	-	
	Principal Amt	Minimum Bond	Capitalized	Bond Reserve	Reserve		
<u>Year</u>	Outstanding	Reserve	Interest	Fund	Fund (%)	Rate(%)	Teeter Plan Participant
11/12	\$6,540,000	\$2,364,902	\$0	\$2,365,007	93.13	1.69	Y

Issuing Authority	CDIAC Nbr	Principal Amt
South Orange County Public Financing Authority	1998-0462	\$25,855,000.00

2012 MARKS ROOS FISCAL STATUS REPORT

<u>Date</u>	Amount(s)	Issuing Entity, <u>County, Type of Debt, Purpose</u>	Rating(s) <u>Enhancmt</u>	Type of <u>Sale</u>	Role Participant	Maturity Date/ <u>Type</u>	<u>Interest</u>
06-18-1998	\$1,775,000	Orange County CFD No 88-2 Orange CDIAC Number: 1998-0461 Limited tax obligation bond Multiple Capital Improvements, Public Works Lomas Laguna Refunding	NR	Neg	(BC) Stradling Yocca (FA) Fieldman Rolapp (TR) US Bank Corp Trust (UW) So Whittier ESD	08-15-14 Comb	TIC: NIC:4.754

LOCAL OBLIGOR INFORMATION

A. FUND BA	LANCES			B. DELINQUENCY	C. TEETER PLAN		
					Authority	_	
	Principal Amt	Minimum Bond	Capitalized	Bond Reserve	Reserve		
<u>Year</u>	Outstanding	Reserve	Interest	Fund	Fund (%)	Rate(%)	Teeter Plan Participant
11/12	\$495,000	\$174,323	\$0	\$174,331	6.87	0	Y

Issuing Authority	CDIAC Nbr	Principal Amt
South Orange County Public Financing Authority	1998-0462	\$25,855,000.00

2012 MARKS ROOS FISCAL STATUS REPORT

<u>Date</u>	Amount(s)	Issuing Entity, County, Type of Debt, Purpose	Rating(s) <u>Enhancmt</u>	Type of Sale	Role Participant	Maturity Date/ <u>Type</u>	<u>Interest</u>
07-07-1999	\$75,920,000	South Orange County Public Financing Authority Orange CDIAC Number: 1999-1417 Revenue bond Multiple Capital Improvements, Public Works	S:AAA M:Aaa Ins	Neg	(BC) Stradling Yocca (FA) Fieldman Rolapp (EN) FSA (TR) US Bank Corp Trust (UW) Stone & Youngberg	08-15-18 Comb	TIC: NIC:5.123

YEARLY FISCAL STATUS REPORT INFORMATION

A. FUND BALANCES B. 1	ISSUANCE FEE
-----------------------	--------------

	Principal Amt	Minimum Bond	Capitalized	Bond Reserve		
Year	Outstanding	Reserve	<u>Interest</u>	<u>Fund</u>	<u>Issuance Cost</u>	
11/12	\$28,795,000	\$3,610,181	\$0	\$3,610,341	\$0	
C. TEETER PLAN		D. INVESTMENT	CONTRACT (Current	Year Only)	E. PROFESSIONAL SI	ERVICE FEE (Current Year Only)
		Maturity	Commission	Interest		Service
Teeter Plan P	articipant	<u>Date</u>	<u>Amount</u>	<u>Earn</u>	Type of Service	<u>Amount</u>
Y			NR	NR	Administration	\$123,313
					Tax Consultant	\$24,826
					Trustee	\$3,150
					Arbitrage Calculation	\$700
					Consultant	\$10,018

			Purchase or	Loan Amount		Current Year	Delin	quency	
Type	<u>Issuer</u>	Date of Loan	Loan Amount	Outstanding	CDIAC Nbr	Admin Fees	Rate	Reported	Tax Type
Purchase	Orange County CFD No 87-9		\$4,050,000.00		1999-1418	\$24,878.00			
Purchase	Orange County CFD No 86-1		\$32,335,000.00		1999-1419	\$28,039.00			
Purchase	Orange County CFD No 87-5E		\$12,780,000.00		1999-1420	\$23,115.00			
Purchase	Orange County CFD No 87-6		\$9,330,000.00		1999-1421	\$24,454.00			
Purchase	Orange County CFD No 87-7		\$17,425,000.00		1999-1422	\$22,827.00			
		Total	\$75,920,000.00	\$0.00					

2012 MARKS ROOS FISCAL STATUS REPORT

<u>Date</u>	Amount(s)	Issuing Entity, County, Type of Debt, Purpose	Rating(s) <u>Enhancmt</u>	Type of	f <u>Role Participant</u>	Maturity Date/ <u>Type</u>	<u>Interest</u>
07-07-1999	\$4,050,000	Orange County CFD No 87-9 Orange CDIAC Number: 1999-1418 Limited tax obligation bond Multiple Capital Improvements, Public Works Santa Teresita Refunding	NR	Neg	(BC) Stradling Yocca (FA) Fieldman Rolapp (PU) So Orange Co PFA (TR) US Bank Corp Trust	08-15-14 Comb	TIC: NIC:5.052

LOCAL OBLIGOR INFORMATION

A. FUND	BALANCES					B. DELINOUENCY	C. TEETER PLAN
					Authority		
	Principal Amt	Minimum Bond	Capitalized	Bond Reserve	Reserve		
Year	Outstanding	Reserve	Interest	Fund	Fund (%)	Rate(%)	Teeter Plan Participant

11/12 \$1,170,000 \$192,587 \$0 \$192,596 5.33 0.57

D. AUTHORITY

Issuing AuthorityCDIAC NbrPrincipal AmtSouth Orange County Public Financing Authority1999-1417\$75,920,000.00

2012 MARKS ROOS FISCAL STATUS REPORT

<u>Date</u>	Amount(s)	Issuing Entity, <u>County, Type of Debt, Purpose</u>	Rating(s) Enhancmt	Type of Sale	f <u>Role Participant</u>	Maturity Date/ <u>Type</u>	<u>Interest</u>
07-07-1999	\$32,335,000	Orange County CFD No 86-1 Orange CDIAC Number: 1999-1419 Limited tax obligation bond Multiple Capital Improvements, Public Works Rancho Santa Margarita Refunding	NR	Neg	(BC) Stradling Yocca (FA) Fieldman Rolapp (PU) So Orange Co PFA (TR) US Bank Corp Trust	08-15-17 Comb	TIC: NIC:5.153

LOCAL OBLIGOR INFORMATION

A. FUND B.	ALANCES				Authority	B. DELINQUENCY	C. TEETER PLAN
	Principal Amt	Minimum Bond	Capitalized	Bond Reserve	Reserve		
<u>Year</u>	Outstanding	Reserve	<u>Interest</u>	Fund	Fund (%)	Rate(%)	Teeter Plan Participant
11/12	\$13,750,000	\$1,537,608	\$0	\$1,537,676	42.59	1.24	Y

<u>Issuing Authority</u>	CDIAC Nbr	Principal Amt
South Orange County Public Financing Authority	1999-1417	\$75,920,000.00

2012 MARKS ROOS FISCAL STATUS REPORT

<u>Date</u>	Amount(s)	Issuing Entity, County, Type of Debt, Purpose	Rating(s) Enhancmt	Type of Sale	Role Participant	Maturity Date/ <u>Type</u>	<u>Interest</u>
07-07-1999	\$12,780,000	Orange County CFD No 87-5E Orange CDIAC Number: 1999-1420 Limited tax obligation bond Multiple Capital Improvements, Public Works Rancho Santa Margarita Refunding	NR	Neg	(BC) Stradling Yocca (FA) Fieldman Rolapp (PU) So Orange Co PFA (TR) US Bank Corp Trust	08-15-18 Comb	TIC: NIC:5.187

LOCAL OBLIGOR INFORMATION

A. FUND BA	ALANCES				Authority	B. DELINQUENCY	C. TEETER PLAN
	Principal Amt	Minimum Bond	Capitalized	Bond Reserve	Reserve		
<u>Year</u>	Outstanding	Reserve	<u>Interest</u>	Fund	Fund (%)	Rate(%)	Teeter Plan Participant
11/12	\$6,130,000	\$607,720	\$0	\$607,747	16.83	0.68	Y

Issuing Authority	CDIAC Nbr	Principal Amt
South Orange County Public Financing Authority	1999-1417	\$75,920,000.00

2012 MARKS ROOS FISCAL STATUS REPORT

<u>Date</u>	Amount(s)	Issuing Entity, <u>County, Type of Debt, Purpose</u>	Rating(s) <u>Enhancmt</u>	Type of <u>Sale</u>	f <u>Role Participant</u>	Maturity Date/ <u>Type</u>	<u>Interest</u>
07-07-1999	\$9,330,000	Orange County CFD No 87-6 Orange CDIAC Number: 1999-1421 Limited tax obligation bond Multiple Capital Improvements, Public Works Baker Ranch Refunding	NR	Neg	(BC) Stradling Yocca (FA) Fieldman Rolapp (PU) So Orange Co PFA (TR) US Bank Corp Trust	08-15-14 Comb	TIC: NIC:5.053

LOCAL OBLIGOR INFORMATION

A. FUND B	BALANCES				Authority	B. DELINQUENCY	C. TEETER PLAN
	Principal Amt	Minimum Bond	Capitalized	Bond Reserve	Reserve		
<u>Year</u>	Outstanding	Reserve	<u>Interest</u>	Fund	Fund (%)	Rate(%)	Teeter Plan Participant
11/12	\$2,700,000	\$443,664	\$0	\$443,684	12.29	0	Y

Issuing Authority	CDIAC Nbr	Principal Amt
South Orange County Public Financing Authority	1999-1417	\$75,920,000.00

2012 MARKS ROOS FISCAL STATUS REPORT

<u>Date</u>	Amount(s)	Issuing Entity, <u>County, Type of Debt, Purpose</u>	Rating(s) <u>Enhancmt</u>	Type of	f <u>Role Participant</u>	Maturity Date/ <u>Type</u>	<u>Interest</u>
07-07-1999	\$17,425,000	Orange County CFD No 87-7 Orange CDIAC Number: 1999-1422 Limited tax obligation bond Multiple Capital Improvements, Public Works Los Alisos Refunding	NR	Neg	(BC) Stradling Yocca (FA) Fieldman Rolapp (PU) So Orange Co PFA (TR) US Bank Corp Trust	08-15-14 Comb	TIC: NIC:5.053

LOCAL OBLIGOR INFORMATION

A. FUND B	SALANCES				Authority	B. DELINQUENCY	C. TEETER PLAN
	Principal Amt	Minimum Bond	Capitalized	Bond Reserve	Reserve		
<u>Year</u>	Outstanding	Reserve	<u>Interest</u>	Fund	Fund (%)	Rate(%)	Teeter Plan Participant
11/12	\$5,045,000	\$828,601	\$0	\$828,638	22.96	1.03	Y

<u>Issuing Authority</u>	CDIAC Nbr	Principal Amt
South Orange County Public Financing Authority	1999-1417	\$75.920.000.00

2012 MARKS ROOS FISCAL STATUS REPORT

<u>Date</u>	Amount(s)	Issuing Entity, County, Type of Debt, Purpose	Rating(s) Enhancmt	Type of <u>Sale</u>	Role Participant	Maturity Date/ <u>Type</u>	<u>Interest</u>
08-05-1999	\$2,335,000	South Orange County Public Financing Authority Orange CDIAC Number: 1999-1556 Revenue bond Multiple Capital Improvements, Public Works CFD No 87-9 Series B	S:AAA M:Aaa Ins	Neg	(BC) Stradling Yocca (FA) Fieldman Rolapp (EN) FSA (TR) US Bank Corp Trust (UW) Stone & Youngberg	08-15-14 Serial	TIC: NIC:4.947

YEARLY FISCAL STATUS REPORT INFORMATION

A. FUND BALANCES	B. ISSUANCE FEE

	Principal Amt	Minimum Bond	Capitalized	Bond Reserve				
<u>Year</u>	Outstanding	Reserve	<u>Interest</u>	<u>Fund</u>	<u>Issuance Cost</u>			
11/12	\$685,000	\$116,750	\$0	\$116,755	\$0			
C. TEETER PLAN		D. INVESTMENT	CONTRACT (Current	Year Only)	E. PROFESSIONAL SERVICE FEE (Current Year Only)			
		Maturity	Commission	Interest		Service		
Teeter Plan Pa	articipant	<u>Date</u>	Amount	<u>Earn</u>	Type of Service	<u>Amount</u>		
Y			NR	NR	Administration	\$24,878		
					Tax Consultant	\$3,228		
					Trustee	\$2,825		
					Arbitrage Calculation	\$500		
					Consultant	\$2,400		

			Purchase or	Loan Amount		Current Year	Delin	quency	
Type	<u>Issuer</u>	Date of Loan	Loan Amount	Outstanding	CDIAC Nbr	Admin Fees	Rate	Reported	Tax Type
Purchase	Orange County CFD No 87-9		\$2,335,000.00		1999-1555	\$24,878.00			
		Total	\$2,335,000.00	\$0.00					

2012 MARKS ROOS FISCAL STATUS REPORT

<u>Date</u>	Amount(s)	Issuing Entity, County, Type of Debt, Purpose	Rating(s) <u>Enhancmt</u>	Type of	f <u>Role Participant</u>	Maturity Date/ <u>Type</u>	<u>Interest</u>
08-05-1999	\$2,335,000	Orange County CFD No 87-9 Orange CDIAC Number: 1999-1555 Limited tax obligation bond Multiple Capital Improvements, Public Works Santa Teresita	NR	Neg	(BC) Stradling Yocca (FA) Fieldman Rolapp (PU) So Orange Co PFA (TR) US Bank Corp Trust	08-15-14 Serial	TIC: NIC:6.34

LOCAL OBLIGOR INFORMATION

A. FUND BALA	NCES					B. DELINQUENCY	C. TEETER PLAN	
					Authority			
	Principal Amt	Minimum Bond	Capitalized	Bond Reserve	Reserve			

	r i incipai Aint	Millimum Dona	Capitanzeu	Dona Reserve	210002 10		
<u>Year</u>	Outstanding	Reserve	Interest	Fund	Fund (%)	Rate(%)	Teeter Plan Participant
11/12	\$685,000	\$116,750	\$0	\$116,755	100	0.57	Y

Issuing Authority	CDIAC Nbr	Principal Amt
South Orange County Public Financing Authority	1999-1556	\$2,335,000.00

2012 MARKS ROOS FISCAL STATUS REPORT

<u>Date</u>	Amount(s)	Issuing Entity, County, Type of Debt, Purpose	Rating(s) Enhancmt	Type of <u>Sale</u>	Role Participant	Maturity Date/ <u>Type</u>	<u>Interest</u>
10-15-1999	\$23,835,000	South Orange County Public Financing Authority Orange CDIAC Number: 1999-1888 Revenue bond Multiple Capital Improvements, Public Works Newport Coast ReAD 99-1R	M:Aaa F:AAA Ins	Neg	(BC) Orrick Herrington (FA) Fieldman Rolapp (EN) FSA (TR) State Street Bank NY (UW) Stone & Youngberg	09-02-18 Comb	TIC: NIC:5.516

YEARLY FISCAL STATUS REPORT INFORMATION

A. FUND BALANCES	B. ISSUANCE FEE
A. FUND BALANCES	B. ISSUANCE FEE

	Principal Amt	Minimum Bond	Capitalized	Bond Reserve		
<u>Year</u>	Outstanding	Reserve	<u>Interest</u>	<u>Fund</u>	Issuance Cost	
11/12	\$11,310,000	\$0	\$0	\$0	\$0	
C. TEETER PLAN		D. INVESTMENT CO	ONTRACT (Current Year	Only)	E. PROFESSIONAL SE	ERVICE FEE (Current Year Only)
		Maturity	Commission	Interest		Service
Teeter Plan Pa	rticipant	<u>Date</u>	<u>Amount</u>	<u>Earn</u>	Type of Service	<u>Amount</u>
Y			NR	NR	Administration	\$64,650
					Tax Consultant	\$9,794
					Trustee	\$7,037
					Arbitrage Calculation	\$1,100

			Purchase or Loan A			Current Year	Delinquency			
<u>Type</u>	<u>Issuer</u>	Date of Loan	Loan Amount	Outstanding	CDIAC Nbr	Admin Fees	Rate	Reported	Tax Type	
Purchase	Orange County		\$23,835,000.00		1999-1889	\$64,651.00				
		Total	\$23,835,000.00	\$0.00						

2012 MARKS ROOS FISCAL STATUS REPORT

<u>Date</u>	Amount(s)	Issuing Entity, County, Type of Debt, Purpose	Rating(s) Enhancmt	Type of <u>Sale</u>	Role Participant	Maturity Date/ <u>Type</u>	<u>Interest</u>
10-15-1999	\$23,835,000	Orange County Orange CDIAC Number: 1999-1889 Special assessment bond Multiple Capital Improvements, Public Works Newport Coast ReAD No 99-1R Refunding	NR	Neg	(BC) Orrick Herrington (FA) Fieldman Rolapp (TR) State Street Bank NY (UW) So Orange Co PFA	09-02-18 Serial	TIC: NIC:6.518

LOCAL OBLIGOR INFORMATION

A. FUND B	ALANCES					B. DELINQUENCY	C. TEETER PLAN
					Authority		
	Principal Amt	Minimum Bond	Capitalized	Bond Reserve	Reserve		
<u>Year</u>	Outstanding	Reserve	Interest	Fund	Fund (%)	Rate(%)	Teeter Plan Participant
11/12	\$11,310,000	\$0	\$0	\$0	0	1.51	Y

<u>Issuing Authority</u>	CDIAC Nbr	Principal Amt
South Orange County Public Financing Authority	1999-1888	\$23,835,000.00

2012 MARKS ROOS FISCAL STATUS REPORT

<u>Date</u>	Amount(s)	Issuing Entity, County, Type of Debt, Purpose	Rating(s) Enhancmt	Type of <u>Sale</u>		articipant	Maturity Date/ <u>Type</u>	<u>Interest</u>
08-08-2001	\$10,785,000	South Orange County Public Financing Authority Orange CDIAC Number: 2001-1417 Revenue bond Multiple Capital Improvements, Public Works Newport Coast ReAD No 01-1R	M:Aaa F:AAA Ins	Neg	(BC) (FA) (EN) (TR) (UW)	Orrick Herrington Fieldman Rolapp FSA State Street Bank NY Stone & Youngberg	09-02-18 Serial	TIC: NIC:4.431

YEARLY FISCAL STATUS REPORT INFORMATION

A. FUND BALANCES	B. ISSUANCE FEE
------------------	-----------------

	Principal Amt	Minimum Bond	Capitalized	Bond Reserve		
<u>Year</u>	Outstanding	Reserve	<u>Interest</u>	<u>Fund</u>	Issuance Cost	
11/12	\$5,195,000	\$0	\$0	\$0	\$0	
C. TEETER PI	LAN	D. INVESTMENT CO	NTRACT (Current Year C	Only)	E. PROFESSIONAL SE	RVICE FEE (Current Year Only)
		Maturity	Commission	Interest		Service
Teeter Plan Par	ticipant	<u>Date</u>	Amount	<u>Earn</u>	Type of Service	<u>Amount</u>
Y			NR	NR	Administration	\$64,650
					Tax Consultant	\$9,794
					Arbitrage Calculation	\$1,100
					Trustee	\$7,037

			Purchase or	Loan Amount		Current Year	Delin	quency	
Type	<u>Issuer</u>	Date of Loan	Loan Amount	Outstanding	CDIAC Nbr	Admin Fees	Rate	Reported	Tax Type
Purchase	Orange County		\$10,785,000.00		2001-1560	\$64,651.00			
		Total	\$10,785,000.00	\$0.00					

2012 MARKS ROOS FISCAL STATUS REPORT

1.91

Y

<u>Date</u>	Amount(s)	Issuing Entity, County, Type of Debt, Purpose	Rating(s) Enhancmt	Type of <u>Sale</u>	Role Participant	Maturity Date/ <u>Type</u>	<u>Interest</u>
08-08-2001	\$10,785,000	Orange County Orange CDIAC Number: 2001-1560 Special assessment bond Multiple Capital Improvements, Public Works Newport Coast ReAD No 01-1R Refunding	NR	Neg	(BC) Orrick Herrington (FA) Fieldman Rolapp (EN) FSA (TR) State Street Bank Corp (UW) So Orange Co PFA	09-02-18 Serial	TIC: NIC:5.645

LOCAL OBLIGOR INFORMATION

A. FUND B.	ALANCES				Authority	B. DELINQUENCY	C. TEETER PLAN
	Principal Amt	Minimum Bond	Capitalized	Bond Reserve	Reserve		
<u>Year</u>	Outstanding	Reserve	Interest	Fund	Fund (%)	Rate(%)	Teeter Plan Participant
11/12	\$5,195,000	\$0	\$0	\$0		1 91	Y

<u>Issuing Authority</u>	CDIAC Nbr	Principal Amt
South Orange County Public Financing Authority	2001-1417	\$10,785,000.00

2012 MARKS ROOS FISCAL STATUS REPORT

Consultant

\$8,000

Only)

<u>Date</u>	Amount(s)	Issuing Entity, County, Type of Debt, Purpose	Rating(s) <u>Enhancmt</u>	Type of Sale	Role Participant	Maturity Date/ <u>Type</u>	<u>Interest</u>
05-21-2003	\$49,845,000	South Orange County Public Financing Authority Orange CDIAC Number: 2003-0566 Revenue bond Multiple Capital Improvements, Public Works	S:AAA/A+ F:AAA/AA- Ins	Neg	(BC) Stradling Yocca (FA) Fieldman Rolapp (EN) MBIA Corp (TR) US Bank NA (UW) UBS PaineWebber	09-01-16 Serial	TIC: NIC:3.133
		Senior Lien Refunding					

YEARLY FISCAL STATUS REPORT INFORMATION

A. FUND BALANCES	B. ISSUANCE FEE
------------------	-----------------

<u>Year</u> 11/12	Principal Amt Outstanding \$44,715,000	Minimum Bond Reserve \$3,489,150	Capitalized <u>Interest</u> \$0	Bond Reserve <u>Fund</u> \$3,489,150	<u>Issuance Cost</u> \$0	
C. TEETER I	PLAN	D. INVESTMENT	CONTRACT (Current	Year Only)	E. PROFESSIONAL SI	ERVICE FEE (Current Year (
		Maturity	Commission	Interest		Service
Teeter Plan Pa	articipant	<u>Date</u>	Amount	<u>Earn</u>	Type of Service	<u>Amount</u>
Y			NR	NR	Administration	\$56,484
					Tax Consultant	\$22,825
					Trustee	\$4,950
					Arbitrage Calculation	\$3,300

				Purchase or	Loan Amount		Current Year	Delin	quency	
	Type	<u>Issuer</u>	Date of Loan	Loan Amount	Outstanding	CDIAC Nbr	Admin Fees	Rate	Reported	Tax Type
]	Purchase	Orange County CFD No 88-1		\$207,845,000.00		1994-1537	\$56,484.00			
]	Purchase	South Orange County Public Financing		\$29,010,000.00		1998-1497				
			Total	\$236,855,000.00	\$0.00					

2012 MARKS ROOS FISCAL STATUS REPORT

<u>Date</u>	Amount(s)	Issuing Entity, County, Type of Debt, Purpose	Rating(s) <u>Enhancmt</u>	Type of Sale	f <u>Role Participant</u>	Maturity Date/ <u>Type</u>	<u>Interest</u>
07-23-1998	\$29,010,000	South Orange County Public Financing Authority Orange CDIAC Number: 1998-1497 Revenue bond Multiple Capital Improvements, Public Works Aliso Viejo Refunding	S:AAA M:Aaa Ins	Neg	(BC) Stradling Yocca (FA) Fieldman Rolapp (EN) Ambac (TR) US Bank Corp Trust (UW) Stone & Youngberg	09-01-13 Serial	TIC: NIC:4.544

YEARLY FISCAL STATUS REPORT INFORMATION

A.	F	UND	BA	LA	N	CES
----	---	-----	----	----	---	-----

<u>Year</u> 11/12	Principal Amt Outstanding \$2,460,000	Minimum Bond Reserve \$1,416,705	Capitalized <u>Interest</u> \$0	Bond Reserve <u>Fund</u> \$1,416,705
C. TEETER PLAN		D. INVESTMENT	CONTRACT (Current	Year Only)
<u>Teeter Plan Pa</u> Y	<u>articipant</u>	Maturity <u>Date</u>	Commission Amount NR	Interest <u>Earn</u> NR

B. ISSUANCE FEE

Issuance Cost \$0

E. PROFESSIONAL SERVICE FEE (Current Year Only)

	Service
Type of Service	Amount
Administration	\$56,484
Tax Consultant	\$22,825
Trustee	\$4,950
Arbitrage Calculation	\$3,300
Consultant	\$8,000

2012 MARKS ROOS FISCAL STATUS REPORT

<u>Date</u>	Amount(s)	Issuing Entity, <u>County, Type of Debt, Purpose</u>	Rating(s) Enhancmt	Type of <u>Sale</u>	Role Participant	Maturity Date/ <u>Type</u>	<u>Interest</u>
05-26-1994	\$207,845,000	Orange County CFD No 88-1 Orange CDIAC Number: 1994-1537 Limited tax obligation bond Multiple Capital Improvements, Public Works Aliso Viejo Refunding	NR	Neg	(BC) Stradling Yocca (FA) CGMS (PU) So Orange Co PFA	09-01-18 Comb	TIC: NIC:6.215

LOCAL OBLIGOR INFORMATION

A. FUND B	SALANCES				Authority	B. DELINQUENCY	C. TEETER PLAN
	Principal Amt	Minimum Bond	Capitalized	Bond Reserve	Reserve		
<u>Year</u>	Outstanding	Reserve	<u>Interest</u>	Fund	Fund (%)	Rate(%)	Teeter Plan Participant
11/12	\$74,820,000	\$3,489,150	\$0	\$3,489,150	71.12	1.1	N

<u>Issuing Authority</u>	CDIAC Nbr	Principal Amt
South Orange County Public Financing Authority	2003-0566	\$49.845.000.00

2012 MARKS ROOS FISCAL STATUS REPORT

<u>Date</u>	Amount(s)	Issuing Entity, <u>County, Type of Debt, Purpose</u>	Rating(s) <u>Enhanemt</u>	Type of Sale	Role Participant	Maturity Date/ <u>Type</u>	Interest
11-16-2005	\$84,015,000	South Orange County Public Financing Authority Orange CDIAC Number: 2005-1877 Revenue bond Multiple Capital Improvements, Public Works Ladera Ranch CFD Nos 99-1, 2000-1 & 2001-1	S:AAA/BBB+ M:Aaa Ins	Neg	(BC) Stradling Yocca (FA) Fieldman Rolapp (EN) Ambac (TR) US Bank NA (UW) Stone & Youngberg	08-15-32 Comb	TIC: NIC:4.661

YEARLY FISCAL STATUS REPORT INFORMATION

A. FUND BALANCES	B. ISSUANCE FEE

<u>Year</u> 11/12	Principal Amt Outstanding \$75,570,000	Minimum Bond Reserve \$6,893,000	Capitalized <u>Interest</u> \$0	Bond Reserve Fund \$6,893,000	<u>Issuance Cost</u> \$0	
C. TEETER I	PLAN	D. INVESTMENT CO	ONTRACT (Current Year	Only)	E. PROFESSIONAL SE	ERVICE FEE (Current Year Only)
		Maturity	Commission	Interest		Service
Teeter Plan Pa	articipant	<u>Date</u>	<u>Amount</u>	<u>Earn</u>	Type of Service	<u>Amount</u>
Y			NR	NR	Administration	\$91,347
					Tax Consultant	\$14,973
					Trustee	\$3,500
					Arbitrage Calculation	\$1,200
					Bond Counsel	\$4,231

			Purchase or	Loan Amount		Current Year	Delinquency		
Type	<u>Issuer</u>	Date of Loan	Loan Amount	Outstanding	CDIAC Nbr	Admin Fees	Rate	Reported	Tax Type
Purchase	Orange County CFD No 99-1		\$22,560,000.00		2005-1933	\$30,005.00			
Purchase	Orange County CFD No 2000-1		\$28,890,000.00		2005-1934	\$29,946.00			
Purchase	Orange County CFD No 2001-1		\$32,565,000.00		2005-1935	\$31,396.00			
		Total	\$84,015,000.00	\$0.00					

2012 MARKS ROOS FISCAL STATUS REPORT

<u>Date</u>	Amount(s)	Issuing Entity, <u>County, Type of Debt, Purpose</u>	Rating(s) <u>Enhancmt</u>	Type of <u>Sale</u>	Role Participant	Maturity Date/ <u>Type</u>	<u>Interest</u>
11-16-2005	\$22,560,000	Orange County CFD No 99-1 Orange CDIAC Number: 2005-1933 Limited tax obligation bond Multiple Capital Improvements, Public Works Ladera Ranch Refunding	NR	Neg	(BC) Stradling Yocca (FA) Fieldman Rolapp (PU) So Orange Co PFA (TR) Orange Co	08-15-32 Serial	TIC: NIC:4.747

LOCAL OBLIGOR INFORMATION

A. FUND B	SALANCES					B. DELINOUENCY	C. TEETER PLAN
					Authority		
	Principal Amt	Minimum Bond	Capitalized	Bond Reserve	Reserve		
<u>Year</u>	Outstanding	Reserve	Interest	<u>Fund</u>	Fund (%)	<u>Rate(%)</u>	Teeter Plan Participant

Reserve \$0 Interest \$0 **Fund** \$0 **Outstanding Fund (%)** Rate(%) Year 11/12 \$19,990,000 1.98

D. AUTHORITY

Issuing Authority CDIAC Nbr Principal Amt South Orange County Public Financing Authority \$84,015,000.00 2005-1877

2012 MARKS ROOS FISCAL STATUS REPORT

<u>Date</u>	Amount(s)	Issuing Entity, County, Type of Debt, Purpose	Rating(s) Enhanemt	Type of <u>Sale</u>	Role Participant	Maturity Date/ <u>Type</u>	<u>Interest</u>
11-16-2005	\$28,890,000	Orange County CFD No 2000-1 Orange CDIAC Number: 2005-1934 Limited tax obligation bond Multiple Capital Improvements, Public Works Ladera Ranch Refunding	NR	Neg	(BC) Stradling Yocca (FA) Fieldman Rolapp (PU) So Orange Co PFA (TR) Orange Co	08-15-32 Serial	TIC: NIC:4.761

LOCAL OBLIGOR INFORMATION

A. FUND B	BALANCES					B. DELINOUENCY	C. TEETER PLAN
12,101,122					Authority	ZVZZZZ (QCZZ) (CZ	OV TEETENTEN
	Principal Amt	Minimum Bond	Capitalized	Bond Reserve	Reserve		
Year	Outstanding	Reserve	Interest	Fund	Fund (%)	Rate(%)	Teeter Plan Participant

 rear
 Outstanding
 Reserve
 Interest
 Fund
 Fund (%)
 Rate(%)
 Teet

 11/12
 \$25,730,000
 \$0
 \$0
 \$0
 1.61
 Y

D. AUTHORITY

Issuing AuthorityCDIAC NbrPrincipal AmtSouth Orange County Public Financing Authority2005-1877\$84,015,000.00

2012 MARKS ROOS FISCAL STATUS REPORT

<u>Date</u>	Amount(s)	Issuing Entity, <u>County, Type of Debt, Purpose</u>	Rating(s) <u>Enhancmt</u>	Type of <u>Sale</u>	Role Participant	Maturity Date/ <u>Type</u>	<u>Interest</u>
11-16-2005	\$32,565,000	Orange County CFD No 2001-1 Orange CDIAC Number: 2005-1935 Limited tax obligation bond Multiple Capital Improvements, Public Works Ladera Ranch Refunding	NR	Neg	(BC) Stradling Yocca (FA) Fieldman Rolapp (PU) So Orange Co PFA (TR) Orange Co	08-15-32 Serial	TIC: NIC:4.809

LOCAL OBLIGOR INFORMATION

A. FUND BALANCES					Authority	B. DELINQUENCY	C. TEETER PLAN
	Principal Amt	Minimum Bond	Capitalized	Bond Reserve	Reserve		
<u>Year</u>	Outstanding	Reserve	<u>Interest</u>	Fund	Fund (%)	Rate(%)	Teeter Plan Participant
11/12	\$29,850,000	\$0	\$0	\$0		2.47	Y

<u>Issuing Authority</u>	CDIAC Nbr	Principal Amt
South Orange County Public Financing Authority	2005-1877	\$84.015.000.00

2012 MARKS ROOS FISCAL STATUS REPORT

<u>Date</u>	Amount(s)	Issuing Entity, <u>County, Type of Debt, Purpose</u>	Rating(s) Enhancmt	Type of Sale	Role Participant	Maturity Date/ <u>Type</u>	<u>Interest</u>
02-21-1996	\$35,705,000	Tustin Public Finance Authority Orange CDIAC Number: 1994-1676 Revenue bond Multiple Capital Improvements, Public Works Tustin Ranch ReAD No 95-1 Refunding	S:AAA M:Aaa Ins	Neg	(BC) Jones Hall Hill (FA) Bartle Wells (EN) FSA (TR) State Street Bank Corp (UW) PaineWebber	09-02-13 Comb	TIC: NIC:4.902

YEARLY FISCAL STATUS REPORT INFORMATION

A. FUND BALANCES	B. ISSUANCE FEE

	Principal Amt	Minimum Bond	Capitalized	Bond Reserve				
<u>Year</u>	Outstanding	Reserve	<u>Interest</u>	<u>Fund</u>	Issuance Cost			
11/12	\$0	\$0	\$0	\$0	\$0			
C. TEETER PLAN		D. INVESTMENT CONTRACT (Current Year Only)			E. PROFESSIONAL SERVICE FEE (Current Year Only			
		Maturity	Commission	Interest		Service		
Teeter Plan Pa	articipant	Date	Amount	Earn	Type of Service	<u>Amount</u>		
N			NR	NR				

F. LOCAL OBLIGORS

			Purchase or	Loan Amount Current Year		Delin	quency			
Type	<u>Issuer</u>	Date of Loan	Loan Amount	Outstanding	CDIAC Nbr	Admin Fees	Rate	Reported	Tax Type	
Purchase	Tustin		\$27,976,431.00		1996-0165					
		Total	\$27.976.431.00	\$0.00						

2012 MARKS ROOS FISCAL STATUS REPORT

<u>Date</u>	Amount(s)	Issuing Entity, County, Type of Debt, Purpose	Rating(s) Enhancmt	Type of <u>Sale</u>	Role Participant	Maturity Date/ <u>Type</u>	<u>Interest</u>
02-21-1996	\$27,976,431	Tustin Orange CDIAC Number: 1996-0165 Special assessment bond Multiple Capital Improvements, Public Works Tustin Ranch ReAD No 95-1 Federally Taxable Refunding	NR	Neg	(BC) Jones Hall Hill (FA) Bartle Wells (TR) State Street Bank Corp (UW) Tustin PFA	09-02-13 Term	TIC: NIC:5.218

LOCAL OBLIGOR INFORMATION

A. FUND BALANCES					Authority	B. DELINQUENCY	C. TEETER PLAN	
<u>Year</u> 11/12	Principal Amt Outstanding \$0	Minimum Bond Reserve \$0	Capitalized <u>Interest</u> \$0	Bond Reserve Fund \$0	Reserve Fund (%)	Rate(%)	<u>Teeter Plan Participant</u> N	
D. AUTHORITY								

 Issuing Authority
 CDIAC Nbr
 Principal Amt

 Tustin Public Finance Authority
 1994-1676
 \$35,705,000.00

2012 MARKS ROOS FISCAL STATUS REPORT

<u>Date</u>	Amount(s)	Issuing Entity, County, Type of Debt, Purpose	Rating(s) <u>Enhancmt</u>	Type of	f <u>Role Participant</u>	Maturity Date/ <u>Type</u>	<u>Interest</u>
11-18-1998	\$4,185,000	Tustin Public Finance Authority Orange CDIAC Number: 1998-1671 Revenue bond Multiple Capital Improvements, Public Works Tustin Ranch	S:AAA M:Aaa Ins	Neg	(BC) Orrick Herrington (EN) FSA (TR) State Street Bank Corp (UW) PaineWebber	09-02-13 Comb	TIC: NIC:4.411

YEARLY FISCAL STATUS REPORT INFORMATION

A. FUND BALANCES	B. ISSUANCE FEE

	Principal Amt	Minimum Bond	Capitalized	Bond Reserve					
<u>Year</u>	Outstanding	Reserve	<u>Interest</u>	<u>Fund</u>	Issuance Cost				
11/12	\$0	\$0	\$0	\$0	\$0				
C. TEETER PLAN		D. INVESTMENT (D. INVESTMENT CONTRACT (Current Year Only)			E. PROFESSIONAL SERVICE FEE (Current Year Only)			
		Maturity	Commission	Interest		Service			
Teeter Plan Pa	rticipant	<u>Date</u>	Amount	<u>Earn</u>	Type of Service	<u>Amount</u>			
N			NR	NR					

F. LOCAL OBLIGORS

			Purcnase or	Loan Amount		Current rear	Denn	quency	
Type	<u>Issuer</u>	Date of Loan	Loan Amount	Outstanding	CDIAC Nbr	Admin Fees	Rate	Reported	Tax Type
Purchase	Tustin		\$4,185,000.00		1998-2175				
		Total	\$4,185,000.00	\$0.00					

2012 MARKS ROOS FISCAL STATUS REPORT

<u>Date</u>	Amount(s)	Issuing Entity, County, Type of Debt, Purpose	Rating(s) Enhancmt	Type of Sale	f <u>Role Participant</u>	Maturity Date/ <u>Type</u>	<u>Interest</u>
11-18-1998	\$4,185,000	Tustin Orange CDIAC Number: 1998-2175 Special assessment bond Street Construction and Improvements Refunding	NR	Neg	(BC) Orrick Herrington (TR) State Street Bank Corp (UW) Tustin PFA	09-02-13 Comb	TIC: NIC:8.17

LOCAL OBLIGOR INFORMATION

A. FUND BALANCES	Authority	B. DELINQUENCY	C. TEETER PLAN

	Principal Amt	Minimum Bond	Capitalized	Bond Reserve	Reserve		
<u>Year</u>	Outstanding	Reserve	<u>Interest</u>	Fund	Fund (%)	Rate(%)	Teeter Plan Participant
11/12	\$0	\$0	\$0	\$0		0	N

Issuing Authority	CDIAC Nbr	Principal Amt
Tustin Public Finance Authority	1998-1671	\$4,185,000.00

2012 MARKS ROOS FISCAL STATUS REPORT

<u>Date</u>	Amount(s)	Issuing Entity, <u>County, Type of Debt, Purpose</u>	Rating(s) <u>Enhancmt</u>	Type o Sale	f <u>Role Participant</u>	Maturity Date/ <u>Type</u>	<u>Interest</u>
11-11-1999	\$4,995,000	Tustin Public Finance Authority Orange CDIAC Number: 1999-1865 Revenue bond Multiple Capital Improvements, Public Works Tustin Ranch	S:AAA M:Aaa Ins	Neg	(BC) Orrick Herrington (EN) FSA (TR) State Street Bank Corp (UW) PaineWebber	09-02-13 Comb	TIC: NIC:5.007

YEARLY FISCAL STATUS REPORT INFORMATION

A. FUND BALANCES

B. ISSUANCE FEE

NR

C. TEETER PLAN D. INVESTMENT CONTRACT (Current Year Only) E. PROFESSIONAL SERVICE FEE (Current Year Only)

MaturityCommissionInterestService<u>Date</u><u>Amount</u><u>Earn</u><u>Type of Service</u><u>Amount</u>

NR

F. LOCAL OBLIGORS

N

Teeter Plan Participant

Purchase or **Current Year** Delinquency Loan Amount Rate Reported **Date of Loan** Loan Amount **Outstanding** CDIAC Nbr Admin Fees Tax Type **Type** <u>Issuer</u> Purchase Tustin \$4,995,000.00 1999-2008 \$4,995,000.00 \$0.00 Total

2012 MARKS ROOS FISCAL STATUS REPORT

<u>Date</u>	Amount(s)	Issuing Entity, <u>County, Type of Debt, Purpose</u>	Rating(s) Enhancmt	Type of <u>Sale</u>	Role Participant	Maturity Date/ <u>Type</u>	<u>Interest</u>
11-11-1999	\$4,995,000	Tustin Orange CDIAC Number: 1999-2008 Special assessment bond Multiple Capital Improvements, Public Works Tustin Ranch ReAD No 95-2 Refunding	NR	Neg	(BC) Orrick Herrington (TR) State Street Bank Corp (UW) Tustin PFA	09-02-13 Comb	TIC: NIC:8.17

LOCAL OBLIGOR INFORMATION

A. FUND BA	LANCES				Authority	B. DELINQUENCY	C. TEETER PLAN
<u>Year</u> 11/12	Principal Amt Outstanding \$0	Minimum Bond Reserve \$0	Capitalized <u>Interest</u> \$0	Bond Reserve Fund \$0	Reserve Fund (%)	<u>Rate(%)</u> 0.13	<u>Teeter Plan Participant</u> N

Issuing Authority	CDIAC Nbr	Principal Amt
Tustin Public Finance Authority	1999-1865	\$4,995,000.00

2012 MARKS ROOS FISCAL STATUS REPORT

<u>Date</u>	Amount(s)	Issuing Entity, <u>County, Type of Debt, Purpose</u>	Ratiı <u>Enh</u> a	ng(s) nncmt	Type of Sale	Role Participant	Maturity Date/ <u>Type</u>	<u>Interest</u>
10-25-2001	\$2,245,000	Tustin Public Finance Authority Orange CDIAC Number: 2001-1800 Revenue bond Multiple Capital Improvements, Public Works Tustin Ranch	S:AA M:Aa Ins		Neg	(BC) Orrick Herrington (EN) FSA (TR) State Street Bank Corp (UW) UBS PaineWebber	09-02-13 Serial	TIC: NIC:3.601

YEARLY FISCAL STATUS REPORT INFORMATION

A. FUND BALANCES	B. ISSUANCE FEE
A. FUND BALANCES	B. ISSUANCE F

	Principal Amt	Minimum Bond	Capitalized	Bond Reserve		
<u>Year</u>	Outstanding	Reserve	<u>Interest</u>	<u>Fund</u>	Issuance Cost	
11/12	\$0	\$0	\$0	\$0	\$0	
C. TEETER	PLAN	D. INVESTMENT	CONTRACT (Current Yea	ar Only)	E. PROFESSIONAL	SERVICE FEE (Current Year Only)
		Maturity	Commission	Interest		Service
Teeter Plan P	articipant	Date	Amount	<u>Earn</u>	Type of Service	<u>Amount</u>
N			NR	NR		

F. LOCAL OBLIGORS

			Purchase or	Loan Amount		Current Year	Deliı	quency	
Type	<u>Issuer</u>	Date of Loan	Loan Amount	Outstanding	CDIAC Nbr	Admin Fees	Rate	Reported	Tax Type
Purchase	Tustin		\$2,245,000.00		2001-1799				
		Total	\$2,245,000.00	\$0.00					

2012 MARKS ROOS FISCAL STATUS REPORT

Date Amoun	Issuing Entity, <u>County, Type of Debt, Purpose</u>	Rating(s) Enhancmt	Type of Sale	Role Participant	Maturity Date/ <u>Type</u>	<u>Interest</u>
10-25-2001 \$2,245,0	Tustin Orange CDIAC Number: 2001-1799 Special assessment bond Multiple Capital Improvements, Public Works Tustin Ranch ReAD No 95-2 Refunding	S:AAA M:Aaa Ins	Neg	(BC) Orrick Herrington (EN) FSA (UW) Tustin PFA	09-02-13 Serial	TIC: NIC:6.95

LOCAL OBLIGOR INFORMATION

A. FUND BA	ALANCES				Authority	B. DELINQUENCY	C. TEETER PLAN
	Principal Amt	Minimum Bond	Capitalized	Bond Reserve	Reserve		
<u>Year</u>	Outstanding	Reserve	<u>Interest</u>	<u>Fund</u>	Fund (%)	Rate(%)	Teeter Plan Participant
11/12	\$0	\$0	\$0	\$0		0	N

Issuing Authority	CDIAC Nbr	Principal Amt
Tustin Public Finance Authority	2001-1800	\$2,245,000.00

2012 MARKS ROOS FISCAL STATUS REPORT

<u>Date</u>	Amount(s)	Issuing Entity, County, Type of Debt, Purpose	Rating(s) Enhancmt	Type of <u>Sale</u>	Role Participant	Maturity Date/ <u>Type</u>	<u>Interest</u>
07-23-2003	\$3,985,000	Auburn Valley Public Financing Authority Placer CDIAC Number: 2003-1319 Revenue bond Wastewater Collection, Treatment	NR	Neg	(BC) Cameron Weist (TR) US Bank NA (UW) US Bancorp Piper	10-01-27 Comb	TIC: 4.913 NIC:
		Refunding					

YEARLY FISCAL STATUS REPORT INFORMATION

A. FUND BALANCES	B. ISSUANCE FEE
------------------	-----------------

<u>Year</u> 11/12	Outstanding \$2,755,000	Reserve \$165,000	Capitalized <u>Interest</u> \$0	Fund \$165,000	<u>Issuance Cost</u> \$0		
С. ТЕЕТЕР	R PLAN	D. INVESTMENT	CONTRACT (Current	Year Only)	E. PROFESSIONAL	SERVICE FEE (Curre	ent Year Only)
		Maturity	Commission	Interest		Service	
Teeter Plan	<u>Participant</u>	<u>Date</u>	<u>Amount</u>	<u>Earn</u>	Type of Service	<u>Amount</u>	
N			NR	NR	Administration	\$2,200	

			Purchase or	Loan Amount		Current Year	Delir	quency	
Type	Issuer	Date of Loan	Loan Amount	Outstanding	CDIAC Nbr	Admin Fees	Rate	Reported	Tax Type
Loan	Auburn Valley Community Services District	07-03-2003	\$2,490,000.00	\$2,755,000.00			0		
Purchase	Auburn Valley Community Services District		\$1,495,000.00		2004-0051				
		Total	\$3,985,000.00	\$2,755,000.00					

2012 MARKS ROOS FISCAL STATUS REPORT

<u>Date</u>	Amount(s)	Issuing Entity, County, Type of Debt, Purpose	Rating(s) Enhancmt	Type of <u>Sale</u>	Role Participant	Maturity Date/ <u>Type</u>	<u>Interest</u>
07-23-2003	\$1,495,000	Auburn Valley Community Services District Placer CDIAC Number: 2004-0051 Special assessment bond Wastewater Collection, Treatment Spyglass Circle ReAD Refunding	NR	Neg	(BC) Cameron Weist (TR) US Bank NA (UW) Auburn Vly PFA	10-01-27 Serial	TIC: NIC:

LOCAL OBLIGOR INFORMATION

A. FUND B	SALANCES		Authority	B. DELINQUENCY	C. TEETER PLAN		
	Principal Amt	Minimum Bond	Capitalized	Bond Reserve	Reserve		
<u>Year</u>	Outstanding	Reserve	<u>Interest</u>	Fund	Fund (%)	Rate(%)	Teeter Plan Participant
11/12	\$1,193,500	\$0	\$0	\$0		0.02	N

Issuing Authority	CDIAC Nbr	Principal Amt
Auburn Valley Public Financing Authority	2003-1319	\$3,985,000.00

2012 MARKS ROOS FISCAL STATUS REPORT

<u>Date</u>	Amount(s)	Issuing Entity, County, Type of Debt, Purpose	Rating(s) Enhancmt	Type of <u>Sale</u>	f <u>Role Participant</u>	Maturity Date/ <u>Type</u>	<u>Interest</u>
06-23-1999	\$47,800,000	Lincoln Public Finance Authority Placer CDIAC Number: 1999-1161 Revenue bond Multiple Capital Improvements, Public Works Twelve Bridges AD No 95-1	NR	Neg	(BC) Orrick Herrington (FA) The PFM Group (TR) US Bank Corp Trust (UW) US Bancorp Piper	09-02-25 Comb	TIC: NIC:6.174

YEARLY FISCAL STATUS REPORT INFORMATION

A. FUND BALANCES	B. ISSUANCE FEE

<u>Year</u> 11/12	Principal Amt Outstanding \$0	Minimum Bond <u>Reserve</u> \$0	Capitalized <u>Interest</u> \$0	Bond Reserve Fund \$0	<u>Issuance Cost</u> \$0
C. TEETER PLAN		D. INVESTMENT CONTRACT (Current Year Only)			E. PROFESSIONAL SERVICE FEE (Current Year Only)

Maturity Commission Interest Service

Maturity Commission Interest

Teeter Plan Participant
N

NR

Maturity Commission Interest

Earn Type of Service Amount
NR

NR

			Purchase or	Loan Amount		Current Year	Delir	quency	
Type	<u>Issuer</u>	Date of Loan	Loan Amount	Outstanding	CDIAC Nbr	Admin Fees	Rate	Reported	Tax Type
Purchase	Lincoln		\$47,800,000.00		1999-1164	\$0.00			
		Total	\$47,800,000.00	\$0.00					



2012 MARKS ROOS FISCAL STATUS REPORT

<u>Date</u>	Amount(s)	Issuing Entity, County, Type of Debt, Purpose	Rating(s) <u>Enhancmt</u>	Type o Sale	f <u>Role Participant</u>	Maturity Date/ <u>Type</u>	<u>Interest</u>
06-23-1999	\$47,800,000	Lincoln Placer CDIAC Number: 1999-1164 Special assessment bond Multiple Capital Improvements, Public Works Twelve Bridges AD No 95-1	NR	Neg	(BC) Orrick Herrington (FA) The PFM Group (PU) Lincoln PFA (TR) US Bank Corp Trust	09-02-25 Comb	TIC: NIC:6.174

LOCAL OBLIGOR INFORMATION

A. FUND BALAN	ICES					B. DELINQUENCY	C. TEETER PLAN	
					Authority			
_		 	~	_	 Dagawaya			

	Principai Amt	Minimum Bona	Capitalized	Bona Reserve	IXCSCI VC		
<u>Year</u>	Outstanding	Reserve	Interest	Fund	Fund (%)	Rate(%)	Teeter Plan Participant
11/12	\$28,970,000	\$0	\$0	\$0		0.81	N

D. AUTHORITY

Issuing AuthorityCDIAC NbrPrincipal AmtLincoln Public Finance Authority2011-1224\$41,800,000.00

LOCAL OBLIGOR INFORMATION

A. FUND BALANCES		B. DELINQUENCY	C. TEETER PLAN
	Authority	•	

	Principal Amt	Minimum Bond	Capitalized	Bond Reserve	Reserve		
<u>Year</u>	Outstanding	Reserve	Interest	Fund	Fund (%)	Rate(%)	Teeter Plan Participant
11/12	\$28,970,000	\$0	\$0	\$0		0.81	N

D. AUTHORITY

<u>Issuing Authority</u>	CDIAC Nbr	Principal Amt
Lincoln Public Finance Authority	1999-1161	\$47,800,000.00

MISCELLANEOUS

Issue 1999-1161 will be removed from issue 1999-1164 on the 11/12 MKR Calendar after it's been published.

2012 MARKS ROOS FISCAL STATUS REPORT

<u>Date</u>	Amount(s)	Issuing Entity, County, Type of Debt, Purpose	Rating(s) <u>Enhancmt</u>	Type of	f <u>Role Participant</u>	Maturity Date/ <u>Type</u>	<u>Interest</u>
12-05-2000	\$12,275,000	Lincoln Public Finance Authority Placer CDIAC Number: 2000-1756 Revenue bond Multiple Capital Improvements, Public Works	NR	Neg	(BC) Orrick Herrington (FA) The PFM Group (TR) US Bank Corp Trust (UW) US Bancorp Piper	09-15-17 Serial	TIC: NIC:5.713
		Refunding					

YEARLY FISCAL STATUS REPORT INFORMATION

A. FUND BALANCES	B. ISSUANCE FEE
------------------	-----------------

	Principal Amt	Minimum Bond	Capitalized	Bond Reserve				
<u>Year</u>	Outstanding	Reserve	<u>Interest</u>	<u>Fund</u>	Issuance Cost			
11/12	\$2,655,000	\$337,500	\$0	\$367,515	\$0			
C. TEETER PLAN		D. INVESTMENT CONTRACT (Current Year Only)			E. PROFESSIONAL SERVICE FEE (Current Year Only)			
		Maturity	Commission	Interest		Service		
Teeter Plan P	<u>Participant</u>	<u>Date</u>	Amount	<u>Earn</u>	Type of Service	<u>Amount</u>		
N		9/15/2017	NR	NR				

			Purchase or	Loan Amount		Current Year	Delin	quency	
Type	Issuer	Date of Loan	Loan Amount	Outstanding	CDIAC Nbr	Admin Fees	Rate	Reported	Tax Type
Loan	Lincoln	12-05-2000	\$425,000.00	\$10,000.00		\$0.00	0		
Loan	Lincoln	12-05-2000	\$1,035,000.00	\$80,000.00		\$0.00	0		
Loan	Lincoln	12-05-2000	\$2,890,000.00	\$500,000.00		\$0.00	0		
Loan	Lincoln	12-05-2000	\$660,000.00	\$0.00		\$0.00	0		
Loan	Lincoln	12-05-2000	\$2,470,000.00	\$285,000.00		\$0.00	0		
Loan	Lincoln	12-05-2000	\$3,155,000.00	\$1,495,000.00		\$0.00	0		
Loan	Lincoln	12-05-2000	\$1,640,000.00	\$285,000.00		\$0.00	0		
		Total	\$12,275,000.00	\$2,655,000.00					

2012 MARKS ROOS FISCAL STATUS REPORT

MISCELLANEOUS

Nicolaus Rd ReAD No 1994-2 Ltd Oblig Refunding \$660,000 Matured in 9-1-2001.

2012 MARKS ROOS FISCAL STATUS REPORT

<u>Date</u>	Amount(s)	Issuing Entity, County, Type of Debt, Purpose	Rating(s) Enhancmt	Type of <u>Sale</u>	Role Participant	Maturity Date/ <u>Type</u>	<u>Interest</u>
07-19-2001	\$15,550,000	Lincoln Public Finance Authority Placer CDIAC Number: 2001-1445 Revenue bond Multiple Capital Improvements, Public Works Twelve Bridges	NR	Neg	(BC) Orrick Herrington (FA) The PFM Group (TR) US Bank Corp Trust (UW) US Bancorp Piper	09-02-27 Comb	TIC: NIC:6.127

YEARLY FISCAL STATUS REPORT INFORMATION

A. FUND BALANCES	B. ISSUANCE FEE
------------------	-----------------

NR

<u>Year</u> 11/12	Principal Amt Outstanding \$0	Minimum Bond <u>Reserve</u> \$0	Capitalized <u>Interest</u> \$0	Bond Reserve Fund \$0	<u>Issuance Cost</u> \$0
C. TEETER PLAN		D. INVESTMENT	CONTRACT (Current	Year Only)	E. PROFESSIONAL SERVICE FEE (Current Year Only)

MaturityCommissionInterestServiceTeeter Plan ParticipantDateAmountEarnType of ServiceAmount

F. LOCAL OBLIGORS

N

			Purchase or	Loan Amount		Current Year	Delir	quency	
Type	<u>Issuer</u>	Date of Loan	Loan Amount	Outstanding	CDIAC Nbr	Admin Fees	Rate	Reported	Tax Type
Purchase	Lincoln		\$15,550,000.00		2001-1446	\$0.00			
		Total	\$15,550,000.00	\$0.00					

NR



2012 MARKS ROOS FISCAL STATUS REPORT

<u>Date</u>	Amount(s)	Issuing Entity, <u>County, Type of Debt, Purpose</u>	Rating(s) <u>Enhancmt</u>	Type of Sale	f <u>Role Participant</u>	Maturity Date/ <u>Type</u>	Interest
07-19-2001	\$15,550,000	Lincoln Placer CDIAC Number: 2001-1446 Special assessment bond Multiple Capital Improvements, Public Works Twelve Bridges AD No 95-1	NR	Neg	(BC) Orrick Herrington (FA) The PFM Group (PU) Lincoln PFA (TR) US Bank Corp Trust	09-02-27 Comb	TIC: NIC:6.127

LOCAL OBLIGOR INFORMATION

A. FUND BAI	ANCES		B. DELINOUENCY	C. TEETER PLAN			
					Authority		
	Principal Amt	Minimum Bond	Capitalized	Bond Reserve	Reserve		
<u>Year</u>	Outstanding	Reserve	Interest	Fund	Fund (%)	Rate(%)	Teeter Plan Participant

11/12 \$11,185,000 \$0 \$0 \$0 0.82 N

D. AUTHORITY

Issuing AuthorityCDIAC NbrPrincipal AmtLincoln Public Finance Authority2011-1224\$41,800,000.00

LOCAL OBLIGOR INFORMATION

A. FUND BAI	LANCES		Authority	B. DELINQUENCY	C. TEETER PLAN		
	Principal Amt	Minimum Bond	Capitalized	Bond Reserve	Reserve		
<u>Year</u>	Outstanding	Reserve	<u>Interest</u>	<u>Fund</u>	Fund (%)	Rate(%)	Teeter Plan Participant
11/12	\$11,185,000	\$0	\$0	\$0		0.82	N

D. AUTHORITY

Issuing Authority	CDIAC Nbr	Principal Amt
Lincoln Public Finance Authority	2001-1445	\$15,550,000.00

MISCELLANEOUS

Issue 2001-1445 will be removed from issue 2001-1446 on the 11/12 MKR Calendar after it's been published.

2012 MARKS ROOS FISCAL STATUS REPORT

<u>Date</u>	Amount(s)	Issuing Entity, County, Type of Debt, Purpose	Rating(s) Enhancmt	Type of <u>Sale</u>	Role Participant	Maturity Date/ <u>Type</u>	<u>Interest</u>
10-06-2004	\$8,720,000	Lincoln Public Finance Authority Placer CDIAC Number: 2004-1506 Tax allocation bond Redevelopment, Multiple Purposes Series A	S:AAA/A-	Neg	(BC) Orrick Herrington (FA) The PFM Group (EN) Ambac (TR) US Bank NA (UW) Piper Jaffray & Co	09-15-26 Comb	TIC: NIC:4.544

YEARLY FISCAL STATUS REPORT INFORMATION

A. FUND BALANCES	B. ISSUANCE FEE
------------------	-----------------

	Principal Amt	Minimum Bond	Capitalized	Bond Reserve	
<u>Year</u>	Outstanding	Reserve	<u>Interest</u>	<u>Fund</u>	Issuance Cost
11/12	\$8,720,000	\$872,000	\$0	\$872,000	\$0

C. TEETER PLAN D. INVESTMENT CONTRACT (Current Year Only) E. PROFESSIONAL SERVICE FEE (Current Year Only)

MaturityCommissionInterestServiceTeeter Plan ParticipantDateAmountEarnType of ServiceAmountYNRNRFiscal Agent\$2,500

F. LOCAL OBLIGORS

			Purchase or	Loan Amount		Current Year	Delir	quency	
Type	<u>Issuer</u>	Date of Loan	Loan Amount	Outstanding	CDIAC Nbr	Admin Fees	Rate	Reported	Tax Type
Loan	Lincoln Redevelopment Agency	10-06-2004	\$8,720,000.00	\$8,720,000.00		\$0.00	0	06-30-2012	Property tax increment
		Total	\$8,720,000.00	\$8,720,000.00					

2012 MARKS ROOS FISCAL STATUS REPORT

E. PROFESSIONAL SERVICE FEE (Current Year Only)

<u>Date</u>	Amount(s)	Issuing Entity, County, Type of Debt, Purpose	Rating(s) Enhancmt	Type of <u>Sale</u>	f <u>Role Participant</u>	Maturity Date/ <u>Type</u>	<u>Interest</u>
10-06-2004	\$2,370,000	Lincoln Public Finance Authority Placer CDIAC Number: 2004-1767 Tax allocation bond Multifamily Housing Hsg Set-Aside Series B Federally Taxable	S:AAA/A- Ins	Neg	(BC) Orrick Herrington (FA) The PFM Group (EN) Ambac (TR) US Bank NA (UW) Piper Jaffray & Co	09-15-33 Comb	TIC: NIC:5.75

YEARLY FISCAL STATUS REPORT INFORMATION

B. ISSUANCE FEE A. FUND BALANCES

Principal Amt **Minimum Bond** Capitalized **Bond Reserve Issuance Cost Year Outstanding** Reserve **Interest** Fund 11/12 \$2,110,000 \$169,085 \$0 \$169,085

C. TEETER PLAN D. INVESTMENT CONTRACT (Current Year Only)

Service Maturity Commission Interest **Teeter Plan Participant Type of Service Amount Date Amount Earn** Y NR NR Fiscal Agent \$2,500

F. LOCAL OBLIGORS

			Purchase or	Loan Amount		Current Year	Delin	quency	
Type	<u>Issuer</u>	Date of Loan	Loan Amount	Outstanding	CDIAC Nbr	Admin Fees	Rate	Reported	Tax Type
Loan	Lincoln Redevelopment Agency	10-06-2004	\$2,370,000.00	\$2,110,000.00			0	06-30-2012	Property tax increment
		Total	\$2,370,000.00	\$2,110,000.00					

2012 MARKS ROOS FISCAL STATUS REPORT

<u>Date</u>	Amount(s)	Issuing Entity, County, Type of Debt, Purpose	Rating(s) <u>Enhancmt</u>	Type of Sale	f <u>Role Participant</u>	Maturity Date/ <u>Type</u>	<u>Interest</u>
05-08-2007	\$102,870,000	Lincoln Public Finance Authority Placer CDIAC Number: 2007-0377 Revenue bond Multiple Capital Improvements, Public Works Series A & Sub Series B, CFD No 2003-1	S:AAA M:Aaa/Baa2 Ins	Neg	(BC) Orrick Herrington (FA) The PFM Group (EN) Ambac (TR) US Bank NA (UW) Piper Jaffray & Co	09-01-34 Comb	TIC: NIC:4.621

YEARLY FISCAL STATUS REPORT INFORMATION

A. FUND BALANCES	B. ISSUANCE FEE
A. FUND BALANCES	B. ISSUANCE FE

	Principal Amt	Minimum Bond	Capitalized	Bond Reserve	
<u>Year</u>	Outstanding	Reserve	Interest	<u>Fund</u>	Issuance Cost
11/12	\$97,570,000	\$7,076,862	\$0	\$9,069,339	\$0

NR

E. PROFESSIONAL SERVICE FEE (Current Year Only) C. TEETER PLAN D. INVESTMENT CONTRACT (Current Year Only)

> Service Commission Interest Maturity Type of Service **Amount Date Amount** Earn

NR

N

F. LOCAL OBLIGORS

Teeter Plan Participant

			Purchase or	Loan Amount		Current Year	Delir	quency	
Type	<u>Issuer</u>	Date of Loan	Loan Amount	Outstanding	CDIAC Nbr	Admin Fees	Rate	Reported	Tax Type
Purchase	Lincoln CFD No 2003-1		\$102,870,000.00		2007-0378	\$0.00			
		Total	\$102,870,000.00	\$0.00					

2012 MARKS ROOS FISCAL STATUS REPORT

<u>Date</u>	Amount(s)	Issuing Entity, <u>County, Type of Debt, Purpose</u>	Rating(s) <u>Enhancmt</u>	Type of <u>Sale</u>	f <u>Role Participant</u>	Maturity Date/ <u>Type</u>	<u>Interest</u>
05-08-2007	\$102,870,000	Lincoln CFD No 2003-1 Placer CDIAC Number: 2007-0378 Limited tax obligation bond Multiple Capital Improvements, Public Works Lincoln Crossing Refunding	NR	Neg	(BC) Orrick Herrington (FA) The PFM Group (PU) Lincoln PFA (TR) US Bank NA	09-01-34 Term	TIC: NIC:4.954

LOCAL OBLIGOR INFORMATION

A. FUND BA	ALANCES		Authority	B. DELINQUENCY	C. TEETER PLAN		
	Principal Amt	Minimum Bond	Capitalized	Bond Reserve	Reserve	7	
<u>Year</u>	<u>Outstanding</u>	Reserve	<u>Interest</u>	<u>Fund</u>	<u>Fund (%)</u>	Rate(%)	Teeter Plan Participant
11/12	\$97,570,000	\$7,076,862	\$0	\$9,069,339	100	13	N

D. AUTHORITY

Issuing Authority	CDIAC Nbr	Principal Amt
Lincoln Public Finance Authority	2007-0377	\$102,870,000.00

2012 MARKS ROOS FISCAL STATUS REPORT

<u>Date</u>	Amount(s)	Issuing Entity, County, Type of Debt, Purpose	Rating(s) Enhancmt	Type of <u>Sale</u>	Role Participant	Maturity Date/ <u>Type</u>	<u>Interest</u>
10-24-2011	\$41,800,000	Lincoln Public Finance Authority Placer CDIAC Number: 2011-1224 Revenue bond Multiple Capital Improvements, Public Works Twelve Bridges Series A & Sub B Refunding	S:AA+/A- Ins	Neg	(BC) Orrick Herrington (FA) The PFM Group (EN) Assured Guaranty Corp (TR) US Bank NA (UW) Piper Jaffray & Co	09-02-27 Comb	TIC: NIC:4.627

YEARLY FISCAL STATUS REPORT INFORMATION

A. FUND BALANCES	B. ISSUANCE FEE
------------------	-----------------

	Principal Amt	Minimum Bond	Capitalized	Bond Reserve		
<u>Year</u>	Outstanding	Reserve	<u>Interest</u>	<u>Fund</u>	Issuance Cost	
11/12	\$41,800,000	\$3,912,769	\$0	\$3,912,769	\$984,777	
C. TEETER PLAN		D. INVESTMENT	D. INVESTMENT CONTRACT (Current Year Only)			SERVICE FEE (Current Year Only)
		Maturity	Commission	Interest		Service
Teeter Plan P	<u>'articipant</u>	Date	Amount	<u>Earn</u>	Type of Service	<u>Amount</u>
N		9/2/2027	NR	NR		

F. LOCAL OBLIGORS

			Purchase or	Loan Amount		Current Year	Delin	quency	
Type	<u>Issuer</u>	Date of Loan	Loan Amount	Outstanding	CDIAC Nbr	Admin Fees	Rate	Reported	Tax Type
Purchase	Lincoln		\$47,800,000.00		1999-1164	\$0.00			
Purchase	Lincoln		\$15,550,000.00		2001-1446	\$0.00			
		Total	\$63,350,000.00	\$0.00					



2012 MARKS ROOS FISCAL STATUS REPORT

C TEETED DI AN

D. DEL INOLIENOS

		Issuing Entity,	Rating(s)	Type of		Maturity Date/	
<u>Date</u>	Amount(s)	County, Type of Debt, Purpose	<u>Enhancmt</u>	Sale	Role Participant	<u>Type</u>	<u>Interest</u>
06-23-1999	\$47,800,000	Lincoln Placer CDIAC Number: 1999-1164 Special assessment bond Multiple Capital Improvements, Public Works Twelve Bridges AD No 95-1	NR	Neg	(BC) Orrick Herrington (FA) The PFM Group (PU) Lincoln PFA (TR) US Bank Corp Trust	09-02-25 Comb	TIC: NIC:6.174

LOCAL OBLIGOR INFORMATION

A. FUND BAL	MICED					B. DELINQUENCY	C. TEETER PLAN	
					Authority	•		
	Principal Amt	Minimum Bond	Capitalized	Bond Reserve	Reserve			

	i i incipai Aint	Millimum Dona	Capitanzcu	Dona Reserve			
Year	Outstanding	Reserve	<u>Interest</u>	Fund	Fund (%)	Rate(%)	Teeter Plan Participant
11/12	\$28,970,000	\$0	\$0	\$0		0.81	N

D. AUTHORITY

Issuing AuthorityCDIAC NbrPrincipal AmtLincoln Public Finance Authority2011-1224\$41,800,000.00

LOCAL OBLIGOR INFORMATION

A. FUND B	BALANCES				Authority	B. DELINQUENCY	C. TEETER PLAN
	Principal Amt	Minimum Bond	Capitalized	Bond Reserve	Reserve		
<u>Year</u>	Outstanding	Reserve	<u>Interest</u>	Fund	Fund (%)	Rate(%)	Teeter Plan Participant
11/12	\$28,970,000	\$0	\$0	\$0		0.81	N

D. AUTHORITY

A PUNID DAT ANCEC

Issuing Authority	CDIAC Nbr	Principal Amt
Lincoln Public Finance Authority	1999-1161	\$47,800,000.00

MISCELLANEOUS

Issue 1999-1161 will be removed from issue 1999-1164 on the 11/12 MKR Calendar after it's been published.



2012 MARKS ROOS FISCAL STATUS REPORT

<u>Date</u>	Amount(s)	Issuing Entity, <u>County, Type of Debt, Purpose</u>	Rating(s) <u>Enhancmt</u>	Type of Sale	f <u>Role Participant</u>	Maturity Date/ <u>Type</u>	Interest
07-19-2001	\$15,550,000	Lincoln Placer CDIAC Number: 2001-1446 Special assessment bond Multiple Capital Improvements, Public Works Twelve Bridges AD No 95-1	NR	Neg	(BC) Orrick Herrington (FA) The PFM Group (PU) Lincoln PFA (TR) US Bank Corp Trust	09-02-27 Comb	TIC: NIC:6.127

LOCAL OBLIGOR INFORMATION

A. FUND E	BALANCES					B. DELINOUENCY	C. TEETER PLAN
11,101,21					Authority	zvzzzn (gezne z	0, 122, 121, 121, 1
	Principal Amt	Minimum Bond	Capitalized	Bond Reserve	Reserve		
<u>Year</u>	Outstanding	Reserve	Interest	Fund	Fund (%)	Rate(%)	Teeter Plan Participant

 Year
 Outstanding
 Reserve
 Interest
 Fund
 Fund (%)
 Rate(%)
 I

 11/12
 \$11,185,000
 \$0
 \$0
 \$0
 0.82
 N

D. AUTHORITY

Issuing AuthorityCDIAC NbrPrincipal AmtLincoln Public Finance Authority2011-1224\$41,800,000.00

LOCAL OBLIGOR INFORMATION

A. FUND B	ALANCES				Authority	B. DELINQUENCY	C. TEETER PLAN
	Principal Amt	Minimum Bond	Capitalized	Bond Reserve	Reserve		
<u>Year</u>	Outstanding	Reserve	<u>Interest</u>	Fund	Fund (%)	Rate(%)	Teeter Plan Participant
11/12	\$11,185,000	\$0	\$0	\$0		0.82	N

D. AUTHORITY

Issuing Authority	CDIAC Nbr	Principal Amt
Lincoln Public Finance Authority	2001-1445	\$15,550,000.00

MISCELLANEOUS

Issue 2001-1445 will be removed from issue 2001-1446 on the 11/12 MKR Calendar after it's been published.

2012 MARKS ROOS FISCAL STATUS REPORT

<u>Date</u>	Amount(s)	Issuing Entity, <u>County, Type of Debt, Purpose</u>	Rating(s) <u>Enhancmt</u>	Type of <u>Sale</u>	Role Participant	Maturity Date/ <u>Type</u>	Interest
01-15-2004	\$12,575,000	Rocklin Public Financing Authority Placer CDIAC Number: 2004-0044 Revenue bond Multiple Capital Improvements, Public Works Sr Series CFD Nos 6, 8 & 9 Refunding	S:AAA F:AAA Ins	Neg	(BC) Jones Hall (FA) Northcross Hill Ach (EN) FSA (TR) US Bank NA (UW) RBC Dain Rauscher	09-01-25 Comb	TIC: NIC:4.299

YEARLY FISCAL STATUS REPORT INFORMATION

A. FUND BALANCES	B. ISSUANCE FEE
------------------	-----------------

<u>Year</u> 11/12	Principal Amt Outstanding \$9,135,000	Minimum Bond <u>Reserve</u> \$444,655	Capitalized <u>Interest</u> \$0	Bond Reserve Fund \$444,849	<u>Issuance Cost</u> \$0	
C. TEETER I	PLAN	D. INVESTMENT	CONTRACT (Current	Year Only)	E. PROFESSIONAL	SERVICE FEE (Current Year Only)
		Maturity	Commission	Interest		Service
Teeter Plan Pa	articipant	<u>Date</u>	<u>Amount</u>	<u>Earn</u>	Type of Service	<u>Amount</u>
N			NR	NR	Disclosure	\$999
					Consultant	\$12,930

F. LOCAL OBLIGORS

			Purchase or	Loan Amount		Current Year	Delin	quency	
Type	<u>Issuer</u>	Date of Loan	Loan Amount	Outstanding	CDIAC Nbr	Admin Fees	Rate	Reported	Tax Type
Purchase	Rocklin CFD No 8		\$5,780,000.00		1999-1563	\$4,643.00			
Purchase	Rocklin CFD No 9		\$6,890,000.00		1999-1564	\$4,643.00			
Purchase	Rocklin CFD No 6		\$2,240,000.00		1999-1565	\$4,643.00			
Purchase	Rocklin Public Financing Authority		\$1,455,000.00		2004-0045				
		Total	\$16,365,000.00	\$0.00					

2012 MARKS ROOS FISCAL STATUS REPORT

<u>Date</u>	Amount(s)	Issuing Entity, County, Type of Debt, Purpose	Rating(s) Enhancmt	Type of <u>Sale</u>	f <u>Role Participant</u>	Maturity Date/ <u>Type</u>	<u>Interest</u>
01-15-2004	\$1,455,000	Rocklin Public Financing Authority Placer CDIAC Number: 2004-0045 Revenue bond Multiple Capital Improvements, Public Works Sub Series CFD Nos 6, 8 & 9 Refunding	NR	Neg	(BC) Jones Hall (FA) Northcross Hill Ach (TR) US Bank NA (UW) RBC Dain Rauscher	09-01-21 Serial	TIC: NIC:5.194

YEARLY FISCAL STATUS REPORT INFORMATION

B. ISSUANCE FEE

<u>Year</u> 11/12	Principal Amt Outstanding \$980,000	Minimum Bond <u>Reserve</u> \$129,753	Capitalized <u>Interest</u> \$0	Bond Reserve Fund \$131,260	<u>Issuance Cost</u> \$0		
C. TEETER	R PLAN	D. INVESTMENT	CONTRACT (Current	Year Only)	E. PROFESSIONAL	SERVICE FEE (Current Year Onl	y)
		Maturity	Commission	Interest		Service	
Teeter Plan	<u>Participant</u>	<u>Date</u>	Amount	<u>Earn</u>	Type of Service	<u>Amount</u>	
N			NR	NR	Disclosure	\$1,249	
					Consultant	\$12,282	

2012 MARKS ROOS FISCAL STATUS REPORT

<u>Date</u>	Amount(s)	Issuing Entity, County, Type of Debt, Purpose	Rating(s) Enhancmt	Type of <u>Sale</u>	Role Participant	Maturity Date/ <u>Type</u>	<u>Interest</u>
07-29-1999	\$5,780,000	Rocklin CFD No 8 Placer CDIAC Number: 1999-1563 Limited tax obligation bond Multiple Capital Improvements, Public Works Sunset West-Park Dr	NR	Neg	(BC) Jones Hall (FA) Project Fin Assoc (PU) Rocklin PFA (TR) US Bank Corp Trust	09-01-25 Serial	TIC: NIC:6.103

LOCAL OBLIGOR INFORMATION

A. FUND BALA	NCES					B. DELINQUENCY	C. TEETER PLAN
					Authority	•	
]	Principal Amt	Minimum Bond	Capitalized	Bond Reserve	Reserve		

Capitalized Minimum Bond Bond Reserve <u>Year</u> 11/12 Rate(%) **Teeter Plan Participant** Outstanding Reserve **Interest Fund** Fund (%) \$4,115,000 \$0 \$0 N 0.95

D. AUTHORITY

Issuing AuthorityCDIAC NbrPrincipal AmtRocklin Public Financing Authority2004-0044\$12,575,000.00

2012 MARKS ROOS FISCAL STATUS REPORT

		Issuing Entity,	Rating(s)	Type o	f	Maturity Date/	
<u>Date</u>	Amount(s)	County, Type of Debt, Purpose	Enhancmt	<u>Sale</u>	Role Participant	<u>Type</u>	<u>Interest</u>
07-29-1999	\$6,890,000	Rocklin CFD No 9 Placer CDIAC Number: 1999-1564 Limited tax obligation bond Multiple Capital Improvements, Public Works Sunset West-West/Blue Oaks	NR	Neg	(BC) Jones Hall (FA) Project Fin Assoc (PU) Rocklin PFA (TR) US Bank Corp Trust	09-01-25 Serial	TIC: NIC:6.103

LOCAL OBLIGOR INFORMATION

A. FUND BALANCES	B. DELINQUI	ENCY C. TEETER PLAN
------------------	-------------	---------------------

	Principal Amt	Minimum Bond	Capitalized	Bond Reserve	Keserve		
<u>Year</u>	Outstanding	Reserve	Interest	Fund	Fund (%)	Rate(%)	Teeter Plan Participant
11/12	\$4,900,000	\$0	\$0	\$0		0.49	N

D. AUTHORITY

Issuing AuthorityCDIAC NbrPrincipal AmtRocklin Public Financing Authority2004-0044\$12,575,000.00

2012 MARKS ROOS FISCAL STATUS REPORT

<u>Date</u>	Amount(s)	Issuing Entity, County, Type of Debt, Purpose	Rating(s) <u>Enhancmt</u>	Type of Sale	f <u>Role Participant</u>	Maturity Date/ <u>Type</u>	<u>Interest</u>
07-29-1999	\$2,240,000	Rocklin CFD No 6 Placer CDIAC Number: 1999-1565 Limited tax obligation bond Multiple Capital Improvements, Public Works Sunset West-Drainage	NR	Neg	(BC) Jones Hall (FA) Project Fin Assoc (PU) Rocklin PFA (TR) US Bank Corp Trust	09-01-25 Serial	TIC: NIC: 6.103

LOCAL OBLIGOR INFORMATION

A. FUND BALANCES		B. DELINQUENCY	C. TEETER PLAN
	Authority	•	

	Principal Amt	Minimum Bond	Capitalized	Bond Reserve	Reserve		
<u>Year</u>	Outstanding	Reserve	<u>Interest</u>	Fund	Fund (%)	Rate(%)	Teeter Plan Participant
11/12	\$1,590,000	\$0	\$0	\$0		0.77	N

D. AUTHORITY

Issuing AuthorityCDIAC NbrPrincipal AmtRocklin Public Financing Authority2004-0044\$12,575,000.00

2012 MARKS ROOS FISCAL STATUS REPORT

Disclosure

\$1,950

<u>Date</u>	Amount(s)	Issuing Entity, <u>County, Type of Debt, Purpose</u>	Rating(s) <u>Enhanemt</u>	Type of <u>Sale</u>	Role Participant	Maturity Date/ <u>Type</u>	<u>Interest</u>
07-17-1998	\$32,715,000	Roseville Finance Authority Placer CDIAC Number: 1998-1531 Revenue bond Multiple Capital Improvements, Public Works 1998 Northeast CFD Refunding	S:AAA M:Aaa Ins	Neg	(BC) Nossaman Guthner (FA) Pacific Financial (EN) FSA (TR) US Bank Corp Trust (UW) PaineWebber	09-01-21 Comb	TIC: 5.028 NIC:

YEARLY FISCAL STATUS REPORT INFORMATION

A. FUND BALANCES B.	B. ISSUANCE FEE
---------------------	-----------------

<u>Year</u> 11/12	Principal Amt Outstanding \$7,340,000	Minimum Bond Reserve \$952,750	Capitalized <u>Interest</u> \$0	Bond Reserve Fund \$953,710	<u>Issuance Cost</u> \$0	
C. TEETER	PLAN	D. INVESTMENT C	ONTRACT (Current Year	Only)	E. PROFESSIONAL	SERVICE FEE (Current Year Only)
		Maturity	Commission	Interest		Service
Teeter Plan P	articipant	<u>Date</u>	<u>Amount</u>	<u>Earn</u>	Type of Service	<u>Amount</u>
N		11/30/2008	\$0	\$0	Fiscal Agent	\$3,000
					Consultant	\$6,829

F. LOCAL OBLIGORS

			Purchase or	Loan Amount		Current Year	Delin	quency	
Type	<u>Issuer</u>	Date of Loan	Loan Amount	Outstanding	CDIAC Nbr	Admin Fees	Rate	Reported	Tax Type
Purchase	Roseville Northwest CFD No 1		\$32,030,000.00		1998-1532	\$0.00			
Purchase	Roseville Northeast CFD No 1		\$19,000,000.00		2001-0012				
Purchase	Roseville Northeast CFD No 2		\$13,700,000.00		2001-0013	\$11,779.00			
		Total	\$64,730,000.00	\$0.00					

MISCELLANEOUS

Issue 2001-0012 Matured on 9-1-2008 leaving 2 LOBs outstanding.

2012 MARKS ROOS FISCAL STATUS REPORT

<u>Date</u>	Amount(s)	Issuing Entity, County, Type of Debt, Purpose	Rating(s) <u>Enhancmt</u>	Type of Sale	f <u>Role Participant</u>	Maturity Date/ <u>Type</u>	<u>Interest</u>
07-17-1998	\$32,030,000	Roseville Northwest CFD No 1 Placer CDIAC Number: 1998-1532 Limited tax obligation bond Multiple Capital Improvements, Public Works	S:AAA M:Aaa Ins	Neg	(BC) Nossaman Guthner (FA) The PFM Group (EN) FSA (TR) US Bank Corp Trust (UW) Roseville FA	09-01-20 Comb	TIC: 5.274 NIC:

Refunding

LOCAL OBLIGOR INFORMATION

Roseville Finance Authority

A. FUND BAI	LANCES				Authority	B. DELINQUENCY	C. TEETER PLAN		
<u>Year</u> 11/12	Principal Amt Outstanding \$16,480,000	Minimum Bond Reserve \$2,296,025	Capitalized <u>Interest</u> \$0	Bond Reserve Fund \$2,298,339	Reserve Fund (%)	Rate(%) 0.9	<u>Teeter Plan Participant</u> N		
D. AUTHORI	D. AUTHORITY								
Issuing Autho	<u>rity</u>			CDIAC Nbr	Principal	Amt			

1998-1531

\$32,715,000.00

2012 MARKS ROOS FISCAL STATUS REPORT

<u>Date</u>	Amount(s)	Issuing Entity, County, Type of Debt, Purpose	Rating(s) <u>Enhancmt</u>	Type of Sale	f <u>Role Participant</u>	Maturity Date/ <u>Type</u>	<u>Interest</u>
07-17-1998	\$13,700,000	Roseville Northeast CFD No 2 Placer CDIAC Number: 2001-0013 Limited tax obligation bond Multiple Capital Improvements, Public Works Infrastructure Refunding	NR	Neg	(BC) Nossaman Guthner (FA) Pacific Financial (PU) Roseville FA (TR) US Bank Corp Trust	09-01-21 Comb	TIC: NIC:

LOCAL OBLIGOR INFORMATION

A. FUND BA	LANCES		Authority	B. DELINQUENCY	C. TEETER PLAN		
	Principal Amt	Minimum Bond	Capitalized	Bond Reserve	Reserve		
<u>Year</u>	Outstanding	Reserve	Interest	Fund	Fund (%)	Rate(%)	Teeter Plan Participant
11/12	\$7,340,000	\$952,750	\$0	\$953,710		1.93	N

D. AUTHORITY

<u>Issuing Authority</u>	CDIAC Nbr	Principal Amt
Roseville Finance Authority	1998-1531	\$32,715,000.00



2012 MARKS ROOS FISCAL STATUS REPORT

Disclosure

\$3,900

<u>Date</u>	Amount(s)	Issuing Entity, County, Type of Debt, Purpose	Rating(s) <u>Enhancmt</u>	Type of Sale	f <u>Role Participant</u>	Maturity Date/ <u>Type</u>	Interest
03-23-2006	\$35,870,000	Roseville Finance Authority Placer CDIAC Number: 2006-0170 Revenue bond	S:AAA	Neg	(BC) Jones Hall (FA) The PFM Group (EN) Ambac (TR) The Bank of NY Trust Co	09-01-27 Comb	TIC: NIC: Variable
		Multiple Capital Improvements, Public Works Highland Reserve No & Woodcreek East Sr Lien Ser A	Ins		(UW) Piper Jaffray & Co		

YEARLY FISCAL STATUS REPORT INFORMATION

A. FUND BALANCES	B. ISSUANCE FEE
------------------	-----------------

<u>Year</u> 11/12	Principal Amt Outstanding \$28,475,000	Minimum Bond <u>Reserve</u> \$2,672,786	Capitalized <u>Interest</u> \$0	Bond Reserve <u>Fund</u> \$2,676,002	<u>Issuance Cost</u>			
C. TEETER PLAN		D. INVESTMENT CONTRACT (Current Year Only)			E. PROFESSIONAL SERVICE FEE (Current Year Only			
	Maturity		Commission Interest		Service			
Teeter Plan l	<u>Participant</u>	<u>Date</u>	Amount	<u>Earn</u>	Type of Service	<u>Amount</u>		
N			NR	NR	Trustee	\$9,500		
					Arbitrage Calculation	\$2,000		

F. LOCAL OBLIGORS

			Purchase or	Loan Amount		Current Year	Delin	quency	
Type	<u>Issuer</u>	Date of Loan	Loan Amount	Outstanding	CDIAC Nbr	Admin Fees	Rate	Reported	Tax Type
Purchase	Roseville Finance Authority		\$4,645,000.00		2006-0295				
Purchase	Roseville CFD No 1		\$6,245,000.00		2006-0312	\$5,950.00			
Purchase	Roseville CFD No 1		\$33,120,000.00		2006-0313	\$9,450.00			
		Total	\$44,010,000.00	\$0.00					

MISCELLANEOUS

Fees Paid for Professional Services (Annual Totals) - The above amounts represent the combined purchase or cost amounts for both the 2006 Series A and 2006 Series B Revenue Bonds as these amounts have not been allocated between the two series Revenue Bonds.

2012 MARKS ROOS FISCAL STATUS REPORT

Disclosure

\$3,900

<u>Date</u>	Amount(s)	Issuing Entity, County, Type of Debt, Purpose	Rating(s) <u>Enhancmt</u>	Type of <u>Sale</u>	Role Participant	Maturity Date/ <u>Type</u>	<u>Interest</u>
03-23-2006	\$4,645,000	Roseville Finance Authority Placer CDIAC Number: 2006-0295 Revenue bond Multiple Capital Improvements, Public Works Highland Reserve No & Woodcreek East Jr Lien Ser B	NR	Neg	(BC) Jones Hall (FA) The PFM Group (TR) The Bank of NY Trust Co (UW) Piper Jaffray & Co	09-01-27 Comb	TIC: NIC: Variable

YEARLY FISCAL STATUS REPORT INFORMATION

A. FUND BALANCES	B. ISSUANCE FEE
------------------	-----------------

<u>Year</u> 11/12	Principal Amt Outstanding \$3,625,000	Minimum Bond Reserve \$354,500	Capitalized <u>Interest</u> \$0	Bond Reserve Fund \$355,201	Issuance Cost		
C. TEETER PLAN		D. INVESTMENT CONTRACT (Current Year Only)			E. PROFESSIONAL SERVICE FEE (Current Year Only)		
		Maturity	Commission	Interest		Service	
Teeter Plan I	Participant	<u>Date</u>	Amount	<u>Earn</u>	Type of Service	<u>Amount</u>	
N			NR	NR	Trustee	\$9,500	
					Arbitrage Calculation	\$2,000	

MISCELLANEOUS

Fees Paid for Professional Services (Annual Totals) - The above amounts represent the combined purchase or cost amounts for both the 2006 Series A and 2006 Series B Revenue Bonds as these amounts have not been allocated between the two series Revenue Bonds.

2012 MARKS ROOS FISCAL STATUS REPORT

<u>Date</u>	Amount(s)	Issuing Entity, County, Type of Debt, Purpose	Rating(s) <u>Enhancmt</u>	Type of <u>Sale</u>	Role Participant	Maturity Date/ <u>Type</u>	Interest
03-23-2006	\$6,245,000	Roseville CFD No 1 Placer CDIAC Number: 2006-0312 Limited tax obligation bond Multiple Capital Improvements, Public Works Woodcreek East Federally Taxable Refunding	NR	Neg	(BC) Jones Hall (FA) The PFM Group (PU) Roseville FA (TR) The Bank of NY Trust Co	09-01-27 Serial	TIC: NIC: Variable

LOCAL OBLIGOR INFORMATION

A. FUND BALANCES		B. DELINQUENCY	C. TEETER PLAN
	Authority		

	Principal Amt	Minimum Bond	Capitalized	Bond Reserve	Reserve		
<u>Year</u>	Outstanding	Reserve	Interest	Fund	Fund (%)	Rate(%)	Teeter Plan Participant
11/12	\$5,125,000	\$485,738	\$0	\$486,393		0.57	N

D. AUTHORITY

<u>Issuing Authority</u>	CDIAC Nbr	Principal Amt
Roseville Finance Authority	2006-0170	\$35,870,000.00

MISCELLANEOUS

Bond Reserve Fund: Series A \$395,780.76 & Series B \$90,611.95.

Reserve Fund Minimum Balance Required: Series A \$395,305 & Series B \$90,433.

2012 MARKS ROOS FISCAL STATUS REPORT

<u>Date</u>	Amount(s)	Issuing Entity, County, Type of Debt, Purpose	Rating(s) <u>Enhancmt</u>	Type of <u>Sale</u>	Role Participant	Maturity Date/ <u>Type</u>	<u>Interest</u>
03-23-2006	\$33,120,000	Roseville CFD No 1 Placer CDIAC Number: 2006-0313 Limited tax obligation bond Multiple Capital Improvements, Public Works Highland Reserve North Federally Taxable Refunding	NR	Neg	(BC) Jones Hall (FA) The PFM Group (PU) Roseville FA (TR) The Bank of NY Trust Co	09-01-27 Serial	TIC: NIC: Variable

LOCAL OBLIGOR INFORMATION

A. FUND BALANCES		B. DELINQUENCY	C. TEETER PLAN
	Authority		

	Principal Amt	Minimum Bond	Capitalized	Bond Reserve	Reserve		
<u>Year</u>	Outstanding	Reserve	Interest	Fund	Fund (%)	Rate(%)	Teeter Plan Participant
11/12	\$26,277,000	\$2,541,548	\$0	\$2,544,811		0.54	N

D. AUTHORITY

<u>Issuing Authority</u>	CDIAC Nbr	Principal Amt
Roseville Finance Authority	2006-0170	\$35.870.000.00

MISCELLANEOUS

Reserve Fund Minimum Balance Required: Series A \$2,277,481 & Series B \$264,0674.

Bond Reserve Fund: Series A \$2,280,221.63 & Series B \$264,589.53.



2012 MARKS ROOS FISCAL STATUS REPORT

Disclosure

\$7,800

<u>Date</u>	Amount(s)	Issuing Entity, County, Type of Debt, Purpose	Rating(s) <u>Enhancmt</u>	Type of Sale	Role Participant	Maturity Date/ <u>Type</u>	Interest
05-03-2007	\$44,075,000	Roseville Finance Authority Placer CDIAC Number: 2007-0395 Revenue bond	S:AAA	Comp	(BC) Jones Hall (FA) The PFM Group (EN) Ambac (TR) The Bank of NY Trust Co	09-01-33 Comb	TIC: 4.479 NIC:
		Multiple Capital Improvements, Public Works Sr Series A, CFD No 1	Ins		(UW) Piper Jaffray & Co		

YEARLY FISCAL STATUS REPORT INFORMATION

A. FUND BALANCES	B. ISSUANCE FEE
------------------	-----------------

	<u>Year</u> 11/12	Outstanding \$38,720,000	Reserve \$2,981,349	Capitalized <u>Interest</u> \$0	Fund \$2,985,019	Issuance Cost		
C. TEETER PLAN		LAN	D. INVESTMENT CONTRACT (Current Year Only)			E. PROFESSIONAL SERVICE FEE (Current Year Only		
			Maturity	Commission	Interest		Service	
	Teeter Plan Par	rticipant	<u>Date</u>	Amount	<u>Earn</u>	Type of Service	<u>Amount</u>	
	N			NR	NR	Trustee	\$13,000	
						Arbitrage Calculation	\$4,501	

F. LOCAL OBLIGORS

			Purchase or	Loan Amount		Current Year Delinque		quency	
Type	<u>Issuer</u>	Date of Loan	Loan Amount	Outstanding	CDIAC Nbr	Admin Fees	Rate	Reported	Tax Type
Purchase	Roseville Finance Authority		\$10,350,000.00		2007-0621				
Purchase	Roseville CFD No 1		\$2,025,000.00		2007-0622	\$5,263.00			
Purchase	Roseville CFD No 1		\$13,530,000.00		2007-0623	\$7,263.00			
Purchase	Roseville CFD No 1		\$17,285,000.00		2007-0624	\$6,513.00			
Purchase	Roseville CFD No 1		\$20,435,000.00		2007-0625	\$6,263.00			
		Total	\$63,625,000.00	\$0.00					

MISCELLANEOUS

Fees Paid for Professional Services (Annual Totals) - The above amounts represent the combined purchase or cost amounts for both the 2007 Series A and 2007 Series B Revenue Bonds as these amounts have not been allocated between the two series Revenue Bonds.

2012 MARKS ROOS FISCAL STATUS REPORT

<u>Date</u>	Amount(s)	Issuing Entity, County, Type of Debt, Purpose	Rating(s) <u>Enhanemt</u>	Type of <u>Sale</u>	Role Participant	Maturity Date/ <u>Type</u>	Interest
05-03-2007	\$10,350,000	Roseville Finance Authority Placer CDIAC Number: 2007-0621 Revenue bond Multiple Capital Improvements, Public Works Jr Series B, CFD No 1	NR	Comp	(BC) Jones Hall (FA) The PFM Group (TR) The Bank of NY Trust Co (UW) Piper Jaffray & Co	09-01-33 Comb	TIC: 4.959 NIC:

YEARLY FISCAL STATUS REPORT INFORMATION

A. FUND BALANCES	B. ISSUANCE FEE
------------------	-----------------

<u>Year</u> 11/12	Principal Amt Outstanding \$9,075,000	Minimum Bond <u>Reserve</u> \$700,101	Capitalized <u>Interest</u> \$0	Bond Reserve Fund \$702,801	Issuance Cost				
C. TEETER PLAN		D. INVESTMENT	D. INVESTMENT CONTRACT (Current Year Only)			E. PROFESSIONAL SERVICE FEE (Current Year Only)			
		Maturity	Commission	Interest		Service			
Teeter Plan l	<u>Participant</u>	<u>Date</u>	Amount	<u>Earn</u>	Type of Service	<u>Amount</u>			
N			NR	NR	Trustee	\$13,000			
					Arbitrage Calculation	\$4,501			
					Disclosure	\$7,800			

MISCELLANEOUS

Fees Paid for Professional Services (Annual Totals) - The above amounts represent the combined purchase or cost amounts for both the 2007 Series A and 2007 Series B Revenue Bonds as these amounts have not been allocated between the two Series F Revenue Bonds.

2012 MARKS ROOS FISCAL STATUS REPORT

<u>Date</u>	Amount(s)	Issuing Entity, County, Type of Debt, Purpose	Rating(s) <u>Enhancmt</u>	Type of <u>Sale</u>	Role Participant	Maturity Date/ <u>Type</u>	Interest
05-03-2007	\$2,025,000	Roseville CFD No 1 Placer CDIAC Number: 2007-0622 Limited tax obligation bond Multiple Capital Improvements, Public Works Stoneridge Parcel 1 Federally Taxable Refunding	NR	Comp	(BC) Jones Hall (FA) The PFM Group (PU) Roseville FA (TR) The Bank of NY Trust Co	09-01-30 Serial	TIC: 4.547 NIC:

A. FUND B	ALANCES				Authority	B. DELINQUENCY	C. TEETER PLAN		
<u>Year</u> 11/12	Principal Amt Outstanding \$1,765,000	Minimum Bond Reserve \$139,923	Capitalized <u>Interest</u> \$0	Bond Reserve Fund \$140,399	Reserve Fund (%)	Rate(%) 0.39	<u>Teeter Plan Participant</u> N		
D. AUTHO	RITY								
Issuing Authority				CDIAC Nbr	Principa	Principal Amt			
Roseville Finance Authority				2007-0395	\$44,075.	\$44,075,000.00			

2012 MARKS ROOS FISCAL STATUS REPORT

Date	Amount(s)	Issuing Entity, County, Type of Debt, Purpose	Rating(s) Enhancmt	Type of Sale	Role Participant	Maturity Date/ <u>Type</u>	Interest
<u>Date</u> 05-03-2007	Amount(s) \$13,530,000	Roseville CFD No 1 Placer CDIAC Number: 2007-0623 Limited tax obligation bond Multiple Capital Improvements, Public Works Stoneridge West Federally Taxable	<u>Ennancmt</u> NR	Comp	(BC) Jones Hall (FA) The PFM Group (PU) Roseville FA (TR) The Bank of NY Trust Co	09-01-31 Serial	TIC: 4.49 NIC:
		Refunding					

A. FUND BA	LANCES				Authority	B. DELINQUENCY	C. TEETER PLAN		
<u>Year</u> 11/12	Principal Amt Outstanding \$11,815,000	Minimum Bond Reserve \$934,965	Capitalized <u>Interest</u> \$0	Bond Reserve Fund \$936,350	Reserve Fund (%)	<u>Rate(%)</u> 0.51	<u>Teeter Plan Participant</u> N		
D. AUTHOR	ITY								
Issuing Autho	<u>Issuing Authority</u>				Principa	incipal Amt			
Roseville Finance Authority				2007-0395	\$44,075	\$44,075,000.00			

2012 MARKS ROOS FISCAL STATUS REPORT

		Issuing Entity,	Rating(s)	Type of		Maturity Date/	
<u>Date</u>	Amount(s)	County, Type of Debt, Purpose	<u>Enhancmt</u>	<u>Sale</u>	Role Participant	<u>Type</u>	<u>Interest</u>
05-03-2007	\$17,285,000	Roseville CFD No 1 Placer CDIAC Number: 2007-0624 Limited tax obligation bond Multiple Capital Improvements, Public Works Stoneridge East Federally Taxable Refunding	NR	Comp	(BC) Jones Hall (FA) The PFM Group (PU) Roseville FA (TR) The Bank of NY Trust Co	09-01-31 Serial	TIC: 4.593 NIC:

A. FUND BA	ALANCES				Authority	B. DELINQUENCY	C. TEETER PLAN		
<u>Year</u> 11/12	Principal Amt Outstanding \$15,110,000	Minimum Bond Reserve \$1,194,443	Capitalized <u>Interest</u> \$0	Bond Reserve Fund \$1,196,568	Reserve Fund (%)	<u>Rate(%)</u> 0.54	<u>Teeter Plan Participant</u> N		
D. AUTHOI	RITY								
Issuing Auth	<u>Issuing Authority</u>				Principa	Principal Amt			
Roseville Finance Authority				2007-0395	\$44,075	\$44,075,000.00			

2012 MARKS ROOS FISCAL STATUS REPORT

<u>Date</u>	Amount(s)	Issuing Entity, <u>County, Type of Debt, Purpose</u>	Rating(s) <u>Enhancmt</u>	Type of <u>Sale</u>	Role Participant	Maturity Date/ <u>Type</u>	Interest
05-03-2007	\$20,435,000	Roseville CFD No 1 Placer CDIAC Number: 2007-0625 Limited tax obligation bond Multiple Capital Improvements, Public Works Crocker Ranch Federally Taxable Refunding	NR	Comp	(BC) Jones Hall (FA) The PFM Group (PU) Roseville FA (TR) The Bank of NY Trust Co	09-01-33 Serial	TIC: 5.257 NIC:

A. FUND BALANCES B. DELINQUENCY Authority	C. TEETER PLAN	
Principal Amt Minimum Bond Capitalized Bond Reserve Reserve Year Outstanding Reserve Interest Fund Fund (%) Rate(%) 11/12 \$18,232,000 \$1,412,115 \$0 \$1,414,504 0.74	<u>Teeter Plan Participant</u> N	
D. AUTHORITY		
<u>Issuing Authority</u> <u>CDIAC Nbr</u> <u>Principal Amt</u>		
Roseville Finance Authority 2007-0395 \$44,075,000.00		

2012 MARKS ROOS FISCAL STATUS REPORT

<u>Date</u>	Amount(s)	Issuing Entity, County, Type of Debt, Purpose	Rating(s) <u>Enhancmt</u>	Type of <u>Sale</u>	f <u>Role Participant</u>	Maturity Date/ <u>Type</u>	<u>Interest</u>
12-04-2003	\$10,930,000	Beaumont Financing Authority Riverside CDIAC Number: 2003-1885 Revenue bond Flood Control, Storm Drainage Beaumont CFD 93-1 IA No 17A	NR	Neg	(BC) McFarlin & Anderson (FA) Rod Gunn (TR) Union Bank of CA (UW) O'Connor SW Securities	09-01-34 Comb	TIC: NIC:6.091

YEARLY FISCAL STATUS REPORT INFORMATION

A. FUND BALANCES

B. ISSUANCE FEE

 Year
 Outstanding
 Reserve
 Interest
 Fund
 Issuance Cost

 11/12
 \$10,545,000
 \$917,000
 \$0
 \$916,915
 \$0

NR

C. TEETER PLAN D. INVESTMENT CONTRACT (Current Year Only) E. PROFESSIONAL SERVICE FEE (Current Year Only)

MaturityCommissionInterestService<u>Date</u><u>Amount</u><u>Earn</u><u>Type of Service</u><u>Amount</u>

NR

N

F. LOCAL OBLIGORS

Teeter Plan Participant

			Purcnase or	Loan Amount		Current rear Dennquency		quency	
Type	<u>Issuer</u>	Date of Loan	Loan Amount	Outstanding	CDIAC Nbr	Admin Fees	Rate	Reported	Tax Type
Purchase	Beaumont CFD No 93-1		\$10,930,000.00		2003-1884	\$0.00			
		Total	\$10,930,000.00	\$0.00					

2012 MARKS ROOS FISCAL STATUS REPORT

<u>Date</u>	Amount(s)	Issuing Entity, County, Type of Debt, Purpose	Rating(s) Enhancmt	Type of <u>Sale</u>	Role Participant	Maturity Date/ <u>Type</u>	<u>Interest</u>
12-04-2003	\$10,930,000	Beaumont CFD No 93-1 Riverside CDIAC Number: 2003-1884 Limited tax obligation bond Flood Control, Storm Drainage IA No 17A Federally Taxable	NR	Neg	(BC) McFarlin & Anderson (FA) Rod Gunn (PU) Beaumont FA (TR) Union Bank of CA	09-01-34 Comb	TIC: NIC:5.917

LOCAL OBLIGOR INFORMATION

A. FUND BALA						B. DELINQUENCY	C. TEETER PLAN
					Authority	•	
]	Principal Amt	Minimum Bond	Capitalized	Bond Reserve	Reserve		

	i i incipai Aint	Millimum Dona	Capitanzeu	Dona Reserve			
<u>Year</u>	Outstanding	Reserve	Interest	Fund	Fund (%)	Rate(%)	Teeter Plan Participant
11/12	\$10,545,000	\$0	\$0	\$0		3	N

D. AUTHORITY

<u>Issuing Authority</u>	<u>CDIAC Nbr</u>	Principal Amt
Beaumont Financing Authority	2003-1885	\$10,930,000.00

2012 MARKS ROOS FISCAL STATUS REPORT

<u>Date</u>	Amount(s)	Issuing Entity, <u>County, Type of Debt, Purpose</u>	Rating(s) Enhancmt	Type of <u>Sale</u>	Role Participant	Maturity Date/ <u>Type</u>	<u>Interest</u>
03-31-2004	\$4,735,000	Beaumont Financing Authority Riverside CDIAC Number: 2004-0128 Revenue bond Flood Control, Storm Drainage CFD No 93-1	NR	Neg	(BC) McFarlin & Anderson (FA) Rod Gunn (TR) Union Bank of CA (UW) O'Connor SW Securities	09-01-34 Comb	TIC: NIC:5.769

YEARLY FISCAL STATUS REPORT INFORMATION

A. FUND BALANCES

B. ISSUANCE FEE

NR

 Year
 Outstanding \$4,325,000
 Reserve \$343,425
 Interest \$0
 Fund \$343,429
 Issuance Cost \$0

C. TEETER PLAN D. INVESTMENT CONTRACT (Current Year Only) E. PROFESSIONAL SERVICE FEE (Current Year Only)

MaturityCommissionInterestService<u>Date</u><u>Amount</u><u>Earn</u><u>Type of Service</u><u>Amount</u>

NR

N

F. LOCAL OBLIGORS

Teeter Plan Participant

			Purcnase or	Loan Amount		Current rear Dennquency		quency	
Type	<u>Issuer</u>	Date of Loan	Loan Amount	Outstanding	CDIAC Nbr	Admin Fees	Rate	Reported	Tax Type
Purchase	Beaumont CFD No 93-1		\$4,735,000.00		2004-0127	\$0.00			
		Total	\$4,735,000.00	\$0.00					

2012 MARKS ROOS FISCAL STATUS REPORT

<u>Date</u>	Amount(s)	Issuing Entity, County , Type of Debt, Purpose	Rating(s) <u>Enhancmt</u>	Type of	f <u>Role Participant</u>	Maturity Date/ <u>Type</u>	<u>Interest</u>
03-31-2004	\$4,735,000	Beaumont CFD No 93-1 Riverside CDIAC Number: 2004-0127 Limited tax obligation bond Flood Control, Storm Drainage IA No 18 Series A Federally Taxable	NR	Neg	(BC) McFarlin & Anderson (FA) Rod Gunn (PU) Beaumont FA (TR) Union Bank of CA	09-01-34 Comb	TIC: 7.11 NIC:
		•					

LOCAL OBLIGOR INFORMATION

A. FUND BALANCES		B. DELINOUENCY	C. TEETER PLAN
	Authority		

	Principal Amt	Minimum Bond	Capitalized	Bond Reserve	Nesei ve		
<u>Year</u>	Outstanding	Reserve	<u>Interest</u>	Fund	Fund (%)	Rate(%)	Teeter Plan Participant
11/12	\$4,325,000	\$0	\$0	\$0		2	N

D. AUTHORITY

Issuing AuthorityCDIAC NbrPrincipal AmtBeaumont Financing Authority2004-0128\$4,735,000.00

2012 MARKS ROOS FISCAL STATUS REPORT

Issuance Cost

<u>Date</u>	Amount(s)	Issuing Entity, <u>County, Type of Debt, Purpose</u>	Rating(s) Enhancmt	Type of <u>Sale</u>	f <u>Role Participant</u>	Maturity Date/ <u>Type</u>	<u>Interest</u>
08-26-2004	\$5,980,000	Beaumont Financing Authority Riverside CDIAC Number: 2004-0888 Revenue bond Flood Control, Storm Drainage CFD No 93-1 IA No 16	NR	Neg	(BC) McFarlin & Anderson (FA) Rod Gunn (TR) Union Bank of CA (UW) Southwest Securities	09-01-34 Comb	TIC: NIC:6.002

YEARLY FISCAL STATUS REPORT INFORMATION

A. FUND BALANCES

B. ISSUANCE FEE

NR

 Year
 Outstanding
 Reserve
 Interest
 Fund

 11/12
 \$5,605,000
 \$456,887
 \$0
 \$456,595

C. TEETER PLAN D. INVESTMENT CONTRACT (Current Year Only) E. PROFESSIONAL SERVICE FEE (Current Year Only)

MaturityCommissionInterestService<u>Date</u><u>Amount</u><u>Earn</u><u>Type of Service</u><u>Amount</u>

NR

N

F. LOCAL OBLIGORS

Teeter Plan Participant

			Purcnase or	Loan Amount		Current Year	Denn	quency	
Type	<u>Issuer</u>	Date of Loan	Loan Amount	Outstanding	CDIAC Nbr	Admin Fees	Rate	Reported	Tax Type
Purchase	Beaumont CFD No 93-1		\$5,980,000.00		2004-0887	\$0.00			
		Total	\$5,980,000.00	\$0.00					

2012 MARKS ROOS FISCAL STATUS REPORT

<u>Date</u>	Amount(s)	Issuing Entity, County, Type of Debt, Purpose	Rating(s) <u>Enhancmt</u>	Type of Sale	f <u>Role Participant</u>	Maturity Date/ <u>Type</u>	<u>Interest</u>
08-26-2004	\$5,980,000	Beaumont CFD No 93-1 Riverside CDIAC Number: 2004-0887 Limited tax obligation bond Flood Control, Storm Drainage IA No 16	NR	Neg	(BC) McFarlin & Anderson (FA) Rod Gunn (PU) Beaumont FA (TR) Union Bank of CA	09-01-34 Comb	TIC: NIC:6.002

LOCAL OBLIGOR INFORMATION

A. FUND BALANCES		B. DELINQUENCY	C. TEETER PLAN
	Authority		

D. AUTHORITY

Issuing AuthorityCDIAC NbrPrincipal AmtBeaumont Financing Authority2004-0888\$5,980,000.00

2012 MARKS ROOS FISCAL STATUS REPORT

<u>Date</u>	Amount(s)	Issuing Entity, County, Type of Debt, Purpose	Rating(s) Enhancmt	Type of <u>Sale</u>	f <u>Role Participant</u>	Maturity Date/ <u>Type</u>	<u>Interest</u>
01-27-2005	\$8,685,000	Beaumont Financing Authority Riverside CDIAC Number: 2004-1592 Revenue bond Flood Control, Storm Drainage CFD No 93-1	NR	Neg	(BC) McFarlin & Anderson (FA) Rod Gunn (TR) Union Bank of CA (UW) Southwest Securities	09-01-35 Comb	TIC: NIC:5.427

YEARLY FISCAL STATUS REPORT INFORMATION

A. FUND BALANCES

B. ISSUANCE FEE

 Year
 Outstanding 1/1/12
 Reserve (624,425)
 Interest (904)
 Fund (8624,435)
 Issuance Cost (804)

 11/12
 \$8,140,000
 \$624,425
 \$0
 \$624,435
 \$0

NR

C. TEETER PLAN D. INVESTMENT CONTRACT (Current Year Only) E. PROFESSIONAL SERVICE FEE (Current Year Only)

NR

MaturityCommissionInterestServiceTeeter Plan ParticipantDateAmountEarnType of ServiceAmount

N

F. LOCAL OBLIGORS

			Purcnase or	Loan Amount		Current fear	Denn	quency	
Type	<u>Issuer</u>	Date of Loan	Loan Amount	Outstanding	CDIAC Nbr	Admin Fees	Rate	Reported	Tax Type
Purchase	Beaumont CFD No 93-1		\$8,685,000.00		2004-1593	\$0.00			
		Total	\$8,685,000.00	\$0.00					

2012 MARKS ROOS FISCAL STATUS REPORT

<u>Date</u>	Amount(s)	Issuing Entity, County, Type of Debt, Purpose	Rating(s) Enhancmt	Type of <u>Sale</u>	f <u>Role Participant</u>	Maturity Date/ <u>Type</u>	<u>Interest</u>
01-27-2005	\$8,685,000	Beaumont CFD No 93-1 Riverside CDIAC Number: 2004-1593 Limited tax obligation bond Flood Control, Storm Drainage IA No 8A Federally Taxable	NR	Neg	(BC) McFarlin & Anderson (FA) Rod Gunn (PU) Beaumont FA (TR) Union Bank of CA	09-01-35 Comb	TIC: NIC:5.427
		THE CASE					

LOCAL OBLIGOR INFORMATION

A. FUND BAI	LANCES					B. DELINOUENCY	C. TEETER PLAN
					Authority		• • • • • • • • • • • • • • • • • • • •
	Principal Amt	Minimum Bond	Capitalized	Bond Reserve	Reserve		
	- Timespur Time	- Dona	Cupitunzeu	Dona Reserve			

D. AUTHORITY

Issuing AuthorityCDIAC NbrPrincipal AmtBeaumont Financing Authority2004-1592\$8,685,000.00

2012 MARKS ROOS FISCAL STATUS REPORT

<u>Date</u>	Amount(s)	Issuing Entity, <u>County, Type of Debt, Purpose</u>	Rating(s) Enhanemt	Type of <u>Sale</u>	f <u>Role Participant</u>	Maturity Date/ <u>Type</u>	<u>Interest</u>
12-09-2004	\$22,830,000	Beaumont Financing Authority Riverside CDIAC Number: 2004-1680 Revenue bond Flood Control, Storm Drainage CFD No 93-1 Series D	NR	Neg	(BC) McFarlin & Anderson (FA) Rod Gunn (TR) Union Bank of CA (UW) Southwest Securities	09-01-35 Comb	TIC: NIC:5.634

YEARLY FISCAL STATUS REPORT INFORMATION

B. ISSUANCE FEE A. FUND BALANCES

Bond Reserve Principal Amt Minimum Bond Capitalized **Year** Outstanding Reserve Interest **Fund Issuance Cost** 11/12 \$21,225,000 \$1,648,649 \$0 \$1,648,675

NR

C. TEETER PLAN D. INVESTMENT CONTRACT (Current Year Only) E. PROFESSIONAL SERVICE FEE (Current Year Only)

> Service Commission Maturity Interest Type of Service **Amount Date Amount Earn**

NR

N

F. LOCAL OBLIGORS

Teeter Plan Participant

			Purchase or	Loan Amount		Current Year	Delin	quency	
Type	<u>Issuer</u>	Date of Loan	Loan Amount	Outstanding	CDIAC Nbr	Admin Fees	Rate	Reported	Tax Type
Purchase	Beaumont CFD No 93-1		\$22,830,000.00		2004-1681	\$0.00			
		Total	\$22,830,000.00	\$0.00					

2012 MARKS ROOS FISCAL STATUS REPORT

<u>Date</u>	Amount(s)	Issuing Entity, County, Type of Debt, Purpose	Rating(s) Enhancmt	Type of Sale	f <u>Role Participant</u>	Maturity Date/ <u>Type</u>	<u>Interest</u>
12-09-2004	\$22,830,000	Beaumont CFD No 93-1 Riverside CDIAC Number: 2004-1681 Limited tax obligation bond Flood Control, Storm Drainage IA No 19A Federally Taxable	NR	Neg	(BC) McFarlin & Anderson (FA) Rod Gunn (PU) Beaumont FA (TR) Union Bank of CA	09-01-35 Serial	TIC: NIC:5.634

LOCAL OBLIGOR INFORMATION

A. FUND BALANCES	B. DELINOUENCY	C. TEETER PLAN
III T CI (D DITEIT (CED	D. DEED (QUELTUE)	O. ILLIER I LINI

Authority

Reserve Capitalized **Bond Reserve Principal Amt Minimum Bond** Outstanding Year Reserve **Interest Fund** Fund (%) Rate(%) **Teeter Plan Participant** 11/12 \$21,225,000 \$0 \$0 \$0 N

D. AUTHORITY

Issuing AuthorityCDIAC NbrPrincipal AmtBeaumont Financing Authority2004-1680\$22,830,000.00

2012 MARKS ROOS FISCAL STATUS REPORT

<u>Date</u>	Amount(s)	Issuing Entity, County, Type of Debt, Purpose	Rating(s) Enhancmt	Type of Sale	Role Participant	Maturity Date/ <u>Type</u>	<u>Interest</u>
06-15-2005	\$12,280,000	Beaumont Financing Authority Riverside CDIAC Number: 2005-1183 Revenue bond Multiple Capital Improvements, Public Works IA No 7 CFD No 93-1	NR	Neg	(BC) McFarlin & Anderson (FA) Rod Gunn (TR) Union Bank of CA (UW) Southwest Securities	09-01-35 Comb	TIC: NIC:5.328

YEARLY FISCAL STATUS REPORT INFORMATION

A. FUND BALANCES

B. ISSUANCE FEE

 Year
 Outstanding
 Reserve
 Interest
 Fund
 Issuance Cost

 11/12
 \$11,125,000
 \$1,090,908
 \$0
 \$1,090,908
 \$0

C. TEETER PLAN D. INVESTMENT CONTRACT (Current Year Only) E. PROFESSIONAL SERVICE FEE (Current Year Only)

Maturity Commission Interest Service Amount

Teeter Plan ParticipantDateAmountEarnType of ServiceAmountNNRNR

F. LOCAL OBLIGORS

			Purcnase or	Loan Amount		Current rear	Denn	quency	
Type	<u>Issuer</u>	Date of Loan	Loan Amount	Outstanding	CDIAC Nbr	Admin Fees	Rate	Reported	Tax Type
Purchase	Beaumont CFD No 93-1		\$12,280,000.00		2005-1184	\$0.00			
		Total	\$12,280,000.00	\$0.00					

2012 MARKS ROOS FISCAL STATUS REPORT

		Issuing Entity,	Rating(s) Type	of	Maturity Date/	
<u>Date</u>	Amount(s)	County, Type of Debt, Purpose	Enhance	nt Sale	Role Participant	Type	<u>Interest</u>
06-15-2005	\$12,280,000	Beaumont CFD No 93-1 Riverside CDIAC Number: 2005-1184 Limited tax obligation bond Multiple Capital Improvements, Public Works IA No 7A	NR	Neg	(BC) McFarlin & Anderson (FA) Rod Gunn (PU) Beaumont FA (TR) Union Bank of CA	09-01-35 Comb	TIC: NIC:5.328

LOCAL OBLIGOR INFORMATION

A. FUND BALANCES		B. DELINQUENCY	C. TEETER PLAN
	Authority	-	

	Principal Amt	Minimum Bond	Capitalized	Bond Reserve	Reserve		
<u>Year</u>	Outstanding	Reserve	<u>Interest</u>	Fund	Fund (%)	Rate(%)	Teeter Plan Participant
11/12	\$11,125,000	\$0	\$0	\$0		4	N

D. AUTHORITY

Issuing AuthorityCDIAC NbrPrincipal AmtBeaumont Financing Authority2005-1183\$12,280,000.00

2012 MARKS ROOS FISCAL STATUS REPORT

<u>Date</u>	Amount(s)	Issuing Entity, County, Type of Debt, Purpose	Rating(s) Enhancmt	Type of	f <u>Role Participant</u>	Maturity Date/ <u>Type</u>	<u>Interest</u>
12-01-2005	\$19,155,000	Beaumont Financing Authority Riverside CDIAC Number: 2005-1600 Revenue bond Multiple Capital Improvements, Public Works CFD No 93-1, IA No 6A1	NR	Neg	(BC) McFarlin & Anderson (FA) Rod Gunn (TR) Union Bank of CA (UW) Southwest Securities	09-01-35 Comb	TIC: NIC:5.475

YEARLY FISCAL STATUS REPORT INFORMATION

A. FUND BALANCES

B. ISSUANCE FEE

 Year
 Outstanding
 Reserve
 Interest
 Fund
 Issuance Cost

 11/12
 \$18,890,000
 \$1,635,250
 \$0
 \$1,633,497
 \$0

C. TEETER PLAN D. INVESTMENT CONTRACT (Current Year Only) E. PROFESSIONAL SERVICE FEE (Current Year Only)

Maturity Commission Interest Service

Teeter Plan ParticipantDateAmountEarnType of ServiceAmountNNRNR

F. LOCAL OBLIGORS

			Purcnase or	Loan Amount		Current Year	Denn	quency	
Type	<u>Issuer</u>	Date of Loan	Loan Amount	Outstanding	CDIAC Nbr	Admin Fees	Rate	Reported	Tax Type
Purchase	Beaumont CFD No 93-1		\$19,155,000.00		2005-1601	\$0.00			
		Total	\$19,155,000.00	\$0.00					

2012 MARKS ROOS FISCAL STATUS REPORT

<u>Date</u>	Amount(s)	Issuing Entity, County, Type of Debt, Purpose	Rating(s) Enhancmt	Type o <u>Sale</u>	f <u>Role Participant</u>	Maturity Date/ <u>Type</u>	<u>Interest</u>
12-01-2005	\$19,155,000	Beaumont CFD No 93-1 Riverside CDIAC Number: 2005-1601 Limited tax obligation bond Multiple Capital Improvements, Public Works IA No 6A1 Federally Taxable	NR	Neg	(BC) McFarlin & Anderson (FA) Rod Gunn (PU) Beaumont FA (TR) Union Bank of CA	09-01-35 Comb	TIC: NIC:5.475

LOCAL OBLIGOR INFORMATION

A. FUND E	BALANCES				Authority	B. DELINQUENCY	C. TEETER PLAN
<u>Year</u> 11/12	Principal Amt Outstanding \$18,890,000	Minimum Bond Reserve \$0	Capitalized <u>Interest</u> \$0	Bond Reserve Fund \$0	Reserve Fund (%)	<u>Rate(%)</u> 2	<u>Teeter Plan Participant</u> N
D. AUTHO	ORITY						
Issuing Aut	<u>thority</u>			CDIAC Nbr	Principa Pri	al Amt	
Beaumont Fir	nancing Authority			2005-1600	\$19,155	,000.00	

2012 MARKS ROOS FISCAL STATUS REPORT

<u>Date</u>	Amount(s)	Issuing Entity, County, Type of Debt, Purpose	Rating(s) <u>Enhancmt</u>	Type of Sale	f <u>Role Participant</u>	Maturity Date/ <u>Type</u>	<u>Interest</u>
05-23-2006	\$14,220,000	Beaumont Financing Authority Riverside CDIAC Number: 2006-0507 Revenue bond Multiple Capital Improvements, Public Works CFD No 93-1, IA No 19C	NR	Neg	(BC) McFarlin & Anderson (FA) Rod Gunn (TR) Union Bank of CA (UW) Southwest Securities	09-01-36 Comb	TIC: NIC:5.324

YEARLY FISCAL STATUS REPORT INFORMATION

A. FUND BALANCES

B. ISSUANCE FEE

 Year
 Outstanding
 Reserve
 Interest
 Fund
 Issuance Cost

 11/12
 \$13,980,000
 \$1,287,608
 \$0
 \$1,349,951
 \$0

NR

C. TEETER PLAN D. INVESTMENT CONTRACT (Current Year Only) E. PROFESSIONAL SERVICE FEE (Current Year Only)

MaturityCommissionInterestService<u>Date</u><u>Amount</u><u>Earn</u><u>Type of Service</u><u>Amount</u>

NR

N

F. LOCAL OBLIGORS

Teeter Plan Participant

			Purchase or	Loan Amount		Current Year	Delin	quency	
Type	<u>Issuer</u>	Date of Loan	Loan Amount	Outstanding	CDIAC Nbr	Admin Fees	Rate	Reported	Tax Type
Purchase	Beaumont CFD No 93-1		\$14,220,000.00		2006-0508	\$0.00			
		Total	\$14,220,000.00	\$0.00					

2012 MARKS ROOS FISCAL STATUS REPORT

<u>Date</u>	Amount(s)	Issuing Entity, <u>County, Type of Debt, Purpose</u>	Rating(s) Enhancmt	Type of <u>Sale</u>	f <u>Role Participant</u>	Maturity Date/ <u>Type</u>	<u>Interest</u>
05-23-2006	\$14,220,000	Beaumont CFD No 93-1 Riverside CDIAC Number: 2006-0508 Limited tax obligation bond Multiple Capital Improvements, Public Works IA No 19C Federally Taxable	NR	Neg	(BC) McFarlin & Anderson (FA) Rod Gunn (PU) Beaumont FA (TR) Union Bank of CA	09-01-36 Comb	TIC: NIC:5.324

LOCAL OBLIGOR INFORMATION

A. FUND BALANCES	B. DELINOUENCY	C. TEETER PLAN

Authority

Reserve Capitalized **Bond Reserve Principal Amt Minimum Bond** Outstanding Interest **Year** Reserve **Fund** Fund (%) Rate(%) **Teeter Plan Participant** 11/12 \$13,980,000 \$0 \$0 \$0 N 1.5

D. AUTHORITY

Issuing AuthorityCDIAC NbrPrincipal AmtBeaumont Financing Authority2006-0507\$14,220,000.00

2012 MARKS ROOS FISCAL STATUS REPORT

<u>Date</u>	Amount(s)	Issuing Entity, County, Type of Debt, Purpose	Rating(s) <u>Enhancmt</u>	Type of Sale	f <u>Role Participant</u>	Maturity Date/ <u>Type</u>	<u>Interest</u>
11-16-2006	\$7,110,000	Beaumont Financing Authority Riverside CDIAC Number: 2006-1345 Revenue bond Multiple Capital Improvements, Public Works CFD No 93-1, IA No 8B Sundance	NR	Neg	(BC) McFarlin & Anderson (FA) Rod Gunn (TR) Union Bank of CA (UW) Southwest Securities	09-01-37 Comb	TIC: NIC:5.025

YEARLY FISCAL STATUS REPORT INFORMATION

A. FUND BALANCES

B. ISSUANCE FEE

 Year
 Outstanding 1/1/12
 Reserve (sp. 1)
 Interest (sp. 2)
 Fund (sp. 2)
 Issuance Cost (sp. 2)

 11/12
 \$7,005,000
 \$616,746
 \$0
 \$644,122
 \$0

NR

C. TEETER PLAN D. INVESTMENT CONTRACT (Current Year Only) E. PROFESSIONAL SERVICE FEE (Current Year Only)

MaturityCommissionInterestService<u>Date</u><u>Amount</u><u>Earn</u><u>Type of Service</u><u>Amount</u>

NR

N

F. LOCAL OBLIGORS

Teeter Plan Participant

			Purchase or	Loan Amount		Current Year	Delin	quency	
Type	<u>Issuer</u>	Date of Loan	Loan Amount	Outstanding	CDIAC Nbr	Admin Fees	Rate	Reported	Tax Type
Purchase	Beaumont CFD No 93-1		\$7,110,000.00		2006-1346	\$0.00			
		Total	\$7,110,000.00	\$0.00					

2012 MARKS ROOS FISCAL STATUS REPORT

<u>Date</u>	Amount(s)	Issuing Entity, <u>County, Type of Debt, Purpose</u>	Rating(s) Enhancmt	Type o <u>Sale</u>	f <u>Role Participant</u>	Maturity Date/ <u>Type</u>	<u>Interest</u>
11-16-2006	\$7,110,000	Beaumont CFD No 93-1 Riverside CDIAC Number: 2006-1346 Limited tax obligation bond Multiple Capital Improvements, Public Works IA No 8B Sundance Federally Taxable	NR	Neg	(BC) McFarlin & Anderson (FA) Rod Gunn (PU) Beaumont FA (TR) Union Bank of CA	09-01-37 Comb	TIC: NIC: 5.025

LOCAL OBLIGOR INFORMATION

A. FUND BALANCES		B. DELINQUENCY	C. TEETER PLAN
	Authority		

Reserve Principal Amt Capitalized **Bond Reserve Minimum Bond** Outstanding Interest **Year** Reserve **Fund** Fund (%) Rate(%) **Teeter Plan Participant** 11/12 \$7,005,000 \$0 \$0 \$0 N

D. AUTHORITY

Issuing AuthorityCDIAC NbrPrincipal AmtBeaumont Financing Authority2006-1345\$7,110,000.00

2012 MARKS ROOS FISCAL STATUS REPORT

<u>Date</u>	Amount(s)	Issuing Entity, <u>County, Type of Debt, Purpose</u>	Rating(s) Enhancmt	Type of <u>Sale</u>	Role Participant	Maturity Date/ <u>Type</u>	<u>Interest</u>
01-18-2007	\$21,175,000	Beaumont Financing Authority Riverside CDIAC Number: 2006-1586 Revenue bond Multiple Capital Improvements, Public Works CFD No 93-1, IA Nos 3, 11, 14 & 14B Refunding	S:AAA M:Aaa Ins	Neg	(BC) McFarlin & Anderson (FA) Rod Gunn (EN) Ambac (TR) Union Bank of CA (UW) Southwest Securities	09-01-37 Comb	TIC: NIC:4.582

YEARLY FISCAL STATUS REPORT INFORMATION

A. FUND BALANCES	B. ISSUANCE FEE
------------------	-----------------

	Principal Amt	Minimum Bond	Capitalized	Bond Reserve	
Year	Outstanding	Reserve	Interest	<u>Fund</u>	Issuance Cost
11/12	\$18,765,000	\$685,013	\$0	\$685,013	\$0
C. TEETER PLAN		D. INVESTMENT	CONTRACT (Current	Year Only)	E. PROFESSIONAL SERVICE FEE (Current Year Only)
		Maturity	Commission	Interest	Service

Maturity Commission Interest

Teeter Plan Participant
N

N

Commission Interest

Earn Type of Service Amount
NR

NR

F. LOCAL OBLIGORS

			Purchase or	Loan Amount		Current Year	Delin	quency	
Type	Issuer	Date of Loan	Loan Amount	Outstanding	CDIAC Nbr	Admin Fees	Rate	Reported	Tax Type
Purchase	Beaumont CFD No 93-1		\$4,640,000.00		2006-1587	\$0.00			
Purchase	Beaumont CFD No 93-1		\$1,845,000.00		2006-1588	\$0.00			
Purchase	Beaumont CFD No 93-1		\$12,835,000.00		2006-1589	\$0.00			
Purchase	Beaumont CFD No 93-1		\$5,000,000.00		2006-1590	\$0.00			
		Total	\$24,320,000.00	\$0.00					

2012 MARKS ROOS FISCAL STATUS REPORT

<u>Date</u>	Amount(s)	Issuing Entity, County, Type of Debt, Purpose	Rating(s) Enhancmt	Type of <u>Sale</u>	Role Participant	Maturity Date/ <u>Type</u>	Interest
01-18-2007	\$4,640,000	Beaumont CFD No 93-1 Riverside CDIAC Number: 2006-1587 Limited tax obligation bond Multiple Capital Improvements, Public Works IA No 3 Federally Taxable	S:AAA M:Aaa Ins	Neg	(BC) McFarlin & Anderson (FA) Rod Gunn (EN) Ambac (PU) Beaumont FA (TR) Union Bank of CA	09-01-32 Comb	TIC: NIC:4.449

LOCAL OBLIGOR INFORMATION

A. FUND BALANCES						B. DELINQUENCY	C. TEETER PLAN
	Principal Amt	Minimum Bond	Capitalized	Bond Reserve	Reserve		
<u>Year</u>	<u>Outstanding</u>	Reserve	<u>Interest</u>	<u>Fund</u>	<u>Fund (%)</u>	Rate(%)	Teeter Plan Participant
11/12	\$4,120,000	\$0	\$0	\$0		2	N

D. AUTHORITY

Issuing AuthorityCDIAC NbrPrincipal AmtBeaumont Financing Authority2006-1586\$21,175,000.00

2012 MARKS ROOS FISCAL STATUS REPORT

<u>Date</u>	Amount(s)	Issuing Entity, County, Type of Debt, Purpose	Rating(s) <u>Enhancmt</u>	Type of Sale	Role Participant	Maturity Date/ <u>Type</u>	Interest
01-18-2007	\$1,845,000	Beaumont CFD No 93-1 Riverside CDIAC Number: 2006-1588 Limited tax obligation bond Multiple Capital Improvements, Public Works IA No 11 Federally Taxable	S:AAA M:Aaa Ins	Neg	(BC) McFarlin & Anderson (FA) Rod Gunn (EN) Ambac (PU) Beaumont FA (TR) Union Bank of CA	09-01-32 Comb	TIC: NIC:4.45

LOCAL OBLIGOR INFORMATION

A. FUND BA	ALANCES				Authority	B. DELINQUENCY	C. TEETER PLAN
<u>Year</u>	Principal Amt Outstanding	Minimum Bond Reserve	Capitalized Interest	Bond Reserve Fund	Reserve Fund (%)	Rate(%)	Teeter Plan Participant
11/12	\$1,645,000	\$0	\$0	\$0		2	N

D. AUTHORITY

<u>Issuing Authority</u>	CDIAC Nbr	Principal Amt
Beaumont Financing Authority	2006-1586	\$21,175,000.00

2012 MARKS ROOS FISCAL STATUS REPORT

<u>Date</u>	Amount(s)	Issuing Entity, County, Type of Debt, Purpose	Rating(s) <u>Enhancmt</u>	Type of Sale	Role Participant	Maturity Date/ <u>Type</u>	<u>Interest</u>
01-18-2007	\$12,835,000	Beaumont CFD No 93-1 Riverside CDIAC Number: 2006-1589 Limited tax obligation bond Multiple Capital Improvements, Public Works IA No 14 Federally Taxable	S:AAA M:Aaa Ins	Neg	(BC) McFarlin & Anderson (FA) Rod Gunn (EN) Ambac (PU) Beaumont FA (TR) Union Bank of CA	09-01-32 Comb	TIC: NIC:4.451

LOCAL OBLIGOR INFORMATION

A. FUND BALANCES	B. DELINOUENCY	C. TEETER PLAN
INT CITE BILLINGED	Di Deen Que no 1	O. ILLIER I LIN

Authority

Reserve Capitalized **Bond Reserve Principal Amt Minimum Bond** Outstanding **Year** Reserve **Interest Fund** Fund (%) Rate(%) **Teeter Plan Participant** 11/12 \$11,495,000 \$0 \$0 \$0 N

D. AUTHORITY

Issuing AuthorityCDIAC NbrPrincipal AmtBeaumont Financing Authority2006-1586\$21,175,000.00

2012 MARKS ROOS FISCAL STATUS REPORT

<u>Date</u>	Amount(s)	Issuing Entity, County, Type of Debt, Purpose	Rating(s) <u>Enhancmt</u>	Type of <u>Sale</u>	f <u>Role Participant</u>	Maturity Date/ <u>Type</u>	<u>Interest</u>
01-18-2007	\$5,000,000	Beaumont CFD No 93-1 Riverside CDIAC Number: 2006-1590 Limited tax obligation bond Multiple Capital Improvements, Public Works IA No 14B Federally Taxable	S:AAA M:Aaa Ins	Neg	(BC) McFarlin & Anderson (FA) Rod Gunn (EN) Ambac (PU) Beaumont FA (TR) Union Bank of CA	09-01-37 Comb	TIC: NIC:4.525

LOCAL OBLIGOR INFORMATION

A. FUND BALANCES	Authority	B. DELINQUENCY	C. TEETER PLAN
------------------	-----------	----------------	----------------

Capitalized Reserve **Principal Amt Minimum Bond Bond Reserve** Outstanding **Year** Reserve **Interest Fund** Fund (%) Rate(%) **Teeter Plan Participant** 11/12 \$4,620,000 \$0 \$0 \$0 N

D. AUTHORITY

Issuing AuthorityCDIAC NbrPrincipal AmtBeaumont Financing Authority2006-1586\$21,175,000.00

2012 MARKS ROOS FISCAL STATUS REPORT

<u>Date</u>	Amount(s)	Issuing Entity, <u>County, Type of Debt, Purpose</u>	Rating(s) <u>Enhancmt</u>	Type of <u>Sale</u>	Role Participant	Maturity Date/ <u>Type</u>	<u>Interest</u>
03-15-2007	\$11,615,000	Beaumont Financing Authority Riverside CDIAC Number: 2007-0185 Revenue bond Multiple Capital Improvements, Public Works CFD No 93-1, IA No 8 Refunding	S:AAA M:Aaa Ins	Neg	(BC) McFarlin & Anderson (FA) Rod Gunn (EN) Ambac (TR) Union Bank of CA (UW) Southwest Securities	09-01-32 Comb	TIC: NIC:4.36

YEARLY FISCAL STATUS REPORT INFORMATION

A. FUND BALANCES	B. ISSUANCE FEE
------------------	-----------------

<u>Year</u> 11/12	Principal Amt Outstanding \$11,240,000	Minimum Bond <u>Reserve</u> \$380,562	Capitalized Interest \$0	Bond Reserve Fund \$380,569	<u>Issuance Cost</u> \$0	
C. TEETER P	PLAN	D. INVESTMENT C	ONTRACT (Current Year	Only)	E. PROFESSIONAL SI	ERVICE FEE (Current Year Only)
		Maturity	Commission	Interest		Service
Teeter Plan Pa	articipant	<u>Date</u>	Amount	<u>Earn</u>	Type of Service	<u>Amount</u>
N			NR	NR		

F. LOCAL OBLIGORS

			Purchase or	Loan Amount		Current Year	Delir	quency	
Type	<u>Issuer</u>	Date of Loan	Loan Amount	Outstanding	CDIAC Nbr	Admin Fees	Rate	Reported	Tax Type
Purchase	Beaumont CFD No 93-1		\$12,765,000.00		2007-0186	\$0.00			
		Total	\$12,765,000.00	\$0.00					

2012 MARKS ROOS FISCAL STATUS REPORT

<u>Date</u>	Amount(s)	Issuing Entity, <u>County, Type of Debt, Purpose</u>	Rating(s) <u>Enhancmt</u>	Type of Sale	f <u>Role Participant</u>	Maturity Date/ <u>Type</u>	Interest
03-15-2007	\$12,765,000	Beaumont CFD No 93-1 Riverside CDIAC Number: 2007-0186 Limited tax obligation bond Multiple Capital Improvements, Public Works IA No 8 (Sundance) Refunding	NR	Neg	(BC) McFarlin & Anderson (FA) Rod Gunn (PU) Beaumont FA (TR) Union Bank of CA	09-01-32 Comb	TIC: 4.287 NIC:

LOCAL OBLIGOR INFORMATION

A. FUND BA	LANCES				Authority	B. DELINQUENCY	C. TEETER PLAN
	Principal Amt	Minimum Bond	Capitalized	Bond Reserve	Reserve	D . (0/)	
<u>Year</u>	Outstanding	Reserve	<u>Interest</u>	<u>Fund</u>	<u>Fund (%)</u>	Rate(%)	Teeter Plan Participant
11/12	\$11,240,000	\$0	\$0	\$0		3	N

D. AUTHORITY

Issuing Authority	CDIAC Nbr	Principal Amt
Beaumont Financing Authority	2007-0185	\$11,615,000.00

2012 MARKS ROOS FISCAL STATUS REPORT

<u>Date</u>	Amount(s)	Issuing Entity, County, Type of Debt, Purpose	Rating(s) Enhancmt	Type of <u>Sale</u>	Role Participant	Maturity Date/ <u>Type</u>	Interest
04-26-2007	\$22,490,000	Beaumont Financing Authority Riverside CDIAC Number: 2007-0434 Revenue bond Multiple Capital Improvements, Public Works CFD No 93-1, IA Nos 9, 10A, 12A & 14A Series C Refunding	S:AAA M:Aaa Ins	Neg	(BC) McFarlin & Anderson (FA) Rod Gunn (EN) Ambac (TR) Union Bank of CA (UW) Southwest Securities	09-01-33 Comb	TIC: NIC:4.716

YEARLY FISCAL STATUS REPORT INFORMATION

A. FUND BALANCES	B. ISSUANCE FEE
------------------	-----------------

<u>Year</u> 11/12	Principal Amt Outstanding \$20,135,461	Minimum Bond Reserve \$685,000	Capitalized <u>Interest</u> \$0	Bond Reserve <u>Fund</u> \$685,014	<u>Issuance Cost</u> \$0
~					E PROFESSION

C. TEETER PLAN

D. INVESTMENT CONTRACT (Current Year Only)

Maturity

Commission

Interest

E. PROFESSIONAL SERVICE FEE (Current Year Only)

Service

Maturity Commission Interest Service

Teeter Plan Participant
N

NR

Maturity Commission Interest

Earn Type of Service Amount
NR

NR

F. LOCAL OBLIGORS

			Purchase or	Loan Amount		Current Year	Delin	quency	
Type	<u>Issuer</u>	Date of Loan	Loan Amount	Outstanding	CDIAC Nbr	Admin Fees	Rate	Reported	Tax Type
Purchase	Beaumont CFD No 93-1		\$20,958,000.00		2007-0429	\$0.00			
Purchase	Beaumont CFD No 93-1		\$1,644,000.00		2007-0430	\$0.00			
Purchase	Beaumont CFD No 93-1		\$2,660,000.00		2007-0431	\$0.00			
Purchase	Beaumont CFD No 93-1		\$757,000.00		2007-0432	\$0.00			
Purchase	Beaumont Financing Authority		\$1,105,000.00		2007-0433				
		Total	\$27,124,000.00	\$0.00					

2012 MARKS ROOS FISCAL STATUS REPORT

<u>Date</u>	Amount(s)	Issuing Entity, County, Type of Debt, Purpose	Rating(s) Enhancmt	Type of Sale	Role Participant	Maturity Date/ <u>Type</u>	Interest
04-26-2007	\$1,105,000	Beaumont Financing Authority Riverside CDIAC Number: 2007-0433 Revenue bond Multiple Capital Improvements, Public Works CFD No 93-1, IA Nos 9, 10A, 12A & 14A Series D Federally Taxable Refunding	S:AAA M:Aaa Ins	Neg	(BC) McFarlin & Anderson (FA) Rod Gunn (EN) Ambac (TR) Union Bank of CA (UW) Southwest Securities	09-01-12 Term	TIC: NIC:5.2

YEARLY FISCAL STATUS REPORT INFORMATION

A. FUND BALANCES	B. ISSUANCE FEE
------------------	-----------------

	Principal Amt	Minimum Bond	Capitalized	Bond Reserve		
<u>Year</u>	Outstanding	Reserve	<u>Interest</u>	Fund	Issuance Cost	
11/12	\$1,105,000	\$0	\$0	\$0	\$0	
C. TEETER PLAN		D. INVESTMENT C	CONTRACT (Current Year	· Only)	E. PROFESSIONAL S	SERVICE FEE (Current Year Only)
		Maturity	Commission	Interest		Service
Teeter Plan F	<u>Participant</u>	<u>Date</u>	<u>Amount</u>	<u>Earn</u>	Type of Service	<u>Amount</u>
N			NR	NR		

2012 MARKS ROOS FISCAL STATUS REPORT

<u>Date</u>	Amount(s)	Issuing Entity, <u>County, Type of Debt, Purpose</u>	Rating(s) <u>Enhancmt</u>	Type of <u>Sale</u>	f <u>Role Participant</u>	Maturity Date/ <u>Type</u>	<u>Interest</u>
04-26-2007	\$20,958,000	Beaumont CFD No 93-1 Riverside CDIAC Number: 2007-0429 Limited tax obligation bond Multiple Capital Improvements, Public Works IA No 14 A Federally Taxable	NR	Neg	(BC) McFarlin & Anderson (FA) Rod Gunn (PU) Beaumont FA (TR) Union Bank of CA	09-01-33 Serial	TIC: NIC:4.711

LOCAL OBLIGOR INFORMATION

A. FUND B	ALANCES				Authority	B. DELINQUENCY	C. TEETER PLAN
	Principal Amt	Minimum Bond	Capitalized	Bond Reserve	Reserve		
<u>Year</u> 11/12	<u>Outstanding</u> \$18,602,000	<u>Reserve</u> \$0	<u>Interest</u> \$0	<u>Fund</u> \$0	<u>Fund (%)</u>	<u>Rate(%)</u> 5	<u>Teeter Plan Participant</u> N
D. AUTHO	RITY					, and the second	

<u>Issuing Authority</u>	CDIAC Nbr	Principal Amt
Beaumont Financing Authority	2007-0434	\$22,490,000.00

2012 MARKS ROOS FISCAL STATUS REPORT

<u>Date</u>	Amount(s)	Issuing Entity, County, Type of Debt, Purpose	Rating(s) Enhancmt	Type of <u>Sale</u>	Role Participant	Maturity Date/ <u>Type</u>	Interest
04-26-2007	\$1,644,000	Beaumont CFD No 93-1 Riverside CDIAC Number: 2007-0430 Limited tax obligation bond Multiple Capital Improvements, Public Works IA No 12 A Federally Taxable	NR	Neg	(BC) McFarlin & Anderson (FA) Rod Gunn (PU) Beaumont FA (TR) Union Bank of CA	09-01-33 Serial	TIC: NIC:4.76

LOCAL OBLIGOR INFORMATION

A. FUND BA	LANCES		Authority	B. DELINQUENCY	C. TEETER PLAN		
<u>Year</u> 11/12	Principal Amt Outstanding \$1,461,000	Minimum Bond Reserve \$0	Capitalized <u>Interest</u> \$0	Bond Reserve Fund \$0	Reserve Fund (%)	<u>Rate(%)</u> 1	<u>Teeter Plan Participant</u> N

D. AUTHORITY

<u>Issuing Authority</u>	CDIAC Nbr	Principal Amt
Beaumont Financing Authority	2007-0434	\$22,490,000.00

2012 MARKS ROOS FISCAL STATUS REPORT

<u>Date</u>	Amount(s)	Issuing Entity, <u>County, Type of Debt, Purpose</u>	Rating(s) <u>Enhancmt</u>	Type of <u>Sale</u>	f <u>Role Participant</u>	Maturity Date/ <u>Type</u>	<u>Interest</u>
04-26-2007	\$2,660,000	Beaumont CFD No 93-1 Riverside CDIAC Number: 2007-0431 Limited tax obligation bond Multiple Capital Improvements, Public Works IA No 10 A Federally Taxable	NR	Neg	(BC) McFarlin & Anderson (FA) Rod Gunn (PU) Beaumont FA (TR) Union Bank of CA	09-01-33 Serial	TIC: NIC:4.776

LOCAL OBLIGOR INFORMATION

A. FUND BALANCES					Authority	B. DELINQUENCY	C. TEETER PLAN	
<u>Year</u> 11/12	Principal Amt Outstanding \$2,548,000	Minimum Bond <u>Reserve</u> \$0	Capitalized Interest \$0	Bond Reserve Fund \$0	Authority Reserve <u>Fund (%)</u>	<u>Rate(%)</u>	<u>Teeter Plan Participant</u> N	
D. AUTHOI	RITY							

<u>Issuing Authority</u>	CDIAC Nbr	Principal Amt
Beaumont Financing Authority	2007-0434	\$22,490,000.00

2012 MARKS ROOS FISCAL STATUS REPORT

<u>Date</u>	Amount(s)	Issuing Entity, County, Type of Debt, Purpose	Rating(s) <u>Enhancmt</u>	Type of	f <u>Role Participant</u>	Maturity Date/ <u>Type</u>	<u>Interest</u>
04-26-2007	\$757,000	Beaumont CFD No 93-1 Riverside CDIAC Number: 2007-0432 Limited tax obligation bond Multiple Capital Improvements, Public Works IA No 9 Federally Taxable	NR	Neg	(BC) McFarlin & Anderson (FA) Rod Gunn (PU) Beaumont FA (TR) Union Bank of CA	09-01-33 Serial	TIC: NIC:4.713

LOCAL OBLIGOR INFORMATION

A. FUND BA	LANCES		Authority	B. DELINQUENCY	C. TEETER PLAN		
<u>Year</u> 11/12	Principal Amt Outstanding \$684,000	Minimum Bond <u>Reserve</u> \$0	Capitalized <u>Interest</u> \$0	Bond Reserve Fund \$0	Reserve Fund (%)	<u>Rate(%)</u> 2	<u>Teeter Plan Participant</u> N
D AUTHOR							

D. AUTHORITY

<u>Issuing Authority</u>	CDIAC Nbr	Principal Amt
Beaumont Financing Authority	2007-0434	\$22,490,000.00

2012 MARKS ROOS FISCAL STATUS REPORT

<u>Date</u>	Amount(s)	Issuing Entity, County, Type of Debt, Purpose	Rating(s) Enhancmt	Type of Sale	f <u>Role Participant</u>	Maturity Date/ <u>Type</u>	<u>Interest</u>
11-29-2007	\$6,520,000	Beaumont Financing Authority Riverside CDIAC Number: 2007-1323 Revenue bond Multiple Capital Improvements, Public Works CFD No 93-1 IA No 8C Series E	NR	Neg	(BC) McFarlin & Anderson (FA) Rod Gunn (TR) Union Bank of CA (UW) Southwest Securities	09-01-38 Comb	TIC: NIC:6.211

YEARLY FISCAL STATUS REPORT INFORMATION

A. FUND BALANCES

B. ISSUANCE FEE

 Year
 Outstanding 56,500,000
 Reserve 581,875
 Interest 50
 Fund 581,884
 Issuance Cost 581,884

C. TEETER PLAN D. INVESTMENT CONTRACT (Current Year Only) E. PROFESSIONAL SERVICE FEE (Current Year Only)

Maturity Commission Interest Service Amount

Teeter Plan Participant Date Amount NR NR Type of Service Amount NR

F. LOCAL OBLIGORS

			Purcnase or	Loan Amount		Current fear	Denn	quency	
Type	<u>Issuer</u>	Date of Loan	Loan Amount	Outstanding	CDIAC Nbr	Admin Fees	Rate	Reported	Tax Type
Purchase	Beaumont CFD No 93-1		\$6,520,000.00		2007-1324	\$0.00			
		Total	\$6,520,000.00	\$0.00					

2012 MARKS ROOS FISCAL STATUS REPORT

		Issuing Entity,	Rating(s)	Type of	f	Maturity Date/	
<u>Date</u>	Amount(s)	County, Type of Debt, Purpose	Enhancmt	Sale	Role Participant	Type	<u>Interest</u>
11-29-2007	\$6,520,000	Beaumont CFD No 93-1 Riverside CDIAC Number: 2007-1324 Limited tax obligation bond Multiple Capital Improvements, Public Works IA No 8C Series A Federally Taxable	NR	Neg	(BC) McFarlin & Anderson (FA) Rod Gunn (PU) Beaumont FA (TR) Union Bank of CA	09-01-38 Comb	TIC: 6.185 NIC:

LOCAL OBLIGOR INFORMATION

A. FUND BALAN	NCES					B. DELINOUENCY	C. TEETER PLAN
					Authority		
		3.61 t D 1	0 4 11 1	D 1D	Docorvo		

	Principal Amt	Minimum Bond	Capitalized	Bond Reserve	Nesei ve		
<u>Year</u>	Outstanding	Reserve	<u>Interest</u>	Fund	Fund (%)	Rate(%)	Teeter Plan Participant
11/12	\$6,500,000	\$0	\$0	\$0		1	N

D. AUTHORITY

Issuing Authority	CDIAC Nbr	Principal Amt
Beaumont Financing Authority	2007-1323	\$6,520,000.00

2012 MARKS ROOS FISCAL STATUS REPORT

<u>Date</u>	Amount(s)	Issuing Entity, <u>County, Type of Debt, Purpose</u>	Rating(s) Enhancmt	Type of	f <u>Role Participant</u>	Maturity Date/ <u>Type</u>	<u>Interest</u>
07-24-2008	\$4,090,000	Beaumont Financing Authority Riverside CDIAC Number: 2007-1724 Revenue bond Multiple Capital Improvements, Public Works CFD No 93-1, IA No 19C	NR	Neg	(BC) McFarlin & Anderson (FA) Rod Gunn (TR) Union Bank of CA (UW) OConnor & Co Sec	09-01-36 Comb	TIC: NIC:6.832

YEARLY FISCAL STATUS REPORT INFORMATION

A. FUND BALANCES

B. ISSUANCE FEE

 Year
 Outstanding
 Reserve
 Interest
 Fund
 Issuance Cost

 11/12
 \$4,085,000
 \$409,000
 \$0
 \$409,000
 \$0

C. TEETER PLAN D. INVESTMENT CONTRACT (Current Year Only) E. PROFESSIONAL SERVICE FEE (Current Year Only)

Maturity Commission Interest Service Amount

F. LOCAL OBLIGORS

			Purcnase or	Loan Amount		Current Year	Denn	quency	
Type	<u>Issuer</u>	Date of Loan	Loan Amount	Outstanding	CDIAC Nbr	Admin Fees	Rate	Reported	Tax Type
Purchase	Beaumont CFD No 93-1		\$4,090,000.00		2007-1729	\$0.00			
		Total	\$4,090,000.00	\$0.00					

2012 MARKS ROOS FISCAL STATUS REPORT

<u>Date</u>	Amount(s)	Issuing Entity, <u>County, Type of Debt, Purpose</u>	Rating(s) <u>Enhancmt</u>	Type of Sale	f <u>Role Participant</u>	Maturity Date/ <u>Type</u>	<u>Interest</u>
07-24-2008	\$4,090,000	Beaumont CFD No 93-1 Riverside CDIAC Number: 2007-1729 Limited tax obligation bond Multiple Capital Improvements, Public Works IA No 19C Federally Taxable	NR	Neg	(BC) McFarlin & Anderson (FA) Rod Gunn (PU) Beaumont FA (TR) Union Bank of CA	09-01-36 Comb	TIC: NIC:6.832

LOCAL OBLIGOR INFORMATION

A. FUND BALANCES		B. DELINQUENCY	C. TEETER PLAN
	Authority		

	Principal Amt	Minimum Bond	Capitalized	Bond Reserve	Kesei ve		
<u>Year</u>	Outstanding	Reserve	<u>Interest</u>	Fund	Fund (%)	Rate(%)	Teeter Plan Participant
11/12	\$4,085,000	\$0	\$0	\$0		1	N

D. AUTHORITY

Issuing AuthorityCDIAC NbrPrincipal AmtBeaumont Financing Authority2007-1724\$4,090,000.00

2012 MARKS ROOS FISCAL STATUS REPORT

<u>Date</u>	Amount(s)	Issuing Entity, County, Type of Debt, Purpose	Rating(s) Enhancmt	Type of Sale	Role Participant	Maturity Date/ <u>Type</u>	<u>Interest</u>
01-29-2009	\$1,725,000	Beaumont Financing Authority Riverside CDIAC Number: 2008-1339 Revenue bond Multiple Capital Improvements, Public Works CFD No 93-1	NR	Neg	(BC) McFarlin & Anderson (FA) Rod Gunn (TR) Union Bank of CA (UW) OConnor & Co Sec	09-01-39 Comb	TIC: 9.183 NIC:

YEARLY FISCAL STATUS REPORT INFORMATION

A. FUND BALANCES	B. ISSUANCE FEE
A. FUND BALANCES	B. ISSUANCE F

NR

<u>Year</u> 11/12	Principal Amt Outstanding \$0	Minimum Bond <u>Reserve</u> \$0	Capitalized <u>Interest</u> \$0	Bond Reserve Fund \$0	<u>Issuance Cost</u> \$0
C. TEETER PLAN		D. INVESTMENT	CONTRACT (Current Y	ear Only)	E. PROFESSIONAL SERVICE FEE (Current Year Only)

MaturityCommissionInterestService<u>Date</u><u>Amount</u><u>Earn</u><u>Type of Service</u><u>Amount</u>

NR

N

F. LOCAL OBLIGORS

Teeter Plan Participant

			Purchase or	Loan Amount		Current Year	Delinquency		
Type	<u>Issuer</u>	Date of Loan	Loan Amount	Outstanding	CDIAC Nbr	Admin Fees	Rate	Reported	Tax Type
Purchase	Beaumont CFD No 93-1		\$1,240,000.00		2008-1340	\$0.00			
Purchase	Beaumont CFD No 93-1		\$485,000.00		2008-1341	\$0.00			
		Total	\$1,725,000.00	\$0.00					

2012 MARKS ROOS FISCAL STATUS REPORT

\$1,725,000.00

<u>Date</u>	Amount(s)	Issuing Entity, <u>County, Type of Debt, Purpose</u>	Rating(s) Enhancmt	Type of <u>Sale</u>	Role Participant	Maturity Date/ <u>Type</u>	<u>Interest</u>
01-29-2009	\$1,240,000	Beaumont CFD No 93-1 Riverside CDIAC Number: 2008-1340 Limited tax obligation bond Multiple Capital Improvements, Public Works IA No 7B Federally Taxable	NR	Neg	(BC) McFarlin & Anderson (FA) Rod Gunn (PU) Beaumont FA (TR) Union Bank of CA	09-01-39 Comb	TIC: 8.866 NIC:

LOCAL OBLIGOR INFORMATION

Beaumont Financing Authority

A. FUND BALANCES					Authority	B. DELINQUENCY	C. TEETER PLAN
<u>Year</u> 11/12	Principal Amt Outstanding \$0	Minimum Bond Reserve \$0	Capitalized <u>Interest</u> \$0	Bond Reserve Fund \$0	Reserve Fund (%)	Rate(%) 2.4	<u>Teeter Plan Participant</u> N
D. AUTHOR	RITY						
Issuing Auth	<u>ority</u>			CDIAC Nbr	Principa	<u>l Amt</u>	

2008-1339

2012 MARKS ROOS FISCAL STATUS REPORT

		Issuing Entity,	Rating(s)	Type of	Î	Maturity Date/	
<u>Date</u>	Amount(s)	County, Type of Debt, Purpose	Enhancmt	Sale	Role Participant	<u>Type</u>	<u>Interest</u>
01-29-2009	\$485,000	Beaumont CFD No 93-1 Riverside CDIAC Number: 2008-1341 Limited tax obligation bond Multiple Capital Improvements, Public Works IA No 7C Federally Taxable	NR	Neg	(BC) McFarlin & Anderson (FA) Rod Gunn (PU) Beaumont FA (TR) Union Bank of CA	09-01-39 Comb	TIC: 8.881 NIC:

LOCAL OBLIGOR INFORMATION

A. FUND BALANCES					B. DELINOUENCY	C. TEETER PLAN
				Authority		
Principal Amt	Minimum Bond	Capitalized	Bond Reserve	Reserve		

	i i incipai Aint	Millimini Dona	Capitanzcu	Dona Reserve			
<u>Year</u>	Outstanding	Reserve	Interest	Fund	Fund (%)	Rate(%)	Teeter Plan Participant
11/12	\$0	\$0	\$0	\$0		1	N

D. AUTHORITY

Issuing Authority	CDIAC Nbr	Principal Amt
Beaumont Financing Authority	2008-1339	\$1,725,000.00



2012 MARKS ROOS FISCAL STATUS REPORT

<u>Date</u>	Amount(s)	Issuing Entity, County, Type of Debt, Purpose	Rating(s) Enhancmt	Type of Sale	f <u>Role Participant</u>	Maturity Date/ <u>Type</u>	<u>Interest</u>
06-10-2009	\$2,640,000	Beaumont Financing Authority Riverside CDIAC Number: 2009-0466 Revenue bond Multiple Capital Improvements, Public Works CFD No 93-1	NR	Neg	(BC) McFarlin & Anderson (FA) Rod Gunn (TR) Union Bank NA (UW) OConnor & Co Sec	09-01-39 Comb	TIC: 9.027 NIC:

YEARLY FISCAL STATUS REPORT INFORMATION

A. FUND BALANCES

B. ISSUANCE FEE

 Year
 Outstanding
 Reserve
 Interest
 Fund
 Issuance Cost

 11/12
 \$725,000
 \$72,504
 \$0
 \$72,504
 \$0

NR

C. TEETER PLAN D. INVESTMENT CONTRACT (Current Year Only) E. PROFESSIONAL SERVICE FEE (Current Year Only)

MaturityCommissionInterestService<u>Date</u><u>Amount</u><u>Earn</u><u>Type of Service</u><u>Amount</u>

NR

N

F. LOCAL OBLIGORS

Teeter Plan Participant

			Purchase or	Loan Amount		Current Year	Delin	quency	
Type	<u>Issuer</u>	Date of Loan	Loan Amount	Outstanding	CDIAC Nbr	Admin Fees	Rate	Reported	Tax Type
Purchase	Beaumont CFD No 93-1		\$725,000.00		2009-0467	\$0.00			
Purchase	Beaumont CFD No 93-1		\$1,915,000.00		2009-0468	\$0.00			
		Total	\$2,640,000.00	\$0.00					

MISCELLANEOUS

Issue 2009-0468 refunded on 12/15/11 on the 11/12 Calendar. Leaving 1 Local Obligor(s) and 1 Authority reports outstanding.

2012 MARKS ROOS FISCAL STATUS REPORT

<u>Date</u>	Amount(s)	Issuing Entity, <u>County, Type of Debt, Purpose</u>	Rating(s) Enhanemt	Type of <u>Sale</u>	Role Participant	Maturity Date/ <u>Type</u>	<u>Interest</u>
06-10-2009	\$725,000	Beaumont CFD No 93-1 Riverside CDIAC Number: 2009-0467 Limited tax obligation bond Multiple Capital Improvements, Public Works Pardee Estrella IA No 8D Federally Taxable	NR	Neg	(BC) McFarlin & Anderson (FA) Rod Gunn (PU) Beaumont FA (TR) Union Bank NA	09-01-39 Comb	TIC: 8.673 NIC:

LOCAL OBLIGOR INFORMATION

A. FUND BALANCES	B. DELINOUENCY	C. TEETER PLAN

Authority

Reserve Capitalized **Bond Reserve Principal Amt Minimum Bond** Outstanding **Year** Reserve **Interest Fund** Fund (%) Rate(%) **Teeter Plan Participant** 11/12 \$725,000 \$0 \$0 \$0 N

D. AUTHORITY

Issuing AuthorityCDIAC NbrPrincipal AmtBeaumont Financing Authority2009-0466\$2,640,000.00

2012 MARKS ROOS FISCAL STATUS REPORT

		Issuing Entity,	Rating(s)	Type of	f	Maturity Date/	
<u>Date</u>	Amount(s)	County, Type of Debt, Purpose	Enhancmt	<u>Sale</u>	Role Participant	Type	<u>Interest</u>
06-10-2009	\$1,915,000	Beaumont CFD No 93-1	NR	Neg	(BC) McFarlin & Anderson	09-01-39	TIC: 8.662
		Riverside		J	(FA) Rod Gunn	Comb	NIC:
		CDIAC Number: 2009-0468			(PU) Beaumont FA		
		Limited tax obligation bond			(TR) Union Bank NA		
		Multiple Capital Improvements, Public Works					
		Pardee Tournament Hills IA No 17B					
		Federally Taxable					

LOCAL OBLIGOR INFORMATION

A. FUND B	ALANCES		Authority	B. DELINQUENCY	C. TEETER PLAN		
<u>Year</u> 11/12	Principal Amt Outstanding \$0	Minimum Bond <u>Reserve</u> \$0	Capitalized <u>Interest</u> \$0	Bond Reserve Fund \$0	Reserve Fund (%)	<u>Rate(%)</u> 1	<u>Teeter Plan Participant</u> N
D. AUTHO	RITY						

Issuing Authority	CDIAC Nbr	Principal Amt
Beaumont Financing Authority	2009-0466	\$2,640,000.00

2012 MARKS ROOS FISCAL STATUS REPORT

<u>Date</u>	Amount(s)	Issuing Entity, County, Type of Debt, Purpose	Rating(s) Enhancmt	Type of Sale	Role Participant	Maturity Date/ <u>Type</u>	<u>Interest</u>
12-15-2011	\$12,145,000	Beaumont Financing Authority Riverside CDIAC Number: 2011-1540 Revenue bond Multiple Capital Improvements, Public Works Series A	NR	Neg	(BC) McFarlin & Anderson (FA) Rod Gunn (TR) Union Bank NA (UW) OConnor & Co Sec	09-01-42 Comb	TIC: NIC:6.295

YEARLY FISCAL STATUS REPORT INFORMATION

A. FUND BALANCES	B. ISSUANCE FEE

	Principal Amt	Minimum Bond	Capitalized	Bond Reserve		
<u>Year</u>	Outstanding	Reserve	<u>Interest</u>	<u>Fund</u>	Issuance Cost	
11/12	\$12,145,000	\$1,214,500	\$5,510,000	\$1,214,500	\$165,160	
C. TEETER	PLAN	D. INVESTMENT	CONTRACT (Current Yea	ar Only)	E. PROFESSIONAL	SERVICE FEE (Current Year Only)
		Maturity	Commission	Interest		Service
Teeter Plan P	<u>Participant</u>	<u>Date</u>	Amount	<u>Earn</u>	Type of Service	<u>Amount</u>
N			NR	NR		

F. LOCAL OBLIGORS

			Purchase or	Loan Amount		Current Year	Delin	quency	
Type	<u>Issuer</u>	Date of Loan	Loan Amount	Outstanding	CDIAC Nbr	Admin Fees	Rate	Reported	Tax Type
Purchase	Beaumont CFD No 93-1		\$2,235,000.00		2011-1541	\$0.00			
Purchase	Beaumont CFD No 93-1		\$9,910,000.00		2011-1542	\$0.00			
		Total	\$12,145,000.00	\$0.00					

2012 MARKS ROOS FISCAL STATUS REPORT

<u>Date</u>	Amount(s)	Issuing Entity, County, Type of Debt, Purpose	Rating(s) Enhancmt	Type of <u>Sale</u>	Role Participant	Maturity Date/ <u>Type</u>	<u>Interest</u>
12-15-2011	\$2,235,000	Beaumont CFD No 93-1 Riverside CDIAC Number: 2011-1541 Limited tax obligation bond Multiple Capital Improvements, Public Works IA No 17B Series A Refunding	NR	Neg	(FA) Rod Gunn (PU) Beaumont FA (TR) Union Bank NA	09-01-39 Term	TIC: NIC:6.161

LOCAL OBLIGOR INFORMATION

A. FUND BAI	LANCES		Authority	B. DELINQUENCY C. TEETER PLAN			
	Principal Amt	Minimum Bond	Capitalized	Bond Reserve	Reserve		
<u>Year</u>	Outstanding	Reserve	<u>Interest</u>	Fund	Fund (%)	Rate(%)	Teeter Plan Participant
11/12	\$2,235,000	\$0	\$0	\$0		1	N

D. AUTHORITY

Issuing Authority	CDIAC Nbr	Principal Amt
Beaumont Financing Authority	2011-1540	\$12,145,000.00

2012 MARKS ROOS FISCAL STATUS REPORT

<u>Date</u>	Amount(s)	Issuing Entity, County, Type of Debt, Purpose	Rating(s) Enhancmt	Type of <u>Sale</u>	f <u>Role Participant</u>	Maturity Date/ <u>Type</u>	<u>Interest</u>
12-15-2011	\$9,910,000	Beaumont CFD No 93-1 Riverside CDIAC Number: 2011-1542 Limited tax obligation bond Multiple Capital Improvements, Public Works IA No 17B Series B	NR	Neg	(BC) McFarlin & Anderson (FA) Rod Gunn (PU) Beaumont FA (TR) Union Bank NA	09-01-42 Term	TIC: NIC:6.307

LOCAL OBLIGOR INFORMATION

A. FUND BAL	ANCES					B. DELINOUENCY	C. TEETER PLAN
					Authority		
	Principal Amt	Minimum Rond	Canitalized	Rond Poserve	Reserve		

	Principai Amt	Minimum Bona	Capitalized	Bona Reserve	Reserve		
<u>Year</u>	Outstanding	Reserve	<u>Interest</u>	Fund	Fund (%)	Rate(%)	Teeter Plan Participant
11/12	\$9,910,000	\$0	\$0	\$0		1	N

D. AUTHORITY

Issuing AuthorityCDIAC NbrPrincipal AmtBeaumont Financing Authority2011-1540\$12,145,000.00

2012 MARKS ROOS FISCAL STATUS REPORT

<u>Date</u>	Amount(s)	Issuing Entity, County, Type of Debt, Purpose	Rating(s) Enhancmt	Type of Sale	Role Participant	Maturity Date/ <u>Type</u>	<u>Interest</u>
03-14-2012	\$5,650,000	Beaumont Financing Authority Riverside CDIAC Number: 2012-0243 Revenue bond Multiple Capital Improvements, Public Works IA No 8C Series A	NR	Neg	(BC) McFarlin & Anderson (FA) Rod Gunn (TR) Union Bank NA (UW) OConnor & Co Sec	09-01-42 Comb	TIC: NIC:5.806

YEARLY FISCAL STATUS REPORT INFORMATION

A. FUND BALANCES	B. ISSUANCE FEE
A. FUND BALANCES	B. ISSUANCE F

<u>Year</u>	Principal Amt Outstanding	Minimum Bond Reserve	Capitalized Interest	Bond Reserve Fund	Issuance Cost
11/12	\$5,650,000	\$565,000	\$2,754,000	\$565,000	\$61,160
C. TEETER PLAN		D. INVESTMENT CONTRACT (Current Year Only)			E. PROFESSIONAL SERVICE FEE (Current Year Only)

Service Commission Maturity Interest Type of Service **Amount Date** <u>Earn</u> **Amount**

N

Teeter Plan Participant NR NR

F. LOCAL OBLIGORS

			Purchase or	Loan Amount		Current Year	Delin	iquency	
Typ	<u>e Issuer</u>	Date of Loan	Loan Amount	Outstanding	CDIAC Nbr	Admin Fees	Rate	Reported	Tax Type
Purc	hase Beaumont CFD No 93-1		\$5,650,000.00		2012-0244	\$0.00			
		Total	\$5,650,000.00	\$0.00					

2012 MARKS ROOS FISCAL STATUS REPORT

<u>Date</u>	Amount(s)	Issuing Entity, County, Type of Debt, Purpose	Rating(s) <u>Enhancmt</u>	Type o	f <u>Role Participant</u>	Maturity Date/ <u>Type</u>	<u>Interest</u>
03-14-2012	\$5,650,000	Beaumont CFD No 93-1 Riverside CDIAC Number: 2012-0244 Limited tax obligation bond Multiple Capital Improvements, Public Works IA No 8C Series A	NR	Neg	(BC) McFarlin & Anderson (FA) Rod Gunn (PU) Beaumont FA (TR) Union Bank NA	09-01-42 Comb	TIC: NIC:5.806

LOCAL OBLIGOR INFORMATION

A. FUND B	ALANCES					B. DELINOUENCY	C. TEETER PLAN
111 2 01 12 2	121111020				Authority	DV D D D D V Q C D V C T	OV TEETENTEIN,
	Principal Amt	Minimum Bond	Capitalized	Bond Reserve	Reserve		
<u>Year</u>	Outstanding	Reserve	Interest	Fund	Fund (%)	Rate(%)	Teeter Plan Participant

 Year
 Outstanding
 Reserve
 Interest
 Fund
 Fund (%)
 Rate(%)
 Tec

 11/12
 \$5,650,000
 \$0
 \$0
 \$0
 N

D. AUTHORITY

Issuing AuthorityCDIAC NbrPrincipal AmtBeaumont Financing Authority2012-0243\$5,650,000.00

2012 MARKS ROOS FISCAL STATUS REPORT

<u>Date</u>	Amount(s)	Issuing Entity, County, Type of Debt, Purpose	Rating(s) Enhancmt	Type of Sale	Role Participant	Maturity Date/ <u>Type</u>	Interest
04-10-2012	\$3,265,000	Beaumont Financing Authority Riverside CDIAC Number: 2012-0486 Revenue bond Multiple Capital Improvements, Public Works CFD No 93-1 IA No 20 Series B	NR	Neg	(BC) McFarlin & Anderson (FA) Rod Gunn (TR) Union Bank NA (UW) OConnor & Co Sec	09-01-35 Comb	TIC: NIC:5.887

YEARLY FISCAL STATUS REPORT INFORMATION

B. ISSUANCE FEE A. FUND BALANCES

Capitalized Principal Amt **Minimum Bond Bond Reserve Year** Outstanding Reserve Interest **Fund Issuance Cost** 11/12 \$3,265,000 \$326,500 \$207,301 \$326,500 \$66,160

C. TEETER PLAN E. PROFESSIONAL SERVICE FEE (Current Year Only) D. INVESTMENT CONTRACT (Current Year Only)

> Service Commission Maturity Interest Type of Service **Amount**

Teeter Plan Participant Date Amount Earn N NR NR

			Purchase or	Loan Amount		Current Year	Delin	quency	
Type	<u>Issuer</u>	Date of Loan	Loan Amount	Outstanding	CDIAC Nbr	Admin Fees	Rate	Reported	Tax Type
Purchas	e Beaumont CFD No 93-1		\$3,265,000.00		2012-0487	\$0.00			
		Total	\$3,265,000.00	\$0.00					

2012 MARKS ROOS FISCAL STATUS REPORT

<u>Date</u>	Amount(s)	Issuing Entity, County, Type of Debt, Purpose	Rating(s) <u>Enhancmt</u>	Type of	f <u>Role Participant</u>	Maturity Date/ <u>Type</u>	<u>Interest</u>
04-10-2012	\$3,265,000	Beaumont CFD No 93-1 Riverside CDIAC Number: 2012-0487 Limited tax obligation bond Multiple Capital Improvements, Public Works IA 20 Series B	NR	Neg	(BC) McFarlin & Anderson (FA) Rod Gunn (TR) Union Bank NA (UW) OConnor & Co Sec	09-01-42 Comb	TIC: NIC:5.887

LOCAL OBLIGOR INFORMATION

A. FUND BA	LANCES				Authority	B. DELINQUENCY	C. TEETER PLAN
	Principal Amt	Minimum Bond	Capitalized	Bond Reserve	Reserve		
<u>Year</u>	Outstanding	Reserve	<u>Interest</u>	Fund	Fund (%)	Rate(%)	Teeter Plan Participant
11/12	\$3,265,000	\$0	\$207,301	\$0		0	N

D. AUTHORITY

Issuing AuthorityCDIAC NbrPrincipal AmtBeaumont Financing Authority2012-0486\$3,265,000.00



2012 MARKS ROOS FISCAL STATUS REPORT

<u>Date</u>	Amount(s)	Issuing Entity, County, Type of Debt, Purpose	Rating(s) Enhancmt	Type of <u>Sale</u>	f <u>Role Participant</u>	Maturity Date/ <u>Type</u>	<u>Interest</u>
05-24-2012	\$3,655,000	Beaumont Financing Authority Riverside CDIAC Number: 2012-0584 Revenue bond Multiple Capital Improvements, Public Works Series C (IA 7B & 7C)	NR	Neg	(BC) McFarlin & Anderson (FA) Rod Gunn (TR) Union Bank NA (UW) OConnor & Co Sec	09-01-39 Comb	TIC: NIC:5.137

YEARLY FISCAL STATUS REPORT INFORMATION

A. FUND BALANCES

B. ISSUANCE FEE

Principal Amt **Minimum Bond** Capitalized **Bond Reserve Year** Outstanding Reserve Interest **Fund Issuance Cost** 11/12 \$3,655,000 \$333,279 \$0 \$333,279 \$145,000

C. TEETER PLAN

D. INVESTMENT CONTRACT (Current Year Only)

Maturity

Commission

Interest

E. PROFESSIONAL SERVICE FEE (Current Year Only)

Service

Maturity Commission Interest Service

Teeter Plan Participant
N

NR

Maturity Commission Interest Service

Amount
Earn
NR

NR

			Purchase or	Loan Amount		Current Year	Delin	quency	
Type	<u>Issuer</u>	Date of Loan	Loan Amount	Outstanding	CDIAC Nbr	Admin Fees	Rate	Reported	Tax Type
Purchase	Beaumont CFD No 93-1		\$1,325,000.00		2012-0815	\$0.00			
Purchase	Beaumont CFD No 93-1		\$590,000.00		2012-0816	\$0.00			
Purchase	Beaumont CFD No 93-1		\$605,000.00		2012-0817	\$0.00			
Purchase	Beaumont CFD No 93-1		\$1,135,000.00		2012-0818	\$0.00			
		Total	\$3,655,000.00	\$0.00					

2012 MARKS ROOS FISCAL STATUS REPORT

<u>Date</u>	Amount(s)	Issuing Entity, County, Type of Debt, Purpose	Rating(s) <u>Enhancmt</u>	Type of Sale	f <u>Role Participant</u>	Maturity Date/ <u>Type</u>	<u>Interest</u>
05-23-2012	\$1,325,000	Beaumont CFD No 93-1 Riverside CDIAC Number: 2012-0815 Limited tax obligation bond Multiple Capital Improvements, Public Works IA 7B Series C Federally Taxable Refunding	NR	Neg	(BC) McFarlin & Anderson (FA) Rod Gunn (PU) Beaumont FA (TR) Union Bank NA	09-01-39 Comb	TIC: NIC:5.08

LOCAL OBLIGOR INFORMATION

A. FUND BA	LANCES		Authority	B. DELINQUENCY	C. TEETER PLAN		
<u>Year</u> 11/12	Principal Amt Outstanding \$1,325,000	Minimum Bond <u>Reserve</u> \$0	Capitalized <u>Interest</u> \$0	Bond Reserve Fund \$0	Reserve Fund (%)	Rate(%)	<u>Teeter Plan Participant</u> N
D. AUTHOR	ITY						

Issuing Authority CDIAC Nbr Principal Amt Beaumont Financing Authority 2012-0584 \$3,655,000.00

2012 MARKS ROOS FISCAL STATUS REPORT

<u>Date</u>	Amount(s)	Issuing Entity, <u>County, Type of Debt, Purpose</u>	Rating(s) Enhancmt	Type of <u>Sale</u>	Role Participant	Maturity Date/ <u>Type</u>	<u>Interest</u>
05-23-2012	\$590,000	Beaumont CFD No 93-1 Riverside CDIAC Number: 2012-0816 Limited tax obligation bond Multiple Capital Improvements, Public Works IA 7B Series D Federally Taxable	NR	Neg	(BC) McFarlin & Anderson (FA) Rod Gunn (PU) Beaumont FA (TR) Union Bank NA	09-01-39 Comb	TIC: NIC: 5.236

LOCAL OBLIGOR INFORMATION

A. FUND BA	ALANCES				Authority	B. DELINQUENCY	C. TEETER PLAN
X 7	Principal Amt	Minimum Bond	Capitalized	Bond Reserve	Reserve	D-4-(0/)	T (DI D ()
<u>Year</u> 11/12	Outstanding \$590,000	Reserve \$0	<u>Interest</u> \$0	<u>Fund</u> \$0	<u>Fund (%)</u>	<u>Rate(%)</u> 0	<u>Teeter Plan Participant</u> N
D. AUTHOI	RITY						

<u>Issuing Authority</u>	CDIAC Nbr	Principal Amt
Beaumont Financing Authority	2012-0584	\$3,655,000.00

2012 MARKS ROOS FISCAL STATUS REPORT

<u>Date</u>	Amount(s)	Issuing Entity, County, Type of Debt, Purpose	Rating(s) <u>Enhancmt</u>	Type o	f <u>Role Participant</u>	Maturity Date/ <u>Type</u>	<u>Interest</u>
05-23-2012	\$605,000	Beaumont CFD No 93-1 Riverside CDIAC Number: 2012-0817 Limited tax obligation bond Multiple Capital Improvements, Public Works IA 7C Series E Federally Taxable Refunding	NR	Neg	(BC) McFarlin & Anderson (FA) Rod Gunn (PU) Beaumont FA (TR) Union Bank NA	09-01-39 Comb	TIC: NIC:5.083

LOCAL OBLIGOR INFORMATION

A. FUND BALANCES Principal Amt Year Outstanding 11/12 \$605,000	Minimum Bond <u>Reserve</u> \$0	Capitalized <u>Interest</u> \$0	Bond Reserve Fund \$0	Authority Reserve Fund (%)	B. DELINQUENCY Rate(%) 0	C. TEETER PLAN Teeter Plan Participant N
D. AUTHORITY Issuing Authority Beaumont Financing Authority			CDIAC Nbr 2012-0584	<u>Principa</u> \$3,655,(ıl Amt	

2012 MARKS ROOS FISCAL STATUS REPORT

<u>Date</u>	Amount(s)	Issuing Entity, County, Type of Debt, Purpose	Rating(s) <u>Enhancmt</u>	Type o	f <u>Role Participant</u>	Maturity Date/ <u>Type</u>	<u>Interest</u>
05-23-2012	\$1,135,000	Beaumont CFD No 93-1 Riverside CDIAC Number: 2012-0818 Limited tax obligation bond Multiple Capital Improvements, Public Works IA 7C Series F Federally Taxable	NR	Neg	(BC) McFarlin & Anderson (FA) Rod Gunn (PU) Beaumont FA (TR) Union Bank NA	09-01-39 Comb	TIC: NIC:5.164

LOCAL OBLIGOR INFORMATION

A. FUND BAI	LANCES				Authority	B. DELINQUENCY	C. TEETER PLAN
	Principal Amt	Minimum Bond	Capitalized	Bond Reserve	Reserve		
Year	Outstanding	Reserve	<u>Interest</u>	<u>Fund</u>	Fund (%)	Rate(%)	Teeter Plan Participant
11/12	\$1,135,000	\$0	\$51,965	\$0		0	N

D. AUTHORITY

Issuing Authority	CDIAC Nbr	Principal Amt
Beaumont Financing Authority	2012-0584	\$3,655,000.00



2012 MARKS ROOS FISCAL STATUS REPORT

<u>Date</u>	Amount(s)	Issuing Entity, County, Type of Debt, Purpose	Rating(s) Enhancmt	Type of <u>Sale</u>	Role Participant	Maturity Date/ <u>Type</u>	<u>Interest</u>
03-19-2008	\$4,260,000	Calimesa Financing Authority Riverside CDIAC Number: 2008-0084 Tax allocation bond Redevelopment, Multiple Purposes Area Nos 1 & 5	NR	Neg	(BC) Richards Watson (FA) Urban Futures (TR) The Bank of NY Trust Co (UW) Piper Jaffray & Co	12-01-38 Comb	TIC: NIC:6.407

YEARLY FISCAL STATUS REPORT INFORMATION

B. ISSUANCE FEE A. FUND BALANCES

Principal Amt **Minimum Bond** Capitalized **Bond Reserve** Year Outstanding Reserve Interest **Fund Issuance Cost** 11/12 \$2,885,000 \$234,202 \$0 \$234,202 C. TEETER PLAN E. PROFESSIONAL SERVICE FEE (Current Year Only) D. INVESTMENT CONTRACT (Current Year Only)

Service Commission Maturity Interest

Teeter Plan Participant Type of Service Amount Date Amount Earn NR NR Trustee \$1,570 Disclosure \$2,150

F. LOCAL OBLIGORS

			Purchase or	Loan Amount		Current Year	Delin	quency	
Type	<u>Issuer</u>	Date of Loan	Loan Amount	Outstanding	CDIAC Nbr	Admin Fees	Rate	Reported	Tax Type
Loan	Calimesa Redevelopment Agency	03-28-2008	\$1,935,000.00	\$1,825,000.00		\$0.00			Property Tax Incremen
Loan	Calimesa Redevelopment Agency	03-28-2008	\$1,125,000.00	\$1,080,000.00		\$0.00			Property Tax Incremen
Loan	Calimesa Redevelopment Agency		\$1,200,000.00						
		Total	\$4,260,000.00	\$2,905,000.00					

MISCELLANEOUS

Loan 2008 Escrowed Bonds for the \$1,200,000.00 Loan was repaid.



2012 MARKS ROOS FISCAL STATUS REPORT

Disclosure

\$2,725

<u>Date</u>	Amount(s)	Issuing Entity, County, Type of Debt, Purpose	Rating(s) <u>Enhancmt</u>	Type of <u>Sale</u>	f <u>Role Participant</u>	Maturity Date/ <u>Type</u>	<u>Interest</u>
03-30-2000	\$12,311,000	Cathedral City Public Financing Authority Riverside	S:AAA	Neg	(BC) Sabo & Green (FA) Katz Hollis	08-01-33 Comb	TIC: 6.084 NIC:
		CDIAC Number: 2000-0009	F:AAA		(EN) MBIA Corp	Como	NIC.
		Tax allocation bond			(TR) BNY Mellon Capital		
		Redevelopment, Multiple Purposes Theater & Parking Structure Merged Series A	Ins		(UW) Stone & Youngberg		

YEARLY FISCAL STATUS REPORT INFORMATION

A. FUND BALANCES	B. ISSUANCE FEE
------------------	-----------------

	Principal Amt	Minimum Bond	Capitalized	Bond Reserve		
Year	Outstanding	Reserve	Interest	<u>Fund</u>	Issuance Cost	
11/12	\$10,896,000	\$1,085,000	\$0	\$1,085,000	\$0	
C. TEETER	PLAN	D. INVESTMENT (CONTRACT (Current Yea	r Only)	E. PROFESSIONAL	SERVICE FEE (Current Year Only)
		Maturity	Commission	Interest		Service
Teeter Plan P	<u>articipant</u>	<u>Date</u>	Amount	<u>Earn</u>	Type of Service	<u>Amount</u>
Y			NR	NR	Trustee	\$2,300

F. LOCAL OBLIGORS

			Purchase or	Loan Amount		Current Year	Delin	quency	
Type	<u>Issuer</u>	Date of Loan	Loan Amount	Outstanding	CDIAC Nbr	Admin Fees	Rate	Reported	Tax Type
Loan	Cathedral City Redevelopment Agency	03-30-2000	\$12,311,000.00	\$10,896,000.40		\$0.00	0	06-30-2012	Increment Tax Revenue
Purchase	Successor Agency to the Cathedral City		\$46,140,000.00		2014-1420				
		Total	\$58,451,000.00	\$10,896,000.40					

MISCELLANEOUS

Issue 2014-1420 bonds sold on 9-18-2014 which partially refunded issue 2000-0009 on 11-14-2014. Staff will not be expecting a Marks-Roos report until the 14/15 filing period.

2012 MARKS ROOS FISCAL STATUS REPORT

Trustee Disclosure \$2,200

\$1,363

<u>Date</u>	Amount(s)	Issuing Entity, <u>County, Type of Debt, Purpose</u>	Rating(s) Enhancmt	Type of <u>Sale</u>	Role Participant	Maturity Date/ <u>Type</u>	Interest
11-21-2002	\$22,820,000	Cathedral City Public Financing Authority Riverside CDIAC Number: 2002-2056 Tax allocation bond Multifamily Housing Series D Refunding	S:AAA F:AAA Ins	Neg	(BC) Jones Hall (EN) MBIA Corp (TR) BNY Mellon Capital (UW) Stone & Youngberg	08-01-33 Comb	TIC: NIC:4.864

YEARLY FISCAL STATUS REPORT INFORMATION

A. FUND BALANCES	B. ISSUANCE FEE
------------------	-----------------

NR

	Principal Amt	Minimum Bond	Capitalized	Bond Reserve				
<u>Year</u>	Outstanding	Reserve	<u>Interest</u>	<u>Fund</u>	Issuance Cost			
11/12	\$18,990,000	\$1,434,500	\$0	\$1,434,500	\$0			
C. TEETE	R PLAN	D. INVESTMENT	D. INVESTMENT CONTRACT (Current Year Only)			E. PROFESSIONAL SERVICE FEE (Current Year Only)		
		Maturity	Commission	Interest		Service		
Teeter Plan	<u>Participant</u>	Date	Amount	Earn	Type of Service	<u>Amount</u>		

F. LOCAL OBLIGORS

Y

			Purchase or	Loan Amount		Current Year	Delir	quency	
Type	<u>Issuer</u>	Date of Loan	Loan Amount	Outstanding	CDIAC Nbr	Admin Fees	Rate	Reported	Tax Type
Loan	Cathedral City Redevelopment Agency	11-21-2002	\$22,820,000.00	\$18,990,000.00		\$0.00	0	06-30-2012	Increment Tax Revenue
		Total	\$22,820,000,00	\$18,990,000.00					

2012 MARKS ROOS FISCAL STATUS REPORT

E. PROFESSIONAL SERVICE FEE (Current Year Only)

Delinquency

Current Year

<u>Date</u>	Amount(s)	Issuing Entity, County, Type of Debt, Purpose	Rating(s) Enhanemt	Type of <u>Sale</u>	Role Participant	Maturity Date/ <u>Type</u>	<u>Interest</u>
11-21-2002	\$14,350,000	Cathedral City Public Financing Authority Riverside CDIAC Number: 2002-2057 Tax allocation bond Multifamily Housing Series E Federally Taxable	S:AAA F:AAA Ins	Neg	(BC) Jones Hall (EN) MBIA Corp (TR) BNY Mellon Capital (UW) Stone & Youngberg	08-01-33 Comb	TIC: NIC:6.059

YEARLY FISCAL STATUS REPORT INFORMATION

A. FUND BALANCES

B. ISSUANCE FEE

	Principal Amt	Minimum Bond	Capitalized	Bond Reserve	
Year	Outstanding	Reserve	<u>Interest</u>	<u>Fund</u>	Issuance Cost
11/12	\$12,330,000	\$1,038,932	\$0	\$1,038,932	\$0

C. TEETER PLAN

D. INVESTMENT CONTRACT (Current Year Only)

Service Maturity Commission Interest Type of Service **Teeter Plan Participant** Date **Amount Amount Earn** NR NR Trustee \$2,200 Disclosure \$1,363

Purchase or

F. LOCAL OBLIGORS

				2041111104111				1	
Type	<u>Issuer</u>	Date of Loan	Loan Amount	Outstanding	CDIAC Nbr	Admin Fees	Rate	Reported	Tax Type
Loan	Cathedral City Redevelopment Agency	11-21-2002	\$14,350,000.00	\$12,330,000.00		\$0.00	0	06-30-2012	Increment Tax Revenue
		Total	\$14,350,000.00	\$12,330,000.00					

Loan Amount

2012 MARKS ROOS FISCAL STATUS REPORT

<u>Date</u>	Amount(s)	Issuing Entity, County, Type of Debt, Purpose	Rating(s) <u>Enhancmt</u>	Type of <u>Sale</u>	Role Participant	Maturity Date/ <u>Type</u>	<u>Interest</u>
12-10-2002	\$24,220,000	Cathedral City Public Financing Authority	S:AAA/A-	Neg	(BC) Jones Hall	08-01-33	TIC:
		Riverside			(EN) MBIA Corp	Comb	NIC:4.824
		CDIAC Number: 2002-2088	F:AAA		(TR) BNY Mellon Capital		
		Tax allocation bond			(UW) Stone & Youngberg		
		Redevelopment, Multiple Purposes	Ins				
		Merged & Area No 3					
		Refunding					

YEARLY FISCAL STATUS REPORT INFORMATION

A. FUND BALANCES B. ISSUAN	ICE FEE
-----------------------------	---------

<u>Year</u> 11/12	Principal Amt Outstanding \$19,625,000	Minimum Bond <u>Reserve</u> \$1,504,390	Capitalized <u>Interest</u> \$0	Bond Reserve <u>Fund</u> \$1,504,390	<u>Issuance Cost</u> \$0		
C. TEETER PLAN		D. INVESTMENT	CONTRACT (Current Y	ear Only)	E. PROFESSIONAL SERVICE FEE (Current Year Only		
<u>Teeter Plan Participant</u> Y		Maturity	Commission	Interest		Service	
		<u>Date</u>	<u>Amount</u>	<u>Earn</u>	Type of Service	<u>Amount</u>	
			NR	NR	Trustee	\$2,226	
					Disclosure	\$725	

			Purchase or	Loan Amount		Current Year	Delin	quency	
Type	Issuer	Date of Loan	Loan Amount	Outstanding	CDIAC Nbr	Admin Fees	Rate	Reported	Tax Type
Loan	Cathedral City Redevelopment Agency	12-10-2002	\$16,400,000.00	\$13,130,000.00		\$0.00	0	06-30-2012	Increment Tax Revenue
Loan	Cathedral City Redevelopment Agency	12-10-2002	\$7,820,000.00	\$6,495,000.00		\$0.00	0	06-30-2012	Increment Tax Revenue
		Total	\$24,220,000,00	\$19,625,000,00					

2012 MARKS ROOS FISCAL STATUS REPORT

<u>Date</u>	Amount(s)	Issuing Entity, <u>County, Type of Debt, Purpose</u>	Rating(s) Enhancmt	Type of Sale	f <u>Role Participant</u>	Maturity Date/ <u>Type</u>	<u>Interest</u>
12-03-2004	\$15,525,000	Cathedral City Public Financing Authority Riverside CDIAC Number: 2004-1913 Revenue bond Multiple Capital Improvements, Public Works Series A Refunding	S:BBB	Neg	(BC) Jones Hall (TR) Wells Fargo Bank NA (UW) Stone & Youngberg	09-02-26 Comb	TIC: NIC:4.539

YEARLY FISCAL STATUS REPORT INFORMATION

A. FUND BALANCES	B. ISSUANCE FEE
------------------	-----------------

	Principal Amt	Minimum Bond	Capitalized	Bond Reserve			
<u>Year</u>	Outstanding	Reserve	<u>Interest</u>	<u>Fund</u>	Issuance Cost		
11/12	\$3,765,000	\$1,516,119	\$0	\$1,693,208	\$0		
C. TEETER PLAN		D. INVESTMENT CONTRACT (Current Year Only)			E. PROFESSIONAL SERVICE FEE (Current Year Only)		
		Maturity	Commission	Interest		Service	
Teeter Plan P	articipant	<u>Date</u>	Amount	<u>Earn</u>	Type of Service	<u>Amount</u>	
N		9/2/2026	\$0	\$0	Trustee	\$1,429	
					Consultant	\$14,616	
					Legal, Law Firm	\$1,500	

			Purchase or	Loan Amount	Amount Current Year Delinquency		quency		
Type	<u>Issuer</u>	Date of Loan	Loan Amount	Outstanding	CDIAC Nbr	Admin Fees	Rate	Reported	Tax Type
Purchase	Cathedral City		\$3,560,000.00		1995-1761				
Purchase	Cathedral City		\$6,887,000.00		1996-0273				
Purchase	Cathedral City		\$2,779,000.00		1996-0274				
Purchase	Cathedral City		\$2,006,000.00		1996-0275				
Purchase	Cathedral City		\$8,673,000.00		1996-0276	\$0.00			
Purchase	Cathedral City		\$4,795,000.00		2005-0071	\$44,416.57			
		Total	\$28,700,000.00	\$0.00					

2012 MARKS ROOS FISCAL STATUS REPORT

MISCELLANEOUS

The following have previously matured: 1995-1761 on 9-8-2008 FY 08/09 1996-0273 on 9-8-2008 FY 08/09 1996-0274 on 9-2-2009 FY 09/10 1996-0275 on 9-2-2010 FY 10/11 1996-0276 on 9-2-2011 FY 11/12

Leaving 1 Local Obligor 2005-0071 and the Authority report outstanding.

2012 MARKS ROOS FISCAL STATUS REPORT

<u>Date</u>	Amount(s)	Issuing Entity, <u>County, Type of Debt, Purpose</u>	Rating(s) Enhanemt	Type o <u>Sale</u>	f <u>Role Participant</u>	Maturity Date/ <u>Type</u>	<u>Interest</u>
02-26-1996	\$8,673,000	Cathedral City Riverside CDIAC Number: 1996-0276 Special assessment bond Multiple Capital Improvements, Public Works AD No 88-3 Refunding	NR	Neg	(BC) Best Best & Krieger (FA) MuniFinancial (TR) First Trust of CA (UW) Cathedral City PFA	09-02-11 Comb	TIC: NIC:6.122

LOCAL OBLIGOR INFORMATION

A. FUND BA	LANCES				Authority	B. DELINQUENCY	C. TEETER PLAN
	Principal Amt	Minimum Bond	Capitalized	Bond Reserve	Reserve		
<u>Year</u>	Outstanding	Reserve	<u>Interest</u>	Fund	Fund (%)	Rate(%)	Teeter Plan Participant
11/12	\$0	\$0	\$0	\$0	36.28	0	N

D. AUTHORITY

Issuing Authority	CDIAC Nbr	Principal Amt
Cathedral City Public Financing Authority	2004-1913	\$15,525,000.00

2012 MARKS ROOS FISCAL STATUS REPORT

Teeter Plan Participant

N

<u>Date</u>	Amount(s)	Issuing Entity, County, Type of Debt,	<u>Purpose</u>			ng(s) ancmt	Type of Sale	Role Pa	urticipant	Maturity Date/ <u>Type</u>	<u>Interest</u>
12-21-2004	\$4,795,000	Cathedral City Riverside CDIAC Number: 2005 Special assessment bon- Multiple Capital Improv Rio Vista ReAD No 96 Federally Taxable Refunding	d vements, Public Works		NR		Neg	(BC) (TR) (UW)	Jones Hall Wells Fargo Bank NA Cathedral City PFA	09-02-26 Serial	TIC: NIC:5.777
LOCAL OBLI	GOR INFORM	ATION									
A. FUND BA			a		Authority	B. DEL	INQUEN	CY	C. TEETER PLAN		
	Principal An	nt Minimum Bond	Capitalized	Bond Reserve	Reserve						

Fund (%)

Rate(%)

0.78

D. AUTHORITY

<u>Year</u> 11/12

Issuing AuthorityCDIAC NbrPrincipal AmtCathedral City Public Financing Authority2015-1808\$39,100,000.00

Interest

\$0

Reserve

\$386,665

LOCAL OBLIGOR INFORMATION

Outstanding

\$3,738,192

A. FUND B	BALANCES				Authority	B. DELINQUENCY	C. TEETER PLAN
<u>Year</u> 11/12	Principal Amt Outstanding \$3,738,192	Minimum Bond <u>Reserve</u> \$386,665	Capitalized <u>Interest</u> \$0	Bond Reserve <u>Fund</u> \$1,119,188	Reserve Fund (%)	<u>Rate(%)</u> 0.78	<u>Teeter Plan Participant</u> N
D. AUTHO	ORITY						
Issuing Aut	<u>hority</u>			CDIAC Nbr	Principa	al Amt	
Cathedral City	y Public Financing Author	ority		2004-1913	\$15,525	,000.00	

Fund

\$1,119,188

2012 MARKS ROOS FISCAL STATUS REPORT

MISCELLANEOUS

Issue 2005-0071 was acquired by issue 2015-1808 on 9-2-2015. Issue 2004-1913 was refunded by issue 2015-1808 on 9-2-2015 and will be removed from the 15/16 MKR Calendar after it's been published.

2012 MARKS ROOS FISCAL STATUS REPORT

<u>Date</u>	Amount(s)	Issuing Entity, County, Type of Debt, Purpose	Rating(s) Enhancmt	Type of Sale	f <u>Role Participant</u>	Maturity Date/ <u>Type</u>	<u>Interest</u>
12-02-2004	\$21,370,000	Cathedral City Public Financing Authority Riverside	S:AAA/A	Neg	(BC) Jones Hall (EN) XL Capital Assurance	08-01-34 Comb	TIC: NIC:4.915
		CDIAC Number: 2004-1915	F:AAA		(TR) Wells Fargo Bank NA		
		Tax allocation bond			(UW) Stone & Youngberg		
		Redevelopment, Multiple Purposes	Ins				
		Series A					

YEARLY FISCAL STATUS REPORT INFORMATION

A. FUND BALANCES	B. ISSUANCE FEE

<u>Year</u> 11/12	Principal Amt Outstanding \$18,830,000	Minimum Bond Reserve \$1,759,354	Capitalized <u>Interest</u> \$0	Bond Reserve <u>Fund</u> \$1,759,354	<u>Issuance Cost</u> \$0			
C. TEETER PLAN		D. INVESTMENT	CONTRACT (Current	Year Only)	E. PROFESSIONAL SERVICE FEE (Current Year			
		Maturity	Commission	Interest		Service		
Teeter Plan	<u>Participant</u>	<u>Date</u>	Amount	<u>Earn</u>	Type of Service	Amount		
Y			NR	NR	Trustee	\$1,125		
					Disclosure	\$181		

			Purchase or	Loan Amount		Current Year	Delin	quency	
Type	<u>Issuer</u>	Date of Loan	Loan Amount	Outstanding	CDIAC Nbr	Admin Fees	Rate	Reported	Tax Type
Purchase	Cathedral City Public Financing Authority		\$8,630,000.00		2004-1916				
Purchase	Cathedral City Redevelopment Agency		\$21,370,000.00		2004-2010	\$0.00			
Purchase	Cathedral City Redevelopment Agency		\$8,630,000.00		2004-2011	\$0.00			
		Total	\$38,630,000.00	\$0.00					

2012 MARKS ROOS FISCAL STATUS REPORT

Current Year

Delinquency

<u>Date</u>	Amount(s)	Issuing Entity, County, Type of Debt, Purpose	Rating(s) Enhancmt	Type of <u>Sale</u>	Role Participant	Maturity Date/ <u>Type</u>	<u>Interest</u>
12-02-2004	\$8,630,000	Cathedral City Public Financing Authority Riverside CDIAC Number: 2004-1916 Tax allocation bond Redevelopment, Multiple Purposes Series B Federally Taxable	S:AAA/A F:AAA Ins	Neg	(BC) Jones Hall (EN) XL Capital Assurance (TR) Wells Fargo Bank NA (UW) Stone & Youngberg	08-01-34 Comb	TIC: NIC:5.849

YEARLY FISCAL STATUS REPORT INFORMATION

A. FUND BALANCES

B. ISSUANCE FEE

 Year
 Outstanding
 Reserve
 Interest
 Fund
 Issuance Cost

 11/12
 \$7,465,000
 \$598,166
 \$0
 \$598,166
 \$0

C. TEETER PLAN D. INVESTMENT CONTRACT (Current Year Only) E. PROFESSIONAL SERVICE FEE (Current Year Only)

Service Maturity Commission Interest Type of Service **Teeter Plan Participant Amount Date Amount Earn** Y NR NR Trustee \$1,125 Disclosure \$181

F. LOCAL OBLIGORS

				Louis minount			-4	
Type	<u>Issuer</u>	Date of Loan	Loan Amount	Outstanding	CDIAC Nbr Admin F	ees Rate	Reported	Tax Type
Loan	Cathedral City Redevelopment Agency	12-02-2004	\$8,630,000.00					
		Total	\$8,630,000.00	\$0.00				

Purchase or

Loan Amount

2012 MARKS ROOS FISCAL STATUS REPORT

<u>Date</u>	Amount(s)	Issuing Entity, County, Type of Debt, Purpose	Rating(s) Enhancmt	Type of Sale	Role Participant	Maturity Date/ <u>Type</u>	<u>Interest</u>
12-16-2004	\$21,370,000	Cathedral City Redevelopment Agency Riverside CDIAC Number: 2004-2010 Tax allocation bond Redevelopment, Multiple Purposes Area No 3 Series A Federally Taxable Refunding	NR	Neg	(BC) Jones Hall (TR) Wells Fargo Bank NA (UW) Cathedral City PFA	08-01-34 Serial	TIC: NIC:4.915

LOCAL OBLIGOR INFORMATION

A. FUND B	ALANCES		Authority	B. DELINQUENCY	C. TEETER PLAN		
	Principal Amt	Minimum Bond	Capitalized	Bond Reserve	Reserve		
<u>Year</u>	Outstanding	Reserve	<u>Interest</u>	Fund	Fund (%)	Rate(%)	Teeter Plan Participant
11/12	\$18,830,000	\$1,759,354	\$0	\$1,759,354		0	Y

D. AUTHORITY

Issuing AuthorityCDIAC NbrPrincipal AmtCathedral City Public Financing Authority2004-1915\$21,370,000.00

2012 MARKS ROOS FISCAL STATUS REPORT

<u>Date</u>	Amount(s)	Issuing Entity, County, Type of Debt, Purpose	Rating(s) Enhancmt	Type of	f <u>Role Participant</u>	Maturity Date/ <u>Type</u>	<u>Interest</u>
12-16-2004	\$8,630,000	Cathedral City Redevelopment Agency Riverside CDIAC Number: 2004-2011 Tax allocation bond Redevelopment, Multiple Purposes Area No 3 Series B Federally Taxable	NR	Neg	(BC) Jones Hall (TR) Wells Fargo Bank NA (UW) Cathedral City PFA	08-01-34 Serial	TIC: NIC:5.849

LOCAL OBLIGOR INFORMATION

A. FUND BALANCES	B. DELINQUENCY	C. TEETER PLAN
THE CITE DITERRICED	D. DEBINQUENCE	C. ILLIER IL

Authority

Reserve Principal Amt **Minimum Bond** Capitalized **Bond Reserve** Outstanding Interest **Year** Reserve Fund Fund (%) Rate(%) **Teeter Plan Participant** 11/12 \$7,465,000 \$598,166 \$0 \$598,166 Y

D. AUTHORITY

Issuing AuthorityCDIAC NbrPrincipal AmtCathedral City Public Financing Authority2004-1915\$21,370,000.00

2012 MARKS ROOS FISCAL STATUS REPORT

<u>Date</u>	Amount(s)	Issuing Entity, <u>County, Type of Debt, Purpose</u>	Rating(s) Enhancmt	Type of <u>Sale</u>	Role Participant	Maturity Date/ <u>Type</u>	Interest
06-17-2005	\$13,000,000	Cathedral City Public Financing Authority Riverside CDIAC Number: 2005-1061 Tax allocation bond Redevelopment, Multiple Purposes Merged & Area No 3	S:AAA Ins	Neg	(BC) Jones Hall (EN) Ambac (TR) Wells Fargo Bank NA (UW) Stone & Youngberg	08-01-34 Comb	TIC: NIC:4.354

YEARLY FISCAL STATUS REPORT INFORMATION

A. FUND BALANCES

B. ISSUANCE FEE

YearOutstandingReserveInterestFundIssuance Cost11/12\$9,120,000\$579,305\$0\$579,305\$0

C. TEETER PLAN

D. INVESTMENT CONTRACT (Current Year Only)

E. PROFESSIONAL SERVICE FEE (Current Year Only)

Service Commission Maturity Interest **Teeter Plan Participant Type of Service Amount Date Amount Earn** NR NR Trustee \$1,500 Disclosure \$242

			Purchase or	Loan Amount		Current Year	Delin	quency	
Type	<u>Issuer</u>	Date of Loan	Loan Amount	Outstanding	CDIAC Nbr	Admin Fees	Rate	Reported	Tax Type
Purchase	Cathedral City Redevelopment Agency		\$5,000,000.00		2005-1062	\$0.00			
Purchase	Cathedral City Redevelopment Agency		\$8,000,000.00		2005-1063	\$0.00			
		Total	\$13,000,000.00	\$0.00					

2012 MARKS ROOS FISCAL STATUS REPORT

<u>Date</u>	Amount(s)	Issuing Entity, County, Type of Debt, Purpose	Rating(s) <u>Enhancmt</u>	Type of <u>Sale</u>	f <u>Role Participant</u>	Maturity Date/ <u>Type</u>	<u>Interest</u>
06-17-2005	\$5,000,000	Cathedral City Redevelopment Agency Riverside CDIAC Number: 2005-1062 Tax allocation bond Redevelopment, Multiple Purposes Area No 3 Federally Taxable Refunding	NR	Neg	(BC) Jones Hall (TR) Wells Fargo Bank NA (UW) Cathedral City PFA	08-01-34 Serial	TIC: NIC:4.212

LOCAL OBLIGOR INFORMATION

A. FUND BALANCES		B. DELINQUENCY	C. TEETER PLAN
	Authority		

	Principal Amt	Minimum Bond	Capitalized	Bond Reserve	Reserve		
<u>Year</u>	Outstanding	Reserve	Interest	Fund	Fund (%)	Rate(%)	<u>Teeter Plan Participant</u>
11/12	\$3,800,000	\$316,522	\$0	\$316,522		0	Y

D. AUTHORITY

<u>Issuing Authority</u>	CDIAC Nbr	Principal Amt
Cathedral City Public Financing Authority	2005-1061	\$13,000,000.00

2012 MARKS ROOS FISCAL STATUS REPORT

<u>Date</u>	Amount(s)	Issuing Entity, <u>County, Type of Debt, Purpose</u>	Rating(s) Enhancmt	Type of <u>Sale</u>	Role Participant	Maturity Date/ <u>Type</u>	<u>Interest</u>
06-17-2005	\$8,000,000	Cathedral City Redevelopment Agency Riverside CDIAC Number: 2005-1063 Tax allocation bond Redevelopment, Multiple Purposes Merged Federally Taxable Refunding	NR	Neg	(BC) Jones Hall (TR) Wells Fargo Bank NA (UW) Cathedral City PFA	08-01-32 Serial	TIC: NIC:4.433

LOCAL OBLIGOR INFORMATION

A. FUND BALANCES		B. DELINOUENCY	C. TEETER PLAN
	Authority		
	~		

	Principal Amt	Minimum Bond	Capitalized	Bond Reserve	Reserve		
<u>Year</u>	Outstanding	Reserve	<u>Interest</u>	Fund	Fund (%)	Rate(%)	Teeter Plan Participant
11/12	\$5,320,000	\$579,305	\$0	\$579,305		0	Y

D. AUTHORITY

<u>Issuing Authority</u>	CDIAC Nbr	Principal Amt
Cathedral City Public Financing Authority	2005-1061	\$13,000,000.00

2012 MARKS ROOS FISCAL STATUS REPORT

Arbitrage Calculation

\$333

<u>Date</u>	Amount(s)	Issuing Entity, <u>County, Type of Debt, Purpose</u>	Rating(s) <u>Enhancmt</u>	Type of <u>Sale</u>	Role Participant	Maturity Date/ <u>Type</u>	<u>Interest</u>
03-09-2007	\$29,740,000	Cathedral City Public Financing Authority Riverside CDIAC Number: 2007-0220 Revenue bond Redevelopment, Multiple Purposes Merged Area Series A	S:AAA/A M:Aaa/A3	Neg	(BC) Jones Hall (EN) Ambac (TR) Wells Fargo Bank NA (UW) Stone & Youngberg	08-01-35 Term	TIC: NIC:4.529

YEARLY FISCAL STATUS REPORT INFORMATION

A. FUND BALANCES	B. ISSUANCE FEE
A. FUND BALANCES	B. ISSUANCE FEE

<u>Year</u> 11/12	Principal Amt Outstanding \$29,740,000	Minimum Bond <u>Reserve</u> \$1,700,216	Capitalized <u>Interest</u> \$0	Bond Reserve <u>Fund</u> \$1,700,216	<u>Issuance Cost</u> \$0			
C. TEETER PLAN		D. INVESTMENT CONTRACT (Current Year Only)		ar Only)	E. PROFESSIONAL SERVICE FEE (Current Year Only			
		Maturity	Commission	Interest		Service		
Teeter Plan Pa	articipant	Date	Amount	<u>Earn</u>	Type of Service	<u>Amount</u>		
Y			NR	NR	Trustee	\$1,500		
					Disclosure	\$121		

			Purchase or	Loan Amount		Current Year	Delir	quency	
Type	<u>Issuer</u>	Date of Loan	Loan Amount	Outstanding	CDIAC Nbr	Admin Fees	Rate	Reported	Tax Type
Purchase	Cathedral City Redevelopment Agency		\$29,740,000.00		2007-0251	\$0.00			
		Total	\$29,740,000.00	\$0.00					

2012 MARKS ROOS FISCAL STATUS REPORT

<u>Date</u>	Amount(s)	Issuing Entity, County, Type of Debt, Purpose	Rating(s) Enhancmt	Type of <u>Sale</u>	Role Participant	Maturity Date/ <u>Type</u>	<u>Interest</u>
03-09-2007	\$29,740,000	Cathedral City Redevelopment Agency Riverside CDIAC Number: 2007-0251 Tax allocation bond Redevelopment, Multiple Purposes Merged Area Series A Federally Taxable	NR	Neg	(BC) Jones Hall (TR) Wells Fargo Bank NA (UW) Cathedral City PFA	08-01-35 Term	TIC: NIC:4.529

LOCAL OBLIGOR INFORMATION

A. FUND BALANCES		•.	B. DELINQUENCY	C. TEETER PLAN
------------------	--	----	----------------	----------------

Authority

Reserve Principal Amt **Minimum Bond** Capitalized **Bond Reserve** Outstanding Interest Year Reserve Fund Fund (%) Rate(%) **Teeter Plan Participant** \$1,700,216 11/12 \$29,740,000 \$1,700,216 \$0

D. AUTHORITY

Issuing AuthorityCDIAC NbrPrincipal AmtCathedral City Public Financing Authority2007-0220\$29,740,000.00

2012 MARKS ROOS FISCAL STATUS REPORT

Arbitrage Calculation

\$333

<u>Date</u>	Amount(s)	Issuing Entity, County, Type of Debt, Purpose	Rating(s) Enhancmt	Type of <u>Sale</u>	Role Participant	Maturity Date/ <u>Type</u>	<u>Interest</u>
03-09-2007	\$53,400,000	Cathedral City Public Financing Authority Riverside CDIAC Number: 2007-0221 Revenue bond Redevelopment, Multiple Purposes Merged Area Series B Federally Taxable	S:AAA/A M:Aaa/A3 Ins	Neg	(BC) Jones Hall (EN) Ambac (TR) Wells Fargo Bank NA (UW) Stone & Youngberg	08-01-31 Comb	TIC: NIC:5.424

YEARLY FISCAL STATUS REPORT INFORMATION

UANCE FI	EЕ
UP	NCE F

<u>Year</u> 11/12	Principal Amt Outstanding \$48,140,000	Minimum Bond Reserve \$3,052,843	Capitalized <u>Interest</u> \$0	Bond Reserve <u>Fund</u> \$3,052,843	<u>Issuance Cost</u> \$0			
C. TEETER PLAN		D. INVESTMENT CONTRACT (Current Year Only)			E. PROFESSIONAL SERVICE FEE (Current Year Only			
		Maturity	Commission	Interest		Service		
<u>Teeter Plan Participant</u> Y		Date	Amount	<u>Earn</u>	Type of Service	<u>Amount</u>		
				NR	Trustee	\$1,500		
					Disclosure	\$121		

			Purchase or	Loan Amount		Current Year	Delin	quency	
Type	<u>Issuer</u>	Date of Loan	Loan Amount	Outstanding	CDIAC Nbr	Admin Fees	Rate	Reported	Tax Type
Purchase	Cathedral City Redevelopment Agency		\$53,400,000.00		2007-0252	\$0.00			
		Total	\$53,400,000.00	\$0.00					

2012 MARKS ROOS FISCAL STATUS REPORT

<u>Date</u>	Amount(s)	Issuing Entity, County, Type of Debt, Purpose	Rating(s) Enhancmt	Type of <u>Sale</u>	Role Participant	Maturity Date/ <u>Type</u>	Interest
03-09-2007	\$53,400,000	Cathedral City Redevelopment Agency Riverside CDIAC Number: 2007-0252 Tax allocation bond Redevelopment, Multiple Purposes Merged Area Series B Federally Taxable	NR	Neg	(BC) Jones Hall (TR) Wells Fargo Bank NA (UW) Cathedral City PFA	08-01-31 Comb	TIC: NIC:5.424

LOCAL OBLIGOR INFORMATION

A. FUND BALANCES		•.	B. DELINQUENCY	C. TEETER PLAN
------------------	--	----	----------------	----------------

Authority

Reserve **Principal Amt Minimum Bond** Capitalized **Bond Reserve** Outstanding Interest Year Reserve Fund Fund (%) Rate(%) **Teeter Plan Participant** 11/12 \$48,140,000 \$3,052,844 \$0 \$3,052,844 Y

D. AUTHORITY

Issuing AuthorityCDIAC NbrPrincipal AmtCathedral City Public Financing Authority2007-0221\$53,400,000.00

2012 MARKS ROOS FISCAL STATUS REPORT

		Issuing Entity,	Rating(s)	Type of	f	Maturity Date/	
<u>Date</u>	Amount(s)	County, Type of Debt, Purpose	Enhancmt	Sale	Role Participant	<u>Type</u>	<u>Interest</u>
03-09-2007	\$31,860,000	Cathedral City Public Financing Authority Riverside CDIAC Number: 2007-0222 Revenue bond Redevelopment, Multiple Purposes Merged Area Sub Series C	S:BBB-	Neg	(BC) Jones Hall (TR) Wells Fargo Bank NA (UW) Stone & Youngberg	08-01-35 Comb	TIC: NIC:4.714

YEARLY FISCAL STATUS REPORT INFORMATION

A. FUND BALANCES	B. ISSUANCE FEE
A. FUILD DALAITCES	

<u>Year</u> 11/12	Principal Amt Outstanding \$30,485,000	Minimum Bond <u>Reserve</u> \$2,148,925	Capitalized <u>Interest</u> \$0	Bond Reserve <u>Fund</u> \$2,149,014	<u>Issuance Cost</u> \$0	
C. TEETER I	PLAN	D. INVESTMENT	CONTRACT (Current	Year Only)	E. PROFESSIONAL SI	ERVICE FEE (Current Year Only)
		Maturity	Commission	Interest		Service
Teeter Plan P	<u>articipant</u>	<u>Date</u>	Amount	<u>Earn</u>	Type of Service	<u>Amount</u>
Y			NR	NR	Trustee	\$1,500
					Disclosure	\$121
					Arbitrage Calculation	\$333

			Purchase or	Loan Amount		Current Year	Delir	quency	
Type	<u>Issuer</u>	Date of Loan	Loan Amount	Outstanding	CDIAC Nbr	Admin Fees	Rate	Reported	Tax Type
Purchase	Cathedral City Redevelopment Agency		\$31,860,000.00		2007-0253	\$0.00			
		Total	\$31,860,000.00	\$0.00					

2012 MARKS ROOS FISCAL STATUS REPORT

<u>Date</u>	Amount(s)	Issuing Entity, County, Type of Debt, Purpose	Rating(s) Enhancmt	Type of Sale	Role Participant	Maturity Date/ <u>Type</u>	<u>Interest</u>
03-09-2007	\$31,860,000	Cathedral City Redevelopment Agency Riverside CDIAC Number: 2007-0253 Tax allocation bond Redevelopment, Multiple Purposes Merged Area Sub Series C Federally Taxable	NR	Neg	(BC) Jones Hall (TR) Wells Fargo Bank NA (UW) Cathedral City PFA	08-01-35 Comb	TIC: NIC:4.714

LOCAL OBLIGOR INFORMATION

A. FUND BALANCES	B. DELINQUENCY	C. TEETER PLAN
II. I CILD BILLIII (CED	 D. DELINQUENCI	C. ILLIER ILLI

Authority

Reserve **Principal Amt Minimum Bond** Capitalized **Bond Reserve** Outstanding Interest Year Reserve Fund Fund (%) Rate(%) **Teeter Plan Participant** 11/12 \$30,485,000 \$2,148,925 \$0 \$2,148,925

D. AUTHORITY

Issuing AuthorityCDIAC NbrPrincipal AmtCathedral City Public Financing Authority2007-0222\$31,860,000.00

2012 MARKS ROOS FISCAL STATUS REPORT

Arbitrage Calculation

Administration

\$750

\$2,190

<u>Date</u>	Amount(s)	Issuing Entity, County, Type of Debt, Purpose	Rating(s) Enhancmt	Type of <u>Sale</u>	Role Participant	Maturity Date/ <u>Type</u>	Interest
12-08-2004	\$4,840,000	Coachella Financing Authority Riverside CDIAC Number: 2004-1780 Tax allocation bond Redevelopment, Multiple Purposes Area Nos 1 & 2 Series A Refunding	S:AAA Ins	Neg	(BC) Luce Forward (FA) Urban Futures (EN) XL Capital Assurance (TR) Union Bank of CA (UW) Kinsell Newcomb	12-01-30 Comb	TIC: NIC:4.72

YEARLY FISCAL STATUS REPORT INFORMATION

A. FUND BALANCES	B. ISSUANCE FEE
------------------	-----------------

NR

<u>Year</u> 11/12	Principal Amt Outstanding \$4,330,000	Minimum Bond Reserve \$375,635	Capitalized <u>Interest</u> \$0	Bond Reserve <u>Fund</u> \$436,327	<u>Issuance Cost</u> \$202,045	
C. TEETE	R PLAN	D. INVESTMENT	CONTRACT (Current	Year Only)	E. PROFESSIONAL	SERVICE FEE (Current Year Only)
		Maturity	Commission	Interest		Service
Teeter Plan	n Participant	Date	Amount	Earn	Type of Service	<u>Amount</u>

F. LOCAL OBLIGORS

N

			Purchase or	Loan Amount		Current Year	Delin	quency	
Type	<u>Issuer</u>	Date of Loan	Loan Amount	Outstanding	CDIAC Nbr	Admin Fees	Rate	Reported	Tax Type
Loan	Coachella Redevelopment Agency	12-08-2004	\$4,840,000.00	\$4,330,000.00					Property Tax Trust Fun
Purchase	Coachella Financing Authority		\$9,625,000.00		2004-2005				
		Total	\$14,465,000.00	\$4,330,000.00					

NR

MISCELLANEOUS

Source of Repayment for the Loan - RDA Property Tax Trust Fund - ROPS Payments.

12/1/2030

2012 MARKS ROOS FISCAL STATUS REPORT

Administration

\$2,190

<u>Date</u>	Amount(s)	Issuing Entity, County, Type of Debt, Purpose	Rating(s) Enhancmt	Type of <u>Sale</u>	Role Participant	Maturity Date/ <u>Type</u>	<u>Interest</u>
12-08-2004	\$9,625,000	Coachella Financing Authority Riverside CDIAC Number: 2004-2005 Tax allocation bond Redevelopment, Multiple Purposes Area No 4 Series B Refunding	S:AAA Ins	Neg	(BC) Luce Forward (FA) Urban Futures (EN) XL Capital Assurance (TR) Union Bank of CA (UW) Kinsell Newcomb	09-01-34 Comb	TIC: NIC:4.72

YEARLY FISCAL STATUS REPORT INFORMATION

A. FUND BALANCES B.	B. ISSUANCE FEE
---------------------	-----------------

<u>Year</u> 11/12	Principal Amt Outstanding \$8,420,000	Minimum Bond <u>Reserve</u> \$718,503	Capitalized <u>Interest</u> \$0	Bond Reserve <u>Fund</u> \$727,373	<u>Issuance Cost</u> \$416,103		
C. TEETER PLAN		D. INVESTMENT C	D. INVESTMENT CONTRACT (Current Year Only)		E. PROFESSIONAL SERVICE FEE (Current Year Only)		
		Maturity	Commission	Interest		Service	
Teeter Plan Pa	articipant	<u>Date</u>	Amount	<u>Earn</u>	Type of Service	<u>Amount</u>	
N		12/1/2030	NR	NR	Arbitrage Calculation	\$750	

			Purcnase or	Loan Amount	Current fear	Dem	nquency	
Type	<u>Issuer</u>	Date of Loan	Loan Amount	Outstanding CDIAC N	br Admin Fees	Rate	Reported	Tax Type
Loan	Coachella Redevelopment Agency	12-08-2004	\$9,625,000.00	\$8,420,000.00				Prop Tax Trust Fund
		Total	\$9,625,000.00	\$8,420,000.00				



2012 MARKS ROOS FISCAL STATUS REPORT

Issuance Cost

<u>Date</u>	Amount(s)	Issuing Entity, County, Type of Debt, Purpose	Rating(s) <u>Enhancmt</u>	Type o	f <u>Role Participant</u>	Maturity Date/ <u>Type</u>	<u>Interest</u>
05-20-1999	\$25,755,000	Corona Public Financing Authority Riverside CDIAC Number: 1999-0675 Revenue bond Multiple Capital Improvements, Public Works CFD No 89-1 Superior Series A	S:AAA M:Aaa Ins	Neg	(BC) Best Best & Krieger (FA) Fieldman Rolapp (EN) FSA (TR) BNY Mellon Capital (UW) Stone & Youngberg	09-01-20 Comb	TIC: NIC:5.173

YEARLY FISCAL STATUS REPORT INFORMATION

A. FUND BALANCES

B. ISSUANCE FEE

NR

 Year
 Outstanding
 Reserve
 Interest
 Fund

 11/12
 \$14,110,000
 \$1,986,750
 \$0
 \$1,987,136

C. TEETER PLAN D. INVESTMENT CONTRACT (Current Year Only) E. PROFESSIONAL SERVICE FEE (Current Year Only)

NR

MaturityCommissionInterestServiceTeeter Plan ParticipantDateAmountEarnType of ServiceAmount

N

			Purchase or	Loan Amount		Current Year	Delin	quency	
Type	<u>Issuer</u>	Date of Loan	Loan Amount	Outstanding	CDIAC Nbr	Admin Fees	Rate	Reported	Tax Type
Purchase	Corona CFD No 89-1		\$20,295,000.00		1999-0676	\$0.00			
Purchase	Corona Public Financing Authority		\$10,255,000.00		1999-1478				
Purchase	Corona CFD No 89-1		\$15,715,000.00		1999-1479	\$0.00			
		Total	\$46,265,000.00	\$0.00					

2012 MARKS ROOS FISCAL STATUS REPORT

<u>Date</u>	Amount(s)	Issuing Entity, County, Type of Debt, Purpose	Rating(s) Enhancmt	Type of Sale	f <u>Role Participant</u>	Maturity Date/ <u>Type</u>	<u>Interest</u>
05-20-1999	\$10,255,000	Corona Public Financing Authority Riverside CDIAC Number: 1999-1478 Revenue bond Multiple Capital Improvements, Public Works Sub Series B	NR	Neg	(BC) Best Best & Krieger (FA) Fieldman Rolapp (TR) BNY Mellon Capital (UW) Stone & Youngberg	09-01-20 Comb	TIC: NIC:5.173

YEARLY FISCAL STATUS REPORT INFORMATION

A. FUND BALANCES	B. ISSUANCE FEE
------------------	-----------------

<u>Year</u> 11/12	Principal Amt Outstanding \$5,405,000	Minimum Bond <u>Reserve</u> \$856,553	Capitalized <u>Interest</u> \$0	Bond Reserve Fund \$881,724	<u>Issuance Cost</u> \$0		
C. TEETER PLAN		D. INVESTMENT CONTRACT (Current Year Only)		(ear Only)	E. PROFESSIONAL SERVICE FEE (Current Year Only)		
		Maturity	Commission	Interest		Service	
<u>Teeter Plan I</u>	Participant	<u>Date</u>	Amount	Earn	Type of Service	<u>Amount</u>	
N		9/1/2020	NR	\$50,879			

2012 MARKS ROOS FISCAL STATUS REPORT

<u>Date</u>	Amount(s)	Issuing Entity, County, Type of Debt, Purpose	Rating(s) Enhancmt	Type of Sale	f <u>Role Participant</u>	Maturity Date/ <u>Type</u>	<u>Interest</u>
05-20-1999	\$20,295,000	Corona CFD No 89-1 Riverside CDIAC Number: 1999-0676 Limited tax obligation bond Multiple Capital Improvements, Public Works Foothill Ranch Series A Refunding	NR	Neg	(BC) Best Best & Krieger (FA) Fieldman Rolapp (PU) Corona PFA (TR) BNY Mellon Capital	09-01-20 Term	TIC: NIC:5.098

LOCAL OBLIGOR INFORMATION

A. FUND BA	ALANCES				Authority	B. DELINQUENCY	C. TEETER PLAN
	Principal Amt	Minimum Bond	Capitalized	Bond Reserve	Reserve		
<u>Year</u>	Outstanding	Reserve	<u>Interest</u>	Fund	Fund (%)	Rate(%)	Teeter Plan Participant
11/12	\$11,120,000	\$0	\$0	\$0	100	1.8	N

D. AUTHORITY

Issuing Authority	CDIAC Nbr	Principal Amt
Corona Public Financing Authority	1999-0675	\$25,755,000.00

2012 MARKS ROOS FISCAL STATUS REPORT

<u>Date</u>	Amount(s)	Issuing Entity, <u>County, Type of Debt, Purpose</u>	Rating(s) <u>Enhancmt</u>	Type o <u>Sale</u>	f <u>Role Participant</u>	Maturity Date/ <u>Type</u>	<u>Interest</u>
05-20-1999	\$15,715,000	Corona CFD No 89-1 Riverside CDIAC Number: 1999-1479 Limited tax obligation bond Multiple Capital Improvements, Public Works Foothill Ranch Series B Refunding	NR	Neg	(BC) Best Best & Krieger (FA) Fieldman Rolapp (PU) Corona PFA (TR) BNY Mellon Capital	09-01-20 Serial	TIC: NIC:5.269

LOCAL OBLIGOR INFORMATION

A. FUND BALANCES						B. DELINQUENCY	C. TEETER PLAN
					Authority	-	
	Principal Amt	Minimum Bond	Capitalized	Bond Reserve	Reserve		
<u>Year</u>	Outstanding	Reserve	Interest	Fund	Fund (%)	Rate(%)	Teeter Plan Participant
11/12	\$8,395,000	\$0	\$0	\$0	100	1.58	N

D. AUTHORITY

Issuing Authority	CDIAC Nbr	Principal Amt
Corona Public Financing Authority	1999-0675	\$25,755,000.00

2012 MARKS ROOS FISCAL STATUS REPORT

Amount

<u>Date</u>	Amount(s)	Issuing Entity, <u>County, Type of Debt, Purpose</u>	Rating(s) Enhancmt	Type of <u>Sale</u>	f <u>Role Participant</u>	Maturity Date/ <u>Type</u>	<u>Interest</u>
07-18-1996	\$21,300,000	Corona-Norco Unified School District Public Financing Authority Riverside CDIAC Number: 1996-0943 Revenue bond K-12 School Facility Refunding	S:AAA M:Aaa Ins	Neg	(BC) Special Dist Fin (EN) MBIA Corp (TR) State Street Bank Corp (UW) PaineWebber	09-01-14 Comb	TIC: NIC:5.415

YEARLY FISCAL STATUS REPORT INFORMATION

A. FUND BALANCES

B. ISSUANCE FEE

	Principal Amt	Minimum Bond	Capitalized	Bond Reserve	
<u>Year</u>	Outstanding	Reserve	<u>Interest</u>	<u>Fund</u>	Issuance Cost
11/12	\$1,925,000	\$1,061,551	\$0	\$1,065,800	\$0

C. TEETER PLAN

D. INVESTMENT CONTRACT (Current Year Only)

E. PROFESSIONAL SERVICE FEE (Current Year Only)

Maturity

Commission

Interest

Service

Maturity Commission Interest

Date Amount Earn Type of Service

NR NR

F. LOCAL OBLIGORS

Teeter Plan Participant

Ν

			Purchase or	Loan Amount		Current Year	urrent Year Delinquency		
Type	<u>Issuer</u>	Date of Loan	Loan Amount	Outstanding	CDIAC Nbr	Admin Fees	Rate	Reported	Tax Type
Purchase	Corona-Norco Unified School District CFD		\$4,525,000.00		1996-0944	\$0.00			
Purchase	Corona-Norco Unified School District CFD		\$6,295,000.00		1996-0945	\$0.00			
Purchase	Corona-Norco Unified School District CFD		\$7,300,000.00		1996-0947				
Purchase	Corona-Norco Unified School District CFD		\$3,180,000.00		1996-0948				
		Total	\$21,300,000.00	\$0.00					

MISCELLANEOUS

⁴ BPs: 1996-0944 Called on 9-1-2012, 1996-0945 Other 9-1-2013, 1996-0947 Matured on 9-1-2004, 1996-0948 Matured on 9-1-07 & Issue 1996-0943 the Matured on 9-1-2013.

2012 MARKS ROOS FISCAL STATUS REPORT

<u>Date</u>	Amount(s)	Issuing Entity, County, Type of Debt, Purpose	Rating(s) Enhancmt	Type of Sale	Role Participant	Maturity Date/ <u>Type</u>	<u>Interest</u>
07-18-1996	\$4,525,000	Corona-Norco Unified School District CFD No 6 Riverside CDIAC Number: 1996-0944 Limited tax obligation bond K-12 School Facility Refunding	NR	Neg	(BC) Stradling Yocca (PU) Corona-Norco USD PFA (TR) State Street Bank Corp	09-01-12 Term	TIC: NIC:5.43

LOCAL OBLIGOR INFORMATION

A. FUND BALANCES				Authority	B. DELINQUENCY	C. TEETER PLAN	
	Principal Amt	Minimum Bond	Capitalized	Bond Reserve	Reserve		
<u>Year</u>	Outstanding	Reserve	Interest	Fund	Fund (%)	<u>Rate(%)</u>	Teeter Plan Participant
11/12	\$410,000	\$443,948	\$0	\$446,009	41.82	0	N

<u>Issuing Authority</u>	CDIAC Nbr	Principal Amt
Corona-Norco Unified School District Public Financing Authority	1996-0943	\$21,300,000.00

2012 MARKS ROOS FISCAL STATUS REPORT

<u>Date</u>	Amount(s)	Issuing Entity, County, Type of Debt, Purpose	Rating(s) Enhancmt	Type of Sale	Role Participant	Maturity Date/ <u>Type</u>	<u>Interest</u>
07-18-1996	\$6,295,000	Corona-Norco Unified School District CFD No 88-1 Riverside CDIAC Number: 1996-0945 Limited tax obligation bond K-12 School Facility Refunding	NR	Neg	(BC) Stradling Yocca (PU) Corona-Norco USD PFA (TR) State Street Bank Corp	09-01-14 Term	TIC: NIC:5.52

LOCAL OBLIGOR INFORMATION

A. FUND BA	ALANCES					B. DELINQUENCY	C. TEETER PLAN
	Principal Amt	Minimum Bond	Capitalized	Bond Reserve	Reserve		
<u>Year</u>	Outstanding	Reserve	<u>Interest</u>	Fund	Fund (%)	Rate(%)	Teeter Plan Participant
11/12	\$1,040,000	\$617,603	\$0	\$619,792	58.18	1.64	N

<u>Issuing Authority</u>	CDIAC Nbr	Principal Amt
Corona-Norco Unified School District Public Financing Authority	1996-0943	\$21,300,000.00

2012 MARKS ROOS FISCAL STATUS REPORT

Issuance Cost

<u>Date</u>	Amount(s)	Issuing Entity, County, Type of Debt, Purpose	Rating(s) Enhancmt	Type of <u>Sale</u>	Role Participant	Maturity Date/ <u>Type</u>	<u>Interest</u>
08-29-2002	\$11,230,000	Corona-Norco Unified School District Public Financing Authority Riverside CDIAC Number: 2002-1221 Revenue bond K-12 School Facility	NR	Neg	(BC) Special Dist Fin (TR) State Street Bank Corp (UW) UBS PaineWebber	09-01-32 Comb	TIC: 6.08 NIC:

YEARLY FISCAL STATUS REPORT INFORMATION

A. FUND BALANCES

B. ISSUANCE FEE

NR

 Year
 Outstanding
 Reserve
 Interest
 Fund

 11/12
 \$9,595,000
 \$823,861
 \$0
 \$837,611

C. TEETER PLAN D. INVESTMENT CONTRACT (Current Year Only) E. PROFESSIONAL SERVICE FEE (Current Year Only)

MaturityCommissionInterestService<u>Date</u>Amount<u>Earn</u><u>Type of Service</u><u>Amount</u>

NR

N

F. LOCAL OBLIGORS

Teeter Plan Participant

			Purchase or	Loan Amount		Current Year	ar Delinquency		
Type	<u>Issuer</u>	Date of Loan	Loan Amount	Outstanding	CDIAC Nbr	Admin Fees	Rate	Reported	Tax Type
Purchase	Corona-Norco Unified School District CFD		\$4,000,000.00		2002-1222	\$0.00			
Purchase	Corona-Norco Unified School District CFD		\$7,230,000.00		2002-1223	\$0.00			
		Total	\$11,230,000.00	\$0.00					



<u>Date</u>	Amount(s)	Issuing Entity, County, Type of Debt, Purpose	Rating(s) Enhancmt	Type of Sale	f <u>Role Participant</u>	Maturity Date/ <u>Type</u>	<u>Interest</u>
09-12-2002	\$4,000,000	Corona-Norco Unified School District CFD No 01-1 Riverside CDIAC Number: 2002-1222 Limited tax obligation bond K-12 School Facility IA A	NR	Neg	(BC) Stradling Yocca (PU) Corona-Norco USD PFA (TR) State Street Bank Corp	09-01-32 Comb	TIC: 6.08 NIC:

LOCAL OBLIGOR INFORMATION

A. FUND BALANCES		B. DELINQUENCY	C. TEETER PLAN
	Authority	•	

	Principal Amt	Minimum Bond	Capitalized	Bond Reserve	Reserve		
<u>Year</u>	Outstanding	Reserve	<u>Interest</u>	Fund	Fund (%)	Rate(%)	Teeter Plan Participant
11/12	\$3,415,000	\$292,231	\$0	\$299,027	35.47	1.88	N

Issuing Authority	CDIAC Nbr	Principal Amt
Corona-Norco Unified School District Public Financing Authority	2002-1221	\$11,230,000.00



Data	Amount(s)	Issuing Entity, County, Type of Debt, Purpose	Rating(s) Enhancmt	Type of Sale	f Role Participant	Maturity Date/ <u>Type</u>	<u>Interest</u>
<u>Date</u>	Amount(s)	County, Type of Debt, Furpose	Emianeme	Saic	Koie Farticipant	<u>турс</u>	interest
09-12-2002	\$7,230,000	Corona-Norco Unified School District CFD No 01-1 Riverside CDIAC Number: 2002-1223 Limited tax obligation bond K-12 School Facility IA B	NR	Neg	(BC) Stradling Yocca (PU) Corona-Norco USD PFA (TR) State Street Bank Corp	09-01-32 Comb	TIC: 6.08 NIC:

LOCAL OBLIGOR INFORMATION

A. FUND BALANCES		B. DELINQUENCY	C. TEETER PLAN
	Authority		

	Principal Amt	Minimum Bond	Capitalized	Bond Reserve	Reserve		
<u>Year</u>	Outstanding	Reserve	Interest	Fund	Fund (%)	Rate(%)	Teeter Plan Participant
11/12	\$6,180,000	\$531,630	\$0	\$538,584	64.53	2.6	N

<u>Issuing Authority</u>	CDIAC Nbr	Principal Amt
Corona-Norco Unified School District Public Financing Authority	2002-1221	\$11,230,000.00



<u>Date</u>	Amount(s)	Issuing Entity, County, Type of Debt, Purpose	Rating(s) Enhancmt	Type of <u>Sale</u>	Role Participant	Maturity Date/ <u>Type</u>	<u>Interest</u>
10-05-2004	\$12,610,000	Corona-Norco Unified School District Public Financing Authority Riverside CDIAC Number: 2004-0717 Revenue bond K-12 School Facility CFD Nos 01-2, 03-3 & 03-4	NR	Neg	(BC) Stradling Yocca (TR) US Bank NA (UW) UBS Financial Services	09-01-35 Comb	TIC: NIC:5.688

YEARLY FISCAL STATUS REPORT INFORMATION

A. FUND BALANCES

B. ISSUANCE FEE

 Year
 Outstanding
 Reserve
 Interest
 Fund
 Issuance Cost

 11/12
 \$11,240,000
 \$875,815
 \$0
 \$879,843
 \$0

NR

C. TEETER PLAN D. INVESTMENT CONTRACT (Current Year Only) E. PROFESSIONAL SERVICE FEE (Current Year Only)

MaturityCommissionInterestServiceDateAmountEarnType of ServiceAmount

NR

N

F. LOCAL OBLIGORS

Teeter Plan Participant

			Purchase or	Loan Amount		Current Year	Delin	quency	
Type	<u>Issuer</u>	Date of Loan	Loan Amount	Outstanding	CDIAC Nbr	Admin Fees	Rate	Reported	Tax Type
Purchase	Corona-Norco Unified School District CFD		\$4,200,000.00		2004-0718	\$0.00			
Purchase	Corona-Norco Unified School District CFD		\$2,850,000.00		2004-0719	\$0.00			
Purchase	Corona-Norco Unified School District CFD		\$3,075,000.00		2004-0720	\$0.00			
Purchase	Corona-Norco Unified School District CFD		\$2,485,000.00		2004-0721	\$0.00			
		Total	\$12,610,000.00	\$0.00					

2012 MARKS ROOS FISCAL STATUS REPORT

<u>Date</u>	Amount(s)	Issuing Entity, County, Type of Debt, Purpose	Rating(s) <u>Enhancmt</u>	Type of <u>Sale</u>	f <u>Role Participant</u>	Maturity Date/ <u>Type</u>	Interest
10-05-2004	\$4,200,000	Corona-Norco Unified School District CFD No 01-2 Riverside CDIAC Number: 2004-0718 Limited tax obligation bond K-12 School Facility IA A	NR	Neg	(BC) Stradling Yocca (PU) Corona-Norco USD PFA (TR) US Bank NA	09-01-35 Comb	TIC: NIC:5.714

LOCAL OBLIGOR INFORMATION

A. FUND BALANCES		B. DELINQUENCY	C. TEETER PLAN
	Authority	•	

	Principal Amt	Minimum Bond	Capitalized	Bond Reserve	Reserve		
<u>Year</u>	Outstanding	Reserve	Interest	Fund	Fund (%)	Rate(%)	Teeter Plan Participant
11/12	\$3,760,000	\$290,507	\$0	\$291,955	33.17	2.63	N

<u>Issuing Authority</u>	CDIAC Nbr	<u>Principal Amt</u>
Corona-Norco Unified School District Public Financing Authority	2004-0717	\$12,610,000.00

2012 MARKS ROOS FISCAL STATUS REPORT

<u>Date</u>	Amount(s)	Issuing Entity, County, Type of Debt, Purpose	Rating(s) Enhancmt	Type of <u>Sale</u>	Role Participant	Maturity Date/ <u>Type</u>	<u>Interest</u>
10-05-2004	\$2,850,000	Corona-Norco Unified School District CFD No 03-3 Riverside CDIAC Number: 2004-0719 Limited tax obligation bond K-12 School Facility IA A	NR	Neg	(BC) Stradling Yocca (PU) Corona-Norco USD PFA (TR) US Bank NA	09-01-35 Comb	TIC: NIC:5.714

LOCAL OBLIGOR INFORMATION

A. FUND BALANCES		B. DELINQUENCY	C. TEETER PLAN
	Authority	•	

	Principal Amt	Minimum Bond	Capitalized	Bond Reserve	Reserve		
<u>Year</u>	Outstanding	Reserve	Interest	Fund	Fund (%)	Rate(%)	Teeter Plan Participant
11/12	\$2,500,000	\$198,486	\$0	\$199,475	22.66	0.86	N

D. AUTHORITY

Issuing AuthorityCDIAC NbrPrincipal AmtCorona-Norco Unified School District Public Financing Authority2004-0717\$12,610,000.00

2012 MARKS ROOS FISCAL STATUS REPORT

<u>Date</u>	Amount(s)	Issuing Entity, County, Type of Debt, Purpose	Rating(s) <u>Enhancmt</u>	Type of <u>Sale</u>	Role Participant	Maturity Date/ <u>Type</u>	<u>Interest</u>
10-05-2004	\$3,075,000	Corona-Norco Unified School District CFD No 03-3 Riverside CDIAC Number: 2004-0720 Limited tax obligation bond K-12 School Facility IA B	NR	Neg	(BC) Stradling Yocca (PU) Corona-Norco USD PFA (TR) US Bank NA	09-01-35 Comb	TIC: NIC:5.714

LOCAL OBLIGOR INFORMATION

A. FUND BALANCES		B. DELINQUENCY	C. TEETER PLAN
	Authority		

	Principal Amt	Minimum Bond	Capitalized	Bond Reserve	Reserve		
<u>Year</u>	Outstanding	Reserve	<u>Interest</u>	Fund	Fund (%)	Rate(%)	Teeter Plan Participant
11/12	\$2,750,000	\$213,620	\$0	\$214,348	24.39	3.3	N

<u>Issuing Authority</u>	CDIAC Nbr	Principal Amt
Corona-Norco Unified School District Public Financing Authority	2004-0717	\$12,610,000.00

2012 MARKS ROOS FISCAL STATUS REPORT

<u>Date</u>	Amount(s)	Issuing Entity, County, Type of Debt, Purpose	Rating(s) Enhancmt	Type of <u>Sale</u>	f <u>Role Participant</u>	Maturity Date/ <u>Type</u>	<u>Interest</u>
10-05-2004	\$2,485,000	Corona-Norco Unified School District CFD No 03-4 Riverside CDIAC Number: 2004-0721 Limited tax obligation bond K-12 School Facility	NR	Neg	(BC) Stradling Yocca (PU) Corona-Norco USD PFA (TR) US Bank NA	09-01-35 Comb	TIC: NIC:5.715

LOCAL OBLIGOR INFORMATION

A. FUND BALANCES		B. DELINQUENCY	C. TEETER PLAN
	Authority		

	Principal Amt	Minimum Bond	Capitalized	Bond Reserve	Reserve		
<u>Year</u>	Outstanding	Reserve	<u>Interest</u>	Fund	Fund (%)	Rate(%)	Teeter Plan Participant
11/12	\$2,230,000	\$173,202	\$0	\$174,065	19.78	3.01	N

D. AUTHORITY

Issuing AuthorityCDIAC NbrPrincipal AmtCorona-Norco Unified School District Public Financing Authority2004-0717\$12,610,000.00

2012 MARKS ROOS FISCAL STATUS REPORT

Amount

<u>Date</u>	Amount(s)	Issuing Entity, County, Type of Debt, Purpose	Rating(s) Enhancmt	Type of <u>Sale</u>	Role Participant	Maturity Date/ <u>Type</u>	Interest
03-30-2005	\$14,030,000	Corona-Norco Unified School District Public Financing Authority Riverside CDIAC Number: 2005-0198 Revenue bond K-12 School Facility CFD Nos 01-2, 03-2 & 03-5 Refunding	NR	Neg	(BC) Stradling Yocca (TR) US Bank NA (UW) UBS Financial Services	09-01-35 Comb	TIC: NIC:5.259

YEARLY FISCAL STATUS REPORT INFORMATION

A. FUND BALANCES B.	B. ISSUANCE FEE
---------------------	-----------------

<u>Year</u>	Principal Amt Outstanding	Minimum Bond Reserve	Capitalized <u>Interest</u>	Bond Reserve <u>Fund</u>	Issuance Cost
11/12	\$12,680,000	\$954,271	\$0	\$964,060	\$0

C. TEETER PLAN D. INVESTMENT CONTRACT (Current Year Only) E. PROFESSIONAL SERVICE FEE (Current Year Only) Service

Maturity Commission Interest Type of Service **Teeter Plan Participant Date Amount Earn** NR NR

F. LOCAL OBLIGORS

Ν

			Purchase or	Loan Amount		Current Year	Delin	quency	
Type	<u>Issuer</u>	Date of Loan	Loan Amount	Outstanding	CDIAC Nbr	Admin Fees	Rate	Reported	Tax Type
Purchase	Corona-Norco Unified School District CFD		\$8,500,000.00		2005-0199	\$0.00			
Purchase	Corona-Norco Unified School District CFD		\$2,660,000.00		2005-0200	\$0.00			
Purchase	Corona-Norco Unified School District CFD		\$2,870,000.00		2005-0201	\$0.00			
		Total	\$14,030,000.00	\$0.00					



<u>Date</u>	Amount(s)	Issuing Entity, County, Type of Debt, Purpose	Rating(s) Enhancmt	Type of <u>Sale</u>	Role Participant	Maturity Date/ <u>Type</u>	<u>Interest</u>
03-30-2005	\$8,500,000	Corona-Norco Unified School District CFD No 01-2 Riverside CDIAC Number: 2005-0199 Limited tax obligation bond K-12 School Facility IA C	NR	Neg	(BC) Stradling Yocca (PU) Corona-Norco USD PFA (TR) US Bank NA	09-01-35 Comb	TIC: NIC:5.336

LOCAL OBLIGOR INFORMATION

A. FUND BALANCES		B. DELINQUENCY	C. TEETER PLAN
	Authority	•	

	Principal Amt	Minimum Bond	Capitalized	Bond Reserve	Reserve		
<u>Year</u>	Outstanding	Reserve	<u>Interest</u>	Fund	Fund (%)	Rate(%)	Teeter Plan Participant
11/12	\$7,710,000	\$577,904	\$0	\$581,391	60.56	0.83	N

D. AUTHORITY

Issuing AuthorityCDIAC NbrPrincipal AmtCorona-Norco Unified School District Public Financing Authority2005-0198\$14,030,000.00

2012 MARKS ROOS FISCAL STATUS REPORT

<u>Date</u>	Amount(s)	Issuing Entity, County, Type of Debt, Purpose	Rating(s) Enhancmt	Type of Sale	Role Participant	Maturity Date/ <u>Type</u>	<u>Interest</u>
03-30-2005	\$2,660,000	Corona-Norco Unified School District CFD No 03-2 Riverside CDIAC Number: 2005-0200 Limited tax obligation bond K-12 School Facility	NR	Neg	(BC) Stradling Yocca (PU) Corona-Norco USD PFA (TR) US Bank NA	09-01-35 Comb	TIC: NIC:5.336

LOCAL OBLIGOR INFORMATION

A. FUND BALANCES		B. DELINQUENCY	C. TEETER PLAN
	Authority		

	Principal Amt	Minimum Bond	Capitalized	Bond Reserve	Reserve		
<u>Year</u>	Outstanding	Reserve	Interest	Fund	Fund (%)	Rate(%)	Teeter Plan Participant
11/12	\$2,410,000	\$182,768	\$0	\$185,513	19.15	0.31	N

D. AUTHORITY

Issuing AuthorityCDIAC NbrPrincipal AmtCorona-Norco Unified School District Public Financing Authority2005-0198\$14,030,000.00

2012 MARKS ROOS FISCAL STATUS REPORT

<u>Date</u>	Amount(s)	Issuing Entity, County, Type of Debt, Purpose	Rating(s) Enhancmt	Type of <u>Sale</u>	Role Participant	Maturity Date/ <u>Type</u>	<u>Interest</u>
03-30-2005	\$2,870,000	Corona-Norco Unified School District CFD No 03-5 Riverside CDIAC Number: 2005-0201 Limited tax obligation bond K-12 School Facility	NR	Neg	(BC) Stradling Yocca (PU) Corona-Norco USD PFA (TR) US Bank NA	09-01-35 Comb	TIC: NIC:5.334

LOCAL OBLIGOR INFORMATION

A. FUND BALANCES		B. DELINQUENCY	C. TEETER PLAN
	Authority		

	Principal Amt	Minimum Bond	Capitalized	Bond Reserve	Keserve		
<u>Year</u>	Outstanding	Reserve	Interest	<u>Fund</u>	Fund (%)	Rate(%)	Teeter Plan Participant
11/12	\$2,560,000	\$193,600	\$0	\$197,155	20.29	0.66	N

Issuing Authority	CDIAC Nbr	Principal Amt
Corona-Norco Unified School District Public Financing Authority	2005-0198	\$14,030,000.00

2012 MARKS ROOS FISCAL STATUS REPORT

Amount

<u>Date</u>	Amount(s)	Issuing Entity, County, Type of Debt, Purpose	Rating(s) Enhancmt	Type of <u>Sale</u>	Role Participant	Maturity Date/ <u>Type</u>	<u>Interest</u>
07-14-2005	\$26,145,000	Corona-Norco Unified School District Public Financing Authority Riverside CDIAC Number: 2005-1164 Revenue bond K-12 School Facility Refunding	S:AAA M:Aaa Ins	Neg	(BC) Stradling Yocca (EN) FGIC (TR) US Bank NA (UW) UBS Financial Services	09-01-34 Comb	TIC: NIC:4.408

YEARLY FISCAL STATUS REPORT INFORMATION

A. FUND BALANCES

B. ISSUANCE FEE

Principal Amt Minimum Bond Capitalized **Bond Reserve** Outstanding **Issuance Cost** <u>Interest</u> **Year** Reserve **Fund** 11/12 \$22,817,582 \$1,713,050 \$0 \$1,744,779 \$0

C. TEETER PLAN

D. INVESTMENT CONTRACT (Current Year Only)

E. PROFESSIONAL SERVICE FEE (Current Year Only)

Maturity

Commission

Interest

Service

Maturity Commission Interest

Date Amount Earn Type of Service

NR NR

F. LOCAL OBLIGORS

Teeter Plan Participant

Ν

			Purchase or	Loan Amount		Current Year	Delin	quency	
Type	<u>Issuer</u>	Date of Loan	Loan Amount	Outstanding	CDIAC Nbr	Admin Fees	Rate	Reported	Tax Type
Purchase	Corona-Norco Unified School District CFD		\$4,875,000.00		2005-1158	\$0.00			
Purchase	Corona-Norco Unified School District CFD		\$3,855,000.00		2005-1159	\$0.00			
Purchase	Corona-Norco Unified School District CFD		\$3,795,000.00		2005-1163	\$0.00			
Purchase	Corona-Norco Unified School District CFD		\$1,575,000.00		2005-1165	\$0.00			
Purchase	Corona-Norco Unified School District CFD		\$2,230,000.00		2005-1207	\$0.00			
Purchase	Corona-Norco Unified School District CFD		\$2,945,000.00		2005-1208	\$0.00			
Purchase	Corona-Norco Unified School District CFD		\$2,640,000.00		2005-1209	\$0.00			
Purchase	Corona-Norco Unified School District CFD		\$4,230,000.00		2005-1210	\$0.00			
		Total	\$26,145,000.00	\$0.00					

2012 MARKS ROOS FISCAL STATUS REPORT

<u>Date</u>	Amount(s)	Issuing Entity, County, Type of Debt, Purpose	Rating(s) Enhancmt	Type of <u>Sale</u>	Role Participant	Maturity Date/ <u>Type</u>	<u>Interest</u>
07-14-2005	\$4,875,000	Corona-Norco Unified School District CFD No 02-2 Riverside CDIAC Number: 2005-1158 Limited tax obligation bond K-12 School Facility IA B Refunding	NR	Neg	(BC) Stradling Yocca (PU) Corona-Norco USD PFA (TR) US Bank NA	09-01-34 Serial	TIC: NIC:4.464

LOCAL OBLIGOR INFORMATION

A. FUND BA	LANCES				Authority	B. DELINQUENCY	C. TEETER PLAN
	Principal Amt	Minimum Bond	Capitalized	Bond Reserve	Reserve		
<u>Year</u>	Outstanding	Reserve	Interest	Fund	Fund (%)	Rate(%)	Teeter Plan Participant
11/12	\$4,310,230	\$319,416	\$0	\$327,297	18.65	0.64	N

<u>Issuing Authority</u>	CDIAC Nbr	Principal Amt
Corona-Norco Unified School District Public Financing Authority	2005-1164	\$26.145.000.00

2012 MARKS ROOS FISCAL STATUS REPORT

<u>Date</u>	Amount(s)	Issuing Entity, County, Type of Debt, Purpose	Rating(s) Enhancmt	Type of Sale	Role Participant	Maturity Date/ <u>Type</u>	<u>Interest</u>
07-14-2005	\$3,855,000	Corona-Norco Unified School District CFD No 02-2 Riverside CDIAC Number: 2005-1159 Limited tax obligation bond K-12 School Facility IA A Refunding	NR	Neg	(BC) Stradling Yocca (PU) Corona-Norco USD PFA (TR) US Bank NA	09-01-34 Serial	TIC: NIC:4.465

LOCAL OBLIGOR INFORMATION

A. FUND B	ALANCES					B. DELINOUENCY	C. TEETER PLAN
					Authority		
	Principal Amt	Minimum Bond	Capitalized	Bond Reserve	Reserve		
<u>Year</u>	Outstanding	Reserve	Interest	Fund	Fund (%)	Rate(%)	Teeter Plan Participant
11/12	\$3,403,255	\$252,584	\$0	\$258,832	14.74	1 12	N

<u>Issuing Authority</u>	CDIAC Nbr	Principal Amt
Corona-Norco Unified School District Public Financing Authority	2005-1164	\$26,145,000.00

2012 MARKS ROOS FISCAL STATUS REPORT

<u>Date</u>	Amount(s)	Issuing Entity, County, Type of Debt, Purpose	Rating(s) Enhancmt	Type of Sale	Role Participant	Maturity Date/ <u>Type</u>	<u>Interest</u>
07-14-2005	\$3,795,000	Corona-Norco Unified School District CFD No 99-1 Riverside CDIAC Number: 2005-1163 Limited tax obligation bond K-12 School Facility Refunding	NR	Neg	(BC) Stradling Yocca (PU) Corona-Norco USD PFA (TR) US Bank NA	09-01-29 Serial	TIC: NIC:4.341

LOCAL OBLIGOR INFORMATION

A. FUND BA	ALANCES					B. DELINQUENCY	C. TEETER PLAN
					Authority	-	
	Principal Amt	Minimum Bond	Capitalized	Bond Reserve	Reserve		
<u>Year</u>	Outstanding	Reserve	<u>Interest</u>	Fund	Fund (%)	Rate(%)	Teeter Plan Participant
11/12	\$3,176,595	\$248,653	\$0	\$252,232	14.52	0.82	N

<u>Issuing Authority</u>	CDIAC Nbr	Principal Amt
Corona-Norco Unified School District Public Financing Authority	2005-1164	\$26,145,000.00

2012 MARKS ROOS FISCAL STATUS REPORT

<u>Date</u>	Amount(s)	Issuing Entity, County, Type of Debt, Purpose	Rating(s) Enhancmt	Type of Sale	Role Participant	Maturity Date/ <u>Type</u>	<u>Interest</u>
07-14-2005	\$1,575,000	Corona-Norco Unified School District CFD No 97-1 Riverside CDIAC Number: 2005-1165 Limited tax obligation bond K-12 School Facility Refunding	NR	Neg	(BC) Stradling Yocca (PU) Corona-Norco USD PFA (TR) US Bank NA	09-01-28 Serial	TIC: NIC:4.312

LOCAL OBLIGOR INFORMATION

A. FUND B	ALANCES					B. DELINQUENCY	C. TEETER PLAN
					Authority		
	Principal Amt	Minimum Bond	Capitalized	Bond Reserve	Reserve		
<u>Year</u>	Outstanding	Reserve	<u>Interest</u>	Fund	Fund (%)	Rate(%)	Teeter Plan Participant
11/12	\$1,288,355	\$103,196	\$0	\$104,648	6.02	1 35	N

<u>Issuing Authority</u>	CDIAC Nbr	Principal Amt
Corona-Norco Unified School District Public Financing Authority	2005-1164	\$26,145,000.00

2012 MARKS ROOS FISCAL STATUS REPORT

<u>Date</u>	Amount(s)	Issuing Entity, County, Type of Debt, Purpose	Rating(s) Enhancmt	Type of Sale	Role Participant	Maturity Date/ <u>Type</u>	<u>Interest</u>
07-14-2005	\$2,230,000	Corona-Norco Unified School District CFD No 99-2 Riverside CDIAC Number: 2005-1207 Limited tax obligation bond K-12 School Facility IA B Refunding	NR	Neg	(BC) Stradling Yocca (PU) Corona-Norco USD PFA (TR) US Bank NA	09-01-31 Serial	TIC: NIC:4.401

LOCAL OBLIGOR INFORMATION

A. FUND B	ALANCES				Authority	B. DELINQUENCY	C. TEETER PLAN
	Principal Amt	Minimum Bond	Capitalized	Bond Reserve	Reserve		
<u>Year</u>	Outstanding	Reserve	<u>Interest</u>	Fund	Fund (%)	Rate(%)	Teeter Plan Participant
11/12	\$1,891,560	\$146,112	\$0	\$147,756	8.53	0	N

<u>Issuing Authority</u>	CDIAC Nbr	Principal Amt
Corona-Norco Unified School District Public Financing Authority	2005-1164	\$26.145.000.00

2012 MARKS ROOS FISCAL STATUS REPORT

<u>Date</u>	Amount(s)	Issuing Entity, County, Type of Debt, Purpose	Rating(s) Enhancmt	Type of <u>Sale</u>	Role Participant	Maturity Date/ <u>Type</u>	<u>Interest</u>
07-14-2005	\$2,945,000	Corona-Norco Unified School District CFD No 99-2 Riverside CDIAC Number: 2005-1208 Limited tax obligation bond K-12 School Facility IA A Refunding	NR	Neg	(BC) Stradling Yocca (PU) Corona-Norco USD PFA (TR) US Bank NA	09-01-31 Serial	TIC: NIC:4.401

LOCAL OBLIGOR INFORMATION

A. FUND BA	ALANCES				Authority	B. DELINQUENCY	C. TEETER PLAN
	Principal Amt	Minimum Bond	Capitalized	Bond Reserve	Reserve		
<u>Year</u>	Outstanding	Reserve	<u>Interest</u>	Fund	Fund (%)	Rate(%)	Teeter Plan Participant
11/12	\$2,530,774	\$192,959	\$0	\$195,104	11.26	2.17	N

Issuing Authority	CDIAC Nbr	Principal Amt
Corona-Norco Unified School District Public Financing Authority	2005-1164	\$26,145,000.00

2012 MARKS ROOS FISCAL STATUS REPORT

<u>Date</u>	Amount(s)	Issuing Entity, County, Type of Debt, Purpose	Rating(s) Enhancmt	Type of Sale	Role Participant	Maturity Date/ <u>Type</u>	Interest
07-14-2005	\$2,640,000	Corona-Norco Unified School District CFD No 99-2 Riverside CDIAC Number: 2005-1209 Limited tax obligation bond K-12 School Facility IA C Refunding	NR	Neg	(BC) Stradling Yocca (PU) Corona-Norco USD PFA (TR) US Bank NA	09-01-31 Serial	TIC: NIC:4.4

LOCAL OBLIGOR INFORMATION

A. FUND B	ALANCES					B. DELINQUENCY	C. TEETER PLAN
					Authority	•	
	Principal Amt	Minimum Bond	Capitalized	Bond Reserve	Reserve		
<u>Year</u>	Outstanding	Reserve	<u>Interest</u>	Fund	Fund (%)	Rate(%)	Teeter Plan Participant
11/12	\$2,231,208	\$172,976	\$0	\$174,892	10.1	1.12	N

<u>Issuing Authority</u>	CDIAC Nbr	Principal Amt
Corona-Norco Unified School District Public Financing Authority	2005-1164	\$26,145,000.00

2012 MARKS ROOS FISCAL STATUS REPORT

<u>Date</u>	Amount(s)	Issuing Entity, County, Type of Debt, Purpose	Rating(s) Enhancmt	Type of <u>Sale</u>	Role Participant	Maturity Date/ <u>Type</u>	Interest
07-14-2005	\$4,230,000	Corona-Norco Unified School District CFD No 02-1 Riverside CDIAC Number: 2005-1210 Limited tax obligation bond K-12 School Facility Refunding	NR	Neg	(BC) Stradling Yocca (PU) Corona-Norco USD PFA (TR) US Bank NA	09-01-33 Serial	TIC: NIC:4.507

LOCAL OBLIGOR INFORMATION

A. FUND E	BALANCES				Authority	B. DELINQUENCY	C. TEETER PLAN
	Principal Amt	Minimum Bond	Capitalized	Bond Reserve	Reserve		
<u>Year</u>	Outstanding	Reserve	Interest	Fund	Fund (%)	Rate(%)	Teeter Plan Participant
11/12	\$3.985.605	\$277.154	\$0	\$284.018	16.18	1 22	N

<u>Issuing Authority</u>	CDIAC Nbr	Principal Amt
Corona-Norco Unified School District Public Financing Authority	2005-1164	\$26,145,000.00

2012 MARKS ROOS FISCAL STATUS REPORT

<u>Date</u>	Amount(s)	Issuing Entity, County, Type of Debt, Purpose	Rating(s) Enhancmt	Type of Sale	f <u>Role Participant</u>	Maturity Date/ <u>Type</u>	<u>Interest</u>
06-28-2006	\$6,000,000	Corona-Norco Unified School District Public Financing Authority Riverside CDIAC Number: 2006-0123 Revenue bond K-12 School Facility CFD No 04-2, IA 1 & 2	NR	Neg	(BC) Stradling Yocca (TR) US Bank NA (UW) UBS Securities	09-01-36 Comb	TIC: NIC:5.434

YEARLY FISCAL STATUS REPORT INFORMATION

B. ISSUANCE FEE A. FUND BALANCES

Bond Reserve Principal Amt **Minimum Bond** Capitalized **Year** Outstanding Reserve Interest **Fund** 11/12 \$5,495,000 \$410,859 \$0 \$413,125

D. INVESTMENT CONTRACT (Current Year Only)

NR

Service Interest Maturity **Teeter Plan Participant**

Ν

C. TEETER PLAN

Date

Commission **Amount**

Earn NR

Issuance Cost

Type of Service **Amount**

E. PROFESSIONAL SERVICE FEE (Current Year Only)

F. LOCAL OBLIGORS

			Purchase or	Loan Amount		Current Year	Delin	quency	
Type	<u>Issuer</u>	Date of Loan	Loan Amount	Outstanding	CDIAC Nbr	Admin Fees	Rate	Reported	Tax Type
Purchase	Corona-Norco Unified School District CFD		\$2,700,000.00		2006-0124	\$0.00			
Purchase	Corona-Norco Unified School District CFD		\$3,300,000.00		2006-0125	\$0.00			
		Total	\$6,000,000.00	\$0.00					



<u>Date</u>	Amount(s)	Issuing Entity, County, Type of Debt, Purpose	Rating(s) Enhancmt	Type of Sale	f <u>Role Participant</u>	Maturity Date/ <u>Type</u>	<u>Interest</u>
06-28-2006	\$2,700,000	Corona-Norco Unified School District CFD No 04-2 Riverside CDIAC Number: 2006-0124 Limited tax obligation bond K-12 School Facility IA 1	NR	Neg	(BC) Stradling Yocca (PU) Corona-Norco USD PFA (TR) US Bank NA	09-01-36 Comb	TIC: NIC: 5.434

LOCAL OBLIGOR INFORMATION

A. FUND BALANCES		B. DELINQUENCY	C. TEETER PLAN
	Authority		

	Principal Amt	Minimum Bond	Capitalized	Bond Reserve	Reserve		
<u>Year</u>	Outstanding	Reserve	Interest	Fund	Fund (%)	Rate(%)	Teeter Plan Participant
11/12	\$2,475,000	\$187,468	\$0	\$188,485	45.63	2.01	N

D. AUTHORITY

Issuing Authority	CDIAC Nbr	Principal Amt
Corona-Norco Unified School District Public Financing Authority	2014-1990	\$5,315,000.00

LOCAL OBLIGOR INFORMATION

A. FUND BALANCES					Authority	B. DELINQUENCY	C. TEETER PLAN
	Principal Amt	Minimum Bond	Capitalized	Bond Reserve	Reserve		
<u>Year</u>	Outstanding	Reserve	<u>Interest</u>	Fund	Fund (%)	Rate(%)	Teeter Plan Participant
11/12	\$2,475,000	\$187,468	\$0	\$188,485	45.63	2.01	N

D. AUTHORITY

<u>Issuing Authority</u>	CDIAC Nbr	Principal Amt
Corona-Norco Unified School District Public Financing Authority	2006-0123	\$6,000,000.00

MISCELLANEOUS

Issue 2006-0123 will be removed from issue 2006-0124 on the 14/15 MKR Calendar after it's been published.



<u>Date</u>	Amount(s)	Issuing Entity, County, Type of Debt, Purpose	Rating(s) Enhancmt	Type of <u>Sale</u>	f <u>Role Participant</u>	Maturity Date/ <u>Type</u>	<u>Interest</u>
06-28-2006	\$3,300,000	Corona-Norco Unified School District CFD No 04-2 Riverside CDIAC Number: 2006-0125 Limited tax obligation bond K-12 School Facility IA 2	NR	Neg	(BC) Stradling Yocca (PU) Corona-Norco USD PFA (TR) US Bank NA	09-01-36 Comb	TIC: NIC:5.434

LOCAL OBLIGOR INFORMATION

A. FUND BALANCES		B. DELINQUENCY	C. TEETER PLAN
	Authority		

	Principal Amt	Minimum Bond	Capitalized	Bond Reserve	Reserve		
Year	Outstanding	Reserve	Interest	Fund	Fund (%)	Rate(%)	Teeter Plan Participant
11/12	\$3,020,000	\$223,391	\$0	\$224,640	54.37	4.17	N

D. AUTHORITY

<u>Issuing Authority</u>	CDIAC Nbr	Principal Amt
Corona-Norco Unified School District Public Financing Authority	2014-1990	\$5,315,000.00

LOCAL OBLIGOR INFORMATION

A. FUND BA	ALANCES				Authority	B. DELINQUENCY	C. TEETER PLAN
	Principal Amt	Minimum Bond	Capitalized	Bond Reserve	Reserve		
<u>Year</u>	Outstanding	Reserve	<u>Interest</u>	Fund	Fund (%)	Rate(%)	Teeter Plan Participant
11/12	\$3,020,000	\$223,391	\$0	\$224,640	54.37	4.17	N

D. AUTHORITY

Issuing Authority	CDIAC Nbr	Principal Amt
Corona-Norco Unified School District Public Financing Authority	2006-0123	\$6,000,000.00

MISCELLANEOUS

Issue 2006-0123 will be removed from issue 2006-0125 on the 14/15 MKR Calendar after it's been published.

2012 MARKS ROOS FISCAL STATUS REPORT

Issuance Cost

<u>Date</u>	Amount(s)	Issuing Entity, <u>County, Type of Debt, Purpose</u>	Rating(s) Enhancmt	Type of Sale	of <u>Role Participant</u>	Maturity Date/ <u>Type</u>	<u>Interest</u>
11-20-2006	\$15,335,000	Corona-Norco Unified School District Public Financing Authority Riverside CDIAC Number: 2006-0884 Revenue bond K-12 School Facility	NR	Neg	(BC) Stradling Yocca (TR) US Bank NA (UW) UBS Securities	09-01-36 Comb	TIC: NIC:4.904

YEARLY FISCAL STATUS REPORT INFORMATION

A. FUND BALANCES

B. ISSUANCE FEE

NR

 Year
 Outstanding
 Reserve
 Interest
 Fund

 11/12
 \$14,205,000
 \$1,007,453
 \$0
 \$1,018,681

C. TEETER PLAN D. INVESTMENT CONTRACT (Current Year Only) E. PROFESSIONAL SERVICE FEE (Current Year Only)

Maturity Commission Interest Service

<u>Date</u> Amount Earn Type of Service Amount

NR

N

F. LOCAL OBLIGORS

Teeter Plan Participant

			Purchase or	Loan Amount		Current Year Delinquency		quency	
Type	<u>Issuer</u>	Date of Loan	Loan Amount	Outstanding	CDIAC Nbr	Admin Fees	Rate	Reported	Tax Type
Purchase	Corona-Norco Unified School District CFD		\$13,135,000.00		2006-0885	\$0.00			
Purchase	Corona-Norco Unified School District CFD		\$2,200,000.00		2006-1478	\$0.00			
		Total	\$15,335,000.00	\$0.00					

2012 MARKS ROOS FISCAL STATUS REPORT

<u>Date</u>	Amount(s)	Issuing Entity, <u>County, Type of Debt, Purpose</u>	Rating(s) Enhancmt	Type of <u>Sale</u>	Role Participant	Maturity Date/ <u>Type</u>	<u>Interest</u>
11-20-2006	\$13,135,000	Corona-Norco Unified School District CFD No 05-1 Riverside CDIAC Number: 2006-0885 Limited tax obligation bond K-12 School Facility	NR	Neg	(BC) Stradling Yocca (PU) Corona-Norco USD PFA (TR) US Bank NA	09-01-36 Comb	TIC: NIC:5.001

LOCAL OBLIGOR INFORMATION

A. FUND BALANCES		B. DELINQUENCY	C. TEETER PLAN
	Authority		

	Principal Amt	Minimum Bond	Capitalized	Bond Reserve	Reserve		
<u>Year</u>	Outstanding	Reserve	Interest	Fund	Fund (%)	Rate(%)	Teeter Plan Participant
11/12	\$12,170,000	\$862,921	\$0	\$870,933	85.65	1.76	N

Issuing Authority	CDIAC Nbr	Principal Amt
Corona-Norco Unified School District Public Financing Authority	2006-0884	\$15,335,000.00

2012 MARKS ROOS FISCAL STATUS REPORT

<u>Date</u>	Amount(s)	Issuing Entity, County, Type of Debt, Purpose	Rating(s) Enhancmt	Type of Sale	f <u>Role Participant</u>	Maturity Date/ <u>Type</u>	<u>Interest</u>
11-20-2006	\$2,200,000	Corona-Norco Unified School District CFD No 04-2 Riverside CDIAC Number: 2006-1478 Limited tax obligation bond K-12 School Facility IA 3	NR	Neg	(BC) Stradling Yocca (PU) Corona-Norco USD PFA (TR) US Bank NA	09-01-36 Comb	TIC: NIC:5.001

LOCAL OBLIGOR INFORMATION

A. FUND BALANCES		B. DELINQUENCY	C. TEETER PLAN
	Authority	•	

	Principal Amt	Minimum Bond	Capitalized	Bond Reserve	Reserve		
<u>Year</u>	Outstanding	Reserve	Interest	Fund	Fund (%)	Rate(%)	Teeter Plan Participant
11/12	\$2,035,000	\$144.532	\$0	\$147.748	14.35	2.08	N

Issuing Authority	CDIAC Nbr	Principal Amt
Corona-Norco Unified School District Public Financing Authority	2006-0884	\$15,335,000.00

2012 MARKS ROOS FISCAL STATUS REPORT

<u>Date</u>	Amount(s)	Issuing Entity, County, Type of Debt, Purpose	Rating(s) Enhancmt	Type of <u>Sale</u>	f <u>Role Participant</u>	Maturity Date/ <u>Type</u>	<u>Interest</u>
01-08-2004	\$4,415,500	Indio Public Financing Authority Riverside CDIAC Number: 2003-1793 Revenue bond Multiple Capital Improvements, Public Works AD Nos 2003-1 & 2003-2	NR	Neg	(BC) Fulbright & Jaworski (FA) Harrell & Co Advisors (TR) Union Bank of CA (UW) O'Connor SW Securities	09-02-29 Comb	TIC: NIC:5.978

YEARLY FISCAL STATUS REPORT INFORMATION

A. FUND BALANCES

B. ISSUANCE FEE

<u>Year</u> 11/12	Principal Amt Outstanding \$3,655,000	Minimum Bond <u>Reserve</u> \$0	Capitalized <u>Interest</u> \$0	Bond Reserve Fund \$0	<u>Issuance Cost</u> \$0
C. TEETER PLAN		D. INVESTMENT	D. INVESTMENT CONTRACT (Current Year Only)		E. PROFESSIONAL SERVICE FEE (Current Year Only)
		Maturity	Commission	Interest	Service

Teeter Plan Participant
N

Amount
NR

NR

Type of Service
Amount
NR

Trustee
\$5,000
Consultant
\$17,167

F. LOCAL OBLIGORS

			Purchase or	Loan Amount		Current Year	rent Year Delinquency		
Type	<u>Issuer</u>	Date of Loan	Loan Amount	Outstanding	CDIAC Nbr	Admin Fees	Rate	Reported	Tax Type
Purchase	Indio		\$2,450,500.00		2003-1794	\$11,190.40			
Purchase	Indio		\$1,965,000.00		2003-1795	\$10,868.16			
		Total	\$4,415,500.00	\$0.00					

2012 MARKS ROOS FISCAL STATUS REPORT

		Issuing Entity,	Rating(s)	Type of	f	Maturity Date/	
<u>Date</u>	Amount(s)	County, Type of Debt, Purpose	Enhancmt	Sale	Role Participant	Type	<u>Interest</u>
01-08-2004	\$2,450,500	Indio Riverside CDIAC Number: 2003-1794 Special assessment bond Multiple Capital Improvements, Public Works AD No 2003-1 Shadow Hills	NR	Neg	(BC) Fulbright & Jaworski (FA) Harrell & Co Advisors (TR) Union Bank of CA (UW) Indio PFA	09-02-29 Comb	TIC: NIC:5.977

LOCAL OBLIGOR INFORMATION

A. FUND I	BALANCES					B. DELINOUENCY	C. TEETER PLAN
					Authority		
	Principal Amt	Minimum Bond	Capitalized	Bond Reserve	Reserve		
<u>Year</u>	Outstanding	Reserve	Interest	Fund	Fund (%)	<u>Rate(%)</u>	Teeter Plan Participant

 Year
 Outstanding
 Reserve
 Interest
 Fund
 Fund (%)
 Rate(%)
 Tec

 11/12
 \$1,955,000
 \$189,466
 \$0
 \$189,466
 1.54
 N

D. AUTHORITY

Issuing AuthorityCDIAC NbrPrincipal AmtIndio Public Financing Authority2003-1793\$4,415,500.00

2012 MARKS ROOS FISCAL STATUS REPORT

<u>Date</u>	Amount(s)	Issuing Entity, County, Type of Debt, Purpose	Rating(s) Enhancmt	Type o	f <u>Role Participant</u>	Maturity Date/ <u>Type</u>	<u>Interest</u>
01-08-2004	\$1,965,000	Indio Riverside CDIAC Number: 2003-1795 Special assessment bond Multiple Capital Improvements, Public Works AD No 2003-2 The Encantos at Villa Montego & Monticello III	NR	Neg	(BC) Fulbright & Jaworski (FA) Harrell & Co Advisors (TR) Union Bank of CA (UW) Indio PFA	09-02-29 Comb	TIC: NIC:5.979

LOCAL OBLIGOR INFORMATION

A. FUND BALANCES						B. DELINQUENCY	C. TEETER PLAN		
	Principal Amt	Minimum Bond	Capitalized	Bond Reserve	Authority Reserve				
<u>Year</u>	Outstanding	Reserve	Interest	<u>Fund</u>	Fund (%)	Rate(%)	Teeter Plan Participant		
11/12	\$1,575,000	\$152,035	\$0	\$152,035		0.67	N		

D. AUTHORITY

Issuing AuthorityCDIAC NbrPrincipal AmtIndio Public Financing Authority2003-1793\$4,415,500.00



Date Amount(s)	Issuing Entity, County, Type of Debt, Purpose	Rating(s) <u>Enhancmt</u>	Type o Sale	f <u>Role Participant</u>	Maturity Date/ <u>Type</u>	<u>Interest</u>
07-29-2010 \$66,300,000	Jurupa Public Financing Authority Riverside CDIAC Number: 2010-1000 Revenue bond Multiple Capital Improvements, Public Works CFD Nos 1, 3, 5, 6, 10, 14, 24 & 29 Series A	S:AAA/A-	Neg	(BC) Best Best & Krieger (FA) Fieldman Rolapp (EN) Assured Guaranty Corp (TR) US Bank NA (UW) Stone & Youngberg	09-01-39 Comb	TIC: NIC:4.98

YEARLY FISCAL STATUS REPORT INFORMATION

A. FUND BALANCES

B. ISSUANCE FEE

 Year
 Outstanding
 Reserve
 Interest
 Fund
 Issuance Cost

 11/12
 \$64,075,000
 \$4,518,174
 \$0
 \$4,450,325
 \$0

C. TEETER PLAN D. INVESTMENT CONTRACT (Current Year Only) E. PROFESSIONAL SERVICE FEE (Current Year Only)

MaturityCommissionInterestService<u>Date</u><u>Amount</u><u>Earn</u><u>Type of Service</u><u>Amount</u>

NR

 Teeter Plan Participant
 Date
 Amount

 N
 9/1/2039
 NR

F. LOCAL OBLIGORS

			Purchase or	Loan Amount		Current Year	Current Year Delinquency		
Type <u>Issuer</u>		Date of Loan	Loan Amount	Outstanding	CDIAC Nbr	Admin Fees	Rate	Reported	Tax Type
Purchase Jurupa C	ommunity Services District CFD		\$22,215,000.00		2010-1308	\$7,935.54			
Purchase Jurupa C	ommunity Services District CFD		\$7,380,000.00		2010-1309	\$6,911.42			
Purchase Jurupa C	ommunity Services District CFD		\$2,505,000.00		2010-1310	\$6,708.26			
Purchase Jurupa C	ommunity Services District CFD		\$2,845,000.00		2010-1311	\$6,600.63			
Purchase Jurupa C	ommunity Services District CFD		\$5,345,000.00		2010-1312	\$6,634.82			
Purchase Jurupa C	ommunity Services District CFD		\$10,485,000.00		2010-1313	\$7,141.63			
Purchase Jurupa C	ommunity Services District CFD		\$7,755,000.00		2010-1314	\$7,140.66			
Purchase Jurupa C	ommunity Services District CFD		\$7,770,000.00		2010-1315	\$6,647.18			
		Total	\$66,300,000.00	\$0.00					

2012 MARKS ROOS FISCAL STATUS REPORT

<u>Date</u>	Amount(s)	Issuing Entity, County, Type of Debt, Purpose	Rating(s) Enhancmt	Type of <u>Sale</u>	Role Participant	Maturity Date/ <u>Type</u>	<u>Interest</u>
07-29-2010	\$22,215,000	Jurupa Community Services District CFD No 1 Riverside CDIAC Number: 2010-1308 Limited tax obligation bond Multiple Capital Improvements, Public Works Mira Loma Area Series A Refunding	S:AAA/A-	Neg	(BC) Best Best & Krieger (FA) Fieldman Rolapp (EN) Assured Guaranty Corp (PU) Jurupa PFA (TR) US Bank NA	09-01-24 Serial	TIC: NIC:4.006

LOCAL OBLIGOR INFORMATION

A. FUND BALANCES					Authority	B. DELINQUENCY	C. TEETER PLAN
<u>Year</u> 11/12	Principal Amt Outstanding \$20,970,000	Minimum Bond <u>Reserve</u> \$0	Capitalized <u>Interest</u> \$0	Bond Reserve Fund \$0	Reserve Fund (%) 32.73	<u>Rate(%)</u> 0.75	<u>Teeter Plan Participant</u> N
D AUTHORITY							

Issuing Authority	CDIAC Nbr	Principal Amt
Jurupa Public Financing Authority	2010-1000	\$66,300,000.00

2012 MARKS ROOS FISCAL STATUS REPORT

<u>Date</u>	Amount(s)	Issuing Entity, <u>County, Type of Debt, Purpose</u>	Rating(s) <u>Enhancmt</u>	Type of <u>Sale</u>	Role Participant	Maturity Date/ <u>Type</u>	<u>Interest</u>
07-29-2010	\$7,380,000	Jurupa Community Services District CFD No 3 Riverside CDIAC Number: 2010-1309 Limited tax obligation bond Multiple Capital Improvements, Public Works Eastvale Area Series A Refunding	S:AAA/A-	Neg	(BC) Best Best & Krieger (FA) Fieldman Rolapp (EN) Assured Guaranty Corp (PU) Jurupa PFA (TR) US Bank NA	09-01-33 Serial	TIC: NIC:4.899

LOCAL OBLIGOR INFORMATION

A. FUND BALANCES					Authority	B. DELINQUENCY	C. TEETER PLAN
	Principal Amt	Minimum Bond	Capitalized	Bond Reserve	Reserve		
<u>Year</u>	Outstanding	Reserve	<u>Interest</u>	Fund	Fund (%)	Rate(%)	Teeter Plan Participant
11/12	\$7,185,000	\$0	\$0	\$0	11.21	1.83	N

Issuing Authority	CDIAC Nbr	Principal Amt
Jurupa Public Financing Authority	2010-1000	\$66,300,000.00

2012 MARKS ROOS FISCAL STATUS REPORT

<u>Date</u>	Amount(s)	Issuing Entity, County, Type of Debt, Purpose	Rating(s) Enhancmt	Type of <u>Sale</u>	Role Participant	Maturity Date/ <u>Type</u>	<u>Interest</u>
07-29-2010	\$2,505,000	Jurupa Community Services District CFD No 5 Riverside CDIAC Number: 2010-1310 Limited tax obligation bond Multiple Capital Improvements, Public Works Eastvale Area Series A Refunding	S:AAA/A- Ins	Neg	(BC) Best Best & Krieger (FA) Fieldman Rolapp (EN) Assured Guaranty Corp (PU) Jurupa PFA (TR) US Bank NA	09-01-32 Serial	TIC: NIC:4.846

LOCAL OBLIGOR INFORMATION

A. FUND BAI	LANCES				Authority	B. DELINQUENCY	C. TEETER PLAN
	Principal Amt	Minimum Bond	Capitalized	Bond Reserve	Reserve		
Year	Outstanding	Reserve	<u>Interest</u>	Fund	Fund (%)	<u>Rate(%)</u>	Teeter Plan Participant
11/12	\$2,435,000	\$0	\$0	\$0	3.8	0	N

Issuing Authority	CDIAC Nbr	Principal Amt
Jurupa Public Financing Authority	2010-1000	\$66,300,000.00

2012 MARKS ROOS FISCAL STATUS REPORT

<u>Date</u>	Amount(s)	Issuing Entity, County, Type of Debt, Purpose	Rating(s) <u>Enhancmt</u>	Type of <u>Sale</u>	f <u>Role Participant</u>	Maturity Date/ <u>Type</u>	Interest
07-29-2010	\$2,845,000	Jurupa Community Services District CFD No 6 Riverside CDIAC Number: 2010-1311 Limited tax obligation bond Multiple Capital Improvements, Public Works Eastvale Area Series A Refunding	S:AAA/A-	Neg	(BC) Best Best & Krieger (FA) Fieldman Rolapp (EN) Assured Guaranty Corp (PU) Jurupa PFA (TR) US Bank NA	09-01-32 Serial	TIC: NIC:4.846

LOCAL OBLIGOR INFORMATION

A. FUND BAI	LANCES				Authority	B. DELINQUENCY	C. TEETER PLAN
	Principal Amt	Minimum Bond	Capitalized	Bond Reserve	Reserve		
<u>Year</u>	Outstanding	Reserve	<u>Interest</u>	<u>Fund</u>	Fund (%)	Rate(%)	Teeter Plan Participant
11/12	\$2,765,000	\$0	\$0	\$0	4.32	0.69	N

Issuing Authority	CDIAC Nbr	Principal Amt
Jurupa Public Financing Authority	2010-1000	\$66,300,000.00

2012 MARKS ROOS FISCAL STATUS REPORT

<u>Date</u>	Amount(s)	Issuing Entity, County, Type of Debt, Purpose	Rating(s) <u>Enhancmt</u>	Type of Sale	f <u>Role Participant</u>	Maturity Date/ <u>Type</u>	<u>Interest</u>
07-29-2010	\$5,345,000	Jurupa Community Services District CFD No 10 Riverside CDIAC Number: 2010-1312 Limited tax obligation bond Multiple Capital Improvements, Public Works Eastvale Area Series A Refunding	S:AAA/A-	Neg	(BC) Best Best & Krieger (FA) Fieldman Rolapp (EN) Assured Guaranty Corp (PU) Jurupa PFA (TR) US Bank NA	09-01-33 Serial	TIC: NIC:4.901

LOCAL OBLIGOR INFORMATION

A. FUND BAI	LANCES				Authority	B. DELINQUENCY	C. TEETER PLAN
	Principal Amt	Minimum Bond	Capitalized	Bond Reserve	Reserve		
Year	Outstanding	Reserve	<u>Interest</u>	Fund	Fund (%)	Rate(%)	Teeter Plan Participant
11/12	\$5,200,000	\$0	\$0	\$0	8.12	2.14	N

Issuing Authority	CDIAC Nbr	Principal Amt
Jurupa Public Financing Authority	2010-1000	\$66,300,000.00

2012 MARKS ROOS FISCAL STATUS REPORT

<u>Date</u>	Amount(s)	Issuing Entity, County, Type of Debt, Purpose	Rating(s) <u>Enhancmt</u>	Type of <u>Sale</u>	Role Participant	Maturity Date/ <u>Type</u>	<u>Interest</u>
07-29-2010	\$10,485,000	Jurupa Community Services District CFD No 14 Riverside CDIAC Number: 2010-1313 Limited tax obligation bond Multiple Capital Improvements, Public Works Eastvale Area Series A Refunding	S:AAA/A- Ins	Neg	(BC) Best Best & Krieger (FA) Fieldman Rolapp (EN) Assured Guaranty Corp (PU) Jurupa PFA (TR) US Bank NA	09-01-37 Serial	TIC: NIC: 5.054

LOCAL OBLIGOR INFORMATION

A. FUND BA	LANCES				Authority	B. DELINQUENCY	C. TEETER PLAN
	Principal Amt	Minimum Bond	Capitalized	Bond Reserve	Reserve		
<u>Year</u>	Outstanding	Reserve	Interest	<u>Fund</u>	Fund (%)	Rate(%)	Teeter Plan Participant
11/12	\$10,275,000	\$0	\$0	\$0	16.04	0.4	N

Issuing Authority	CDIAC Nbr	Principal Amt
Jurupa Public Financing Authority	2010-1000	\$66,300,000.00

2012 MARKS ROOS FISCAL STATUS REPORT

<u>Date</u>	Amount(s)	Issuing Entity, County, Type of Debt, Purpose	Rating(s) <u>Enhancmt</u>	Type of <u>Sale</u>	f <u>Role Participant</u>	Maturity Date/ <u>Type</u>	<u>Interest</u>
07-29-2010	\$7,755,000	Jurupa Community Services District CFD No 24 Riverside CDIAC Number: 2010-1314 Limited tax obligation bond Multiple Capital Improvements, Public Works Eastvale Area Series A Refunding	S:AAA/A-	Neg	(BC) Best Best & Krieger (FA) Fieldman Rolapp (EN) Assured Guaranty Corp (PU) Jurupa PFA (TR) US Bank NA	09-01-40 Serial	TIC: NIC:5.083

LOCAL OBLIGOR INFORMATION

A. FUND BALANCES						B. DELINQUENCY	C. TEETER PLAN	
	Principal Amt	Minimum Bond	Capitalized	Bond Reserve	Authority Reserve			
<u>Year</u>	Outstanding	Reserve	<u>Interest</u>	Fund	Fund (%)	Rate(%)	Teeter Plan Participant	
11/12	\$7,610,000	\$0	\$0	\$0	11.88	1.12	N	

Issuing Authority	CDIAC Nbr	Principal Amt
Jurupa Public Financing Authority	2010-1000	\$66,300,000.00

2012 MARKS ROOS FISCAL STATUS REPORT

<u>Date</u>	Amount(s)	Issuing Entity, <u>County, Type of Debt, Purpose</u>	Rating(s) Enhancmt	Type of <u>Sale</u>	Role Participant	Maturity Date/ <u>Type</u>	<u>Interest</u>
07-29-2010	\$7,770,000	Jurupa Community Services District CFD No 29 Riverside CDIAC Number: 2010-1315 Limited tax obligation bond Multiple Capital Improvements, Public Works Eastvale Area Series A Refunding	S:AAA/A-	Neg	(BC) Best Best & Krieger (FA) Fieldman Rolapp (EN) Assured Guaranty Corp (PU) Jurupa PFA (TR) US Bank NA	09-01-40 Serial	TIC: NIC:5.105

LOCAL OBLIGOR INFORMATION

A. FUND BALANCES						B. DELINQUENCY	C. TEETER PLAN	
	D.::1 A4	M:: D 1	C!4-1! J	D J D	Authority Reserve			
	Principal Amt	Minimum Bond	Capitalized	Bond Reserve				
<u>Year</u>	Outstanding	Reserve	Interest	<u>Fund</u>	Fund (%)	Rate(%)	Teeter Plan Participant	
11/12	\$7,635,000	\$0	\$0	\$0	11.92	0.64	N	

Issuing Authority	CDIAC Nbr	Principal Amt
Jurupa Public Financing Authority	2010-1000	\$66,300,000.00



2012 MARKS ROOS FISCAL STATUS REPORT

<u>Date</u>	Amount(s)	Issuing Entity, County, Type of Debt, Purpose	Rating(s) <u>Enhancmt</u>	Type of <u>Sale</u>	Role Participant	Maturity Date/ <u>Type</u>	<u>Interest</u>
07-29-2010	\$20,085,000	Jurupa Public Financing Authority Riverside CDIAC Number: 2015-2523 Revenue bond Multiple Capital Improvements, Public Works CFD Nos 1,3,5,6,10,14,24 & 29 Series B	S:AAA/A-	Neg	(BC) Best Best & Krieger (FA) Fieldman Rolapp (EN) Assured Guaranty Corp (TR) US Bank NA (UW) Stone & Youngberg	09-01-40 Comb	TIC: NIC:4.98

YEARLY FISCAL STATUS REPORT INFORMATION

A. FUND BALANCES

B. ISSUANCE FEE

 Year
 Outstanding
 Reserve
 Interest
 Fund
 Issuance Cost

 11/12
 \$19,690,000
 \$1,673,162
 \$0
 \$1,682,109
 \$0

C. TEETER PLAN D. INVESTMENT CONTRACT (Current Year Only) E. PROFESSIONAL SERVICE FEE (Current Year Only)

F. LOCAL OBLIGORS

			Purchase or	Loan Amount		Current Year	Delinquency		
Type	<u>Issuer</u>	Date of Loan	Loan Amount	Outstanding	CDIAC Nbr	Admin Fees	Rate	Reported	Tax Type
Purchase	Jurupa Community Services District CFD		\$2,495,000.00		2015-2489	\$7,935.54			
Purchase	Jurupa Community Services District CFD		\$1,860,000.00		2015-2490	\$6,911.42			
Purchase	Jurupa Community Services District CFD		\$630,000.00		2015-2491	\$6,708.26			
Purchase	Jurupa Community Services District CFD		\$715,000.00		2015-2492	\$6,600.63			
Purchase	Jurupa Community Services District CFD		\$1,345,000.00		2015-2493	\$6,634.82			
Purchase	Jurupa Community Services District CFD		\$2,630,000.00		2015-2494	\$7,141.63			
Purchase	Jurupa Community Services District CFD		\$4,235,000.00		2015-2495	\$7,140.06			
Purchase	Jurupa Community Services District CFD		\$6,175,000.00		2015-2496	\$6,647.18			
		Total	\$20,085,000.00	\$0.00					

2012 MARKS ROOS FISCAL STATUS REPORT

<u>Date</u>	Amount(s)	Issuing Entity, County, Type of Debt, Purpose	Rating(s) Enhancmt	Type of <u>Sale</u>	Role Participant	Maturity Date/ <u>Type</u>	<u>Interest</u>
07-29-2010	\$2,495,000	Jurupa Community Services District CFD No 1 Riverside CDIAC Number: 2015-2489 Limited tax obligation bond Multiple Capital Improvements, Public Works Mira Loma Area Series B Refunding	S:AAA/A- Ins	Neg	(BC) Best Best & Krieger (FA) Fieldman Rolapp (EN) Assured Guaranty Corp (PU) Jurupa PFA (TR) US Bank NA	09-01-24 Serial	TIC: NIC:4.006

LOCAL OBLIGOR INFORMATION

A. FUND BALANCES						B. DELINQUENCY	C. TEETER PLAN	
	Principal Amt	Minimum Bond	Capitalized	Bond Reserve	Reserve			
<u>Year</u>	Outstanding	Reserve	Interest	Fund	Fund (%)	Rate(%)	Teeter Plan Participant	
11/12	\$2,355,000	\$0	\$0	\$0	11.96	0.75	N	

Issuing Authority	CDIAC Nbr	Principal Amt
Jurupa Public Financing Authority	2015-2523	\$20,085,000.00

2012 MARKS ROOS FISCAL STATUS REPORT

<u>Date</u>	Amount(s)	Issuing Entity, County, Type of Debt, Purpose	Rating(s) Enhancmt	Type of Sale	Role Participant	Maturity Date/ <u>Type</u>	Interest
07-29-2010	\$1,860,000	Jurupa Community Services District CFD No 3 Riverside CDIAC Number: 2015-2490 Limited tax obligation bond Multiple Capital Improvements, Public Works Eastvale Area Series B Refunding	S:AAA/A- Ins	Neg	(BC) Best Best & Krieger (FA) Fieldman Rolapp (EN) Assured Guaranty Corp (PU) Jurupa PFA (TR) US Bank NA	09-01-33 Serial	TIC: NIC:4.899

LOCAL OBLIGOR INFORMATION

A. FUND BALANCES					Authority	B. DELINQUENCY	C. TEETER PLAN	
	Principal Amt	Minimum Bond	Capitalized	Bond Reserve	Reserve			
<u>Year</u>	Outstanding	Reserve	<u>Interest</u>	Fund	Fund (%)	Rate(%)	Teeter Plan Participant	
11/12	\$1,815,000	\$0	\$0	\$0	9.22	1.83	N	

Issuing Authority	CDIAC Nbr	Principal Amt
Jurupa Public Financing Authority	2015-2523	\$20,085,000.00

2012 MARKS ROOS FISCAL STATUS REPORT

<u>Date</u>	Amount(s)	Issuing Entity, County, Type of Debt, Purpose	Rating(s) Enhancmt	Type of <u>Sale</u>	Role Participant	Maturity Date/ <u>Type</u>	<u>Interest</u>
07-29-2010	\$630,000	Jurupa Community Services District CFD No 5 Riverside CDIAC Number: 2015-2491 Limited tax obligation bond Multiple Capital Improvements, Public Works Eastvale Area Series B Refunding	S:AAA/A- Ins	Neg	(BC) Best Best & Krieger (FA) Fieldman Rolapp (EN) Assured Guaranty Corp (PU) Jurupa PFA (TR) US Bank NA	09-01-32 Serial	TIC: NIC:4.846

LOCAL OBLIGOR INFORMATION

A. FUND BA	LANCES				Authority	B. DELINQUENCY	C. TEETER PLAN
	Principal Amt	Minimum Bond	Capitalized	Bond Reserve	Reserve		
<u>Year</u>	Outstanding	Reserve	<u>Interest</u>	<u>Fund</u>	Fund (%)	Rate(%)	Teeter Plan Participant
11/12	\$615,000	\$0	\$0	\$0	3.12	0	N

Issuing Authority	CDIAC Nbr	Principal Amt
Jurupa Public Financing Authority	2015-2523	\$20,085,000.00

2012 MARKS ROOS FISCAL STATUS REPORT

<u>Date</u>	Amount(s)	Issuing Entity, County, Type of Debt, Purpose	Rating(s) Enhancmt	Type of Sale	Role Participant	Maturity Date/ <u>Type</u>	<u>Interest</u>
07-29-2010	\$715,000	Jurupa Community Services District CFD No 6 Riverside CDIAC Number: 2015-2492 Limited tax obligation bond Multiple Capital Improvements, Public Works Eastvale Area Series B Refunding	S:AAA/A-	Neg	(BC) Best Best & Krieger (FA) Fieldman Rolapp (EN) Assured Guaranty Corp (PU) Jurupa PFA (TR) US Bank NA	09-01-32 Serial	TIC: NIC:4.846

LOCAL OBLIGOR INFORMATION

A. FUND BA	LANCES				Authority	B. DELINQUENCY	C. TEETER PLAN
<u>Year</u> 11/12	Principal Amt Outstanding \$695,000	Minimum Bond Reserve \$0	Capitalized <u>Interest</u> \$0	Bond Reserve Fund \$0	Reserve <u>Fund (%)</u> 3.53	<u>Rate(%)</u> 0.69	<u>Teeter Plan Participant</u> N

Issuing Authority	CDIAC Nbr	Principal Amt
Jurupa Public Financing Authority	2015-2523	\$20,085,000.00

2012 MARKS ROOS FISCAL STATUS REPORT

<u>Date</u>	Amount(s)	Issuing Entity, County, Type of Debt, Purpose	Rating(s) <u>Enhancmt</u>	Type of <u>Sale</u>	Role Participant	Maturity Date/ <u>Type</u>	<u>Interest</u>
07-29-2010	\$1,345,000	Jurupa Community Services District CFD No 10 Riverside CDIAC Number: 2015-2493 Limited tax obligation bond Multiple Capital Improvements, Public Works Eastvale Area Series B Refunding	S:AAA/A-	Neg	(BC) Best Best & Krieger (FA) Fieldman Rolapp (EN) Assured Guaranty Corp (PU) Jurupa PFA (TR) US Bank NA	09-01-33 Serial	TIC: NIC:4.901

LOCAL OBLIGOR INFORMATION

A. FUND BA	ALANCES					B. DELINQUENCY	C. TEETER PLAN	
					Authority	-		
	Principal Amt	Minimum Bond	Capitalized	Bond Reserve	Reserve			
Year	Outstanding	Reserve	Interest	Fund	Fund (%)	Rate(%)	Teeter Plan Participant	
11/12	\$1,310,000	\$0	\$0	\$0	6.65	2.14	N	

Issuing Authority	CDIAC Nbr	Principal Amt
Jurupa Public Financing Authority	2015-2523	\$20,085,000.00

2012 MARKS ROOS FISCAL STATUS REPORT

<u>Date</u>	Amount(s)	Issuing Entity, County, Type of Debt, Purpose	Rating(s) <u>Enhancmt</u>	Type of <u>Sale</u>	Role Participant	Maturity Date/ <u>Type</u>	<u>Interest</u>
07-29-2010	\$2,630,000	Jurupa Community Services District CFD No 14 Riverside CDIAC Number: 2015-2494 Limited tax obligation bond Multiple Capital Improvements, Public Works Eastvale Area Series B Refunding	S:AAA/A- Ins	Neg	(BC) Best Best & Krieger (FA) Fieldman Rolapp (EN) Assured Guaranty Corp (PU) Jurupa PFA (TR) US Bank NA	09-01-37 Serial	TIC: NIC:5.054

LOCAL OBLIGOR INFORMATION

A. FUND BA	ALANCES				Authority	B. DELINQUENCY	C. TEETER PLAN
	Principal Amt	Minimum Bond	Capitalized	Bond Reserve	Reserve		
<u>Year</u>	Outstanding	Reserve	Interest	Fund	Fund (%)	Rate(%)	Teeter Plan Participant
11/12	\$2,580,000	\$0	\$0	\$0	13.1	0.4	N

Issuing Authority	CDIAC Nbr	Principal Amt
Jurupa Public Financing Authority	2015-2523	\$20,085,000.00

2012 MARKS ROOS FISCAL STATUS REPORT

<u>Date</u>	Amount(s)	Issuing Entity, County, Type of Debt, Purpose	Rating(s) <u>Enhancmt</u>	Type of Sale	f <u>Role Participant</u>	Maturity Date/ <u>Type</u>	<u>Interest</u>
07-29-2010	\$4,235,000	Jurupa Community Services District CFD No 24 Riverside CDIAC Number: 2015-2495 Limited tax obligation bond Multiple Capital Improvements, Public Works Eastvale Area Series B Refunding	S:AAA/A- Ins	Neg	(BC) Best Best & Krieger (FA) Fieldman Rolapp (EN) Assured Guaranty Corp (PU) Jurupa PFA (TR) US Bank NA	09-01-40 Serial	TIC: NIC:5.083

LOCAL OBLIGOR INFORMATION

A. FUND BA	LANCES					B. DELINQUENCY	C. TEETER PLAN
					Authority	-	
	Principal Amt	Minimum Bond	Capitalized	Bond Reserve	Reserve		
<u>Year</u>	Outstanding	Reserve	Interest	Fund	Fund (%)	<u>Rate(%)</u>	Teeter Plan Participant
11/12	\$4,190,000	\$0	\$0	\$0	21.28	1.12	N

Issuing Authority	CDIAC Nbr	Principal Amt
Jurupa Public Financing Authority	2015-2523	\$20,085,000.00

2012 MARKS ROOS FISCAL STATUS REPORT

<u>Date</u>	Amount(s)	Issuing Entity, County, Type of Debt, Purpose	Rating(s) Enhancmt	Type of <u>Sale</u>	Role Participant	Maturity Date/ <u>Type</u>	<u>Interest</u>
07-29-2010	\$6,175,000	Jurupa Community Services District CFD No 29 Riverside CDIAC Number: 2015-2496 Limited tax obligation bond Multiple Capital Improvements, Public Works Eastvale Area Series B Refunding	S:AAA/A- Ins	Neg	(BC) Best Best & Krieger (FA) Fieldman Rolapp (EN) Assured Guaranty Corp (PU) Jurupa PFA (TR) US Bank NA	09-01-40 Serial	TIC: NIC:5.105

LOCAL OBLIGOR INFORMATION

A. FUND BA	LANCES				Authority	B. DELINQUENCY	C. TEETER PLAN
	Principal Amt	Minimum Bond	Capitalized	Bond Reserve	Reserve		
<u>Year</u>	Outstanding	Reserve	<u>Interest</u>	Fund	Fund (%)	Rate(%)	Teeter Plan Participant
11/12	\$6,130,000	\$0	\$0	\$0	31.13	0.64	N

Issuing Authority	CDIAC Nbr	Principal Amt
Jurupa Public Financing Authority	2015-2523	\$20,085,000.00

2012 MARKS ROOS FISCAL STATUS REPORT

Trustee

\$2,746

<u>Date</u>	Amount(s)	Issuing Entity, County, Type of Debt, Purpose	Rating(s) <u>Enhancmt</u>	Type of <u>Sale</u>	Role Participant	Maturity Date/ <u>Type</u>	<u>Interest</u>
06-29-2004	\$90,000,000	La Quinta Financing Authority Riverside CDIAC Number: 2004-1272 Revenue bond Redevelopment, Multiple Purposes RDA Areas No 1 & 2 Refunding	S:AAA/A+ M:Aaa Ins	Neg	(BC) Rutan & Tucker LLP (EN) Ambac (TR) US Bank NA (UW) Wedbush Morgan Sec	09-01-34 Comb	TIC: 5.109 NIC:

YEARLY FISCAL STATUS REPORT INFORMATION

A. FUND BALANCES	B. ISSUANCE FEE
------------------	-----------------

<u>Year</u> 11/12	Principal Amt Outstanding \$79,345,000	Minimum Bond <u>Reserve</u> \$5,950,357	Capitalized <u>Interest</u> \$0	Bond Reserve Fund \$5,950,357	<u>Issuance Cost</u> \$0	
C. TEETER	PLAN	D. INVESTMENT C	ONTRACT (Current Year	Only)	E. PROFESSIONAL	SERVICE FEE (Current Year Only)
		Maturity	Commission	Interest		Service
Teeter Plan P	articipant	<u>Date</u>	Amount	<u>Earn</u>	Type of Service	<u>Amount</u>
Y		9/1/2034	\$0	\$0	Audit	\$1,320
					Disclosure	\$1,000

F. LOCAL OBLIGORS

			Purchase or	Loan Amount		Current Year	Delin	quency	
Type	Issuer	Date of Loan	Loan Amount	Outstanding	CDIAC Nbr	Admin Fees	Rate	Reported	Tax Type
Loan	La Quinta Redevelopment Agency	06-30-2004	\$90,000,000.00	\$79,345,000.00		\$0.00	0	06-30-2012	Pledged Tax Revenues
		Total	\$90,000,000,00	\$79.345.000.00					

2012 MARKS ROOS FISCAL STATUS REPORT

<u>Date</u>	Amount(s)	Issuing Entity, County, Type of Debt, Purpose	Rating(s) Enhancmt	Type of Sale	Role Participant	Maturity Date/ <u>Type</u>	<u>Interest</u>
06-12-2011	\$28,850,000	La Quinta Financing Authority Riverside CDIAC Number: 2011-0713 Revenue bond Redevelopment, Multiple Purposes Area No 1 & 2 Series A Federally Taxable	S:A	Neg	(BC) Rutan & Tucker LLP (TR) US Bank NA (UW) Wedbush Securities Inc	09-01-36 Comb	TIC: 7.962 NIC:

YEARLY FISCAL STATUS REPORT INFORMATION

A TUND DAY ANGEG	B. ISSUANCE FEE
A. FUND BALANCES	D. ISSUANCE FEE

<u>Year</u> 11/12	Principal Amt Outstanding \$28,850,000	Minimum Bond Reserve \$2,694,381	Capitalized <u>Interest</u> \$0	Bond Reserve <u>Fund</u> \$2,696,520	<u>Issuance Cost</u> \$0	
C. TEETER P	LAN	D. INVESTMENT CO	ONTRACT (Current Year (Only)	E. PROFESSIONAL SE	ERVICE FEE (Current Year Only)
		Maturity	Commission	Interest		Service
Teeter Plan Pa	rticipant	<u>Date</u>	Amount	<u>Earn</u>	Type of Service	Amount
Y		9/1/2036	\$0	\$0	Audit	\$1,320
					Disclosure	\$750
					Trustee	\$1,500

F. LOCAL OBLIGORS

			Purchase or	Loan Amount		Current Year Delinquency		quency	
Type	Issuer	Date of Loan	Loan Amount	Outstanding	CDIAC Nbr	Admin Fees	Rate	Reported	Tax Type
Loan	La Quinta Redevelopment Agency	06-12-2011	\$28,850,000.00	\$28,850,000.00		\$0.00	0	06-30-2012	Pledged Tax Revenues
		Total	\$28,850,000.00	\$28,850,000.00					

2012 MARKS ROOS FISCAL STATUS REPORT

<u>Date</u>	Amount(s)	Issuing Entity, County, Type of Debt, Purpose	Rating(s) <u>Enhancmt</u>	Type of Sale	f <u>Role Participant</u>	Maturity Date/ <u>Type</u>	<u>Interest</u>
02-16-1996	\$1,750,000	Lake Elsinore Public Finance Authority Riverside CDIAC Number: 1996-0083 Revenue bond Multiple Capital Improvements, Public Works Lake Elsinore CFD No 95-1	NR	Neg	(BC) Jones Hall Hill (FA) Rod Gunn (TR) Union Bank (UW) First CA Cap Mrkts	10-01-26 Comb	TIC: NIC:7.52

YEARLY FISCAL STATUS REPORT INFORMATION

A. FUND BALANCES

B. ISSUANCE FEE

\$0

10/1/2025

C. TEETER PLAN D. INVESTMENT CONTRACT (Current Year Only) E. PROFESSIONAL SERVICE FEE (Current Year Only)

MaturityCommissionInterestServiceDateAmountEarnType of ServiceAmount

\$0

F. LOCAL OBLIGORS

N

Teeter Plan Participant

Purchase or **Current Year** Delinquency Loan Amount Rate Reported **Date of Loan** Loan Amount **Outstanding** CDIAC Nbr Admin Fees Tax Type **Type** Issuer 1996-0173 Purchase Lake Elsinore CFD No 95-1 \$1,600,000.00 \$1,600,000.00 \$0.00 Total

2012 MARKS ROOS FISCAL STATUS REPORT

Data	Amount(s)	Issuing Entity, County, Type of Debt, Purpose	Rating(s) Enhancmt	Type of Sale	Role Participant	Maturity Date/ <u>Type</u>	<u>Interest</u>
<u>Date</u>	Amount(s)	County, Type of Debt, Purpose	Limaneme	Saic	Kole Farticipant	<u>1,4pc</u>	merest
02-14-1996	\$1,600,000	Lake Elsinore CFD No 95-1 Riverside CDIAC Number: 1996-0173 Limited tax obligation bond Multiple Capital Improvements, Public Works City Center Federally Taxable	NR	Neg	(BC) Jones Hall Hill (FA) Rod Gunn (PU) Lake Elsinore PFA (TR) Union Bank	10-01-25 Serial	TIC: NIC:8.354

LOCAL OBLIGOR INFORMATION

A. FUND BALANCES B.	DELINQUENCY	C. TEETER PLAN
----------------------	-------------	----------------

Authority

Reserve **Principal Amt** Capitalized **Bond Reserve Minimum Bond** Outstanding Interest Year Reserve **Fund** Fund (%) Rate(%) **Teeter Plan Participant** 11/12 \$1,500,000 \$0 \$0 \$0 N

D. AUTHORITY

Issuing AuthorityCDIAC NbrPrincipal AmtLake Elsinore Public Finance Authority1996-0083\$1,750,000.00

2012 MARKS ROOS FISCAL STATUS REPORT

Consultant \$3,764

<u>Date</u>	Amount(s)	Issuing Entity, County, Type of Debt, Purpose	Rating(s) Enhancmt	Type of	f <u>Role Participant</u>	Maturity Date/ <u>Type</u>	<u>Interest</u>
01-26-1999	\$4,035,000	Lake Elsinore Public Finance Authority Riverside CDIAC Number: 1998-2166 Revenue bond Wastewater Collection, Treatment NW Sewer AD No 86-1 Series G	NR	Neg	(BC) Fulbright & Jaworski (FA) Rod Gunn (TR) Union Bank of CA (UW) OConnor & Co Sec	09-02-15 Comb	TIC: NIC:5.723

YEARLY FISCAL STATUS REPORT INFORMATION

A. FUND BALANCES	B. ISSUANCE FEE

	Principal Amt	Minimum Bond	Capitalized	Bond Reserve		
<u>Year</u>	Outstanding	Reserve	<u>Interest</u>	<u>Fund</u>	Issuance Cost	
11/12	\$1,185,000	\$341,250	\$0	\$341,250	\$0	
C. TEET	ER PLAN	D. INVESTMENT	CONTRACT (Current	Year Only)	E. PROFESSIONAL S	ERVICE FEE (Current Year Only)
		Maturity	Commission	Interest		Service
Teeter Pla	an Participant	<u>Date</u>	<u>Amount</u>	<u>Earn</u>	Type of Service	<u>Amount</u>
N		9/2/2015	NR	NR	City Government	\$8,500
					Trustee	\$7,000
					County Government	\$225

F. LOCAL OBLIGORS

			Purchase or	Loan Amount		Current Year	Delin	quency	
<u>Type</u>	<u>Issuer</u>	Date of Loan	Loan Amount	Outstanding	CDIAC Nbr	Admin Fees	Rate	Reported	Tax Type
Purchase	Lake Elsinore		\$3,390,514.00		1998-2167	\$0.00			
		Total	\$3,390,514.00	\$0.00					

2012 MARKS ROOS FISCAL STATUS REPORT

<u>Date</u>	Amount(s)	Issuing Entity, <u>County, Type of Debt, Purpose</u>	Rating(s) Enhanemt	Type o <u>Sale</u>	f <u>Role Participant</u>	Maturity Date/ <u>Type</u>	<u>Interest</u>
01-26-1999	\$3,390,514	Lake Elsinore Riverside CDIAC Number: 1998-2167 Special assessment bond Wastewater Collection, Treatment NW Sewer AD No 86-1 Refunding	NR	Neg	(BC) Fulbright & Jaworski (FA) Rod Gunn (PU) Lake Elsinore PFA (TR) Union Bank of CA	09-02-15 Comb	TIC: NIC:5.723

LOCAL OBLIGOR INFORMATION

A. FUND BAL	ANCES					B. DELINOUENCY	C. TEETER PLAN	
					Authority			
	Principal Amt	Minimum Rond	Canitalized	Rond Recerve	Reserve			

	r filicipai Ailit	Millilliulii Dolla	Capitanzeu	Dona Reserve	reser ve		
<u>Year</u>	Outstanding	Reserve	<u>Interest</u>	Fund	Fund (%)	Rate(%)	Teeter Plan Participant
11/12	\$1,283,058	\$0	\$0	\$0		23.12	N

Issuing Authority	CDIAC Nbr	Principal Amt
Lake Elsinore Public Finance Authority	1998-2166	\$4,035,000.00

2012 MARKS ROOS FISCAL STATUS REPORT

		Issuing Entity,	Rating(s)	Type of		Maturity Date/	
<u>Date</u>	Amount(s)	County, Type of Debt, Purpose	Enhancmt	Sale	Role Participant	Type	<u>Interest</u>
02-05-2003	\$31,570,000	Lake Elsinore Public Finance Authority Riverside CDIAC Number: 2002-2102 Revenue bond Multiple Capital Improvements, Public Works CFD No 98-1 Series H Refunding	NR	Neg	(BC) Fulbright & Jaworski (FA) Rod Gunn (TR) Union Bank of CA (UW) O'Connor SWS Securities	10-01-33 Comb	TIC: NIC:6.39

YEARLY FISCAL STATUS REPORT INFORMATION

A. FUND BALANCES

B. ISSUANCE FEE

			Maturity	Commission	Interest	Service
C. TEETER PLAN		LAN	D. INVESTMENT CO	NTRACT (Current Year C	Only)	E. PROFESSIONAL SERVICE FEE (Current Year Only)
	11/12	\$26,440,000	\$2,636,508	\$0	\$2,636,785	\$0
	<u>Year</u>	Outstanding	Reserve	Interest	Fund	<u>Issuance Cost</u>
		Principal Amt	Minimum Bond	Capitalized	Bond Reserve	

 Teeter Plan Participant
 Date
 Amount
 Earn
 Type of Service
 Amount

 N
 9/1/2020
 \$0
 \$0

F. LOCAL OBLIGORS

			Purchase or	Loan Amount		Current Year	Delin	quency	
Type	<u>Issuer</u>	Date of Loan	Loan Amount	Outstanding	CDIAC Nbr	Admin Fees	Rate	Reported	Tax Type
Purchase	Lake Elsinore		\$1,780,000.00		1990-1110				
Purchase	Lake Elsinore CFD No 88-3		\$24,550,000.00		1997-1317				
Purchase	Lake Elsinore CFD No 88-3		\$4,255,000.00		1997-1318				
Purchase	Lake Elsinore CFD No 98-1		\$17,660,000.00		2002-2103				
		Total	\$48,245,000.00	\$0.00					

MISCELLANEOUS

The following have previously refunded:

1997-1317 on 1-10-2008 by issue 2008-0079 08/09 FY

1997-1318 on 1-10-2008 by issue 2008-0079 08/09 FY

Leaving 2 Local Obligor's and the Authority report outstanding.

2012 MARKS ROOS FISCAL STATUS REPORT

<u>Date</u>	Amount(s)	Issuing Entity, County, Type of Debt, Purpose	Rating(s) <u>Enhancmt</u>	Type of Sale	f <u>Role Participant</u>	Maturity Date/ <u>Type</u>	Interest
11-16-1990	\$1,780,000	Lake Elsinore Riverside CDIAC Number: 1990-1110 Special assessment bond Street Construction and Improvements AD No 90-1A	NR	Neg	(BC) Brown Harper Burns (PU) Lake Elsinore PFA	Serial	TIC: NIC:

LOCAL OBLIGOR INFORMATION

A. FUND BALANCES		B. DELINQUENCY	C. TEETER PLAN
	Authority	•	

Capitalized Reserve **Bond Reserve Principal Amt** Minimum Bond <u>Year</u> 11/12 Outstanding Interest \$0 **Fund** \$0 Rate(%) **Teeter Plan Participant** Reserve Fund (%) \$795,000 N 15.95

D. AUTHORITY

Issuing AuthorityCDIAC NbrPrincipal AmtLake Elsinore Public Finance Authority2002-2102\$31,570,000.00

2012 MARKS ROOS FISCAL STATUS REPORT

<u>Date</u>	Amount(s)	Issuing Entity, County, Type of Debt, Purpose	Rating(s) <u>Enhancmt</u>	Type of	f <u>Role Participant</u>	Maturity Date/ <u>Type</u>	<u>Interest</u>
02-05-2003	\$17,660,000	Lake Elsinore CFD No 98-1 Riverside CDIAC Number: 2002-2103 Limited tax obligation bond Multiple Capital Improvements, Public Works Summerhill	NR	Neg	(BC) Fulbright & Jaworski (FA) Rod Gunn (PU) Lake Elsinore PFA (TR) Union Bank of CA	09-01-33 Serial	TIC: NIC:6.345

LOCAL OBLIGOR INFORMATION

A. FUND BALANCES		B. DELINQUENCY	C. TEETER PLAN
	Authority		

	Principal Amt	Minimum Bond	Capitalized	Bond Reserve	Reserve		
<u>Year</u>	Outstanding	Reserve	<u>Interest</u>	Fund	Fund (%)	Rate(%)	Teeter Plan Participant
11/12	\$17,440,000	\$0	\$0	\$0		1.7	N

Issuing Authority	CDIAC Nbr	Principal Amt
Lake Elsinore Public Finance Authority	2002-2102	\$31,570,000.00

2012 MARKS ROOS FISCAL STATUS REPORT

<u>Date</u>	Amount(s)	Issuing Entity, <u>County, Type of Debt, Purpose</u>	Rating(s) Enhancmt	Type of <u>Sale</u>	f <u>Role Participant</u>	Date/ Type	<u>Interest</u>
03-18-2008	\$3,265,000	Lake Elsinore Public Finance Authority Riverside CDIAC Number: 2007-1509 Revenue bond Multiple Capital Improvements, Public Works CFD No 2005-5 (Villages at Wasson Canyon)	NR	Neg	(BC) Fulbright & Jaworski (FA) Rod Gunn (TR) Union Bank of CA (UW) Southwest Securities	09-01-38 Comb	TIC: 6.991 NIC:

YEARLY FISCAL STATUS REPORT INFORMATION

A. FUND BALANCES

B. ISSUANCE FEE

Bond Reserve Principal Amt Minimum Bond Capitalized **Year** Outstanding Reserve Interest **Fund Issuance Cost** 11/12 \$3,265,000 \$308,844 \$0 \$308,896 \$184,735

NR

C. TEETER PLAN D. INVESTMENT CONTRACT (Current Year Only) E. PROFESSIONAL SERVICE FEE (Current Year Only)

MaturityCommissionInterestService<u>Date</u><u>Amount</u><u>Earn</u><u>Type of Service</u><u>Amount</u>

NR

N

F. LOCAL OBLIGORS

Teeter Plan Participant

			Purchase or	Loan Amount		Current Year	Delin	iquency	
Type	<u>Issuer</u>	Date of Loan	Loan Amount	Outstanding	CDIAC Nbr	Admin Fees	Rate	Reported	Tax Type
Purchase	Lake Elsinore CFD No 2005-5		\$3,265,000.00		2008-0275				
		Total	\$3,265,000.00	\$0.00					

2012 MARKS ROOS FISCAL STATUS REPORT

<u>Date</u>	Amount(s)	Issuing Entity, <u>County, Type of Debt, Purpose</u>	Rating(s) Enhancmt	Type of	f <u>Role Participant</u>	Maturity Date/ <u>Type</u>	<u>Interest</u>
03-18-2008	\$3,265,000	Lake Elsinore CFD No 2005-5 Riverside CDIAC Number: 2008-0275 Limited tax obligation bond Multiple Capital Improvements, Public Works Villages at Wasson Canyon	NR	Neg	(BC) Fulbright & Jaworski (FA) Rod Gunn (PU) Lake Elsinore PFA (TR) Union Bank of CA	09-01-38 Serial	TIC: 6.991 NIC:

LOCAL OBLIGOR INFORMATION

A. FUND BALANCES		B. DELINQUENCY	C. TEETER PLAN
	Authority		

	Principal Amt	Minimum Bond	Capitalized	Bond Reserve	Reserve		
<u>Year</u>	Outstanding	Reserve	<u>Interest</u>	Fund	Fund (%)	Rate(%)	Teeter Plan Participant
11/12	\$3,265,000	\$0	\$0	\$0		1.68	N

D. AUTHORITY

Issuing AuthorityCDIAC NbrPrincipal AmtLake Elsinore Public Finance Authority2007-1509\$3,265,000.00

2012 MARKS ROOS FISCAL STATUS REPORT

<u>Date</u>	Amount(s)	Issuing Entity, <u>County, Type of Debt, Purpose</u>	Rating(s) Enhancmt	Type of <u>Sale</u>	f <u>Role Participant</u>	Maturity Date/ <u>Type</u>	<u>Interest</u>
01-10-2008	\$22,295,000	Lake Elsinore Public Finance Authority Riverside CDIAC Number: 2007-1644 Revenue bond Multiple Capital Improvements, Public Works CFD No 88-3 Refunding	S:AAA/BBB+ M:Aaa Ins	Neg	(BC) Fulbright & Jaworski (FA) Rod Gunn (EN) Ambac (TR) Union Bank of CA (UW) Southwest Securities	09-01-20 Serial	TIC: NIC: 3.833

YEARLY FISCAL STATUS REPORT INFORMATION

A. FUND BALANCES	B. ISSUANCE FEE
------------------	-----------------

<u>Year</u> 11/12	Principal Amt Outstanding \$17,430,000	Minimum Bond Reserve \$2,229,500	Capitalized <u>Interest</u> \$0	Bond Reserve Fund \$2,229,690	<u>Issuance Cost</u> \$0			
C. TEETER PLAN		D. INVESTMENT	D. INVESTMENT CONTRACT (Current Year Only)			E. PROFESSIONAL SERVICE FEE (Current Year Only)		
		Maturity	Commission	Interest		Service		
Teeter Plan	<u>Participant</u>	<u>Date</u>	Amount	<u>Earn</u>	Type of Service	<u>Amount</u>		
N		9/1/2020	\$0	\$ 0				

F. LOCAL OBLIGORS

			Purchase or	Loan Amount		Current Year	Delir	quency	
Type	Issuer	Date of Loan	Loan Amount	Outstanding	CDIAC Nbr	Admin Fees	Rate	Reported	Tax Type
Purchase	Lake Elsinore CFD No 88-3		\$24,670,000.00		2008-0079				
		Total	\$24,670,000.00	\$0.00					

2012 MARKS ROOS FISCAL STATUS REPORT

<u>Date</u>	Amount(s)	Issuing Entity, County, Type of Debt, Purpose	Rating(s) <u>Enhancmt</u>	Type o Sale	f <u>Role Participant</u>	Maturity Date/ <u>Type</u>	<u>Interest</u>
01-10-2008	\$24,670,000	Lake Elsinore CFD No 88-3 Riverside CDIAC Number: 2008-0079 Limited tax obligation bond Multiple Capital Improvements, Public Works West Lake Elsinore	NR	Neg	(BC) Fulbright & Jaworski (FA) Rod Gunn (PU) Lake Elsinore PFA (TR) Union Bank of CA	09-01-20 Serial	TIC: NIC:3.995

LOCAL OBLIGOR INFORMATION

A. FUND BALANCES		B. DELINQUENCY	C. TEETER PLAN
	Authority	•	

	Principal Amt	Minimum Bond	Capitalized	Bond Reserve	Reserve		
<u>Year</u>	Outstanding	Reserve	Interest	Fund	Fund (%)	Rate(%)	Teeter Plan Participant
11/12	\$18,600,000	\$0	\$0	\$0		2.03	N

D. AUTHORITY

Issuing AuthorityCDIAC NbrPrincipal AmtLake Elsinore Public Finance Authority2007-1644\$22,295,000.00

2012 MARKS ROOS FISCAL STATUS REPORT

<u>Date</u>	Amount(s)	Issuing Entity, County, Type of Debt, Purpose	Rating(s) <u>Enhancmt</u>	Type of Sale	f <u>Role Participant</u>	Maturity Date/ <u>Type</u>	<u>Interest</u>
11-04-2010	\$7,430,000	Lake Elsinore Public Finance Authority Riverside CDIAC Number: 2010-1298 Revenue bond Multiple Capital Improvements, Public Works CFD No 2003-2 Canyon Hills IA C Series A	NR	Neg	(BC) Fulbright & Jaworski (FA) Rod Gunn (TR) Union Bank NA (UW) OConnor & Co Sec	09-01-40 Comb	TIC: NIC:6.15

YEARLY FISCAL STATUS REPORT INFORMATION

A. FUND BALANCES

B. ISSUANCE FEE

Minimum Bond Principal Amt Capitalized **Bond Reserve** Year Outstanding Reserve Interest **Fund Issuance Cost** 11/12 \$7,430,000 \$743,000 \$0 \$1,472,165 \$111,075

C. TEETER PLAN D. INVESTMENT CONTRACT (Current Year Only) E. PROFESSIONAL SERVICE FEE (Current Year Only)

Maturity Commission Interest Service
Date Amount Earn Type of Service Amount

<u>Teeter Plan Participant</u> N
 Date
 Amount
 Earn

 9/1/2040
 \$0
 \$0

F. LOCAL OBLIGORS

Purchase or **Current Year** Delinquency Loan Amount **Date of Loan** Loan Amount **Outstanding** CDIAC Nbr Admin Fees Rate Reported Tax Type **Type** Issuer Purchase Lake Elsinore CFD No 2003-2 \$7,430,000.00 2010-1297 \$7,430,000.00 \$0.00 Total

2012 MARKS ROOS FISCAL STATUS REPORT

<u>Date</u>	Amount(s)	Issuing Entity, County, Type of Debt, Purpose	Rating(s) Enhancmt	Type of	f Role Participant	Maturity Date/ <u>Type</u>	<u>Interest</u>
200	11110 u110(b)	<u> </u>			=====================================		
11-15-2011	\$1,405,000	Lake Elsinore Public Finance Authority Riverside CDIAC Number: 2011-1344 Revenue bond Multiple Capital Improvements, Public Works CFD No 95-1 Series B Refunding	NR	Neg	(BC) Fulbright & Jaworski (FA) Rod Gunn (TR) Union Bank NA (UW) OConnor & Co Sec	10-01-26 Comb	TIC: 5.282 NIC:

YEARLY FISCAL STATUS REPORT INFORMATION

A. FUND BALANCES B. IS	ISSUANCE FEE
-------------------------	--------------

11/12 C. TEET	\$1,150,000	\$139,113	\$0 CONTRACT (Current	\$139,113	\$134,791 E. PROFESSIONAL SERVICE FEE (Current Year Only)
<u>Year</u>	Principal Amt <u>Outstanding</u>	Minimum Bond <u>Reserve</u>	Capitalized <u>Interest</u>	Bond Reserve <u>Fund</u>	Issuance Cost

MaturityCommissionInterestServiceTeeter Plan ParticipantDateAmountEarnType of ServiceAmount

N \$0 \$0

F. LOCAL OBLIGORS

			Purchase or	Loan Amount		Current Year	Delir	quency	
Type	Issuer	Date of Loan	Loan Amount	Outstanding	CDIAC Nbr	Admin Fees	Rate	Reported	Tax Type
Purchase	Lake Elsinore CFD No 95-1		\$1,375,000.00		2011-1350				
		Total	\$1,375,000.00	\$0.00					

2012 MARKS ROOS FISCAL STATUS REPORT

<u>Date</u>	Amount(s)	Issuing Entity, <u>County, Type of Debt, Purpose</u>	Rating(s) <u>Enhancmt</u>	Type of <u>Sale</u>	f <u>Role Participant</u>	Maturity Date/ <u>Type</u>	<u>Interest</u>
11-15-2011	\$1,375,000	Lake Elsinore CFD No 95-1 Riverside CDIAC Number: 2011-1350 Limited tax obligation bond Multiple Capital Improvements, Public Works City Center Refunding	NR	Neg	(BC) Fulbright & Jaworski (FA) Rod Gunn (PU) Lake Elsinore PFA (TR) Union Bank NA	10-01-25 Serial	TIC: 4.987 NIC:

LOCAL OBLIGOR INFORMATION

A. FUND B	ALANCES					B. DELINQUENCY	C. TEETER PLAN
					Authority		
	Principal Amt	Minimum Bond	Capitalized	Bond Reserve	Reserve		
Year	Outstanding	Reserve	<u>Interest</u>	Fund	Fund (%)	Rate(%)	Teeter Plan Participant
11/12	\$1,150,000	\$0	\$0	\$0		0	N

<u>Issuing Authority</u>	CDIAC Nbr	Principal Amt
Lake Elsinore Public Finance Authority	2011-1344	\$1,405,000,00

2012 MARKS ROOS FISCAL STATUS REPORT

<u>Date</u>	Amount(s)	Issuing Entity, County, Type of Debt, Purpose	Rating(s) Enhancmt	Type of	f <u>Role Participant</u>	Maturity Date/ <u>Type</u>	<u>Interest</u>
04-09-1997	\$6,930,000	Lake Elsinore School Financing Authority Riverside CDIAC Number: 1997-0208 Revenue bond K-12 School Facility	S:BBB	Neg	(BC) Bowie Arneson Kadi (TR) US Trust Co of CA (UW) George K Baum	09-01-19 Comb	TIC: NIC:6.166
		Refunding					

YEARLY FISCAL STATUS REPORT INFORMATION

A. FUND BALANCES	B. ISSUANCE FEE

	Principal Amt	Minimum Bond	Capitalized	Bond Reserve				
Year	Outstanding	Reserve	Interest	<u>Fund</u>	Issuance Cost			
11/12	\$3,235,000	\$612,781	\$0	\$643,892	\$0			
C. TEETER PLAN		D. INVESTMENT (CONTRACT (Current '	Year Only)	E. PROFESSIONAL SERVICE FEE (Current Year Only)			
		Maturity	Commission	Interest		Service		
Teeter Plan Pa	rticipant	Date	Amount	<u>Earn</u>	Type of Service	<u>Amount</u>		
N		9/1/2019	\$0	\$161,201				

F. LOCAL OBLIGORS

			Purchase or	Loan Amount		Current Year	ent Year Delinquency		
Type	<u>Issuer</u>	Date of Loan	Loan Amount	Outstanding	CDIAC Nbr	Admin Fees	Rate	Reported	Tax Type
Purchas	e Lake Elsinore Unified School District		\$1,930,000.00		1997-0209	\$0.00			
Purchas	e Lake Elsinore Unified School District CFD		\$2,390,000.00		1997-0210				
Purchas	e Lake Elsinore Unified School District CFD		\$2,610,000.00		1997-0211				
		Total	\$6,930,000.00	\$0.00					

2012 MARKS ROOS FISCAL STATUS REPORT

<u>Date</u>	Amount(s)	Issuing Entity, County, Type of Debt, Purpose	Rating(s) Enhancmt	Type of Sale	Role Participant	Maturity Date/ <u>Type</u>	<u>Interest</u>
04-09-1997	\$1,930,000	Lake Elsinore Unified School District Riverside CDIAC Number: 1997-0209 Certificates of participation/leases K-12 School Facility Federally Taxable Refunding	S:BBB	Neg	(BC) Bowie Arneson Kadi (TR) US Trust Co of CA (UW) Lake Elsinore Sch FA	09-01-19 Comb	TIC: NIC:6.129

LOCAL OBLIGOR INFORMATION

A. FUND BALANCES						B. DELINQUENCY	C. TEETER PLAN
	Principal Amt	Minimum Bond	Capitalized	Bond Reserve	Authority Reserve		
<u>Year</u>	Outstanding	Reserve	<u>Interest</u>	Fund	Fund (%)	Rate(%)	Teeter Plan Participant
11/12	\$950,000	\$159,506	\$0	\$0	26.59	0	N

D. AUTHORITY

Issuing AuthorityCDIAC NbrPrincipal AmtLake Elsinore School Financing Authority1997-0208\$6,930,000.00

2012 MARKS ROOS FISCAL STATUS REPORT

<u>Date</u>	Amount(s)	Issuing Entity, County, Type of Debt, Purpose	Rating(s) Enhancmt	Type of <u>Sale</u>	Role Participant	Maturity Date/ <u>Type</u>	<u>Interest</u>
04-09-1997	\$2,390,000	Lake Elsinore Unified School District CFD No 89-1 Riverside CDIAC Number: 1997-0210 Limited tax obligation bond K-12 School Facility Federally Taxable Refunding	S:BBB	Neg	(BC) Bowie Arneson Kadi (PU) Lake Elsinore Sch FA (TR) US Trust Co of CA	09-01-19 Comb	TIC: NIC:6.132

LOCAL OBLIGOR INFORMATION

A. FUND BALANCES					Authority	B. DELINQUENCY	C. TEETER PLAN		
<u>Year</u> 11/12	Principal Amt Outstanding \$1,180,000	Minimum Bond Reserve \$192,275	Capitalized <u>Interest</u> \$0	Bond Reserve <u>Fund</u> \$199,975	Reserve Fund (%)	Rate(%) 2.76	<u>Teeter Plan Participant</u> N		

Issuing Authority	CDIAC Nbr	Principal Amt
Lake Elsinore School Financing Authority	1997-0208	\$6,930,000.00

2012 MARKS ROOS FISCAL STATUS REPORT

<u>Date</u>	Amount(s)	Issuing Entity, County, Type of Debt, Purpose	Rating(s) Enhancmt	Type of Sale	Role Participant	Maturity Date/ <u>Type</u>	<u>Interest</u>
04-09-1997	\$2,610,000	Lake Elsinore Unified School District CFD No 90-1 Riverside CDIAC Number: 1997-0211 Limited tax obligation bond K-12 School Facility Federally Taxable Refunding	S:BBB	Neg	(BC) Bowie Arneson Kadi (PU) Lake Elsinore Sch FA (TR) US Trust Co of CA	09-01-16 Comb	TIC: NIC:6.104

LOCAL OBLIGOR INFORMATION

A. FUND BALANCES					A 0 4	B. DELINQUENCY	C. TEETER PLAN		
	Principal Amt	Minimum Bond	Capitalized	Bond Reserve	Authority Reserve				
<u>Year</u>	Outstanding	Reserve	Interest	Fund	Fund (%)	Rate(%)	Teeter Plan Participant		
11/12	\$1,105,000	\$261,000	\$0	\$0	<u> </u>	1.49	N		

Issuing Authority	CDIAC Nbr	Principal Amt
Lake Elsinore School Financing Authority	1997-0208	\$6,930,000.00

2012 MARKS ROOS FISCAL STATUS REPORT

Issuance Cost

<u>Date</u>	Amount(s)	Issuing Entity, <u>County, Type of Debt, Purpose</u>	Rating(s) Enhancmt	Type of Sale	f <u>Role Participant</u>	Maturity Date/ <u>Type</u>	<u>Interest</u>
12-03-1998	\$31,180,000	Lake Elsinore School Financing Authority Riverside CDIAC Number: 1997-1477 Revenue bond K-12 School Facility Horsethief Canyon	NR	Neg	(BC) Bowie Arneson Wiles (TR) State Street Bank Corp (UW) Stone & Youngberg	09-01-16 Comb	TIC: NIC:5.407

YEARLY FISCAL STATUS REPORT INFORMATION

B. ISSUANCE FEE A. FUND BALANCES

\$0

Minimum Bond Principal Amt Capitalized **Bond Reserve Year** Outstanding Reserve **Interest Fund** 11/12 \$10,365,000 \$2,946,680 \$0 \$3,209,204

9/1/2016

D. INVESTMENT CONTRACT (Current Year Only) C. TEETER PLAN E. PROFESSIONAL SERVICE FEE (Current Year Only)

> Service Maturity Commission Interest Type of Service **Amount Date** Earn **Amount** \$182,441

F. LOCAL OBLIGORS

N

Teeter Plan Participant

Purchase or **Current Year** Delinquency Loan Amount Rate Reported **Date of Loan** Loan Amount **Outstanding** CDIAC Nbr Admin Fees Tax Type **Type** Issuer Purchase Lake Elsinore Unified School District CFD \$29,640,000.00 1997-1478 \$29,640,000.00 \$0.00 Total

2012 MARKS ROOS FISCAL STATUS REPORT

<u>Date</u>	Amount(s)	Issuing Entity, County, Type of Debt, Purpose	Rating(s) <u>Enhancmt</u>	Type of Sale	f Role Participant	Maturity Date/ <u>Type</u>	<u>Interest</u>
Date	Amount(s)	County, Type of Debt, I til pose	Dimarcine	Sure	Kok Tarticipant	1,100	<u> Interest</u>
12-03-1998	\$29,640,000	Lake Elsinore Unified School District CFD No 88-1 Riverside CDIAC Number: 1997-1478 Limited tax obligation bond K-12 School Facility Horsethief Canyon Federally Taxable Refunding	NR	Neg	(BC) Bowie Arneson Wiles (PU) Lake Elsinore Sch FA (TR) State Street Bank Corp	09-01-16 Term	TIC: 6.1 NIC:

LOCAL OBLIGOR INFORMATION

A. FUND BAI	LANCES				Authority	B. DELINQUENCY	C. TEETER PLAN
	Principal Amt	Minimum Bond	Capitalized	Bond Reserve	Reserve		
<u>Year</u>	Outstanding	Reserve	Interest	Fund	Fund (%)	Rate(%)	Teeter Plan Participant
11/12	\$10,290,000	\$0	\$0	\$0		1.79	N

<u>Issuing Authority</u>	CDIAC Nbr	Principal Amt
Lake Elsinore School Financing Authority	1997-1477	\$31,180,000.00



2012 MARKS ROOS FISCAL STATUS REPORT

<u>Date</u>	Amount(s)	Issuing Entity, <u>County, Type of Debt, Purpose</u>	Rating(s) Enhancmt	Type of <u>Sale</u>	Role Participant	Maturity Date/ <u>Type</u>	<u>Interest</u>
02-08-2007	\$39,995,000	Lake Elsinore School Financing Authority Riverside CDIAC Number: 2007-0016 Revenue bond K-12 School Facility CFD Nos 99-1, 2000-1, 2001-1, 2001-2, 2001-3, 2002-1 & 2003-1 IA A & B	S:AAA M:Aaa Ins	Neg	(BC) Jones Hall (FA) Dolinka Group LLC (EN) FSA (TR) Zions First Natl Bank (UW) Stone & Youngberg	10-01-37 Comb	TIC: 4.562 NIC:

YEARLY FISCAL STATUS REPORT INFORMATION

A. FUND BALANCES

B. ISSUANCE FEE

 Year
 Outstanding
 Reserve
 Interest
 Fund
 Issuance Cost

 11/12
 \$36,295,000
 \$1,999,750
 \$0
 \$1,999,828
 \$0

\$0

C. TEETER PLAN D. INVESTMENT CONTRACT (Current Year Only) E. PROFESSIONAL SERVICE FEE (Current Year Only)

MaturityCommissionInterestService<u>Date</u><u>Amount</u><u>Earn</u><u>Type of Service</u><u>Amount</u>

\$0

N

F. LOCAL OBLIGORS

Teeter Plan Participant

			Purchase or	Loan Amount		Current Year		quency	
Type	<u>Issuer</u>	Date of Loan	Loan Amount	Outstanding	CDIAC Nbr	Admin Fees	Rate	Reported	Tax Type
Purchase	Lake Elsinore Unified School District CFD		\$5,149,000.00		2007-0113	\$0.00			
Purchase	Lake Elsinore Unified School District CFD		\$3,847,939.00		2007-0114	\$0.00			
Purchase	Lake Elsinore Unified School District CFD		\$9,390,445.00		2007-0115	\$0.00			
Purchase	Lake Elsinore Unified School District CFD		\$3,750,463.00		2007-0116	\$0.00			
Purchase	Lake Elsinore Unified School District CFD		\$2,567,618.00		2007-0117	\$0.00			
Purchase	Lake Elsinore Unified School District CFD		\$4,608,000.00		2007-0118	\$0.00			
Purchase	Lake Elsinore Unified School District CFD		\$4,602,113.00		2007-0119				
Purchase	Lake Elsinore Unified School District CFD		\$1,726,264.00		2007-0120	\$0.00			
		Total	\$35,641,842.00	\$0.00					

2012 MARKS ROOS FISCAL STATUS REPORT

<u>Date</u>	Amount(s)	Issuing Entity, County, Type of Debt, Purpose	Rating(s) <u>Enhancmt</u>	Type of Sale	f <u>Role Participant</u>	Maturity Date/ <u>Type</u>	Interest
02-08-2007	\$5,149,000	Lake Elsinore Unified School District CFD No 99-1 Riverside CDIAC Number: 2007-0113 Limited tax obligation bond K-12 School Facility	NR	Neg	(BC) Jones Hall (PU) Lake Elsinore Sch FA (TR) Zions First Natl Bank	09-01-33 Term	TIC: 5.5 NIC:
		Refunding					

LOCAL OBLIGOR INFORMATION

A. FUND	BALANCES					B. DELINOUENCY	C. TEETER PLAN
1101 0112	2112111 (025				Authority	DV DEBINQUE INCT	ov ibbibli i bili (
	Principal Amt	Minimum Bond	Capitalized	Bond Reserve	Reserve		
Year	Outstanding	Reserve	Interest	Fund	Fund (%)	Rate(%)	Teeter Plan Participant

11/12 \$4,804,000 \$0 \$0 \$0 14.45 1.65

D. AUTHORITY

2012 MARKS ROOS FISCAL STATUS REPORT

1.75

<u>Date</u>	Amount(s)	Issuing Entity, County, Type of Debt, Purpose	Rating(s) Enhancmt	Type of <u>Sale</u>	Role Participant	Maturity Date/ <u>Type</u>	<u>Interest</u>
02-08-2007	\$3,847,939	Lake Elsinore Unified School District CFD No 2000-1 Riverside CDIAC Number: 2007-0114 Limited tax obligation bond K-12 School Facility Refunding	NR	Neg	(BC) Jones Hall (PU) Lake Elsinore Sch FA (TR) Zions First Natl Bank	09-01-37 Comb	TIC: 5.5 NIC:

LOCAL OBLIGOR INFORMATION

A. FUND BA	LANCES					B. DELINOUENCY	C. TEETER PLAN
					Authority		
	Principal Amt	Minimum Bond	Capitalized	Bond Reserve	Reserve		
<u>Year</u>	Outstanding	Reserve	Interest	Fund	Fund (%)	<u>Rate(%)</u>	Teeter Plan Participant
11/12	\$3,455,939	\$0	\$0	\$905	10.8	1.75	N

Issuing Authority	CDIAC Nbr	Principal Amt
Lake Elsinore School Financing Authority	2007-0016	\$39,995,000.00

2012 MARKS ROOS FISCAL STATUS REPORT

<u>Date</u>	Amount(s)	Issuing Entity, County, Type of Debt, Purpose	Rating(s) <u>Enhanemt</u>	Type of <u>Sale</u>	f <u>Role Participant</u>	Maturity Date/ <u>Type</u>	<u>Interest</u>
02-08-2007	\$9,390,445	Lake Elsinore Unified School District CFD No 2001-01 Riverside CDIAC Number: 2007-0115 Limited tax obligation bond K-12 School Facility	NR	Neg	(BC) Jones Hall (PU) Lake Elsinore Sch FA (TR) Zions First Natl Bank	09-01-36 Comb	TIC: 5.5 NIC:
		Refunding					

LOCAL OBLIGOR INFORMATION

A. FUND BALANCES		B. DELINQUENCY	C. TEETER PLAN
	Authority		

Reserve Principal Amt **Minimum Bond** Capitalized **Bond Reserve** Interest \$0 **Year** Outstanding Reserve **Fund** Fund (%) Rate(%) **Teeter Plan Participant** 11/12 \$8,419,445 N 1.33

D. AUTHORITY

2012 MARKS ROOS FISCAL STATUS REPORT

<u>Date</u>	Amount(s)	Issuing Entity, County, Type of Debt, Purpose	Rating(s) Enhancmt	Type of <u>Sale</u>	Role Participant	Maturity Date/ <u>Type</u>	<u>Interest</u>
02-08-2007	\$3,750,463	Lake Elsinore Unified School District CFD No 2001-2 Riverside CDIAC Number: 2007-0116 Limited tax obligation bond K-12 School Facility	NR	Neg	(BC) Jones Hall (PU) Lake Elsinore Sch FA (TR) Zions First Natl Bank	09-01-37 Comb	TIC: 5.5 NIC:
		Refunding					

LOCAL OBLIGOR INFORMATION

A. FUND BALANCES		B. DELINQUENCY	C. TEETER PLAN
	Authority	•	

Reserve Principal Amt **Minimum Bond** Capitalized **Bond Reserve** Interest \$2 **Year** Outstanding Reserve **Fund** Fund (%) Rate(%) **Teeter Plan Participant** 11/12 \$3,604,463 N 1.9

D. AUTHORITY

2012 MARKS ROOS FISCAL STATUS REPORT

<u>Date</u>	Amount(s)	Issuing Entity, County, Type of Debt, Purpose	Rating(s) <u>Enhancmt</u>	Type o Sale	f <u>Role Participant</u>	Maturity Date/ <u>Type</u>	Interest
02-08-2007	\$2,567,618	Lake Elsinore Unified School District CFD No 2001-3 Riverside CDIAC Number: 2007-0117 Limited tax obligation bond K-12 School Facility Refunding	NR	Neg	(BC) Jones Hall (PU) Lake Elsinore Sch FA (TR) Zions First Natl Bank	09-01-34 Comb	TIC: 5.5 NIC:

LOCAL OBLIGOR INFORMATION

A. FUND BALANCES		B. DELINQUENCY	C. TEETER PLAN
	Authority		

Reserve Principal Amt **Minimum Bond** Capitalized **Bond Reserve** <u>Year</u> 11/12 Interest \$0 Outstanding Reserve **Fund** Fund (%) Rate(%) **Teeter Plan Participant** \$2,425,618 N 2.52

D. AUTHORITY

2012 MARKS ROOS FISCAL STATUS REPORT

<u>Date</u>	Amount(s)	Issuing Entity, County, Type of Debt, Purpose	Rating(s) <u>Enhancmt</u>	Type of <u>Sale</u>	f <u>Role Participant</u>	Maturity Date/ <u>Type</u>	<u>Interest</u>
02-08-2007	\$4,608,000	Lake Elsinore Unified School District CFD No 2002-1 Riverside CDIAC Number: 2007-0118 Limited tax obligation bond K-12 School Facility	NR	Neg	(BC) Jones Hall (PU) Lake Elsinore Sch FA (TR) Zions First Natl Bank	09-01-36 Term	TIC: 5.5 NIC:
		Refunding					

LOCAL OBLIGOR INFORMATION

A. FUND BALAN	ICES					B. DELINOUENCY	C. TEETER PLAN
					Authority	_,,	
P	rincipal Amt	Minimum Bond	Capitalized	Bond Reserve	Reserve		

 Year
 Outstanding
 Reserve
 Interest
 Fund
 Fund (%)
 Rate(%)
 Teeter Plan Participant

 11/12
 \$4,144,000
 \$0
 \$0
 \$0
 \$0
 N

D. AUTHORITY

2012 MARKS ROOS FISCAL STATUS REPORT

<u>Date</u>	Amount(s)	Issuing Entity, <u>County, Type of Debt, Purpose</u>	Rating(s) Enhancmt	Type of <u>Sale</u>	Role Participant	Maturity Date/ <u>Type</u>	<u>Interest</u>
02-08-2007	\$4,602,113	Lake Elsinore Unified School District CFD No 2003-1 Riverside CDIAC Number: 2007-0119 Limited tax obligation bond K-12 School Facility IA A Refunding	NR	Neg	(BC) Jones Hall (PU) Lake Elsinore Sch FA (TR) Zions First Natl Bank	09-01-37 Comb	TIC: 5.5 NIC:

LOCAL OBLIGOR INFORMATION

A. FUND BALANCES						B. DELINOUENCY	C. TEETER PLAN	
					Authority			
Princinal	Δmt	Minimum Rond	Canitalized	Rond Reserve	Reserve			

	i i incipai Aint	William Dona	Capitanzcu	Dona Reserve			
Year	Outstanding	Reserve	<u>Interest</u>	Fund	Fund (%)	Rate(%)	Teeter Plan Participant
11/12	\$4,148,113	\$0	\$0	\$0		3.47	N

Issuing Authority	CDIAC Nbr	Principal Amt
Lake Elsinore School Financing Authority	2007-0016	\$39,995,000.00

2012 MARKS ROOS FISCAL STATUS REPORT

1.56

<u>Date</u>	Amount(s)	Issuing Entity, County, Type of Debt, Purpose	Rating(s) Enhancmt	Type of Sale	Role Participant	Maturity Date/ <u>Type</u>	<u>Interest</u>
02-08-2007	\$1,726,264	Lake Elsinore Unified School District CFD No 2003-1 Riverside CDIAC Number: 2007-0120 Limited tax obligation bond K-12 School Facility IA B Refunding	NR	Neg	(BC) Jones Hall (PU) Lake Elsinore Sch FA (TR) Zions First Natl Bank	09-01-37 Comb	TIC: 5.5 NIC:

LOCAL OBLIGOR INFORMATION

A. FUND BA	ALANCES		Authority	B. DELINQUENCY	C. TEETER PLAN		
	Principal Amt	Minimum Bond	Capitalized	Bond Reserve	Reserve		
<u>Year</u>	Outstanding	Reserve	<u>Interest</u>	Fund	Fund (%)	<u>Rate(%)</u>	Teeter Plan Participant
11/12	\$1,557,264	\$0	\$0	\$0	4.84	1.56	N

<u>Issuing Authority</u>	CDIAC Nbr	Principal Amt
Lake Elsinore School Financing Authority	2007-0016	\$39,995,000.00



2012 MARKS ROOS FISCAL STATUS REPORT

<u>Date</u>	Amount(s)	Issuing Entity, <u>County, Type of Debt, Purpose</u>	Rating(s) <u>Enhanemt</u>	Type o <u>Sale</u>	f <u>Role Participant</u>	Maturity Date/ <u>Type</u>	Interest
01-26-2006	\$37,325,000	Menifee Union School District Public Financing Authority Riverside CDIAC Number: 2005-2070 Revenue bond K-12 School Facility CFD Nos 94-1, 99-1, 2002-1, 2002-3 & 2003-3	S:AAA/A-	Neg	(BC) Rutan & Tucker LLP (EN) Ambac (TR) US Bank NA (UW) Stone & Youngberg	09-01-34 Comb	TIC: 4.645 NIC:

YEARLY FISCAL STATUS REPORT INFORMATION

A. FUND BALANCES

B. ISSUANCE FEE

 Year
 Outstanding
 Reserve
 Interest
 Fund
 Issuance Cost

 11/12
 \$32,155,000
 \$2,352,693
 \$0
 \$2,352,693
 \$0

C. TEETER PLAN D. INVESTMENT CONTRACT (Current Year Only) E. PROFESSIONAL SERVICE FEE (Current Year Only)

F. LOCAL OBLIGORS

			Purchase or	Loan Amount		Current Year	Delin	quency	
Type	<u>Issuer</u>	Date of Loan	Loan Amount	Outstanding	CDIAC Nbr	Admin Fees	Rate	Reported	Tax Type
Purchase	Menifee Union School District CFD No		\$12,410,000.00		2005-2071	\$0.00			
Purchase	Menifee Union School District CFD No		\$5,290,000.00		2005-2072	\$0.00			
Purchase	Menifee Union School District CFD No		\$5,815,000.00		2005-2073	\$0.00			
Purchase	Menifee Union School District CFD No		\$1,030,000.00		2005-2074	\$0.00			
Purchase	Menifee Union School District CFD No		\$5,565,000.00		2005-2075	\$0.00			
Purchase	Menifee Union School District CFD No		\$4,405,000.00		2005-2076	\$0.00			
Purchase	Menifee Union School District CFD No		\$2,810,000.00		2005-2077	\$0.00			
		Total	\$37,325,000.00	\$0.00					

2012 MARKS ROOS FISCAL STATUS REPORT

<u>Date</u>	Amount(s)	Issuing Entity, County, Type of Debt, Purpose	Rating(s) Enhancmt	Type of <u>Sale</u>	Role Participant	Maturity Date/ <u>Type</u>	<u>Interest</u>
01-26-2006	\$12,410,000	Menifee Union School District CFD No 94-1 Riverside CDIAC Number: 2005-2071 Limited tax obligation bond K-12 School Facility	NR	Neg	(BC) Rutan & Tucker LLP (PU) Menifee UnSD PFA (TR) US Bank NA	09-01-33 Term	TIC: 5.459 NIC:

LOCAL OBLIGOR INFORMATION

A. FUND BALANCES		B. DELINQUENCY	C. TEETER PLAN
	Authority		

	Principal Amt	Minimum Bond	Capitalized	Bond Reserve	Reserve		
Year	Outstanding	Reserve	Interest	Fund	Fund (%)	Rate(%)	Teeter Plan Participant
11/12	\$10,740,000	\$0	\$0	\$0	33.25	1.91	N

D. AUTHORITY

Issuing AuthorityCDIAC NbrPrincipal AmtMenifee Union School District Public Financing Authority2005-2070\$37,325,000.00

2012 MARKS ROOS FISCAL STATUS REPORT

		Issuing Entity,	Rating(s)	Type of	?	Maturity Date/	
<u>Date</u>	Amount(s)	County, Type of Debt, Purpose	Enhancmt	<u>Sale</u>	Role Participant	<u>Type</u>	Interest
01-26-2006	\$5,290,000	Menifee Union School District CFD No 99-1 Riverside CDIAC Number: 2005-2072 Limited tax obligation bond K-12 School Facility Zone 1 Refunding	NR	Neg	(BC) Rutan & Tucker LLP (PU) Menifee UnSD PFA (TR) US Bank NA	09-01-31 Term	TIC: 5.434 NIC:

LOCAL OBLIGOR INFORMATION

A. FUND BA	ALANCES				Authority	B. DELINQUENCY	C. TEETER PLAN
	Principal Amt	Minimum Bond	Capitalized	Bond Reserve	Reserve		
<u>Year</u>	Outstanding	Reserve	<u>Interest</u>	Fund	Fund (%)	Rate(%)	Teeter Plan Participant
11/12	\$4,655,000	\$0	\$0	\$0	14.17	2.55	N

Issuing Authority	CDIAC Nbr	Principal Amt
Menifee Union School District Public Financing Authority	2005-2070	\$37,325,000.00

2012 MARKS ROOS FISCAL STATUS REPORT

<u>Date</u>	Amount(s)	Issuing Entity, County, Type of Debt, Purpose	Rating(s) Enhancmt	Type of Sale	Role Participant	Maturity Date/ <u>Type</u>	<u>Interest</u>
01-26-2006	\$5,815,000	Menifee Union School District CFD No 99-1 Riverside CDIAC Number: 2005-2073 Limited tax obligation bond K-12 School Facility Zone 2 Refunding	NR	Neg	(BC) Rutan & Tucker LLP (PU) Menifee UnSD PFA (TR) US Bank NA	09-01-33 Term	TIC: 4.525 NIC:

LOCAL OBLIGOR INFORMATION

A. FUND B	ALANCES				Authority	B. DELINQUENCY	C. TEETER PLAN
	Principal Amt	Minimum Bond	Capitalized	Bond Reserve	Reserve		
<u>Year</u>	Outstanding	Reserve	<u>Interest</u>	Fund	Fund (%)	Rate(%)	Teeter Plan Participant
11/12	\$5,200,000	\$0	\$0	\$0	15.58	1.22	N

<u>Issuing Authority</u>	CDIAC Nbr	Principal Amt
Menifee Union School District Public Financing Authority	2005-2070	\$37,325,000,00

2012 MARKS ROOS FISCAL STATUS REPORT

		Issuing Entity,	Rating(s)	Type of	f	Maturity Date/	
<u>Date</u>	Amount(s)	County, Type of Debt, Purpose	Enhancmt	<u>Sale</u>	Role Participant	<u>Type</u>	<u>Interest</u>
01-26-2006	\$1,030,000	Menifee Union School District CFD No 99-1 Riverside CDIAC Number: 2005-2074 Limited tax obligation bond K-12 School Facility IA A Refunding	NR	Neg	(BC) Rutan & Tucker LLP (PU) Menifee UnSD PFA (TR) US Bank NA	09-01-33 Term	TIC: 4.525 NIC:

LOCAL OBLIGOR INFORMATION

A. FUND B	ALANCES				Authority	B. DELINQUENCY	C. TEETER PLAN
	Principal Amt	Minimum Bond	Capitalized	Bond Reserve	Reserve		
Year	Outstanding	Reserve	<u>Interest</u>	Fund	Fund (%)	Rate(%)	Teeter Plan Participant
11/12	\$925,000	\$0	\$0	\$0	2.76	1.22	N

Issuing Authority	CDIAC Nbr	Principal Amt
Menifee Union School District Public Financing Authority	2005-2070	\$37,325,000.00

2012 MARKS ROOS FISCAL STATUS REPORT

<u>Date</u>	Amount(s)	Issuing Entity, County , Type of Debt, Purpose	Rating(s) <u>Enhancmt</u>	Type o	f <u>Role Participant</u>	Maturity Date/ <u>Type</u>	Interest
01-26-2006	\$5,565,000	Menifee Union School District CFD No 2002-1 Riverside CDIAC Number: 2005-2075 Limited tax obligation bond K-12 School Facility	NR	Neg	(BC) Rutan & Tucker LLP (PU) Menifee UnSD PFA (TR) US Bank NA	09-01-34 Term	TIC: 4.525 NIC:
		Refunding					

LOCAL OBLIGOR INFORMATION

A. FUND BALANCES		B. DELINQUENCY	C. TEETER PLAN
	Authority	•	

	Principal Amt	Minimum Bond	Capitalized	Bond Reserve	Reserve		
<u>Year</u>	Outstanding	Reserve	Interest	Fund	Fund (%)	Rate(%)	Teeter Plan Participant
11/12	\$4,855,000	\$0	\$0	\$0	14.91	1.29	N

<u>Issuing Authority</u>	<u>CDIAC Nbr</u>	Principal Amt
Menifee Union School District Public Financing Authority	2005-2070	\$37,325,000.00

2012 MARKS ROOS FISCAL STATUS REPORT

<u>Date</u>	Amount(s)	Issuing Entity, County, Type of Debt, Purpose	Rating(s) <u>Enhancmt</u>	Type of Sale	f <u>Role Participant</u>	Maturity Date/ <u>Type</u>	<u>Interest</u>
01-26-2006	\$4,405,000	Menifee Union School District CFD No 2002-3 Riverside CDIAC Number: 2005-2076 Limited tax obligation bond K-12 School Facility	NR	Neg	(BC) Rutan & Tucker LLP (PU) Menifee UnSD PFA (TR) US Bank NA	09-01-33 Term	TIC: 4.525 NIC:
		Refunding					

LOCAL OBLIGOR INFORMATION

A. FUND BAI	LANCES					B. DELINOUENCY	C. TEETER PLAN	
					Authority			
	Principal Amt	Minimum Bond	Capitalized	Bond Reserve	Reserve			

	i i incipai Aint	Millimum Dona	Capitanzcu	Dona Reserve			
<u>Year</u>	Outstanding	Reserve	Interest	Fund	Fund (%)	Rate(%)	Teeter Plan Participant
11/12	\$3,950,000	\$0	\$0	\$0	11.8	0.89	N

<u>Issuing Authority</u>	<u>CDIAC Nbr</u>	Principal Amt
Menifee Union School District Public Financing Authority	2005-2070	\$37,325,000.00

2012 MARKS ROOS FISCAL STATUS REPORT

<u>Date</u>	Amount(s)	Issuing Entity, County, Type of Debt, Purpose	Rating(s) <u>Enhancmt</u>	Type o <u>Sale</u>	f <u>Role Participant</u>	Maturity Date/ <u>Type</u>	<u>Interest</u>
01-26-2006	\$2,810,000	Menifee Union School District CFD No 2003-3 Riverside CDIAC Number: 2005-2077 Limited tax obligation bond K-12 School Facility	NR	Neg	(BC) Rutan & Tucker LLP (PU) Menifee UnSD PFA (TR) US Bank NA	09-01-33 Term	TIC: 4.525 NIC:
		Refunding					

LOCAL OBLIGOR INFORMATION

A. FUND BALANCES					Authority	B. DELINQUENCY	C. TEETER PLAN	
	Principal Amt	Minimum Bond	Capitalized	Bond Reserve	Reserve			

	i i incipai Aint	Millimum Dona	Capitanzcu	Dona Reserve			
<u>Year</u>	Outstanding	Reserve	Interest	Fund	Fund (%)	Rate(%)	Teeter Plan Participant
11/12	\$2,510,000	\$0	\$0	\$0	7.53	2.5	N

Issuing Authority	CDIAC Nbr	Principal Amt
Menifee Union School District Public Financing Authority	2005-2070	\$37,325,000.00



2012 MARKS ROOS FISCAL STATUS REPORT

Consultant

\$15,801

<u>Date</u>	Amount(s)	Issuing Entity, County, Type of Debt, Purpose	Rating(s) Enhancmt	Type of <u>Sale</u>	Role Participant	Maturity Date/ <u>Type</u>	<u>Interest</u>
12-13-2002	\$13,080,000	Moreno Valley Unified School District Financing Authority Riverside CDIAC Number: 2002-0540	M:Aaa	Neg	(BC) Quint & Thimmig (FA) Fieldman Rolapp (EN) FSA	08-15-14 Serial	TIC: NIC:4.171
		Revenue bond K-12 School Facility CFD No 88-1 Series A	Ins		(TR) US Bank NA (UW) Salomon Smith Barney		

YEARLY FISCAL STATUS REPORT INFORMATION

A. FUND BALANCES B. ISSUANCE FEE

	Principal Amt	Minimum Bond	Capitalized	Bond Reserve			
<u>Year</u>	Outstanding	Reserve	Interest	<u>Fund</u>	Issuance Cost		
11/12	\$4,420,000	\$1,308,000	\$0	\$1,308,000	\$0		
C. TEETER PLAN		D. INVESTMENT CONTRACT (Current Year Only)			E. PROFESSIONAL SERVICE FEE (Current Year Only)		
		Maturity	Commission	Interest		Service	
Teeter Plan l	<u>Participant</u>	<u>Date</u>	Amount	<u>Earn</u>	Type of Service	<u>Amount</u>	
N			NR	NR	Administration	\$30,000	
					County Government	\$1,804	
					Trustee	\$4,200	

F. LOCAL OBLIGORS

			Purchase or	Loan Amount		Current Year	Delin	quency	
Type	<u>Issuer</u>	Date of Loan	Loan Amount	Outstanding	CDIAC Nbr	Admin Fees	Rate	Reported	Tax Type
Purchase	Moreno Valley Unified School District CFD		\$20,895,000.00		1989-0215				
Purchase	Moreno Valley Unified School District		\$7,730,000.00		2002-0539				
Purchase	Moreno Valley Unified School District CFD		\$1,110,000.00		2002-0541	\$56,355.64			
		Total	\$29,735,000.00	\$0.00					

2012 MARKS ROOS FISCAL STATUS REPORT

<u>Date</u>	Amount(s)	Issuing Entity, County, Type of Debt, Purpose	Rating(s) Enhancmt	Type of <u>Sale</u>	Role Participant	Maturity Date/ <u>Type</u>	<u>Interest</u>
12-13-2002	\$7,730,000	Moreno Valley Unified School District Financing Authority Riverside CDIAC Number: 2002-0539 Revenue bond K-12 School Facility CFD No 88-1 Sub Series B	NR	Neg	(BC) Quint & Thimmig (FA) Fieldman Rolapp (TR) US Bank NA (UW) Salomon Smith Barney	08-15-14 Serial	TIC: NIC:4.171

YEARLY FISCAL STATUS REPORT INFORMATION

A. FUND BALANCES	B. ISSUANCE FEE

<u>Year</u>	Principal Amt Outstanding	Minimum Bond Reserve	Capitalized Interest	Bond Reserve <u>Fund</u>	Issuance Cost		
11/12	\$2,735,000	\$773,000	\$0	\$773,034	\$0		
C. TEETER PLAN		D. INVESTMENT CONTRACT (Current Year Only)			E. PROFESSIONAL SERVICE FEE (Current Year Only)		
		Maturity	Commission	Interest		Service	
Teeter Plan Pa	articipant	<u>Date</u>	Amount	<u>Earn</u>	Type of Service	<u>Amount</u>	
N			NR	NR	Administration	\$30,000	
					County Government	\$1,804	
					Trustee	\$4,200	
					Consultant	\$15,801	

2012 MARKS ROOS FISCAL STATUS REPORT

<u>Date</u>	Amount(s)	Issuing Entity, County, Type of Debt, Purpose	Rating(s) <u>Enhancmt</u>	Type of <u>Sale</u>	Role Participant	Maturity Date/ <u>Type</u>	<u>Interest</u>
12-13-2002	\$1,110,000	Moreno Valley Unified School District CFD No 88-1 Riverside CDIAC Number: 2002-0541 Limited tax obligation bond K-12 School Facility	NR	Neg	(BC) Quint & Thimmig (FA) Fieldman Rolapp (PU) Moreno Valley USD FA (TR) US Bank NA	08-15-14 Serial	TIC: NIC:4.171

LOCAL OBLIGOR INFORMATION

A. FUND BALANCES		B. DELINQUENCY	C. TEETER PLAN
	Authority		

	Principal Amt	Minimum Bond	Capitalized	Bond Reserve	Reserve		
<u>Year</u>	Outstanding	Reserve	<u>Interest</u>	Fund	Fund (%)	Rate(%)	Teeter Plan Participant
11/12	\$55,000	\$0	\$0	\$0		0.94	N

Issuing Authority	CDIAC Nbr	Principal Amt
Moreno Valley Unified School District Financing Authority	2002-0540	\$13,080,000.00

2012 MARKS ROOS FISCAL STATUS REPORT

<u>Date</u>	Amount(s)	Issuing Entity, County, Type of Debt, Purpose	Rating(s) Enhancmt	Type of <u>Sale</u>	Role Participant	Maturity Date/ <u>Type</u>	<u>Interest</u>
12-22-2005	\$8,500,000	Murrieta Public Financing Authority Riverside CDIAC Number: 2006-0053 Revenue bond Multiple Capital Improvements, Public Works AD Nos 95-1 & 98-1	S:AA Ins	Neg	(BC) Harper & Burns (FA) Urban Futures (EN) Radian Asset Assurance (TR) Union Bank of CA (UW) Stone & Youngberg	09-02-30 Comb	TIC: NIC:4.728

YEARLY FISCAL STATUS REPORT INFORMATION

A. FUND BALANCES	B. ISSUANCE FEE

	Principal Amt	Minimum Bond	Capitalized	Bond Reserve		
Year	Outstanding	Reserve	<u>Interest</u>	<u>Fund</u>	<u>Issuance Cost</u>	
11/12	\$6,600,000	\$628,298	\$0	\$631,652	\$0	
C. TEETER P	LAN	D. INVESTMENT O	CONTRACT (Current Y	Year Only)	E. PROFESSIONAL S	ERVICE FEE (Current Year Only)
		Maturity	Commission	Interest		Service
Teeter Plan Pa	rticipant	<u>Date</u>	<u>Amount</u>	<u>Earn</u>	Type of Service	<u>Amount</u>
N			NR	NR	Administration	\$9,212
					Consultant	\$8,754
					County Government	\$782
					Trustee	\$10,170
					Financial Advisor	\$515

F. LOCAL OBLIGORS

			Purchase or	Loan Amount		Current Year	Delin	quency	
Type	<u>Issuer</u>	Date of Loan	Loan Amount	Outstanding	CDIAC Nbr	Admin Fees	Rate	Reported	Tax Type
Purchase	Murrieta		\$3,800,000.00		2005-1772	\$13,291.00			
Purchase	Murrieta		\$4,290,000.00		2005-1773	\$16,007.51			
		Total	\$8,090,000.00	\$0.00					

2012 MARKS ROOS FISCAL STATUS REPORT

<u>Date</u>	Amount(s)	Issuing Entity, County, Type of Debt, Purpose	Rating(s) <u>Enhancmt</u>	Type of <u>Sale</u>	Role Participant	Maturity Date/ <u>Type</u>	<u>Interest</u>
12-22-2005	\$3,800,000	Murrieta Riverside CDIAC Number: 2005-1772 Special assessment bond Multiple Capital Improvements, Public Works Murrieta Oaks AD No 95-1 Refunding	NR	Neg	(BC) Harper & Burns (FA) Urban Futures (TR) Union Bank of CA (UW) Murrieta PFA	09-02-30 Comb	TIC: NIC:4.812

LOCAL OBLIGOR INFORMATION

A. FUND BA	LANCES				Authority	B. DELINQUENCY	C. TEETER PLAN
	Principal Amt	Minimum Bond	Capitalized	Bond Reserve	Reserve		
<u>Year</u>	Outstanding	Reserve	<u>Interest</u>	Fund	Fund (%)	Rate(%)	Teeter Plan Participant
11/12	\$3,229,000	\$0	\$0	\$0		0.81	N

Issuing Authority	CDIAC Nbr	Principal Amt
Murrieta Public Financing Authority	2006-0053	\$8,500,000.00

2012 MARKS ROOS FISCAL STATUS REPORT

<u>Date</u>	Amount(s)	Issuing Entity, <u>County, Type of Debt, Purpose</u>	Rating(s) Enhancmt	Type of <u>Sale</u>	f <u>Role Participant</u>	Maturity Date/ <u>Type</u>	<u>Interest</u>
12-22-2005	\$4,290,000	Murrieta Riverside CDIAC Number: 2005-1773 Special assessment bond Multiple Capital Improvements, Public Works Grizzly Ridge AD No 98-1 Refunding	NR	Neg	(BC) Harper & Burns (FA) Urban Futures (TR) Union Bank of CA (UW) Murrieta PFA	09-02-23 Comb	TIC: NIC:4.618

LOCAL OBLIGOR INFORMATION

A. FUND BAI	LANCES				Authority	B. DELINQUENCY	C. TEETER PLAN
	Principal Amt	Minimum Bond	Capitalized	Bond Reserve	Reserve		
<u>Year</u>	Outstanding	Reserve	Interest	Fund	Fund (%)	Rate(%)	Teeter Plan Participant
11/12	\$3,232,000	\$0	\$0	\$0		0.57	N

Issuing Authority	CDIAC Nbr	Principal Amt
Murrieta Public Financing Authority	2006-0053	\$8,500,000.00



2012 MARKS ROOS FISCAL STATUS REPORT

<u>Date</u>	Amount(s)	Issuing Entity, County, Type of Debt, Purpose	Rating(s) Enhancmt	Type of <u>Sale</u>	Role Participant	Maturity Date/ <u>Type</u>	<u>Interest</u>
08-12-2004	\$27,110,000	Murrieta Valley Unified School District Public Financing Authority Riverside CDIAC Number: 2004-1326 Revenue bond K-12 School Facility CFD Nos 90-1, 98-1, 98-2, 98-3, 2001-2 & 2002-5	S:AAA/A- M:Aaa Ins	Neg	(BC) Rutan & Tucker LLP (EN) FGIC (TR) Zions First Natl Bank (UW) UBS Financial Services	09-01-37 Comb	TIC: NIC:4.698

YEARLY FISCAL STATUS REPORT INFORMATION

B. ISSUANCE FEE A. FUND BALANCES

Bond Reserve Principal Amt Minimum Bond Capitalized **Year** Outstanding Reserve Interest **Fund Issuance Cost** 11/12 \$22,445,000 \$1,455,359 \$0 \$1,455,363

C. TEETER PLAN D. INVESTMENT CONTRACT (Current Year Only) E. PROFESSIONAL SERVICE FEE (Current Year Only)

Service Commission Interest Maturity **Teeter Plan Participant** Type of Service **Amount Date Amount Earn** NR NR

F. LOCAL OBLIGORS

N

			Purchase or	Loan Amount		Current Year	Delir	quency	
Type	<u>Issuer</u>	Date of Loan	Loan Amount	Outstanding	CDIAC Nbr	Admin Fees	Rate	Reported	Tax Type
Purchase	Murrieta Valley Unified School District		\$7,165,950.00		2004-1319	\$0.00			
Purchase	Murrieta Valley Unified School District		\$2,705,341.00		2004-1320	\$0.00			
Purchase	Murrieta Valley Unified School District		\$3,779,074.00		2004-1321	\$0.00			
Purchase	Murrieta Valley Unified School District		\$4,696,236.00		2004-1322	\$0.00			
Purchase	Murrieta Valley Unified School District		\$5,836,557.00		2004-1323	\$0.00			
Purchase	Murrieta Valley Unified School District		\$2,930,928.00		2004-1324	\$0.00			
		Total	\$27,114,086.00	\$0.00					

2012 MARKS ROOS FISCAL STATUS REPORT

<u>Date</u>	Amount(s)	Issuing Entity, County, Type of Debt, Purpose	Rating(s) Enhancmt	Type of <u>Sale</u>	f <u>Role Participant</u>	Maturity Date/ <u>Type</u>	<u>Interest</u>
08-12-2004	\$7,165,950	Murrieta Valley Unified School District CFD No 2002-5 Riverside CDIAC Number: 2004-1319 Limited tax obligation bond K-12 School Facility Refunding	NR	Neg	(BC) Rutan & Tucker LLP (PU) Murrieta Valley USD PFA (TR) Zions First Natl Bank	09-01-37 Term	TIC: NIC:
LOCAL OBLI	ICOD INTODMAT	ION					

LOCAL OBL	IGOR INFORMATION	N								
A. FUND BA	ALANCES				Authority	B. DELINQUENCY	C. TEETER PLAN			
<u>Year</u> 11/12	Principal Amt Outstanding \$6,397,969	Minimum Bond Reserve \$131,630	Capitalized <u>Interest</u> \$0	Bond Reserve Fund \$131,643	Reserve <u>Fund (%)</u> 26.43	<u>Rate(%)</u> 1.96	<u>Teeter Plan Participant</u> N			
D. AUTHOI	D. AUTHORITY									
Issuing Auth	<u>ority</u>			CDIAC Nbr	CDIAC Nbr Principal Amt					
Murrieta Valley	y Unified School District	t Public Financing Author	ority	2014-1043	\$20,235	\$20,235,000.00				
LOCAL OBL	IGOR INFORMATION	N								
A. FUND BA	ALANCES				Authority	B. DELINQUENCY	C. TEETER PLAN			
<u>Year</u>	Principal Amt Outstanding	Minimum Bond <u>Reserve</u>	Capitalized <u>Interest</u>	Bond Reserve <u>Fund</u>	Reserve <u>Fund (%)</u>	<u>Rate(%)</u>	Teeter Plan Participant			

11/12 \$131,630 \$0 \$131,643 \$6,397,969 26.43 1.96 D. AUTHORITY

<u>Issuing Authority</u>	CDIAC Nbr	Principal Amt
Murrieta Valley Unified School District Public Financing Authority	2004-1326	\$27,110,000.00

2012 MARKS ROOS FISCAL STATUS REPORT

MISCELLANEOUS

Issue 2004-1326 will be removed from issue 2004-1319 on the 14/15 MKR Calendar after it's been published.

2012 MARKS ROOS FISCAL STATUS REPORT

<u>Date</u>	Amount(s)	Issuing Entity, County, Type of Debt, Purpose	Rating(s) Enhancmt	Type of <u>Sale</u>	Role Participant	Maturity Date/ <u>Type</u>	<u>Interest</u>
08-12-2004	\$2,705,341	Murrieta Valley Unified School District CFD No 98-3 Riverside CDIAC Number: 2004-1320 Limited tax obligation bond K-12 School Facility Refunding	NR	Neg	(BC) Rutan & Tucker LLP (PU) Murrieta Valley USD PFA (TR) Zions First Natl Bank	09-01-30 Term	TIC: NIC:

LOCAL OBLIGOR INFORMATION

A. FUND BAI	LANCES				Authority	B. DELINQUENCY	C. TEETER PLAN		
<u>Year</u> 11/12	Principal Amt Outstanding \$2,024,654	Minimum Bond Reserve \$49,694	Capitalized <u>Interest</u> \$0	Bond Reserve Fund \$49,699	Reserve <u>Fund (%)</u> 9.98	Rate(%) 2.16	<u>Teeter Plan Participant</u> N		
D. AUTHORI	ITY								
Issuing Autho	<u>rity</u>			CDIAC Nbr	Principal	Principal Amt			
Murrieta Valley	Unified School District	Public Financing Autho	rity	2014-1043	\$20,235,0	\$20,235,000.00			
LOCAL OBLIG	GOR INFORMATION								

A. FUND BA	ALANCES				Authority	B. DELINQUENCY	C. TEETER PLAN		
<u>Year</u> 11/12	Principal Amt Outstanding \$2,024,654	Minimum Bond Reserve \$49,694	Capitalized <u>Interest</u> \$0	Bond Reserve Fund \$49,699	Reserve <u>Fund (%)</u> 9.98	<u>Rate(%)</u> 2.16	<u>Teeter Plan Participant</u> N		
D. AUTHOI	RITY								
Issuing Auth	ority			CDIAC Nbr	Principa				
Murrieta Valley	v Unified School Distric	et Public Financing Autho	ority	2004-1326	\$27.110	000.00			

2012 MARKS ROOS FISCAL STATUS REPORT

MISCELLANEOUS

Issue 2004-1326 will be removed from issue 2004-1320 on the 14/15 MKR Calendar after it's been published.

2012 MARKS ROOS FISCAL STATUS REPORT

<u>Date</u>	Amount(s)	Issuing Entity, <u>County, Type of Debt, Purpose</u>	Rating(s) Enhancmt	Type of Sale	Role Participant	Maturity Date/ <u>Type</u>	<u>Interest</u>
08-12-2004	\$3,779,074	Murrieta Valley Unified School District CFD No 98-2 Riverside CDIAC Number: 2004-1321 Limited tax obligation bond K-12 School Facility Refunding	NR	Neg	(BC) Rutan & Tucker LLP (PU) Murrieta Valley USD PFA (TR) Zions First Natl Bank	09-01-31 Term	TIC: NIC:
LOCAL ODI	ICOD INFORMA	PION					

LOCAL OBL	IGOR INFORMATION	N							
A. FUND BALANCES					Authority	B. DELINQUENCY	C. TEETER PLAN		
<u>Year</u> 11/12	Principal Amt Outstanding \$3,291,522	Minimum Bond <u>Reserve</u> \$69,417	Capitalized <u>Interest</u> \$0	Bond Reserve Fund \$69,424	Reserve <u>Fund (%)</u> 13.94	<u>Rate(%)</u> 1.88	<u>Teeter Plan Participant</u> N		
D. AUTHORITY									
Issuing Auth	<u>ority</u>			CDIAC Nbr	r <u>Principal Amt</u>				
Murrieta Valley	Unified School District	t Public Financing Author	ority	2014-1043	\$20,235,000.00				
LOCAL OBL	IGOR INFORMATION	N							
A. FUND BALANCES					Authority	B. DELINQUENCY	C. TEETER PLAN		
<u>Year</u>	Principal Amt Outstanding	Minimum Bond <u>Reserve</u>	Capitalized <u>Interest</u>	Bond Reserve <u>Fund</u>	Reserve <u>Fund (%)</u>	Rate(%)	Teeter Plan Participant		

\$0 11/12 \$69,417 \$69,424 13.94 \$3,291,522 N 1.88

<u>Issuing Authority</u>	CDIAC Nbr	Principal Amt
Murrieta Valley Unified School District Public Financing Authority	2004-1326	\$27,110,000.00

2012 MARKS ROOS FISCAL STATUS REPORT

MISCELLANEOUS

Issue 2004-1326 will be removed from issue 2004-1321 on the 14/15 MKR Calendar after it's been published.

2012 MARKS ROOS FISCAL STATUS REPORT

<u>Date</u>	Amount(s)	Issuing Entity, County, Type of Debt, Purpose	Rating(s) Enhancmt	Type of <u>Sale</u>	Role Participant	Maturity Date/ <u>Type</u>	<u>Interest</u>
08-12-2004	\$4,696,236	Murrieta Valley Unified School District CFD No 90-1 Riverside CDIAC Number: 2004-1322 Limited tax obligation bond K-12 School Facility Refunding	NR	Neg	(BC) Rutan & Tucker LLP (PU) Murrieta Valley USD PFA (TR) Zions First Natl Bank	09-01-24 Term	TIC: NIC:
LOCAL ORI	ICOD INFODMAT	TION					

LOCAL OBL	LOCAL OBLIGOR INFORMATION									
A. FUND BA	ALANCES				Authority	B. DELINQUENCY	C. TEETER PLAN			
<u>Year</u> 11/12	Principal Amt Outstanding \$3,458,613	Minimum Bond Reserve \$86,264	Capitalized <u>Interest</u> \$0	Bond Reserve Fund \$86,273	Reserve <u>Fund (%)</u> 17.32	Rate(%) 1.6	<u>Teeter Plan Participant</u> N			
D. AUTHOI	D. AUTHORITY									
Issuing Auth	<u>ority</u>			CDIAC Nbr	Principal Amt					
Murrieta Valley	y Unified School District	Public Financing Author	ority	2014-1043	\$20,235,000.00					
LOCAL OBL	IGOR INFORMATION	ī								
A. FUND BALANCES B. DELINQUENCY C. TEETER PLAN Authority										
<u>Year</u> 11/12	Principal Amt Outstanding \$3,458,613	Minimum Bond <u>Reserve</u> \$86,264	Capitalized <u>Interest</u> \$0	Bond Reserve Fund \$86,273	Reserve Fund (%) 17.32	<u>Rate(%)</u> 1.6	<u>Teeter Plan Participant</u> N			

Issuing Authority	CDIAC Nbr	Principal Amt
Murrieta Valley Unified School District Public Financing Authority	2004-1326	\$27,110,000.00

2012 MARKS ROOS FISCAL STATUS REPORT

MISCELLANEOUS

Issue 2004-1326 will be removed from issue 2004-1322 on the 14/15 MKR Calendar after it's been published.

2012 MARKS ROOS FISCAL STATUS REPORT

<u>Date</u>	Amount(s)	Issuing Entity, County, Type of Debt, Purpose	Rating(s) Enhancmt	Type of <u>Sale</u>	Role Participant	Maturity Date/ <u>Type</u>	<u>Interest</u>		
08-12-2004	\$5,836,557	Murrieta Valley Unified School District CFD No 98-1 Riverside CDIAC Number: 2004-1323 Limited tax obligation bond K-12 School Facility Refunding	NR	Neg	(BC) Rutan & Tucker LLP (PU) Murrieta Valley USD PFA (TR) Zions First Natl Bank	09-01-30 Term	TIC: NIC:		
LOCAL OBL	LOCAL OBLIGOR INFORMATION								

A. FUND BALANCES					Authority	B. DELINQUENCY	C. TEETER PLAN		
<u>Year</u> 11/12	Principal Amt Outstanding \$4,723,811	Minimum Bond Reserve \$107,211	Capitalized <u>Interest</u> \$0	Bond Reserve Fund \$107,221	Reserve <u>Fund (%)</u> 21.53	Rate(%) 2.24	<u>Teeter Plan Participant</u> N		
D. AUTHORITY									
Issuing Auth	<u>ority</u>			CDIAC Nbr	Principal	rincipal Amt			
Murrieta Valley	Unified School District	Public Financing Autho	rity	2014-1043	\$20,235,0	\$20,235,000.00			
LOCAL OBLI	LOCAL OBLIGOR INFORMATION								

A. FUND BALANCES					Authority	B. DELINQUENCY	C. TEETER PLAN		
<u>Year</u> 11/12	Principal Amt Outstanding \$4,723,811	Minimum Bond Reserve \$107,211	Capitalized <u>Interest</u> \$0	Bond Reserve Fund \$107,221	Reserve <u>Fund (%)</u> 21.53	<u>Rate(%)</u> 2.24	<u>Teeter Plan Participant</u> N		
D. AUTHOI	RITY								
Issuing Auth	<u>nority</u>			CDIAC Nbr	Principa	al Amt			
Murrieta Valley Unified School District Public Financing Authority				2004-1326	\$27,110	\$27,110,000.00			

2012 MARKS ROOS FISCAL STATUS REPORT

MISCELLANEOUS

Issue 2004-1326 will be removed from issue 2004-1323 on the 14/15 MKR Calendar after it's been published.

2012 MARKS ROOS FISCAL STATUS REPORT

<u>Date</u>	Amount(s)	Issuing Entity, County, Type of Debt, Purpose	Rating(s) Enhancmt	Type of <u>Sale</u>	Role Participant	Maturity Date/ <u>Type</u>	<u>Interest</u>
08-12-2004	\$2,930,928	Murrieta Valley Unified School District CFD No 2001-2 Riverside CDIAC Number: 2004-1324 Limited tax obligation bond K-12 School Facility Refunding	NR	Neg	(BC) Rutan & Tucker LLP (PU) Murrieta Valley USD PFA (TR) Zions First Natl Bank	09-01-31 Term	TIC: NIC:
LOCAL OBL	IGOR INFORMAT	TION					

LOCAL OBLI	GOR INFORMATION	N						
A. FUND BALANCES					Authority	B. DELINQUENCY	C. TEETER PLAN	
<u>Year</u> 11/12	Principal Amt Outstanding \$2,483,438	Minimum Bond Reserve \$53,838	Capitalized <u>Interest</u> \$0	Bond Reserve Fund \$53,843	Reserve Fund (%) 10.81	<u>Rate(%)</u> 2.46	<u>Teeter Plan Participant</u> N	
D. AUTHOR	ITY							
<u>Issuing Authority</u> <u>CDIAC Nbr</u> <u>Principal Amt</u>								
Murrieta Valley Unified School District Public Financing Authority 2014-1043 \$20,235,000.00								
LOCAL OBLIGOR INFORMATION								
A. FUND BALANCES					Authority	B. DELINQUENCY	C. TEETER PLAN	
	Principal Amt	Minimum Bond	Capitalized	Bond Reserve	Reserve			

D. AUTHORITY

Issuing AuthorityCDIAC NbrPrincipal AmtMurrieta Valley Unified School District Public Financing Authority2004-1326\$27,110,000.00

2012 MARKS ROOS FISCAL STATUS REPORT

MISCELLANEOUS

Issue 2004-1326 will be removed from issue 2004-1324 on the 14/15 MKR Calendar after it's been published.

2012 MARKS ROOS FISCAL STATUS REPORT

<u>Date</u>	Amount(s)	Issuing Entity, County, Type of Debt, Purpose	Rating(s) Enhancmt	Type of <u>Sale</u>	Role Participant	Maturity Date/ <u>Type</u>	<u>Interest</u>
07-28-2006	\$73,790,000	Murrieta Valley Unified School District Public Financing Authority Riverside CDIAC Number: 2006-0699 Revenue bond K-12 School Facility CFD Nos 99-1, 2000-1 & 2, 2001-1 & 4, 2002-1, 2, 3 & 5, 2003-1 & 2	S:AAA M:Aa1 F:AAA Ins	Neg	(BC) Rutan & Tucker LLP (FA) Dolinka Group LLC (EN) Assured Guaranty Corp (TR) Zions First Natl Bank (UW) UBS Securities	09-01-36 Comb	TIC: NIC:4.832

YEARLY FISCAL STATUS REPORT INFORMATION

A. FUND BALANCES

B. ISSUANCE FEE

 Year
 Outstanding
 Reserve
 Interest
 Fund
 Issuance Cost

 11/12
 \$66,030,000
 \$3,689,500
 \$0
 \$3,689,654
 \$0

NR

C. TEETER PLAN D. INVESTMENT CONTRACT (Current Year Only) E. PROFESSIONAL SERVICE FEE (Current Year Only)

MaturityCommissionInterestService<u>Date</u><u>Amount</u><u>Earn</u><u>Type of Service</u><u>Amount</u>

NR

F. LOCAL OBLIGORS

Teeter Plan Participant

Ν

			Purchase or	Loan Amount		Current Year	Delin	quency	
Type	<u>Issuer</u>	Date of Loan	Loan Amount	Outstanding	CDIAC Nbr	Admin Fees	Rate	Reported	Tax Type
Purchase	Murrieta Valley Unified School District		\$6,388,341.00		2006-0700	\$0.00			
Purchase	Murrieta Valley Unified School District		\$4,675,897.00		2006-0701	\$0.00			
Purchase	Murrieta Valley Unified School District		\$15,337,039.00		2006-0702	\$0.00			
Purchase	Murrieta Valley Unified School District		\$11,980,149.00		2006-0703	\$0.00			
Purchase	Murrieta Valley Unified School District		\$3,222,945.00		2006-0704	\$0.00			
Purchase	Murrieta Valley Unified School District		\$7,685,357.00		2006-0705	\$0.00			
Purchase	Murrieta Valley Unified School District		\$3,216,419.00		2006-0706	\$0.00			
Purchase	Murrieta Valley Unified School District		\$2,401,058.00		2006-0707	\$0.00			
Purchase	Murrieta Valley Unified School District		\$4,467,288.00		2006-0708	\$0.00			
Purchase	Murrieta Valley Unified School District		\$8,479,864.00		2006-0709	\$0.00			
Purchase	Murrieta Valley Unified School District		\$3,898,469.00		2006-0710	\$0.00			
Purchase	Murrieta Valley Unified School District		\$2,037,175.00		2006-0711	\$0.00			
		Total	\$73,790,001.00	\$0.00					

2012 MARKS ROOS FISCAL STATUS REPORT

<u>Date</u>	Amount(s)	Issuing Entity, <u>County, Type of Debt, Purpose</u>	Rating(s) Enhancmt	Type of <u>Sale</u>	Role Participant	Maturity Date/ <u>Type</u>	<u>Interest</u>
07-28-2006	\$6,388,341	Murrieta Valley Unified School District CFD No 99-1 Riverside CDIAC Number: 2006-0700 Limited tax obligation bond K-12 School Facility IA A Refunding	NR	Neg	(BC) Rutan & Tucker LLP (FA) Dolinka Group LLC (PU) Murrieta Valley USD PFA (TR) Zions First Natl Bank	09-01-32 Serial	TIC: NIC:

LOCAL OBLIGOR INFORMATION

A. FUND BALANCES						B. DELINQUENCY	C. TEETER PLAN
	Principal Amt	Minimum Bond	Capitalized	Bond Reserve	Reserve		
<u>Year</u>	Outstanding	Reserve	<u>Interest</u>	Fund	Fund (%)	Rate(%)	Teeter Plan Participant
11/12	\$5,716,053	\$0	\$0	\$0	8.66	2.62	N

<u>Issuing Authority</u>	CDIAC Nbr	Principal Amt
Murrieta Valley Unified School District Public Financing Authority	2006-0699	\$73,790,000,00

2012 MARKS ROOS FISCAL STATUS REPORT

<u>Date</u>	Amount(s)	Issuing Entity, <u>County, Type of Debt, Purpose</u>	Rating(s) <u>Enhanemt</u>	Type of <u>Sale</u>	Role Participant	Maturity Date/ <u>Type</u>	<u>Interest</u>
07-28-2006	\$4,675,897	Murrieta Valley Unified School District CFD No 99-1 Riverside CDIAC Number: 2006-0701 Limited tax obligation bond K-12 School Facility IA B Refunding	NR	Neg	(BC) Rutan & Tucker LLP (FA) Dolinka Group LLC (PU) Murrieta Valley USD PFA (TR) Zions First Natl Bank	09-01-32 Serial	TIC: NIC:

LOCAL OBLIGOR INFORMATION

A. FUND BALANCES						B. DELINQUENCY	C. TEETER PLAN
	Principal Amt	Minimum Bond	Capitalized	Bond Reserve	Reserve		
Year	Outstanding	Reserve	Interest	Fund	Fund (%)	Rate(%)	Teeter Plan Participant
11/12	\$4,105,760	\$0	\$0	\$0		2.47	N

Issuing Authority	CDIAC Nbr	Principal Amt
Murrieta Valley Unified School District Public Financing Authority	2006-0699	\$73,790,000.00

2012 MARKS ROOS FISCAL STATUS REPORT

<u>Date</u>	Amount(s)	Issuing Entity, County, Type of Debt, Purpose	Rating(s) <u>Enhancmt</u>	Type of <u>Sale</u>	f <u>Role Participant</u>	Maturity Date/ <u>Type</u>	<u>Interest</u>
07-28-2006	\$15,337,039	Murrieta Valley Unified School District CFD No 2000-1 Riverside CDIAC Number: 2006-0702 Limited tax obligation bond K-12 School Facility	NR	Neg	(BC) Rutan & Tucker LLP (FA) Dolinka Group LLC (PU) Murrieta Valley USD PFA (TR) Zions First Natl Bank	09-01-34 Serial	TIC: NIC:
		Refunding					

LOCAL OBLIGOR INFORMATION

A. FUND BALANCES		B. DELINQUENCY	C. TEETER PLAN
	Authority		

	Principal Amt	Minimum Bond	Capitalized	Bond Reserve	Reserve		
<u>Year</u>	Outstanding	Reserve	Interest	Fund	Fund (%)	Rate(%)	Teeter Plan Participant
11/12	\$13,992,967	\$0	\$0	\$0		2.06	N

<u>Issuing Authority</u>	CDIAC Nbr	Principal Amt
Murrieta Valley Unified School District Public Financing Authority	2006-0699	\$73,790,000.00

2012 MARKS ROOS FISCAL STATUS REPORT

<u>Date</u>	Amount(s)	Issuing Entity, County, Type of Debt, Purpose	Rating(s) <u>Enhancmt</u>	Type of <u>Sale</u>	f <u>Role Participant</u>	Maturity Date/ <u>Type</u>	<u>Interest</u>
07-28-2006	\$11,980,149	Murrieta Valley Unified School District CFD No 2000-2 Riverside CDIAC Number: 2006-0703 Limited tax obligation bond K-12 School Facility	NR	Neg	(BC) Rutan & Tucker LLP (FA) Dolinka Group LLC (PU) Murrieta Valley USD PFA (TR) Zions First Natl Bank	09-01-32 Serial	TIC: NIC:
		Refunding					

LOCAL OBLIGOR INFORMATION

A. FUND BALANCES		B. DELINQUENCY	C. TEETER PLAN
	Authority		

	Principal Amt	Minimum Bond	Capitalized	Bond Reserve	Reserve		
<u>Year</u>	Outstanding	Reserve	<u>Interest</u>	Fund	Fund (%)	Rate(%)	Teeter Plan Participant
11/12	\$10,796,327	\$0	\$0	\$0		1.79	N

<u>Issuing Authority</u>	CDIAC Nbr	Principal Amt
Murrieta Valley Unified School District Public Financing Authority	2006-0699	\$73,790,000.00

2012 MARKS ROOS FISCAL STATUS REPORT

<u>Date</u>	Amount(s)	Issuing Entity, County, Type of Debt, Purpose	Rating(s) Enhancmt	Type of <u>Sale</u>	f <u>Role Participant</u>	Maturity Date/ <u>Type</u>	<u>Interest</u>
07-28-2006	\$3,222,945	Murrieta Valley Unified School District CFD No 2001-1 Riverside CDIAC Number: 2006-0704 Limited tax obligation bond K-12 School Facility	NR	Neg	(BC) Rutan & Tucker LLP (FA) Dolinka Group LLC (PU) Murrieta Valley USD PFA (TR) Zions First Natl Bank	09-01-31 Serial	TIC: NIC:
		Refunding					

LOCAL OBLIGOR INFORMATION

A. FUND BALANCES		B. DELINQUENCY	C. TEETER PLAN
	Authority	-	

Reserve Principal Amt **Minimum Bond** Capitalized **Bond Reserve** <u>Year</u> 11/12 Interest \$0 Outstanding Reserve **Fund** Fund (%) Rate(%) **Teeter Plan Participant** \$2,885,831 N 2.34

D. AUTHORITY

Issuing AuthorityCDIAC NbrPrincipal AmtMurrieta Valley Unified School District Public Financing Authority2006-0699\$73,790,000.00

2012 MARKS ROOS FISCAL STATUS REPORT

<u>Date</u>	Amount(s)	Issuing Entity, County, Type of Debt, Purpose	Rating(s) <u>Enhancmt</u>	Type of <u>Sale</u>	Role Participant	Maturity Date/ <u>Type</u>	<u>Interest</u>
07-28-2006	\$7,685,357	Murrieta Valley Unified School District CFD No 2001-4 Riverside CDIAC Number: 2006-0705 Limited tax obligation bond K-12 School Facility	NR	Neg	(BC) Rutan & Tucker LLP (FA) Dolinka Group LLC (PU) Murrieta Valley USD PFA (TR) Zions First Natl Bank	09-01-35 Serial	TIC: NIC:
		Refunding					

LOCAL OBLIGOR INFORMATION

A. FUND BAL	ANCES					B. DELINOUENCY	C. TEETER PLAN
					Authority		
	D 1 A 4	M:	0 4 1 1	D. ID.	Reserve		

	Principal Amt	Minimum Bond	Capitalized	Bond Reserve	Reserve		
<u>Year</u>	Outstanding	Reserve	<u>Interest</u>	Fund	Fund (%)	Rate(%)	Teeter Plan Participant
11/12	\$7,081,919	\$0	\$0	\$0		2.59	N

<u>Issuing Authority</u>	CDIAC Nbr	Principal Amt
Murrieta Valley Unified School District Public Financing Authority	2006-0699	\$73,790,000.00

2012 MARKS ROOS FISCAL STATUS REPORT

<u>Date</u>	Amount(s)	Issuing Entity, County, Type of Debt, Purpose	Rating(s) <u>Enhancmt</u>	Type of Sale	f <u>Role Participant</u>	Maturity Date/ <u>Type</u>	<u>Interest</u>
07-28-2006	\$3,216,419	Murrieta Valley Unified School District CFD No 2002-1 Riverside CDIAC Number: 2006-0706 Limited tax obligation bond K-12 School Facility	NR	Neg	(BC) Rutan & Tucker LLP (FA) Dolinka Group LLC (PU) Murrieta Valley USD PFA (TR) Zions First Natl Bank	09-01-33 Serial	TIC: NIC:
		Refunding					

LOCAL OBLIGOR INFORMATION

A. FUND BALANCES		B. DELINQUENCY	C. TEETER PLAN
	Authority		

Reserve Principal Amt **Minimum Bond** Capitalized **Bond Reserve** <u>Year</u> 11/12 Interest \$0 Outstanding Reserve **Fund** Fund (%) Rate(%) **Teeter Plan Participant** \$2,926,733 N 2.67

D. AUTHORITY

Issuing AuthorityCDIAC NbrPrincipal AmtMurrieta Valley Unified School District Public Financing Authority2006-0699\$73,790,000.00

2012 MARKS ROOS FISCAL STATUS REPORT

<u>Date</u>	Amount(s)	Issuing Entity, County , Type of Debt, Purpose	Rating(s) <u>Enhancmt</u>	Type of <u>Sale</u>	Role Participant	Maturity Date/ <u>Type</u>	<u>Interest</u>
07-28-2006	\$2,401,058	Murrieta Valley Unified School District CFD No 2002-2 Riverside CDIAC Number: 2006-0707 Limited tax obligation bond K-12 School Facility	NR	Neg	(BC) Rutan & Tucker LLP (FA) Dolinka Group LLC (PU) Murrieta Valley USD PFA (TR) Zions First Natl Bank	09-01-34 Serial	TIC: NIC:
		Refunding					

LOCAL OBLIGOR INFORMATION

A. FUND BALANCES		B. DELINQUENCY	C. TEETER PLAN
	Authority	•	

Reserve Principal Amt **Minimum Bond** Capitalized **Bond Reserve** <u>Year</u> 11/12 Interest \$0 Outstanding Reserve **Fund** Fund (%) Rate(%) **Teeter Plan Participant** \$2,198,562 N 1.54

D. AUTHORITY

Issuing AuthorityCDIAC NbrPrincipal AmtMurrieta Valley Unified School District Public Financing Authority2006-0699\$73,790,000.00

2012 MARKS ROOS FISCAL STATUS REPORT

<u>Date</u>	Amount(s)	Issuing Entity, County, Type of Debt, Purpose	Rating(s) <u>Enhanemt</u>	Type of <u>Sale</u>	Role Participant	Maturity Date/ <u>Type</u>	<u>Interest</u>
07-28-2006	\$4,467,288	Murrieta Valley Unified School District CFD No 2002-3 Riverside CDIAC Number: 2006-0708 Limited tax obligation bond K-12 School Facility	NR	Neg	(BC) Rutan & Tucker LLP (FA) Dolinka Group LLC (PU) Murrieta Valley USD PFA (TR) Zions First Natl Bank	09-01-34 Serial	TIC: NIC:
		Refunding					

LOCAL OBLIGOR INFORMATION

A. FUND BALANCES		B. DELINQUENCY	C. TEETER PLAN
	Authority	•	

	Principal Amt	Minimum Bond	Capitalized	Bond Reserve	Reserve		
<u>Year</u>	Outstanding	Reserve	<u>Interest</u>	Fund	Fund (%)	Rate(%)	Teeter Plan Participant
11/12	\$4,093,034	\$0	\$0	\$0		1.52	N

<u>Issuing Authority</u>	CDIAC Nbr	Principal Amt
Murrieta Valley Unified School District Public Financing Authority	2006-0699	\$73,790,000.00

2012 MARKS ROOS FISCAL STATUS REPORT

<u>Date</u>	Amount(s)	Issuing Entity, County, Type of Debt, Purpose	Rating(s) Enhancmt	Type of <u>Sale</u>	Role Participant	Maturity Date/ <u>Type</u>	<u>Interest</u>
07-28-2006	\$8,479,864	Murrieta Valley Unified School District CFD No 2002-5 Riverside CDIAC Number: 2006-0709 Limited tax obligation bond K-12 School Facility IA B Refunding	NR	Neg	(BC) Rutan & Tucker LLP (FA) Dolinka Group LLC (PU) Murrieta Valley USD PFA (TR) Zions First Natl Bank	09-01-35 Serial	TIC: NIC:

LOCAL OBLIGOR INFORMATION

A. FUND BA	LANCES				Authority	B. DELINQUENCY	C. TEETER PLAN
	Principal Amt	Minimum Bond	Capitalized	Bond Reserve	Reserve		
<u>Year</u>	Outstanding	Reserve	Interest	Fund	Fund (%)	Rate(%)	Teeter Plan Participant
11/12	\$7,758,578	\$0	\$0	\$0	0	2.08	N

Issuing Authority	CDIAC Nbr	Principal Amt
Murrieta Valley Unified School District Public Financing Authority	2006-0699	\$73,790,000.00

2012 MARKS ROOS FISCAL STATUS REPORT

<u>Date</u>	Amount(s)	Issuing Entity, County, Type of Debt, Purpose	Rating(s) Enhancmt	Type of <u>Sale</u>	Role Participant	Maturity Date/ <u>Type</u>	<u>Interest</u>
07-28-2006	\$3,898,469	Murrieta Valley Unified School District CFD No 2003-1 Riverside CDIAC Number: 2006-0710 Limited tax obligation bond K-12 School Facility	NR	Neg	(BC) Rutan & Tucker LLP (FA) Dolinka Group LLC (PU) Murrieta Valley USD PFA (TR) Zions First Natl Bank	09-01-35 Serial	TIC: NIC:
		Refunding					

LOCAL OBLIGOR INFORMATION

A. FUND BA	ALANCES					B. DELINQUENCY	C. TEETER PLAN
					Authority	_	
	Principal Amt	Minimum Bond	Capitalized	Bond Reserve	Reserve		
<u>Year</u>	Outstanding	Reserve	<u>Interest</u>	Fund	Fund (%)	<u>Rate(%)</u>	Teeter Plan Participant
11/12	\$3,581,516	\$0	\$0	\$0		1.61	N

<u>Issuing Authority</u>	CDIAC Nbr	Principal Amt
Murrieta Valley Unified School District Public Financing Authority	2006-0699	\$73,790,000.00

2012 MARKS ROOS FISCAL STATUS REPORT

		Issuing Entity,	Rating(s)	Type o	f	Maturity Date/	
<u>Date</u>	Amount(s)	County, Type of Debt, Purpose	<u>Enhancmt</u>	<u>Sale</u>	Role Participant	<u>Type</u>	<u>Interest</u>
07-28-2006	\$2,037,175	Murrieta Valley Unified School District CFD No 2003-2 Riverside CDIAC Number: 2006-0711 Limited tax obligation bond K-12 School Facility Refunding	NR	Neg	(BC) Rutan & Tucker LLP (FA) Dolinka Group LLC (PU) Murrieta Valley USD PFA (TR) Zions First Natl Bank	09-01-36 Serial	TIC: NIC:

LOCAL OBLIGOR INFORMATION

A. FUND BAI	LANCES					B. DELINQUENCY	C. TEETER PLAN
					Authority		
	Principal Amt	Minimum Bond	Capitalized	Bond Reserve	Reserve		
<u>Year</u>	Outstanding	Reserve	Interest	Fund	Fund (%)	Rate(%)	Teeter Plan Participant
11/12	\$1,874,610	\$0	\$0	\$0		2.63	N

<u>Issuing Authority</u>	CDIAC Nbr	Principal Amt
Murrieta Valley Unified School District Public Financing Authority	2006-0699	\$73,790,000.00

2012 MARKS ROOS FISCAL STATUS REPORT

<u>Date</u>	Amount(s)	Issuing Entity, County, Type of Debt, Purpose	Rating(s) <u>Enhancmt</u>	Type of <u>Sale</u>	Role Participant	Maturity Date/ <u>Type</u>	<u>Interest</u>
11-21-1996	\$7,325,000	Murrieta Water Public Financing Authority Riverside CDIAC Number: 1996-1473 Revenue bond Multiple Capital Improvements, Public Works Sr Lien Series A	S:AAA M:Aaa Ins	Neg	(BC) Bowie Arneson Kadi (FA) Fieldman Rolapp (EN) FSA (TR) US Trust Co of CA (UW) Stone & Youngberg	10-01-21 Comb	TIC: NIC:6.023

YEARLY FISCAL STATUS REPORT INFORMATION

A. FUND BALANCES

B. ISSUANCE FEE

Year
11/12Outstanding
\$0Reserve
\$0Interest
\$0Fund
\$0Issuance Cost
\$0\$0\$0\$0\$0

NR

C. TEETER PLAN D. INVESTMENT CONTRACT (Current Year Only) E. PROFESSIONAL SERVICE FEE (Current Year Only)

MaturityCommissionInterestService<u>Date</u><u>Amount</u><u>Earn</u><u>Type of Service</u><u>Amount</u>

NR

N

F. LOCAL OBLIGORS

Teeter Plan Participant

			Purchase or	Loan Amount		Current Year	Delin	quency	
Type	<u>Issuer</u>	Date of Loan	Loan Amount	Outstanding	CDIAC Nbr	Admin Fees	Rate	Reported	Tax Type
Purchase	Murrieta County Water District CFD No		\$3,360,000.00		1996-1474				
Purchase	Murrieta County Water District CFD No		\$8,930,000.00		1996-1475				
Purchase	Murrieta Water Public Financing Authority		\$4,965,000.00		1996-1908				
		Total	\$17,255,000.00	\$0.00					

2012 MARKS ROOS FISCAL STATUS REPORT

<u>Date</u>	Amount(s)	Issuing Entity, County, Type of Debt, Purpose	Rating(s) <u>Enhancmt</u>	Type of	f <u>Role Participant</u>	Maturity Date/ <u>Type</u>	<u>Interest</u>
11-21-1996	\$4,965,000	Murrieta Water Public Financing Authority Riverside CDIAC Number: 1996-1908 Revenue bond Multiple Capital Improvements, Public Works Jr Lien Series B	NR	Neg	(BC) Bowie Arneson Kadi (FA) Fieldman Rolapp (EN) FSA (TR) US Trust Co of CA (UW) Stone & Youngberg	10-01-21 Comb	TIC: NIC: 6.023

YEARLY FISCAL STATUS REPORT INFORMATION

A. FUND BALANCES	B. ISSUANCE FEE

<u>Year</u> 11/12	Principal Amt Outstanding \$0	Minimum Bond Reserve \$0	Capitalized <u>Interest</u> \$0	Bond Reserve Fund \$0	<u>Issuance Cost</u> \$0	
C. TEETER	PLAN	D. INVESTMENT C	CONTRACT (Current Year	Only)	E. PROFESSIONAL S	ERVICE FEE (Current Year Only)
		Maturity	Commission	Interest		Service
Teeter Plan I	<u>Participant</u>	Date	Amount	<u>Earn</u>	Type of Service	<u>Amount</u>
N			NR	NR		

2012 MARKS ROOS FISCAL STATUS REPORT

<u>Date</u>	Amount(s)	Issuing Entity, County, Type of Debt, Purpose	Rating(s) <u>Enhancmt</u>	Type o <u>Sale</u>	f <u>Role Participant</u>	Maturity Date/ <u>Type</u>	<u>Interest</u>
11-21-1996	\$3,360,000	Murrieta County Water District CFD No 88-1 Riverside CDIAC Number: 1996-1474 Limited tax obligation bond Multiple Capital Improvements, Public Works Refunding	NR	Neg	(BC) Bowie Arneson Kadi (FA) Fieldman Rolapp (PU) Murrieta Water PFA (TR) US Trust Co of CA	10-01-21 Term	TIC: NIC:6.023

LOCAL OBLIGOR INFORMATION

A. FUND BALANCES				B. DELINOUENCY	C. TEETER PLAN
			Authority		
	 	 	D		

	Principal Amt	Minimum Bond	Capitalized	Bond Reserve	Reserve		
<u>Year</u>	Outstanding	Reserve	<u>Interest</u>	Fund	Fund (%)	Rate(%)	Teeter Plan Participant
11/12	\$0	\$0	\$0	\$0		0	N

Issuing Authority	CDIAC Nbr	Principal Amt
Murrieta Water Public Financing Authority	1996-1473	\$7,325,000.00

2012 MARKS ROOS FISCAL STATUS REPORT

<u>Date</u>	Amount(s)	Issuing Entity, County, Type of Debt, Purpose	Rating(s) <u>Enhancmt</u>	Type of <u>Sale</u>	Role Participant	Maturity Date/ <u>Type</u>	<u>Interest</u>
11-21-1996	\$8,930,000	Murrieta County Water District CFD No 88-1 Riverside CDIAC Number: 1996-1475 Limited tax obligation bond Multiple Capital Improvements, Public Works IA No 2 Refunding	NR	Neg	(BC) Bowie Arneson Kadi (FA) Fieldman Rolapp (PU) Murrieta Water PFA (TR) US Trust Co of CA	10-01-21 Term	TIC: NIC:6.023

LOCAL OBLIGOR INFORMATION

A. FUND BAI	LANCES		Authority	B. DELINQUENCY C. TEETER PLAN			
	Principal Amt	Minimum Bond	Capitalized	Bond Reserve	Reserve		
<u>Year</u>	Outstanding	Reserve	Interest	Fund	Fund (%)	Rate(%)	Teeter Plan Participant
11/12	\$0	\$0	\$0	\$0		0	N

Issuing Authority	CDIAC Nbr	Principal Amt
Murrieta Water Public Financing Authority	1996-1473	\$7,325,000.00

2012 MARKS ROOS FISCAL STATUS REPORT

<u>Date</u>	Amount(s)	Issuing Entity, County, Type of Debt, Purpose	Rating(s) Enhancmt	Type of <u>Sale</u>	Role Participant	Maturity Date/ <u>Type</u>	<u>Interest</u>
01-29-1998	\$48,760,000	Palm Desert Financing Authority Riverside CDIAC Number: 1997-1614 Tax allocation bond Multifamily Housing Housing Set-Aside	S:AAA M:Aaa Ins	Neg	(BC) Richards Watson (FA) Munisoft (EN) MBIA Corp (TR) First Trust of CA (UW) Hutchinson Shockey	10-01-27 Comb	TIC: 5.134 NIC:

YEARLY FISCAL STATUS REPORT INFORMATION

B. ISSUANCE FEE A. FUND BALANCES

Minimum Bond Principal Amt Capitalized **Bond Reserve** Year **Outstanding** Reserve Interest **Fund**

Issuance Cost 11/12 \$0 NR \$0

NR

E. PROFESSIONAL SERVICE FEE (Current Year Only) C. TEETER PLAN D. INVESTMENT CONTRACT (Current Year Only)

> Service Commission Maturity Interest Type of Service **Amount Date** Earn **Amount**

NR

F. LOCAL OBLIGORS

Teeter Plan Participant

Purchase or **Current Year** Delinquency Loan Amount Rate Reported **Date of Loan** Loan Amount Outstanding CDIAC Nbr Admin Fees Tax Type **Type** <u>Issuer</u> Loan Palm Desert Redevelopment Agency \$48,760,000.00 \$48,760,000.00 \$0.00 Total

2012 MARKS ROOS FISCAL STATUS REPORT

<u>Date</u>	Amount(s)	Issuing Entity, <u>County, Type of Debt, Purpose</u>	Rating(s) Enhancmt	Type of <u>Sale</u>	f <u>Role Participant</u>	Maturity Date/ <u>Type</u>	<u>Interest</u>
03-10-1998	\$11,020,000	Palm Desert Financing Authority Riverside CDIAC Number: 1997-1688 Tax allocation bond Redevelopment, Multiple Purposes Area No 4	S:AAA M:Aaa Ins	Neg	(BC) Richards Watson (FA) Munisoft (EN) MBIA Corp (TR) First Trust of CA (UW) Kinsell O'Neal	10-01-28 Comb	TIC: NIC:5.123

YEARLY FISCAL STATUS REPORT INFORMATION

A. FUND BALANCES	B. ISSUANCE FEE
------------------	-----------------

<u>Year</u>	Outstanding	<u>Reserve</u>	<u>Interest</u>	<u>Fund</u>	<u>Issuance Cost</u>
11/12	\$8,090,000	\$327,378	\$0	\$327,378	\$0
C. TEETE	R PLAN	D. INVESTMENT	CONTRACT (Current	Year Only)	E. PROFESSIONAL SERVICE FEE (Current Year Only)

MaturityCommissionInterestServiceDateAmountEarnType of ServiceAmountNRNRTrustee\$1,300Disclosure\$750

F. LOCAL OBLIGORS

Teeter Plan Participant

Y

			Purchase or	Loan Amount		Current Year	Delin	quency	
Type	<u>Issuer</u>	Date of Loan	Loan Amount	Outstanding	CDIAC Nbr	Admin Fees	Rate	Reported	Tax Type
Loan	Palm Desert Redevelopment Agency	03-10-1998	\$11,020,000.00	\$8,090,000.00		\$0.00	0	06-30-2012	Increment Tax Revenue
		Total	\$11,020,000.00	\$8,090,000.00					

2012 MARKS ROOS FISCAL STATUS REPORT

Arbitrage Calculation

\$1,500

<u>Date</u>	Amount(s)	Issuing Entity, County, Type of Debt, Purpose	Rating(s) <u>Enhancmt</u>	Type of Sale	f <u>Role Participant</u>	Maturity Date/ <u>Type</u>	<u>Interest</u>
11-28-2001	\$15,695,000	Palm Desert Financing Authority Riverside	S:AAA	Neg	(BC) Richards Watson (FA) Munisoft	10-01-31 Comb	TIC: 4.946 NIC:
		CDIAC Number: 2001-2115	F:AAA		(EN) MBIA Corp	Como	NIC.
		Tax allocation bond			(TR) BNY Mellon Capital		
		Redevelopment, Multiple Purposes Area No 4	Ins		(UW) Kinsell Newcomb		

YEARLY FISCAL STATUS REPORT INFORMATION

A. FUND BALANCES	B. ISSUANCE FEE
A. FUND BALANCES	B. ISSUANCE FEE

<u>Year</u> 11/12	Principal Amt Outstanding \$13,250,000	Minimum Bond <u>Reserve</u> \$1,350,870	Capitalized <u>Interest</u> \$0	Bond Reserve <u>Fund</u> \$1,350,870	<u>Issuance Cost</u> \$0			
C. TEETER PLAN		D. INVESTMENT	CONTRACT (Current	Year Only)	E. PROFESSIONAL SERVICE FEE (Current Year Only)			
		Maturity	Commission	Interest		Service		
Teeter Pla	<u>m Participant</u>	Date	Amount	<u>Earn</u>	Type of Service	<u>Amount</u>		
Y			NR	NR	Trustee	\$1,300		
					Disclosure	\$750		

			Purchase or	Loan Amount		Current rear	Delin	quency	
Type	Issuer	Date of Loan	Loan Amount	Outstanding	CDIAC Nbr	Admin Fees	Rate	Reported	Tax Type
Loan	Palm Desert Redevelopment Agency	11-28-2001	\$15,695,000.00	\$13,250,000.00		\$0.00	0	06-30-2012	Increment Tax Revenue
		Total	\$15,695,000,00	\$13,250,000.00					

2012 MARKS ROOS FISCAL STATUS REPORT

Arbitrage Calculation

\$1,500

<u>Date</u>	Amount(s)	Issuing Entity, County, Type of Debt, Purpose	Rating(s) <u>Enhancmt</u>	Type of <u>Sale</u>	Role Participant	Maturity Date/ <u>Type</u>	Interest
03-13-2002	\$22,070,000	Palm Desert Financing Authority Riverside CDIAC Number: 2001-2136 Tax allocation bond Redevelopment, Multiple Purposes Area No 1	S:AAA F:AAA Ins	Neg	(BC) Richards Watson (FA) Munisoft (EN) MBIA Corp (TR) BNY Mellon Capital (UW) Kinsell Newcomb	04-01-30 Comb	TIC: 5.294 NIC:
		Refunding					

YEARLY FISCAL STATUS REPORT INFORMATION

A. FUND BALANCES B.	B. ISSUANCE FEE
---------------------	-----------------

<u>Year</u> 11/12	Principal Amt Outstanding \$22,070,000	Minimum Bond <u>Reserve</u> \$2,207,000	Capitalized <u>Interest</u> \$0	Bond Reserve <u>Fund</u> \$2,207,000	<u>Issuance Cost</u> \$0		
C. TEETER PLAN		D. INVESTMENT C	ONTRACT (Current Year	Only)	E. PROFESSIONAL SERVICE FEE (Current Year C		
		Maturity	Commission	Interest		Service	
Teeter Plan Pa	articipant	<u>Date</u>	Amount	<u>Earn</u>	Type of Service	<u>Amount</u>	
Y		NR		NR	Trustee	\$1,300	
					Disclosure	\$2,000	

			Purchase or	Loan Amount		Current Year	Delir	iquency	
Type	Issuer	Date of Loan	Loan Amount	Outstanding	CDIAC Nbr	Admin Fees	Rate	Reported	Tax Type
Loan	Palm Desert Redevelopment Agency	03-13-2002	\$22,070,000.00	\$22,070,000.00		\$0.00	0	06-30-2012	Increment Tax Revenue
		Total	\$22,070,000,00	\$22,070,000,00					

2012 MARKS ROOS FISCAL STATUS REPORT

<u>Date</u>	Amount(s)	Issuing Entity, County, Type of Debt, Purpose	Rating(s) Enhancmt	Type of <u>Sale</u>	Role Participant	Maturity Date/ <u>Type</u>	<u>Interest</u>
09-05-2002	\$12,100,000	Palm Desert Financing Authority Riverside	S:AAA	Neg	(BC) Richards Watson (FA) Munisoft	10-01-31 Comb	TIC: 4.867 NIC:
		CDIAC Number: 2002-0439	F:AAA		(EN) MBIA Corp		
		Tax allocation bond			(TR) BNY Mellon Capital		
		Multifamily Housing	Ins		(UW) Hutchinson Shockey		
		Housing Set-Aside					

YEARLY FISCAL STATUS REPORT INFORMATION

A. FUND BALANCES	B. ISSUANCE FEE
A. FUND BALANCES	B. ISSUANCE FEE

<u>Year</u> 11/12	Principal Amt Outstanding \$9,755,000	Minimum Bond <u>Reserve</u> \$783,750	Capitalized <u>Interest</u> \$0	Bond Reserve Fund \$783,750	<u>Issuance Cost</u> \$0	
C. TEETER PLAN		D. INVESTMENT	CONTRACT (Current	Year Only)	E. PROFESSIONAL SERVICE FEE (Current Year Or	nly)
		Maturity	Commission	Interest	Service	
Tooton Dlam I	Doutisinont	D. 4		-	Type of Service Amount	

Amount Amount NR Type of Service **Teeter Plan Participant Date** <u>Earn</u> NR Trustee \$1,300 Disclosure \$1,500

F. LOCAL OBLIGORS

Y

			Purchase or	Loan Amount		Current Year	Delinquency		
Type	Issuer	Date of Loan	Loan Amount	Outstanding	CDIAC Nbr	Admin Fees	Rate	Reported	Tax Type
Loan	Palm Desert Redevelopment Agency	09-05-2002	\$12,100,000.00	\$9,755,000.00		\$0.00	0	06-30-2012	Increment Tax Revenue
		Total	\$12,100,000.00	\$9,755,000.00					

2012 MARKS ROOS FISCAL STATUS REPORT

<u>Date</u>	Amount(s)	Issuing Entity, County, Type of Debt, Purpose	Rating(s) <u>Enhancmt</u>	Type of <u>Sale</u>	Role Participant	Maturity Date/ <u>Type</u>	Interest
07-17-2002	\$17,310,000	Palm Desert Financing Authority Riverside CDIAC Number: 2002-0513 Tax allocation bond Redevelopment, Multiple Purposes Area No 2 Refunding	S:AAA F:AAA Ins	Neg	(BC) Richards Watson (FA) Munisoft (EN) MBIA Corp (TR) BNY Mellon Capital (UW) Kinsell Newcomb	08-01-22 Serial	TIC: 4.704 NIC:

YEARLY FISCAL STATUS REPORT INFORMATION

A. FUND BALANCES B.	B. ISSUANCE FEE
---------------------	-----------------

<u>Year</u> 11/12	Principal Amt Outstanding \$11,180,000	Minimum Bond Reserve \$1,355,500	Capitalized <u>Interest</u> \$0	Bond Reserve <u>Fund</u> \$1,355,500	<u>Issuance Cost</u> \$0		
C. TEETER PLAN		D. INVESTMENT	CONTRACT (Current Y	Year Only)	E. PROFESSIONAL SERVICE FEE (Current Year C		
		Maturity	Commission	Interest		Service	
Teeter Plan I	Participant	<u>Date</u>	<u>Amount</u>	<u>Earn</u>	Type of Service	<u>Amount</u>	
Y			NR	NR	Trustee	\$1,300	
					Disclosure	\$1,800	

			Purchase or	Loan Amount		Current Year	r Delinquency		
Type	<u>Issuer</u>	Date of Loan	Loan Amount	Outstanding	CDIAC Nbr	Admin Fees	Rate	Reported	Tax Type
Loan	Palm Desert Redevelopment Agency	07-11-2002	\$17,310,000.00	\$11,180,000.00		\$0.00	0	06-30-2012	Increment Tax Revenue
		Total	\$17,310,000.00	\$11.180.000.00					

2012 MARKS ROOS FISCAL STATUS REPORT

<u>Date</u>	Amount(s)	Issuing Entity, County, Type of Debt, Purpose	Rating(s) <u>Enhancmt</u>	Type of Sale	f <u>Role Participant</u>	Maturity Date/ <u>Type</u>	<u>Interest</u>
03-12-2003	\$15,745,000	Palm Desert Financing Authority Riverside	S:AAA	Neg	(BC) Richards Watson (FA) Munisoft	08-01-33 Comb	TIC: 4.882 NIC:
		CDIAC Number: 2002-2145	F:AAA		(EN) MBIA Corp	Como	NIC.
		Tax allocation bond			(TR) BNY Mellon Capital		
		Redevelopment, Multiple Purposes Area No 2	Ins		(UW) Kinsell Newcomb		

YEARLY FISCAL STATUS REPORT INFORMATION

A. FUND BALANCES	B. ISSUANCE FEE
A. FUND BALANCES	B. ISSUANCE FE

		Moturity	Commission	Intoract	Service
C. TEETER PI	AN	D. INVESTMENT CO	NTRACT (Current Year C	Only)	E. PROFESSIONAL SERVICE FEE (Current Year Only)
11/12	\$15,745,000	\$1,574,500	\$0	\$1,574,500	\$0
<u>Year</u>	Outstanding	Reserve	Interest	Fund	<u>Issuance Cost</u>
T 7	Principal Amt	Minimum Bona	Capitalized	Bond Reserve	* G .

Maturity Commission Interest **Teeter Plan Participant Type of Service Amount Date Earn Amount** Y NR NR Trustee \$1,300 Disclosure \$750

			Purchase or	Loan Amount		Current Year	Delir	quency	
Type	Issuer	Date of Loan	Loan Amount	Outstanding	CDIAC Nbr	Admin Fees	Rate	Reported	Tax Type
Loan	Palm Desert Redevelopment Agency	03-12-2003	\$15,745,000.00	\$15,745,000.00		\$0.00	0	06-30-2012	Increment Tax Revenue
		Total	\$15,745,000.00	\$15,745,000.00					

2012 MARKS ROOS FISCAL STATUS REPORT

<u>Date</u>	Amount(s)	Issuing Entity, County, Type of Debt, Purpose	Rating(s) <u>Enhancmt</u>	Type of Sale	f <u>Role Participant</u>	Maturity Date/ <u>Type</u>	<u>Interest</u>
07-15-2003	\$19,000,000	Palm Desert Financing Authority Riverside	S:AAA	Neg	(BC) Richards Watson (FA) Munisoft	04-01-30 Comb	TIC: 4.841 NIC:
		CDIAC Number: 2003-0425	F:AAA		(EN) MBIA Corp	Como	MC.
		Tax allocation bond			(TR) BNY Mellon Capital		
		Redevelopment, Multiple Purposes Area No 1	Ins		(UW) Kinsell Newcomb		

YEARLY FISCAL STATUS REPORT INFORMATION

A. FUND BALANCES	B. ISSUANCE FEE
------------------	-----------------

	Principal Amt	Minimum Bond	Capitalized	Bond Reserve	
<u>Year</u>	Outstanding	Reserve	<u>Interest</u>	<u>Fund</u>	Issuance Cost
11/12	\$19,000,000	\$1,901,032	\$0	\$1,901,032	\$0

C. TEETER PLAN

D. INVESTMENT CONTRACT (Current Year Only)

E. PROFESSIONAL SERVICE FEE (Current Year Only)

Service Commission Interest Maturity **Teeter Plan Participant** Type of Service **Amount Date Amount Earn** NR NR Trustee \$1,300 Disclosure \$750

			Purchase or	Loan Amount		Current Year	Delir	quency	
Type	<u>Issuer</u>	Date of Loan	Loan Amount	Outstanding	CDIAC Nbr	Admin Fees	Rate	Reported	Tax Type
Loan	Palm Desert Redevelopment Agency	07-15-2003	\$19,000,000.00	\$19,000,000.00		\$0.00	0	06-30-2012	Increment Tax Revenue
		Total	\$19,000,000.00	\$19,000,000.00					

2012 MARKS ROOS FISCAL STATUS REPORT

<u>Date</u>	Amount(s)	Issuing Entity, County, Type of Debt, Purpose	Rating(s) <u>Enhancmt</u>	Type of Sale	f <u>Role Participant</u>	Maturity Date/ <u>Type</u>	<u>Interest</u>
07-21-2003	\$4,745,000	Palm Desert Financing Authority Riverside	S:AAA	Neg	(BC) Richards Watson (FA) Munisoft	04-01-33 Comb	TIC: 4.752 NIC:
		CDIAC Number: 2003-0426	F:AAA		(EN) MBIA Corp	Como	MC.
		Tax allocation bond			(TR) BNY Mellon Capital		
		Redevelopment, Multiple Purposes Area No 3	Ins		(UW) Kinsell Newcomb		

YEARLY FISCAL STATUS REPORT INFORMATION

A. FUND BALANCES	B. ISSUANCE FEE
A. FUND BALANCES	B. ISSUANCE FE

<u>Year</u> 11/12	Principal Amt Outstanding \$3,805,000	Minimum Bond <u>Reserve</u> \$297,953	Capitalized <u>Interest</u> \$0	Bond Reserve <u>Fund</u> \$297,953	<u>Issuance Cost</u> \$0
C. TEETER I	PLAN	D. INVESTMENT	CONTRACT (Current	Year Only)	E. PROFESSIONAL SERVICE FEE (Current Year Only)

Teeter Plan ParticipantDateCommissionInterestType of ServiceAmountYNRTrustee\$1,800

Disclosure \$750

			Purchase or	Loan Amount		Current Year	Delir	quency	
Type	<u>Issuer</u>	Date of Loan	Loan Amount	Outstanding	CDIAC Nbr	Admin Fees	Rate	Reported	Tax Type
Loan	Palm Desert Redevelopment Agency	07-21-2003	\$4,745,000.00	\$3,805,000.00		\$0.00	0	06-30-2012	Increment Tax Revenue
		Total	\$4,745,000.00	\$3,805,000.00					

2012 MARKS ROOS FISCAL STATUS REPORT

Consultant

\$7,241

<u>Date</u>	Amount(s)	Issuing Entity, County, Type of Debt, Purpose	Rating(s) Enhancmt	Type of <u>Sale</u>	f <u>Role Participant</u>	Maturity Date/ <u>Type</u>	<u>Interest</u>
06-11-2003	\$4,423,000	Palm Desert Financing Authority Riverside CDIAC Number: 2003-0552 Revenue bond Multiple Capital Improvements, Public Works AD Nos 94-2, 94-3 & Utility Undergrounding AD No 01-01	NR	Neg	(BC) Richards Watson (FA) Munisoft (TR) BNY Mellon Capital (UW) Stinson Securities	09-02-28 Comb	TIC: NIC:5.08

YEARLY FISCAL STATUS REPORT INFORMATION

A. FUND BALANCES	B. ISSUANCE FEE

	Principal Amt	Minimum Bond	Capitalized	Bond Reserve				
Year	Outstanding	Reserve	<u>Interest</u>	<u>Fund</u>	Issuance Cost			
11/12	\$2,670,000	\$0	\$0	\$0	\$0			
		D. INTERCONTRACTOR	D. DAVIDOR CONTROL OF			E DDOEESSIONAL SERVICE EEE (C		
C. TEETER	PLAN	D. INVESTMENT	CONTRACT (Current Y	Year Only)	E. PROFESSIONAL	E. PROFESSIONAL SERVICE FEE (Current Year Only)		
		Maturity	Commission	Interest		Service		
Teeter Plan l	Participant	<u>Date</u>	Amount	<u>Earn</u>	Type of Service	<u>Amount</u>		
N		9/2/2028	\$0	\$0	Trustee	\$7,086		

			Purchase or	Loan Amount		Current Year	Delin	quency	
Type	<u>Issuer</u>	Date of Loan	Loan Amount	Outstanding	CDIAC Nbr	Admin Fees	Rate	Reported	Tax Type
Purchase	Palm Desert		\$930,000.00		2003-0553	\$10,033.45			
Purchase	Palm Desert		\$1,153,000.00		2003-0554	\$10,877.28			
Purchase	Palm Desert		\$2,340,000.00		2003-0556	\$22,182.40			
		Total	\$4,423,000.00	\$0.00					

2012 MARKS ROOS FISCAL STATUS REPORT

<u>Date</u>	Amount(s)	Issuing Entity, County, Type of Debt, Purpose	Rating(s) Enhancmt	Type of <u>Sale</u>	Role Participant	Maturity Date/ <u>Type</u>	<u>Interest</u>
06-11-2003	\$930,000	Palm Desert Riverside CDIAC Number: 2003-0553 Special assessment bond Multiple Capital Improvements, Public Works Sunterrace AD No 94-2 Refunding	NR	Neg	(BC) Richards Watson (FA) Munisoft (TR) BNY Mellon Capital (UW) Palm Desert FA	09-02-14 Serial	TIC: NIC:4.423

LOCAL OBLIGOR INFORMATION

A. FUND BA	ALANCES				Authority	B. DELINQUENCY	C. TEETER PLAN
<u>Year</u> 11/12	Principal Amt Outstanding \$225,000	Minimum Bond Reserve \$85,505	Capitalized <u>Interest</u> \$0	Bond Reserve Fund \$85,513	Reserve Fund (%)	<u>Rate(%)</u> 1.32	<u>Teeter Plan Participant</u> N

Issuing Authority	CDIAC Nbr	Principal Amt
Palm Desert Financing Authority	2003-0552	\$4,423,000.00

2012 MARKS ROOS FISCAL STATUS REPORT

<u>Date</u>	Amount(s)	Issuing Entity, County, Type of Debt, Purpose	Rating(s) Enhancmt	Type of <u>Sale</u>	Role Participant	Maturity Date/ <u>Type</u>	Interest
06-11-2003	\$1,153,000	Palm Desert Riverside CDIAC Number: 2003-0554 Special assessment bond Multiple Capital Improvements, Public Works Merano AD No 94-3 Refunding	NR	Neg	(BC) Richards Watson (FA) Munisoft (TR) BNY Mellon Capital (UW) Palm Desert FA	09-02-20 Serial	TIC: NIC:4.924

LOCAL OBLIGOR INFORMATION

A. FUND BALANCES						B. DELINQUENCY	C. TEETER PLAN
<u>Year</u>	Principal Amt Outstanding	Minimum Bond Reserve	Capitalized <u>Interest</u>	Bond Reserve	Authority Reserve <u>Fund (%)</u>	<u>Rate(%)</u>	Teeter Plan Participant
11/12	\$720,000	\$69,180	\$0	\$69,187		0.68	N

Issuing Authority	CDIAC Nbr	Principal Amt
Palm Desert Financing Authority	2003-0552	\$4,423,000.00

2012 MARKS ROOS FISCAL STATUS REPORT

<u>Date</u>	Amount(s)	Issuing Entity, County, Type of Debt, Purpose	Rating(s) Enhancmt	Type of <u>Sale</u>	Role Participant	Maturity Date/ <u>Type</u>	Interest
06-11-2003	\$2,340,000	Palm Desert Riverside CDIAC Number: 2003-0556 Special assessment bond Other Capital Improvements, Public Works Silver Spur Ranch Utility Undergrounding AD No 01-01	NR	Neg	(BC) Richards Watson (FA) Munisoft (TR) BNY Mellon Capital (UW) Palm Desert FA	09-02-28 Serial	TIC: NIC:5.228

LOCAL OBLIGOR INFORMATION

A. FUND BA	ALANCES					B. DELINQUENCY	C. TEETER PLAN
					Authority		
	Principal Amt	Minimum Bond	Capitalized	Bond Reserve	Reserve		
<u>Year</u>	Outstanding	Reserve	Interest	Fund	Fund (%)	<u>Rate(%)</u>	Teeter Plan Participant
11/12	\$1,730,000	\$160,856	\$0	\$163,903		0.5	N

D. AUTHORITY

Issuing AuthorityCDIAC NbrPrincipal AmtPalm Desert Financing Authority2003-0552\$4,423,000.00

2012 MARKS ROOS FISCAL STATUS REPORT

<u>Date</u>	Amount(s)	Issuing Entity, County, Type of Debt, Purpose	Rating(s) <u>Enhancmt</u>	Type of <u>Sale</u>	Role Participant	Maturity Date/ <u>Type</u>	Interest
06-09-2004	\$24,945,000	Palm Desert Financing Authority Riverside CDIAC Number: 2004-0724	S:AAA F:AAA	Neg	(BC) Richards Watson (FA) Munisoft (EN) Ambac	04-01-25 Serial	TIC: 4.884 NIC:
		Tax allocation bond Redevelopment, Multiple Purposes Area No 1 Refunding	Ins		(TR) BNY Mellon Capital (UW) Citigroup Global Markets		

YEARLY FISCAL STATUS REPORT INFORMATION

A. FUND BALANCES B.	B. ISSUANCE FEE
---------------------	-----------------

	Principal Amt	Minimum Bond	Capitalized	Bond Reserve	
<u>Year</u>	Outstanding	Reserve	<u>Interest</u>	<u>Fund</u>	<u>Issuance Cost</u>
11/12	\$17,650,000	\$2,296,230	\$0	\$2,296,230	\$775,475
C. TEETER PLAN		D. INVESTMENT	CONTRACT (Current	Year Only)	E. PROFESSIONAL SERVICE FEE (Current Year Only)
		Maturity	Commission	Interest	Service

Teeter Plan ParticipantMaturityCommissionInterestServiceYDateAmountEarnType of ServiceAmountNRNRTrustee\$1,300Disclosure\$750

			Purchase or	Loan Amount		Current Year	Delir	quency	
Type	Issuer	Date of Loan	Loan Amount	Outstanding	CDIAC Nbr	Admin Fees	Rate	Reported	Tax Type
Loan	Palm Desert Redevelopment Agency	06-24-2004	\$24,945,000.00	\$17,650,000.00		\$0.00	0	06-30-2012	Increment Tax Revenue
		Total	\$24,945,000.00	\$17,650,000.00					

2012 MARKS ROOS FISCAL STATUS REPORT

<u>Date</u>	Amount(s)	Issuing Entity, County, Type of Debt, Purpose	Rating(s) <u>Enhanemt</u>	Type of	f <u>Role Participant</u>	Maturity Date/ <u>Type</u>	<u>Interest</u>
06-22-2006	\$37,780,000	Palm Desert Financing Authority Riverside CDIAC Number: 2006-0631 Revenue bond Redevelopment, Multiple Purposes Area No 1 Series A	S:AAA/A M:Aaa/A3 Ins	Neg	(BC) Richards Watson (FA) Del Rio Advisors (EN) MBIA Corp (TR) Wells Fargo Bank NA (UW) Stone & Youngberg	04-01-30 Comb	TIC: 4.852 NIC:

YEARLY FISCAL STATUS REPORT INFORMATION

A. FUND BALANCES	B. ISSUANCE FEE

	Principal Amt	Minimum Bond	Capitalized	Bond Reserve		
Year	Outstanding	Reserve	Interest	<u>Fund</u>	Issuance Cost	
11/12	\$37,780,000	\$3,840,749	\$0	\$3,840,749	\$0	
C. TEETER PLAN		D. INVESTMENT (CONTRACT (Current	Year Only)	E. PROFESSIONAL SI	ERVICE FEE (Current Year Only)
		Maturity	Commission	Interest		Service
Teeter Plan Pa	rticipant	<u>Date</u>	Amount	<u>Earn</u>	Type of Service	<u>Amount</u>
Y			NR	NR	Trustee	\$900
					Arbitrage Calculation	\$750
					Disclosure	\$375

			Purchase or	Loan Amount		Current Year	Delin	quency	
Type	<u>Issuer</u>	Date of Loan	Loan Amount	Outstanding	CDIAC Nbr	Admin Fees	Rate	Reported	Tax Type
Loan	Palm Desert Redevelopment Agency	06-22-2006	\$37,780,000.00	\$37,780,000.00		\$0.00	0	06-30-2012	Increment Tax Revenue
Purchase	Palm Desert Financing Authority		\$24,540,000.00		2006-0632				
		Total	\$62,320,000.00	\$37,780,000.00					

2012 MARKS ROOS FISCAL STATUS REPORT

		Issuing Entity,	Rating(s)	Type of	f	Maturity Date/	
<u>Date</u>	Amount(s)	County, Type of Debt, Purpose	<u>Enhancmt</u>	Sale	Role Participant	Type	Interest
06-22-2006	\$24,540,000	Palm Desert Financing Authority Riverside CDIAC Number: 2006-0632 Revenue bond Redevelopment, Multiple Purposes Area No 1 Series B Federally Taxable Refunding	S:AAA/A M:Aaa/A3 Ins	Neg	(BC) Richards Watson (FA) Del Rio Advisors (EN) MBIA Corp (TR) Wells Fargo Bank NA (UW) Stone & Youngberg	04-01-16 Comb	TIC: 6.171 NIC:

YEARLY FISCAL STATUS REPORT INFORMATION

A. FUND BALANCES	B. ISSUANCE FEE
------------------	-----------------

<u>Year</u> 11/12	Principal Amt Outstanding \$11,320,000	Minimum Bond Reserve \$2,411,097	Capitalized Interest \$0	Bond Reserve <u>Fund</u> \$2,411,097	<u>Issuance Cost</u> \$0	
C. TEETER PLAN		D. INVESTMENT CO	ONTRACT (Current Year (Only)	E. PROFESSIONAL SE	ERVICE FEE (Current Year Only)
		Maturity	Commission	Interest		Service
Teeter Plan Pa	rticipant	<u>Date</u>	Amount	<u>Earn</u>	Type of Service	<u>Amount</u>
Y			NR	NR	Trustee	\$900
					Disclosure	\$375
					Arbitrage Calculation	\$750

			Purcnase or	Loan Amount		Current rear	Denn	quency	
Type	<u>Issuer</u>	Date of Loan	Loan Amount	Outstanding	CDIAC Nbr	Admin Fees	Rate	Reported	Tax Type
Loan	Palm Desert Redevelopment Agency	06-22-2006	\$24,540,000.00	\$11,320,000.00		\$0.00	0	06-30-2012	Increment Tax Revenue
		Total	\$24,540,000.00	\$11,320,000.00					

2012 MARKS ROOS FISCAL STATUS REPORT

<u>Date</u>	Amount(s)	Issuing Entity, County, Type of Debt, Purpose	Rating(s) Enhancmt	Type of <u>Sale</u>	Role Participant	Maturity Date/ <u>Type</u>	<u>Interest</u>
06-27-2006	\$41,340,000	Palm Desert Financing Authority Riverside CDIAC Number: 2006-0633 Revenue bond Redevelopment, Multiple Purposes Area No 2 Series A Refunding	S:AAA M:Aaa/Baa2 Ins	Neg	(BC) Richards Watson (FA) Del Rio Advisors (EN) Ambac (TR) Wells Fargo Bank NA (UW) Citigroup Global Markets	08-01-36 Comb	TIC: 5.1 NIC:

YEARLY FISCAL STATUS REPORT INFORMATION

A. FUND RALANCES	B. ISSUANCE FEE

<u>Year</u> 11/12	Principal Amt Outstanding \$40,055,000	Minimum Bond Reserve \$1,461,000	Capitalized <u>Interest</u> \$0	Bond Reserve <u>Fund</u> \$1,461,000	<u>Issuance Cost</u> \$0			
C. TEETER PLAN		D. INVESTMENT CONTRACT (Current Year Only) Maturity Commission Interest			E. PROFESSIONAL SERVICE FEE (Current Year Only) Service			
Teeter Plan Participant		<u>Date</u>	<u>Amount</u>	<u>Earn</u>	Type of Service	<u>Amount</u>		
Y			NR	NR	Trustee	\$1,800		
					Disclosure	\$375		
					Arbitrage Calculation	\$750		

		Purchase o		Loan Amount		Current Year	Delinquency		
Type	<u>Issuer</u>	Date of Loan	Loan Amount	Outstanding	CDIAC Nbr	Admin Fees	Rate	Reported	Tax Type
Loan	Palm Desert Redevelopment Agency	06-27-2006	\$41,340,000.00	\$40,055,000.00		\$0.00	0	06-30-2012	Increment Tax Revenue
Purchase	Palm Desert Financing Authority		\$1,567,118.00		2006-0928				
Purchase	Palm Desert Financing Authority		\$7,775,000.00		2006-0929				
Purchase	Palm Desert Financing Authority		\$16,936,095.00		2006-0930				
		Total	\$67,618,213.00	\$40,055,000.00					

2012 MARKS ROOS FISCAL STATUS REPORT

MISCELLANEOUS

The following are no longer reportable: 2006-0928 Matured on 8-1-2010 10/11 FY 2006-0929 Other-Special Escrow Fund on 6-29-2011 10/11 FY Leaving 1 Loan and 1 Authority report outstanding.



2012 MARKS ROOS FISCAL STATUS REPORT

Arbitrage Calculation

\$750

<u>Date</u>	Amount(s)	Issuing Entity, <u>County, Type of Debt, Purpose</u>	Rating(s) Enhanemt	Type of <u>Sale</u>	Role Participant	Maturity Date/ <u>Type</u>	<u>Interest</u>
06-27-2006	\$16,936,095	Palm Desert Financing Authority Riverside CDIAC Number: 2006-0930 Revenue bond Redevelopment, Multiple Purposes Area No 2 Sub Series D	M:Baa3	Neg	(BC) Richards Watson (FA) Del Rio Advisors (TR) Wells Fargo Bank NA (UW) Citigroup Global Markets	08-01-35 Serial	TIC: 5.863 NIC:

YEARLY FISCAL STATUS REPORT INFORMATION

A. FUND BALANCES	B. ISSUANCE FEE
------------------	-----------------

<u>Year</u> 11/12	Principal Amt Outstanding \$35,125,000	Minimum Bond <u>Reserve</u> \$1,693,609	Capitalized <u>Interest</u> \$0	Bond Reserve <u>Fund</u> \$1,696,100	<u>Issuance Cost</u> \$0		
C. TEETER PLAN		D. INVESTMENT	CONTRACT (Current	Year Only)	E. PROFESSIONAL	SERVICE FEE (Cu	rrent Year Only)
		Maturity	Commission	Interest		Service	
Teeter Plan	Participant	<u>Date</u>	Amount	<u>Earn</u>	Type of Service	<u>Amount</u>	
Y			NR	NR	Trustee	\$1,800	
					Disclosure	\$375	

F. LOCAL OBLIGORS

			Purchase or	Loan Amount		Current Year	Delir	quency	
Type	Issuer	Date of Loan	Loan Amount	Outstanding	CDIAC Nbr	Admin Fees	Rate	Reported	Tax Type
Loan	Palm Desert Redevelopment Agency	06-27-2006	\$16,936,095.00	\$35,125,000.00		\$0.00	0		Increment Tax Revenue
		Total	\$16,936,095,00	\$35,125,000,00					

MISCELLANEOUS

Outstanding balance includes the accreted value.

2012 MARKS ROOS FISCAL STATUS REPORT

<u>Kole Participant</u>	<u>Type</u>	<u>Interest</u>
(FA) Del Rio Advisors (EN) MBIA Corp (TR) Wells Fargo Bank NA	04-01-41 Comb	TIC: 5.206 NIC:
	Neg (BC) Richards Watson (FA) Del Rio Advisors (EN) MBIA Corp (TR) Wells Fargo Bank NA	(FA) Del Rio Advisors Comb (EN) MBIA Corp (TR) Wells Fargo Bank NA

YEARLY FISCAL STATUS REPORT INFORMATION

A. FUND BALANCES	B. ISSUANCE FEE

	Principal Amt	Minimum Bond	Capitalized	Bond Reserve		
Year	Outstanding	Reserve	<u>Interest</u>	<u>Fund</u>	Issuance Cost	
11/12	\$11,490,000	\$979,089	\$0	\$979,089	\$0	
C. TEETER P	LAN	D. INVESTMENT C	CONTRACT (Current Year	r Only)	E. PROFESSIONAL SI	ERVICE FEE (Current Year Only)
		Maturity	Commission	Interest		Service
Teeter Plan Pa	rticipant	<u>Date</u>	<u>Amount</u>	<u>Earn</u>	Type of Service	<u>Amount</u>
Y			NR	NR	Trustee	\$900
					Disclosure	\$250
					Arbitrage Calculation	\$500

			Purchase or	Loan Amount		Current Year	Delin	quency	
Type	<u>Issuer</u>	Date of Loan	Loan Amount	Outstanding	CDIAC Nbr	Admin Fees	Rate	Reported	Tax Type
Loan	Palm Desert Redevelopment Agency	06-27-2006	\$11,915,000.00	\$11,490,000.00		\$0.00	0	06-30-2012	Increment Tax Revenue
Purchase	Palm Desert Financing Authority		\$383,660.00		2006-1016				
Purchase	Palm Desert Financing Authority		\$2,760,866.00		2006-1017				
		Total	\$15,059,526.00	\$11,490,000.00					



2012 MARKS ROOS FISCAL STATUS REPORT

Arbitrage Calculation

\$500

<u>Date</u>	Amount(s)	Issuing Entity, County, Type of Debt, Purpose	Rating(s) Enhancmt	Type of Sale	Role Participant	Maturity Date/ <u>Type</u>	<u>Interest</u>
06-27-2006	\$383,660	Palm Desert Financing Authority Riverside CDIAC Number: 2006-1016 Tax allocation bond Redevelopment, Multiple Purposes Area No 3 Sr Series B	S:AAA/BBB+ M:Aaa/Baa2	Neg	(BC) Richards Watson (FA) Del Rio Advisors (EN) MBIA Corp (TR) Wells Fargo Bank NA (UW) Citigroup Global Markets	04-01-28 Serial	TIC: 5.702 NIC:

YEARLY FISCAL STATUS REPORT INFORMATION

A. FUND BALANCES	B. ISSUANCE FEE
A. FUND BALANCES	B. ISSUANCE FEE

<u>Year</u> 11/12	Outstanding \$960,000	Reserve \$70,588	Capitalized <u>Interest</u> \$0	Fund \$70,588	<u>Issuance Cost</u> \$0	
C. TEETER PLAN		D. INVESTMENT	CONTRACT (Current '	Year Only)	E. PROFESSIONAL	SERVICE FEE (Current Year Only)
		Maturity	Commission	Interest		Service
Teeter Plan Pa	articipant	<u>Date</u>	Amount	<u>Earn</u>	Type of Service	<u>Amount</u>
Y			NR	NR	Trustee	\$900
					Disclosure	\$250

F. LOCAL OBLIGORS

			Purchase or	Loan Amount		Current Year	Delin	quency	
Type	<u>Issuer</u>	Date of Loan	Loan Amount	Outstanding	CDIAC Nbr	Admin Fees	Rate	Reported	Tax Type
Loan	Palm Desert Redevelopment Agency	06-27-2006	\$383,660.00	\$960,000.00		\$0.00	0	06-30-2012	Increment Tax Revenue
		Total	\$383,660.00	\$960,000.00					

MISCELLANEOUS

Accreted value of principal outstanding reported.

2012 MARKS ROOS FISCAL STATUS REPORT

<u>Date</u>	Amount(s)	Issuing Entity, County, Type of Debt, Purpose	Rating(s) Enhancmt	Type of Sale	Role Participant	Maturity Date/ <u>Type</u>	<u>Interest</u>
06-27-2006	\$2,760,866	Palm Desert Financing Authority Riverside CDIAC Number: 2006-1017 Tax allocation bond Redevelopment, Multiple Purposes Area No 3 Sub Series C	M:Baa3	Neg	(BC) Richards Watson (FA) Del Rio Advisors (TR) Wells Fargo Bank NA (UW) Citigroup Global Markets	04-01-34 Serial	TIC: 6.004 NIC:

YEARLY FISCAL STATUS REPORT INFORMATION

A. FUND BALANCES	B. ISSUANCE FEE
------------------	-----------------

	Principal Amt	Minimum Bond	Capitalized	Bond Reserve		
<u>Year</u>	Outstanding	Reserve	Interest	<u>Fund</u>	Issuance Cost	
11/12	\$8,065,000	\$276,087	\$0	\$276,087	\$0	
C. TEETER	R PLAN	D. INVESTMENT	CONTRACT (Current	Year Only)	E. PROFESSIONAL SI	ERVICE FEE (Current Year Only)
		Maturity	Commission	Interest		Service
Teeter Plan	<u>Participant</u>	<u>Date</u>	Amount	<u>Earn</u>	Type of Service	<u>Amount</u>
Y			NR	NR	Trustee	\$1,800
					Disclosure	\$250
					Arbitrage Calculation	\$500

F. LOCAL OBLIGORS

			Purchase or	Loan Amount		Current Year	Delir	quency	
Type	<u>Issuer</u>	Date of Loan	Loan Amount	Outstanding	CDIAC Nbr	Admin Fees	Rate	Reported	Tax Type
Loan	Palm Desert Redevelopment Agency	06-27-2006	\$2,760,866.00	\$8,065,000.00		\$0.00	0	06-30-2012	Increment Tax Revenue
		Total	\$2,760,866,00	\$8,065,000,00					

MISCELLANEOUS

Accreted value of prinicpal issued is reported.

2012 MARKS ROOS FISCAL STATUS REPORT

Arbitrage Calculation

\$750

<u>Date</u>	Amount(s)	Issuing Entity, County, Type of Debt, Purpose	Rating(s) Enhancmt	Type of <u>Sale</u>	f <u>Role Participant</u>	Maturity Date/ <u>Type</u>	<u>Interest</u>
07-13-2006	\$14,610,000	Palm Desert Financing Authority Riverside CDIAC Number: 2006-0635 Tax allocation bond Redevelopment, Multiple Purposes Area No 4 Series A Refunding	S:AAA/A- M:Aaa/A3	Neg	(BC) Richards Watson (FA) Del Rio Advisors (EN) MBIA Corp (TR) Wells Fargo Bank NA (UW) Wedbush Morgan Sec	10-01-34 Comb	TIC: 4.448 NIC:

YEARLY FISCAL STATUS REPORT INFORMATION

<u>Year</u> 11/12	Principal Amt Outstanding \$13,085,000	Minimum Bond <u>Reserve</u> \$1,203,461	Capitalized Interest \$0	Bond Reserve <u>Fund</u> \$1,203,461	<u>Issuance Cost</u> \$0			
C. TEETER PLAN		D. INVESTMENT CONTRACT (Current Year Only)			E. PROFESSIONAL SERVICE FEE (Current Year Only)			
		Maturity	Commission	Interest		Service		
Teeter Plan Pa	articipant	<u>Date</u>	Amount	<u>Earn</u>	Type of Service	<u>Amount</u>		
Y			NR	NR	Trustee	\$900		
					Disclosure	\$375		

			Purchase or	Loan Amount		Current Year	Delin	quency	
Type	Issuer	Date of Loan	Loan Amount	Outstanding	CDIAC Nbr	Admin Fees	Rate	Reported	Tax Type
Loan	Palm Desert Redevelopment Agency	07-13-2006	\$14,610,000.00	\$13,085,000.00		\$0.00	0		Increment Tax Revenue
Purchase	Palm Desert Financing Authority		\$4,633,089.00		2006-1008				
		Total	\$19,243,089.00	\$13,085,000.00					



2012 MARKS ROOS FISCAL STATUS REPORT

<u>Date</u>	Amount(s)	Issuing Entity, County , Type of Debt, Purpose	Rating(s) <u>Enhancmt</u>	Type of <u>Sale</u>	f <u>Role Participant</u>	Maturity Date/ <u>Type</u>	<u>Interest</u>
07-13-2006	\$4,633,089	Palm Desert Financing Authority Riverside CDIAC Number: 2006-1008 Tax allocation bond Redevelopment, Multiple Purposes Area No 4 Series B	S:AAA/A-M:Aaa/A3	Neg	(BC) Richards Watson (FA) Del Rio Advisors (EN) MBIA Corp (TR) Wells Fargo Bank NA (UW) Wedbush Morgan Sec	10-01-34 Serial	TIC: 5.482 NIC:

YEARLY FISCAL STATUS REPORT INFORMATION

A. FUND BALANCES	B. ISSUANCE FEE

<u>Year</u> 11/12	Principal Amt Outstanding \$15,735,000	Minimum Bond <u>Reserve</u> \$855,163	Capitalized Interest \$0	Bond Reserve Fund \$855,163	<u>Issuance Cost</u> \$0	
C. TEETER P	PLAN	D. INVESTMENT CO	ONTRACT (Current Year	Only)	E. PROFESSIONAL SI	ERVICE FEE (Current Year Only)
		Maturity	Commission	Interest		Service
Teeter Plan Pa	<u>rticipant</u>	Date	Amount	<u>Earn</u>	Type of Service	<u>Amount</u>
Y			NR	NR	Trustee	\$900
					Disclosure	\$375
					Arbitrage Calculation	\$750

F. LOCAL OBLIGORS

			Purchase or	Loan Amount		Current Year	Delin	quency	
Type	<u>Issuer</u>	Date of Loan	Loan Amount	Outstanding	CDIAC Nbr	Admin Fees	Rate	Reported	Tax Type
Loan	Palm Desert Redevelopment Agency	07-13-2006	\$4,633,089.00	\$15,735,000.00		\$0.00	0	06-30-2012	Increment Tax Revenue
		Total	\$4,633,089.00	\$15,735,000.00					

MISCELLANEOUS

Outstanding balance includes the accreted value.

2012 MARKS ROOS FISCAL STATUS REPORT

Arbitrage Calculation

\$1,500

<u>Date</u>	Amount(s)	Issuing Entity, <u>County, Type of Debt, Purpose</u>	Rating(s) Enhancmt	Type of <u>Sale</u>	Role Participant	Maturity Date/ <u>Type</u>	<u>Interest</u>
12-13-2006	\$32,600,000	Palm Desert Financing Authority Riverside CDIAC Number: 2006-1335 Tax allocation bond Redevelopment, Multiple Purposes Area No 1 Refunding	S:AAA/A M:Aaa/A3 Ins	Neg	(BC) Richards Watson (FA) Del Rio Advisors (EN) MBIA Corp (TR) Wells Fargo Bank NA (UW) Stone & Youngberg	04-01-18 Serial	TIC: 3.903 NIC:

YEARLY FISCAL STATUS REPORT INFORMATION

A. FUND BALANCES	B. ISSUANCE FEE
------------------	-----------------

<u>Year</u> 11/12	Principal Amt Outstanding \$19,925,000	Minimum Bond <u>Reserve</u> \$32,600,000	Capitalized <u>Interest</u> \$0	Bond Reserve <u>Fund</u> \$3,260,000	<u>Issuance Cost</u> \$0			
C. TEETER PLAN		D. INVESTMENT CONTRACT (Current Year Only)			E. PROFESSIONAL SERVICE FEE (Current Year Only)			
		Maturity	Commission	Interest	Service			
Teeter Plan Pa	articipant	<u>Date</u>	<u>Amount</u>	<u>Earn</u>	Type of Service	<u>Amount</u>		
Y			NR	NR	Trustee	\$1,300		
					Disclosure	\$750		

			Purchase or	Loan Amount		Current Year	Delir	iquency	
Type	<u>Issuer</u>	Date of Loan	Loan Amount	Outstanding	CDIAC Nbr	Admin Fees	Rate	Reported	Tax Type
Loan	Palm Desert Redevelopment Agency	01-05-2007	\$32,600,000.00	\$19,925,000.00		\$0.00	0	06-30-2012	Increment Tax Revenue
		Total	\$32,600,000.00	\$19.925.000.00					

2012 MARKS ROOS FISCAL STATUS REPORT

<u>Date</u>	Amount(s)	Issuing Entity, County, Type of Debt, Purpose	Rating(s) Enhancmt	Type of <u>Sale</u>	f <u>Role Participant</u>	Maturity Date/ <u>Type</u>	<u>Interest</u>
01-25-2007	\$86,155,000	Palm Desert Financing Authority Riverside CDIAC Number: 2006-1484 Tax allocation bond Multifamily Housing Areas No 1 thru 4 Refunding	M:Aaa/A2 F:AAA Ins	Neg	(BC) Richards Watson (FA) Del Rio Advisors (EN) MBIA Corp (TR) Wells Fargo Bank NA (UW) Hutchinson Shockey	10-01-27 Serial	TIC: 4.181 NIC:

YEARLY FISCAL STATUS REPORT INFORMATION

A. FUND BALANCES	B. ISSUANCE FEE
------------------	-----------------

	Principal Amt	Minimum Bond	Capitalized	Bond Reserve	
<u>Year</u>	Outstanding	Reserve	<u>Interest</u>	<u>Fund</u>	<u>Issuance Cost</u>
11/12	\$71,685,000	\$7,544,640	\$0	\$7,544,640	\$0
C. TEETER	PLAN	D. INVESTMENT	CONTRACT (Current	Year Only)	E. PROFESSIONAL SERVICE FEE (Current Year Only)
		Maturity	Commission	Interest	Service

Teeter Plan ParticipantDateAmount
NREarn
NRType of Service
EarnAmount
Trustee\$1,800YNRTrustee\$1,800Disclosure\$750

Disclosure \$/50
Arbitrage Calculation \$1,500

			Purchase or	Loan Amount		Current Year	Delii	iquency	
Type	<u>Issuer</u>	Date of Loan	Loan Amount	Outstanding	CDIAC Nbr	Admin Fees	Rate	Reported	Tax Type
Loan	Palm Desert Redevelopment Agency	01-25-2007	\$86,155,000.00	\$71,685,000.00			0	06-30-2012	Increment Tax Revenue
		Total	\$86,155,000.00	\$71,685,000,00					

2012 MARKS ROOS FISCAL STATUS REPORT

<u>Date</u>	Amount(s)	Issuing Entity, County, Type of Debt, Purpose	Rating(s) <u>Enhancmt</u>	Type of <u>Sale</u>	Role Participant	Maturity Date/ <u>Type</u>	Interest
06-20-2001	\$10,745,000	Perris Public Financing Authority Riverside CDIAC Number: 2001-0628 Tax allocation bond Redevelopment, Multiple Purposes Series A Refunding	S:A-	Neg	(BC) Burke Williams (FA) Rod Gunn (TR) Wells Fargo Bank NA (UW) OConnor & Co Sec	10-01-31 Comb	TIC: NIC:5.796

YEARLY FISCAL STATUS REPORT INFORMATION

A. FUND BALANCES	B. ISSUANCE FEE
------------------	-----------------

<u>Year</u> 11/12	Principal Amt Outstanding \$8,600,000	Minimum Bond Reserve \$738,475	Capitalized <u>Interest</u> \$0	Bond Reserve <u>Fund</u> \$741,851	Issuance Cost \$0			
C. TEETER PLAN		D. INVESTMENT	CONTRACT (Current	Year Only)	E. PROFESSIONAL SERVICE FEE (Current Year Only)			
		Maturity	Commission	Interest		Service		
Teeter Plan Pa	articipant	<u>Date</u>	<u>Amount</u>	<u>Earn</u>	Type of Service	<u>Amount</u>		
Y			NR	NR	Trustee	\$500		
					Disclosure	\$500		

			Purchase or	Loan Amount		Current Year	Delin	quency	
Type	<u>Issuer</u>	Date of Loan	Loan Amount	Outstanding	CDIAC Nbr	Admin Fees	Rate	Reported	Tax Type
Purchase	Perris Public Financing Authority		\$1,280,000.00		2001-1481				
Loan	Perris Redevelopment Agency	06-20-2001	\$4,275,000.00	\$3,400,000.00		\$0.00	0	06-30-2012	Increment Tax Revenue
Loan	Perris Redevelopment Agency	06-20-2001	\$6,470,000.00	\$5,200,000.00		\$0.00	0	06-30-2012	Increment Tax Revenue
		Total	\$12,025,000.00	\$8,600,000.00					

2012 MARKS ROOS FISCAL STATUS REPORT

<u>Date</u>	Amount(s)	Issuing Entity, County, Type of Debt, Purpose	Rating(s) Enhancmt	Type of <u>Sale</u>	Role Participant	Maturity Date/ <u>Type</u>	<u>Interest</u>
06-20-2001	\$1,280,000	Perris Public Financing Authority Riverside CDIAC Number: 2001-1481 Tax allocation bond Redevelopment, Multiple Purposes Series B	NR	Neg	(BC) Burke Williams (FA) Rod Gunn (TR) Wells Fargo Bank NA (UW) OConnor & Co Sec	10-01-31 Term	TIC: NIC:6.792

YEARLY FISCAL STATUS REPORT INFORMATION

A. FUND BALANCES

B. ISSUANCE FEE

Year
11/12Outstanding
\$1,220,000Reserve
\$113,325Interest
\$0Fund
\$113,842Issuance Cost
\$0

C. TEETER PLAN

D. INVESTMENT CONTRACT (Current Year Only)

E. PROFESSIONAL SERVICE FEE (Current Year Only)

Service Commission Maturity Interest **Teeter Plan Participant Type of Service Amount Date Amount Earn** NR NR Trustee \$500 Disclosure \$500

			Purchase or	Loan Amount		Current Year	Delin	quency	
Type	Issuer	Date of Loan	Loan Amount	Outstanding	CDIAC Nbr	Admin Fees	Rate	Reported	Tax Type
Loan	Perris Redevelopment Agency	06-20-2001	\$1,280,000.00	\$1,220,000.00			0	06-30-2012	Increment Tax Revenue
		Total	\$1,280,000.00	\$1,220,000.00					

2012 MARKS ROOS FISCAL STATUS REPORT

Disclosure

\$1,000

<u>Date</u>	Amount(s)	Issuing Entity, County, Type of Debt, Purpose	Rating(s) Enhancmt	Type of <u>Sale</u>	Role Participant	Maturity Date/ <u>Type</u>	<u>Interest</u>
07-16-2002	\$6,335,000	Perris Public Financing Authority Riverside CDIAC Number: 2002-1393 Tax allocation bond Redevelopment, Multiple Purposes Central & North Refunding	S:AAA M:Aaa Ins	Neg	(BC) Burke Williams (FA) Rod Gunn (EN) MBIA Corp (TR) Wells Fargo Bank NA (UW) O'Connor SWS Securities	10-01-31 Comb	TIC: NIC:4.956

YEARLY FISCAL STATUS REPORT INFORMATION

A. FUND BALANCES	B. ISSUANCE FEE
------------------	-----------------

<u>Year</u> 11/12	Principal Amt Outstanding \$5,130,000	Minimum Bond <u>Reserve</u> \$414,250	Capitalized <u>Interest</u> \$0	Bond Reserve Fund \$414,590	<u>Issuance Cost</u> \$0			
C. TEETER PLAN		D. INVESTMENT O	CONTRACT (Current Year	Only)	E. PROFESSIONAL SERVICE FEE (Current Year Only)			
		Maturity	Commission	Interest		Service		
Teeter Plan P	articipant	<u>Date</u>	Amount	<u>Earn</u>	Type of Service	<u>Amount</u>		
Y			NR	NR	Trustee	\$500		

			Purchase or	Loan Amount		Current Year	Delir	quency	
Type	<u>Issuer</u>	Date of Loan	Loan Amount	Outstanding	CDIAC Nbr	Admin Fees	Rate	Reported	Tax Type
Loan	Perris Redevelopment Agency	07-16-2002	\$6,335,000.00	\$5,130,000.00			0	06-30-2012	Increment Tax Revenue
		Total	\$6,335,000.00	\$5,130,000.00					

2012 MARKS ROOS FISCAL STATUS REPORT

Arbitrage Calculation

<u>Date</u>	Amount(s)	Issuing Entity, County, Type of Debt, Purpose	Rating(s) <u>Enhancmt</u>	Type of <u>Sale</u>	Role Participant	Maturity Date/ <u>Type</u>	<u>Interest</u>
08-27-2002	\$3,505,000	Perris Public Financing Authority Riverside CDIAC Number: 2002-1482 Tax allocation bond Redevelopment, Multiple Purposes Series B Refunding	S:AAA M:Aaa Ins	Neg	(BC) Burke Williams (FA) Rod Gunn (EN) MBIA Corp (TR) Wells Fargo Bank NA (UW) O'Connor SWS Securities	10-01-31 Comb	TIC: NIC:5.092

YEARLY FISCAL STATUS REPORT INFORMATION

A. FUND BALANCES	B. ISSUANCE FEE

<u>Year</u> 11/12	Principal Amt Outstanding \$2,835,000	Minimum Bond <u>Reserve</u> \$226,500	Capitalized <u>Interest</u> \$0	Bond Reserve Fund \$226,900	<u>Issuance Cost</u> \$0	
C. TEETER	PLAN	D. INVESTMENT C	ONTRACT (Current Year	Only)	E. PROFESSIONAL	SERVICE FEE (Current Year Only)
		Maturity	Commission	Interest		Service
Teeter Plan P	articipant	<u>Date</u>	<u>Amount</u>	<u>Earn</u>	Type of Service	<u>Amount</u>
Y			NR	NR	Trustee	\$500
					Disclosure	\$500

			Purchase or	Loan Amount		Current Year	Delir	quency	
Type	<u>Issuer</u>	Date of Loan	Loan Amount	Outstanding	CDIAC Nbr	Admin Fees	Rate	Reported	Tax Type
Loan	Perris Redevelopment Agency	08-27-2002	\$3,505,000.00	\$2,835,000.00			0	06-30-2012	Increment Tax Revenue
Purchase	Perris Public Financing Authority		\$3,235,000.00		2002-1682				
		Total	\$6,740,000.00	\$2,835,000.00					

2012 MARKS ROOS FISCAL STATUS REPORT

<u>Date</u>	Amount(s)	Issuing Entity, County, Type of Debt, Purpose	Rating(s) Enhancmt	Type of <u>Sale</u>	Role Participant	Maturity Date/ <u>Type</u>	<u>Interest</u>
08-27-2002	\$3,235,000	Perris Public Financing Authority Riverside CDIAC Number: 2002-1682 Tax allocation bond Redevelopment, Multiple Purposes Series C	S:BBB	Neg	(BC) Burke Williams (FA) Rod Gunn (TR) Wells Fargo Bank NA (UW) O'Connor SWS Securities	10-01-31 Comb	TIC: NIC:5.092

YEARLY FISCAL STATUS REPORT INFORMATION

A. FUND BALANCES	B. ISSUANCE FEE
------------------	-----------------

<u>Year</u> 11/12	Principal Amt Outstanding \$2,660,000	Minimum Bond <u>Reserve</u> \$226,775	Capitalized <u>Interest</u> \$0	Bond Reserve <u>Fund</u> \$227,775	<u>Issuance Cost</u> \$0	
C. TEETER P	PLAN	D. INVESTMENT O	CONTRACT (Current	Year Only)	E. PROFESSIONAL SI	ERVICE FEE (Current Year Only)
		Maturity	Commission	Interest		Service
Teeter Plan Pa	articipant	Date	Amount	<u>Earn</u>	Type of Service	<u>Amount</u>
Y			NR	NR	Trustee	\$500
					Disclosure	\$500
					Arbitrage Calculation	\$638

			Purchase or	Loan Amount Current Year Delinquen		quency			
Type	Issuer	Date of Loan	Loan Amount	Outstanding	CDIAC Nbr	Admin Fees	Rate	Reported	Tax Type
Loan	Perris Redevelopment Agency	08-27-2002	\$3,235,000.00	\$2,660,000.00			0	06-30-2012	Increment Tax Revenue
		Total	\$3,235,000.00	\$2,660,000.00					

2012 MARKS ROOS FISCAL STATUS REPORT

<u>Date</u>	Amount(s)	Issuing Entity, County, Type of Debt, Purpose	Rating(s) <u>Enhancmt</u>	Type of	f <u>Role Participant</u>	Maturity Date/ <u>Type</u>	<u>Interest</u>
09-30-2003	\$12,380,000	Perris Public Financing Authority Riverside CDIAC Number: 2003-1691 Revenue bond Multiple Capital Improvements, Public Works May Farms CED No 2001-1	NR	Neg	(BC) Aleshire & Wynder (FA) Rod Gunn (TR) Wells Fargo Bank NA (UW) O'Connor SW Securities	09-01-33 Comb	TIC: 6.276 NIC:

YEARLY FISCAL STATUS REPORT INFORMATION

A. FUND BALANCES	B. ISSUANCE FEE

	Principal Amt	Minimum Bond	Capitalized	Bond Reserve		
Year	Outstanding	Reserve	Interest	<u>Fund</u>	Issuance Cost	
11/12	\$11,765,000	\$1,101,875	\$0	\$1,104,761	\$0	
C. TEE	TER PLAN	D. INVESTMENT	CONTRACT (Current	Year Only)	E. PROFESSIONAL S	ERVICE FEE (Current Year Only)
		Maturity	Commission	Interest		Service
Teeter P	lan Participant	<u>Date</u>	<u>Amount</u>	<u>Earn</u>	Type of Service	<u>Amount</u>
N			NR	NR	Administration	\$21,000
					County Government	\$895
					Trustee	\$4,680
					Legal, Law Firm	\$1,800
					Consultant	\$12,477

			Purchase or	urchase or Loan Amount		Current rear Dennquency		quency	
<u>Tvpe</u>	<u>Issuer</u>	Date of Loan	Loan Amount	Outstanding	CDIAC Nbr	Admin Fees	Rate	Reported	Tax Type
Purchase	Perris CFD No 2001-1		\$1,500,000.00		2003-1692	\$12,818.04			
Purchase	Perris CFD No 2001-1		\$4,345,000.00		2003-1693	\$13,563.11			
Purchase	Perris CFD No 2001-1		\$6,535,000.00		2003-1694	\$14,470.62			
		Total	\$12,380,000.00	\$0.00					

2012 MARKS ROOS FISCAL STATUS REPORT

<u>Date</u>	Amount(s)	Issuing Entity, County, Type of Debt, Purpose	Rating(s) Enhancmt	Type of	f Role Participant	Maturity Date/ <u>Type</u>	<u>Interest</u>
Date	rimount(s)	County, Type of Dest, Turpose			role 1 articipant	<u> </u>	
09-30-2003	\$1,500,000	Perris CFD No 2001-1 Riverside CDIAC Number: 2003-1692 Limited tax obligation bond Multiple Capital Improvements, Public Works May Farms IA No 1 Series A	NR	Neg	(BC) Aleshire & Wynder (FA) Rod Gunn (PU) Perris PFA (TR) Wells Fargo Bank NA	09-01-33 Comb	TIC: 6.28 NIC:

LOCAL OBLIGOR INFORMATION

A. FUND BAL	ANCES					B. DELINOUENCY	C. TEETER PLAN
					Authority		
	Duinainal Amt	Minimum Dand	Capitalizad	Pand Dagamia	Reserve		

	Principal Amt	Minimum Bond	Capitalized	Bond Reserve	Kesei ve		
<u>Year</u>	Outstanding	Reserve	<u>Interest</u>	Fund	Fund (%)	Rate(%)	Teeter Plan Participant
11/12	\$1,450,000	\$0	\$0	\$0	12.12	1.77	N

D. AUTHORITY

Issuing AuthorityCDIAC NbrPrincipal AmtPerris Public Financing Authority2003-1691\$12,380,000.00

2012 MARKS ROOS FISCAL STATUS REPORT

<u>Date</u>	Amount(s)	Issuing Entity, County, Type of Debt, Purpose	Rating(s) <u>Enhancmt</u>	Type of	f <u>Role Participant</u>	Maturity Date/ <u>Type</u>	Interest
09-30-2003	\$4,345,000	Perris CFD No 2001-1 Riverside CDIAC Number: 2003-1693 Limited tax obligation bond Multiple Capital Improvements, Public Works May Farms IA No 2 Series B	NR	Neg	(BC) Aleshire & Wynder (FA) Rod Gunn (PU) Perris PFA (TR) Wells Fargo Bank NA	09-01-33 Comb	TIC: 6.28 NIC:

LOCAL OBLIGOR INFORMATION

A. FUND BAL	ANCES					B. DELINOUENCY	C. TEETER PLAN
					Authority		
	D 1 . 1 . 1 A 4	M:	G	D 1 D	Recerve		

Principal Amt Minimum Bond Capitalized **Bond Reserve** <u>Year</u> 11/12 **Teeter Plan Participant** Outstanding Interest Reserve **Fund** Fund (%) Rate(%) \$4,130,000 \$0 \$0 35.1 N 0.69

D. AUTHORITY

Issuing AuthorityCDIAC NbrPrincipal AmtPerris Public Financing Authority2003-1691\$12,380,000.00

2012 MARKS ROOS FISCAL STATUS REPORT

<u>Date</u>	Amount(s)	Issuing Entity, County, Type of Debt, Purpose	Rating(s) Enhancmt	Type of <u>Sale</u>	f <u>Role Participant</u>	Maturity Date/ <u>Type</u>	<u>Interest</u>
09-30-2003	\$6,535,000	Perris CFD No 2001-1 Riverside CDIAC Number: 2003-1694 Limited tax obligation bond Multiple Capital Improvements, Public Works May Farms IA No 3 Series C	NR	Neg	(BC) Aleshire & Wynder (FA) Rod Gunn (PU) Perris PFA (TR) Wells Fargo Bank NA	09-01-33 Comb	TIC: 6.273 NIC:

LOCAL OBLIGOR INFORMATION

A. FUND BALANCES						B. DELINQUENCY	C. TEETER PLAN
					Authority	_	
	Principal Amt	Minimum Bond	Capitalized	Bond Reserve	Reserve		
<u>Year</u>	Outstanding	Reserve	Interest	Fund	Fund (%)	<u>Rate(%)</u>	Teeter Plan Participant
11/12	\$6,185,000	\$0	\$0	\$0	52.79	0.58	N

D. AUTHORITY

Issuing Authority CDIAC Nbr Principal Amt Perris Public Financing Authority 2003-1691 \$12,380,000.00

2012 MARKS ROOS FISCAL STATUS REPORT

<u>Date</u>	Amount(s)	Issuing Entity, County, Type of Debt, Purpose	Rating(s) <u>Enhancmt</u>	Type of	f <u>Role Participant</u>	Maturity Date/ <u>Type</u>	<u>Interest</u>
07-20-2004	\$8,955,000	Perris Public Financing Authority Riverside CDIAC Number: 2004-1229 Revenue bond Multiple Capital Improvements, Public Works Monument Ranch CFD No 2004-3	NR	Neg	(BC) Aleshire & Wynder (FA) Rod Gunn (TR) Wells Fargo Bank NA (UW) Southwest Securities	09-01-34 Comb	TIC: 6.091 NIC:

YEARLY FISCAL STATUS REPORT INFORMATION

A. FUND BALANCES	B. ISSUANCE FEE

<u>Year</u> 11/12	Principal Amt Outstanding \$8,780,000	Minimum Bond Reserve \$856,331	Capitalized <u>Interest</u> \$0	Bond Reserve Fund \$860,230	<u>Issuance Cost</u> \$0			
C. TEETER PLAN		D. INVESTMENT CONTRACT (Current Year Only)			E. PROFESSIONAL SERVICE FEE (Current Year Only)			
		Maturity	Commission	Interest		Service		
Teeter Plan Pa	rticipant	<u>Date</u>	Amount	<u>Earn</u>	Type of Service	<u>Amount</u>		
N			NR	NR	Administration	\$7,000		
					Legal, Law Firm	\$600		
					County Government	\$311		
					Trustee	\$1,560		
					Consultant	\$5,159		

			Purchase or	Loan Amount		Current Year	• Delinquency		
Type	<u>Issuer</u>	Date of Loan	Loan Amount	Outstanding	CDIAC Nbr	Admin Fees	Rate	Reported	Tax Type
Purch	ase Perris CFD No 2004-3		\$8,955,000.00		2004-1228	\$14,630.63			
		Total	\$8,955,000.00	\$0.00					

2012 MARKS ROOS FISCAL STATUS REPORT

<u>Date</u>	Amount(s)	Issuing Entity, County, Type of Debt, Purpose	Rating(s) Enhancmt	Type of <u>Sale</u>	Role Participant	Maturity Date/ <u>Type</u>	<u>Interest</u>
07-20-2004	\$8,955,000	Perris CFD No 2004-3 Riverside CDIAC Number: 2004-1228 Limited tax obligation bond Multiple Capital Improvements, Public Works Monument Ranch IA No 1	NR	Neg	(BC) Aleshire & Wynder (FA) Rod Gunn (PU) Perris PFA (TR) Wells Fargo Bank NA	09-01-34 Comb	TIC: 6.091 NIC:

LOCAL OBLIGOR INFORMATION

A. FUND BALANCES						B. DELINQUENCY	C. TEETER PLAN
<u>Year</u> 11/12	Principal Amt Outstanding \$8,780,000	Minimum Bond Reserve \$856,331	Capitalized <u>Interest</u> \$0	Bond Reserve Fund \$860,230	Authority Reserve <u>Fund (%)</u>	<u>Rate(%)</u> 1.61	<u>Teeter Plan Participant</u> N

D. AUTHORITY

Issuing AuthorityCDIAC NbrPrincipal AmtPerris Public Financing Authority2004-1229\$8,955,000.00



2012 MARKS ROOS FISCAL STATUS REPORT

Disclosure

\$1,000

<u>Date</u>	Amount(s)	Issuing Entity, <u>County, Type of Debt, Purpose</u>	Rating(s) Enhancmt	Type of <u>Sale</u>	f <u>Role Participant</u>	Maturity Date/ <u>Type</u>	Interest
04-19-2006	\$31,005,000	Perris Public Financing Authority Riverside CDIAC Number: 2006-0301 Revenue bond Redevelopment, Multiple Purposes	NR	Neg	(BC) Aleshire & Wynder (FA) Rod Gunn (TR) Wells Fargo Bank NA (UW) Southwest Securities	10-01-36 Comb	TIC: NIC:5.372

YEARLY FISCAL STATUS REPORT INFORMATION

A. FUND BALANCES	B. ISSUANCE FEE
------------------	-----------------

	Principal Amt	Minimum Bond	Capitalized	Bond Reserve						
Year	Outstanding	Reserve	Interest	<u>Fund</u>	Issuance Cost					
11/12	\$29,200,000	\$2,658,800	\$0	\$2,670,954	\$0					
C. TEETER PLAN		D. INVESTMENT CONTRACT (Current Year Only)			E. PROFESSIONAL SERVICE FEE (Current Year Only)					
		Maturity	Commission	Interest		Service				
Teeter Plan Pa	<u>rticipant</u>	<u>Date</u>	Amount	<u>Earn</u>	Type of Service	<u>Amount</u>				
Y			NR	NR	Trustee	\$500				

			Purchase or	Loan Amount		Current Year	Delin	quency	
Type	<u>Issuer</u>	Date of Loan	Loan Amount	Outstanding	CDIAC Nbr	Admin Fees	Rate	Reported	Tax Type
Loan	Perris Redevelopment Agency	04-19-2006	\$8,185,000.00	\$7,445,000.00			0	06-30-2012	Increment Tax Revenue
Loan	Perris Redevelopment Agency	04-19-2006	\$14,395,000.00	\$13,615,000.00			0		Increment Tax Revenue
Loan	Perris Redevelopment Agency	04-19-2006	\$3,205,000.00	\$3,105,000.00			0	06-30-2012	Increment Tax Revenue
Loan	Perris Redevelopment Agency	04-19-2006	\$5,220,000.00	\$5,035,000.00			0	06-30-2012	Increment Tax Revenue
		Total	\$31,005,000.00	\$29,200,000.00					

2012 MARKS ROOS FISCAL STATUS REPORT

<u>Date</u>	Amount(s)	Issuing Entity, County, Type of Debt, Purpose	Rating(s) Enhancmt	Type of <u>Sale</u>	Role Participant	Maturity Date/ <u>Type</u>	<u>Interest</u>
12-06-2007	\$2,775,000	Perris Public Financing Authority Riverside CDIAC Number: 2007-0921 Revenue bond Multiple Capital Improvements, Public Works CFD No 2006-1 Meritage	NR	Neg	(BC) Aleshire & Wynder (FA) Rod Gunn (TR) Wells Fargo Bank NA (UW) Southwest Securities	09-01-38 Comb	TIC: 6.33 NIC:

YEARLY FISCAL STATUS REPORT INFORMATION

A. FUND BALANCES	B. ISSUANCE FEE

<u>Year</u> 11/12	Principal Amt Outstanding \$2,770,000	Minimum Bond Reserve \$256,030	Capitalized <u>Interest</u> \$0	Bond Reserve Fund \$257,169	<u>Issuance Cost</u> \$0	
C. TEETER P	. TEETER PLAN D. INVESTMENT CONTRACT (Current Year Only) E. PROFESSIONAL SERVICE				RVICE FEE (Current Year Only)	
		Maturity	Commission	Interest		Service
Teeter Plan Pa	articipant	<u>Date</u>	<u>Amount</u>	<u>Earn</u>	Type of Service	<u>Amount</u>
N			NR	NR	Administration	\$7,000
					Legal, Law Firm	\$600
					County Government	\$179
					Trustee	\$1,560
					Consultant	\$6,054

			Purchase or	Loan Amount		Current Year	Delin	quency	
Type	<u>Issuer</u>	Date of Loan	Loan Amount	Outstanding	CDIAC Nbr	Admin Fees	Rate	Reported	Tax Type
Purchase	Perris CFD No 2006-1		\$2,775,000.00		2007-0920	\$15,392.34			
		Total	\$2,775,000.00	\$0.00					

2012 MARKS ROOS FISCAL STATUS REPORT

<u>Date</u>	Amount(s)	Issuing Entity, County, Type of Debt, Purpose	Rating(s) <u>Enhancmt</u>	Type of Sale	f <u>Role Participant</u>	Maturity Date/ <u>Type</u>	<u>Interest</u>
12-06-2007	\$2,775,000	Perris CFD No 2006-1 Riverside CDIAC Number: 2007-0920 Limited tax obligation bond Multiple Capital Improvements, Public Works Meritage	NR	Neg	(BC) Aleshire & Wynder (FA) Rod Gunn (PU) Perris PFA (TR) Wells Fargo Bank NA	09-01-38 Serial	TIC: 6.33 NIC:

LOCAL OBLIGOR INFORMATION

A. FUND BAL	ANCES					B. DELINOUENCY	C. TEETER PLAN
					Authority		
	Duinainal Amt	Minimum Dand	Canitalized	Pand Dagarra	Reserve		

	Principal Amt	Minimum Bond	Capitalized	Bond Reserve	Nesei ve		
<u>Year</u>	Outstanding	Reserve	<u>Interest</u>	Fund	Fund (%)	Rate(%)	Teeter Plan Participant
11/12	\$2,770,000	\$256,030	\$0	\$257,169		0.98	N

D. AUTHORITY

Issuing AuthorityCDIAC NbrPrincipal AmtPerris Public Financing Authority2007-0921\$2,775,000.00

2012 MARKS ROOS FISCAL STATUS REPORT

<u>Date</u>	Amount(s)	Issuing Entity, County, Type of Debt, Purpose	Rating(s) Enhancmt	Type of <u>Sale</u>	Role Participant	Maturity Date/ <u>Type</u>	<u>Interest</u>
08-07-2007	\$11,895,000	Perris Public Financing Authority Riverside CDIAC Number: 2007-1078 Revenue bond Multiple Capital Improvements, Public Works Series A CFD Nos 88-1, 88-3 & 90-1 Refunding	S:AAA Ins	Neg	(BC) Aleshire & Wynder (FA) Rod Gunn (EN) Ambac (TR) Wells Fargo Bank NA (UW) Southwest Securities	09-01-24 Comb	TIC: 4.826 NIC:

YEARLY FISCAL STATUS REPORT INFORMATION

A. FUND RALANCES	B. ISSUANCE FEE

<u>Year</u> 11/12	Principal Amt Outstanding \$8,485,000	Minimum Bond Reserve \$1,189,500	Capitalized <u>Interest</u> \$0	Bond Reserve <u>Fund</u> \$1,192,295	<u>Issuance Cost</u> \$0	
C. TEETER PLAN D. INV		D. INVESTMENT C	VESTMENT CONTRACT (Current Year Only)			ERVICE FEE (Current Year Only)
		Maturity	Commission	Interest		Service
Teeter Plan P	articipant	<u>Date</u>	<u>Amount</u>	<u>Earn</u>	Type of Service	<u>Amount</u>
N			NR	NR	Administration	\$21,000
					Legal, Law Firm	\$1,800
					County Government	\$1,458
					Trustee	\$4,680
					Consultant	\$16,005

			Purchase or	Loan Amount		Current Year	Delin	quency	
Type	<u>Issuer</u>	Date of Loan	Loan Amount	Outstanding	CDIAC Nbr	Admin Fees	Rate	Reported	Tax Type
Purchase	Perris CFD No 88-3		\$5,005,000.00		2007-1054	\$15,184.61			
Purchase	Perris CFD No 88-1		\$7,690,000.00		2007-1056	\$15,642.27			
Purchase	Perris CFD No 90-1		\$3,140,000.00		2007-1076	\$14,116.24			
Purchase	Perris Public Financing Authority		\$1,865,000.00		2007-1077				
		Total	\$17,700,000.00	\$0.00					

2012 MARKS ROOS FISCAL STATUS REPORT

MISCELLANEOUS

The following is no longer reportable: 2007-1077 Other-Optional Redemption on 3-31-2011 10/11 FY Leaving 2 Local Obligor's and 1 Authority report outstanding.

2012 MARKS ROOS FISCAL STATUS REPORT

<u>Date</u>	Amount(s)	Issuing Entity, County, Type of Debt, Purpose	Rating(s) <u>Enhancmt</u>	Type of <u>Sale</u>	Role Participant	Maturity Date/ <u>Type</u>	<u>Interest</u>
08-07-2007	\$5,005,000	Perris CFD No 88-3 Riverside CDIAC Number: 2007-1054 Limited tax obligation bond Multiple Capital Improvements, Public Works Refunding	NR	Neg	(BC) Aleshire & Wynder (FA) Rod Gunn (PU) Perris PFA (TR) Wells Fargo Bank NA	09-01-24 Serial	TIC: NIC:

LOCAL OBLIGOR INFORMATION

A. FUND BA	LANCES					B. DELINQUENCY	C. TEETER PLAN
					Authority		
	Principal Amt	Minimum Bond	Capitalized	Bond Reserve	Reserve		
<u>Year</u>	Outstanding	Reserve	Interest	Fund	Fund (%)	Rate(%)	Teeter Plan Participant
11/12	\$2,730,000	\$0	\$0	\$0	31.61	0.29	N

D. AUTHORITY

<u>Issuing Authority</u>	CDIAC Nbr	Principal Amt
Perris Public Financing Authority	2007-1078	\$11,895,000.00

2012 MARKS ROOS FISCAL STATUS REPORT

<u>Date</u>	Amount(s)	Issuing Entity, <u>County, Type of Debt, Purpose</u>	Rating(s) Enhancmt	Type of Sale	f <u>Role Participant</u>	Maturity Date/ <u>Type</u>	<u>Interest</u>
08-07-2007	\$7,690,000	Perris CFD No 88-1 Riverside CDIAC Number: 2007-1056 Limited tax obligation bond Multiple Capital Improvements, Public Works	NR	Neg	(BC) Aleshire & Wynder (FA) Rod Gunn (PU) Perris PFA (TR) Wells Fargo Bank NA	09-01-19 Serial	TIC: 4.753 NIC:

LOCAL OBLIGOR INFORMATION

Refunding

A. FUND BA	LANCES					B. DELINQUENCY	C. TEETER PLAN
					Authority		
	Principal Amt	Minimum Bond	Capitalized	Bond Reserve	Reserve		
<u>Year</u>	Outstanding	Reserve	Interest	Fund	Fund (%)	Rate(%)	Teeter Plan Participant
11/12	\$5,090,000	\$0	\$0	\$0	48.56	0.63	N

D. AUTHORITY

Issuing Authority	CDIAC Nbr	Principal Amt
Perris Public Financing Authority	2007-1078	\$11,895,000.00

2012 MARKS ROOS FISCAL STATUS REPORT

<u>Date</u>	Amount(s)	Issuing Entity, County, Type of Debt, Purpose	Rating(s) <u>Enhancmt</u>	Type of	f <u>Role Participant</u>	Maturity Date/ <u>Type</u>	<u>Interest</u>
08-07-2007	\$3,140,000	Perris CFD No 90-1 Riverside CDIAC Number: 2007-1076 Limited tax obligation bond Multiple Capital Improvements, Public Works Refunding	NR	Neg	(BC) Aleshire & Wynder (FA) Rod Gunn (PU) Perris PFA (TR) Wells Fargo Bank NA	09-01-24 Serial	TIC: NIC:

LOCAL OBLIGOR INFORMATION

A. FUND BA	LANCES					B. DELINQUENCY	C. TEETER PLAN
					Authority		
	Principal Amt	Minimum Bond	Capitalized	Bond Reserve	Reserve		
<u>Year</u>	Outstanding	Reserve	<u>Interest</u>	<u>Fund</u>	Fund (%)	Rate(%)	Teeter Plan Participant
11/12	\$2,245,000	\$0	\$0	\$0	19.83	4.42	N

D. AUTHORITY

<u>Issuing Authority</u>	CDIAC Nbr	Principal Amt
Perris Public Financing Authority	2007-1078	\$11,895,000.00

2012 MARKS ROOS FISCAL STATUS REPORT

<u>Date</u>	Amount(s)	Issuing Entity, County, Type of Debt, Purpose	Rating(s) Enhancmt	Type of <u>Sale</u>	Role Participant	Maturity Date/ <u>Type</u>	Interest
11-02-2007	\$14,630,000	Perris Public Financing Authority Riverside CDIAC Number: 2007-1387 Revenue bond Multiple Capital Improvements, Public Works CFD No 2001-1 May Farms IA Nos 6 & 7 Series D	NR	Neg	(BC) Aleshire & Wynder (FA) Rod Gunn (TR) Wells Fargo Bank NA (UW) Southwest Securities	09-01-38 Comb	TIC: NIC:5.766

YEARLY FISCAL STATUS REPORT INFORMATION

A. FUND BALANCES	B. ISSUANCE FEE
------------------	-----------------

<u>Year</u> 11/12	Principal Amt Outstanding \$14,170,000	Minimum Bond Reserve \$1,390,833	Capitalized <u>Interest</u> \$0	Bond Reserve <u>Fund</u> \$1,396,955	<u>Issuance Cost</u> \$0	
C. TEETER I	PLAN	D. INVESTMENT C	ONTRACT (Current Year	Only)	E. PROFESSIONAL SI	ERVICE FEE (Current Year Only)
		Maturity	Commission	Interest		Service
Teeter Plan Pa	articipant	<u>Date</u>	Amount	<u>Earn</u>	Type of Service	<u>Amount</u>
N			NR	NR	Administration	\$14,000
					County Government	\$641
					Legal, Law Firm	\$1,200
					Trustee	\$3,120
					Consultant	\$9,670

			Purchase or	Loan Amount		Current Year	Delin	quency	
Type	<u>Issuer</u>	Date of Loan	Loan Amount	Outstanding	CDIAC Nbr	Admin Fees	Rate	Reported	Tax Type
Purchase	Perris CFD No 2001-1		\$6,285,000.00		2007-1388	\$14,213.24			
Purchase	Perris CFD No 2001-1		\$8,345,000.00		2007-1389	\$14,417.70			
		Total	\$14,630,000.00	\$0.00					

2012 MARKS ROOS FISCAL STATUS REPORT

<u>Date</u>	Amount(s)	Issuing Entity, <u>County, Type of Debt, Purpose</u>	Rating(s) Enhancmt	Type of Sale	f <u>Role Participant</u>	Maturity Date/ <u>Type</u>	<u>Interest</u>
11-02-2007	\$6,285,000	Perris CFD No 2001-1 Riverside CDIAC Number: 2007-1388 Limited tax obligation bond Multiple Capital Improvements, Public Works May Farms IA No 6 Series A	NR	Neg	(BC) Aleshire & Wynder (FA) Rod Gunn (PU) Perris PFA (TR) Wells Fargo Bank NA	09-01-38 Serial	TIC: 5.73 NIC:

LOCAL OBLIGOR INFORMATION

A. FUND BALANCES					B. DELINOUENCY	C. TEETER PLAN
				Authority		
	 	~	n .n	Doggamero		

Principal Amt Minimum Bond Capitalized **Bond Reserve** Reserve <u>Year</u> 11/12 Outstanding Interest \$0 **Fund** \$0 **Teeter Plan Participant** Reserve Fund (%) Rate(%) \$6,130,000 42.96 N 0.97

D. AUTHORITY

Issuing AuthorityCDIAC NbrPrincipal AmtPerris Public Financing Authority2007-1387\$14,630,000.00

2012 MARKS ROOS FISCAL STATUS REPORT

<u>Date</u>	Amount(s)	Issuing Entity, County, Type of Debt, Purpose	Rating(s) <u>Enhancmt</u>	Type of	f Role Participant	Maturity Date/ <u>Type</u>	<u>Interest</u>
11-02-2007	\$8,345,000	Perris CFD No 2001-1 Riverside CDIAC Number: 2007-1389 Limited tax obligation bond Multiple Capital Improvements, Public Works May Farms JA No 7 Series A	NR	Neg	(BC) Aleshire & Wynder (FA) Rod Gunn (PU) Perris PFA (TR) Wells Fargo Bank NA	09-01-38 Serial	TIC: 5.73 NIC:

LOCAL OBLIGOR INFORMATION

A. FUND BALANCES	Authority	B. DELINQUENCY	C. TEETER PLAN
------------------	-----------	----------------	----------------

	Principal Amt	Minimum Bond	Capitalized	Bond Reserve	Reserve		
Year	Outstanding	Reserve	<u>Interest</u>	Fund	Fund (%)	Rate(%)	Teeter Plan Participant
11/12	\$8,040,000	\$0	\$0	\$0	57.04	0.71	N

D. AUTHORITY

Issuing AuthorityCDIAC NbrPrincipal AmtPerris Public Financing Authority2007-1387\$14,630,000.00

2012 MARKS ROOS FISCAL STATUS REPORT

<u>Date</u>	Amount(s)	Issuing Entity, County, Type of Debt, Purpose	Rating(s) Enhancmt	Type of <u>Sale</u>	Role Participant	Maturity Date/ <u>Type</u>	<u>Interest</u>
03-11-2008	\$5,640,000	Perris Public Financing Authority Riverside CDIAC Number: 2008-0111 Revenue bond Multiple Capital Improvements, Public Works Stratford Ranch CFD No 2005-4	NR	Neg	(BC) Aleshire & Wynder (FA) Rod Gunn (TR) Wells Fargo Bank NA (UW) Southwest Securities	09-01-38 Comb	TIC: 6.693 NIC:

YEARLY FISCAL STATUS REPORT INFORMATION

A. FUND BALANCES	B. ISSUANCE FEE
------------------	-----------------

	Principal Amt	Minimum Bond	Capitalized	Bond Reserve		
<u>Year</u>	Outstanding	Reserve	<u>Interest</u>	<u>Fund</u>	Issuance Cost	
11/12	\$5,635,000	\$538,050	\$0	\$539,020	\$0	
C. TEETER I	PLAN	D. INVESTMENT	CONTRACT (Current	Year Only)	E. PROFESSIONAL S	ERVICE FEE (Current Year Only)
		Maturity	Commission	Interest		Service
Teeter Plan Pa	articipant	<u>Date</u>	<u>Amount</u>	<u>Earn</u>	Type of Service	<u>Amount</u>
N			NR	NR	Administration	\$7,000
					Legal, Law Firm	\$600
					County Government	\$274
					Trustee	\$1,560
					Consultant	\$6,662

			Purchase or	Loan Amount		Current Year	ar Delinquency		
Type	<u>Issuer</u>	Date of Loan	Loan Amount	Outstanding	CDIAC Nbr	Admin Fees	Rate	Reported	Tax Type
Purchase	Perris CFD No 2005-4		\$5,640,000.00		2008-0366	\$16,096.18			
		Total	\$5,640,000.00	\$0.00					

2012 MARKS ROOS FISCAL STATUS REPORT

<u>Date</u>	Amount(s)	Issuing Entity, County, Type of Debt, Purpose	Rating(s) <u>Enhancmt</u>	Type of Sale	f <u>Role Participant</u>	Maturity Date/ <u>Type</u>	<u>Interest</u>
03-11-2008	\$5,640,000	Perris CFD No 2005-4 Riverside CDIAC Number: 2008-0366 Limited tax obligation bond Multiple Capital Improvements, Public Works Stratford Ranch	NR	Neg	(BC) Aleshire & Wynder (FA) Rod Gunn (PU) Perris PFA (TR) Wells Fargo Bank NA	09-01-38 Serial	TIC: 6.693 NIC:

LOCAL OBLIGOR INFORMATION

A. FUND BAL	ANCES					B. DELINOUENCY	C. TEETER PLAN
					Authority	_,,	
	D : 1 A 4	M D 1	0 4 1 1	D J D	Roserve		

	Principal Amt	Minimum Bond	Capitalized	Bond Reserve	Kesei ve		
<u>Year</u>	Outstanding	Reserve	<u>Interest</u>	Fund	Fund (%)	Rate(%)	Teeter Plan Participant
11/12	\$5,635,000	\$538,050	\$0	\$539,020		1.52	N

D. AUTHORITY

Issuing AuthorityCDIAC NbrPrincipal AmtPerris Public Financing Authority2008-0111\$5,640,000.00

2012 MARKS ROOS FISCAL STATUS REPORT

<u>Date</u>	Amount(s)	Issuing Entity, County, Type of Debt, Purpose	Rating(s) Enhancmt	Type of <u>Sale</u>	Role Participant	Maturity Date/ <u>Type</u>	<u>Interest</u>
05-15-2008	\$4,375,000	Perris Public Financing Authority Riverside CDIAC Number: 2008-0356 Revenue bond Multiple Capital Improvements, Public Works CFD No 2005-1 Valley Vistas	NR	Neg	(BC) Aleshire & Wynder (FA) Rod Gunn (TR) Wells Fargo Bank NA (UW) Southwest Securities	09-01-38 Comb	TIC: 6.712 NIC:

YEARLY FISCAL STATUS REPORT INFORMATION

A. FUND BALANCES	B. ISSUANCE FEE
A. FUND BALANCES	B. ISSUANCE FEE

<u>Year</u> 11/12	Principal Amt Outstanding \$4,375,000	Minimum Bond <u>Reserve</u> \$410,513	Capitalized <u>Interest</u> \$0	Bond Reserve <u>Fund</u> \$412,308	<u>Issuance Cost</u> \$0	
C. TEETER F			ONTRACT (Current Year			ERVICE FEE (Current Year Only)
		Maturity	Commission	Interest		Service
Teeter Plan Pa	articipant	<u>Date</u>	<u>Amount</u>	<u>Earn</u>	Type of Service	<u>Amount</u>
N			NR	NR	Administration	\$7,000
					County Government	\$233
					Legal, Law Firm	\$600
					Trustee	\$1,560
					Consultant	\$5,855

			Purchase or	Loan Amount		Current Year	Delin	quency	
Type	<u>Issuer</u>	Date of Loan	Loan Amount	Outstanding	CDIAC Nbr	Admin Fees	Rate	Reported	Tax Type
Purchase	Perris CFD No 2005-1		\$4,375,000.00		2008-0357	\$15,248.61			
		Total	\$4,375,000.00	\$0.00					

2012 MARKS ROOS FISCAL STATUS REPORT

		Issuing Entity,	Rating(s)	Type of	ľ	Maturity Date/	
<u>Date</u>	Amount(s)	County, Type of Debt, Purpose	Enhancmt	Sale	Role Participant	Type	<u>Interest</u>
05-15-2008	\$4,375,000	Perris CFD No 2005-1 Riverside CDIAC Number: 2008-0357 Limited tax obligation bond Multiple Capital Improvements, Public Works Valley Vistas IA No 3	NR	Neg	(BC) Aleshire & Wynder (FA) Rod Gunn (PU) Perris PFA (TR) Wells Fargo Bank NA	09-01-38 Serial	TIC: 6.712 NIC:

LOCAL OBLIGOR INFORMATION

A. FUND BALANCES						B. DELINQUENCY	C. TEETER PLAN
	Principal Amt	Minimum Bond	Capitalized	Bond Reserve	Authority Reserve		
<u>Year</u>	Outstanding	Reserve	Interest	Fund	Fund (%)	Rate(%)	Teeter Plan Participant
11/12	\$4,375,000	\$410,513	\$0	\$412,308		0.28	N

D. AUTHORITY

Issuing AuthorityCDIAC NbrPrincipal AmtPerris Public Financing Authority2008-0356\$4,375,000.00

2012 MARKS ROOS FISCAL STATUS REPORT

		Issuing Entity,	Rating(s)	Type of	f	Maturity Date/	
<u>Date</u>	Amount(s)	County, Type of Debt, Purpose	Enhancmt	<u>Sale</u>	Role Participant	Type	<u>Interest</u>
02-03-2009	\$4,055,000	Perris Public Financing Authority Riverside CDIAC Number: 2008-1270 Revenue bond Redevelopment, Multiple Purposes Central North Series A	S:A-	Neg	(BC) Aleshire & Wynder (FA) Rod Gunn (TR) Wells Fargo Bank NA (UW) OConnor & Co Sec	10-01-37 Comb	TIC: 7.504 NIC:

YEARLY FISCAL STATUS REPORT INFORMATION

A. FUND BALANCES	B. ISSUANCE FEE

<u>Year</u> 11/12	Principal Amt Outstanding \$3,865,000	Minimum Bond <u>Reserve</u> \$405,000	Capitalized <u>Interest</u> \$0	Bond Reserve <u>Fund</u> \$407,283	<u>Issuance Cost</u> \$0			
C. TEETER PLAN		D. INVESTMENT	D. INVESTMENT CONTRACT (Current Year Only)			E. PROFESSIONAL SERVICE FEE (Current Year Onl		
		Maturity	Commission	Interest		Service		
Teeter Plan	<u>Participant</u>	<u>Date</u>	Amount	<u>Earn</u>	Type of Service	<u>Amount</u>		
Y			NR	NR	Trustee	\$500		
					Disclosure	\$1,000		

			Purchase or	Loan Amount		Current Year	Delin	quency	
Type	<u>Issuer</u>	Date of Loan	Loan Amount	Outstanding	CDIAC Nbr	Admin Fees	Rate	Reported	Tax Type
Loan	Perris Redevelopment Agency	02-03-2009	\$4,055,000.00	\$3,865,000.00		\$0.00	0	06-30-2012	Increment Tax Revenue
Purchase	Perris Public Financing Authority		\$7,605,000.00		2008-1128				
		Total	\$11,660,000.00	\$3,865,000.00					

2012 MARKS ROOS FISCAL STATUS REPORT

Disclosure

\$1,000

<u>Date</u>	Amount(s)	Issuing Entity, County, Type of Debt, Purpose	Rating(s) <u>Enhancmt</u>	Type of Sale	f <u>Role Participant</u>	Maturity Date/ <u>Type</u>	<u>Interest</u>
02-25-2009	\$7,605,000	Perris Public Financing Authority Riverside CDIAC Number: 2008-1128 Tax allocation bond Redevelopment, Multiple Purposes Series B	S:A-	Neg	(BC) Aleshire & Wynder (FA) Rod Gunn (TR) Wells Fargo Bank NA (UW) OConnor & Co Sec	10-01-39 Comb	TIC: 7.25 NIC:

YEARLY FISCAL STATUS REPORT INFORMATION

A. FUND BALANCES	B. ISSUANCE FEE
------------------	-----------------

<u>Year</u> 11/12	Principal Amt Outstanding \$7,410,000	Minimum Bond <u>Reserve</u> \$694,847	Capitalized <u>Interest</u> \$0	Fund \$745,021	<u>Issuance Cost</u> \$0			
C. TEETER PLAN		D. INVESTMENT	D. INVESTMENT CONTRACT (Current Year Only)			E. PROFESSIONAL SERVICE FEE (Current Year Only		
		Maturity	Commission	Interest		Service		
Teeter Plan P	articipant	Date	<u>Amount</u>	<u>Earn</u>	Type of Service	<u>Amount</u>		
Y			NR	NR	Trustee	\$500		

			Purchase or	Loan Amount		Current Year Delinque		quency	
Type	<u>Issuer</u>	Date of Loan	Loan Amount	Outstanding	CDIAC Nbr	Admin Fees	Rate	Reported	Tax Type
Loan	Perris Redevelopment Agency	02-25-2009	\$7,605,000.00	\$7,410,000.00		\$0.00	0	06-30-2012	Increment Tax Revenue
		Total	\$7,605,000.00	\$7,410,000.00					

2012 MARKS ROOS FISCAL STATUS REPORT

Disclosure

\$1,000

<u>Date</u>	Amount(s)	Issuing Entity, County, Type of Debt, Purpose	Rating(s) <u>Enhancmt</u>	Type of Sale	f <u>Role Participant</u>	Maturity Date/ <u>Type</u>	<u>Interest</u>
05-26-2009	\$5,490,000	Perris Public Financing Authority Riverside CDIAC Number: 2009-0116 Tax allocation bond Redevelopment, Multiple Purposes Central North Series C	S:A	Neg	(BC) Aleshire & Wynder (FA) Rod Gunn (TR) Wells Fargo Bank NA (UW) OConnor & Co Sec	10-01-35 Comb	TIC: 7.056 NIC:

YEARLY FISCAL STATUS REPORT INFORMATION

A. FUND BALANCES	B. ISSUANCE FEE
A. FUND BALANCES	B. ISSUANCE FEE

	Principal Amt	Minimum Bond	Capitalized	Bond Reserve				
<u>Year</u>	Outstanding	Reserve	Interest	<u>Fund</u>	Issuance Cost			
11/12	\$5,360,000	\$527,879	\$0	\$530,214	\$0			
C. TEETER PLAN		D. INVESTMENT	CONTRACT (Current	Year Only)	E. PROFESSIONAL SERVICE FEE (Current Year Only			
		Maturity	Commission	Interest		Service		
Teeter Plan P	articipant	<u>Date</u>	Amount	<u>Earn</u>	Type of Service	<u>Amount</u>		
Y			NR	NR	Trustee	\$500		

F. LOCAL OBLIGORS

			Purchase or	Loan Amount		Current Year	Delin	quency	
Type	<u>Issuer</u>	Date of Loan	Loan Amount	Outstanding	CDIAC Nbr	Admin Fees	Rate	Reported	Tax Type
Loan	Perris Redevelopment Agency	05-26-2009	\$5,490,000.00	\$5,360,000.00		\$0.00		06-30-2012	Increment Tax Revenue
		Total	\$5,490,000,00	\$5,360,000,00					

2012 MARKS ROOS FISCAL STATUS REPORT

<u>Date</u>	Amount(s)	Issuing Entity, <u>County, Type of Debt, Purpose</u>	Rating(s) Enhancmt	Type of <u>Sale</u>	Role Participant	Maturity Date/ <u>Type</u>	<u>Interest</u>
03-30-2010	\$7,180,000	Perris Public Financing Authority Riverside CDIAC Number: 2010-0122 Tax allocation bond Multifamily Housing Downtown Area Series A	S:A	Neg	(BC) Aleshire & Wynder (FA) Rod Gunn (TR) Wells Fargo Bank NA (UW) OConnor & Co Sec	10-01-40 Comb	TIC: 6.534 NIC:

YEARLY FISCAL STATUS REPORT INFORMATION

A. FUND BALANCES

B. ISSUANCE FEE

C. TEETER PLAN D. INVESTMENT CONTRACT (Current Year Only) E. PROFESSIONAL SERVICE FEE (Current Year Only)

Service Commission Maturity Interest **Teeter Plan Participant Type of Service Amount Date Amount** Earn NR NR Trustee \$500 Disclosure \$1,000

F. LOCAL OBLIGORS

			Purchase or	Loan Amount		Current Year	Delir	quency	
Type	<u>Issuer</u>	Date of Loan	Loan Amount	Outstanding	CDIAC Nbr	Admin Fees	Rate	Reported	Tax Type
Loan	Perris Redevelopment Agency	03-30-2010	\$7,180,000.00	\$7,105,000.00		\$0.00	0	06-30-2012	Increment Tax Revenue
		Total	\$7,180,000.00	\$7,105,000.00					

2012 MARKS ROOS FISCAL STATUS REPORT

<u>Date</u>	Amount(s)	Issuing Entity, County, Type of Debt, Purpose	Rating(s) Enhancmt	Type of Sale	f <u>Role Participant</u>	Maturity Date/ <u>Type</u>	<u>Interest</u>
11-16-2011	\$42,345,000	Perris Union High School District Financing Authority Riverside CDIAC Number: 2011-1175 Revenue bond K-12 School Facility CFD No 91-1 & CFD No 92-1	NR	Neg	(BC) Bowie Arneson Wiles (FA) CSG Advisors (TR) US Bank NA (UW) Stifel Nicolaus & Co Inc	09-01-41 Comb	TIC: NIC:6.026

YEARLY FISCAL STATUS REPORT INFORMATION

B. ISSUANCE FEE A. FUND BALANCES

Principal Amt Minimum Bond Capitalized **Bond Reserve Year Outstanding** Reserve Interest **Fund Issuance Cost** 11/12 \$42,345,000 \$3,955,144 \$0 \$3,955,667

C. TEETER PLAN E. PROFESSIONAL SERVICE FEE (Current Year Only) D. INVESTMENT CONTRACT (Current Year Only)

Service Commission Maturity Interest **Teeter Plan Participant Type of Service Amount Date Amount Earn** NR NR Trustee \$2,376 Community Facilities \$37,103

F. LOCAL OBLIGORS

N

			Purchase or	Loan Amount		Current Year Delinquency		quency	
Type	<u>Issuer</u>	Date of Loan	Loan Amount	Outstanding	CDIAC Nbr	Admin Fees	Rate	Reported	Tax Type
Purchase	Perris Union High School District CFD No		\$8,895,000.00		2011-1296	\$11,363.93			
Purchase	Perris Union High School District CFD No		\$33,450,000.00		2011-1297	\$28,114.63			
		Total	\$42,345,000.00	\$0.00					

2012 MARKS ROOS FISCAL STATUS REPORT

<u>Date</u>	Amount(s)	Issuing Entity, County, Type of Debt, Purpose	Rating(s) Enhancmt	Type of <u>Sale</u>	f <u>Role Participant</u>	Maturity Date/ <u>Type</u>	<u>Interest</u>
11-16-2011	\$8,895,000	Perris Union High School District CFD No 91-1 Riverside CDIAC Number: 2011-1296 Limited tax obligation bond K-12 School Facility	NR	Neg	(BC) Bowie Arneson Wiles (FA) CSG Advisors (PU) Perris UnHSD FA (TR) US Bank NA	09-01-41 Comb	TIC: NIC:6.081

LOCAL OBLIGOR INFORMATION

A. FUND BALANCES		B. DELINQUENCY	C. TEETER PLAN
	Authority		

	Principal Amt	Minimum Bond	Capitalized	Bond Reserve	Reserve		
<u>Year</u>	Outstanding	Reserve	<u>Interest</u>	Fund	Fund (%)	Rate(%)	Teeter Plan Participant
11/12	\$8,895,000	\$830,818	\$0	\$830,818	21	0.87	N

D. AUTHORITY

Issuing AuthorityCDIAC NbrPrincipal AmtPerris Union High School District Financing Authority2011-1175\$42,345,000.00

2012 MARKS ROOS FISCAL STATUS REPORT

<u>Date</u>	Amount(s)	Issuing Entity, County, Type of Debt, Purpose	Rating(s) Enhancmt	Type of <u>Sale</u>	Role Participant	Maturity Date/ <u>Type</u>	Interest
11-16-2011	\$33,450,000	Perris Union High School District CFD No 92-1 Riverside CDIAC Number: 2011-1297 Limited tax obligation bond K-12 School Facility	NR	Neg	(BC) Bowie Arneson Wiles (FA) CSG Advisors (PU) Perris UnHSD FA (TR) US Bank NA	09-01-38 Comb	TIC: NIC:6.045
		Refunding					

LOCAL OBLIGOR INFORMATION

A. FUND BALANCES		B. DELINQUENCY	C. TEETER PLAN
	Authority		

	Principal Amt	Minimum Bond	Capitalized	Bond Reserve	Reserve		
Year	Outstanding	Reserve	Interest	Fund	Fund (%)	Rate(%)	Teeter Plan Participant
11/12	\$33,450,000	\$3,124,325	\$0	\$3,124,738	79	1.82	N

<u>Issuing Authority</u>	CDIAC Nbr	Principal Amt
Perris Union High School District Financing Authority	2011-1175	\$42,345,000.00



2012 MARKS ROOS FISCAL STATUS REPORT

<u>Date</u>	Amount(s)	Issuing Entity, <u>County, Type of Debt, Purpose</u>	Rating(s) <u>Enhancmt</u>	Type of <u>Sale</u>	Role Participant	Maturity Date/ <u>Type</u>	<u>Interest</u>
07-01-2005	\$15,370,000	Rancho California Water District Financing Authority Riverside CDIAC Number: 2005-1078 Revenue bond Multiple Capital Improvements, Public Works Sr Lien Series D	S:AA/A-	Neg	(BC) Stradling Yocca (FA) Fieldman Rolapp (EN) Radian Asset Assurance (TR) The Bank of NY Trust Co (UW) Stone & Youngberg	09-02-30 Comb	TIC: 4.435 NIC:

YEARLY FISCAL STATUS REPORT INFORMATION

A. FUND BALANCES

B. ISSUANCE FEE

Bond Reserve Principal Amt Minimum Bond Capitalized **Year Outstanding** Reserve Interest **Fund Issuance Cost** 11/12 \$11,120,000 \$1,164,295 \$0 \$1,170,890 \$176,759

NR

C. TEETER PLAN D. INVESTMENT CONTRACT (Current Year Only) E. PROFESSIONAL SERVICE FEE (Current Year Only)

MaturityCommissionInterestService<u>Date</u><u>Amount</u><u>Earn</u><u>Type of Service</u><u>Amount</u>

NR

N

F. LOCAL OBLIGORS

Teeter Plan Participant

			Purchase or	Loan Amount		Current Year	Delin	quency	
Type	<u>Issuer</u>	Date of Loan	Loan Amount	Outstanding	CDIAC Nbr	Admin Fees	Rate	Reported	Tax Type
Purchase	Rancho California Water District CFD No		\$2,960,000.00		2005-1072				
Purchase	Rancho California Water District CFD No		\$5,340,000.00		2005-1073	\$6,269.57			
Purchase	Rancho California Water District CFD No		\$4,080,000.00		2005-1074	\$6,269.57			
Purchase	Rancho California Water District CFD No		\$4,435,000.00		2005-1075	\$4,329.11			
Purchase	Rancho California Water District		\$3,540,000.00		2005-1076	\$17,874.35			
Purchase	Rancho California Water District Financing		\$5,125,000.00		2005-1077				
		Total	\$25,480,000.00	\$0.00					

2012 MARKS ROOS FISCAL STATUS REPORT

<u>Date</u>	Amount(s)	Issuing Entity, County, Type of Debt, Purpose	Rating(s) Enhancmt	Type of <u>Sale</u>	Role Participant	Maturity Date/ <u>Type</u>	<u>Interest</u>
07-01-2005	\$5,125,000	Rancho California Water District Financing Authority Riverside CDIAC Number: 2005-1077 Revenue bond Multiple Capital Improvements, Public Works Jr Lien Series E	NR	Neg	(BC) Stradling Yocca (FA) Fieldman Rolapp (TR) The Bank of NY Trust Co (UW) Stone & Youngberg	09-02-30 Comb	TIC: 4.88 NIC:

YEARLY FISCAL STATUS REPORT INFORMATION

A. FUND BALANCES

B. ISSUANCE FEE

Principal Amt Minimum Bond Capitalized **Bond Reserve Year Outstanding** Reserve Interest **Fund Issuance Cost** 11/12 \$3,655,000 \$400,137 \$0 \$402,402 \$72,859 C. TEETER PLAN D. INVESTMENT CONTRACT (Current Year Only) E. PROFESSIONAL SERVICE FEE (Current Year Only) Service Commission Interest Maturity

Maturity Commission Interest

Teeter Plan Participant
N

N

Commission Interest

Earn Type of Service Amount
NR

NR

2012 MARKS ROOS FISCAL STATUS REPORT

<u>Date</u>	Amount(s)	Issuing Entity, County, Type of Debt, Purpose	Rating(s) Enhancmt	Type of <u>Sale</u>	Role Participant	Maturity Date/ <u>Type</u>	<u>Interest</u>
07-01-2005	\$2,960,000	Rancho California Water District CFD No 99-2 Riverside CDIAC Number: 2005-1072 Limited tax obligation bond Multiple Capital Improvements, Public Works	NR	Neg	(BC) Stradling Yocca (FA) Fieldman Rolapp (PU) Rancho CA WD FA (TR) The Bank of NY Trust Co	09-02-30 Serial	TIC: 4.662 NIC:

LOCAL OBLIGOR INFORMATION

Refunding

A. FUND BALANCES	Authority	B. DELINQUENCY	C. TEETER PLAN
------------------	-----------	----------------	----------------

Reserve Principal Amt **Minimum Bond** Capitalized **Bond Reserve** Interest \$0 **Year** Outstanding Reserve **Fund** Fund (%) Rate(%) **Teeter Plan Participant** 11/12 \$229,788 \$2,505,000 \$229,788 14.44 0.57 N

D. AUTHORITY

Issuing AuthorityCDIAC NbrPrincipal AmtRancho California Water District Financing Authority2005-1078\$15,370,000.00

2012 MARKS ROOS FISCAL STATUS REPORT

<u>Date</u>	Amount(s)	Issuing Entity, County, Type of Debt, Purpose	Rating(s) <u>Enhancmt</u>	Type of <u>Sale</u>	Role Participant	Maturity Date/ <u>Type</u>	Interest
07-01-2005	\$5,340,000	Rancho California Water District CFD No 99-1 Riverside CDIAC Number: 2005-1073 Limited tax obligation bond Multiple Capital Improvements, Public Works IA A Refunding	NR	Neg	(BC) Stradling Yocca (FA) Fieldman Rolapp (PU) Rancho CA WD FA (TR) The Bank of NY Trust Co	09-02-30 Serial	TIC: 4.664 NIC:

LOCAL OBLIGOR INFORMATION

A. FUND BALANCES	Authority	B. DELINQUENCY	C. TEETER PLAN
	1 tution ity		

	Principal Amt	Minimum Bond	Capitalized	Bond Reserve	Reserve		
<u>Year</u>	Outstanding	Reserve	Interest	Fund	Fund (%)	Rate(%)	Teeter Plan Participant
11/12	\$4,510,000	\$414,549	\$0	\$414,549	26.06	0.97	N

D. AUTHORITY

Issuing AuthorityCDIAC NbrPrincipal AmtRancho California Water District Financing Authority2005-1078\$15,370,000.00

2012 MARKS ROOS FISCAL STATUS REPORT

<u>Date</u>	Amount(s)	Issuing Entity, County, Type of Debt, Purpose	Rating(s) <u>Enhancmt</u>	Type o Sale	f <u>Role Participant</u>	Maturity Date/ <u>Type</u>	<u>Interest</u>
07-01-200	\$4,080,000	Rancho California Water District CFD No 99-1 Riverside CDIAC Number: 2005-1074 Limited tax obligation bond Multiple Capital Improvements, Public Works IA B Refunding	NR	Neg	(BC) Stradling Yocca (FA) Fieldman Rolapp (PU) Rancho CA WD FA (TR) The Bank of NY Trust Co	09-02-30 Serial	TIC: 4.663 NIC:

1.39

LOCAL OBLIGOR INFORMATION

A. FUND B.	ALANCES				Authority	B. DELINQUENCY	C. TEETER PLAN
	Principal Amt	Minimum Bond	Capitalized	Bond Reserve	Reserve		
<u>Year</u>	Outstanding	Reserve	<u>Interest</u>	Fund	Fund (%)	Rate(%)	Teeter Plan Participant
11/12	\$3,450,000	\$316,734	\$0	\$316,734	19.91	1.39	N

<u>Issuing Authority</u>	CDIAC Nbr	Principal Amt
Rancho California Water District Financing Authority	2005-1078	\$15.370.000.00

2012 MARKS ROOS FISCAL STATUS REPORT

<u>Date</u>	Amount(s)	Issuing Entity, County, Type of Debt, Purpose	Rating(s) <u>Enhancmt</u>	Type of <u>Sale</u>	Role Participant	Maturity Date/ <u>Type</u>	<u>Interest</u>
07-01-2005	\$4,435,000	Rancho California Water District CFD No 88-3 Riverside CDIAC Number: 2005-1075 Limited tax obligation bond Multiple Capital Improvements, Public Works	NR	Neg	(BC) Stradling Yocca (FA) Fieldman Rolapp (PU) Rancho CA WD FA (TR) The Bank of NY Trust Co	09-02-17 Serial	TIC: 4.08 NIC:

LOCAL OBLIGOR INFORMATION

Refunding

A. FUND BALANCES		B. DELINQUENCY	C. TEETER PLAN
	Authority	•	

Reserve Principal Amt **Minimum Bond** Capitalized **Bond Reserve** Interest \$0 **Year** Outstanding Reserve **Fund** Fund (%) Rate(%) **Teeter Plan Participant** 11/12 \$344,296 \$344,296 \$2,460,000 21.63 N 0.89

D. AUTHORITY

Issuing AuthorityCDIAC NbrPrincipal AmtRancho California Water District Financing Authority2005-1078\$15,370,000.00

2012 MARKS ROOS FISCAL STATUS REPORT

<u>Date</u>	Amount(s)	Issuing Entity, County, Type of Debt, Purpose	Rating(s) <u>Enhancmt</u>	Type of <u>Sale</u>	Role Participant	Maturity Date/ <u>Type</u>	<u>Interest</u>
07-01-2005	\$3,540,000	Rancho California Water District Riverside CDIAC Number: 2005-1076 Special assessment bond Multiple Capital Improvements, Public Works La Cresta Highlands/Tenaja ReAD No 32A Refunding	NR	Neg	(BC) Stradling Yocca (FA) Fieldman Rolapp (TR) The Bank of NY Trust Co (UW) Rancho CA WD FA	09-02-26 Serial	TIC: 5.091 NIC:

LOCAL OBLIGOR INFORMATION

A. FUND BALANCES						B. DELINQUENCY	C. TEETER PLAN
	Principal Amt	Minimum Bond	Capitalized	Bond Reserve	Authority Reserve		
<u>Year</u>	Outstanding	Reserve	Interest	Fund	Fund (%)	Rate(%)	Teeter Plan Participant
11/12	\$1,820,000	\$259,064	\$0	\$267,926	17.96	13.17	N

Issuing Authority	CDIAC Nbr	Principal Amt
Rancho California Water District Financing Authority	2005-1078	\$15,370,000.00



2012 MARKS ROOS FISCAL STATUS REPORT

<u>Date</u>	Amount(s)	Issuing Entity, County, Type of Debt, Purpose	Rating(s) <u>Enhancmt</u>	Type of <u>Sale</u>	Role Participant	Maturity Date/ <u>Type</u>	<u>Interest</u>
07-29-1999	\$38,985,000	Riverside County Public Financing Authority Riverside CDIAC Number: 1999-1462 Revenue bond Multiple Capital Improvements, Public Works Rancho Villages ReAD No 159 Sr Series A	S:AAA/BBB M:Aaa F:AAA Ins	Neg	(BC) McFarlin & Anderson (FA) Fieldman Rolapp (EN) Ambac (TR) US Bank Corp Trust (UW) OConnor & Co Sec	09-02-14 Comb	TIC: 5.664 NIC:

YEARLY FISCAL STATUS REPORT INFORMATION

A. FUND BALANCES

B. ISSUANCE FEE

YearOutstandingReserveInterestFundIssuance Cost11/12\$0\$0\$0\$0

C. TEETER PLAN D. INVESTMENT CONTRACT (Current Year Only) E. PROFESSIONAL SERVICE FEE (Current Year Only)

Maturity Commission Interest Service

Date Amount NR NR

Service Amount Type of Service Amount NR

F. LOCAL OBLIGORS

Teeter Plan Participant

N

			Purchase or	Loan Amount		Current Year	Delinquency		
Type	<u>Issuer</u>	Date of Loan	Loan Amount	Outstanding	CDIAC Nbr	Admin Fees	Rate	Reported	Tax Type
Purchase	Riverside County		\$43,031,000.00		1999-1460	\$81,400.00			
Purchase	Riverside County		\$24,759,000.00		1999-1461	\$133,180.00			
Purchase	Riverside County Public Financing		\$28,805,000.00		1999-1736				
Purchase	Riverside County Public Financing		\$780,000.00		2000-1742				
		Total	\$97,375,000.00	\$0.00					

2012 MARKS ROOS FISCAL STATUS REPORT

<u>Date</u>	Amount(s)	Issuing Entity, County, Type of Debt, Purpose	Rating(s) <u>Enhancmt</u>	Type of Sale	f <u>Role Participant</u>	Maturity Date/ <u>Type</u>	<u>Interest</u>
07-29-1999	\$28,805,000	Riverside County Public Financing Authority Riverside CDIAC Number: 1999-1736 Revenue bond Multiple Capital Improvements, Public Works Rancho Villages ReAD No 159 Jr Series B	NR	Neg	(BC) McFarlin & Anderson (FA) Fieldman Rolapp (TR) US Bank Corp Trust (UW) OConnor & Co Sec	09-02-14 Comb	TIC: 5.664 NIC:

YEARLY FISCAL STATUS REPORT INFORMATION

A. FUND BALANCES

B. ISSUANCE FEE

Bond Reserve Principal Amt Minimum Bond Capitalized **Year** Outstanding Reserve Interest **Fund Issuance Cost** 11/12 \$0 \$0 \$0 C. TEETER PLAN D. INVESTMENT CONTRACT (Current Year Only) E. PROFESSIONAL SERVICE FEE (Current Year Only) Service Commission Interest Maturity **Amount**

Teeter Plan ParticipantDateAmountEarnType of ServiceNNRNR



2012 MARKS ROOS FISCAL STATUS REPORT

<u>Date</u>	Amount(s)	Issuing Entity, County, Type of Debt, Purpose	Rating(s) Enhancmt	Type of <u>Sale</u>	f <u>Role Participant</u>	Maturity Date/ <u>Type</u>	<u>Interest</u>
12-21-2000	\$780,000	Riverside County Public Financing Authority Riverside CDIAC Number: 2000-1742 Revenue bond Multiple Capital Improvements, Public Works Rancho Villages AD 159 Jr Lien	NR	Neg	(BC) McFarlin & Anderson (FA) Fieldman Rolapp (TR) US Bank Corp Trust (UW) OConnor & Co Sec	09-02-14 Term	TIC: NIC: 6.75

YEARLY FISCAL STATUS REPORT INFORMATION

A. FUND BALANCES

B. ISSUANCE FEE

 Year
 Outstanding
 Reserve
 Interest
 Fund
 Issuance Cost

 11/12
 \$225,000
 \$78,000
 \$0
 \$85,973
 \$0

NR

C. TEETER PLAN D. INVESTMENT CONTRACT (Current Year Only) E. PROFESSIONAL SERVICE FEE (Current Year Only)

MaturityCommissionInterestService<u>Date</u><u>Amount</u><u>Earn</u><u>Type of Service</u><u>Amount</u>

NR

F. LOCAL OBLIGORS

N

Teeter Plan Participant

			Purchase or	Loan Amount		Current Year	ent Year Delinquency		
Type	<u>Issuer</u>	Date of Loan	Loan Amount	Outstanding	CDIAC Nbr	Admin Fees	Rate	Reported	Tax Type
Purchase	Riverside County		\$780,000.00		2000-1741	\$16,546.22			
		Total	\$780,000.00	\$0.00					

MISCELLANEOUS

Issue 2000-1741 is linked to Issue 2000-1742 and has a balance of \$225,000.00 outstanding. Due to 2 Sr/Jr Authority reports CDIACs database will not allow issues to be linked to a Local Obligor when the Authority is linked to a Sr/Jr report.

2012 MARKS ROOS FISCAL STATUS REPORT

Doto	Amount(a)	Issuing Entity,	Rating(s) Enhancmt	Type of	f Role Participant	Maturity Date/ <u>Type</u>	<u>Interest</u>
<u>Date</u>	Amount(s)	County, Type of Debt, Purpose	Emilancint	Saic	Kole i ai ucipalit	<u> 1700</u>	mterest
07-29-1999	\$43,031,000	Riverside County Riverside CDIAC Number: 1999-1460 Special assessment bond Multiple Capital Improvements, Public Works Rancho Villages ReAD No 159R Federally Taxable Refunding	NR	Neg	(BC) McFarlin & Anderson (FA) Fieldman Rolapp (TR) US Bank Corp Trust (UW) Riverside Co PFA	09-02-11 Term	TIC: 6.549 NIC:

LOCAL OBLIGOR INFORMATION

A. FUND BALANCES					Authority	B. DELINQUENCY	C. TEETER PLAN
	Principal Amt	Minimum Bond	Capitalized	Bond Reserve	Reserve		
<u>Year</u>	Outstanding	Reserve	Interest	Fund	Fund (%)	Rate(%)	Teeter Plan Participant
11/12	\$0	\$0	\$0	\$0	25.57	0.22	N

D. AUTHORITY

Issuing AuthorityCDIAC NbrPrincipal AmtRiverside County Public Financing Authority1999-1462\$38,985,000.00

2012 MARKS ROOS FISCAL STATUS REPORT

		Issuing Entity,	Rating(s)	Type of	f	Maturity Date/	
<u>Date</u>	Amount(s)	County, Type of Debt, Purpose	Enhancmt	<u>Sale</u>	Role Participant	<u>Type</u>	<u>Interest</u>
07-29-1999	\$24,759,000	Riverside County Riverside CDIAC Number: 1999-1461 Special assessment bond Multiple Capital Improvements, Public Works Rancho Villages ReAD No 159R-S Federally Taxable Refunding	NR	Neg	(BC) McFarlin & Anderson (FA) Fieldman Rolapp (TR) US Bank Corp Trust (UW) Riverside Co PFA	09-02-14 Term	TIC: 6.534 NIC:

LOCAL OBLIGOR INFORMATION

A. FUND BALANCES		B. DELINQUENCY	C. TEETER PLAN
	Authority	•	

	Principal Amt	Minimum Bond	Capitalized	Bond Reserve	Reserve		
<u>Year</u>	Outstanding	Reserve	Interest	Fund	Fund (%)	Rate(%)	Teeter Plan Participant
11/12	\$0	\$0	\$0	\$0	74.43	0.15	N

Issuing Authority	CDIAC Nbr	Principal Amt
Riverside County Public Financing Authority	1999-1462	\$38,985,000.00

2012 MARKS ROOS FISCAL STATUS REPORT

<u>Date</u>	Amount(s)	Issuing Entity, County, Type of Debt, Purpose	Rating(s) <u>Enhancmt</u>	Type of Sale	f <u>Role Participant</u>	Maturity Date/ <u>Type</u>	<u>Interest</u>
02-09-2000	\$13,085,000	Riverside County Public Financing Authority Riverside CDIAC Number: 2000-0194 Revenue bond Multiple Capital Improvements, Public Works Menifee Village CFD 86-1 Jr Lien Ser B	NR	Neg	(BC) McFarlin & Anderson (FA) Fieldman Rolapp (TR) US Bank Corp Trust (UW) OConnor & Co Sec	09-01-11 Comb	TIC: NIC:7.363

YEARLY FISCAL STATUS REPORT INFORMATION

A. FUND BALANCES

B. ISSUANCE FEE

YearOutstandingReserveInterestFundIssuance Cost11/12\$0\$1,308,500\$0\$0\$0

NR

C. TEETER PLAN D. INVESTMENT CONTRACT (Current Year Only) E. PROFESSIONAL SERVICE FEE (Current Year Only)

MaturityCommissionInterestService<u>Date</u><u>Amount</u><u>Earn</u><u>Type of Service</u><u>Amount</u>

NR

N

F. LOCAL OBLIGORS

Teeter Plan Participant

			Purchase or	Loan Amount		Current Year	Delin	quency	
Type	<u>Issuer</u>	Date of Loan	Loan Amount	Outstanding	CDIAC Nbr	Admin Fees	Rate	Reported	Tax Type
Purchase	Riverside County Public Financing		\$12,995,000.00		1999-1463				
Purchase	Riverside County CFD No 86-1		\$26,080,000.00		1999-1464				
		Total	\$39,075,000.00	\$0.00					

2012 MARKS ROOS FISCAL STATUS REPORT

<u>Date</u>	Amount(s)	Issuing Entity, County, Type of Debt, Purpose	Rating(s) <u>Enhancmt</u>	Type o <u>Sale</u>	f <u>Role Participant</u>	Maturity Date/ <u>Type</u>	<u>Interest</u>
02-09-2000	\$12,995,000	Riverside County Public Financing Authority Riverside CDIAC Number: 1999-1463 Revenue bond Multiple Capital Improvements, Public Works Menifee Village CFD 86-1 Sr Lien Ser A	S:AAA M:Aaa Ins	Neg	(BC) McFarlin & Anderson (FA) Fieldman Rolapp (EN) Ambac (TR) US Bank Corp Trust (UW) OConnor & Co Sec	09-01-11 Serial	TIC: NIC:5.108

YEARLY FISCAL STATUS REPORT INFORMATION

A. FUND BALANCES	B. ISSUANCE FEE
------------------	-----------------

	Principal Amt	Minimum Bond	Capitalized	Bond Reserve				
<u>Year</u>	Outstanding	Reserve	<u>Interest</u>	<u>Fund</u>	Issuance Cost			
11/12	\$0	\$1,299,500	\$0	\$0	\$0			
C. TEETER	PLAN	D. INVESTMENT C	NT CONTRACT (Current Year Only) E. PROFESSIONAL SERVICE FEE (Curre			SERVICE FEE (Current Year Only)		
		Maturity	Commission	Interest		Service		
Teeter Plan Participant		<u>Date</u>	<u>Amount</u>	<u>Earn</u>	Type of Service	<u>Amount</u>		
N			NR	NR				

2012 MARKS ROOS FISCAL STATUS REPORT

<u>Date</u>	Amount(s)	Issuing Entity, <u>County, Type of Debt, Purpose</u>	Rating(s) Enhancmt	Type of	f <u>Role Participant</u>	Maturity Date/ <u>Type</u>	Interest
02-09-2000	\$26,080,000	Riverside County CFD No 86-1 Riverside CDIAC Number: 1999-1464 Limited tax obligation bond Multiple Capital Improvements, Public Works Menifee Village Federally Taxable Refunding	NR	Neg	(BC) McFarlin & Anderson (FA) Fieldman Rolapp (PU) Riverside Co PFA (TR) US Bank Corp Trust	09-01-11 Serial	TIC: NIC: 7.035

LOCAL OBLIGOR INFORMATION

A. FUND BAI	LANCES		Authority	B. DELINQUENCY	C. TEETER PLAN		
<u>Year</u>	Principal Amt Outstanding	Minimum Bond <u>Reserve</u>	Capitalized <u>Interest</u>	Bond Reserve <u>Fund</u>	Reserve Fund (%)	Rate(%)	Teeter Plan Participant
11/12	\$0	\$0	\$0	\$0		0.37	N

D. AUTHORITY



2012 MARKS ROOS FISCAL STATUS REPORT

<u>Date</u>	Amount(s)	Issuing Entity, County, Type of Debt, Purpose	Rating(s) <u>Enhancmt</u>	Type of <u>Sale</u>	Role Participant	Maturity Date/ <u>Type</u>	<u>Interest</u>
02-27-2001	\$13,545,000	Riverside County Public Financing Authority Riverside CDIAC Number: 2000-1930 Revenue bond Multiple Capital Improvements, Public Works Winchester Properties AD No 161	S:AAA M:Aaa Ins	Neg	(BC) McFarlin & Anderson (FA) Fieldman Rolapp (EN) Ambac (TR) US Bank Corp Trust (UW) Salomon Smith Barney	09-02-14 Serial	TIC: NIC:4.046

YEARLY FISCAL STATUS REPORT INFORMATION

A. FUND BALANCES

B. ISSUANCE FEE

YearOutstandingReserveInterestFundIssuance Cost11/12\$0\$330,426\$0\$0\$0

NR

C. TEETER PLAN D. INVESTMENT CONTRACT (Current Year Only) E. PROFESSIONAL SERVICE FEE (Current Year Only)

MaturityCommissionInterestService<u>Date</u><u>Amount</u><u>Earn</u><u>Type of Service</u><u>Amount</u>

NR

F. LOCAL OBLIGORS

N

Teeter Plan Participant

			Purchase or	Loan Amount		Current Year	Delin	quency	
Type	<u>Issuer</u>	Date of Loan	Loan Amount	Outstanding	CDIAC Nbr	Admin Fees	Rate	Reported	Tax Type
Purchase	Riverside County		\$3,971,000.00		2000-1928	\$56,200.00			
Purchase	Riverside County		\$19,596,000.00		2000-1929	\$116,800.00			
Purchase	Riverside County Public Financing		\$11,290,000.00		2000-1931				
Purchase	Riverside County		\$4,638,000.00		2000-1932	\$59,744.00			
		Total	\$39,495,000.00	\$0.00					

MISCELLANEOUS

The following Issue has Retired 2000-1931 on 1-1-2007 06/07 leaving 3 Local Obligors and the Authority report outstanding..

2012 MARKS ROOS FISCAL STATUS REPORT

<u>Date</u>	Amount(s)	Issuing Entity, County, Type of Debt, Purpose	Rating(s) Enhancmt	Type of Sale	Role Participant	Maturity Date/ <u>Type</u>	Interest
02-27-2001	\$3,971,000	Riverside County Riverside CDIAC Number: 2000-1928 Special assessment bond Multiple Capital Improvements, Public Works Winchester Properties ReAD No 161-R Series A Federally Taxable Refunding	NR	Neg	(BC) McFarlin & Anderson (FA) Fieldman Rolapp (TR) US Bank Corp Trust (UW) Riverside Co PFA	09-02-11 Comb	TIC: NIC:7.959

LOCAL OBLIGOR INFORMATION

A. FUND BAI	LANCES		Authority	B. DELINQUENCY	C. TEETER PLAN		
<u>Year</u> 11/12	Principal Amt Outstanding \$0	Minimum Bond <u>Reserve</u> \$0	Capitalized <u>Interest</u> \$0	Bond Reserve Fund \$0	Reserve Fund (%) 13.93	Rate(%) 0.08	<u>Teeter Plan Participant</u> N

D. AUTHORITY

2012 MARKS ROOS FISCAL STATUS REPORT

<u>Date</u>	Amount(s)	Issuing Entity, County, Type of Debt, Purpose	Rating(s) <u>Enhancmt</u>	Type o <u>Sale</u>	of <u>Role Participant</u>	Maturity Date/ <u>Type</u>	Interest
02-27-2001	\$19,596,000	Riverside County Riverside CDIAC Number: 2000-1929 Special assessment bond Multiple Capital Improvements, Public Works Winchester Properties ReAD No 161-R Series B Federally Taxable Refunding	NR	Neg	(BC) McFarlin & Anderson (FA) Fieldman Rolapp (TR) US Bank Corp Trust (UW) Riverside Co PFA	09-02-11 Comb	TIC: NIC: 11.307

LOCAL OBLIGOR INFORMATION

A. FUND BAI	LANCES					B. DELINQUENCY	C. TEETER PLAN
					Authority		
	Principal Amt	Minimum Bond	Capitalized	Bond Reserve	Reserve		
<u>Year</u>	Outstanding	Reserve	Interest	Fund	Fund (%)	Rate(%)	Teeter Plan Participant
11/12	\$0	\$0	\$0	\$0	64.75	0.05	N

Issuing Authority	CDIAC Nbr	Principal Amt
Riverside County Public Financing Authority	2000-1930	\$13,545,000.00

2012 MARKS ROOS FISCAL STATUS REPORT

<u>Date</u>	Amount(s)	Issuing Entity, <u>County, Type of Debt, Purpose</u>	Rating(s) Enhanemt	Type of Sale	f <u>Role Participant</u>	Maturity Date/ <u>Type</u>	Interest
02-27-2001	\$4,638,000	Riverside County Riverside CDIAC Number: 2000-1932 Special assessment bond Multiple Capital Improvements, Public Works Winchester Properties ReAD No 161-R Series C Federally Taxable Refunding	NR	Neg	(BC) McFarlin & Anderson (FA) Fieldman Rolapp (TR) US Bank Corp Trust (UW) Riverside Co PFA	09-02-14 Comb	TIC: NIC:7.643

LOCAL OBLIGOR INFORMATION

A. FUND BALANCES		B. DELINQUENCY	C. TEETER PLAN
	Authority		

	Principal Amt	Minimum Bond	Capitalized	Bond Reserve	Reserve		
<u>Year</u>	Outstanding	Reserve	<u>Interest</u>	Fund	Fund (%)	Rate(%)	Teeter Plan Participant
11/12	\$0	\$0	\$0	\$0	21.32	0.06	N

Issuing Authority	CDIAC Nbr	Principal Amt
Riverside County Public Financing Authority	2000-1930	\$13,545,000.00

2012 MARKS ROOS FISCAL STATUS REPORT

<u>Date</u>	Amount(s)	Issuing Entity, County, Type of Debt, Purpose	Rating(s) Enhancmt	Type of <u>Sale</u>	Role Participant	Maturity Date/ <u>Type</u>	<u>Interest</u>
08-05-2003	\$4,550,000	Riverside County Public Financing Authority Riverside CDIAC Number: 2003-1462 Revenue bond Multiple Capital Improvements, Public Works Rancho Villages AD No 159	NR	Neg	(BC) McFarlin & Anderson (FA) Fieldman Rolapp (TR) US Bank NA (UW) Stone & Youngberg	09-02-14 Serial	TIC: NIC:4.795

YEARLY FISCAL STATUS REPORT INFORMATION

B. ISSUANCE FEE A. FUND BALANCES

•						<u>Issuance Cost</u> \$0
---	--	--	--	--	--	-----------------------------

NR

C. TEETER PLAN D. INVESTMENT CONTRACT (Current Year Only) E. PROFESSIONAL SERVICE FEE (Current Year Only)

Service Maturity Commission Interest Type of Service **Teeter Plan Participant Amount Date Amount Earn** N

F. LOCAL OBLIGORS

			Purchase or	Loan Amount		Current Year	Delin	quency	
Type	<u>Issuer</u>	Date of Loan	Loan Amount	Outstanding	CDIAC Nbr	Admin Fees	Rate	Reported	Tax Type
Purchase	Riverside County		\$2,835,000.00		2003-1463	\$21,979.21			
Purchase	Riverside County		\$1,715,000.00		2003-1464	\$25,000.00			
		Total	\$4,550,000.00	\$0.00					

NR

2012 MARKS ROOS FISCAL STATUS REPORT

<u>Date</u>	Amount(s)	Issuing Entity, <u>County, Type of Debt, Purpose</u>	Rating(s) Enhancmt	Type of <u>Sale</u>	Role Participant	Maturity Date/ <u>Type</u>	<u>Interest</u>
08-05-2003	\$2,835,000	Riverside County Riverside CDIAC Number: 2003-1463 Special assessment bond Flood Control, Storm Drainage Rancho Villages AD No 159 Series C Federally Taxable	NR	Neg	(BC) McFarlin & Anderson (FA) Fieldman Rolapp (TR) US Bank NA (UW) Riverside Co PFA	09-02-14 Serial	TIC: NIC:4.795

LOCAL OBLIGOR INFORMATION

A. FUND BALANCES B.	DELINQUENCY	C. TEETER PLAN
----------------------	-------------	----------------

Authority

Reserve **Principal Amt** Capitalized **Bond Reserve Minimum Bond** Outstanding **Year** Reserve <u>Interest</u> **Fund** Fund (%) Rate(%) **Teeter Plan Participant** 11/12 \$910,000 \$0 \$0 \$0 62.31 0.13 N

D. AUTHORITY

2012 MARKS ROOS FISCAL STATUS REPORT

<u>Date</u>	Amount(s)	Issuing Entity, <u>County, Type of Debt, Purpose</u>	Rating(s) Enhancmt	Type of <u>Sale</u>	Role Participant	Maturity Date/ <u>Type</u>	<u>Interest</u>
08-05-2003	\$1,715,000	Riverside County Riverside CDIAC Number: 2003-1464 Special assessment bond Flood Control, Storm Drainage Rancho Villages AD No 159 Series D Federally Taxable	NR	Neg	(BC) McFarlin & Anderson (FA) Fieldman Rolapp (TR) US Bank NA (UW) Riverside Co PFA	09-02-14 Serial	TIC: NIC:4.795

LOCAL OBLIGOR INFORMATION

A. FUND BALANCES		B. DELINQUENCY	C. TEETER PLAN
	Authority	_	

Reserve Capitalized **Bond Reserve Principal Amt Minimum Bond** Outstanding **Year** Reserve **Interest Fund** Fund (%) Rate(%) **Teeter Plan Participant** 11/12 \$550,000 \$0 \$0 \$0 37.69 N 0.19

D. AUTHORITY



2012 MARKS ROOS FISCAL STATUS REPORT

<u>Date</u>	Amount(s)	Issuing Entity, County, Type of Debt, Purpose	Rating(s) Enhancmt	Type of <u>Sale</u>	Role Participant	Maturity Date/ <u>Type</u>	<u>Interest</u>
12-14-2004	\$102,785,000	Riverside County Public Financing Authority Riverside CDIAC Number: 2004-1877 Tax allocation bond Redevelopment, Multiple Purposes Area No 1/Jurupa Vly/Mid-County/Desert Communities	S:AAA/BBB M:Aaa/Baa2 Ins	Neg	 (BC) Jones Hall (FA) C M de Crinis (EN) XL Capital Assurance (TR) The Bank of NY Trust Co (UW) Citigroup Global Markets 	10-01-37 Comb	TIC: NIC:4.882

YEARLY FISCAL STATUS REPORT INFORMATION

A. FUND BALANCES

B. ISSUANCE FEE

 Year
 Outstanding
 Reserve
 Interest
 Fund
 Issuance Cost

 11/12
 \$92,865,000
 \$3,776,833
 \$0
 \$3,846,486
 \$0

C. TEETER PLAN D. INVESTMENT CONTRACT (Current Year Only) E. PROFESSIONAL SERVICE FEE (Current Year Only)

 Maturity
 Commission
 Interest
 Service

 <u>Date</u>
 <u>Amount</u>
 <u>Earn</u>
 <u>Type of Service</u>
 <u>Amount</u>

 10/1/2037
 \$0
 \$22,662
 Trustee
 \$3,837

F. LOCAL OBLIGORS

Teeter Plan Participant

			Purchase or	Loan Amount		Current Year	Delin	quency	
Type	<u>Issuer</u>	Date of Loan	Loan Amount	Outstanding	CDIAC Nbr	Admin Fees	Rate	Reported	Tax Type
Purchase	Riverside County Redevelopment Agency		\$24,865,000.00		2004-1878	\$0.00			
Purchase	Riverside County Redevelopment Agency		\$16,715,000.00		2004-1879	\$0.00			
Purchase	Riverside County Redevelopment Agency		\$6,125,000.00		2004-1880	\$0.00			
Purchase	Riverside County Redevelopment Agency		\$34,840,000.00		2004-1881	\$0.00			
Purchase	Riverside County Redevelopment Agency		\$20,240,000.00		2004-1882	\$0.00			
		Total	\$102,785,000.00	\$0.00					

2012 MARKS ROOS FISCAL STATUS REPORT

<u>Date</u>	Amount(s)	Issuing Entity, County, Type of Debt, Purpose	Rating(s) <u>Enhancmt</u>	Type of <u>Sale</u>	Role Participant	Maturity Date/ <u>Type</u>	<u>Interest</u>
12-14-2004	\$24,865,000	Riverside County Redevelopment Agency Riverside CDIAC Number: 2004-1878 Tax allocation bond Redevelopment, Multiple Purposes Area No 1	M:Baa2	Neg	(BC) Jones Hall (FA) C M de Crinis (TR) The Bank of NY Trust Co (UW) Riverside Co PFA	10-01-37 Serial	TIC: NIC:

LOCAL OBLIGOR INFORMATION

A. FUND BAL	ANCES					B. DELINOUENCY	C. TEETER PLAN
					Authority		
	D 1 . 1 . 1 A . 4	M	0 4 1 1	D J D	Roservo		

	Principal Amt	Minimum Bond	Capitalized	Bond Reserve	Reserve		
Year	Outstanding	Reserve	Interest	Fund	Fund (%)	Rate(%)	Teeter Plan Participant
11/12	\$22,020,000	\$1,627,500	\$0	\$1,657,515	43.1	0	Y

<u>Issuing Authority</u>	CDIAC Nbr	Principal Amt
Riverside County Public Financing Authority	2004-1877	\$102,785,000.00

2012 MARKS ROOS FISCAL STATUS REPORT

<u>Date</u>	Amount(s)	Issuing Entity, County, Type of Debt, Purpose	Rating(s) Enhancmt	Type of <u>Sale</u>	Role Participant	Maturity Date/ <u>Type</u>	<u>Interest</u>
12-14-2004	\$16,715,000	Riverside County Redevelopment Agency Riverside CDIAC Number: 2004-1879 Tax allocation bond Redevelopment, Multiple Purposes Jurupa Valley	M:Baa1	Neg	(BC) Jones Hall (FA) C M de Crinis (TR) The Bank of NY Trust Co (UW) Riverside Co PFA	10-01-37 Serial	TIC: NIC:

LOCAL OBLIGOR INFORMATION

A. FUND BALA	NCES							B. DELINOUENCY	C. TEETER PLAN
							Authority		
			-	~ .		-	 Doconvo		

	Principal Amt	Minimum Bond	Capitalized	Bond Reserve	Reserve		
Year	Outstanding	Reserve	Interest	Fund	Fund (%)	Rate(%)	Teeter Plan Participant
11/12	\$15,885,000	\$0	\$0	\$0		0	Y

D. AUTHORITY

2012 MARKS ROOS FISCAL STATUS REPORT

<u>Date</u>	Amount(s)	Issuing Entity, County, Type of Debt, Purpose	Rating(s) Enhancmt	Type of <u>Sale</u>	Role Participant	Maturity Date/ <u>Type</u>	<u>Interest</u>
12-14-2004	\$6,125,000	Riverside County Redevelopment Agency Riverside CDIAC Number: 2004-1880 Tax allocation bond Redevelopment, Multiple Purposes Mid-County	M:Baa3	Neg	(BC) Jones Hall (FA) C M de Crinis (TR) The Bank of NY Trust Co (UW) Riverside Co PFA	10-01-37 Serial	TIC: NIC:

LOCAL OBLIGOR INFORMATION

A. FUND BALANCES		B. DELINQUENCY	C. TEETER PLAN
	Authority		

	Principal Amt	Minimum Bond	Capitalized	Bond Reserve	Reserve		
<u>Year</u>	Outstanding	Reserve	Interest	Fund	Fund (%)	Rate(%)	Teeter Plan Participant
11/12	\$5,725,000	\$532,303	\$0	\$542,120	14.1	0	Y

D. AUTHORITY

2012 MARKS ROOS FISCAL STATUS REPORT

<u>Date</u>	Amount(s)	Issuing Entity, County, Type of Debt, Purpose	Rating(s) Enhancmt	Type of <u>Sale</u>	Role Participant	Maturity Date/ <u>Type</u>	<u>Interest</u>
12-14-2004	\$34,840,000	Riverside County Redevelopment Agency Riverside CDIAC Number: 2004-1881 Tax allocation bond Redevelopment, Multiple Purposes Desert Communities	M:Baa1	Neg	(BC) Jones Hall (FA) C M de Crinis (TR) The Bank of NY Trust Co (UW) Riverside Co PFA	10-01-37 Serial	TIC: NIC:

LOCAL OBLIGOR INFORMATION

A. FUND BALANCES		B. DELINQUENCY	C. TEETER PLAN
	Authority		

	Principal Amt	Minimum Bond	Capitalized	Bond Reserve	Reserve		
<u>Year</u>	Outstanding	Reserve	<u>Interest</u>	Fund	Fund (%)	Rate(%)	Teeter Plan Participant
11/12	\$31,070,000	\$0	\$0	\$0		0	Y

D. AUTHORITY

2012 MARKS ROOS FISCAL STATUS REPORT

<u>Date</u>	Amount(s)	Issuing Entity, County, Type of Debt, Purpose	Rating(s) <u>Enhancmt</u>	Type of <u>Sale</u>	Role Participant	Maturity Date/ <u>Type</u>	<u>Interest</u>
12-14-2004	\$20,240,000	Riverside County Redevelopment Agency Riverside CDIAC Number: 2004-1882 Tax allocation bond Redevelopment, Multiple Purposes Interstate 215 Corridor	M:Baa2	Neg	(BC) Jones Hall (FA) C M de Crinis (TR) The Bank of NY Trust Co (UW) Riverside Co PFA	10-01-37 Serial	TIC: NIC:

LOCAL OBLIGOR INFORMATION

A. FUND BALANCES		B. DELINQUENCY	C. TEETER PLAN
	Authority	•	

	Principal Amt	Minimum Bond	Capitalized	Bond Reserve	Reserve		
Year	Outstanding	Reserve	Interest	Fund	Fund (%)	Rate(%)	Teeter Plan Participant
11/12	\$18,165,000	\$1,617,029	\$0	\$1,646,851	42.8	0	Y

D. AUTHORITY



2012 MARKS ROOS FISCAL STATUS REPORT

Trustee

\$8,173

<u>Date</u>	Amount(s)	Issuing Entity, County, Type of Debt, Purpose	Rating(s) Enhancmt	Type of <u>Sale</u>	Role Participant	Maturity Date/ <u>Type</u>	<u>Interest</u>
08-17-2005	\$144,075,000	Riverside County Public Financing Authority Riverside CDIAC Number: 2005-1438 Revenue bond Redevelopment, Multiple Purposes Area No 1, Jurupa Vly, Mid-Co, Desert Comm & 1-215 Corridor	S:AAA/BBB M:Aaa/Baa2 Ins	Neg	(BC) Jones Hall (FA) C M de Crinis (EN) XL Capital Assurance (TR) The Bank of NY Trust Co (UW) Citigroup Global Markets	10-01-37 Comb	TIC: 4.728 NIC:

YEARLY FISCAL STATUS REPORT INFORMATION

Date

10/1/2037

B. ISSUANCE FEE A. FUND BALANCES

Bond Reserve Principal Amt Minimum Bond Capitalized **Year** Outstanding Reserve Interest **Fund Issuance Cost** 11/12 \$128,930,000 \$3,563,223 \$0 \$3,974,674

\$0

C. TEETER PLAN E. PROFESSIONAL SERVICE FEE (Current Year Only) D. INVESTMENT CONTRACT (Current Year Only)

> Service Commission Maturity Interest **Type of Service Amount Amount** Earn

\$23,417

F. LOCAL OBLIGORS

Teeter Plan Participant

			Purchase or	Loan Amount		Current Year	Delin	quency	
Type	<u>Issuer</u>	Date of Loan	Loan Amount	Outstanding	CDIAC Nbr	Admin Fees	Rate	Reported	Tax Type
Purchase	Riverside County Redevelopment Agency		\$29,055,000.00		2005-1439	\$0.00			
Purchase	Riverside County Redevelopment Agency		\$60,220,000.00		2005-1440	\$0.00			
Purchase	Riverside County Redevelopment Agency		\$12,385,000.00		2005-1441	\$0.00			
Purchase	Riverside County Redevelopment Agency		\$16,995,000.00		2005-1442	\$0.00			
Purchase	Riverside County Redevelopment Agency		\$25,420,000.00		2005-1444	\$0.00			
		Total	\$144,075,000.00	\$0.00					

2012 MARKS ROOS FISCAL STATUS REPORT

<u>Date</u>	Amount(s)	Issuing Entity, County, Type of Debt, Purpose	Rating(s) Enhancmt	Type of <u>Sale</u>	Role Participant	Maturity Date/ <u>Type</u>	<u>Interest</u>
08-17-2005	\$29,055,000	Riverside County Redevelopment Agency Riverside CDIAC Number: 2005-1439 Tax allocation bond Redevelopment, Multiple Purposes Area No 1 Series A Refunding	M:Baa2	Neg	(BC) Jones Hall (FA) C M de Crinis (PU) Riverside Co PFA (TR) The Bank of NY Trust Co	10-01-37 Serial	TIC: NIC:

LOCAL OBLIGOR INFORMATION

A. FUND B	SALANCES		Authority	B. DELINQUENCY	C. TEETER PLAN		
	Principal Amt	Minimum Bond	Capitalized	Bond Reserve	Reserve		
<u>Year</u>	Outstanding	Reserve	Interest	Fund	Fund (%)	Rate(%)	Teeter Plan Participant
11/12	\$26,145,000	\$1,684,237	\$0	\$1,798,710	47.3	0	Y

Issuing Authority	CDIAC Nbr	Principal Amt
Riverside County Public Financing Authority	2005-1438	\$144,075,000.00

2012 MARKS ROOS FISCAL STATUS REPORT

<u>Date</u>	Amount(s)	Issuing Entity, County, Type of Debt, Purpose	Rating(s) Enhancmt	Type of Sale	Role Participant	Maturity Date/ <u>Type</u>	Interest
08-17-2005	\$60,220,000	Riverside County Redevelopment Agency Riverside CDIAC Number: 2005-1440 Tax allocation bond Redevelopment, Multiple Purposes Jurupa Vly Ser B Refunding	M:Baa1	Neg	(BC) Jones Hall (FA) C M de Crinis (TR) The Bank of NY Trust Co (UW) Riverside Co PFA	10-01-37 Serial	TIC: NIC:

LOCAL OBLIGOR INFORMATION

A. FUND B.	ALANCES					B. DELINOUENCY	C. TEETER PLAN
					Authority		
	Principal Amt	Minimum Bond	Capitalized	Bond Reserve	Reserve		
<u>Year</u>	Outstanding	Reserve	Interest	<u>Fund</u>	Fund (%)	Rate(%)	Teeter Plan Participant

 Year
 Outstanding
 Reserve
 Interest
 Fund
 Fund (%)
 Rate(%)

 11/12
 \$53,910,000
 \$0
 \$0
 \$0
 0

D. AUTHORITY

2012 MARKS ROOS FISCAL STATUS REPORT

<u>Date</u>	Amount(s)	Issuing Entity, County, Type of Debt, Purpose	Rating(s) Enhancmt	Type of Sale	Role Participant	Maturity Date/ <u>Type</u>	<u>Interest</u>
08-17-2005	\$12,385,000	Riverside County Redevelopment Agency Riverside CDIAC Number: 2005-1441 Tax allocation bond Redevelopment, Multiple Purposes Mid-County Ser C Refunding	M:Baa3	Neg	(BC) Jones Hall (FA) C M de Crinis (TR) The Bank of NY Trust Co (UW) Riverside Co PFA	10-01-37 Serial	TIC: NIC:

LOCAL OBLIGOR INFORMATION

A. FUND B	ALANCES					B. DELINOUENCY	C. TEETER PLAN
					Authority		• • • • • • • • • • • • • • • • • • • •
	Principal Amt	Minimum Bond	Capitalized	Bond Reserve	Reserve		
<u>Year</u>	Outstanding	Reserve	<u>Interest</u>	Fund	Fund (%)	Rate(%)	Teeter Plan Participant
11/12	\$10.860.000	\$608.515	\$0	\$705.103	17.1	0	v

<u>Issuing Authority</u>	CDIAC Nbr	Principal Amt
Riverside County Public Financing Authority	2005-1438	\$144,075,000.00

2012 MARKS ROOS FISCAL STATUS REPORT

<u>Date</u>	Amount(s)	Issuing Entity, County, Type of Debt, Purpose	Rating(s) Enhanemt	Type of <u>Sale</u>	Role Participant	Maturity Date/ <u>Type</u>	Interest
08-17-2005	\$16,995,000	Riverside County Redevelopment Agency Riverside CDIAC Number: 2005-1442 Tax allocation bond Redevelopment, Multiple Purposes Desert Communities Series D	M:Baal	Neg	(BC) Jones Hall (FA) C M de Crinis (PU) Riverside Co PFA (TR) The Bank of NY Trust Co	10-01-37 Serial	TIC: NIC:

LOCAL OBLIGOR INFORMATION

A. FUND BALANCES		B. DELINQUENCY	C. TEETER PLAN
	Authority	•	

	Principal Amt	Minimum Bond	Capitalized	Bond Reserve	Reserve		
Year	Outstanding	Reserve	<u>Interest</u>	Fund	Fund (%)	Rate(%)	Teeter Plan Participant
11/12	\$15,405,000	\$0	\$0	\$0		0	Y

D. AUTHORITY

Issuing AuthorityCDIAC NbrPrincipal AmtRiverside County Public Financing Authority2005-1438\$144,075,000.00

2012 MARKS ROOS FISCAL STATUS REPORT

<u>Date</u>	Amount(s)	Issuing Entity, <u>County, Type of Debt, Purpose</u>	Rating(s) Enhancmt	Type of <u>Sale</u>	Role Participant	Maturity Date/ <u>Type</u>	<u>Interest</u>
08-17-2005	\$25,420,000	Riverside County Redevelopment Agency Riverside CDIAC Number: 2005-1444 Tax allocation bond Redevelopment, Multiple Purposes Interstate 215 Corridor Series E Refunding	M:Baa2	Neg	(BC) Jones Hall (FA) C M de Crinis (PU) Riverside Co PFA (TR) The Bank of NY Trust Co	10-01-37 Serial	TIC: NIC:

LOCAL OBLIGOR INFORMATION

A. FUND B	BALANCES					B. DELINQUENCY	C. TEETER PLAN
					Authority		
	Principal Amt	Minimum Bond	Capitalized	Bond Reserve	Reserve		
<u>Year</u>	Outstanding	Reserve	Interest	Fund	Fund (%)	Rate(%)	Teeter Plan Participant
11/12	\$22,610,000	\$1,270,471	\$0	\$1,470,861	35.7	0	Y

Issuing Authority	CDIAC Nbr	Principal Amt
Riverside County Public Financing Authority	2005-1438	\$144,075,000.00

2012 MARKS ROOS FISCAL STATUS REPORT

Trustee

\$6,879

<u>Date</u>	Amount(s)	Issuing Entity, County, Type of Debt, Purpose	Rating(s) <u>Enhancmt</u>	Type of <u>Sale</u>	Role Participant	Maturity Date/ <u>Type</u>	<u>Interest</u>
10-11-2006	\$169,720,000	Riverside County Public Financing Authority Riverside CDIAC Number: 2006-1260 Revenue bond Redevelopment, Multiple Purposes Jurupa Vly, Desert Comm & Interstate 215 Corridor Ser A Refunding	S:AAA/A- M:Aaa/Baa1 Ins	Neg	(BC) Jones Hall (FA) C M de Crinis (EN) MBIA Corp (TR) The Bank of NY Trust Co (UW) Citigroup Global Markets	10-01-37 Comb	TIC: NIC:4.574

YEARLY FISCAL STATUS REPORT INFORMATION

10/1/2037

A. FUND BALANCES B.	B. ISSUANCE FEE
---------------------	-----------------

	Principal Amt	Minimum Bond	Capitalized	Bond Reserve			
Year	Outstanding	Reserve	Interest	<u>Fund</u>	Issuance Cost		
11/12	\$154,360,000	\$0	\$0	\$0	\$0		
C. TEETE	ER PLAN	D. INVESTMENT	CONTRACT (Current	Year Only)	E. PROFESSIONAL	SERVICE FEE (Curre	nt Year Only)
		Maturity	Commission	Interest		Service	
Teeter Pla	n Participant	<u>Date</u>	Amount	Earn	Type of Service	Amount	
Teeter I III	ii i ui titipuiit	Date	Amount	<u>15a1 11</u>			

F. LOCAL OBLIGORS

Y

				Purchase or Loan Amount		Current Year	Delinquency			
]	<u> Type</u>	<u>Issuer</u>	Date of Loan	Loan Amount	Outstanding	CDIAC Nbr	Admin Fees	Rate	Reported	Tax Type
F	Purchase	Riverside County Redevelopment Agency		\$68,740,000.00		2006-1263	\$0.00			
I	Purchase	Riverside County Redevelopment Agency		\$71,725,000.00		2006-1265	\$0.00			
F	Purchase	Riverside County Redevelopment Agency		\$29,255,000.00		2006-1266	\$0.00			
			Total	\$169,720,000.00	\$0.00					

2012 MARKS ROOS FISCAL STATUS REPORT

<u>Date</u>	Amount(s)	Issuing Entity, County, Type of Debt, Purpose	Rating(s) <u>Enhancmt</u>	Type of <u>Sale</u>	Role Participant	Maturity Date/ <u>Type</u>	<u>Interest</u>
10-11-2006	\$68,740,000	Riverside County Redevelopment Agency Riverside CDIAC Number: 2006-1263 Tax allocation bond Redevelopment, Multiple Purposes Jurupa Vly Area Ser B	S:A- M:Baa1	Neg	(BC) Jones Hall (FA) C M de Crinis (TR) The Bank of NY Trust Co (UW) Riverside Co PFA	10-01-37 Serial	TIC: NIC:4.574

LOCAL OBLIGOR INFORMATION

A. FUND BALANCES		B. DELINQUENCY	C. TEETER PLAN
	Authority		

	Principal Amt	Minimum Bond	Capitalized	Bond Reserve	Reserve		
<u>Year</u>	Outstanding	Reserve	<u>Interest</u>	Fund	Fund (%)	Rate(%)	Teeter Plan Participant
11/12	\$62,565,000	\$0	\$0	\$0		0	Y

D. AUTHORITY

Issuing AuthorityCDIAC NbrPrincipal AmtRiverside County Public Financing Authority2006-1260\$169,720,000.00

2012 MARKS ROOS FISCAL STATUS REPORT

<u>Date</u>	Amount(s)	Issuing Entity, <u>County, Type of Debt, Purpose</u>	Rating(s) <u>Enhancmt</u>	Type of <u>Sale</u>	Role Participant	Maturity Date/ <u>Type</u>	<u>Interest</u>
10-11-2006	\$71,725,000	Riverside County Redevelopment Agency Riverside CDIAC Number: 2006-1265 Tax allocation bond Redevelopment, Multiple Purposes Desert Communities Area Ser D Refunding	S:A M:Baa1	Neg	(BC) Jones Hall (FA) C M de Crinis (TR) The Bank of NY Trust Co (UW) Riverside Co PFA	10-01-37 Serial	TIC: NIC:4.574

LOCAL OBLIGOR INFORMATION

A. FUND BA	LANCES				Authority	B. DELINQUENCY	C. TEETER PLAN	
T 7	Principal Amt	Minimum Bond	Capitalized	Bond Reserve	Reserve	D + (0/)		
<u>Year</u>	Outstanding	Reserve	<u>Interest</u>	<u>Fund</u>	<u>Fund (%)</u>	<u>Rate(%)</u>	Teeter Plan Participant	
11/12	\$65,095,000	\$0	\$0	\$0		0	Y	

<u>Issuing Authority</u>	CDIAC Nbr	Principal Amt
Riverside County Public Financing Authority	2006-1260	\$169,720,000.00

2012 MARKS ROOS FISCAL STATUS REPORT

<u>Date</u>	Amount(s)	Issuing Entity, County, Type of Debt, Purpose	Rating(s) <u>Enhancmt</u>	Type of <u>Sale</u>	Role Participant	Maturity Date/ <u>Type</u>	<u>Interest</u>
10-11-2006	\$29,255,000	Riverside County Redevelopment Agency Riverside CDIAC Number: 2006-1266 Tax allocation bond Redevelopment, Multiple Purposes Interstate 215 Corridor Area Ser E	S:A- M:Baa1	Neg	(BC) Jones Hall (FA) C M de Crinis (TR) The Bank of NY Trust Co (UW) Riverside Co PFA	10-01-37 Serial	TIC: NIC:4.574

LOCAL OBLIGOR INFORMATION

A. FUND BALANCES		B. DELINQUENCY	C. TEETER PLAN
	Authority		

	Principal Amt	Minimum Bond	Capitalized	Bond Reserve	Reserve		
<u>Year</u>	Outstanding	Reserve	Interest	Fund	Fund (%)	Rate(%)	Teeter Plan Participant
11/12	\$26,700,000	\$0	\$0	\$0		0	Y

D. AUTHORITY

Issuing AuthorityCDIAC NbrPrincipal AmtRiverside County Public Financing Authority2006-1260\$169,720,000.00



2012 MARKS ROOS FISCAL STATUS REPORT

<u>Date</u>	Amount(s)	Issuing Entity, County, Type of Debt, Purpose	Rating(s) Enhanemt	Type of <u>Sale</u>	Role Participant	Maturity Date/ <u>Type</u>	<u>Interest</u>
10-18-2006	\$33,820,000	Riverside County Public Financing Authority Riverside CDIAC Number: 2006-1261 Revenue bond Redevelopment, Multiple Purposes Area No 1 & Mid-County Ser B	S:AAA/BBB M:Aaa/Baa3 Ins	Neg	(BC) Jones Hall (FA) C M de Crinis (EN) MBIA Corp (TR) The Bank of NY Trust Co (UW) Stone & Youngberg	10-01-37 Comb	TIC: NIC:4.543

YEARLY FISCAL STATUS REPORT INFORMATION

A. FUND BALANCES

B. ISSUANCE FEE

YearOutstanding
11/12Reserve
\$30,915,000Minimum Bond
ReserveCapitalized
Interest
\$0Bond Reserve
Fund
\$0Issuance Cost
\$0

C. TEETER PLAN D. INVESTMENT CONTRACT (Current Year Only) E. PROFESSIONAL SERVICE FEE (Current Year Only)

Maturity Commission Interest Service
Date Amount Earn Type of Service Amount

 Teeter Plan Participant
 Date
 Amount
 Earn
 Type of Service
 Amount

 Y
 10/1/2037
 \$0
 \$0
 Trustee
 \$3,922

F. LOCAL OBLIGORS

			Purchase or	Loan Amount		Current Year	Delinquency		
Type	<u>Issuer</u>	Date of Loan	Loan Amount	Outstanding	CDIAC Nbr	Admin Fees	Rate	Reported	Tax Type
Purchase	Riverside County Redevelopment Agency		\$22,045,000.00		2006-1262	\$0.00			
Purchase	Riverside County Redevelopment Agency		\$11,775,000.00		2006-1264	\$0.00			
		Total	\$33,820,000.00	\$0.00					

2012 MARKS ROOS FISCAL STATUS REPORT

<u>Date</u>	Amount(s)	Issuing Entity, County, Type of Debt, Purpose	Rating(s) <u>Enhancmt</u>	Type of <u>Sale</u>	Role Participant	Maturity Date/ <u>Type</u>	<u>Interest</u>
10-18-2006	\$22,045,000	Riverside County Redevelopment Agency Riverside CDIAC Number: 2006-1262 Tax allocation bond Redevelopment, Multiple Purposes Area No 1 Ser A	S:BBB M:Baa2	Neg	(BC) Jones Hall (FA) C M de Crinis (TR) The Bank of NY Trust Co (UW) Riverside Co PFA	10-01-37 Serial	TIC: NIC:

LOCAL OBLIGOR INFORMATION

A. FUND BALANCES		B. DELINQUENCY	C. TEETER PLAN
	Authority		

	Principal Amt	Minimum Bond	Capitalized	Bond Reserve	Reserve		
Year	Outstanding	Reserve	<u>Interest</u>	Fund	Fund (%)	Rate(%)	Teeter Plan Participant
11/12	\$20,150,000	\$0	\$0	\$0		0	Y

Issuing Authority	CDIAC Nbr	Principal Amt
Riverside County Public Financing Authority	2006-1261	\$33,820,000.00

2012 MARKS ROOS FISCAL STATUS REPORT

<u>Date</u>	Amount(s)	Issuing Entity, <u>County, Type of Debt, Purpose</u>	Rating(s) <u>Enhancmt</u>	Type of <u>Sale</u>	Role Participant	Maturity Date/ <u>Type</u>	<u>Interest</u>
10-18-2006	\$11,775,000	Riverside County Redevelopment Agency Riverside CDIAC Number: 2006-1264 Tax allocation bond Redevelopment, Multiple Purposes Mid-County Area Ser C	S:BBB M:Baa3	Neg	(BC) Jones Hall (FA) C M de Crinis (TR) The Bank of NY Trust Co (UW) Riverside Co PFA	10-01-37 Serial	TIC: NIC:

LOCAL OBLIGOR INFORMATION

A. FUND BALANCES		B. DELINQUENCY	C. TEETER PLAN
	Authority	•	

	Principal Amt	Minimum Bond	Capitalized	Bond Reserve	Reserve		
Year	Outstanding	Reserve	Interest	Fund	Fund (%)	Rate(%)	Teeter Plan Participant
11/12	\$10,765,000	\$0	\$0	\$0		0	Y

<u>Issuing Authority</u>	CDIAC Nbr	Principal Amt
Riverside County Public Financing Authority	2006-1261	\$33,820,000.00



2012 MARKS ROOS FISCAL STATUS REPORT

E. PROFESSIONAL SERVICE FEE (Current Year Only)

Service

Amount

<u>Date</u>	Amount(s)	Issuing Entity, County, Type of Debt, Purpose	Rating(s) <u>Enhancmt</u>	Type o <u>Sale</u>	of <u>Role Participant</u>	Maturity Date/ <u>Type</u>	Interest
12-12-2001	\$16,730,000	Riverside Public Financing Authority Riverside	S:AAA	Neg	(BC) Best Best & Krieger (EN) Ambac	09-01-16 Serial	TIC: NIC:4.296
		CDIAC Number: 2001-2068 Revenue bond	F:AAA		(TR) US Bank Corp Trust (UW) UBS PaineWebber	~	MC. May
		Multiple Capital Improvements, Public Works Superior Lien Series A	Ins		(

YEARLY FISCAL STATUS REPORT INFORMATION

A. FUND BALANCES

B. ISSUANCE FEE

YearOutstandingReserveInterestFundIssuance Cost11/12\$4,740,000\$1,085,693\$0\$1,274,753\$0

Maturity Commission Interest

Teeter Plan Participant Date Amount Earn Type of Service

NR NR NR Bank

D. INVESTMENT CONTRACT (Current Year Only)

NR NR Bank \$3,894
Arbitrage Calculation \$1,549

F. LOCAL OBLIGORS

C. TEETER PLAN

			Purchase or	Loan Amount		Current Year	Delin	quency	
Type	<u>Issuer</u>	Date of Loan	Loan Amount	Outstanding	CDIAC Nbr	Admin Fees	Rate	Reported	Tax Type
Purchase	Riverside Public Financing Authority		\$1,620,000.00		2002-0051				
Purchase	Riverside CFD No 86-1		\$4,250,000.00		2002-0092				
Purchase	Riverside CFD No 86-1		\$14,100,000.00		2002-0093	\$0.00			
Purchase	Riverside CFD No 2002-1		\$1,955,000.00		2008-1209				
		Total	\$21,925,000.00	\$0.00					

MISCELLANEOUS

The following have previously Retired: 2002-0092 on 9-2-2009 FY 09/10

Leaving 3 Local Obligors and the Authority report outstanding.

2012 MARKS ROOS FISCAL STATUS REPORT

<u>Date</u>	Amount(s)	Issuing Entity, County, Type of Debt, Purpose	Rating(s) <u>Enhancmt</u>	Type of <u>Sale</u>	Role Participant	Maturity Date/ <u>Type</u>	<u>Interest</u>
12-12-2001	\$1,620,000	Riverside Public Financing Authority Riverside CDIAC Number: 2002-0051 Revenue bond Multiple Capital Improvements, Public Works Sub Series B	NR	Neg	(BC) Best Best & Krieger (TR) US Bank Corp Trust (UW) UBS PaineWebber	09-01-16 Serial	TIC: NIC:5.458

YEARLY FISCAL STATUS REPORT INFORMATION

A. FUND BALANCES	B. ISSUANCE FEE

<u>Year</u> 11/12	Principal Amt Outstanding \$660,000	Minimum Bond Reserve \$162,000	Capitalized <u>Interest</u> \$0	Bond Reserve Fund \$169,759	<u>Issuance Cost</u> \$0			
C. TEETER PLAN		D. INVESTMENT	D. INVESTMENT CONTRACT (Current Year Only)			E. PROFESSIONAL SERVICE FEE (Current Year Only)		
		Maturity	Commission	Interest		Service		
Teeter Plan	Participant	<u>Date</u>	<u>Amount</u>	<u>Earn</u>	Type of Service	<u>Amount</u>		
N			NR	NR	Bank	\$506		
					Arbitrage Calculation	\$201		

2012 MARKS ROOS FISCAL STATUS REPORT

<u>Date</u>	Amount(s)	Issuing Entity, County, Type of Debt, Purpose	Rating(s) <u>Enhancmt</u>	Type of Sale	f <u>Role Participant</u>	Maturity Date/ <u>Type</u>	<u>Interest</u>
12-20-2001	\$14,100,000	Riverside CFD No 86-1 Riverside CDIAC Number: 2002-0093 Limited tax obligation bond Multiple Capital Improvements, Public Works Series A Refunding	NR	Neg	(BC) Best Best & Krieger (PU) Riverside PFA (TR) US Bank Corp Trust	09-01-16 Term	TIC: NIC:4.514

LOCAL OBLIGOR INFORMATION

A. FUND BA	LANCES		Authority	B. DELINQUENCY	C. TEETER PLAN		
<u>Year</u> 11/12	Principal Amt Outstanding \$5,365,000	Minimum Bond Reserve \$1,214,500	Capitalized <u>Interest</u> \$0	Bond Reserve <u>Fund</u> \$1,274,753	Reserve Fund (%)	<u>Rate(%)</u> 1.17	<u>Teeter Plan Participant</u> N

<u>Issuing Authority</u>	CDIAC Nbr	Principal Amt
Riverside Public Financing Authority	2001-2068	\$16,730,000.00

2012 MARKS ROOS FISCAL STATUS REPORT

<u>Date</u>	Amount(s)	Issuing Entity, <u>County, Type of Debt, Purpose</u>	Rating(s) <u>Enhancmt</u>	Type of Sale	f <u>Role Participant</u>	Maturity Date/ <u>Type</u>	<u>Interest</u>
11-12-2003	\$1,955,000	Riverside CFD No 2002-1 Riverside CDIAC Number: 2008-1209 Limited tax obligation bond Multiple Capital Improvements, Public Works Orangecrest Series C Refunding	NR	Neg	(BC) Best Best & Krieger (PU) Riverside PFA (TR) US Bank NA	09-02-16 Serial	TIC: 7.5 NIC:

LOCAL OBLIGOR INFORMATION

A. FUND B	ALANCES	B. DELINQUENCY	C. TEETER PLAN						
<u>Year</u> 11/12	Principal Amt Outstanding \$965,000	Minimum Bond Reserve \$195,500	Capitalized <u>Interest</u> \$0	Bond Reserve Fund \$199,482	Authority Reserve <u>Fund (%)</u>	<u>Rate(%)</u> 1.1	<u>Teeter Plan Participant</u> N		
D ATTENTO	D. AVIIVODIUM								

Issuing Authority	CDIAC Nbr	Principal Amt
Riverside Public Financing Authority	2001-2068	\$16,730,000.00

2012 MARKS ROOS FISCAL STATUS REPORT

E. PROFESSIONAL SERVICE FEE (Current Year Only)

<u>Date</u>	Amount(s)	Issuing Entity, County, Type of Debt, Purpose	Rating(s) <u>Enhancmt</u>	Type of Sale	f <u>Role Participant</u>	Maturity Date/ <u>Type</u>	<u>Interest</u>
04-10-2007	\$14,850,000	Riverside Public Financing Authority Riverside CDIAC Number: 2007-0197 Revenue bond Redevelopment, Multiple Purposes Downtown/Aprt Merged & Casa Blanca Ser B Federally Taxable	S:AAA/A- F:AAA/A- Ins	Neg	(BC) Best Best & Krieger (EN) MBIA Corp (TR) US Bank NA (UW) Stone & Youngberg	08-01-28 Comb	TIC: NIC: 5.775

YEARLY FISCAL STATUS REPORT INFORMATION

A. FUND BALANCES

B. ISSUANCE FEE

	Principal Amt	Minimum Bond	Capitalized	Bond Reserve	
Year	Outstanding	Reserve	<u>Interest</u>	<u>Fund</u>	Issuance Cost
11/12	\$13,380,000	\$1,300,843	\$0	\$1,300,843	\$0

C. TEETER PLAN D. INVESTMENT CONTRACT (Current Year Only)

Service Maturity Commission Interest Type of Service **Amount Teeter Plan Participant Earn Date Amount** N NR NR Bank \$3,602 Arbitrage Calculation \$629

F. LOCAL OBLIGORS

			Purchase or	Loan Amount		Current Year	Delin	quency	
Type	<u>Issuer</u>	Date of Loan	Loan Amount	Outstanding	CDIAC Nbr	Admin Fees	Rate	Reported	Tax Type
Purchase	Riverside Public Financing Authority		\$8,340,000.00		2007-0196				
Purchase	Riverside Redevelopment Agency		\$1,030,000.00		2007-0267	\$0.00			
Purchase	Riverside Redevelopment Agency		\$9,110,000.00		2007-0268				
Purchase	Riverside Redevelopment Agency		\$7,310,000.00		2007-0269	\$0.00			
Purchase	Riverside Redevelopment Agency		\$5,740,000.00		2007-0270	\$0.00			
		Total	\$31,530,000.00	\$0.00					

2012 MARKS ROOS FISCAL STATUS REPORT

<u>Date</u>	Amount(s)	Issuing Entity, <u>County, Type of Debt, Purpose</u>	Rating(s) <u>Enhancmt</u>	Type of <u>Sale</u>	f <u>Role Participant</u>	Maturity Date/ <u>Type</u>	<u>Interest</u>
04-10-2007	\$8,340,000	Riverside Public Financing Authority Riverside CDIAC Number: 2007-0196 Revenue bond	S:AAA/A- F:AAA/A-	Neg	(BC) Best Best & Krieger (EN) MBIA Corp (TR) US Bank NA (UW) Stone & Youngberg	08-01-37 Comb	TIC: NIC:4.452
		Redevelopment, Multiple Purposes Downtown/Aprt Merged & Casa Blanca Ser A	Ins		(e ii) Stolle & Toungoorg		

YEARLY FISCAL STATUS REPORT INFORMATION

A. FUND BALANCES B. ISSUANCE FEE

<u>Year</u> 11/12	Principal Amt Outstanding \$8,260,000	Minimum Bond Reserve \$803,560	Capitalized <u>Interest</u> \$0	Bond Reserve Fund \$803,560	<u>Issuance Cost</u> \$0			
C. TEETER PLAN		D. INVESTMENT	D. INVESTMENT CONTRACT (Current Year Only)			E. PROFESSIONAL SERVICE FEE (Current Year Only)		
		Maturity	Commission	Interest		Service		
Teeter Plan	<u>Participant</u>	<u>Date</u>	<u>Amount</u>	<u>Earn</u>	Type of Service	<u>Amount</u>		
N			NR	NR	Bank	\$2,023		
					Arbitrage Calculation	\$1,121		

2012 MARKS ROOS FISCAL STATUS REPORT

<u>Date</u>	Amount(s)	Issuing Entity, County, Type of Debt, Purpose	Rating(s) Enhancmt	Type of <u>Sale</u>	Role Participant	Maturity Date/ <u>Type</u>	<u>Interest</u>
04-10-2007	\$1,030,000	Riverside Redevelopment Agency Riverside CDIAC Number: 2007-0267 Tax allocation bond Redevelopment, Multiple Purposes Downtown/Airport Merged Area Series B-1	NR	Neg	(BC) Best Best & Krieger (TR) US Bank NA (UW) Riverside PFA	08-01-37 Serial	TIC: NIC:4.403

LOCAL OBLIGOR INFORMATION

A. FUND BALANCES		B. DELINQUENCY	C. TEETER PLAN
	Authority	•	

Capitalized Reserve **Bond Reserve** Principal Amt Minimum Bond <u>Year</u> 11/12 Outstanding Interest \$0 **Fund** Rate(%) **Teeter Plan Participant** Reserve Fund (%) \$950,000 \$83,116 \$83,116 10.34 N

D. AUTHORITY

2012 MARKS ROOS FISCAL STATUS REPORT

<u>Date</u>	Amount(s)	Issuing Entity, County, Type of Debt, Purpose	Rating(s) <u>Enhancmt</u>	Type of	f <u>Role Participant</u>	Maturity Date/ <u>Type</u>	Interest
04-10-2007	\$9,110,000	Riverside Redevelopment Agency Riverside CDIAC Number: 2007-0268 Tax allocation bond Redevelopment, Multiple Purposes Downtown/Airport Merged Area Series B-2 Federally Taxable	NR	Neg	(BC) Best Best & Krieger (TR) US Bank NA (UW) Riverside PFA	08-01-28 Serial	TIC: NIC:5.82

LOCAL OBLIGOR INFORMATION

A. FUND BA	D BALANCES Authority		B. DELINQUENCY	C. TEETER PLAN			
<u>Year</u>	Principal Amt Outstanding	Minimum Bond Reserve	Capitalized Interest	Bond Reserve Fund	Reserve Fund (%)	Rate(%)	Teeter Plan Participant
11/12	\$8,800,000	\$735,133	\$0	\$735,133	56.51	0	N
	. , , , ,	, , , , ,		, , , , ,		U	11

D. AUTHORITY

2012 MARKS ROOS FISCAL STATUS REPORT

<u>Date</u>	Amount(s)	Issuing Entity, County, Type of Debt, Purpose	Rating(s) Enhancmt	Type of <u>Sale</u>	Role Participant	Maturity Date/ <u>Type</u>	<u>Interest</u>
04-10-2007	\$7,310,000	Riverside Redevelopment Agency Riverside CDIAC Number: 2007-0269 Tax allocation bond Redevelopment, Multiple Purposes Casa Blanca Area Series C-1	NR	Neg	(BC) Best Best & Krieger (TR) US Bank NA (UW) Riverside PFA	08-01-29 Serial	TIC: NIC:4.46

LOCAL OBLIGOR INFORMATION

A. FUND BALANCES		B. DELINQUENCY	C. TEETER PLAN
	Authority	•	

	Principal Amt	Minimum Bond	Capitalized	Bond Reserve	Reserve		
<u>Year</u>	Outstanding	Reserve	Interest	<u>Fund</u>	Fund (%)	Rate(%)	Teeter Plan Participant
11/12	\$7,310,000	\$720,444	\$0	\$720,444	89.66	0	N

D. AUTHORITY

2012 MARKS ROOS FISCAL STATUS REPORT

<u>Date</u>	Amount(s)	Issuing Entity, County, Type of Debt, Purpose	Rating(s) Enhancmt	Type of <u>Sale</u>	Role Participant	Maturity Date/ <u>Type</u>	<u>Interest</u>
04-10-2007	\$5,740,000	Riverside Redevelopment Agency Riverside CDIAC Number: 2007-0270 Tax allocation bond Redevelopment, Multiple Purposes Casa Blanca Area Series C-2 Federally Taxable	NR	Neg	(BC) Best Best & Krieger (TR) US Bank NA (UW) Riverside PFA	08-01-27 Serial	TIC: NIC:5.668

LOCAL OBLIGOR INFORMATION

A. FUND BALANCES	B. DELINOUENCY	C. TEETER PLAN
INT CITE BILLINGED	Di Deen Que no 1	O. ILLIER I LIN

Authority

Reserve Capitalized **Bond Reserve Principal Amt Minimum Bond** Outstanding Interest **Year** Reserve Fund Fund (%) Rate(%) **Teeter Plan Participant** 11/12 \$4,580,000 \$565,711 \$0 \$565,711 43.49 N

D. AUTHORITY



2012 MARKS ROOS FISCAL STATUS REPORT

E. PROFESSIONAL SERVICE FEE (Current Year Only)

<u>Date</u>	Amount(s)	Issuing Entity, County, Type of Debt, Purpose	Rating(s) Enhancmt	Type of <u>Sale</u>	Role Participant	Maturity Date/ <u>Type</u>	<u>Interest</u>
04-10-2007	\$89,205,000	Riverside Public Financing Authority Riverside CDIAC Number: 2007-0199 Revenue bond	S:AAA/BBB F:AAA/BBB+	Neg	(BC) Best Best & Krieger (EN) MBIA Corp (TR) US Bank NA (UW) Stone & Youngberg	08-01-37 Comb	TIC: NIC:4.699
		Redevelopment, Multiple Purposes Univ Corr/Sycamore Cnyn, Arlington, Hunter Pk/Northside, Magnolia Ctr & La Sierra/Arlanza Ser C	Ins		(CH) Stone & Tounguerg		

YEARLY FISCAL STATUS REPORT INFORMATION

A. FUND BALANCES

B. ISSUANCE FEE

	Principal Amt	Minimum Bond	Capitalized	Bond Reserve	
<u>Year</u>	Outstanding	Reserve	<u>Interest</u>	<u>Fund</u>	Issuance Cost
11/12	\$88,170,000	\$6,334,373	\$0	\$6,334,373	\$0

C. TEETER PLAN

D. INVESTMENT CONTRACT (Current Year Only)

Service Maturity Commission Interest Type of Service **Teeter Plan Participant Amount Date Amount Earn** NR Bank \$8,094 NR Arbitrage Calculation \$742

F. LOCAL OBLIGORS

			Purchase or	Loan Amount		Current Year	Delin	quency	
Type	<u>Issuer</u>	Date of Loan	Loan Amount	Outstanding	CDIAC Nbr	Admin Fees	Rate	Reported	Tax Type
Purchase	Riverside Public Financing Authority		\$43,875,000.00		2007-0198				
Purchase	Riverside Redevelopment Agency		\$9,620,000.00		2007-0265	\$0.00			
Purchase	Riverside Redevelopment Agency		\$15,380,000.00		2007-0266	\$0.00			
Purchase	Riverside Redevelopment Agency		\$11,910,000.00		2007-0271	\$0.00			
Purchase	Riverside Redevelopment Agency		\$7,140,000.00		2007-0272	\$0.00			
Purchase	Riverside Redevelopment Agency		\$23,500,000.00		2007-0273	\$0.00			
Purchase	Riverside Redevelopment Agency		\$845,000.00		2007-0274				
Purchase	Riverside Redevelopment Agency		\$5,070,000.00		2007-0275	\$0.00			
Purchase	Riverside Redevelopment Agency		\$12,375,000.00		2007-0276	\$0.00			
Purchase	Riverside Redevelopment Agency		\$39,105,000.00		2007-0277	\$0.00			
Purchase	Riverside Redevelopment Agency		\$8,135,000.00		2007-0278	\$0.00			
		Total	\$176,955,000.00	\$0.00					

2012 MARKS ROOS FISCAL STATUS REPORT

MISCELLANEOUS

The following have previously Retired: 2007-0274 on 8-1-2010 FY 10/11 Leaving 9 Local Obligors and 2 Authority reports outstanding.

2012 MARKS ROOS FISCAL STATUS REPORT

<u>Date</u>	Amount(s)	Issuing Entity, County, Type of Debt, Purpose	Rating(s) Enhancmt	Type of <u>Sale</u>	Role Participant	Maturity Date/ <u>Type</u>	<u>Interest</u>
04-10-2007	\$43,875,000	Riverside Public Financing Authority Riverside CDIAC Number: 2007-0198 Revenue bond Redevelopment, Multiple Purposes Univ Corr/Sycamore Cnyn, Arlington, Hunter Pk/Northside, Magnolia Ctr & La Sierra/Arlanza Ser D Federally Taxable	S:AAA/BBB F:AAA/BBB+ Ins	Neg	(BC) Best Best & Krieger (EN) MBIA Corp (TR) US Bank NA (UW) Stone & Youngberg	08-01-32 Comb	TIC: NIC:5.822

YEARLY FISCAL STATUS REPORT INFORMATION

A. FUND BALANCES	B. ISSUANCE FEE
------------------	-----------------

	Principal Amt	Minimum Bond	Capitalized	Bond Reserve				
<u>Year</u>	Outstanding	Reserve	<u>Interest</u>	<u>Fund</u>	Issuance Cost			
11/12	\$37,810,000	\$3,441,394	\$0	\$3,441,394	\$0			
C. TEETER PLAN		D. INVESTMENT	CONTRACT (Current Y	Year Only)	E. PROFESSIONAL SERVICE FEE (Current Year Only)			
		Maturity	Commission	Interest		Service		
Teeter Plan Pa	articipant	<u>Date</u>	Amount	<u>Earn</u>	Type of Service	Amount		
N			NR	NR	Bank	\$3,981		
					Arbitrage Calculation	\$1,508		

2012 MARKS ROOS FISCAL STATUS REPORT

<u>Date</u>	Amount(s)	Issuing Entity, <u>County, Type of Debt, Purpose</u>	Rating(s) Enhancmt	Type of Sale	f <u>Role Participant</u>	Maturity Date/ <u>Type</u>	<u>Interest</u>
04-10-2007	\$9,620,000	Riverside Redevelopment Agency Riverside CDIAC Number: 2007-0265 Tax allocation bond Redevelopment, Multiple Purposes Univ Corridor/Sycamore Canyon Merged Area Series A-1	NR	Neg	(BC) Best Best & Krieger (TR) US Bank NA (UW) Riverside PFA	08-01-36 Serial	TIC: NIC:4.778

LOCAL OBLIGOR INFORMATION

A. FUND BALANCES		B. DELINQUENCY	C. TEETER PLAN
	Authority		

	Principal Amt	Minimum Bond	Capitalized	Bond Reserve	Reserve		
<u>Year</u>	Outstanding	Reserve	<u>Interest</u>	Fund	Fund (%)	Rate(%)	Teeter Plan Participant
11/12	\$9,435,000	\$916,938	\$0	\$916,938	14.48	0	N

D. AUTHORITY

2012 MARKS ROOS FISCAL STATUS REPORT

<u>Date</u>	Amount(s)	Issuing Entity, County, Type of Debt, Purpose	Rating(s) Enhancmt	Type of <u>Sale</u>	f <u>Role Participant</u>	Maturity Date/ <u>Type</u>	<u>Interest</u>
04-10-2007	\$15,380,000	Riverside Redevelopment Agency Riverside CDIAC Number: 2007-0266 Tax allocation bond Redevelopment, Multiple Purposes Univ Corridor/Sycamore Canyon Merged Area Series A-2 Federally Taxable	NR	Neg	(BC) Best Best & Krieger (TR) US Bank NA (UW) Riverside PFA	08-01-32 Serial	TIC: NIC:5.899

LOCAL OBLIGOR INFORMATION

A. FUND B	A. FUND BALANCES				Authority	B. DELINQUENCY	C. TEETER PLAN		
<u>Year</u> 11/12	Principal Amt Outstanding \$15,340,000	Minimum Bond Reserve \$1,465,957	Capitalized <u>Interest</u> \$0	Bond Reserve <u>Fund</u> \$1,465,957	Reserve <u>Fund (%)</u> 42.6	<u>Rate(%)</u> 0	<u>Teeter Plan Participant</u> N		
D. AUTHO	RITY								
Issuing Autl	<u>hority</u>			CDIAC Nbr	Principa	al Amt			
Riverside Pub	lic Financing Authority			2007-0199	\$89,205	,000.00			

2012 MARKS ROOS FISCAL STATUS REPORT

<u>Date</u>	Amount(s)	Issuing Entity, <u>County, Type of Debt, Purpose</u>	Rating(s) Enhancmt	Type of <u>Sale</u>	Role Participant	Maturity Date/ <u>Type</u>	<u>Interest</u>
04-10-2007	\$11,910,000	Riverside Redevelopment Agency Riverside CDIAC Number: 2007-0271 Tax allocation bond Redevelopment, Multiple Purposes Arlington Area Series D-1	NR	Neg	(BC) Best Best & Krieger (TR) US Bank NA (UW) Riverside PFA	08-01-37 Serial	TIC: NIC:4.732

LOCAL OBLIGOR INFORMATION

A. FUND BAL	ANCES					B. DELINOUENCY	C. TEETER PLAN
					Authority		
		 	~	-	 Docomyo		

	Principal Amt	Minimum Bond	Capitalized	Bond Reserve	Reserve		
<u>Year</u>	Outstanding	Reserve	<u>Interest</u>	Fund	Fund (%)	Rate(%)	Teeter Plan Participant
11/12	\$11,910,000	\$990,244	\$0	\$990,244	15.63	0	N

D. AUTHORITY

2012 MARKS ROOS FISCAL STATUS REPORT

<u>Date</u>	Amount(s)	Issuing Entity, County, Type of Debt, Purpose	Rating(s) Enhancmt	Type of <u>Sale</u>	Role Participant	Maturity Date/ <u>Type</u>	<u>Interest</u>
04-10-2007	\$7,140,000	Riverside Redevelopment Agency Riverside CDIAC Number: 2007-0272 Tax allocation bond Redevelopment, Multiple Purposes Arlington Area Series D-2 Federally Taxable	NR	Neg	(BC) Best Best & Krieger (TR) US Bank NA (UW) Riverside PFA	08-01-26 Serial	TIC: NIC:5.759

LOCAL OBLIGOR INFORMATION

A. FUND BALANCES B.	DELINQUENCY	C. TEETER PLAN
----------------------	-------------	----------------

Authority

Reserve **Principal Amt** Capitalized **Bond Reserve Minimum Bond** Outstanding Interest **Year** Reserve Fund Fund (%) Rate(%) **Teeter Plan Participant** 11/12 \$6,055,000 \$593,648 \$0 \$593,648 17.25 N

D. AUTHORITY

2012 MARKS ROOS FISCAL STATUS REPORT

<u>Date</u>	Amount(s)	Issuing Entity, County, Type of Debt, Purpose	Rating(s) Enhancmt	Type of <u>Sale</u>	Role Participant	Maturity Date/ <u>Type</u>	<u>Interest</u>
04-10-2007	\$23,500,000	Riverside Redevelopment Agency Riverside CDIAC Number: 2007-0273 Tax allocation bond Redevelopment, Multiple Purposes Hunter Pk/Northside Area Series E-1	NR	Neg	(BC) Best Best & Krieger (TR) US Bank NA (UW) Riverside PFA	08-01-37 Serial	TIC: NIC:4.639

LOCAL OBLIGOR INFORMATION

A. FUND BALA	ANCES					B. DELINOUENCY	C. TEETER PLAN
					Authority		
		 	~	n .n	Doconvo		

	Principal Amt	Minimum Bond	Capitalized	Bond Reserve	Reserve		
Year	Outstanding	Reserve	<u>Interest</u>	Fund	Fund (%)	Rate(%)	Teeter Plan Participant
11/12	\$22,665,000	\$1,556,500	\$0	\$1,556,500	24.57	0	N

D. AUTHORITY

2012 MARKS ROOS FISCAL STATUS REPORT

<u>Date</u>	Amount(s)	Issuing Entity, <u>County, Type of Debt, Purpose</u>	Rating(s) Enhancmt	Type of <u>Sale</u>	Role Participant	Maturity Date/ <u>Type</u>	<u>Interest</u>
04-10-2007	\$5,070,000	Riverside Redevelopment Agency Riverside CDIAC Number: 2007-0275 Tax allocation bond Redevelopment, Multiple Purposes Magnolia Ctr Area Series F-1	NR	Neg	(BC) Best Best & Krieger (TR) US Bank NA (UW) Riverside PFA	08-01-37 Serial	TIC: NIC:4.802

LOCAL OBLIGOR INFORMATION

A. FUND BALANCES		B. DELINQUENCY	C. TEETER PLAN
	Authority	•	

	Principal Amt	Minimum Bond	Capitalized	Bond Reserve	Reserve		
<u>Year</u>	Outstanding	Reserve	Interest	Fund	Fund (%)	Rate(%)	Teeter Plan Participant
11/12	\$5,055,000	\$351,398	\$0	\$351,398	5.55	0	N

D. AUTHORITY

2012 MARKS ROOS FISCAL STATUS REPORT

<u>Date</u>	Amount(s)	Issuing Entity, County, Type of Debt, Purpose	Rating(s) Enhancmt	Type of <u>Sale</u>	f <u>Role Participant</u>	Maturity Date/ <u>Type</u>	<u>Interest</u>
04-10-2007	\$12,375,000	Riverside Redevelopment Agency Riverside CDIAC Number: 2007-0276 Tax allocation bond Redevelopment, Multiple Purposes Magnolia Ctr Area Series F-2 Federally Taxable	NR	Neg	(BC) Best Best & Krieger (TR) US Bank NA (UW) Riverside PFA	08-01-32 Serial	TIC: NIC:5.851

LOCAL OBLIGOR INFORMATION

A. FUND BALANCES	Authority	B. DELINQUENCY	C. TEETER PLAN
	Authority		

	Principal Amt	Minimum Bond	Capitalized	Bond Reserve	Reserve		
<u>Year</u>	Outstanding	Reserve	<u>Interest</u>	Fund	Fund (%)	Rate(%)	Teeter Plan Participant
11/12	\$11,330,000	\$857,701	\$0	\$857,701	24.92	0	N

D. AUTHORITY

2012 MARKS ROOS FISCAL STATUS REPORT

<u>Date</u>	Amount(s)	Issuing Entity, County, Type of Debt, Purpose	Rating(s) Enhancmt	Type of <u>Sale</u>	Role Participant	Maturity Date/ <u>Type</u>	<u>Interest</u>
04-10-2007	\$39,105,000	Riverside Redevelopment Agency Riverside CDIAC Number: 2007-0277 Tax allocation bond Redevelopment, Multiple Purposes La Sierra/Arlanza Area Series G-1	NR	Neg	(BC) Best Best & Krieger (TR) US Bank NA (UW) Riverside PFA	08-01-37 Serial	TIC: NIC:4.679

LOCAL OBLIGOR INFORMATION

A. FUND BALANCES	Authority	B. DELINQUENCY	C. TEETER PLAN
	•		

	Principal Amt	Minimum Bond	Capitalized	Bond Reserve	Reserve		
<u>Year</u>	Outstanding	Reserve	<u>Interest</u>	Fund	Fund (%)	Rate(%)	Teeter Plan Participant
11/12	\$39,105,000	\$2,519,293	\$0	\$2,519,293	39.77	0	N

D. AUTHORITY

2012 MARKS ROOS FISCAL STATUS REPORT

<u>Date</u>	Amount(s)	Issuing Entity, County, Type of Debt, Purpose	Rating(s) Enhancmt	Type of Sale	Role Participant	Maturity Date/ <u>Type</u>	<u>Interest</u>
04-10-2007	\$8,135,000	Riverside Redevelopment Agency Riverside CDIAC Number: 2007-0278 Tax allocation bond Redevelopment, Multiple Purposes La Sierra/Arlanza Area Series G-2 Federally Taxable	NR	Neg	(BC) Best Best & Krieger (TR) US Bank NA (UW) Riverside PFA	08-01-17 Serial	TIC: NIC:5.305

LOCAL OBLIGOR INFORMATION

A. FUND BALANCES				Authority	B. DELINQUENCY	C. TEETER PLAN
Principal Amt <u>Year</u> <u>Outstanding</u>	Minimum Bond <u>Reserve</u>	Capitalized <u>Interest</u>	Bond Reserve <u>Fund</u>	Reserve Fund (%)	Rate(%)	Teeter Plan Participant
11/12 \$5,085,000	\$524,088	\$0	\$524,088	15.23	0	N

D. AUTHORITY

2012 MARKS ROOS FISCAL STATUS REPORT

Arbitrage Calculation

\$1,201

<u>Date</u>	Amount(s)	Issuing Entity, County, Type of Debt, Purpose	Rating(s) Enhancmt	Type of <u>Sale</u>	Role Participant	Maturity Date/ <u>Type</u>	<u>Interest</u>
07-24-1998	\$7,180,000	Val Verde Unified School District Financing Authority Riverside CDIAC Number: 1998-1064 Revenue bond K-12 School Facility Series A Refunding	S:BBB-	Neg	(BC) McFarlin & Anderson (FA) Fieldman Rolapp (TR) US Bank Corp Trust (UW) OConnor & Co Sec	10-01-13 Term	TIC: NIC: 6.154

YEARLY FISCAL STATUS REPORT INFORMATION

A. FUND BALANCES B.	B. ISSUANCE FEE
---------------------	-----------------

<u>Year</u> 11/12	Principal Amt Outstanding \$1,565,000	Minimum Bond Reserve \$574,400	Capitalized <u>Interest</u> NR	Bond Reserve <u>Fund</u> \$662,229	<u>Issuance Cost</u>		
C. TEETER PLAN		D. INVESTMENT CONTRACT (Current Year Only)		ar Only)	E. PROFESSIONAL SERVICE FEE (Current Year Only)		
		Maturity	Commission	Interest		Service	
Teeter Plan l	Participant	<u>Date</u>	Amount	<u>Earn</u>	Type of Service	<u>Amount</u>	
N		10/1/2013	NR	NR	Trustee	\$2,750	

F. LOCAL OBLIGORS

			Purchase or	Loan Amount		Current Year	Delin	quency	
Type	<u>Issuer</u>	Date of Loan	Loan Amount	Outstanding	CDIAC Nbr	Admin Fees	Rate	Reported	Tax Type
Purchase	Val Verde School District CFD No 87-1		\$15,785,000.00		1998-1065	\$0.00			
Purchase	Val Verde Unified School District CFD No		\$3,465,787.00		1998-1066	\$0.00			
Purchase	Perris Union High School District CFD No		\$14,845,000.00		1998-1067	\$0.00			
Purchase	Val Verde Unified School District Financing		\$29,450,000.00		2002-1367				
		Total	\$63,545,787.00	\$0.00					

2012 MARKS ROOS FISCAL STATUS REPORT

<u>Date</u>	Amount(s)	Issuing Entity, County, Type of Debt, Purpose	Rating(s) <u>Enhancmt</u>	Type of <u>Sale</u>	Role Participant	Maturity Date/ <u>Type</u>	<u>Interest</u>
06-27-2003	\$29,450,000	Val Verde Unified School District Financing Authority Riverside CDIAC Number: 2002-1367 Revenue bond K-12 School Facility	NR	Neg	(BC) McFarlin & Anderson (FA) Fieldman Rolapp (TR) US Bank NA (UW) O'Connor SW Securities	10-01-28 Comb	TIC: NIC:6.157
		Refunding					

YEARLY FISCAL STATUS REPORT INFORMATION

A. FUND BALANCES	B. ISSUANCE FEE
------------------	-----------------

<u>Year</u> 11/12	Principal Amt Outstanding \$22,120,000	Minimum Bond Reserve \$2,611,275	Capitalized <u>Interest</u> NR	Bond Reserve <u>Fund</u> \$2,987,725	Issuance Cost	
C. TEETER	PLAN	D. INVESTMENT	CONTRACT (Current	Year Only)	E. PROFESSIONAL SI	ERVICE FEE (Current Year Only)
		Maturity	Commission	Interest		Service
<u>Teeter Plan I</u>	<u>Participant</u>	<u>Date</u>	Amount	<u>Earn</u>	Type of Service	<u>Amount</u>
N		10/1/2028	NR	NR	Trustee	\$4,500
					Arbitrage Calculation	\$1,201

2012 MARKS ROOS FISCAL STATUS REPORT

<u>Date</u>	Amount(s)	Issuing Entity, <u>County, Type of Debt, Purpose</u>	Rating(s) Enhancmt	Type of	f <u>Role Participant</u>	Maturity Date/ <u>Type</u>	<u>Interest</u>
07-29-1998	\$15,785,000	Val Verde School District CFD No 87-1 Riverside CDIAC Number: 1998-1065 Limited tax obligation bond K-12 School Facility Federally Taxable Refunding	NR	Neg	(BC) McFarlin & Anderson (FA) Fieldman Rolapp (TR) US Bank Corp Trust (UW) Val Verde USD FA	10-01-13 Term	TIC: 5.821 NIC:

LOCAL OBLIGOR INFORMATION

A. FUND BALANCES		B. DELINQUENCY	C. TEETER PLAN
	Authority		

	Principal Amt	Minimum Bond	Capitalized	Bond Reserve	Reserve		
<u>Year</u>	Outstanding	Reserve	<u>Interest</u>	Fund	Fund (%)	Rate(%)	Teeter Plan Participant
11/12	\$2,825,000		\$0	\$0		3.85	N

Issuing Authority	CDIAC Nbr	Principal Amt
Val Verde Unified School District Financing Authority	1998-1064	\$7,180,000.00

2012 MARKS ROOS FISCAL STATUS REPORT

<u>Date</u>	Amount(s)	Issuing Entity, County, Type of Debt, P	<u>urpose</u>			Rating(s) Enhancmt	Type of <u>Sale</u>		articipant	Maturity Date/ <u>Type</u>	<u>Interest</u>
07-29-1998	\$3,465,787	Val Verde Unified School Riverside CDIAC Number: 1998-1 Limited tax obligation bo K-12 School Facility			NR	Neg	(BC) (FA) (PU) (TR)	McFarlin & Anderson Fieldman Rolapp Val Verde USD FA US Bank Corp Trust	10-01-28 Term	TIC: 12 NIC:	
		Federally Taxable Refunding									
LOCAL OBLIGOR INFORMATION											
A. FUND BALANCES					Authority	B. DE	LINQUENCY		C. TEETER PLAN		
<u>Year</u> 11/12	Principal Amt Outstanding \$3,465,787	Minimum Bond <u>Reserve</u>	Capitalized Interest \$0	Bond Reserve Fund \$0	Reserve Fund (%)		<u>⁄o)</u>		<u>Teeter Plan Participant</u> N		
D. AUTHORITY											
Issuing Authority				CDIAC Nbr	Principal Amt						
Val Verde Unified School District Financing Authority				2014-0052	\$19,	\$19,600,000.00					
LOCAL OBLIGOR INFORMATION											
A. FUND BALANCES				Authori		B. DE	B. DELINQUENCY		Y C. TEETER PLAN		
<u>Year</u> 11/12	Principal Amt Outstanding \$3,465,787	Minimum Bond <u>Reserve</u>	Capitalized <u>Interest</u> \$0	Bond Reserve Fund \$0	Reserve Fund (%)	Rate(Rate(%)		<u>Teeter Plan Participant</u> N		
D. AUTHORITY											
Issuing Authority				CDIAC Nbr	Principal Amt						
Val Verde Unified School District Financing Authority				1998-1064	\$7,1	\$7,180,000.00					

2012 MARKS ROOS FISCAL STATUS REPORT

MISCELLANEOUS

Issue 1998-1064 will be removed from issue 1998-1066 on the 13/14 MKR Calendar after it's been published.

2012 MARKS ROOS FISCAL STATUS REPORT

<u>Date</u>	Amount(s)	Issuing Entity, <u>County, Type of Debt, Purpose</u>	Rating(s) Enhancmt	Type of Sale	f <u>Role Participant</u>	Maturity Date/ <u>Type</u>	<u>Interest</u>
07-29-1998	\$14,845,000	Perris Union High School District CFD No 87-1 Riverside CDIAC Number: 1998-1067 Limited tax obligation bond K-12 School Facility Federally Taxable Refunding	NR	Neg	(BC) McFarlin & Anderson (FA) Fieldman Rolapp (TR) US Bank Corp Trust (UW) Val Verde USD FA	10-01-13 Term	TIC: 5.551 NIC:

LOCAL OBLIGOR INFORMATION

A. FUND BALANCES		B. DELINQUENCY	C. TEETER PLAN
	Authority		

	Principal Amt	Minimum Bond	Capitalized	Bond Reserve	Reserve		
<u>Year</u>	Outstanding	Reserve	Interest	Fund	Fund (%)	Rate(%)	Teeter Plan Participant
11/12	\$2,645,000		\$0	\$0		3.85	N

Issuing Authority	CDIAC Nbr	Principal Amt
Val Verde Unified School District Financing Authority	1998-1064	\$7,180,000.00

2012 MARKS ROOS FISCAL STATUS REPORT

<u>Date</u>	Amount(s)	Issuing Entity, <u>County, Type of Debt, Purpose</u>	Rating(s) Enhancmt	Type of Sale	f <u>Role Participant</u>	Maturity Date/ <u>Type</u>	<u>Interest</u>
05-20-2005	\$18,255,000	Western Riverside Water and Wastewater Financing Authority Riverside CDIAC Number: 2005-0509 Revenue bond Multiple Capital Improvements, Public Works Eastern Municipal Water Dist Multiple Imp Districts	S:A- F:A+	Neg	(BC) Stradling Yocca (FA) Fieldman Rolapp (TR) US Bank NA (UW) Stone & Youngberg	09-01-35 Comb	TIC: 4.562 NIC:

YEARLY FISCAL STATUS REPORT INFORMATION

A. FUND BALANCES

B. ISSUANCE FEE

Principal Amt Minimum Bond Capitalized Bond Reserve
Year Outstanding Reserve Interest Fund

NR

C. TEETER PLAN D. INVESTMENT CONTRACT (Current Year Only) E. PROFESSIONAL SERVICE FEE (Current Year Only)

MaturityCommissionInterestServiceDateAmountEarnType of ServiceAmount

NR

N

F. LOCAL OBLIGORS

Teeter Plan Participant

			Purchase or	Loan Amount		Current Year Delinquency		quency	
Type	<u>Issuer</u>	Date of Loan	Loan Amount	Outstanding	CDIAC Nbr	Admin Fees	Rate	Reported	Tax Type
Purchase	Eastern Municipal Water District		\$160,000.00		2005-0510				
Purchase	Eastern Municipal Water District		\$250,000.00		2005-0511				
Purchase	Eastern Municipal Water District		\$290,000.00		2005-0512				
Purchase	Eastern Municipal Water District		\$290,000.00		2005-0513				
Purchase	Eastern Municipal Water District		\$2,350,000.00		2005-0514				
Purchase	Eastern Municipal Water District		\$700,000.00		2005-0515				
Purchase	Eastern Municipal Water District		\$1,025,000.00		2005-0516				
Purchase	Eastern Municipal Water District		\$400,000.00		2005-0517				
Purchase	Eastern Municipal Water District		\$115,000.00		2005-0518				
Purchase	Eastern Municipal Water District		\$140,000.00		2005-0519				
Purchase	Eastern Municipal Water District		\$5,200,000.00		2005-0520				
Purchase	Eastern Municipal Water District		\$550,000.00		2005-0521				
Purchase	Eastern Municipal Water District		\$400,000.00		2005-0522				

2012 MARKS ROOS FISCAL STATUS REPORT

F. LOCAL OBLIGORS

			Purchase or	Loan Amount		Current Year	Delin	quency	
Type	<u>Issuer</u>	Date of Loan	Loan Amount	Outstanding	CDIAC Nbr	Admin Fees	Rate	Reported	Tax Type
Purchase	Eastern Municipal Water District		\$500,000.00		2005-0523				
Purchase	Eastern Municipal Water District		\$125,000.00		2005-0524				
Purchase	Eastern Municipal Water District		\$1,600,000.00		2005-0525				
Purchase	Eastern Municipal Water District		\$650,000.00		2005-0526				
Purchase	Eastern Municipal Water District		\$200,000.00		2005-0527				
Purchase	Eastern Municipal Water District		\$3,200,000.00		2005-0528				
Purchase	Eastern Municipal Water District		\$110,000.00		2005-0529				
		Total	\$18,255,000.00	\$0.00					

MISCELLANEOUS

The following have previously Retired: 2005-0511, 2005-0523 & 2005-0524 on 9-1-2009 FY 09/10 Leaving 17 Local Obligors and the Authority report outstanding.

2012 MARKS ROOS FISCAL STATUS REPORT

<u>Date</u>	Amount(s)	Issuing Entity, County, Type of Debt, Purpose	Rating(s) <u>Enhancmt</u>	Type of <u>Sale</u>	Role Participant	Maturity Date/ <u>Type</u>	<u>Interest</u>
05-20-2005	\$160,000	Eastern Municipal Water District Riverside CDIAC Number: 2005-0510 General obligation bond Water Supply, Storage, Distribution ID No 15 Series 3	NR	Neg	(BC) Stradling Yocca (FA) Fieldman Rolapp (TR) US Bank NA (UW) Western Riverside Water	09-01-35 Comb	TIC: 4.638 NIC:

LOCAL OBLIGOR INFORMATION

A. FUND BALANCES		B. DELINQUENCY	C. TEETER PLAN
	Authority		

	Principal Amt	Minimum Bond	Capitalized	Bond Reserve	Reserve		
<u>Year</u>	Outstanding	Reserve	Interest	Fund	Fund (%)	Rate(%)	Teeter Plan Participant
11/12	\$142,000	\$0	\$0	\$0		11.53	N

Issuing Authority	CDIAC Nbr	Principal Amt
Western Riverside Water and Wastewater Financing Authority	2005-0509	\$18,255,000.00

2012 MARKS ROOS FISCAL STATUS REPORT

<u>Date</u>	Amount(s)	Issuing Entity, County, Type of Debt, Purpose	Rating(s) Enhancmt	Type of Sale	Role Participant	Maturity Date/ <u>Type</u>	<u>Interest</u>
05-20-2005	\$290,000	Eastern Municipal Water District Riverside CDIAC Number: 2005-0512 General obligation bond Water Supply, Storage, Distribution ID No 18 Series 5	NR	Neg	(BC) Stradling Yocca (FA) Fieldman Rolapp (UW) Western Riverside Water	09-01-35 Serial	TIC: 4.637 NIC:

LOCAL OBLIGOR INFORMATION

A. FUND BALANCES		B. DELINQUENCY	C. TEETER PLAN
	Authority	•	

	Principal Amt	Minimum Bond	Capitalized	Bond Reserve	Reserve		
<u>Year</u>	Outstanding	Reserve	<u>Interest</u>	Fund	Fund (%)	Rate(%)	Teeter Plan Participant
11/12	\$257,000	\$0	\$0	\$0		9.84	N

Issuing Authority	CDIAC Nbr	Principal Amt
Western Riverside Water and Wastewater Financing Authority	2005-0509	\$18,255,000.00

2012 MARKS ROOS FISCAL STATUS REPORT

<u>Date</u>	Amount(s)	Issuing Entity, County, Type of Debt, Purpose	Rating(s) Enhancmt	Type of <u>Sale</u>	Role Participant	Maturity Date/ <u>Type</u>	<u>Interest</u>
05-20-2005	\$290,000	Eastern Municipal Water District Riverside CDIAC Number: 2005-0513 General obligation bond Wastewater Collection, Treatment ID No 20 Series 4	NR	Neg	(BC) Stradling Yocca (FA) Fieldman Rolapp (TR) US Bank NA (UW) Western Riverside Water	09-01-14 Serial	TIC: 3.72 NIC:

LOCAL OBLIGOR INFORMATION

A. FUND BALA	NCES								B. DELINOUENCY	C. TEETER PLAN
								Authority		
-		 		~ •		-		Dogonyo		

	Principal Amt	Minimum Bond	Capitalized	Bond Reserve	Keserve		
<u>Year</u>	Outstanding	Reserve	Interest	Fund	Fund (%)	Rate(%)	Teeter Plan Participant
11/12	\$107,000	\$0	\$0	\$0		0	N

Issuing Authority	CDIAC Nbr	Principal Amt
Western Riverside Water and Wastewater Financing Authority	2005-0509	\$18,255,000.00

2012 MARKS ROOS FISCAL STATUS REPORT

<u>Date</u>	Amount(s)	Issuing Entity, County, Type of Debt, Purpose	Rating(s) Enhancmt	Type of <u>Sale</u>	Role Participant	Maturity Date/ <u>Type</u>	<u>Interest</u>
05-20-2005	\$2,350,000	Eastern Municipal Water District Riverside CDIAC Number: 2005-0514 General obligation bond Wastewater Collection, Treatment ID No 22 Series 4	NR	Neg	(BC) Stradling Yocca (FA) Fieldman Rolapp (TR) US Bank NA (UW) Western Riverside Water	09-01-35 Serial	TIC: 4.636 NIC:

LOCAL OBLIGOR INFORMATION

A. FUND BAL	ANCES					B. DELINOUENCY	C. TEETER PLAN
					Authority		
		 	~	-	 Docomyo		

	Principal Amt	Minimum Bond	Capitalized	Bond Reserve	Reserve		
<u>Year</u>	Outstanding	Reserve	Interest	Fund	Fund (%)	Rate(%)	Teeter Plan Participant
11/12	\$2,083,000	\$0	\$0	\$0		0.59	N

Issuing Authority	CDIAC Nbr	Principal Amt
Western Riverside Water and Wastewater Financing Authority	2005-0509	\$18,255,000.00

2012 MARKS ROOS FISCAL STATUS REPORT

<u>Date</u>	Amount(s)	Issuing Entity, County, Type of Debt, Purpose	Rating(s) Enhancmt	Type of <u>Sale</u>	f <u>Role Participant</u>	Maturity Date/ <u>Type</u>	<u>Interest</u>
05-20-2005	\$700,000	Eastern Municipal Water District Riverside CDIAC Number: 2005-0515 General obligation bond Water Supply, Storage, Distribution ID No 24 Series 4	NR	Neg	(BC) Stradling Yocca (FA) Fieldman Rolapp (TR) US Bank NA (UW) Western Riverside Water	09-01-24 Serial	TIC: 4.324 NIC:

LOCAL OBLIGOR INFORMATION

A. FUND BALANCES		B. DELINQUENCY	C. TEETER PLAN
	Authority		

	Principal Amt	Minimum Bond	Capitalized	Bond Reserve	Reserve		
<u>Year</u>	Outstanding	Reserve	Interest	Fund	Fund (%)	Rate(%)	Teeter Plan Participant
11/12	\$532,000	\$0	\$0	\$0		0	N

Issuing Authority	CDIAC Nbr	Principal Amt
Western Riverside Water and Wastewater Financing Authority	2005-0509	\$18,255,000.00



2012 MARKS ROOS FISCAL STATUS REPORT

<u>Date</u>	Amount(s)	Issuing Entity, County, Type of Debt, Purpose	Rating(s) Enhancmt	Type of Sale	Role Participant	Maturity Date/ <u>Type</u>	<u>Interest</u>
05-20-2005	\$1,025,000	Eastern Municipal Water District Riverside CDIAC Number: 2005-0516 General obligation bond Multiple Capital Improvements, Public Works ID No U-2 Series 7	NR	Neg	(BC) Stradling Yocca (FA) Fieldman Rolapp (TR) US Bank NA (UW) Western Riverside Water	09-01-35 Serial	TIC: 4.637 NIC:

LOCAL OBLIGOR INFORMATION

A. FUND BALANCES		B. DELINQUENCY	C. TEETER PLAN
	Authority	-	

	Principal Amt	Minimum Bond	Capitalized	Bond Reserve	Reserve		
Year	Outstanding	Reserve	<u>Interest</u>	Fund	Fund (%)	Rate(%)	Teeter Plan Participant
11/12	\$910,000	\$0	\$0	\$0		0	N

Issuing Authority	CDIAC Nbr	Principal Amt
Western Riverside Water and Wastewater Financing Authority	2005-0509	\$18,255,000.00

2012 MARKS ROOS FISCAL STATUS REPORT

<u>Date</u>	Amount(s)	Issuing Entity, County, Type of Debt, Purpose	Rating(s) Enhancmt	Type of <u>Sale</u>	Role Participant	Maturity Date/ <u>Type</u>	<u>Interest</u>
05-20-2005	\$400,000	Eastern Municipal Water District Riverside CDIAC Number: 2005-0517 General obligation bond Multiple Capital Improvements, Public Works ID No U-4 Series 3	NR	Neg	(BC) Stradling Yocca (FA) Fieldman Rolapp (TR) US Bank NA (UW) Western Riverside Water	09-01-35 Serial	TIC: 4.636 NIC:

LOCAL OBLIGOR INFORMATION

A. FUND BALAN	CES					B. DELINOUENCY	C. TEETER PLAN
					Authority		
D	rincipal Amt	Minimum Rond	Capitalizad	Rond Dosorvo	Reserve		

	Principal Amt	Minimum Bond	Capitalized	Bond Reserve	Reserve		
<u>Year</u>	Outstanding	Reserve	<u>Interest</u>	Fund	Fund (%)	Rate(%)	Teeter Plan Participant
11/12	\$355,000	\$0	\$0	\$0		0	N

Issuing Authority	CDIAC Nbr	Principal Amt
Western Riverside Water and Wastewater Financing Authority	2005-0509	\$18,255,000.00

2012 MARKS ROOS FISCAL STATUS REPORT

<u>Date</u>	Amount(s)	Issuing Entity, County, Type of Debt, Purpose	Rating(s) Enhancmt	Type of <u>Sale</u>	Role Participant	Maturity Date/ <u>Type</u>	<u>Interest</u>
05-20-2005	\$115,000	Eastern Municipal Water District Riverside CDIAC Number: 2005-0518 General obligation bond Water Supply, Storage, Distribution ID No U-5 Series 3	NR	Neg	(BC) Stradling Yocca (FA) Fieldman Rolapp (TR) US Bank NA (UW) Western Riverside Water	09-01-35 Serial	TIC: 4.639 NIC:

LOCAL OBLIGOR INFORMATION

A. FUND BALANCES		B. DELINQUENCY	C. TEETER PLAN
	Authority	•	

	Principal Amt	Minimum Bond	Capitalized	Bond Reserve	Reserve		
<u>Year</u>	Outstanding	Reserve	<u>Interest</u>	Fund	Fund (%)	Rate(%)	Teeter Plan Participant
11/12	\$103,000	\$0	\$0	\$0		3.43	N

Issuing Authority	CDIAC Nbr	Principal Amt
Western Riverside Water and Wastewater Financing Authority	2005-0509	\$18,255,000.00



2012 MARKS ROOS FISCAL STATUS REPORT

		Issuing Entity,	Rating(s)	Type of	ţ.	Maturity Date/	
<u>Date</u>	Amount(s)	County, Type of Debt, Purpose	<u>Enhancmt</u>	<u>Sale</u>	Role Participant	<u>Type</u>	<u>Interest</u>
05-20-2005	\$140,000	Eastern Municipal Water District Riverside CDIAC Number: 2005-0519 General obligation bond Multiple Capital Improvements, Public Works ID No U-7 Series 5	NR	Neg	(BC) Stradling Yocca (FA) Fieldman Rolapp (TR) US Bank NA (UW) Western Riverside Water	09-01-21 Serial	TIC: 4.178 NIC:

LOCAL OBLIGOR INFORMATION

A. FUND BAL	ANCES					B. DELINOUENCY	C. TEETER PLAN
					Authority		
	D 1 . 1 . 1 A . 4	M	0 4 1 1	D 1D	Reserve		

	Principal Amt	Minimum Bond	Capitalized	Bond Reserve	Reserve		
<u>Year</u>	Outstanding	Reserve	Interest	Fund	Fund (%)	Rate(%)	Teeter Plan Participant
11/12	\$97,000	\$0	\$0	\$0		0	N

Issuing Authority	CDIAC Nbr	Principal Amt
Western Riverside Water and Wastewater Financing Authority	2005-0509	\$18,255,000.00

2012 MARKS ROOS FISCAL STATUS REPORT

<u>Date</u>	Amount(s)	Issuing Entity, County, Type of Debt, Purpose	Rating(s) Enhancmt	Type of <u>Sale</u>	Role Participant	Maturity Date/ <u>Type</u>	<u>Interest</u>
05-20-2005	\$5,200,000	Eastern Municipal Water District Riverside CDIAC Number: 2005-0520 General obligation bond Wastewater Collection, Treatment ID No U-8 Series 4	NR	Neg	(BC) Stradling Yocca (FA) Fieldman Rolapp (TR) US Bank NA (UW) Western Riverside Water	09-01-35 Serial	TIC: 4.637 NIC:

LOCAL OBLIGOR INFORMATION

A. FUND BALA	NCES								B. DELINOUENCY	C. TEETER PLAN
								Authority		
-		 		~ •		-		Dogonyo		

	Principal Amt	Minimum Bond	Capitalized	Bond Reserve	Keserve		
<u>Year</u>	Outstanding	Reserve	Interest	Fund	Fund (%)	Rate(%)	Teeter Plan Participant
11/12	\$4,607,000	\$0	\$0	\$0		0	N

Issuing Authority	CDIAC Nbr	Principal Amt
Western Riverside Water and Wastewater Financing Authority	2005-0509	\$18,255,000.00



2012 MARKS ROOS FISCAL STATUS REPORT

<u>Date</u>	Amount(s)	Issuing Entity, <u>County, Type of Debt, Purpose</u>	Rating(s) Enhancmt	Type of <u>Sale</u>	Role Participant	Maturity Date/ <u>Type</u>	<u>Interest</u>
05-20-2005	\$550,000	Eastern Municipal Water District Riverside CDIAC Number: 2005-0521 General obligation bond Multiple Capital Improvements, Public Works ID No U-10 Series 2	NR	Neg	(BC) Stradling Yocca (FA) Fieldman Rolapp (TR) US Bank NA (UW) Western Riverside Water	09-01-26 Serial	TIC: 4.403 NIC:

LOCAL OBLIGOR INFORMATION

A. FUND BALANCES		B. DELINQUENCY	C. TEETER PLAN
	Authority	•	

	Principal Amt	Minimum Bond	Capitalized	Bond Reserve	Reserve		
<u>Year</u>	Outstanding	Reserve	Interest	Fund	Fund (%)	Rate(%)	Teeter Plan Participant
11/12	\$435,000	\$0	\$0	\$0		1.43	N

<u>Issuing Authority</u>	CDIAC Nbr	Principal Amt
Western Riverside Water and Wastewater Financing Authority	2005-0509	\$18,255,000.00

2012 MARKS ROOS FISCAL STATUS REPORT

<u>Date</u>	Amount(s)	Issuing Entity, County, Type of Debt, Purpose	Rating(s) <u>Enhancmt</u>	Type of <u>Sale</u>	Role Participant	Maturity Date/ <u>Type</u>	<u>Interest</u>
05-20-2005	\$400,000	Eastern Municipal Water District Riverside CDIAC Number: 2005-0522 General obligation bond Wastewater Collection, Treatment ID No U-12 Series 1	NR	Neg	(BC) Stradling Yocca (FA) Fieldman Rolapp (TR) US Bank NA (UW) Western Riverside Water	09-01-35 Serial	TIC: 4.636 NIC:

LOCAL OBLIGOR INFORMATION

A. FUND BAL	ANCES					B. DELINOUENCY	C. TEETER PLAN
					Authority		
		7.51	 	-	 Dogowyo		

	Principal Amt	Minimum Bond	Capitalized	Bond Reserve	Reserve		
<u>Year</u>	Outstanding	Reserve	<u>Interest</u>	Fund	Fund (%)	Rate(%)	Teeter Plan Participant
11/12	\$355,000	\$0	\$0	\$0		0	N

<u>Issuing Authority</u>	CDIAC Nbr	Principal Amt
Western Riverside Water and Wastewater Financing Authority	2005-0509	\$18,255,000.00

2012 MARKS ROOS FISCAL STATUS REPORT

<u>Date</u>	Amount(s)	Issuing Entity, County, Type of Debt, Purpose	Rating(s) Enhancmt	Type of <u>Sale</u>	Role Participant	Maturity Date/ <u>Type</u>	<u>Interest</u>
05-20-2005	\$1,600,000	Eastern Municipal Water District Riverside CDIAC Number: 2005-0525 General obligation bond Wastewater Collection, Treatment ID No U-18 Series 1	NR	Neg	(BC) Stradling Yocca (FA) Fieldman Rolapp (TR) US Bank NA (UW) Western Riverside Water	09-01-24 Serial	TIC: 4.323 NIC:

LOCAL OBLIGOR INFORMATION

A. FUND BALANCES		B. DELINQUENCY	C. TEETER PLAN
	Authority	•	

	Principal Amt	Minimum Bond	Capitalized	Bond Reserve	Reserve		
<u>Year</u>	Outstanding	Reserve	<u>Interest</u>	Fund	Fund (%)	Rate(%)	Teeter Plan Participant
11/12	\$1,216,000	\$0	\$0	\$0		3.5	N

D. AUTHORITY

2012 MARKS ROOS FISCAL STATUS REPORT

<u>Date</u>	Amount(s)	Issuing Entity, County, Type of Debt, Purpose	Rating(s) Enhancmt	Type of <u>Sale</u>	f <u>Role Participant</u>	Maturity Date/ <u>Type</u>	<u>Interest</u>
05-20-2005	\$650,000	Eastern Municipal Water District Riverside CDIAC Number: 2005-0526 General obligation bond Wastewater Collection, Treatment ID No U-19 Series 2	NR	Neg	(BC) Stradling Yocca (FA) Fieldman Rolapp (TR) US Bank NA (UW) Western Riverside Water	09-01-14 Serial	TIC: 3.72 NIC:

LOCAL OBLIGOR INFORMATION

A. FUND BAL	ANCES					B. DELINOUENCY	C. TEETER PLAN
					Authority		
	D 1 A 4	M:	C	D J D	Roserve		

	Principal Amt	Minimum Bond	Capitalized	Bond Reserve	Reserve		
Year	Outstanding	Reserve	Interest	Fund	Fund (%)	Rate(%)	Teeter Plan Participant
11/12	\$241,000	\$0	\$0	\$0		0	N

D. AUTHORITY

2012 MARKS ROOS FISCAL STATUS REPORT

<u>Date</u>	Amount(s)	Issuing Entity, County, Type of Debt, Purpose	Rating(s) Enhancmt	Type of <u>Sale</u>	Role Participant	Maturity Date/ <u>Type</u>	<u>Interest</u>
05-20-2005	\$200,000	Eastern Municipal Water District Riverside CDIAC Number: 2005-0527 General obligation bond Wastewater Collection, Treatment ID No U-21 Series 1	NR	Neg	(BC) Stradling Yocca (FA) Fieldman Rolapp (TR) US Bank NA (UW) Western Riverside Water	09-01-35 Serial	TIC: 4.633 NIC:

LOCAL OBLIGOR INFORMATION

A. FUND BALANCES		B. DELINQUENCY	C. TEETER PLAN
	Authority	•	

	Principal Amt	Minimum Bond	Capitalized	Bond Reserve	Reserve		
<u>Year</u>	Outstanding	Reserve	<u>Interest</u>	Fund	Fund (%)	Rate(%)	Teeter Plan Participant
11/12	\$176,000	\$0	\$0	\$0		0.8	N

D. AUTHORITY

2012 MARKS ROOS FISCAL STATUS REPORT

<u>Date</u>	Amount(s)	Issuing Entity, County, Type of Debt, Purpose	Rating(s) Enhancmt	Type of <u>Sale</u>	Role Participant	Maturity Date/ <u>Type</u>	<u>Interest</u>
05-20-2005	\$3,200,000	Eastern Municipal Water District Riverside CDIAC Number: 2005-0528 General obligation bond Wastewater Collection, Treatment ID No U-22 Series 1	NR	Neg	(BC) Stradling Yocca (FA) Fieldman Rolapp (TR) US Bank NA (UW) Western Riverside Water	09-01-35 Serial	TIC: 4.637 NIC:

LOCAL OBLIGOR INFORMATION

A. FUND BALA	NCES								B. DELINOUENCY	C. TEETER PLAN
								Authority		
-		 		~ •		-		Dogonyo		

	Principal Amt	Minimum Bond	Capitalized	Bond Reserve	Reserve		
<u>Year</u>	Outstanding	Reserve	Interest	Fund	Fund (%)	Rate(%)	Teeter Plan Participant
11/12	\$2,838,000	\$0	\$0	\$0		0	N

Issuing Authority	CDIAC Nbr	Principal Amt
Western Riverside Water and Wastewater Financing Authority	2005-0509	\$18,255,000.00

2012 MARKS ROOS FISCAL STATUS REPORT

<u>Date</u>	Amount(s)	Issuing Entity, County, Type of Debt, Purpose	Rating(s) Enhancmt	Type of <u>Sale</u>	Role Participant	Maturity Date/ <u>Type</u>	Interest
05-20-2005	\$110,000	Eastern Municipal Water District Riverside CDIAC Number: 2005-0529 General obligation bond Wastewater Collection, Treatment ID No U-14 Series 2	NR	Neg	(BC) Stradling Yocca (FA) Fieldman Rolapp (TR) US Bank NA (UW) Western Riverside Water	09-01-26 Serial	TIC: 4.402 NIC:

LOCAL OBLIGOR INFORMATION

A. FUND BALANCES		B. DELINQUENCY	C. TEETER PLAN
	Authority	•	

	Principal Amt	Minimum Bond	Capitalized	Bond Reserve	Reserve		
<u>Year</u>	Outstanding	Reserve	Interest	Fund	Fund (%)	Rate(%)	Teeter Plan Participant
11/12	\$86,000	\$0	\$0	\$0		3.78	N

D. AUTHORITY



2012 MARKS ROOS FISCAL STATUS REPORT

<u>Date</u>	Amount(s)	Issuing Entity, County, Type of Debt, Purpose	Rating(s) <u>Enhancmt</u>	Type of Sale	f <u>Role Participant</u>	Maturity Date/ <u>Type</u>	<u>Interest</u>
08-30-2006	\$40,615,000	Western Riverside Water and Wastewater Financing Authority Riverside CDIAC Number: 2006-0391 Revenue bond Multiple Capital Improvements, Public Works Sr Series A	S:AAA/A-	Neg	(BC) Stradling Yocca (FA) Fieldman Rolapp (EN) Ambac (TR) US Bank NA (UW) Stone & Youngberg	09-01-34 Comb	TIC: 4.717 NIC:

YEARLY FISCAL STATUS REPORT INFORMATION

A. FUND BALANCES

B. ISSUANCE FEE

Principal Amt **Minimum Bond** Capitalized **Bond Reserve Year** Outstanding Reserve Interest **Fund Issuance Cost** 11/12 \$35,990,000 \$2,761,126 \$0 \$2,761,126 \$1,107,097

NR

C. TEETER PLAN D. INVESTMENT CONTRACT (Current Year Only) E. PROFESSIONAL SERVICE FEE (Current Year Only)

MaturityCommissionInterestService<u>Date</u><u>Amount</u><u>Earn</u><u>Type of Service</u><u>Amount</u>

NR

F. LOCAL OBLIGORS

Ν

Teeter Plan Participant

			Purchase or	Loan Amount	an Amount		Delinquency		
Type	<u>Issuer</u>	Date of Loan	Loan Amount	Outstanding	CDIAC Nbr	Admin Fees	Rate	Reported	Tax Type
Purchase	Western Riverside Water and Wastewater		\$4,400,000.00		2006-0392				
Purchase	Eastern Municipal Water District CFD No		\$2,555,000.00		2006-0393	\$0.00			
Purchase	Eastern Municipal Water District CFD No		\$6,680,000.00		2006-0394	\$0.00			
Purchase	Eastern Municipal Water District CFD No		\$1,165,000.00		2006-0395	\$0.00			
Purchase	Eastern Municipal Water District CFD No		\$4,350,000.00		2006-0396	\$0.00			
Purchase	Eastern Municipal Water District CFD No		\$3,480,000.00		2006-0397	\$0.00			
Purchase	Eastern Municipal Water District CFD No		\$5,750,000.00		2006-0398	\$0.00			
Purchase	Eastern Municipal Water District CFD No		\$1,900,000.00		2006-0399	\$0.00			
Purchase	Eastern Municipal Water District CFD No		\$9,940,000.00		2006-0400	\$0.00			
Purchase	Eastern Municipal Water District CFD No		\$4,985,000.00		2006-0401	\$0.00			
Purchase	Eastern Municipal Water District CFD No		\$4,210,000.00		2006-0402	\$0.00			
		Total	\$49,415,000.00	\$0.00					

2012 MARKS ROOS FISCAL STATUS REPORT

<u>Date</u>	Amount(s)	Issuing Entity, County, Type of Debt, Purpose	Rating(s) <u>Enhancmt</u>	Type o Sale	f <u>Role Participant</u>	Maturity Date/ <u>Type</u>	<u>Interest</u>
08-30-2006	\$4,400,000	Western Riverside Water and Wastewater Financing Authority Riverside CDIAC Number: 2006-0392 Revenue bond Multiple Capital Improvements, Public Works Jr Series B	NR	Neg	(BC) Stradling Yocca (FA) Fieldman Rolapp (TR) US Bank NA (UW) Stone & Youngberg	09-01-34 Comb	TIC: 4.717 NIC:

YEARLY FISCAL STATUS REPORT INFORMATION

A. FUND BALANCES

B. ISSUANCE FEE

<u>Year</u> 11/12	Principal Amt Outstanding \$4,045,000	Minimum Bond Reserve \$322,938	Capitalized <u>Interest</u> \$0	Bond Reserve Fund \$322,938	<u>Issuance Cost</u> \$38,475			
C. TEETER PLAN		D. INVESTMENT	D. INVESTMENT CONTRACT (Current Year Only)			E. PROFESSIONAL SERVICE FEE (Current Year Only)		
		Maturity	Commission	Interest		Service		
Teeter Plan	<u>Participant</u>	Date	Amount	<u>Earn</u>	Type of Service	<u>Amount</u>		
N			NR	NR				

2012 MARKS ROOS FISCAL STATUS REPORT

<u>Date</u>	Amount(s)	Issuing Entity, <u>County, Type of Debt, Purpose</u>	Rating(s) Enhancmt	Type of <u>Sale</u>	Role Participant	Maturity Date/ <u>Type</u>	<u>Interest</u>
08-30-2006	\$2,555,000	Eastern Municipal Water District CFD No 2001-01 Riverside CDIAC Number: 2006-0393 Limited tax obligation bond Multiple Capital Improvements, Public Works French Vly IA B Refunding	NR	Neg	(BC) Stradling Yocca (FA) Fieldman Rolapp (PU) Western Riverside Water (TR) US Bank NA	09-01-32 Term	TIC: 5.803 NIC:

LOCAL OBLIGOR INFORMATION

A. FUND B	ALANCES				Authority	B. DELINQUENCY	C. TEETER PLAN
	Principal Amt	Minimum Bond	Capitalized	Bond Reserve	Reserve		
<u>Year</u>	Outstanding	Reserve	<u>Interest</u>	Fund	Fund (%)	Rate(%)	Teeter Plan Participant
11/12	\$2,280,000	\$175,131	\$0	\$175,131	5.68	1.69	N

Issuing Authority	CDIAC Nbr	Principal Amt
Western Riverside Water and Wastewater Financing Authority	2006-0391	\$40,615,000.00

2012 MARKS ROOS FISCAL STATUS REPORT

<u>Date</u>	Amount(s)	Issuing Entity, County, Type of Debt, Purpose	Rating(s) Enhancmt	Type of Sale	Role Participant	Maturity Date/ <u>Type</u>	Interest
08-30-2006	\$6,680,000	Eastern Municipal Water District CFD No 2001-02 Riverside CDIAC Number: 2006-0394 Limited tax obligation bond Multiple Capital Improvements, Public Works Springfield II/Arbor Glen IA A Refunding	NR	Neg	(BC) Stradling Yocca (FA) Fieldman Rolapp (PU) Western Riverside Water (TR) US Bank NA	09-01-33 Term	TIC: 5.796 NIC:

LOCAL OBLIGOR INFORMATION

A. FUND B.	ALANCES					B. DELINQUENCY	C. TEETER PLAN
					Authority	_	
	Principal Amt	Minimum Bond	Capitalized	Bond Reserve	Reserve		
<u>Year</u>	Outstanding	Reserve	Interest	Fund	Fund (%)	Rate(%)	Teeter Plan Participant
11/12	\$6,005,000	\$457,671	\$0	\$457,671	14.84	2.03	N

Issuing Authority	CDIAC Nbr	Principal Amt
Western Riverside Water and Wastewater Financing Authority	2006-0391	\$40,615,000.00

2012 MARKS ROOS FISCAL STATUS REPORT

<u>Date</u>	Amount(s)	Issuing Entity, County, Type of Debt, Purpose	Rating(s) <u>Enhancmt</u>	Type of <u>Sale</u>	Role Participant	Maturity Date/ <u>Type</u>	<u>Interest</u>
08-30-2006	\$1,165,000	Eastern Municipal Water District CFD No 2001-02 Riverside CDIAC Number: 2006-0395 Limited tax obligation bond Multiple Capital Improvements, Public Works Springfield II/Arbor Glen IA B Refunding	NR	Neg	(BC) Stradling Yocca (FA) Fieldman Rolapp (PU) Western Riverside Water (TR) US Bank NA	09-01-33 Term	TIC: 5.806 NIC:

LOCAL OBLIGOR INFORMATION

A. FUND BA	LANCES				Authority	B. DELINQUENCY	C. TEETER PLAN
	Principal Amt	Minimum Bond	Capitalized	Bond Reserve	Reserve		
<u>Year</u>	Outstanding	Reserve	<u>Interest</u>	<u>Fund</u>	Fund (%)	Rate(%)	Teeter Plan Participant
11/12	\$1,035,000	\$79,741	\$0	\$79,741	2.59	3.15	N

Issuing Authority	CDIAC Nbr	Principal Amt
Western Riverside Water and Wastewater Financing Authority	2006-0391	\$40,615,000.00

2012 MARKS ROOS FISCAL STATUS REPORT

<u>Date</u>	Amount(s)	Issuing Entity, <u>County, Type of Debt, Purpose</u>	Rating(s) Enhancmt	Type of <u>Sale</u>	Role Participant	Maturity Date/ <u>Type</u>	<u>Interest</u>
08-30-2006	\$4,350,000	Eastern Municipal Water District CFD No 2002-03 Riverside CDIAC Number: 2006-0396 Limited tax obligation bond Multiple Capital Improvements, Public Works The Willows Refunding	NR	Neg	(BC) Stradling Yocca (FA) Fieldman Rolapp (PU) Western Riverside Water (TR) US Bank NA	09-01-32 Term	TIC: 5.807 NIC:

LOCAL OBLIGOR INFORMATION

A. FUND BALANCES		B. DELINQUENCY	C. TEETER PLAN
	Authority	_	

	Principal Amt	Minimum Bond	Capitalized	Bond Reserve	Reserve		
Year	Outstanding	Reserve	<u>Interest</u>	Fund	Fund (%)	Rate(%)	Teeter Plan Participant
11/12	\$3,865,000	\$297,972	\$0	\$297,972	9.66	2.4	N

Issuing Authority	CDIAC Nbr	Principal Amt
Western Riverside Water and Wastewater Financing Authority	2006-0391	\$40,615,000.00

2012 MARKS ROOS FISCAL STATUS REPORT

<u>Date</u>	Amount(s)	Issuing Entity, <u>County, Type of Debt, Purpose</u>	Rating(s) Enhanemt	Type of Sale	Role Participant	Maturity Date/ <u>Type</u>	<u>Interest</u>
08-30-2006	\$3,480,000	Eastern Municipal Water District CFD No 2002-4 Riverside CDIAC Number: 2006-0397 Limited tax obligation bond Multiple Capital Improvements, Public Works Sheffield/Rancho Bella Vista IA 1 Refunding	NR	Neg	(BC) Stradling Yocca (FA) Fieldman Rolapp (PU) Western Riverside Water (TR) US Bank NA	09-01-33 Term	TIC: 5.797 NIC:

LOCAL OBLIGOR INFORMATION

A. FUND BA	LANCES					B. DELINOUENCY	C. TEETER PLAN
					Authority		
	Principal Amt	Minimum Bond	Capitalized	Bond Reserve	Reserve		
Year	Outstanding	Reserve	Interest	Fund	Fund (%)	Rate(%)	Teeter Plan Participant

Interest \$0 11/12 \$3,130,000 \$238,394 \$238,394 7.73 1.13

D. AUTHORITY

2012 MARKS ROOS FISCAL STATUS REPORT

<u>Date</u>	Amount(s)	Issuing Entity, County, Type of Debt, Purpose	Rating(s) <u>Enhancmt</u>	Type of <u>Sale</u>	Role Participant	Maturity Date/ <u>Type</u>	Interest
08-30-2006	\$5,750,000	Eastern Municipal Water District CFD No 2002-4 Riverside CDIAC Number: 2006-0398 Limited tax obligation bond Multiple Capital Improvements, Public Works Sheffield/Rancho Bella Vista IA 2 Refunding	NR	Neg	(BC) Stradling Yocca (FA) Fieldman Rolapp (PU) Western Riverside Water (TR) US Bank NA	09-01-34 Term	TIC: 5.791 NIC:

LOCAL OBLIGOR INFORMATION

A. FUND BAI	LANCES				Authority	B. DELINQUENCY	C. TEETER PLAN
	Principal Amt	Minimum Bond	Capitalized	Bond Reserve	Reserve		
<u>Year</u>	Outstanding	Reserve	<u>Interest</u>	<u>Fund</u>	Fund (%)	Rate(%)	Teeter Plan Participant
11/12	\$5,190,000	\$394,014	\$0	\$394,014	12.77	0.91	N

Issuing Authority	CDIAC Nbr	Principal Amt
Western Riverside Water and Wastewater Financing Authority	2006-0391	\$40,615,000.00

2012 MARKS ROOS FISCAL STATUS REPORT

<u>Date</u>	Amount(s)	Issuing Entity, County, Type of Debt, Purpose	Rating(s) Enhancmt	Type of Sale	Role Participant	Maturity Date/ <u>Type</u>	<u>Interest</u>
08-30-2006	\$1,900,000	Eastern Municipal Water District CFD No 2002-4 Riverside CDIAC Number: 2006-0399 Limited tax obligation bond Multiple Capital Improvements, Public Works Sheffield/Rancho Bella Vista IA 5 Refunding	NR	Neg	(BC) Stradling Yocca (FA) Fieldman Rolapp (PU) Western Riverside Water (TR) US Bank NA	09-01-34 Term	TIC: 5.795 NIC:

LOCAL OBLIGOR INFORMATION

A. FUND BA	LANCES				Authority	B. DELINQUENCY	C. TEETER PLAN
	Principal Amt	Minimum Bond	Capitalized	Bond Reserve	Reserve		
<u>Year</u>	Outstanding	Reserve	<u>Interest</u>	Fund	Fund (%)	Rate(%)	Teeter Plan Participant
11/12	\$1,710,000	\$130,088	\$0	\$130,008	4.22	1.56	N

Issuing Authority	CDIAC Nbr	Principal Amt
Western Riverside Water and Wastewater Financing Authority	2006-0391	\$40,615,000.00

2012 MARKS ROOS FISCAL STATUS REPORT

<u>Date</u>	Amount(s)	Issuing Entity, <u>County, Type of Debt, Purpose</u>	Rating(s) Enhancmt	Type of <u>Sale</u>	Role Participant	Maturity Date/ <u>Type</u>	<u>Interest</u>
08-30-2006	\$9,940,000	Eastern Municipal Water District CFD No 2002-06 Riverside CDIAC Number: 2006-0400 Limited tax obligation bond Multiple Capital Improvements, Public Works Morgan Hill IA A Refunding	NR	Neg	(BC) Stradling Yocca (FA) Fieldman Rolapp (PU) Western Riverside Water (TR) US Bank NA	09-01-33 Term	TIC: 5.796 NIC:

LOCAL OBLIGOR INFORMATION

A. FUND B.	ALANCES				Authority	B. DELINQUENCY	C. TEETER PLAN
	Principal Amt	Minimum Bond	Capitalized	Bond Reserve	Reserve		
Year	Outstanding	Reserve	<u>Interest</u>	Fund	Fund (%)	Rate(%)	Teeter Plan Participant
11/12	\$8,945,000	\$681,054	\$0	\$681,054	22.08	2 29	N

Issuing Authority	CDIAC Nbr	Principal Amt
Western Riverside Water and Wastewater Financing Authority	2006-0391	\$40,615,000.00

2012 MARKS ROOS FISCAL STATUS REPORT

<u>Date</u>	Amount(s)	Issuing Entity, <u>County, Type of Debt, Purpose</u>	Rating(s) Enhancmt	Type of <u>Sale</u>	Role Participant	Maturity Date/ <u>Type</u>	<u>Interest</u>
08-30-2006	\$4,985,000	Eastern Municipal Water District CFD No 2002-08 Riverside CDIAC Number: 2006-0401 Limited tax obligation bond Multiple Capital Improvements, Public Works Serena Hills Refunding	NR	Neg	(BC) Stradling Yocca (FA) Fieldman Rolapp (PU) Western Riverside Water (TR) US Bank NA	09-01-33 Term	TIC: 5.799 NIC:

LOCAL OBLIGOR INFORMATION

A. FUND B.	ALANCES					B. DELINOUENCY	C. TEETER PLAN
					Authority		
	Principal Amt	Minimum Bond	Capitalized	Bond Reserve	Reserve		
<u>Year</u>	Outstanding	Reserve	Interest	Fund	Fund (%)	<u>Rate(%)</u>	Teeter Plan Participant
11/12	\$4 470 000	\$341 574	\$0	\$341 574	11.07	2.0	N

Issuing Authority	CDIAC Nbr	Principal Amt
Western Riverside Water and Wastewater Financing Authority	2006-0391	\$40,615,000.00

2012 MARKS ROOS FISCAL STATUS REPORT

<u>Date</u>	Amount(s)	Issuing Entity, <u>County, Type of Debt, Purpose</u>	Rating(s) Enhancmt	Type of <u>Sale</u>	Role Participant	Maturity Date/ <u>Type</u>	Interest
08-30-2006	\$4,210,000	Eastern Municipal Water District CFD No 2002-10 Riverside CDIAC Number: 2006-0402 Limited tax obligation bond Multiple Capital Improvements, Public Works Summit Ridge Refunding	NR	Neg	(BC) Stradling Yocca (FA) Fieldman Rolapp (PU) Western Riverside Water (TR) US Bank NA	09-01-34 Term	TIC: 5.792 NIC:

LOCAL OBLIGOR INFORMATION

A. FUND BA	LANCES				Authority	B. DELINQUENCY	C. TEETER PLAN
	Principal Amt	Minimum Bond	Capitalized	Bond Reserve	Reserve		
<u>Year</u>	Outstanding	Reserve	<u>Interest</u>	<u>Fund</u>	Fund (%)	Rate(%)	Teeter Plan Participant
11/12	\$3,805,000	\$288,427	\$0	\$288,427	9.35	1.54	N

Issuing Authority	CDIAC Nbr	Principal Amt
Western Riverside Water and Wastewater Financing Authority	2006-0391	\$40,615,000.00

2012 MARKS ROOS FISCAL STATUS REPORT

<u>Date</u>	Amount(s)	Issuing Entity, County, Type of Debt, Purpose	Rating(s) Enhancmt	Type of <u>Sale</u>	f <u>Role Participant</u>	Maturity Date/ <u>Type</u>	<u>Interest</u>
08-12-2009	\$31,625,000	Western Riverside Water and Wastewater Financing Authority Riverside	S:AAA/A+	Neg	(BC) Stradling Yocca (FA) Fieldman Rolapp	09-01-39 Comb	TIC: 5.232 NIC:
		CDIAC Number: 2009-0447	F:AA/AA-		(EN) Assured Guaranty Corp		
		Revenue bond			(TR) US Bank NA		
		Multiple Capital Improvements, Public Works Eastern Municipal WD IDs	Ins		(UW) Piper Jaffray & Co		

YEARLY FISCAL STATUS REPORT INFORMATION

B. ISSUANCE FEE A. FUND BALANCES

Principal Amt **Bond Reserve Minimum Bond** Capitalized **Year** Outstanding Reserve Interest **Fund**

Issuance Cost 11/12 \$28,240,000 \$0 \$0 \$0

NR

C. TEETER PLAN D. INVESTMENT CONTRACT (Current Year Only) E. PROFESSIONAL SERVICE FEE (Current Year Only)

> Service Commission Interest Maturity Type of Service **Amount Date Amount Earn** NR

Ν

F. LOCAL OBLIGORS

Teeter Plan Participant

			Purchase or	Loan Amount		Current Year	Delinquency		
Type	<u>Issuer</u>	Date of Loan	Loan Amount	Outstanding	CDIAC Nbr	Admin Fees	Rate	Reported	Tax Type
Purchase	Eastern Municipal Water District		\$3,093,000.00		2009-0448				
Purchase	Eastern Municipal Water District		\$9,000,000.00		2009-0449				
Purchase	Eastern Municipal Water District		\$9,012,000.00		2009-0450				
Purchase	Eastern Municipal Water District		\$400,000.00		2009-0451				
Purchase	Eastern Municipal Water District		\$2,000,000.00		2009-0452				
Purchase	Eastern Municipal Water District		\$320,000.00		2009-0453				
Purchase	Eastern Municipal Water District		\$2,700,000.00		2009-0455				
Purchase	Eastern Municipal Water District		\$1,150,000.00		2009-0456				
Purchase	Eastern Municipal Water District		\$2,350,000.00		2009-0458				
Purchase	Eastern Municipal Water District		\$900,000.00		2009-0459				
Purchase	Eastern Municipal Water District		\$700,000.00		2009-0462				
		Total	\$31,625,000.00	\$0.00					

2012 MARKS ROOS FISCAL STATUS REPORT

<u>Date</u>	Amount(s)	Issuing Entity, <u>County, Type of Debt, Purpose</u>	Rating(s) Enhancmt	Type of <u>Sale</u>	Role Participant	Maturity Date/ <u>Type</u>	<u>Interest</u>
08-12-2009	\$3,093,000	Eastern Municipal Water District Riverside CDIAC Number: 2009-0448 General obligation bond Multiple Capital Improvements, Public Works ID No U-9	NR	Neg	(BC) Stradling Yocca (FA) Fieldman Rolapp (TR) US Bank NA (UW) Western Riverside Water	09-01-39 Serial	TIC: 5.417 NIC:

LOCAL OBLIGOR INFORMATION

A. FUND BAL	ANCES					B. DELINOUENCY	C. TEETER PLAN
					Authority		
	Duinainal Amt	Minimum Dand	Capitalizad	Pand Dagarra	Reserve		

	Principal Amt	Minimum Bond	Capitalized	Bond Reserve	Reserve		
Year	Outstanding	Reserve	<u>Interest</u>	Fund	Fund (%)	Rate(%)	Teeter Plan Participant
11/12	\$2,998,000	\$0	\$0	\$0		0	N

Issuing Authority	CDIAC Nbr	Principal Amt
Western Riverside Water and Wastewater Financing Authority	2009-0447	\$31,625,000.00

2012 MARKS ROOS FISCAL STATUS REPORT

<u>Date</u>	Amount(s)	Issuing Entity, County, Type of Debt, Purpose	Rating(s) Enhancmt	Type of <u>Sale</u>	Role Participant	Maturity Date/ <u>Type</u>	<u>Interest</u>
08-12-2009	\$9,000,000	Eastern Municipal Water District Riverside CDIAC Number: 2009-0449 General obligation bond Water Supply, Storage, Distribution ID No U-35	NR	Neg	(BC) Stradling Yocca (FA) Fieldman Rolapp (TR) US Bank NA (UW) Western Riverside Water	09-01-39 Serial	TIC: 5.423 NIC:

LOCAL OBLIGOR INFORMATION

A. FUND BALANCES		B. DELINQUENCY	C. TEETER PLAN
	Authority	•	

	Principal Amt	Minimum Bond	Capitalized	Bond Reserve	Reserve		
Year	Outstanding	Reserve	<u>Interest</u>	Fund	Fund (%)	Rate(%)	Teeter Plan Participant
11/12	\$8,726,000	\$0	\$0	\$0		1.78	N

Issuing Authority	CDIAC Nbr	Principal Amt
Western Riverside Water and Wastewater Financing Authority	2009-0447	\$31,625,000.00

2012 MARKS ROOS FISCAL STATUS REPORT

<u>Date</u>	Amount(s)	Issuing Entity, County, Type of Debt, Purpose	Rating(s) Enhancmt	Type of <u>Sale</u>	Role Participant	Maturity Date/ <u>Type</u>	<u>Interest</u>
08-12-2009	\$9,012,000	Eastern Municipal Water District Riverside CDIAC Number: 2009-0450 General obligation bond Multiple Capital Improvements, Public Works ID No U-36	NR	Neg	(BC) Stradling Yocca (FA) Fieldman Rolapp (TR) US Bank NA (UW) Western Riverside Water	09-01-39 Serial	TIC: 5.423 NIC:

LOCAL OBLIGOR INFORMATION

A. FUND BALANCES		B. DELINQUENCY	C. TEETER PLAN
	Authority		

	Principal Amt	Minimum Bond	Capitalized	Bond Reserve	Reserve		
Year	Outstanding	Reserve	<u>Interest</u>	Fund	Fund (%)	Rate(%)	Teeter Plan Participant
11/12	\$8,737,000	\$0	\$0	\$0		1.78	N

Issuing Authority	CDIAC Nbr	Principal Amt
Western Riverside Water and Wastewater Financing Authority	2009-0447	\$31,625,000.00

2012 MARKS ROOS FISCAL STATUS REPORT

		Issuing Entity,	Rating(s)	Type of		Maturity Date/	
<u>Date</u>	Amount(s)	County, Type of Debt, Purpose	<u>Enhancmt</u>	Sale	Role Participant	Type	<u>Interest</u>
08-12-2009	\$400,000	Eastern Municipal Water District Riverside CDIAC Number: 2009-0451 General obligation bond Multiple Capital Improvements, Public Works ID No U-15	NR	Neg	(BC) Stradling Yocca (FA) Fieldman Rolapp (TR) US Bank NA (UW) Western Riverside Water	09-01-14 Serial	TIC: 2.563 NIC:

LOCAL OBLIGOR INFORMATION

A. FUND BAL	ANCES					B. DELINOUENCY	C. TEETER PLAN
					Authority		
	D 1 . 1 . 1 A . 4	M	0 4 1 1	D J D	Roservo		

	Principal Amt	Minimum Bond	Capitalized	Bond Reserve	Reserve		
<u>Year</u>	Outstanding	Reserve	Interest	Fund	Fund (%)	Rate(%)	Teeter Plan Participant
11/12	\$248,000	\$0	\$0	\$0		0.83	N

Issuing Authority	CDIAC Nbr	Principal Amt
Western Riverside Water and Wastewater Financing Authority	2009-0447	\$31,625,000.00

2012 MARKS ROOS FISCAL STATUS REPORT

<u>Date</u>	Amount(s)	Issuing Entity, County, Type of Debt, Purpose	Rating(s) Enhanemt	Type of <u>Sale</u>	Role Participant	Maturity Date/ <u>Type</u>	<u>Interest</u>
08-12-2009	\$2,000,000	Eastern Municipal Water District Riverside CDIAC Number: 2009-0452 General obligation bond Wastewater Collection, Treatment ID No U-22	NR	Neg	(BC) Stradling Yocca (FA) Fieldman Rolapp (TR) US Bank NA (UW) Western Riverside Water	09-01-14 Serial	TIC: 2.562 NIC:

LOCAL OBLIGOR INFORMATION

A. FUND BAL	ANCES					B. DELINOUENCY	C. TEETER PLAN
					Authority		
	Duinainal Amt	Minimum Dand	Capitalizad	Pand Dagarra	Reserve		

	Principal Amt	Minimum Bond	Capitalized	Bond Reserve	Reserve		
<u>Year</u>	Outstanding	Reserve	<u>Interest</u>	Fund	Fund (%)	Rate(%)	Teeter Plan Participant
11/12	\$1,239,000	\$0	\$0	\$0		0	N

Issuing Authority	CDIAC Nbr	Principal Amt
Western Riverside Water and Wastewater Financing Authority	2009-0447	\$31,625,000.00

2012 MARKS ROOS FISCAL STATUS REPORT

<u>Date</u>	Amount(s)	Issuing Entity, County, Type of Debt, Purpose	Rating(s) Enhancmt	Type of <u>Sale</u>	f <u>Role Participant</u>	Maturity Date/ <u>Type</u>	<u>Interest</u>
08-12-2009	\$320,000	Eastern Municipal Water District Riverside CDIAC Number: 2009-0453 General obligation bond Water Supply, Storage, Distribution ID No U-20	NR	Neg	(BC) Stradling Yocca (FA) Fieldman Rolapp (TR) US Bank NA (UW) Western Riverside Water	09-01-14 Serial	TIC: 2.561 NIC:

LOCAL OBLIGOR INFORMATION

A. FUND BALANCES		B. DELINQUENCY	C. TEETER PLAN
	Authority	•	

	Principal Amt	Minimum Bond	Capitalized	Bond Reserve	Reserve		
Year	Outstanding	Reserve	Interest	Fund	Fund (%)	Rate(%)	Teeter Plan Participant
11/12	\$198,000	\$0	\$0	\$0		0	N

Issuing Authority	CDIAC Nbr	Principal Amt
Western Riverside Water and Wastewater Financing Authority	2009-0447	\$31,625,000.00

2012 MARKS ROOS FISCAL STATUS REPORT

<u>Date</u>	Amount(s)	Issuing Entity, <u>County, Type of Debt, Purpose</u>	Rating(s) Enhancmt	Type of <u>Sale</u>	Role Participant	Maturity Date/ <u>Type</u>	<u>Interest</u>
08-12-2009	\$2,700,000	Eastern Municipal Water District Riverside CDIAC Number: 2009-0455 General obligation bond Multiple Capital Improvements, Public Works ID No U-6	NR	Neg	(BC) Stradling Yocca (FA) Fieldman Rolapp (TR) US Bank NA (UW) Western Riverside Water	09-01-39 Serial	TIC: 5.423 NIC:

LOCAL OBLIGOR INFORMATION

A. FUND BALA	NCES					B. DELINOUENCY	C. TEETER PLAN
					Authority		
		 	~	-	 Doconvo		

	Principal Amt	Minimum Bond	Capitalized	Bond Reserve	Keserve		
<u>Year</u>	Outstanding	Reserve	Interest	Fund	Fund (%)	Rate(%)	Teeter Plan Participant
11/12	\$2,618,000	\$0	\$0	\$0		0	N

Issuing Authority	CDIAC Nbr	Principal Amt
Western Riverside Water and Wastewater Financing Authority	2009-0447	\$31,625,000.00

2012 MARKS ROOS FISCAL STATUS REPORT

		Issuing Entity,	Rating(s)	Type of		Maturity Date/	
<u>Date</u>	Amount(s)	County, Type of Debt, Purpose	<u>Enhancmt</u>	<u>Sale</u>	Role Participant	<u>Type</u>	<u>Interest</u>
08-12-2009	\$1,150,000	Eastern Municipal Water District Riverside CDIAC Number: 2009-0456 General obligation bond Multiple Capital Improvements, Public Works ID No U-17	NR	Neg	(BC) Stradling Yocca (FA) Fieldman Rolapp (TR) US Bank NA (UW) Western Riverside Water	09-01-14 Serial	TIC: 2.562 NIC:

LOCAL OBLIGOR INFORMATION

A. FUND BAL	ANCES					B. DELINOUENCY	C. TEETER PLAN
					Authority		
	D 1 A 4	M:	C	D J D	Roserve		

	Principal Amt	Minimum Bond	Capitalized	Bond Reserve	Reserve		
<u>Year</u>	Outstanding	Reserve	<u>Interest</u>	Fund	Fund (%)	Rate(%)	Teeter Plan Participant
11/12	\$713,000	\$0	\$0	\$0		2.84	N

Issuing Authority	CDIAC Nbr	Principal Amt
Western Riverside Water and Wastewater Financing Authority	2009-0447	\$31,625,000.00

2012 MARKS ROOS FISCAL STATUS REPORT

		Issuing Entity,	Rating(s)	Type of		Maturity Date/	
<u>Date</u>	Amount(s)	County, Type of Debt, Purpose	<u>Enhancmt</u>	<u>Sale</u>	Role Participant	<u>Type</u>	<u>Interest</u>
08-12-2009	\$2,350,000	Eastern Municipal Water District Riverside CDIAC Number: 2009-0458 General obligation bond Multiple Capital Improvements, Public Works ID No 23	NR	Neg	(BC) Stradling Yocca (FA) Fieldman Rolapp (TR) US Bank NA (UW) Western Riverside Water	09-01-14 Serial	TIC: 2.562 NIC:

LOCAL OBLIGOR INFORMATION

A. FUND BALANCES					B. DELINOUENCY	C. TEETER PLAN
				Authority		
D	161 t D 1	0 4 11 1	D 1D	Docorvo		

	Principai Amt	Minimum Bona	Capitalized	Bona Reserve	IXCSCI VC		
<u>Year</u>	Outstanding	Reserve	Interest	Fund	Fund (%)	Rate(%)	Teeter Plan Participant
11/12	\$1,456,000	\$0	\$0	\$0		0.91	N

Issuing Authority	CDIAC Nbr	Principal Amt
Western Riverside Water and Wastewater Financing Authority	2009-0447	\$31,625,000.00



2012 MARKS ROOS FISCAL STATUS REPORT

<u>Date</u>	Amount(s)	Issuing Entity, County, Type of Debt, Purpose	Rating(s) Enhancmt	Type of <u>Sale</u>	Role Participant	Maturity Date/ <u>Type</u>	<u>Interest</u>
08-12-2009	\$900,000	Eastern Municipal Water District Riverside CDIAC Number: 2009-0459 General obligation bond Multiple Capital Improvements, Public Works ID No U-4	NR	Neg	(BC) Stradling Yocca (FA) Fieldman Rolapp (TR) US Bank NA (UW) Western Riverside Water	09-01-39 Serial	TIC: 5.424 NIC:

LOCAL OBLIGOR INFORMATION

A. FUND BALA	NCES					B. DELINOUENCY	C. TEETER PLAN	
					Authority			
	Principal Amt	Minimum Rond	Canitalized	Rond Reserve	Reserve			

	r i incipai Aint	Millillulli Dolla	Capitanzeu	Dona Reserve	220002 10		
<u>Year</u>	Outstanding	Reserve	Interest	Fund	Fund (%)	Rate(%)	Teeter Plan Participant
11/12	\$873,000	\$0	\$0	\$0		0	N

Issuing Authority	CDIAC Nbr	Principal Amt
Western Riverside Water and Wastewater Financing Authority	2009-0447	\$31,625,000.00

2012 MARKS ROOS FISCAL STATUS REPORT

<u>Date</u>	Amount(s)	Issuing Entity, County, Type of Debt, Purpose	Rating(s) Enhancmt	Type of <u>Sale</u>	f <u>Role Participant</u>	Maturity Date/ <u>Type</u>	<u>Interest</u>
08-12-2009	\$700,000	Eastern Municipal Water District Riverside CDIAC Number: 2009-0462 General obligation bond Water Supply, Storage, Distribution ID No 21	NR	Neg	(BC) Stradling Yocca (FA) Fieldman Rolapp (TR) US Bank NA (UW) Western Riverside Water	09-01-14 Serial	TIC: 2.562 NIC:

LOCAL OBLIGOR INFORMATION

A. FUND BALANCES		B. DELINQUENCY	C. TEETER PLAN
	Authority	•	

	Principal Amt	Minimum Bond	Capitalized	Bond Reserve	Reserve		
Year	Outstanding	Reserve	Interest	Fund	Fund (%)	Rate(%)	Teeter Plan Participant
11/12	\$434,000	\$0	\$0	\$0		0.13	N

Issuing Authority	CDIAC Nbr	Principal Amt
Western Riverside Water and Wastewater Financing Authority	2009-0447	\$31,625,000.00

2012 MARKS ROOS FISCAL STATUS REPORT

<u>Date</u>	Amount(s)	Issuing Entity, County, Type of Debt, Purpose	Rating(s) <u>Enhancmt</u>	Type o <u>Sale</u>	f <u>Role Participant</u>	Maturity Date/ <u>Type</u>	<u>Interest</u>
03-10-1997	\$15,485,000	California Local Government Finance Authority Sacramento CDIAC Number: 1997-0065 Revenue bond Single-Family Housing Marin Vly Mobile Country Club Prk Ser A	S:AAA M:Aaa Ins	Neg	(BC) Kutak Rock (FA) P A Hoon & Co Inc (EN) FSA (TR) First Trust of CA (UW) Sutro & Co	10-01-27 Comb	TIC: NIC:5.91

YEARLY FISCAL STATUS REPORT INFORMATION

A. FUND BALANCES	B. ISSUANCE FEE
A. FUND BALANCES	B. ISSUANCE FE

<u>Year</u> 11/12	Principal Amt Outstanding \$10,090,000	Minimum Bond <u>Reserve</u> \$1,000,000	Capitalized <u>Interest</u> \$0	Bond Reserve <u>Fund</u> \$1,000,000	<u>Issuance Cost</u> \$0
C. TEETER PLAN		D. INVESTMENT C	ONTRACT (Current Year	Only)	E. PROFESSIONAL SERVICE FEE (Current Year Only)
		Maturity	Commission	Interest	Service

 Teeter Plan Participant
 Date
 Amount
 Earn
 Type of Service
 Amount

 N
 4/3/2017
 NR
 \$252,809
 Fiscal Agent
 \$4,938

F. LOCAL OBLIGORS

			Purchase or	Loan Amount		Current Year	ear Delinquency		
Type	<u>Issuer</u>	Date of Loan	Loan Amount	Outstanding	CDIAC Nbr	Admin Fees	Rate	Reported	Tax Type
Loan	Novato	03-10-1997	\$15,485,000.00	\$10,090,000.00					
		Total	\$15,485,000.00	\$10,090,000.00					

2012 MARKS ROOS FISCAL STATUS REPORT

<u>Date</u>	Amount(s)	Issuing Entity, <u>County, Type of Debt, Purpose</u>	Rating(s) <u>Enhancmt</u>	Type of Sale	f <u>Role Participant</u>	Maturity Date/ <u>Type</u>	<u>Interest</u>
08-19-2005	\$90,875,000	Elk Grove Finance Authority Sacramento CDIAC Number: 2005-1529 Revenue bond Multiple Capital Improvements, Public Works East Franklin & Poppy Ridge CFDs	S:AAA Ins	Neg	(BC) Kronick Moskovitz (FA) The PFM Group (EN) Ambac (TR) US Bank NA (UW) Piper Jaffray & Co	09-01-36 Comb	TIC: 4.608 NIC:

YEARLY FISCAL STATUS REPORT INFORMATION

A. FUND BALANCES

B. ISSUANCE FEE

C. TEETER PLAN D. INVESTMENT CONTRACT (Current Year Only) E. PROFESSIONAL SERVICE FEE (Current Year Only)

Service Maturity Commission Interest **Teeter Plan Participant Type of Service Amount Date Amount Earn** N \$0 \$0 Trustee \$5,581 Consultant \$9,446

F. LOCAL OBLIGORS

			Purchase or	Loan Amount		Current Year	Year Delinquency		
Type	<u>Issuer</u>	Date of Loan	Loan Amount	Outstanding	CDIAC Nbr	Admin Fees	Rate	Reported	Tax Type
Purchase	Elk Grove CFD No 2002-1		\$57,960,000.00		2005-1664	\$8,850.00			
Purchase	Elk Grove CFD No 2003-1		\$32,915,000.00		2005-1665	\$6,176.41			
		Total	\$90,875,000.00	\$0.00					

2012 MARKS ROOS FISCAL STATUS REPORT

<u>Date</u>	Amount(s)	Issuing Entity, County, Type of Debt, Purpose	Rating(s) Enhancmt	Type of Sale	f <u>Role Participant</u>	Maturity Date/ <u>Type</u>	<u>Interest</u>
08-19-2005	\$57,960,000	Elk Grove CFD No 2002-1 Sacramento CDIAC Number: 2005-1664 Limited tax obligation bond Multiple Capital Improvements, Public Works East Franklin Refunding	NR	Neg	(BC) Kronick Moskovitz (FA) The PFM Group (PU) Elk Grove FA (TR) US Bank NA	09-01-36 Comb	TIC: 4.608 NIC:

LOCAL OBLIGOR INFORMATION

A. FUND BALANCES						B. DELINQUENCY	C. TEETER PLAN	
	Principal Amt	Minimum Bond	Capitalized	Bond Reserve	Authority Reserve			
<u>Year</u>	Outstanding	Reserve	Interest	Fund	Fund (%)	Rate(%)	Teeter Plan Participant	
11/12	\$51,570,000	\$3,595,745	\$0	\$3,714,903		0.31	Y	

Issuing Authority	CDIAC Nbr	Principal Amt
Elk Grove Finance Authority	2005-1529	\$90,875,000.00

2012 MARKS ROOS FISCAL STATUS REPORT

<u>Date</u>	Amount(s)	Issuing Entity, <u>County, Type of Debt, Purpose</u>	Rating(s) <u>Enhancmt</u>	Type of Sale	f <u>Role Participant</u>	Maturity Date/ <u>Type</u>	Interest
08-19-2005	\$32,915,000	Elk Grove CFD No 2003-1 Sacramento CDIAC Number: 2005-1665 Limited tax obligation bond Multiple Capital Improvements, Public Works Poppy Ridge Refunding	NR	Neg	(BC) Kronick Moskovitz (FA) The PFM Group (PU) Elk Grove FA (TR) US Bank NA	09-01-34 Comb	TIC: 4.608 NIC:

LOCAL OBLIGOR INFORMATION

A. FUND BALANCES					Authority	B. DELINQUENCY	C. TEETER PLAN
<u>Year</u> 11/12	Principal Amt Outstanding \$29,120,000	Minimum Bond Reserve \$3,033,763	Capitalized <u>Interest</u> \$0	Bond Reserve Fund \$3,158,824	Reserve Fund (%)	Rate(%) 0.65	<u>Teeter Plan Participant</u> N
D. AUTHOF	RITY						
Issuing Auth	<u>ority</u>			CDIAC Nbr	Principa	l Amt	
Elk Grove Fina	ance Authority			2005-1529	\$90,875,	00.00	

2012 MARKS ROOS FISCAL STATUS REPORT

E. PROFESSIONAL SERVICE FEE (Current Year Only)

<u>Date</u>	Amount(s)	Issuing Entity, County, Type of Debt, Purpose	Rating(s) <u>Enhancmt</u>	Type of Sale	f <u>Role Participant</u>	Maturity Date/ <u>Type</u>	<u>Interest</u>
05-09-2006	\$15,900,000	Elk Grove Finance Authority Sacramento CDIAC Number: 2006-0405 Revenue bond	S:AAA	Neg	(BC) Kronick Moskovitz (FA) The PFM Group (EN) Ambac (TR) US Bank NA	09-01-36 Comb	TIC: 4.83 NIC:
		Multiple Capital Improvements, Public Works Poppy Ridge CFD No 2003-1	Ins		(UW) Piper Jaffray & Co		

YEARLY FISCAL STATUS REPORT INFORMATION

A. FUND BALANCES	B. ISSUANCE FEE
A. FUILD DALAINCES	

<u>Year</u>	Principal Amt Outstanding	Minimum Bond Reserve	Capitalized Interest	Bond Reserve <u>Fund</u>	Issuance Cost
11/12	\$14,860,000	\$0	\$0	\$0	\$0

C. TEETER PLAN D. INVESTMENT CONTRACT (Current Year Only)

Service Maturity Commission Interest **Teeter Plan Participant** Type of Service **Amount Date Amount Earn** N \$0 \$0 Trustee \$1,319 Consultant \$1,664

F. LOCAL OBLIGORS

			Purchase or	Loan Amount		Current Year	Delin	quency	
Type	<u>Issuer</u>	Date of Loan	Loan Amount	Outstanding	CDIAC Nbr	Admin Fees	Rate	Reported	Tax Type
Purchase	Elk Grove CFD No 2003-1		\$15,900,000.00		2006-0406	\$2,983.59			
		Total	\$15,900,000,00	\$0.00					

2012 MARKS ROOS FISCAL STATUS REPORT

<u>Date</u>	Amount(s)	Issuing Entity, <u>County, Type of Debt, Purpose</u>	Rating(s) <u>Enhancmt</u>	Type of Sale	f <u>Role Participant</u>	Maturity Date/ <u>Type</u>	<u>Interest</u>
05-09-2006	\$15,900,000	Elk Grove CFD No 2003-1 Sacramento CDIAC Number: 2006-0406 Limited tax obligation bond Multiple Capital Improvements, Public Works Poppy Ridge	NR	Neg	(BC) Kronick Moskovitz (FA) The PFM Group (PU) Elk Grove FA (TR) US Bank NA	09-01-36 Comb	TIC: 4.83 NIC:

LOCAL OBLIGOR INFORMATION

A. FUND E	BALANCES					B. DELINOUENCY	C. TEETER PLAN
					Authority		
	Principal Amt	Minimum Bond	Capitalized	Bond Reserve	Reserve		
<u>Year</u>	Outstanding	Reserve	Interest	Fund	Fund (%)	Rate(%)	Teeter Plan Participant
11/12	\$14,860,000	\$3,033,763	\$0	\$3,158,824		0.65	N

D. AUTHORITY

Issuing AuthorityCDIAC NbrPrincipal AmtElk Grove Finance Authority2006-0405\$15,900,000.00

2012 MARKS ROOS FISCAL STATUS REPORT

<u>Date</u>	Amount(s)	Issuing Entity, County, Type of Debt, Purpose	Rating(s) <u>Enhancmt</u>	Type of <u>Sale</u>	Role Participant	Maturity Date/ <u>Type</u>	Interest
03-19-1998	\$2,860,000	Folsom Public Financing Authority Sacramento CDIAC Number: 1998-0409 Revenue bond Multiple Capital Improvements, Public Works	NR	Neg	(BC) Orrick Herrington (FA) The PFM Group (TR) Union Bank of CA (UW) Sutro & Co	09-02-20 Comb	TIC: NIC:5.68

YEARLY FISCAL STATUS REPORT INFORMATION

A. FUND BALANCES	B. ISSUANCE FEE
------------------	-----------------

	Principal Amt	Minimum Bond	Capitalized	Bond Reserve			
<u>Year</u>	Outstanding	Reserve	<u>Interest</u>	<u>Fund</u>	<u>Issuance Cost</u>		
11/12	\$1,470,000	\$218,344	\$0	\$234,876	\$0		
C. TEETER PLAN		D. INVESTMENT	D. INVESTMENT CONTRACT (Current Year Only)		E. PROFESSIONAL	SERVICE FEE (Current	Year Only)
		Maturity	Commission	Interest		Service	
Teeter Plan	Participant	<u>Date</u>	Amount	<u>Earn</u>	Type of Service	<u>Amount</u>	

NR

F. LOCAL OBLIGORS

Y

			Purchase or	Loan Amount		Current Year	Delin	quency	
Type	<u>Issuer</u>	Date of Loan	Loan Amount	Outstanding	CDIAC Nbr	Admin Fees	Rate	Reported	Tax Type
Purchase	Folsom		\$2,105,403.00		1998-0408	\$5,000.00			
		Total	\$2,105,403.00	\$0.00					

2012 MARKS ROOS FISCAL STATUS REPORT

<u>Date</u>	Amount(s)	Issuing Entity, County, Type of Debt, Purpose	Rating(s) Enhancmt	Type of <u>Sale</u>	Role Participant	Maturity Date/ <u>Type</u>	<u>Interest</u>
03-24-1998	\$2,105,403	Folsom Sacramento CDIAC Number: 1998-0408 Special assessment bond Multiple Capital Improvements, Public Works Hannaford Cross AD No 1990-1 Refunding	NR	Comp	(BC) Orrick Herrington (FA) The PFM Group (TR) First Trust of CA (UW) Folsom PFA	09-02-20 Comb	TIC: NIC:5.68

LOCAL OBLIGOR INFORMATION

A. FUND BA	LANCES					B. DELINQUENCY	C. TEETER PLAN
					Authority	-	
	Principal Amt	Minimum Bond	Capitalized	Bond Reserve	Reserve		
<u>Year</u>	Outstanding	Reserve	Interest	Fund	Fund (%)	Rate(%)	Teeter Plan Participant
11/12	\$1,370,000	\$0	\$0	\$0		0.5	Υ

Issuing Authority	CDIAC Nbr	Principal Amt
Folsom Public Financing Authority	1998-0409	\$2,860,000.00



2012 MARKS ROOS FISCAL STATUS REPORT

<u>Date</u>	Amount(s)	Issuing Entity, County, Type of Debt, Purpose	Rating(s) <u>Enhancmt</u>	Type of	f <u>Role Participant</u>	Maturity Date/ <u>Type</u>	<u>Interest</u>
03-18-1999	\$6,125,000	Folsom Public Financing Authority Sacramento CDIAC Number: 1999-0014 Revenue bond Multiple Capital Improvements, Public Works AD Nos 93-2, 94-3, 95-1 and 95-2	NR	Neg	(BC) Orrick Herrington (FA) The PFM Group (TR) Union Bank of CA (UW) Westhoff Cone	09-02-20 Comb	TIC: NIC:5.376

YEARLY FISCAL STATUS REPORT INFORMATION

A. FUND BALANCES

B. ISSUANCE FEE

YearOutstandingReserveInterestFundIssuance Cost11/12\$3,195,000\$482,208\$0\$482,208\$0

NR

C. TEETER PLAN D. INVESTMENT CONTRACT (Current Year Only) E. PROFESSIONAL SERVICE FEE (Current Year Only)

MaturityCommissionInterestServiceDateAmountEarnType of ServiceAmount

NR

v

F. LOCAL OBLIGORS

Teeter Plan Participant

			Purchase or	Loan Amount		Current Year	Delin	quency	
Type	<u>Issuer</u>	Date of Loan	Loan Amount	Outstanding	CDIAC Nbr	Admin Fees	Rate	Reported	Tax Type
Purchase	Folsom		\$1,305,000.00		1999-1481	\$4,600.00			
Purchase	Folsom		\$1,860,000.00		1999-1482	\$6,450.00			
Purchase	Folsom		\$1,905,000.00		1999-1483	\$11,450.00			
Purchase	Folsom		\$680,000.00		1999-1484	\$3,500.00			
		Total	\$5,750,000.00	\$0.00					

2012 MARKS ROOS FISCAL STATUS REPORT

<u>Date</u>	Amount(s)	Issuing Entity, County, Type of Debt, Purpose	Rating(s) <u>Enhancmt</u>	Type of	f <u>Role Participant</u>	Maturity Date/ <u>Type</u>	<u>Interest</u>
03-18-1999	\$1,305,000	Folsom Sacramento CDIAC Number: 1999-1481 Special assessment bond Multiple Capital Improvements, Public Works Cresleigh Natoma AD No 95-2 Refunding	NR	Neg	(BC) Orrick Herrington (FA) The PFM Group (TR) Union Bank of CA (UW) Folsom PFA	09-02-20 Serial	TIC: NIC:5.653

LOCAL OBLIGOR INFORMATION

A. FUND BALANCES						B. DELINQUENCY	C. TEETER PLAN	
					Authority			
	Principal Amt	Minimum Bond	Capitalized	Bond Reserve	Reserve			
Year	Outstanding	Reserve	Interest	Fund	Fund (%)	Rate(%)	Teeter Plan Participant	
11/12	\$735,000	\$0	\$0	\$0		0	Y	

Issuing Authority	CDIAC Nbr	Principal Amt
Folsom Public Financing Authority	1999-0014	\$6,125,000.00

2012 MARKS ROOS FISCAL STATUS REPORT

<u>Date</u>	Amount(s)	Issuing Entity, <u>County, Type of Debt, Purpose</u>	Rating(s) Enhancmt	Type of <u>Sale</u>	Role Participant	Maturity Date/ <u>Type</u>	Interest
03-18-1999	\$1,860,000	Folsom Sacramento CDIAC Number: 1999-1482 Special assessment bond Multiple Capital Improvements, Public Works Ridgeview AD No 95-1 Refunding	NR	Neg	(BC) Orrick Herrington (FA) The PFM Group (TR) Union Bank of CA (UW) Folsom PFA	09-02-20 Serial	TIC: NIC:5.833

LOCAL OBLIGOR INFORMATION

A. FUND BALANCES					Authority	B. DELINQUENCY	C. TEETER PLAN	
	Principal Amt	Minimum Bond	Capitalized	Bond Reserve	Reserve			
<u>Year</u>	Outstanding	Reserve	<u>Interest</u>	Fund	Fund (%)	Rate(%)	Teeter Plan Participant	
11/12	\$925,000	\$0	\$0	\$0		0.78	Y	

Issuing Authority	CDIAC Nbr	Principal Amt
Folsom Public Financing Authority	1999-0014	\$6,125,000.00

2012 MARKS ROOS FISCAL STATUS REPORT

<u>Date</u>	Amount(s)	Issuing Entity, County, Type of Debt, Purpose	Rating(s) <u>Enhancmt</u>	Type of Sale	f <u>Role Participant</u>	Maturity Date/ <u>Type</u>	<u>Interest</u>
03-18-1999	\$1,905,000	Folsom Sacramento CDIAC Number: 1999-1483 Special assessment bond Multiple Capital Improvements, Public Works Cobble Hills Ridge AD No 94-3 Refunding	NR	Neg	(BC) Orrick Herrington (FA) The PFM Group (TR) Union Bank of CA (UW) Folsom PFA	09-02-19 Serial	TIC: NIC:5.448

LOCAL OBLIGOR INFORMATION

A. FUND BA	LANCES				Authority	B. DELINQUENCY	C. TEETER PLAN
<u>Year</u>	Principal Amt Outstanding	Minimum Bond Reserve	Capitalized Interest	Bond Reserve Fund	Reserve Fund (%)	Rate(%)	Teeter Plan Participant
11/12	\$910,000	\$0	\$0	\$0		1.09	Y

Issuing Authority	CDIAC Nbr	Principal Amt
Folsom Public Financing Authority	1999-0014	\$6,125,000.00

2012 MARKS ROOS FISCAL STATUS REPORT

<u>Date</u>	Amount(s)	Issuing Entity, County, Type of Debt, Purpose	Rating(s) Enhancmt	Type of <u>Sale</u>	Role Participant	Maturity Date/ <u>Type</u>	<u>Interest</u>
03-18-1999	\$680,000	Folsom Sacramento CDIAC Number: 1999-1484 Special assessment bond Multiple Capital Improvements, Public Works Legends AD No 93-2 Refunding	NR	Neg	(BC) Orrick Herrington (FA) The PFM Group (TR) Union Bank of CA (UW) Folsom PFA	09-02-18 Serial	TIC: NIC:5.667

LOCAL OBLIGOR INFORMATION

A. FUND B	ALANCES					B. DELINQUENCY	C. TEETER PLAN
					Authority	•	
	Principal Amt	Minimum Bond	Capitalized	Bond Reserve	Reserve		
<u>Year</u>	Outstanding	Reserve	<u>Interest</u>	Fund	Fund (%)	<u>Rate(%)</u>	Teeter Plan Participant
11/12	\$305,000	\$0	\$0	\$0		1.43	Y

Issuing Authority	CDIAC Nbr	Principal Amt
Folsom Public Financing Authority	1999-0014	\$6,125,000.00

2012 MARKS ROOS FISCAL STATUS REPORT

<u>Date</u>	Amount(s)	Issuing Entity, County, Type of Debt, Purpose	Rating(s) <u>Enhancmt</u>	Type of <u>Sale</u>	Role Participant	Maturity Date/ <u>Type</u>	<u>Interest</u>
12-18-2003	\$7,430,000	Folsom Public Financing Authority Sacramento CDIAC Number: 2003-2216 Revenue bond Multiple Capital Improvements, Public Works AD No 1989-1	NR	Neg	(BC) Orrick Herrington (FA) The PFM Group (TR) Union Bank of CA (UW) Citigroup Global Markets	10-01-18 Serial	TIC: NIC:5.08

YEARLY FISCAL STATUS REPORT INFORMATION

A. FUND BALANCES	B. ISSUANCE FEE
------------------	-----------------

	Principal Amt	Minimum Bond	Capitalized	Bond Reserve					
<u>Year</u>	Outstanding	Reserve	<u>Interest</u>	<u>Fund</u>	<u>Issuance Cost</u>				
11/12	\$0	\$0	\$0	\$0	\$0				
C. TEETER PLAN		D. INVESTMENT	D. INVESTMENT CONTRACT (Current Year Only)			E. PROFESSIONAL SERVICE FEE (Current Year Only)			
		Maturity	Commission	Interest		Service			
Teeter Plan	<u>Participant</u>	Date	Amount	<u>Earn</u>	Type of Service	<u>Amount</u>			
Y			NR	NR					

F. LOCAL OBLIGORS

			Purchase or	Loan Amount		Current Year	Delir	quency	
Type	<u>Issuer</u>	Date of Loan	Loan Amount	Outstanding	CDIAC Nbr	Admin Fees	Rate	Reported	Tax Type
Purchase	Folsom		\$7,360,000.00		2003-2222	\$900.00			
		Total	\$7,360,000.00	\$0.00					

CALIFORNIA DEBT AND ADVISORY COMMISSION

2012 MARKS ROOS FISCAL STATUS REPORT

7.76

<u>Date</u>	Amount(s)	Issuing Entity, County, Type of Debt, P	'urpose			ting(s) hancmt	Type of Sale	Role Pa	rticipant	Maturity Date/ <u>Type</u>	<u>Interest</u>
12-18-2003	\$7,360,000	Folsom Sacramento CDIAC Number: 2003-2 Special assessment bond Multiple Capital Improve AD No 1989-1 Refunding			NR	t.	Neg	(BC) (FA) (TR) (UW)	Orrick Herrington The PFM Group Union Bank of CA Folsom PFA	09-02-18 Serial	TIC: NIC:5.08
LOCAL OBL	IGOR INFORMATI	ION									
A. FUND BA	ALANCES				Authority	B. DEI	LINQUENC	CY	C. TEETER PLAN		
<u>Year</u> 11/12	Principal Amt Outstanding \$4,460,000	Minimum Bond <u>Reserve</u> \$0	Capitalized <u>Interest</u> \$0	Bond Reserve Fund \$0	Reserve Fund (%)	<u>Rate(%</u>	<u>%)</u>		<u>Teeter Plan Participant</u> Y		

D. AUTHORITY	
D. AUTHORITI	

Issuing Authority	CDIAC Nbr	Principal Amt
Folsom Public Financing Authority	2012-0546	\$4.164.002.00

LOCAL OBLIGOR INFORMATION

LOCAL OBLIG	OR INFORMATION	N							
A. FUND BAL	ANCES				Authority	B. DELINQUENCY	C. TEETER PLAN Teeter Plan Participant Y		
<u>Year</u> 11/12	Principal Amt Outstanding \$4,460,000	Minimum Bond <u>Reserve</u> \$0	Capitalized <u>Interest</u> \$0	Bond Reserve Fund \$0	Reserve Fund (%)	<u>Rate(%)</u> 7.76			
D. AUTHORI	TY								
<u>Issuing Authority</u>				CDIAC Nbr	Principal	Principal Amt			
Folsom Public Financing Authority				2003-2216	\$7,430,00	\$7,430,000.00			

2012 MARKS ROOS FISCAL STATUS REPORT

MISCELLANEOUS

Issue 2003-2216 will be removed from issue 2003-2222 on the 11/12 MKR Calendar after it's been published.

2012 MARKS ROOS FISCAL STATUS REPORT

<u>Date</u>	Amount(s)	Issuing Entity, County, Type of Debt, Purpose	Rating(s) <u>Enhancmt</u>	Type of Sale	f <u>Role Participant</u>	Maturity Date/ <u>Type</u>	<u>Interest</u>
05-19-2004	\$14,685,000	Folsom Public Financing Authority Sacramento CDIAC Number: 2004-0678 Revenue bond Multiple Capital Improvements, Public Works Sr Series A	S:AAA Ins	Neg	(BC) Orrick Herrington (FA) The PFM Group (EN) Ambac (TR) Union Bank of CA (UW) Piper Jaffray & Co	09-01-21 Comb	TIC: NIC:4.927

YEARLY FISCAL STATUS REPORT INFORMATION

A. FUND BALANCES

B. ISSUANCE FEE

NR

YearOutstanding
11/12Reserve
\$10,030,000Reserve
\$0Interest
\$0Fund
\$0Issuance Cost
\$0

C. TEETER PLAN D. INVESTMENT CONTRACT (Current Year Only) E. PROFESSIONAL SERVICE FEE (Current Year Only)

MaturityCommissionInterestService<u>Date</u><u>Amount</u><u>Earn</u><u>Type of Service</u><u>Amount</u>

NR

V

F. LOCAL OBLIGORS

Teeter Plan Participant

			Purchase or	Loan Amount		Current Year	Delin	quency	
Type	<u>Issuer</u>	Date of Loan	Loan Amount	Outstanding	CDIAC Nbr	Admin Fees	Rate	Reported	Tax Type
Purchase	Folsom Public Financing Authority		\$7,800,000.00		2004-0876				
Purchase	Folsom CFD No 7		\$17,805,000.00		2004-1210	\$52,377.59			
Purchase	Folsom CFD No 8		\$4,680,000.00		2004-1211	\$3,091.80			
		Total	\$30,285,000.00	\$0.00					

2012 MARKS ROOS FISCAL STATUS REPORT

<u>Date</u>	Amount(s)	Issuing Entity, County, Type of Debt, Purpose	Rating(s) <u>Enhancmt</u>	Type of Sale	f <u>Role Participant</u>	Maturity Date/ <u>Type</u>	<u>Interest</u>
05-19-2004	\$7,800,000	Folsom Public Financing Authority Sacramento CDIAC Number: 2004-0876 Revenue bond Multiple Capital Improvements, Public Works Sub Series B	NR	Neg	(BC) Orrick Herrington (FA) The PFM Group (TR) Union Bank of CA (UW) Piper Jaffray & Co	09-01-21 Serial	TIC: NIC:4.927

YEARLY FISCAL STATUS REPORT INFORMATION

A. FUND BALANCES	B. ISSUANCE FEE

<u>Year</u> 11/12	Principal Amt Outstanding \$5,065,000	Minimum Bond <u>Reserve</u> \$0	Capitalized <u>Interest</u> \$0	Bond Reserve Fund \$0	<u>Issuance Cost</u> \$0	
C. TEETER PLAN		D. INVESTMENT	D. INVESTMENT CONTRACT (Current Year Only)			SERVICE FEE (Current Year Only)
		Maturity	Commission	Interest		Service
Teeter Plan F	<u>Participant</u>	<u>Date</u>	Amount	<u>Earn</u>	Type of Service	<u>Amount</u>
Y			NR	NR		

2012 MARKS ROOS FISCAL STATUS REPORT

<u>Date</u>	Amount(s)	Issuing Entity, County, Type of Debt, Purpose	Rating(s) <u>Enhancmt</u>	Type of Sale	f <u>Role Participant</u>	Maturity Date/ <u>Type</u>	<u>Interest</u>
05-19-2004	\$17,805,000	Folsom CFD No 7 Sacramento CDIAC Number: 2004-1210 Limited tax obligation bond Multiple Capital Improvements, Public Works Refunding	NR	Neg	(BC) Orrick Herrington (FA) The PFM Group (PU) Folsom PFA (TR) Union Bank of CA	09-01-21 Serial	TIC: NIC:4.749

LOCAL OBLIGOR INFORMATION

A. FUND BALANCES		B. DELINQUENCY	C. TEETER PLAN
	Authority		

	Principal Amt	Minimum Bond	Capitalized	Bond Reserve	Reserve		
<u>Year</u>	Outstanding	Reserve	Interest	Fund	Fund (%)	Rate(%)	Teeter Plan Participant
11/12	\$11,855,000	\$2,765,851	\$0	\$2,905,537		0.95	Y

Issuing Authority	CDIAC Nbr	Principal Amt
Folsom Public Financing Authority	2004-0678	\$14,685,000.00

2012 MARKS ROOS FISCAL STATUS REPORT

<u>Date</u>	Amount(s)	Issuing Entity, County, Type of Debt, Purpose	Rating(s) <u>Enhancmt</u>	Type o <u>Sale</u>	of <u>Role Participant</u>	Maturity Date/ <u>Type</u>	Interest
05-19-2004	\$4,680,000	Folsom CFD No 8 Sacramento CDIAC Number: 2004-1211 Limited tax obligation bond Multiple Capital Improvements, Public Works	NR	Neg	(BC) Orrick Herrington (FA) The PFM Group (PU) Folsom PFA (TR) Union Bank of CA	09-01-21 Serial	TIC: NIC:4.749

LOCAL OBLIGOR INFORMATION

Refunding

A. FUND BALANCES		B. DELINQUENCY	C. TEETER PLAN
	Authority	-	

	Principal Amt	Minimum Bond	Capitalized	Bond Reserve	Reserve		
<u>Year</u>	Outstanding	Reserve	<u>Interest</u>	Fund	Fund (%)	Rate(%)	Teeter Plan Participant
11/12	\$3,240,000	\$424,285	\$0	\$424,285		1.35	Y

<u>Issuing Authority</u>	CDIAC Nbr	Principal Amt
Folsom Public Financing Authority	2004-0678	\$14,685,000.00

2012 MARKS ROOS FISCAL STATUS REPORT

E. PROFESSIONAL SERVICE FEE (Current Year Only)

<u>Date</u>	Amount(s)	Issuing Entity, County, Type of Debt, Purpose	Rating(s) <u>Enhancmt</u>	Type of Sale	Role Participant	Maturity Date/ <u>Type</u>	<u>Interest</u>
06-26-2007	\$70,425,000	Folsom Public Financing Authority Sacramento CDIAC Number: 2007-0603 Revenue bond Multiple Capital Improvements, Public Works Series A & Sub Series B, CFD Nos 9, 10, 11 & 14	S:AAA Ins	Neg	(BC) Orrick Herrington (FA) The PFM Group (EN) Ambac (TR) Union Bank of CA (UW) Piper Jaffray & Co	09-01-32 Comb	TIC: NIC:4.784

YEARLY FISCAL STATUS REPORT INFORMATION

A. FUND BALANCES

B. ISSUANCE FEE

Year
11/12Principal Amt
Outstanding
\$65,185,000Minimum Bond
ReserveCapitalized
InterestBond Reserve
Fund
\$0Issuance Cost
\$0\$0\$0\$0\$0

D. INVESTMENT CONTRACT (Current Year Only)

Maturity Commission Interest Service

F. LOCAL OBLIGORS

C. TEETER PLAN

			Purchase or	Loan Amount		Current Year Delinquency		quency	
Type	<u>Issuer</u>	Date of Loan	Loan Amount	Outstanding	CDIAC Nbr	Admin Fees	Rate	Reported	Tax Type
Purchase	Folsom CFD No 9		\$1,710,000.00		2007-0604	\$15,483.08			
Purchase	Folsom CFD No 10		\$42,165,000.00		2007-0605	\$101,116.17			
Purchase	Folsom CFD No 11		\$8,900,000.00		2007-0606	\$85,292.01			
Purchase	Folsom CFD No 14		\$17,650,000.00		2007-0607	\$51,846.00			
		Total	\$70,425,000.00	\$0.00					

2012 MARKS ROOS FISCAL STATUS REPORT

<u>Date</u>	Amount(s)	Issuing Entity, County, Type of Debt, Purpose	Rating(s) Enhancmt	Type of Sale	Role Participant	Maturity Date/ <u>Type</u>	<u>Interest</u>
06-26-2007	\$1,710,000	Folsom CFD No 9 Sacramento CDIAC Number: 2007-0604 Limited tax obligation bond Multiple Capital Improvements, Public Works Willow Creek Estates South Refunding	NR	Neg	(BC) Orrick Herrington (FA) The PFM Group (PU) Folsom PFA (TR) Union Bank of CA	09-01-17 Serial	TIC: NIC:4.681

LOCAL OBLIGOR INFORMATION

A. FUND BALANCES					Authority	B. DELINQUENCY	C. TEETER PLAN
T 7	Principal Amt	Minimum Bond	Capitalized	Bond Reserve	Reserve	D ((0()	
<u>Year</u>	<u>Outstanding</u>	<u>Reserve</u>	<u>Interest</u>	<u>Fund</u>	Fund (%)	Rate(%)	Teeter Plan Participant
11/12	\$1,110,000	\$171,000	\$0	\$171,000		0.58	Y

Issuing Authority	CDIAC Nbr	Principal Amt
Folsom Public Financing Authority	2007-0603	\$70,425,000.00

2012 MARKS ROOS FISCAL STATUS REPORT

<u>Date</u>	Amount(s)	Issuing Entity, County, Type of Debt, Purpose	Rating(s) <u>Enhancmt</u>	Type of	f <u>Role Participant</u>	Maturity Date/ <u>Type</u>	<u>Interest</u>
06-26-200	\$42,165,000	Folsom CFD No 10 Sacramento CDIAC Number: 2007-0605 Limited tax obligation bond Multiple Capital Improvements, Public Works Refunding	NR	Neg	(BC) Orrick Herrington (FA) The PFM Group (PU) Folsom PFA (TR) Union Bank of CA	09-01-28 Serial	TIC: NIC:4.891

LOCAL OBLIGOR INFORMATION

A. FUND BALANCES		B. DELINQUENCY	C. TEETER PLAN
	Authority	•	

	Principal Amt	Minimum Bond	Capitalized	Bond Reserve	Reserve		
<u>Year</u>	Outstanding	Reserve	Interest	Fund	Fund (%)	Rate(%)	Teeter Plan Participant
11/12	\$39,425,000	\$5,951,528	\$0	\$6,038,685		0.046	Y

Issuing Authority	CDIAC Nbr	Principal Amt
Folsom Public Financing Authority	2007-0603	\$70,425,000.00

2012 MARKS ROOS FISCAL STATUS REPORT

<u>Date</u>	Amount(s)	Issuing Entity, <u>County, Type of Debt, Purpose</u>	Rating(s) <u>Enhancmt</u>	Type of <u>Sale</u>	f <u>Role Participant</u>	Maturity Date/ <u>Type</u>	<u>Interest</u>
06-26-2007	\$8,900,000	Folsom CFD No 11 Sacramento CDIAC Number: 2007-0606 Limited tax obligation bond Multiple Capital Improvements, Public Works Willow Springs Refunding	NR	Neg	(BC) Orrick Herrington (FA) The PFM Group (PU) Folsom PFA (TR) Union Bank of CA	09-01-23 Serial	TIC: NIC:4.32

LOCAL OBLIGOR INFORMATION

A. FUND BALANCES					A41 : 4	B. DELINQUENCY	C. TEETER PLAN
	Principal Amt	Minimum Bond	Capitalized	Bond Reserve	Authority Reserve		
<u>Year</u>	Outstanding	Reserve	Interest	Fund	Fund (%)	Rate(%)	Teeter Plan Participant
11/12	\$7,215,000	\$857,691	\$0	\$857,691		0.37	Y

Issuing Authority	CDIAC Nbr	Principal Amt
Folsom Public Financing Authority	2007-0603	\$70,425,000.00

2012 MARKS ROOS FISCAL STATUS REPORT

<u>Date</u>	Amount(s)	Issuing Entity, County, Type of Debt, Purpose	Rating(s) <u>Enhancmt</u>	Type of <u>Sale</u>	Role Participant	Maturity Date/ <u>Type</u>	<u>Interest</u>
06-26-2007	\$17,650,000	Folsom CFD No 14 Sacramento CDIAC Number: 2007-0607 Limited tax obligation bond Multiple Capital Improvements, Public Works Parkway Phase II Refunding	NR	Neg	(BC) Orrick Herrington (FA) The PFM Group (PU) Folsom PFA (TR) Union Bank of CA	09-01-32 Serial	TIC: NIC:4.695

LOCAL OBLIGOR INFORMATION

A. FUND BA	LANCES				Authority	B. DELINQUENCY	C. TEETER PLAN
<u>Year</u> 11/12	Principal Amt Outstanding \$17,435,000	Minimum Bond Reserve \$1,390,840	Capitalized <u>Interest</u> \$0	Bond Reserve <u>Fund</u> \$1,388,040	Reserve Fund (%)	<u>Rate(%)</u> 0.34	<u>Teeter Plan Participant</u> Y

Issuing Authority	CDIAC Nbr	Principal Amt
Folsom Public Financing Authority	2007-0603	\$70,425,000.00

2012 MARKS ROOS FISCAL STATUS REPORT

<u>Date</u>	Amount(s)	Issuing Entity, County, Type of Debt, Purpose	Rating(s) <u>Enhancmt</u>	Type o <u>Sale</u>	f Role Participant	Maturity Date/ <u>Type</u>	Interest
07-23-2008	\$11,955,000	Folsom Public Financing Authority Sacramento CDIAC Number: 2008-0849 Revenue bond Multiple Capital Improvements, Public Works Prairie Oaks ReAD No 2008-01	S:A	Neg	(BC) Orrick Herrington (FA) The PFM Group (TR) Union Bank of CA (UW) Piper Jaffray & Co	09-02-19 Comb	TIC: NIC:4.562

YEARLY FISCAL STATUS REPORT INFORMATION

A. FUND BALANCES	B. ISSUANCE FEE

	Principal Amt	Minimum Bond	Capitalized	Bond Reserve			
Year	Outstanding	Reserve	<u>Interest</u>	<u>Fund</u>	Issuance Cost		
11/12	\$9,540,000	\$1,195,500	\$0	\$1,195,242	\$0		
C. TEETER PLAN		D. INVESTMENT CONTRACT (Current Year Only)			E. PROFESSIONAL SERVICE FEE (Current Year Only)		
		Maturity	Commission	Interest		Service	
Teeter Plan P	<u>articipant</u>	<u>Date</u>	Amount	Earn	Type of Service	<u>Amount</u>	
Y			NR	NR			

F. LOCAL OBLIGORS

			Purchase or	Loan Amount		Current Year	Delir	quency	
Type	<u>Issuer</u>	Date of Loan	Loan Amount	Outstanding	CDIAC Nbr	Admin Fees	Rate	Reported	Tax Type
Purchase	Folsom		\$11,770,000.00		2008-0848	\$52,800.00			
		Total	\$11,770,000,00	\$0.00					

2012 MARKS ROOS FISCAL STATUS REPORT

<u>Date</u>	Amount(s)	Issuing Entity, County, Type of Debt, Purpose	Rating(s) Enhancmt	Type of <u>Sale</u>	f <u>Role Participant</u>	Maturity Date/ <u>Type</u>	Interest
07-23-2008	\$11,770,000	Folsom Sacramento CDIAC Number: 2008-0848 Special assessment bond Multiple Capital Improvements, Public Works Prairie Oaks ReAD No 2008-01 Refunding	NR	Neg	(BC) Orrick Herrington (FA) The PFM Group (TR) Folsom (UW) Folsom PFA	09-02-19 Serial	TIC: NIC:5.224

LOCAL OBLIGOR INFORMATION

A. FUND BA	LANCES				Authority	B. DELINQUENCY	C. TEETER PLAN
	Principal Amt	Minimum Bond	Capitalized	Bond Reserve	Reserve		
<u>Year</u>	Outstanding	Reserve	Interest	Fund	Fund (%)	Rate(%)	Teeter Plan Participant
11/12	\$9,729,306	\$0	\$0	\$0		0.73	Y

Issuing Authority	CDIAC Nbr	Principal Amt
Folsom Public Financing Authority	2008-0849	\$11,955,000.00

2012 MARKS ROOS FISCAL STATUS REPORT

<u>Date</u>	Amount(s)	Issuing Entity, County, Type of Debt, Purpose	Rating(s) Enhancmt	Type o <u>Sale</u>	of Role Participant	Maturity Date/ <u>Type</u>	<u>Interest</u>
Date	Amount(s)	County, Type of Debt, I til pose	Emuneme	Suic	Note 1 at tierpaint	1,00	III CI CSC
06-22-2010	\$23,180,000	Folsom Public Financing Authority Sacramento CDIAC Number: 2010-0946 Revenue bond Multiple Capital Improvements, Public Works CFD No 10 Series A & Sub B	S:A-	Neg	(BC) Orrick Herrington (FA) Northcross Hill Ach (TR) Union Bank NA (UW) Piper Jaffray & Co	09-01-24 Comb	TIC: NIC: Variable

YEARLY FISCAL STATUS REPORT INFORMATION

A. FUND BALANCES	B. ISSUANCE FEE
------------------	-----------------

	Principal Amt	Minimum Bond	Capitalized	Bond Reserve		
<u>Year</u>	Outstanding	Reserve	<u>Interest</u>	<u>Fund</u>	Issuance Cost	
11/12	\$20,580,000	\$0	\$0	\$0	\$0	
C. TEETER PLAN		D. INVESTMENT	CONTRACT (Current	Year Only)	E. PROFESSIONAL	SERVICE FEE (Current Year Only)
		Maturity	Commission	Interest		Service
Teeter Plan	<u>Participant</u>	Date	Amount	<u>Earn</u>	Type of Service	<u>Amount</u>
Y			NR	NR		

			Purcnase or	Loan Amount		Current rear	Denn	quency	
Type	<u>Issuer</u>	Date of Loan	Loan Amount	Outstanding	CDIAC Nbr	Admin Fees	Rate	Reported	Tax Type
Purchase	Folsom CFD No 10		\$23,180,000.00		2010-0947	\$101,116.17			
		Total	\$23,180,000.00	\$0.00					

2012 MARKS ROOS FISCAL STATUS REPORT

<u>Date</u>	Amount(s)	Issuing Entity, County, Type of Debt, Purpose	Rating(s) <u>Enhancmt</u>	Type of Sale	f <u>Role Participant</u>	Maturity Date/ <u>Type</u>	Interest
06-22-2010	\$23,180,000	Folsom CFD No 10 Sacramento CDIAC Number: 2010-0947 Limited tax obligation bond Multiple Capital Improvements, Public Works	S:A-	Neg	(BC) Orrick Herrington (FA) Northcross Hill Ach (PU) Folsom PFA (TR) Union Bank NA	09-01-24 Comb	TIC: NIC: Variable

LOCAL OBLIGOR INFORMATION

Refunding

A. FUND BALANCES					Authority	B. DELINQUENCY	C. TEETER PLAN
<u>Year</u> 11/12	Principal Amt Outstanding \$20,580,000	Minimum Bond Reserve \$5,951,528	Capitalized <u>Interest</u> \$0	Bond Reserve Fund \$6,038,685	Reserve Fund (%)	Rate(%) 0.46	<u>Teeter Plan Participant</u> Y

D. AUTHORITY

<u>Issuing Authority</u>	<u>CDIAC Nbr</u>	Principal Amt
Folsom Public Financing Authority	2010-0946	\$23,180,000.00

2012 MARKS ROOS FISCAL STATUS REPORT

<u>Date</u>	Amount(s)	Issuing Entity, County, Type of Debt, Purpose	Rating(s) Enhancmt	Type of <u>Sale</u>	f <u>Role Participant</u>	Maturity Date/ <u>Type</u>	<u>Interest</u>
07-27-2011	\$10,855,000	Folsom Public Financing Authority Sacramento CDIAC Number: 2011-0519 Revenue bond Multiple Capital Improvements, Public Works Series A & B Refunding	S:AA+/A-	Neg	(BC) Orrick Herrington (FA) Northcross Hill Ach (EN) Assured Guaranty Corp (TR) Union Bank NA (UW) Piper Jaffray & Co	09-01-24 Serial	TIC: NIC:4.396

YEARLY FISCAL STATUS REPORT INFORMATION

A. FUND BALANCES B.	B. ISSUANCE FEE
---------------------	-----------------

	Principal Amt	Minimum Bond	Capitalized	Bond Reserve				
<u>Year</u>	Outstanding	Reserve	<u>Interest</u>	<u>Fund</u>	Issuance Cost			
11/12	\$10,855,000	\$0	\$0	\$0	\$0			
C. TEETER PLAN		D. INVESTMENT (CONTRACT (Current Year	r Only)	E. PROFESSIONAL S	IONAL SERVICE FEE (Current Year Only)		
		Maturity	Commission	Interest		Service		
Teeter Plan P	articipant	<u>Date</u>	<u>Amount</u>	<u>Earn</u>	Type of Service	<u>Amount</u>		
Y			NR	NR				

			Purchase or	Loan Amount		Current Year	Delir	quency	
Type	<u>Issuer</u>	Date of Loan	Loan Amount	Outstanding	CDIAC Nbr	Admin Fees	Rate	Reported	Tax Type
Purchase	Folsom CFD No 7		\$10,855,000.00		2011-1024	\$52,377.59			
		Total	\$10,855,000.00	\$0.00					

2012 MARKS ROOS FISCAL STATUS REPORT

<u>Date</u>	Amount(s)	Issuing Entity, County, Type of Debt, Purpose	Rating(s) Enhancmt	Type of <u>Sale</u>	Role Participant	Maturity Date/ <u>Type</u>	<u>Interest</u>
07-27-2011	\$10,855,000	Folsom CFD No 7 Sacramento CDIAC Number: 2011-1024 Limited tax obligation bond Multiple Capital Improvements, Public Works	S:AA+/A-	Neg	(BC) Orrick Herrington (FA) Northcross Hill Ach (EN) Assured Guaranty Corp (PU) Folsom PFA (TR) Union Bank NA	09-01-24 Serial	TIC: NIC:5.48

Refunding

LOCAL OBLIGOR INFORMATION

A. FUND B	ALANCES				Authority	B. DELINQUENCY	C. TEETER PLAN
<u>Year</u> 11/12	Principal Amt Outstanding \$10,855,000	Minimum Bond Reserve \$2,765,851	Capitalized <u>Interest</u> \$0	Bond Reserve <u>Fund</u> \$2,905,537	Reserve Fund (%)	Rate(%) 0.95	<u>Teeter Plan Participant</u> Y
D. AUTHO	RITY						
Issuing Autl	<u>hority</u>			CDIAC Nbr	Principa	al Amt	
Folsom Public	Financing Authority			2011-0519	\$10,855	,000.00	

2012 MARKS ROOS FISCAL STATUS REPORT

<u>Date</u>	Amount(s)	Issuing Entity, County, Type of Debt, Purpose	Rating(s) <u>Enhancmt</u>	Type of	f <u>Role Participant</u>	Maturity Date/ <u>Type</u>	<u>Interest</u>
04-12-2012	\$4,164,002	Folsom Public Financing Authority Sacramento CDIAC Number: 2012-0546 Revenue bond Multiple Capital Improvements, Public Works AD No 1989-1 Refunding	NR	Neg	(BC) Orrick Herrington (FA) NHA Advisors (PU) Umpqua Bank (TR) Union Bank NA	10-01-18 Serial	TIC: NIC:3.4

YEARLY FISCAL STATUS REPORT INFORMATION

A. FUND BALANCES	B. ISSUANCE FEE
------------------	-----------------

	Principal Amt	Minimum Bond	Capitalized	Bond Reserve		
<u>Year</u>	Outstanding	Reserve	<u>Interest</u>	<u>Fund</u>	Issuance Cost	
<u>Year</u> 11/12	\$4,164,002	\$416,400	\$0	\$416,402	\$0	
C. TEETER	PLAN	D. INVESTMENT	CONTRACT (Current Y	Year Only)	E. PROFESSIONAL	SERVICE FEE (Current Year Only)
		Maturity	Commission	Interest		Service
Teeter Plan	<u>Participant</u>	Date	Amount	<u>Earn</u>	Type of Service	<u>Amount</u>
Y			NR	NR		

			Purchase or	Loan Amount		Current Year	Delinquency		
Type	<u>Issuer</u>	Date of Loan	Loan Amount	Outstanding	CDIAC Nbr	Admin Fees	Rate	Reported	Tax Type
Purchase	Folsom		\$7,360,000.00		2003-2222	\$900.00			
		Total	\$7,360,000,00	\$0.00					

2012 MARKS ROOS FISCAL STATUS REPORT

<u>Date</u>	Amount(s)	Issuing Entity, County, Type of Debt, Purpose	Rating(s) <u>Enhanemt</u>	Type of Sale		articipant	Maturity Date/ <u>Type</u>	Interest
12-18-2003	\$7,360,000	Folsom Sacramento CDIAC Number: 2003-2222 Special assessment bond Multiple Capital Improvements, Public Works AD No 1989-1 Refunding	NR	Neg	(BC) (FA) (TR) (UW)	Orrick Herrington The PFM Group Union Bank of CA Folsom PFA	09-02-18 Serial	TIC: NIC:5.08
LOCAL OBLI	GOR INFORMAT	ION						
A. FUND BA	LANCES		B. DE	LINQUEN	CY	C. TEETER PLAN		

LOCAL OBI	LIGOR INFORMATION	ı							
A. FUND B	ALANCES				Authority	B. DELINQUENCY	C. TEETER PLAN		
<u>Year</u> 11/12	Principal Amt Outstanding \$4,460,000	Minimum Bond Reserve \$0	Capitalized Interest \$0	Bond Reserve Fund \$0	Reserve Fund (%)	<u>Rate(%)</u> 7.76	<u>Teeter Plan Participant</u> Y		
D. AUTHO	RITY								
Issuing Authority			CDIAC Nbr	CDIAC Nbr Principal Amt					
Folsom Public Financing Authority			2012-0546	\$4,164,0	02.00				
LOCAL OBI	LIGOR INFORMATION	I							
A. FUND B	ALANCES				Authority	B. DELINQUENCY	C. TEETER PLAN		
<u>Year</u> 11/12	Principal Amt Outstanding \$4,460,000	Minimum Bond Reserve \$0	Capitalized <u>Interest</u> \$0	Bond Reserve Fund \$0	Reserve Fund (%)	Rate(%) 7.76	<u>Teeter Plan Participant</u> Y		
D. AUTHO	RITY								
<u>Issuing Authority</u>			CDIAC Nbr	Principal Amt					
Folsom Public	Financing Authority			2003-2216	\$7,430,000.00				

2012 MARKS ROOS FISCAL STATUS REPORT

MISCELLANEOUS

Issue 2003-2216 will be removed from issue 2003-2222 on the 11/12 MKR Calendar after it's been published.

2012 MARKS ROOS FISCAL STATUS REPORT

<u>Date</u>	Amount(s)	Issuing Entity, County, Type of Debt, Purpose	Rating(s) Enhancmt	Type of <u>Sale</u>	Role Participant	Maturity Date/ <u>Type</u>	<u>Interest</u>
07-12-2012	\$15,034,361	Folsom Public Financing Authority Sacramento CDIAC Number: 2012-0989 Revenue bond Multiple Capital Improvements, Public Works	NR	Neg	(BC) Orrick Herrington (FA) NHA Advisors (PU) Western Alliance Bancorp (TR) Union Bank NA	09-01-21 Term	TIC: NIC:2.65

YEARLY FISCAL STATUS REPORT INFORMATION

A. FUND BALANCES	B. ISSUANCE FEE
------------------	-----------------

	Principal Amt	Minimum Bond	Capitalized	Bond Reserve					
<u>Year</u>	Outstanding	Reserve	<u>Interest</u>	<u>Fund</u>	Issuance Cost				
11/12	\$15,034,361	\$0	\$0	\$0	\$0				
C. TEETER F	PLAN	D. INVESTMENT (D. INVESTMENT CONTRACT (Current Year Only)			E. PROFESSIONAL SERVICE FEE (Current Year Only)			
		Maturity	Commission	Interest		Service			
Teeter Plan Pa	articipant	<u>Date</u>	Amount	<u>Earn</u>	Type of Service	<u>Amount</u>			

NR

F. LOCAL OBLIGORS

Y

			Purchase or	Loan Amount		Current Year	Delinquency		
Type	<u>Issuer</u>	Date of Loan	Loan Amount	Outstanding	CDIAC Nbr	Admin Fees	Rate	Reported	Tax Type
Purcha	se Folsom CFD No 7		\$11,807,377.00		2012-0990	\$52,377.59			
Purcha	se Folsom CFD No 8		\$3,226,984.00		2012-1361	\$32,091.80			
		Total	\$15,034,361.00	\$0.00					

2012 MARKS ROOS FISCAL STATUS REPORT

<u>Date</u>	Amount(s)	Issuing Entity, <u>County, Type of Debt, Purpose</u>	Rating(s) Enhanemt	Type of Sale	f <u>Role Participant</u>	Maturity Date/ <u>Type</u>	<u>Interest</u>
07-12-2012	\$11,807,377	Folsom CFD No 7 Sacramento CDIAC Number: 2012-0990 Limited tax obligation bond Multiple Capital Improvements, Public Works Refunding	NR	Neg	(BC) Orrick Herrington (FA) NHA Advisors (PU) Folsom PFA (TR) Union Bank NA	09-01-21 Term	TIC: NIC: 2.65

LOCAL OBLIGOR INFORMATION

A. FUND BALANCES		B. DELINQUENCY	C. TEETER PLAN
	Authority	•	

	Principal Amt	Minimum Bond	Capitalized	Bond Reserve	Reserve		
Year	Outstanding	Reserve	<u>Interest</u>	Fund	Fund (%)	Rate(%)	Teeter Plan Participant
11/12	\$11,807,377	\$2,765,851	\$0	\$2,905,537		0.95	Y

D. AUTHORITY

Issuing Authority	CDIAC Nbr	Principal Amt
Folsom Public Financing Authority	2012-0989	\$15,034,361.00

2012 MARKS ROOS FISCAL STATUS REPORT

<u>Date</u>	Amount(s)	Issuing Entity, County, Type of Debt, Purpose	Rating(s) <u>Enhancmt</u>	Type of	f <u>Role Participant</u>	Maturity Date/ <u>Type</u>	Interest
07-12-2012	\$3,226,984	Folsom CFD No 8 Sacramento CDIAC Number: 2012-1361 Limited tax obligation bond Multiple Capital Improvements, Public Works	NR	Neg	(BC) Orrick Herrington (FA) NHA Advisors (PU) Folsom PFA (TR) Union Bank NA	09-01-21 Term	TIC: NIC:2.65
		Refunding					

LOCAL OBLIGOR INFORMATION

A. FUND BALANCES		B. DELINQUENCY	C. TEETER PLAN
	Authority	•	

	Principal Amt	Minimum Bond	Capitalized	Bond Reserve	Reserve		
<u>Year</u>	Outstanding	Reserve	<u>Interest</u>	Fund	Fund (%)	Rate(%)	Teeter Plan Participant
11/12	\$3,226,984	\$424,285	\$0	\$424,285		1.35	N

D. AUTHORITY

<u>Issuing Authority</u>	CDIAC Nbr	Principal Amt
Folsom Public Financing Authority	2012-0989	\$15,034,361.00

2012 MARKS ROOS FISCAL STATUS REPORT

Administration

\$15,500

<u>Date</u>	Amount(s)	Issuing Entity, County, Type of Debt, Purpose	Rating(s) Enhancmt	Type of <u>Sale</u>	Role Participant	Maturity Date/ <u>Type</u>	Interest
12-17-1998	\$7,905,000	Sacramento City Financing Authority Sacramento CDIAC Number: 1999-0001 Revenue bond Flood Control, Storm Drainage North Natomas CFD No 2	NR	Neg	(BC) Orrick Herrington (TR) US Bank Corp Trust (UW) Stone & Youngberg	09-01-23 Comb	TIC: NIC:6.229

YEARLY FISCAL STATUS REPORT INFORMATION

A. FUND BALANCES	B. ISSUANCE FEE
------------------	-----------------

	Principal Amt	Minimum Bond	Capitalized	Bond Reserve			
<u>Year</u>	Outstanding	Reserve	Interest	<u>Fund</u>	Issuance Cost		
11/12	\$5,050,000	\$648,125	\$0	\$648,125	\$0		
C. TEETER PLAN		D. INVESTMENT	CONTRACT (Current	Year Only)	E. PROFESSIONAL	SERVICE FEE (Current Year C	nly)
		Maturity	Commission	Interest		Service	
Teeter Plan Participant		<u>Date</u>	Amount	<u>Earn</u>	Type of Service	<u>Amount</u>	
Y			NR	NR	Trustee	\$2,000	

			Purchase or	Loan Amount		Current Year	Delin	quency	
Type	<u>Issuer</u>	Date of Loan	Loan Amount	Outstanding	CDIAC Nbr	Admin Fees	Rate	Reported	Tax Type
Purchase	Sacramento North Natomas CFD No 2		\$2,910,000.00		1999-0002	\$8,750.00			
Purchase	Sacramento North Natomas CFD No 2		\$4,995,000.00		1999-0003	\$8,750.00			
		Total	\$7,905,000.00	\$0.00					

2012 MARKS ROOS FISCAL STATUS REPORT

<u>Date</u>	Amount(s)	Issuing Entity, <u>County, Type of Debt, Purpose</u>	Rating(s) Enhancmt	Type of <u>Sale</u>	Role Participant	Maturity Date/ <u>Type</u>	<u>Interest</u>
12-17-1998	\$2,910,000	Sacramento North Natomas CFD No 2 Sacramento CDIAC Number: 1999-0002 Limited tax obligation bond Flood Control, Storm Drainage	NR	Neg	(BC) Orrick Herrington (PU) Sacramento City FA (TR) US Bank Corp Trust	09-01-23 Serial	TIC: NIC:6.229

LOCAL OBLIGOR INFORMATION

A. FUND BALANCES		B. DELINQUENCY	C. TEETER PLAN
	Authority		

	Principal Amt	Minimum Bond	Capitalized	Bond Reserve	Reserve		
<u>Year</u>	Outstanding	Reserve	Interest	Fund	Fund (%)	Rate(%)	Teeter Plan Participant
11/12	\$2,120,000	\$270,938	\$0	\$270,938	42	0.02	Y

D. AUTHORITY

Issuing AuthorityCDIAC NbrPrincipal AmtSacramento City Financing Authority1999-0001\$7,905,000.00

2012 MARKS ROOS FISCAL STATUS REPORT

<u>Date</u>	Amount(s)	Issuing Entity, <u>County, Type of Debt, Purpose</u>	Rating(s) Enhancmt	Type of <u>Sale</u>	Role Participant	Maturity Date/ <u>Type</u>	<u>Interest</u>
12-17-1998	\$4,995,000	Sacramento North Natomas CFD No 2 Sacramento CDIAC Number: 1999-0003 Limited tax obligation bond Flood Control, Storm Drainage Series A	NR	Neg	(BC) Orrick Herrington (PU) Sacramento City FA (TR) US Bank Corp Trust	09-01-23 Serial	TIC: NIC:6.229

LOCAL OBLIGOR INFORMATION

A. FUND BALANCES	A41 - 4	B. DELINQUENCY	C. TEETER PLAN
	Authority		

	Principal Amt	Minimum Bond	Capitalized	Bond Reserve	Reserve		
<u>Year</u>	Outstanding	Reserve	<u>Interest</u>	Fund	Fund (%)	Rate(%)	Teeter Plan Participant
11/12	\$2,930,000	\$377,188	\$0	\$377,188	58	0.02	Y

D. AUTHORITY

Issuing AuthorityCDIAC NbrPrincipal AmtSacramento City Financing Authority1999-0001\$7,905,000.00



2012 MARKS ROOS FISCAL STATUS REPORT

<u>Date</u>	Amount(s)	Issuing Entity, County, Type of Debt, Purpose	Rating(s) <u>Enhancmt</u>	Type of	f <u>Role Participant</u>	Maturity Date/ <u>Type</u>	<u>Interest</u>
12-01-1999	\$71,180,000	Sacramento City Financing Authority Sacramento CDIAC Number: 1999-1874 Revenue bond Multiple Capital Improvements, Public Works Del Paso Heights & Oak Park	S:AAA M:Aaa Ins	Neg	(BC) Orrick Herrington (EN) Ambac (TR) BNY Mellon Capital (UW) Stone & Youngberg	12-01-29 Comb	TIC: NIC:5.772

YEARLY FISCAL STATUS REPORT INFORMATION

A. FUND BALANCES

B. ISSUANCE FEE

 Year
 Outstanding
 Reserve
 Interest
 Fund
 Issuance Cost

 11/12
 \$2,135,000
 \$5,452,520
 \$0
 \$269,662
 \$0

C. TEETER PLAN D. INVESTMENT CONTRACT (Current Year Only) E. PROFESSIONAL SERVICE FEE (Current Year Only)

F. LOCAL OBLIGORS

			Purchase or	Loan Amount		Current Year	Delin	quency	
Type	<u>Issuer</u>	Date of Loan	Loan Amount	Outstanding	CDIAC Nbr	Admin Fees	Rate	Reported	Tax Type
Loan	Sacramento Redevelopment Agency	12-01-1999	\$10,060,000.00	\$0.00		\$0.00	0		Tax Increment Revenue
Loan	Sacramento Redevelopment Agency	12-01-1999	\$17,855,000.00	\$2,135,000.00		\$0.00	0		Tax Increment Revenue
		Total	\$27,915,000.00	\$2,135,000.00					

MISCELLANEOUS

Del Paso Heights fully refunded & Oak Park was partially refuned.



2012 MARKS ROOS FISCAL STATUS REPORT

<u>Date</u>	Amount(s)	Issuing Entity, County, Type of Debt, Purpose	Rating(s) <u>Enhancmt</u>	Type o	f <u>Role Participant</u>	Maturity Date/ <u>Type</u>	<u>Interest</u>
11-17-2005	\$92,372,236	Sacramento City Financing Authority Sacramento CDIAC Number: 2005-1836 Tax allocation bond	S:AAA M:Aaa	Neg	(BC) Orrick Herrington (EN) FGIC (TR) US Bank NA (UW) Stone & Youngberg	12-01-34 Comb	TIC: 5.282 NIC:
		Redevelopment, Multiple Purposes Merged Downtown & Oak Park Series A	Ins				

YEARLY FISCAL STATUS REPORT INFORMATION

A. FUND BALANCES

B. ISSUANCE FEE

<u>Year</u>	Principal Amt Outstanding	Minimum Bond <u>Reserve</u>	Capitalized <u>Interest</u>	Bond Reserve <u>Fund</u>	Issuance Cost
11/12	\$92,372,236	\$14,777,899	\$0	\$14,777,899	\$0

C. TEETER PLAN

D. INVESTMENT CONTRACT (Current Year Only)

E. PROFESSIONAL SERVICE FEE (Current Year Only)

MaturityCommissionInterestServiceTeeter Plan ParticipantDateAmountEarnType of ServiceAmountYNRNRTrustee\$2,000

			Purchase or	Loan Amount		Current Year	Delin	quency	
Type	<u>Issuer</u>	Date of Loan	Loan Amount	Outstanding	CDIAC Nbr	Admin Fees	Rate	Reported	Tax Type
Loan	Sacramento Redevelopment Agency	11-01-2005	\$83,528,492.55	\$83,528,492.55		\$0.00	0		Tax Increment Revenue
Loan	Sacramento Redevelopment Agency	11-01-2005	\$8,843,743.20	\$8,843,743.20		\$0.00	0		Tax Increment Revenue
Purchase	Sacramento City Financing Authority		\$46,750,000.00		2005-1837				
		Total	\$139,122,235.75	\$92,372,235.75					

2012 MARKS ROOS FISCAL STATUS REPORT

<u>Date</u>	Amount(s)	Issuing Entity, <u>County, Type of Debt, Purpose</u>	Rating(s) <u>Enhancmt</u>	Type of <u>Sale</u>	Role Participant	Maturity Date/ <u>Type</u>	<u>Interest</u>
11-17-2005	\$46,750,000	Sacramento City Financing Authority Sacramento CDIAC Number: 2005-1837 Tax allocation bond Redevelopment, Multiple Purposes Merged Downtown & Oak Park Series B Federally Taxable	S:AAA M:Aaa Ins	Neg	(BC) Orrick Herrington (EN) FGIC (TR) US Bank NA (UW) Stone & Youngberg	12-01-25 Comb	TIC: 5.759 NIC:

YEARLY FISCAL STATUS REPORT INFORMATION

A. FUND BALANCES

B. ISSUANCE FEE

	Principal Amt	Minimum Bond	Capitalized	Bond Reserve	
<u>Year</u>	Outstanding	Reserve	<u>Interest</u>	<u>Fund</u>	Issuance Cost
11/12	\$40,575,000	\$14,777,899	\$0	\$14,777,899	\$0

C. TEETER PLAN D. INVESTMENT CONTRACT (Current Year Only) E. PROFESSIONAL SERVICE FEE (Current Year Only)

MaturityCommissionInterestServiceTeeter Plan ParticipantDateAmountEarnType of ServiceAmountYNRNRTrustee\$2,000

			Purchase or	Loan Amount		Current Year	Delir	quency	
Type	Issuer	Date of Loan	Loan Amount	Outstanding	CDIAC Nbr	Admin Fees	Rate	Reported	Tax Type
Loan	Sacramento Redevelopment Agency	11-01-2005	\$34,895,000.00	\$32,720,000.00		\$0.00	0		Tax Increment Revenue
Loan	Sacramento Redevelopment Agency	11-01-2005	\$11,855,000.00	\$7,855,000.00		\$0.00	0		Tax Increment Revenue
		Total	\$46,750,000.00	\$40,575,000.00					

2012 MARKS ROOS FISCAL STATUS REPORT

<u>Date</u>	Amount(s)	Issuing Entity, <u>County, Type of Debt, Purpose</u>	Rating(s) Enhancmt	Type of <u>Sale</u>	Role Participant	Maturity Date/ <u>Type</u>	<u>Interest</u>
02-17-2006	\$17,475,000	Sacramento City Financing Authority Sacramento CDIAC Number: 2006-0178 Tax allocation bond Redevelopment, Multiple Purposes Del Paso Heights & Oak Park Series A Refunding	S:AAA/A- M:Aaa Ins	Neg	(BC) Orrick Herrington (EN) FGIC (TR) US Bank NA (UW) Stone & Youngberg	12-01-32 Comb	TIC: 4.463 NIC:

YEARLY FISCAL STATUS REPORT INFORMATION

A. FUND BALANCES B.	B. ISSUANCE FEE
---------------------	-----------------

<u>Year</u> 11/12	Principal Amt Outstanding \$13,720,000	Minimum Bond Reserve \$1,767,054	Capitalized <u>Interest</u> \$0	Bond Reserve <u>Fund</u> \$1,767,054	<u>Issuance Cost</u> \$0			
C. TEETER PLAN		D. INVESTMENT O	CONTRACT (Current Year	Only)	E. PROFESSIONAL SERVICE FEE (Current Year Only)			
		Maturity	Commission	Interest		Service		
Teeter Plan I	Participant	<u>Date</u>	<u>Amount</u>	<u>Earn</u>	Type of Service	<u>Amount</u>		
Y			NR	NR	Trustee	\$2,000		

			Purchase or	Loan Amount		Current Year	Delinquency		
Type	Issuer	Date of Loan	Loan Amount	Outstanding	CDIAC Nbr	Admin Fees	Rate	Reported	Tax Type
Loan	Sacramento Redevelopment Agency	03-01-2006	\$5,630,000.00	\$5,260,000.00		\$0.00	0		Tax Increment Revenue
Loan	Sacramento Redevelopment Agency	03-01-2006	\$11,845,000.00	\$8,460,000.00		\$0.00	0		Tax Increment Revenue
Purchase	Sacramento City Financing Authority		\$3,735,000.00		2006-0179				
		Total	\$21,210,000.00	\$13,720,000.00					

2012 MARKS ROOS FISCAL STATUS REPORT

E. PROFESSIONAL SERVICE FEE (Current Year Only)

<u>Date</u>	Amount(s)	Issuing Entity, County, Type of Debt, Purpose	Rating(s) <u>Enhancmt</u>	Type of <u>Sale</u>	f <u>Role Participant</u>	Maturity Date/ <u>Type</u>	<u>Interest</u>
02-17-2006	\$3,735,000	Sacramento City Financing Authority Sacramento CDIAC Number: 2006-0179 Tax allocation bond Redevelopment, Multiple Purposes Del Paso Heights Series B Federally Taxable	S:AAA/A- M:Aaa Ins	Neg	(BC) Orrick Herrington (EN) FGIC (TR) US Bank NA (UW) Stone & Youngberg	12-01-27 Comb	TIC: 5.868 NIC:

YEARLY FISCAL STATUS REPORT INFORMATION

B. ISSUANCE FEE A. FUND BALANCES

	Principal Amt	Minimum Bond	Capitalized	Bond Reserve	
<u>Year</u>	Outstanding	Reserve	<u>Interest</u>	<u>Fund</u>	Issuance Cost
11/12	\$2,450,000	\$1,767,054	\$0	\$1,767,054	\$0

C. TEETER PLAN D. INVESTMENT CONTRACT (Current Year Only)

Service Maturity Commission Interest **Teeter Plan Participant** Type of Service **Amount Date** Amount **Earn** NR NR Trustee \$2,000

			Purchase or	Loan Amount		Current Year	Delin	quency	
Type	<u>Issuer</u>	Date of Loan	Loan Amount	Outstanding	CDIAC Nbr	Admin Fees	Rate	Reported	Tax Type
Loan	Sacramento Redevelopment Agency	03-01-2006	\$3,735,000.00	\$2,450,000.00		\$0.00	0		Tax Increment Revenue
		Total	\$3,735,000.00	\$2,450,000.00					



2012 MARKS ROOS FISCAL STATUS REPORT

<u>Date</u>	Amount(s)	Issuing Entity, County, Type of Debt, Purpose	Rating(s) Enhancmt	Type o <u>Sale</u>	f <u>Role Participant</u>	Maturity Date/ <u>Type</u>	Interest
12-12-2003	\$33,695,588	Sacramento County Public Financing Authority Sacramento CDIAC Number: 2003-2116 Tax allocation bond Redevelopment, Multiple Purposes Mather/McClellan Merged & Del Paso Heights Series A	S:AAA/A- Ins	Neg	(BC) Jones Hall (FA) Arimax Financial (EN) FGIC (TR) US Bank NA (UW) Stone & Youngberg	12-01-33 Comb	TIC: 5.025 NIC:

YEARLY FISCAL STATUS REPORT INFORMATION

A. FUND BALANCES

B. ISSUANCE FEE

 Year
 Outstanding
 Reserve
 Interest
 Fund
 Issuance Cost

 11/12
 \$29,270,588
 \$2,512,175
 \$0
 \$3,647,088
 \$0

NR

12/1/2033

C. TEETER PLAN D. INVESTMENT CONTRACT (Current Year Only) E. PROFESSIONAL SERVICE FEE (Current Year Only)

MaturityCommissionInterestService<u>Date</u><u>Amount</u><u>Earn</u><u>Type of Service</u><u>Amount</u>

NR

F. LOCAL OBLIGORS

Ν

Teeter Plan Participant

			Purchase or	Loan Amount		Current Year	Delir	quency	
Type	Issuer	Date of Loan	Loan Amount	Outstanding	CDIAC Nbr	Admin Fees	Rate	Reported	Tax Type
Loan	Sacramento County Redevelopment Agency	12-12-2003	\$27,630,000.00	\$23,205,000.00		\$0.00	0		
Loan	Sacramento County Redevelopment Agency	12-12-2003	\$6,065,588.00	\$6,065,588.00		\$0.00	0		
Purchase	Sacramento County Public Financing		\$8,345,000.00		2003-2117				
		Total	\$42,040,588.00	\$29,270,588.00					

2012 MARKS ROOS FISCAL STATUS REPORT

Current Year

Delinquency

<u>Date</u>	Amount(s)	Issuing Entity, County, Type of Debt, Purpose	Rating(s) <u>Enhancmt</u>	Type o <u>Sale</u>	f <u>Role Participant</u>	Maturity Date/ <u>Type</u>	<u>Interest</u>
12-12-2003	\$8,345,000	Sacramento County Public Financing Authority Sacramento CDIAC Number: 2003-2117 Tax allocation bond Redevelopment, Multiple Purposes Mather/McClellan Merged Series B Federally Taxable	S:AAA/A-	Neg	(BC) Jones Hall (FA) Arimax Financial (EN) FGIC (TR) US Bank NA (UW) Stone & Youngberg	12-01-33 Comb	TIC: NIC:6.205

YEARLY FISCAL STATUS REPORT INFORMATION

B. ISSUANCE FEE A. FUND BALANCES

	Principal Amt	Minimum Bond	Capitalized	Bond Reserve	
Year	Outstanding	Reserve	Interest	<u>Fund</u>	Issuance Cost
11/12	\$7.225,000	\$615.365	\$0	\$615,417	\$0

C. TEETER PLAN D. INVESTMENT CONTRACT (Current Year Only) E. PROFESSIONAL SERVICE FEE (Current Year Only)

Service Maturity Commission Interest Type of Service **Teeter Plan Participant Amount Date Amount Earn** 12/1/2033 NR NR

Purchase or

F. LOCAL OBLIGORS

Ν

			i di chase oi	Loan Amount		Current rem	Dem	quency	
Type	<u>Issuer</u>	Date of Loan	Loan Amount	Outstanding	CDIAC Nbr	Admin Fees	Rate	Reported	Tax Type
Loan	Sacramento County Redevelopment Agency	12-01-2003	\$8,345,000.00	\$7,225,000.00		\$0.00	0	06-30-2013	Tax ncrement Rev
		Total	\$8,345,000.00	\$7,225,000.00					

Loan Amount

2012 MARKS ROOS FISCAL STATUS REPORT

<u>Date</u>	Amount(s)	Issuing Entity, County, Type of Debt, Purpose	Rating(s) Enhancmt	Type of <u>Sale</u>	Role Participant	Maturity Date/ <u>Type</u>	<u>Interest</u>
12-12-2003	\$12,880,000	Sacramento County Public Financing Authority Sacramento CDIAC Number: 2003-2217 Tax allocation bond Redevelopment, Multiple Purposes N Sacramento & Alkalai Flat Series C Refunding	S:AA/BBB-	Neg	(BC) Jones Hall (FA) Arimax Financial (EN) Radian Asset Assurance (TR) US Bank NA (UW) Stone & Youngberg	12-01-33 Comb	TIC: NIC:5.011

YEARLY FISCAL STATUS REPORT INFORMATION

B. ISSUANCE FEE A. FUND BALANCES

	Principal Amt	Minimum Bond	Capitalized	Bond Reserve	
<u>Year</u>	Outstanding	Reserve	<u>Interest</u>	<u>Fund</u>	Issuance Cost
11/12	\$9,765,000	\$938,240	\$0	\$938,303	\$0

E. PROFESSIONAL SERVICE FEE (Current Year Only) C. TEETER PLAN D. INVESTMENT CONTRACT (Current Year Only)

Service Maturity Commission Interest Type of Service **Amount Teeter Plan Participant Date Amount Earn** 12/1/2033 NR NR

F. LOCAL OBLIGORS

Ν

			Purchase or	Loan Amount		Current Year	Delin	quency	
Type	<u>Issuer</u>	Date of Loan	Loan Amount	Outstanding	CDIAC Nbr	Admin Fees	Rate	Reported	Tax Type
Loan	Sacramento County Redevelopment Agency	12-01-2003	\$7,705,000.00	\$5,155,000.00		\$0.00	0		Tax Increment Revenue
Loan	Sacramento County Redevelopment Agency	12-01-2003	\$5,175,000.00	\$4,610,000.00		\$0.00	0		Tax Increment Revenue
		Total	\$12,880,000.00	\$9,765,000.00					

2012 MARKS ROOS FISCAL STATUS REPORT

<u>Date</u>	Amount(s)	Issuing Entity, County, Type of Debt, Purpose	Rating(s) Enhancmt	Type of <u>Sale</u>	Role Participant	Maturity Date/ <u>Type</u>	<u>Interest</u>
02-14-2008	\$24,765,000	Sacramento County Public Financing Authority Sacramento CDIAC Number: 2007-1531 Tax allocation bond Redevelopment, Multiple Purposes Mather/McClellan Merged Area Series A	S:AAA/A-	Neg	(BC) Jones Hall (FA) First Southwest (EN) Assured Guaranty Corp (TR) US Bank NA (UW) Stone & Youngberg	12-01-38 Comb	TIC: NIC:4.806

YEARLY FISCAL STATUS REPORT INFORMATION

A. FUND BALANCES

B. ISSUANCE FEE

NR

 Year
 Outstanding
 Reserve
 Interest
 Fund
 Issuance Cost

 11/12
 \$24,765,000
 \$1,369,518
 \$0
 \$1,369,610
 \$0

12/1/2038

C. TEETER PLAN D. INVESTMENT CONTRACT (Current Year Only) E. PROFESSIONAL SERVICE FEE (Current Year Only)

MaturityCommissionInterestService<u>Date</u><u>Amount</u><u>Earn</u><u>Type of Service</u><u>Amount</u>

NR

F. LOCAL OBLIGORS

Ν

Teeter Plan Participant

			Purchase or	Loan Amount		Current Year	Delir	quency	
Type	<u>Issuer</u>	Date of Loan	Loan Amount	Outstanding	CDIAC Nbr	Admin Fees	Rate	Reported	Tax Type
Loan	Sacramento County Redevelopment Agency	03-05-2008	\$24,765,000.00			\$0.00			
		Total	\$24,765,000.00	\$0.00					

2012 MARKS ROOS FISCAL STATUS REPORT

<u>Date</u>	Amount(s)	Issuing Entity, County, Type of Debt, Purpose	Rating(s) <u>Enhancmt</u>	Type of <u>Sale</u>	f <u>Role Participant</u>	Maturity Date/ <u>Type</u>	<u>Interest</u>
02-14-2008	\$23,780,000	Sacramento County Public Financing Authority Sacramento CDIAC Number: 2007-1532 Tax allocation bond Redevelopment, Multiple Purposes Mather/McClellan Merged Area Series B Federally Taxable	S:AAA/A-	Neg	(BC) Jones Hall (FA) First Southwest (EN) Assured Guaranty Corp (TR) US Bank NA (UW) Stone & Youngberg	12-01-38 Comb	TIC: NIC:6.292

YEARLY FISCAL STATUS REPORT INFORMATION

B. ISSUANCE FEE A. FUND BALANCES

	Principal Amt	Minimum Bond	Capitalized	Bond Reserve	
Year	Outstanding	Reserve	<u>Interest</u>	<u>Fund</u>	Issuance Cost
11/12	\$21,060,000	\$1.165.076	\$0	\$1.165.154	\$0

C. TEETER PLAN D. INVESTMENT CONTRACT (Current Year Only) E. PROFESSIONAL SERVICE FEE (Current Year Only)

Service Maturity Commission Interest **Teeter Plan Participant** Type of Service **Amount Date Amount Earn** 12/1/2038 NR NR

			Purchase or	Loan Amount		Current Year	Delin	quency	
Type	Issuer	Date of Loan	Loan Amount	Outstanding	CDIAC Nbr	Admin Fees	Rate	Reported	Tax Type
Loan	Successor Agency to the Sacramento County	02-14-2008	\$23,780,000.00	\$21,060,000.00		\$0.00	0	06-30-2014	Tax Increment Revenue
		Total	\$23,780,000.00	\$21,060,000.00					

2012 MARKS ROOS FISCAL STATUS REPORT

		Issuing Entity,	Rating(s)	Type of	P	Maturity Date/	
<u>Date</u>	Amount(s)	County, Type of Debt, Purpose	Enhancmt	Sale	Role Participant	<u>Type</u>	<u>Interest</u>
12-14-2006	\$7,530,000	Adelanto Public Financing Authority San Bernardino CDIAC Number: 2006-1337 Revenue bond Multiple Capital Improvements, Public Works AD No 1A & No 1B Refunding	NR	Neg	(BC) Richards Watson (FA) Urban Futures (TR) Union Bank of CA (UW) E J De La Rosa	09-15-15 Comb	TIC: 4.606 NIC:

YEARLY FISCAL STATUS REPORT INFORMATION

A. FUND BALANCES	B. ISSUANCE FEE
------------------	-----------------

<u>Year</u> 11/12	Principal Amt Outstanding \$3,995,000	Minimum Bond Reserve \$753,000	Capitalized Interest \$0	Bond Reserve Fund \$753,000	<u>Issuance Cost</u> \$0			
C. TEETER PLAN		D. INVESTMENT	CONTRACT (Current Y	Year Only)	E. PROFESSIONAL SERVICE FEE (Current Year Only			
		Maturity	Commission	Interest		Service		
Teeter Plan I	Participant	<u>Date</u>	Amount	<u>Earn</u>	Type of Service	<u>Amount</u>		
N		9/15/2015	\$0	\$32,454	Trustee	\$2,190		
					Consultant	\$5,683		

			Purchase or	Loan Amount		Current Year	Delin	quency	
Type	<u>Issuer</u>	Date of Loan	Loan Amount	Outstanding	CDIAC Nbr	Admin Fees	Rate	Reported	Tax Type
Purchase	Adelanto Public Financing Authority		\$10,210,000.00		1994-0111	\$11,527.91			
Purchase	Adelanto Public Financing Authority		\$2,075,000.00		1994-0112	\$11,527.91			
		Total	\$12,285,000.00	\$0.00					

2012 MARKS ROOS FISCAL STATUS REPORT

<u>Date</u>	Amount(s)	Issuing Entity, County, Type of Debt, Purpose	Rating(s) Enhancmt	Type of <u>Sale</u>	f <u>Role Participant</u>	Maturity Date/ <u>Type</u>	Interest
02-23-1994	\$10,210,000	Adelanto Public Financing Authority San Bernardino CDIAC Number: 1994-0111 Revenue bond Multiple Capital Improvements, Public Works	NR	Neg	(BC) Burke Williams (UW) First CA Cap Mrkts	Comb	TIC: NIC:7.251

LOCAL OBLIGOR INFORMATION

A. FUND BALANCES		B. DELINQUENCY	C. TEETER PLAN
	Authority		

Reserve **Principal Amt Minimum Bond** Capitalized **Bond Reserve** <u>Year</u> 11/12 Outstanding Reserve Interest **Fund Teeter Plan Participant** Fund (%) Rate(%) \$0 \$0 \$3,870,000 4.52

D. AUTHORITY

Issuing AuthorityCDIAC NbrPrincipal AmtAdelanto Public Financing Authority2006-1337\$7,530,000.00

2012 MARKS ROOS FISCAL STATUS REPORT

<u>Date</u>	Amount(s)	Issuing Entity, <u>County, Type of Debt, Purpose</u>	Rating(s) Enhancmt	Type of Sale	f <u>Role Participant</u>	Maturity Date/ <u>Type</u>	<u>Interest</u>
02-23-1994	\$2,075,000	Adelanto Public Financing Authority San Bernardino CDIAC Number: 1994-0112 Revenue bond Multiple Capital Improvements, Public Works	NR	Neg	(BC) Burke Williams (UW) First CA Cap Mrkts	Comb	TIC: NIC:6.517

LOCAL OBLIGOR INFORMATION

A. FUND BALANCES		B. DELINQUENCY	C. TEETER PLAN
	Authority		

Reserve **Principal Amt Minimum Bond** Capitalized **Bond Reserve** <u>Year</u> 11/12 Outstanding Reserve Interest **Fund Teeter Plan Participant** Fund (%) Rate(%) \$0 \$0 \$765,000 4.52

D. AUTHORITY

Issuing AuthorityCDIAC NbrPrincipal AmtAdelanto Public Financing Authority2006-1337\$7,530,000.00

2012 MARKS ROOS FISCAL STATUS REPORT

Disclosure

\$2,350

<u>Date</u>	Amount(s)	Issuing Entity, <u>County, Type of Debt, Purpose</u>	Rating(s) Enhanemt	Type of <u>Sale</u>	Role Participant	Maturity Date/ <u>Type</u>	<u>Interest</u>
11-22-2005	\$8,875,000	Big Bear Lake Financing Authority San Bernardino CDIAC Number: 2005-1845 Tax allocation bond Redevelopment, Multiple Purposes Big Bear Lake & Moonridge Refunding	S:AAA Ins	Neg	(BC) Best Best & Krieger (FA) Fieldman Rolapp (EN) Ambac (TR) Union Bank of CA (UW) Piper Jaffray & Co	08-01-25 Comb	TIC: NIC:4.216

YEARLY FISCAL STATUS REPORT INFORMATION

A. FUND BALANCES	B. ISSUANCE FEE
------------------	-----------------

<u>Year</u> 11/12	Principal Amt Outstanding \$6,805,000	Minimum Bond <u>Reserve</u> \$657,855	Capitalized <u>Interest</u> \$0	Bond Reserve <u>Fund</u> \$657,865	<u>Issuance Cost</u> \$0				
C. TEETER PLAN		D. INVESTMENT	D. INVESTMENT CONTRACT (Current Year Only)			E. PROFESSIONAL SERVICE FEE (Current Year Only)			
		Maturity	Commission	Interest		Service			
Teeter Plan Participant		<u>Date</u>	Amount	Earn	Type of Service	<u>Amount</u>			
N		8/1/2025	NR	NR	Trustee	\$2,720			

			Purchase or	Loan Amount		Current Year	Delin	quency	
Type	<u>Issuer</u>	Date of Loan	Loan Amount	Outstanding	CDIAC Nbr	Admin Fees	Rate	Reported	Tax Type
Loan	Big Bear Lake Improvement Agency	12-01-2005	\$7,805,562.50	\$5,984,997.50		\$0.00			Tax Increment
Loan	Big Bear Lake Improvement Agency	12-01-2005	\$1,069,437.50	\$820,002.50		\$0.00	0		Tax Increment
		Total	\$8,875,000.00	\$6,805,000.00					



2012 MARKS ROOS FISCAL STATUS REPORT

<u>Date</u>	Amount(s)	Issuing Entity, County, Type of Debt, Purpose	Rating(s) Enhancmt	Type of <u>Sale</u>	Role Participant	Maturity Date/ <u>Type</u>	<u>Interest</u>
01-26-2004	\$14,560,000	Chino Hills Financing Authority San Bernardino CDIAC Number: 2004-0032 Revenue bond	S:AAA/BBB F:AAA	Neg	(BC) Orrick Herrington (FA) Stone & Youngberg (EN) FSA (TR) US Bank NA	09-01-11 Serial	TIC: NIC:2.379
		Multiple Capital Improvements, Public Works CFD Nos 1, 2, 4, 5 & 8	Ins		(UW) UBS Financial Services		

YEARLY FISCAL STATUS REPORT INFORMATION

A. FUND BALANCES

B. ISSUANCE FEE

YearOutstandingReserveInterestFundIssuance Cost11/12\$0\$0\$0\$0

NR

C. TEETER PLAN D. INVESTMENT CONTRACT (Current Year Only) E. PROFESSIONAL SERVICE FEE (Current Year Only)

MaturityCommissionInterestService<u>Date</u><u>Amount</u><u>Earn</u><u>Type of Service</u><u>Amount</u>

NR

N

F. LOCAL OBLIGORS

Teeter Plan Participant

			Purchase or	Loan Amount		Current Year	Delin	quency	
Type	<u>Issuer</u>	Date of Loan	Loan Amount	Outstanding	CDIAC Nbr	Admin Fees	Rate	Reported	Tax Type
Purchase	Chino Hills CFD No 1		\$5,815,000.00		2004-0033	\$0.00			
Purchase	Chino Hills CFD No 2		\$3,725,000.00		2004-0034	\$0.00			
Purchase	Chino Hills CFD No 4		\$1,805,000.00		2004-0035	\$0.00			
Purchase	Chino Hills CFD No 5		\$1,340,000.00		2004-0036	\$0.00			
Purchase	Chino Hills CFD No 8		\$1,875,000.00		2004-0037	\$0.00			
		Total	\$14,560,000.00	\$0.00					

2012 MARKS ROOS FISCAL STATUS REPORT

<u>Date</u>	Amount(s)	Issuing Entity, County, Type of Debt, Purpose	Rating(s) <u>Enhancmt</u>	Type of Sale	f <u>Role Participant</u>	Maturity Date/ <u>Type</u>	<u>Interest</u>
01-27-2004	\$5,815,000	Chino Hills CFD No 1 San Bernardino CDIAC Number: 2004-0033 Limited tax obligation bond Multiple Capital Improvements, Public Works Rolling Ridge Refunding	NR	Neg	(BC) Orrick Herrington (FA) Stone & Youngberg (PU) Chino Hills FA (TR) US Bank NA	09-01-11 Serial	TIC: NIC:2.379

LOCAL OBLIGOR INFORMATION

A. FUND BA	LANCES		Authority	B. DELINQUENCY	C. TEETER PLAN		
<u>Year</u> 11/12	Principal Amt Outstanding \$0	Minimum Bond Reserve \$0	Capitalized <u>Interest</u> \$0	Bond Reserve Fund \$0	Reserve Fund (%)	Rate(%) 0.23	<u>Teeter Plan Participant</u> N

D. AUTHORITY

Issuing Authority	CDIAC Nbr	Principal Amt
Chino Hills Financing Authority	2004-0032	\$14,560,000.00

2012 MARKS ROOS FISCAL STATUS REPORT

<u>Date</u>	Amount(s)	Issuing Entity, <u>County, Type of Debt, Purpose</u>	Rating(s) <u>Enhancmt</u>	Type of <u>Sale</u>	f <u>Role Participant</u>	Maturity Date/ <u>Type</u>	<u>Interest</u>
01-27-2004	\$3,725,000	Chino Hills CFD No 2 San Bernardino CDIAC Number: 2004-0034 Limited tax obligation bond Multiple Capital Improvements, Public Works Los Ranchos Refunding	NR	Neg	(BC) Orrick Herrington (FA) Stone & Youngberg (PU) Chino Hills FA (TR) US Bank NA	09-01-11 Serial	TIC: NIC:2.379

LOCAL OBLIGOR INFORMATION

A. FUND BALANCES						B. DELINQUENCY	C. TEETER PLAN
<u>Year</u> 11/12	Principal Amt Outstanding \$0	Minimum Bond Reserve \$0	Capitalized Interest \$0	Bond Reserve Fund \$0	Authority Reserve <u>Fund (%)</u>	Rate(%) 0.27	<u>Teeter Plan Participant</u> N

D. AUTHORITY

Issuing Authority	CDIAC Nbr	Principal Amt
Chino Hills Financing Authority	2004-0032	\$14,560,000.00

2012 MARKS ROOS FISCAL STATUS REPORT

<u>Date</u>	Amount(s)	Issuing Entity, <u>County, Type of Debt, Purpose</u>	Rating(s) <u>Enhancmt</u>	Type of <u>Sale</u>	f <u>Role Participant</u>	Maturity Date/ <u>Type</u>	<u>Interest</u>
01-27-2004	\$1,805,000	Chino Hills CFD No 4 San Bernardino CDIAC Number: 2004-0035 Limited tax obligation bond Multiple Capital Improvements, Public Works The Oaks Area Refunding	NR	Neg	(BC) Orrick Herrington (FA) Stone & Youngberg (PU) Chino Hills FA (TR) US Bank NA	09-01-11 Serial	TIC: NIC:2.379

LOCAL OBLIGOR INFORMATION

A. FUND BA	LANCES				Authority	B. DELINQUENCY	C. TEETER PLAN
<u>Year</u> 11/12	Principal Amt Outstanding \$0	Minimum Bond Reserve \$0	Capitalized <u>Interest</u> \$0	Bond Reserve Fund \$0	Reserve Fund (%)	Rate(%) 0.18	<u>Teeter Plan Participant</u> N
D. AUTHOR	ITY						
Issuing Author	<u>ority</u>			CDIAC Nbr	Principa	<u>ıl Amt</u>	
Chino Hills Fin	ancing Authority			2004-0032	\$14,560	,000.00	

2012 MARKS ROOS FISCAL STATUS REPORT

\$14,560,000.00

<u>Date</u>	Amount(s)	Issuing Entity, County, Type of Debt, Purpose	Rating(s) <u>Enhanemt</u>	Type o <u>Sale</u>	f <u>Role Participant</u>	Maturity Date/ <u>Type</u>	<u>Interest</u>
01-27-2004	\$1,340,000	Chino Hills CFD No 5 San Bernardino CDIAC Number: 2004-0036 Limited tax obligation bond Multiple Capital Improvements, Public Works Soquel Canyon, Rincon & Woodview Refunding	NR	Neg	(BC) Orrick Herrington (FA) Stone & Youngberg (PU) Chino Hills FA (TR) US Bank NA	09-01-11 Serial	TIC: NIC:2.379

LOCAL OBLIGOR INFORMATION

Chino Hills Financing Authority

A. FUND BALANCES						B. DELINQUENCY	C. TEETER PLAN
<u>Year</u> 11/12	Principal Amt Outstanding \$0	Minimum Bond <u>Reserve</u> \$0	Capitalized <u>Interest</u> \$0	Bond Reserve Fund \$0	Authority Reserve <u>Fund (%)</u>	<u>Rate(%)</u> 0.53	<u>Teeter Plan Participant</u> N
D. AUTHO	PRITY						
Issuing Aut	<u>hority</u>			CDIAC Nbr	Principa	al Amt	

2004-0032

2012 MARKS ROOS FISCAL STATUS REPORT

<u>Date</u>	Amount(s)	Issuing Entity, <u>County, Type of Debt, Purpose</u>	Rating(s) Enhancmt	Type of <u>Sale</u>	Role Participant	Maturity Date/ <u>Type</u>	<u>Interest</u>
01-27-2004	\$1,875,000	Chino Hills CFD No 8 San Bernardino CDIAC Number: 2004-0037 Limited tax obligation bond Multiple Capital Improvements, Public Works Butterfield Refunding	NR	Neg	(BC) Orrick Herrington (FA) Stone & Youngberg (PU) Chino Hills FA (TR) US Bank NA	09-01-11 Serial	TIC: NIC:2.379

LOCAL OBLIGOR INFORMATION

A. FUND BALANCES					Authority	B. DELINQUENCY	C. TEETER PLAN
<u>Year</u> 11/12	Principal Amt Outstanding \$0	Minimum Bond Reserve \$0	Capitalized <u>Interest</u> \$0	Bond Reserve Fund \$0	Reserve Fund (%)	<u>Rate(%)</u> 0.37	<u>Teeter Plan Participant</u> N
D. AUTHO	RITY						
Issuing Authority				CDIAC Nbr	Principa	al Amt	

2012 MARKS ROOS FISCAL STATUS REPORT

<u>Date</u>	Amount(s)	Issuing Entity, County, Type of Debt, Purpose	Rating(s) <u>Enhancmt</u>	Type of Sale	Role Participant	Maturity Date/ <u>Type</u>	<u>Interest</u>
08-17-2006	\$49,660,000	Chino Hills Financing Authority San Bernardino CDIAC Number: 2006-0789 Revenue bond	S:AAA/BBB- F:AAA	Comp	(BC) Orrick Herrington (FA) Stone & Youngberg (EN) FSA (TR) US Bank NA	09-01-30 Comb	TIC: NIC:4.122
		Public Building CFD Nos 1, 2, 4, 5, 6 & 8	Ins		(UW) Citigroup Global Markets		

YEARLY FISCAL STATUS REPORT INFORMATION

A. FUND BALANCES	B. ISSUANCE FEE

	Principal Amt	Minimum Bond	Capitalized	Bond Reserve		
<u>Year</u>	Outstanding	Reserve	<u>Interest</u>	<u>Fund</u>	Issuance Cost	
11/12	\$38,950,000	\$0	\$0	\$0	\$0	
C. TEETER	R PLAN	D. INVESTMENT	CONTRACT (Current	Year Only)	E. PROFESSIONAL	SERVICE FEE (Current Year Only)
		Maturity	Commission	Interest		Service
Teeter Plan	<u>Participant</u>	<u>Date</u>	<u>Amount</u>	<u>Earn</u>	Type of Service	<u>Amount</u>
N			NR	NR	Administration	\$243,751
					Bond Counsel	\$4,300
					Fiscal Agent	\$17,000
					Consultant	\$39,600
					Financial Advisor	\$14,800

			Purchase or	Loan Amount		Current Year	Delin	quency	
Type	<u>Issuer</u>	Date of Loan	Loan Amount	Outstanding	CDIAC Nbr	Admin Fees	Rate	Reported	Tax Type
Purchase	Chino Hills CFD No 1		\$5,610,000.00		2006-0790	\$60,671.40			
Purchase	Chino Hills CFD No 2		\$17,845,000.00		2006-0791	\$59,502.30			
Purchase	Chino Hills CFD No 4		\$4,320,000.00		2006-0792	\$35,485.40			
Purchase	Chino Hills CFD No 5		\$18,175,000.00		2006-0793	\$121,185.40			
Purchase	Chino Hills CFD No 6		\$2,040,000.00		2006-0794	\$9,545.80			
Purchase	Chino Hills CFD No 8		\$1,670,000.00		2006-0795	\$33,060.50			
		Total	\$49,660,000.00	\$0.00					

2012 MARKS ROOS FISCAL STATUS REPORT

<u>Date</u>	Amount(s)	Issuing Entity, <u>County, Type of Debt, Purpose</u>	Rating(s) Enhancmt	Type of <u>Sale</u>	Role Participant	Maturity Date/ <u>Type</u>	<u>Interest</u>
08-17-2006	\$5,610,000	Chino Hills CFD No 1 San Bernardino CDIAC Number: 2006-0790 Limited tax obligation bond Public Building Rolling Ridge	NR	Neg	(BC) Orrick Herrington (FA) Stone & Youngberg (PU) Chino Hills FA (TR) US Bank NA	09-01-27 Serial	TIC: NIC:4.122

LOCAL OBLIGOR INFORMATION

A. FUND BALANCES		B. DELINQUENCY	C. TEETER PLAN
	Authority		

	Principal Amt	Minimum Bond	Capitalized	Bond Reserve	Reserve		
<u>Year</u>	Outstanding	Reserve	Interest	Fund	Fund (%)	Rate(%)	Teeter Plan Participant
11/12	\$4,195,000	\$721,303	\$0	\$721,303		0.23	N

D. AUTHORITY

Issuing AuthorityCDIAC NbrPrincipal AmtChino Hills Financing Authority2006-0789\$49,660,000.00

2012 MARKS ROOS FISCAL STATUS REPORT

<u>Date</u>	Amount(s)	Issuing Entity, County, Type of Debt, Purpose	Rating(s) Enhancmt	Type of <u>Sale</u>	Role Participant	Maturity Date/ <u>Type</u>	<u>Interest</u>
08-17-2006	\$17,845,000	Chino Hills CFD No 2 San Bernardino CDIAC Number: 2006-0791 Limited tax obligation bond Public Building Los Ranchos	NR	Neg	(BC) Orrick Herrington (FA) Stone & Youngberg (PU) Chino Hills FA (TR) US Bank NA	09-01-26 Serial	TIC: NIC:4.122

LOCAL OBLIGOR INFORMATION

A. FUND BALANCES		B. DELINQUENCY	C. TEETER PLAN
	Authority	•	

	Principal Amt	Minimum Bond	Capitalized	Bond Reserve	Reserve		
<u>Year</u>	Outstanding	Reserve	<u>Interest</u>	Fund	Fund (%)	Rate(%)	Teeter Plan Participant
11/12	\$13,575,000	\$1,676,080	\$0	\$1,676,080		0.27	N

D. AUTHORITY

Issuing AuthorityCDIAC NbrPrincipal AmtChino Hills Financing Authority2006-0789\$49,660,000.00

2012 MARKS ROOS FISCAL STATUS REPORT

<u>Date</u>	Amount(s)	Issuing Entity, County, Type of Debt, Purpose	Rating(s) Enhancmt	Type o <u>Sale</u>	f Role Participant	Maturity Date/ <u>Type</u>	<u>Interest</u>
08-17-2006	\$4,320,000	Chino Hills CFD No 4 San Bernardino CDIAC Number: 2006-0792 Limited tax obligation bond Public Building The Oaks Area	NR	Neg	(BC) Orrick Herrington (FA) Stone & Youngberg (PU) Chino Hills FA (TR) US Bank NA	09-01-26 Serial	TIC: NIC:4.122

LOCAL OBLIGOR INFORMATION

A. FUND BALANCES		B. DELINQUENCY	C. TEETER PLAN
	Authority		

	Principal Amt	Minimum Bond	Capitalized	Bond Reserve	Reserve		
<u>Year</u>	Outstanding	Reserve	<u>Interest</u>	Fund	Fund (%)	Rate(%)	Teeter Plan Participant
11/12	\$2,315,000	\$421,614	\$0	\$421,614		0.18	N

D. AUTHORITY

2012 MARKS ROOS FISCAL STATUS REPORT

<u>Date</u>	Amount(s)	Issuing Entity, County, Type of Debt, Purpose	Rating(s) Enhancmt	Type of <u>Sale</u>	f <u>Role Participant</u>	Maturity Date/ <u>Type</u>	<u>Interest</u>
08-17-2006	\$18,175,000	Chino Hills CFD No 5 San Bernardino CDIAC Number: 2006-0793 Limited tax obligation bond Public Building Soquel Canyon, Rincon & Woodview	NR	Neg	(BC) Orrick Herrington (FA) Stone & Youngberg (TR) US Bank NA (UW) Chino Hills FA	09-01-30 Comb	TIC: NIC:4.122

LOCAL OBLIGOR INFORMATION

A. FUND BALANCES		B. DELINQUENCY	C. TEETER PLAN
	Authority		

	Principal Amt	Minimum Bond	Capitalized	Bond Reserve	Reserve		
<u>Year</u>	Outstanding	Reserve	<u>Interest</u>	Fund	Fund (%)	Rate(%)	Teeter Plan Participant
11/12	\$16,100,000	\$1,502,976	\$0	\$1,502,976		0.53	N

D. AUTHORITY

2012 MARKS ROOS FISCAL STATUS REPORT

<u>Date</u>	Amount(s)	Issuing Entity, County, Type of Debt, Purpose	Rating(s) Enhancmt	Type of <u>Sale</u>	Role Participant	Maturity Date/ <u>Type</u>	<u>Interest</u>
08-17-2006	\$2,040,000	Chino Hills CFD No 6 San Bernardino CDIAC Number: 2006-0794 Limited tax obligation bond Public Building Carbon Canyon Area	NR	Neg	(BC) Orrick Herrington (FA) Stone & Youngberg (PU) Chino Hills FA (TR) US Bank NA	09-01-22 Serial	TIC: NIC:4.122

LOCAL OBLIGOR INFORMATION

A. FUND BALANCES		B. DELINQUENCY	C. TEETER PLAN
	Authority	-	

	Principal Amt	Minimum Bond	Capitalized	Bond Reserve	Reserve		
<u>Year</u>	Outstanding	Reserve	Interest	Fund	Fund (%)	Rate(%)	Teeter Plan Participant
11/12	\$1,515,000	\$203,786	\$0	\$203,786		0.73	N

D. AUTHORITY

2012 MARKS ROOS FISCAL STATUS REPORT

<u>Date</u>	Amount(s)	Issuing Entity, County, Type of Debt, Purpose	Rating(s) Enhancmt	Type of <u>Sale</u>	f <u>Role Participant</u>	Maturity Date/ <u>Type</u>	<u>Interest</u>
08-17-2006	\$1,670,000	Chino Hills CFD No 8 San Bernardino CDIAC Number: 2006-0795 Limited tax obligation bond Public Building Butterfield	NR	Neg	(BC) Orrick Herrington (FA) Stone & Youngberg (PU) Chino Hills FA (TR) US Bank NA	09-01-16 Serial	TIC: NIC:4.122

LOCAL OBLIGOR INFORMATION

A. FUND BALANCES		B. DELINQUENCY	C. TEETER PLAN
	Authority	•	

	Principal Amt	Minimum Bond	Capitalized	Bond Reserve	Reserve		
<u>Year</u>	Outstanding	Reserve	<u>Interest</u>	Fund	Fund (%)	Rate(%)	Teeter Plan Participant
11/12	\$1,240,000	\$335,336	\$0	\$335,336		0.38	N

D. AUTHORITY

2012 MARKS ROOS FISCAL STATUS REPORT

<u>Date</u>	Amount(s)	Issuing Entity, County, Type of Debt, Purpose	Rating(s) Enhancmt	Type o <u>Sale</u>	of <u>Role Participant</u>	Maturity Date/ <u>Type</u>	Interest
12-07-2006	\$10,545,000	Chino Public Financing Authority San Bernardino CDIAC Number: 2006-1459 Revenue bond Multiple Capital Improvements, Public Works CFD Nos 99-1 & 2000-1	NR	Neg	(BC) Rutan & Tucker LLP (FA) Chilton & Assoc (TR) Wells Fargo Bank NA (UW) Stone & Youngberg	09-01-30 Comb	TIC: NIC:4.932

YEARLY FISCAL STATUS REPORT INFORMATION

A. FUND BALANCES

B. ISSUANCE FEE

YearOutstandingReserveInterestFundIssuance Cost11/12\$8,950,000\$0\$0\$0\$0

NR

C. TEETER PLAN D. INVESTMENT CONTRACT (Current Year Only) E. PROFESSIONAL SERVICE FEE (Current Year Only)

MaturityCommissionInterestService<u>Date</u><u>Amount</u><u>Earn</u><u>Type of Service</u><u>Amount</u>

NR

N

F. LOCAL OBLIGORS

Teeter Plan Participant

			Purchase or	Loan Amount		Current Year	Delinquency		
Type	<u>Issuer</u>	Date of Loan	Loan Amount	Outstanding	CDIAC Nbr	Admin Fees	Rate	Reported	Tax Type
Purchase	Chino CFD No 99-1		\$8,460,000.00		2006-1460	\$0.00			
Purchase	Chino CFD No 2000-1		\$2,085,000.00		2006-1462	\$0.00			
		Total	\$10,545,000.00	\$0.00					

2012 MARKS ROOS FISCAL STATUS REPORT

<u>Date</u>	Amount(s)	Issuing Entity, County, Type of Debt, Purpose	Rating(s) <u>Enhancmt</u>	Type of Sale	f <u>Role Participant</u>	Maturity Date/ <u>Type</u>	<u>Interest</u>
12-07-2006	\$8,460,000	Chino CFD No 99-1 San Bernardino CDIAC Number: 2006-1460 Limited tax obligation bond Multiple Capital Improvements, Public Works Refunding	NR	Neg	(BC) Rutan & Tucker LLP (FA) Chilton & Assoc (PU) Chino PFA (TR) Wells Fargo Bank NA	09-01-29 Comb	TIC: NIC:4.929

LOCAL OBLIGOR INFORMATION

A. FUND BAL						B. DELINQUENCY	C. TEETER PLAN
					Authority	•	
	Dringing Amt	Minimum Pand	Capitalized	Rond Posorvo	Reserve		

	r filicipai Ailit	Millilliulli Dolla	Capitalizeu	Dona Reserve	reser ve		
Year	Outstanding	Reserve	<u>Interest</u>	Fund	Fund (%)	Rate(%)	Teeter Plan Participant
11/12	\$7,160,000	\$611,973	\$0	\$611,973		0	N

Issuing Authority	CDIAC Nbr	Principal Amt
Chino Public Financing Authority	2006-1459	\$10,545,000.00

2012 MARKS ROOS FISCAL STATUS REPORT

<u>Date</u>	Amount(s)	Issuing Entity, County, Type of Debt, Purpose	Rating(s) <u>Enhancmt</u>	Type of Sale	f <u>Role Participant</u>	Maturity Date/ <u>Type</u>	<u>Interest</u>
12-07-2006	\$2,085,000	Chino CFD No 2000-1 San Bernardino CDIAC Number: 2006-1462 Limited tax obligation bond Multiple Capital Improvements, Public Works	NR	Neg	(BC) Rutan & Tucker LLP (FA) Chilton & Assoc (PU) Chino Hills FA (TR) Wells Fargo Bank NA	09-01-30 Comb	TIC: NIC:4.94
		Refunding					

LOCAL OBLIGOR INFORMATION

A. FUND BA	LANCES					B. DELINOUENCY	C. TEETER PLAN
					Authority		
	Principal Amt	Minimum Bond	Capitalized	Bond Reserve	Reserve		
	P		F				

 Year
 Outstanding
 Reserve
 Interest
 Fund (%)
 Rate(%)
 Teeter Plan Participant

 11/12
 \$1,790,000
 \$150,250
 \$0
 \$150,250
 0
 N

D. AUTHORITY

Issuing AuthorityCDIAC NbrPrincipal AmtChino Public Financing Authority2006-1459\$10,545,000.00

2012 MARKS ROOS FISCAL STATUS REPORT

Consultant

\$11,253

<u>Date</u>	Amount(s)	Issuing Entity, County , Type of Debt, Purpose	Rating(s) <u>Enhancmt</u>	Type of Sale	f <u>Role Participant</u>	Maturity Date/ <u>Type</u>	<u>Interest</u>
12-05-1996	\$6,215,000	Colton Public Financing Authority San Bernardino CDIAC Number: 1996-1700 Revenue bond Multiple Capital Improvements, Public Works CFD Nos 87-1, 88-1 & 89-1	S:AAA Ins	Neg	(BC) Brown Diven (FA) Fieldman Rolapp (EN) FSA (TR) First Trust of CA (UW) Rauscher Pierce	09-01-19 Comb	TIC: NIC:5.481

YEARLY FISCAL STATUS REPORT INFORMATION

A. FUND BALANCES	B. ISSUANCE FEE

	Principal Amt	Minimum Bond	Capitalized	Bond Reserve				
<u>Year</u>	Outstanding	Reserve	Interest	<u>Fund</u>	Issuance Cost			
11/12	\$2,575,000	\$500,338	\$0	\$500,338	\$0			
C. TEETER PLAN		D. INVESTMENT	CONTRACT (Current	Year Only)	E. PROFESSIONAL SERVICE FEE (Current Year Only			
		Maturity	Commission	Interest		Service		
Teeter Plan Pa	articipant	<u>Date</u>	<u>Amount</u>	<u>Earn</u>	Type of Service	<u>Amount</u>		
N		9/1/2019	\$4,900	\$30,220	Trustee	\$6,660		

F. LOCAL OBLIGORS

			Purcnase or	Loan Amount		Current fear	Denn	quency	
Type	<u>Issuer</u>	Date of Loan	Loan Amount	Outstanding	CDIAC Nbr	Admin Fees	Rate	Reported	Tax Type
Purchase	Colton CFD No 89-1		\$2,965,000.00		1996-1697	\$13,387.34			
Purchase	Colton CFD No 88-1		\$2,190,000.00		1996-1698	\$14,899.37			
Purchase	Colton CFD No 87-1		\$1,060,000.00		1996-1699	\$13,673.99			
		Total	\$6,215,000.00	\$0.00					

2012 MARKS ROOS FISCAL STATUS REPORT

<u>Date</u>	Amount(s)	Issuing Entity, County, Type of Debt, Purpose	Rating(s) <u>Enhancmt</u>	Type o	f <u>Role Participant</u>	Maturity Date/ <u>Type</u>	<u>Interest</u>
12-19-1996	\$2,965,000	Colton CFD No 89-1 San Bernardino CDIAC Number: 1996-1697 Limited tax obligation bond Multiple Capital Improvements, Public Works	NR	Neg	(BC) Brown Diven (FA) Fieldman Rolapp (PU) Colton PFA (TR) First Trust of CA	09-01-19 Serial	TIC: NIC:6.32

LOCAL OBLIGOR INFORMATION

Refunding

A. FUND BALANCES		B. DELINQUENCY	C. TEETER PLAN
	Authority		

	Principal Amt	Minimum Bond	Capitalized	Bond Reserve	Reserve		
<u>Year</u>	Outstanding	Reserve	<u>Interest</u>		Fund (%)	Rate(%)	Teeter Plan Participant
11/12	\$1,500,000	\$0	\$0	\$0	47.71	0	N

<u>Issuing Authority</u>	CDIAC Nbr	Principal Amt
Colton Public Financing Authority	1996-1700	\$6,215,000.00

2012 MARKS ROOS FISCAL STATUS REPORT

<u>Date</u>	Amount(s)	Issuing Entity, County, Type of Debt, Purpose	Rating(s) <u>Enhancmt</u>	Type of Sale	f <u>Role Participant</u>	Maturity Date/ <u>Type</u>	<u>Interest</u>
12-19-1996	\$2,190,000	Colton CFD No 88-1 San Bernardino CDIAC Number: 1996-1698 Limited tax obligation bond Multiple Capital Improvements, Public Works Refunding	NR	Neg	(BC) Brown Diven (FA) Fieldman Rolapp (PU) Colton PFA (TR) First Trust of CA	09-01-15 Serial	TIC: NIC:6.605

LOCAL OBLIGOR INFORMATION

A. FUND B	ALANCES					B. DELINOUENCY	C. TEETER PLAN
					Authority		
	Principal Amt	Minimum Bond	Capitalized	Bond Reserve	Reserve		
<u>Year</u>	Outstanding	Reserve	Interest	Fund	Fund (%)	Rate(%)	Teeter Plan Participant
11/12	\$680,000	\$0	\$0	\$0	35.24	1 92	N

<u>Issuing Authority</u>	CDIAC Nbr	Principal Amt
Colton Public Financing Authority	1996-1700	\$6,215,000.00

2012 MARKS ROOS FISCAL STATUS REPORT

<u>Date</u>	Amount(s)	Issuing Entity, County, Type of Debt, Purpose	Rating(s) <u>Enhancmt</u>	Type of Sale	f <u>Role Participant</u>	Maturity Date/ <u>Type</u>	Interest
12-19-1996	\$1,060,000	Colton CFD No 87-1 San Bernardino CDIAC Number: 1996-1699 Limited tax obligation bond Multiple Capital Improvements, Public Works	NR	Neg	(BC) Brown Diven (FA) Fieldman Rolapp (PU) Colton PFA (TR) First Trust of CA	09-01-18 Serial	TIC: NIC:6.6

LOCAL OBLIGOR INFORMATION

Refunding

A. FUND BAI	LANCES					B. DELINQUENCY	C. TEETER PLAN
					Authority	•	
	Duinging LAme	Minimum Dand	Capitalizad	Dand December	Reserve		

	Principal Amt	Minimum Bond	Capitalized	Bond Reserve	Kesei ve		
<u>Year</u>	Outstanding	Reserve	Interest	Fund	Fund (%)	Rate(%)	Teeter Plan Participant
11/12	\$495,000	\$0	\$0	\$0	17.06	0.31	N

<u>Issuing Authority</u>	CDIAC Nbr	Principal Amt
Colton Public Financing Authority	1996-1700	\$6,215,000.00

2012 MARKS ROOS FISCAL STATUS REPORT

<u>Date</u>	Amount(s)	Issuing Entity, County, Type of Debt, Purpose	Rating(s) <u>Enhancmt</u>	Type of <u>Sale</u>	Role Participant	Maturity Date/ <u>Type</u>	<u>Interest</u>
04-14-1998	\$44,015,000	Colton Public Financing Authority San Bernardino CDIAC Number: 1998-0086 Tax allocation bond Redevelopment, Multiple Purposes Santa Ana River/Cooley Ranch Refunding	S:AAA M:Aaa Ins	Neg	(BC) Sabo & Green (FA) Dain Rauscher (EN) MBIA Corp (TR) US Bank Corp Trust (UW) Stone & Youngberg	08-01-27 Comb	TIC: NIC:5.286

YEARLY FISCAL STATUS REPORT INFORMATION

A. FUND BALANCES B.	B. ISSUANCE FEE
---------------------	-----------------

			Maturity	Commission	Interest	Service
C. TEETER PLAN		D. INVESTMENT CO	NTRACT (Current Year C	Only)	E. PROFESSIONAL SERVICE FEE (Current Year Only)	
	11/12	\$22,670,000	\$1,660,836	\$0	\$2,971,276	\$0
	<u>Year</u>	Principal Amt Outstanding	Minimum Bond <u>Reserve</u>	Capitalized <u>Interest</u>	Bond Reserve <u>Fund</u>	Issuance Cost

Teeter Plan ParticipantDateAmountEarnType of ServiceAmountNNRNRConsultant\$15,003

F. LOCAL OBLIGORS

			Purchase or	Loan Amount		Current Year	Delin	quency	
Type	<u>Issuer</u>	Date of Loan	Loan Amount	Outstanding	CDIAC Nbr	Admin Fees	Rate	Reported	Tax Type
Loan	Colton Redevelopment Agency	04-01-1998	\$15,200,000.00	\$10,915,000.00		\$500.00			Property Tax
Loan	Colton Redevelopment Agency	04-01-1998	\$19,575,000.00	\$8,695,000.00		\$500.00			Property Tax
Loan	Colton Redevelopment Agency	04-01-1998	\$9,240,000.00	\$3,060,000.00		\$2,750.00			Property Tax
		Total	\$44,015,000.00	\$22,670,000.00					



2012 MARKS ROOS FISCAL STATUS REPORT

Issuance Cost

<u>Date</u>	Amount(s)	Issuing Entity, County, Type of Debt, Purpose	Rating(s) Enhancmt	Type of	f Role Participant	Maturity Date/ <u>Type</u>	<u>Interest</u>
01-17-2008	\$62,295,000	Etiwanda School District Public Financing Authority	S:AAA/A-	Neg	(BC) Stradling Yocca	09-15-32	TIC:
		San Bernardino	M:Aaa		(EN) Assured Guaranty Corp	Comb	NIC: 6.085
		CDIAC Number: 2008-0010	F:AAA		(TR) US Bank NA		
		Revenue bond			(UW) Stone & Youngberg		
		K-12 School Facility	Ins		(144) 210111 01 10111180118		
		CFD Nos 1 thru 4, 7, 8 & 2001-1					

YEARLY FISCAL STATUS REPORT INFORMATION

A. FUND BALANCES

B. ISSUANCE FEE

Principal AmtMinimum BondCapitalizedBond ReserveYearOutstandingReserveInterestFund

11/12 \$54,255,000 \$4,490,244 \$0 \$4,544,825 \$(

C. TEETER PLAN

D. INVESTMENT CONTRACT (Current Year Only)

E. PROFESSIONAL SERVICE FEE (Current Year Only)

NR

MaturityCommissionInterestServiceTeeter Plan ParticipantDateAmountEarnType of ServiceAmount

N

F. LOCAL OBLIGORS

		Purchase or	Loan Amount		Current Year	Delir	quency	
<u>Issuer</u>	Date of Loan	Loan Amount	Outstanding	CDIAC Nbr	Admin Fees	Rate	Reported	Tax Type
Etiwanda School District CFD No 2		\$1,650,000.00		2008-0011	\$0.00			
Rancho Etiwanda Public Facilities CFD No		\$21,010,000.00		2008-0012	\$0.00			
Etiwanda School District CFD No 2001-1		\$4,870,000.00		2008-0013	\$0.00			
Etiwanda School District CFD No 3		\$6,825,000.00		2008-0066	\$0.00			
Etiwanda School District CFD No 4		\$6,440,000.00		2008-0067	\$0.00			
Etiwanda School District CFD No 7		\$14,680,000.00		2008-0068	\$0.00			
Etiwanda School District CFD No 8		\$7,565,000.00		2008-0069	\$0.00			
	Total	\$63,040,000.00	\$0.00					
	Issuer Etiwanda School District CFD No 2 Rancho Etiwanda Public Facilities CFD No Etiwanda School District CFD No 2001-1 Etiwanda School District CFD No 3 Etiwanda School District CFD No 4 Etiwanda School District CFD No 7 Etiwanda School District CFD No 8	Etiwanda School District CFD No 2 Rancho Etiwanda Public Facilities CFD No Etiwanda School District CFD No 2001-1 Etiwanda School District CFD No 3 Etiwanda School District CFD No 4 Etiwanda School District CFD No 7 Etiwanda School District CFD No 8	IssuerDate of LoanLoan AmountE Etiwanda School District CFD No 2\$1,650,000.00Rancho Etiwanda Public Facilities CFD No\$21,010,000.00E Etiwanda School District CFD No 2001-1\$4,870,000.00E Etiwanda School District CFD No 3\$6,825,000.00E Etiwanda School District CFD No 4\$6,440,000.00E Etiwanda School District CFD No 7\$14,680,000.00E Etiwanda School District CFD No 8\$7,565,000.00	IssuerDate of LoanLoan AmountOutstandingEtiwanda School District CFD No 2\$1,650,000.00Rancho Etiwanda Public Facilities CFD No\$21,010,000.00Etiwanda School District CFD No 2001-1\$4,870,000.00Etiwanda School District CFD No 3\$6,825,000.00Etiwanda School District CFD No 4\$6,440,000.00Etiwanda School District CFD No 7\$14,680,000.00Etiwanda School District CFD No 8\$7,565,000.00	Issuer Date of Loan Loan Amount Outstanding CDIAC Nbr E Etiwanda School District CFD No 2 \$1,650,000.00 2008-0011 Rancho Etiwanda Public Facilities CFD No \$21,010,000.00 2008-0012 Etiwanda School District CFD No 2001-1 \$4,870,000.00 2008-0013 Etiwanda School District CFD No 3 \$6,825,000.00 2008-0066 Etiwanda School District CFD No 4 \$6,440,000.00 2008-0067 Etiwanda School District CFD No 7 \$14,680,000.00 2008-0068 Etiwanda School District CFD No 8 \$7,565,000.00 2008-0069	Issuer Date of Loan Loan Amount Outstanding CDIAC Nbr Admin Fees E Etiwanda School District CFD No 2 \$1,650,000.00 2008-0011 \$0.00 Rancho Etiwanda Public Facilities CFD No 2 \$21,010,000.00 2008-0012 \$0.00 Etiwanda School District CFD No 2001-1 \$4,870,000.00 2008-0013 \$0.00 Etiwanda School District CFD No 3 \$6,825,000.00 2008-0066 \$0.00 Etiwanda School District CFD No 4 \$6,440,000.00 2008-0067 \$0.00 Etiwanda School District CFD No 7 \$14,680,000.00 2008-0068 \$0.00 Etiwanda School District CFD No 8 \$7,565,000.00 2008-0069 \$0.00	Issuer Date of Loan Loan Amount Outstanding CDIAC Nbr Admin Fees Rate E Etiwanda School District CFD No 2 \$1,650,000.00 2008-0011 \$0.00 \$0.00 E Etiwanda Public Facilities CFD No 2 \$21,010,000.00 2008-0012 \$0.00 \$0.00 E Etiwanda School District CFD No 2001-1 \$4,870,000.00 2008-0063 \$0.00 \$0.00 E Etiwanda School District CFD No 3 \$6,825,000.00 2008-0066 \$0.00 \$0.00 E Etiwanda School District CFD No 4 \$6,440,000.00 2008-0067 \$0.00 \$0.00 E Etiwanda School District CFD No 7 \$14,680,000.00 2008-0068 \$0.00 E Etiwanda School District CFD No 8 \$7,565,000.00 2008-0069 \$0.00	Issuer Date of Loan Loan Amount Outstanding CDIAC Nbr Admin Fees Rate Reported E tiwanda School District CFD No 2 \$1,650,000.00 2008-0011 \$0.00

NR

2012 MARKS ROOS FISCAL STATUS REPORT

<u>Date</u>	Amount(s)	Issuing Entity, County, Type of Debt, Purpose	Rating(s) Enhancmt	Type of <u>Sale</u>	Role Participant	Maturity Date/ <u>Type</u>	<u>Interest</u>
01-17-2008	\$1,650,000	Etiwanda School District CFD No 2 San Bernardino CDIAC Number: 2008-0011 Limited tax obligation bond K-12 School Facility	NR Ins	Neg	(BC) Stradling Yocca (EN) Assured Guaranty Corp (PU) Etiwanda School Dist PFA (TR) US Bank NA	09-15-14 Serial	TIC: 3.391 NIC:
		Refunding					

LOCAL OBLIGOR INFORMATION

A. FUND BALANCES		B. DELINQUENCY	C. TEETER PLAN
	Authority	-	

Reserve Principal Amt **Minimum Bond** Capitalized **Bond Reserve** <u>Year</u> 11/12 Interest \$0 Outstanding Reserve **Fund** Fund (%) Rate(%) **Teeter Plan Participant** \$117,527 \$118,934 \$745,000 2.62 N 1.22

D. AUTHORITY

Issuing AuthorityCDIAC NbrPrincipal AmtEtiwanda School District Public Financing Authority2008-0010\$62,295,000.00

2012 MARKS ROOS FISCAL STATUS REPORT

<u>Date</u>	Amount(s)	Issuing Entity, County, Type of Debt, Purpose	Rating(s) <u>Enhancmt</u>	Type of <u>Sale</u>	Role Participant	Maturity Date/ <u>Type</u>	<u>Interest</u>
01-17-2008	\$21,010,000	Rancho Etiwanda Public Facilities CFD No 1 San Bernardino CDIAC Number: 2008-0012 Limited tax obligation bond K-12 School Facility	NR Ins	Neg	(BC) Stradling Yocca (EN) Assured Guaranty Corp (PU) Etiwanda School Dist PFA (TR) US Bank NA	09-15-31 Serial	TIC: 4.847 NIC:
		Refunding					

LOCAL OBLIGOR INFORMATION

A. FUND BA	ALANCES		Authority	B. DELINQUENCY	C. TEETER PLAN		
	Principal Amt	Minimum Bond	Capitalized	Bond Reserve	Reserve		
<u>Year</u>	Outstanding	Reserve	<u>Interest</u>	<u>Fund</u>	Fund (%)	Rate(%)	Teeter Plan Participant
11/12	\$19,115,000	\$1,496,510	\$0	\$1,515,263	33.33	1.79	N

<u>Issuing Authority</u>	CDIAC Nbr	Principal Amt
Etiwanda School District Public Financing Authority	2008-0010	\$62,295,000.00

2012 MARKS ROOS FISCAL STATUS REPORT

<u>Date</u>	Amount(s)	Issuing Entity, County, Type of Debt, Purpose	Rating(s) <u>Enhancmt</u>	Type of Sale	f <u>Role Participant</u>	Maturity Date/ <u>Type</u>	<u>Interest</u>
01-17-200	08 \$4,870,000	Etiwanda School District CFD No 2001-1 San Bernardino CDIAC Number: 2008-0013 Limited tax obligation bond K-12 School Facility Silver Ridge Refunding	NR Ins	Neg	(BC) Stradling Yocca (EN) Assured Guaranty Corp (PU) Etiwanda School Dist PFA (TR) US Bank NA	09-15-32 Serial	TIC: 4.919 NIC:

LOCAL OBLIGOR INFORMATION

A. FUND BA	LANCES		Authority	B. DELINQUENCY	C. TEETER PLAN		
	Principal Amt	Minimum Bond	Capitalized	Bond Reserve	Reserve		
<u>Year</u>	Outstanding	Reserve	Interest	Fund	Fund (%)	Rate(%)	Teeter Plan Participant
11/12	\$4,530,000	\$346,883	\$0	\$351,034	7.73	0.91	N

<u>Issuing Authority</u>	<u>CDIAC Nbr</u>		
Etiwanda School District Public Financing Authority	2008-0010	\$62.295,000.00	

2012 MARKS ROOS FISCAL STATUS REPORT

<u>Date</u>	Amount(s)	Issuing Entity, County, Type of Debt, Purpose	Rating(s) Enhancmt	Type of Sale	Role Participant	Maturity Date/ <u>Type</u>	Interest
01-17-2008	\$6,825,000	Etiwanda School District CFD No 3 San Bernardino CDIAC Number: 2008-0066 Limited tax obligation bond K-12 School Facility Terra Vista Refunding	NR Ins	Neg	(BC) Stradling Yocca (EN) Assured Guaranty Corp (PU) Etiwanda School Dist PFA (TR) US Bank NA	09-15-18 Serial	TIC: 3.755 NIC:

LOCAL OBLIGOR INFORMATION

A. FUND BALANCES					Authority	B. DELINQUENCY	C. TEETER PLAN
	Principal Amt	Minimum Bond	Capitalized	Bond Reserve	Reserve		
<u>Year</u>	Outstanding	Reserve	Interest	<u>Fund</u>	Fund (%)	Rate(%)	Teeter Plan Participant
11/12	\$4,565,000	\$486,134	\$0	\$491,952	10.83	1.02	Y

Issuing Authority	CDIAC Nbr	Principal Amt
Etiwanda School District Public Financing Authority	2008-0010	\$62,295,000.00

2012 MARKS ROOS FISCAL STATUS REPORT

<u>Date</u>	Amount(s)	Issuing Entity, County, Type of Debt, Purpose	Rating(s) Enhancmt	Type of <u>Sale</u>	Role Participant	Maturity Date/ <u>Type</u>	<u>Interest</u>
01-17-2008	\$6,440,000	Etiwanda School District CFD No 4 San Bernardino CDIAC Number: 2008-0067 Limited tax obligation bond K-12 School Facility Refunding	NR	Neg	(BC) Stradling Yocca (EN) Assured Guaranty Corp (PU) Etiwanda School Dist PFA (TR) US Bank NA	09-15-24 Serial	TIC: 4.354 NIC:

LOCAL OBLIGOR INFORMATION

A. FUND BALANCES	Authority	B. DELINQUENCY	C. TEETER PLAN
	Authority		

	Principal Amt	Minimum Bond	Capitalized	Bond Reserve	Reserve		
<u>Year</u>	Outstanding	Reserve	Interest	Fund	Fund (%)	Rate(%)	Teeter Plan Participant
11/12	\$5,425,000	\$458,711	\$0	\$464,201	10.22	1 36	N

<u>Issuing Authority</u>	CDIAC Nbr	Principal Amt
Etiwanda School District Public Financing Authority	2008-0010	\$62,295,000.00

2012 MARKS ROOS FISCAL STATUS REPORT

<u>Date</u>	Amount(s)	Issuing Entity, <u>County, Type of Debt, Purpose</u>	Rating(s) <u>Enhancmt</u>	Type of <u>Sale</u>	Role Participant	Maturity Date/ <u>Type</u>	<u>Interest</u>
01-17-2008	\$14,680,000	Etiwanda School District CFD No 7 San Bernardino CDIAC Number: 2008-0068 Limited tax obligation bond K-12 School Facility Refunding	NR Ins	Neg	(BC) Stradling Yocca (EN) Assured Guaranty Corp (PU) Etiwanda School Dist PFA (TR) US Bank NA	09-15-31 Serial	TIC: 4.354 NIC:

LOCAL OBLIGOR INFORMATION

A. FUND BALANCES		B. DELINQUENCY	C. TEETER PLAN
	Authority	•	

	Principal Amt	Minimum Bond	Capitalized	Bond Reserve	Reserve		
<u>Year</u>	Outstanding	Reserve	Interest	Fund	Fund (%)	Rate(%)	Teeter Plan Participant
11/12	\$13,550,000	\$1,045,634	\$0	\$1,058,148	23.29	1.02	N

Issuing Authority	CDIAC Nbr	Principal Amt
Etiwanda School District Public Financing Authority	2008-0010	\$62,295,000.00

2012 MARKS ROOS FISCAL STATUS REPORT

<u>Date</u>	Amount(s)	Issuing Entity, <u>County, Type of Debt, Purpose</u>	Rating(s) Enhancmt	Type of <u>Sale</u>	Role Participant	Maturity Date/ <u>Type</u>	<u>Interest</u>
01-17-2008	\$7,565,000	Etiwanda School District CFD No 8 San Bernardino CDIAC Number: 2008-0069 Limited tax obligation bond K-12 School Facility	NR Ins	Neg	(BC) Stradling Yocca (EN) Assured Guaranty Corp (PU) Etiwanda School Dist PFA (TR) US Bank NA	09-15-32 Serial	TIC: 4.926 NIC:
		Refunding					

LOCAL OBLIGOR INFORMATION

A. FUND BALANCES		B. DELINQUENCY	C. TEETER PLAN
	Authority	•	

	Principal Amt	Minimum Bond	Capitalized	Bond Reserve	Reserve		
<u>Year</u>	Outstanding	Reserve	Interest	Fund	Fund (%)	Rate(%)	Teeter Plan Participant
11/12	\$6,920,000	\$538,843	\$0	\$545,292	12	1.3	N

Issuing Authority	CDIAC Nbr	Principal Amt
Etiwanda School District Public Financing Authority	2008-0010	\$62,295,000.00

2012 MARKS ROOS FISCAL STATUS REPORT

<u>Date</u>	Amount(s)	Issuing Entity, <u>County, Type of Debt, Purpose</u>	Rating(s) <u>Enhancmt</u>	Type of Sale	Role Participant	Maturity Date/ <u>Type</u>	<u>Interest</u>
07-29-2005	\$28,020,000	Fontana Public Financing Authority San Bernardino CDIAC Number: 2005-1358 Revenue bond	S:AAA/BBB-	Neg	(BC) Orrick Herrington (FA) CSG Advisors (EN) Ambac (TR) US Bank NA	09-01-30 Comb	TIC: NIC:4.348
		Multiple Capital Improvements, Public Works Sr Ser A CFD Nos 7 & 12	Ins		(UW) Stone & Youngberg		

YEARLY FISCAL STATUS REPORT INFORMATION

A. FUND BALANCES

B. ISSUANCE FEE

 Year
 Outstanding
 Reserve
 Interest
 Fund
 Issuance Cost

 11/12
 \$22,570,000
 \$1,780,531
 \$0
 \$2,020,401
 \$0

NR

C. TEETER PLAN D. INVESTMENT CONTRACT (Current Year Only) E. PROFESSIONAL SERVICE FEE (Current Year Only)

MaturityCommissionInterestService<u>Date</u><u>Amount</u><u>Earn</u><u>Type of Service</u><u>Amount</u>

NR

F. LOCAL OBLIGORS

Ν

Teeter Plan Participant

			Purchase or	Loan Amount		Current Year	Delin	quency	
Type	<u>Issuer</u>	Date of Loan	Loan Amount	Outstanding	CDIAC Nbr	Admin Fees	Rate	Reported	Tax Type
Purchase	Fontana CFD No 7		\$3,985,000.00		2005-1359				
Purchase	Fontana CFD No 12		\$26,920,000.00		2005-1360				
Purchase	Fontana Public Financing Authority		\$2,885,000.00		2005-1533				
		Total	\$33,790,000.00	\$0.00					

2012 MARKS ROOS FISCAL STATUS REPORT

<u>Date</u>	Amount(s)	Issuing Entity, County, Type of Debt, Purpose	Rating(s) Enhancmt	Type of	f Role Participant	Maturity Date/ <u>Type</u>	Interest
07-29-2005	\$2,885,000	Fontana Public Financing Authority San Bernardino CDIAC Number: 2005-1533 Revenue bond Multiple Capital Improvements, Public Works Sub Ser B CFD Nos 7 & 12	NR	Neg	(BC) Orrick Herrington (FA) CSG Advisors (TR) US Bank NA (UW) Stone & Youngberg	09-01-30 Comb	TIC: NIC:4.348

YEARLY FISCAL STATUS REPORT INFORMATION

B. ISSUANCE FEE A. FUND BALANCES

<u>Year</u> 11/12	Principal Amt Outstanding \$2,450,000	Minimum Bond Reserve \$201,955	Capitalized <u>Interest</u> \$0	Bond Reserve Fund \$312,036	<u>Issuance Cost</u> \$0			
C. TEETER PLAN		D. INVESTMENT C	D. INVESTMENT CONTRACT (Current Year Only)			E. PROFESSIONAL SERVICE FEE (Current Year Only)		
		Maturity	Commission	Interest		Service		
Teeter Plan P	<u>'articipant</u>	<u>Date</u>	Amount	Earn	Type of Service	<u>Amount</u>		
N			NR	NR				

2012 MARKS ROOS FISCAL STATUS REPORT

<u>Date</u>	Amount(s)	Issuing Entity, County, Type of Debt, Purpose	Rating(s) <u>Enhancmt</u>	Type of Sale	f <u>Role Participant</u>	Maturity Date/ <u>Type</u>	<u>Interest</u>
07-29-2005	\$3,985,000	Fontana CFD No 7 San Bernardino CDIAC Number: 2005-1359 Limited tax obligation bond Multiple Capital Improvements, Public Works Country Club Estates Refunding	NR	Neg	(BC) Orrick Herrington (FA) CSG Advisors (PU) Fontana PFA (TR) US Bank NA	09-01-28 Serial	TIC: NIC:4.301

LOCAL OBLIGOR INFORMATION

A. FUND BALANCES						B. DELINQUENCY	C. TEETER PLAN
	Principal Amt	Minimum Bond	Capitalized	Bond Reserve	Authority Reserve		
<u>Year</u>	Outstanding	Reserve	<u>Interest</u>	Fund	Fund (%)	Rate(%)	Teeter Plan Participant
11/12	\$3,245,000	\$412,036	\$0	\$312,036		0.86	N

Issuing Authority	CDIAC Nbr	Principal Amt
Fontana Public Financing Authority	2005-1358	\$28,020,000.00

2012 MARKS ROOS FISCAL STATUS REPORT

<u>Date</u>	Amount(s)	Issuing Entity, <u>County, Type of Debt, Purpose</u>	Rating(s) <u>Enhancmt</u>	Type of <u>Sale</u>	f <u>Role Participant</u>	Maturity Date/ <u>Type</u>	<u>Interest</u>
07-29-2005	\$26,920,000	Fontana CFD No 12 San Bernardino CDIAC Number: 2005-1360 Limited tax obligation bond Multiple Capital Improvements, Public Works Sierra Lakes Ser A & B Refunding	NR	Neg	(BC) Orrick Herrington (FA) CSG Advisors (PU) Fontana PFA (TR) US Bank NA	09-01-30 Serial	TIC: NIC:4.415

LOCAL OBLIGOR INFORMATION

A. FUND BALANCES						B. DELINQUENCY	C. TEETER PLAN		
					Authority	_			
	Principal Amt	Minimum Bond	Capitalized	Bond Reserve	Reserve				
<u>Year</u>	Outstanding	Reserve	Interest	Fund	Fund (%)	<u>Rate(%)</u>	Teeter Plan Participant		
11/12	\$22,570,000	\$2,020,401		\$312,036		1.05	N		

<u>Issuing Authority</u>	CDIAC Nbr	Principal Amt
Fontana Public Financing Authority	2005-1358	\$28,020,000.00



2012 MARKS ROOS FISCAL STATUS REPORT

<u>Date</u>	Amount(s)	Issuing Entity, County, Type of Debt, Purpose	Rating(s) Enhancmt	Type of <u>Sale</u>	Role Participant	Maturity Date/ <u>Type</u>	<u>Interest</u>
08-30-2007	\$132,150,000	Hesperia Public Financing Authority San Bernardino CDIAC Number: 2007-1217 Revenue bond Redevelopment, Multiple Purposes No 1, 2 & Hsg Series A	M:Aaa/Baa1	Neg	(BC) Jones Hall (EN) XL Capital Assurance (TR) Union Bank of CA (UW) Banc of America Sec	09-01-37 Comb	TIC: NIC:5.301

YEARLY FISCAL STATUS REPORT INFORMATION

A. FUND BALANCES

B. ISSUANCE FEE

C. TEI	ETER PLAN	D. INVESTMENT	CONTRACT (Current	t Year Only)	E. PROFESSIONAL SERVICE FEE (Current Year Only)
11/12	\$107,040,000	\$9,733,793	\$0	\$9,442,004	\$0
<u>Year</u>	Principal Amt Outstanding	Minimum Bond Reserve	Capitalized <u>Interest</u>	Bond Reserve Fund	Issuance Cost

MaturityCommissionInterestServiceDateAmountEarnType of ServiceAmount\$0\$0Fiscal Agent\$2,953

F. LOCAL OBLIGORS

Teeter Plan Participant

N

			Purchase or	Loan Amount		Current Year	Delir	quency	
Type	<u>Issuer</u>	Date of Loan	Loan Amount	Outstanding	CDIAC Nbr	Admin Fees	Rate	Reported	Tax Type
Loan	Hesperia Community Redevelopment	09-12-2007	\$45,975,000.00	\$32,146,781.00			0	06-30-2012	Property Tax Incremen
Loan	Hesperia Community Redevelopment	09-12-2007	\$81,235,000.00	\$69,953,219.00			0	06-30-2014	Property Tax Incremen
Loan	Hesperia Community Redevelopment	09-12-2007	\$4,940,000.00	\$4,940,000.00			0	06-30-2012	Property Tax Incremen
Purchase	Hesperia Public Financing Authority		\$22,170,000.00		2007-1218				
		Total	\$154,320,000.00	\$107,040,000.00					

2012 MARKS ROOS FISCAL STATUS REPORT

E. PROFESSIONAL SERVICE FEE (Current Year Only)

<u>Date</u>	Amount(s)	Issuing Entity, County, Type of Debt, Purpose	Rating(s) Enhancmt	Type of <u>Sale</u>	Role Participant	Maturity Date/ <u>Type</u>	<u>Interest</u>
08-30-2007	\$22,170,000	Hesperia Public Financing Authority San Bernardino CDIAC Number: 2007-1218 Revenue bond Redevelopment, Multiple Purposes No 1, 2 & Hsg Series B Federally Taxable	M:Aaa/Baa1	Neg	(BC) Jones Hall (EN) XL Capital Assurance (TR) Union Bank of CA (UW) Banc of America Sec	09-01-21 Term	TIC: 5.301 NIC:

YEARLY FISCAL STATUS REPORT INFORMATION

B. ISSUANCE FEE A. FUND BALANCES

	Principal Amt	Minimum Bond	Capitalized	Bond Reserve	
Year	Outstanding	Reserve	<u>Interest</u>	<u>Fund</u>	Issuance Cost
11/12	\$15,480,000	\$1,699,129	\$0	\$1.699.129	\$0

C. TEETER PLAN D. INVESTMENT CONTRACT (Current Year Only)

Service Maturity Commission Interest Type of Service **Teeter Plan Participant Amount Date Amount Earn** NR NR Fiscal Agent \$3,163

F. LOCAL OBLIGORS

			Purchase or	Loan Amount		Current Year	Delir	quency	
Type	Issuer	Date of Loan	Loan Amount	Outstanding	CDIAC Nbr	Admin Fees	Rate	Reported	Tax Type
Loan	Hesperia Community Redevelopment	09-12-2007	\$765,000.00	\$445,000.00			0	06-30-2012	Property Tax Incremen
Loan	Hesperia Community Redevelopment	09-12-2007	\$11,395,000.00	\$10,385,000.00			0	06-30-2012	Property Tax Incremen
Loan	Hesperia Community Redevelopment	09-12-2007	\$10,010,000.00	\$4,650,000.00			0	06-30-2012	Property Tax Incremen
		Total	\$22,170,000.00	\$15,480,000.00					

2012 MARKS ROOS FISCAL STATUS REPORT

Tax Type

<u>Date</u>	Amount(s)	Issuing Entity, County, Type of Debt, Purpose	Rating(s) Enhancmt	Type of <u>Sale</u>	Role Participant	Maturity Date/ <u>Type</u>	<u>Interest</u>
02-07-2002	\$35,290,000	Ontario Redevelopment Financing Authority San Bernardino CDIAC Number: 2002-0096 Revenue bond Redevelopment, Multiple Purposes Project No 1, Center City & Cimarron Refunding	S:AAA M:Aaa Ins	Neg	(BC) Stradling Yocca (FA) CSG Advisors (EN) MBIA Corp (TR) State Street Bank Corp (UW) RBC Dain Rauscher	08-01-21 Comb	TIC: NIC:4.483

YEARLY FISCAL STATUS REPORT INFORMATION

A. FUND BALANCES	B. ISSUANCE FEE
------------------	-----------------

	Principal Amt	Minimum Bond	Capitalized	Bond Reserve	
<u>Year</u>	Outstanding	Reserve	Interest	<u>Fund</u>	Issuance Cost
11/12	\$19,665,000		NR	NR	

NR

E. PROFESSIONAL SERVICE FEE (Current Year Only) C. TEETER PLAN D. INVESTMENT CONTRACT (Current Year Only)

> Service Commission Maturity Interest **Type of Service Amount Date Earn Amount** NR

Ν

Teeter Plan Participant

F. LOCAL OBLIGORS Purchase or **Current Year** Delinquency Loan Amount **Date of Loan** Loan Amount Outstanding CDIAC Nbr Admin Fees Rate Reported **Type Issuer**

Purchase Ontario Redevelopment Agency \$25,495,000.00 2002-0097 Purchase Ontario Redevelopment Agency \$7,730,000.00 2002-0098 Purchase Ontario Redevelopment Agency \$2,065,000.00 2002-0099 \$0.00 \$35,290,000.00 Total

2012 MARKS ROOS FISCAL STATUS REPORT

<u>Date</u>	Amount(s)	Issuing Entity, County, Type of Debt, Purpose	Rating(s) <u>Enhancmt</u>	Type o <u>Sale</u>	f <u>Role Participant</u>	Maturity Date/ <u>Type</u>	<u>Interest</u>
02-07-2002	\$25,495,000	Ontario Redevelopment Agency San Bernardino CDIAC Number: 2002-0097 Tax allocation bond Redevelopment, Multiple Purposes Project No 1 Refunding	NR	Neg	(BC) Stradling Yocca (FA) CSG Advisors (TR) State Street Bank Corp (UW) Ontario RDA FA	08-01-17 Serial	TIC: NIC:4.392

LOCAL OBLIGOR INFORMATION

A. FUND BALANCES		B. DELINQUENCY	C. TEETER PLAN
	Authority	•	

Capitalized Reserve **Minimum Bond Bond Reserve**

Principal Amt Year Outstanding Reserve Interest Fund Fund (%) Rate(%) **Teeter Plan Participant** 11/12 \$14,755,700 \$9,451,504 \$9,454,318

D. AUTHORITY

Issuing Authority CDIAC Nbr Principal Amt Ontario Redevelopment Financing Authority 2002-0096 \$35,290,000.00

2012 MARKS ROOS FISCAL STATUS REPORT

<u>Date</u>	Amount(s)	Issuing Entity, County, Type of Debt, Purpose	Rating(s) Enhancmt	Type of <u>Sale</u>	Role Participant	Maturity Date/ <u>Type</u>	Interest
02-07-2002	\$7,730,000	Ontario Redevelopment Agency San Bernardino CDIAC Number: 2002-0098 Tax allocation bond Redevelopment, Multiple Purposes Center City Refunding	NR	Neg	(BC) Stradling Yocca (FA) CSG Advisors (TR) State Street Bank Corp (UW) Ontario RDA FA	08-01-21 Serial	TIC: NIC:4.712

LOCAL OBLIGOR INFORMATION

A. FUND BALANCES		B. DELINQUENCY	C. TEETER PLAN
	Authority	•	

Capitalized Reserve **Principal Amt Minimum Bond Bond Reserve Year** Outstanding Reserve Interest Fund Fund (%) Rate(%) **Teeter Plan Participant** 11/12 \$5,550,000 \$723,481 \$723,481

D. AUTHORITY

Issuing AuthorityCDIAC NbrPrincipal AmtOntario Redevelopment Financing Authority2002-0096\$35,290,000.00



2012 MARKS ROOS FISCAL STATUS REPORT

<u>Date</u>	Amount(s)	Issuing Entity, County, Type of Debt, Purpose	Rating(s) <u>Enhancmt</u>	Type of Sale	f <u>Role Participant</u>	Maturity Date/ <u>Type</u>	<u>Interest</u>
01-18-2012	\$15,970,000	Rancho Cucamonga Public Financing Authority San Bernardino CDIAC Number: 2012-0001 Revenue bond Multiple Capital Improvements, Public Works CFD Nos 2000-01, 2000-02 & 2001-01	NR	Neg	(BC) Best Best & Krieger (FA) Fieldman Rolapp (TR) Wells Fargo Bank NA (UW) Stifel Nicolaus & Co Inc	09-01-31 Comb	TIC: 4.81 NIC:

YEARLY FISCAL STATUS REPORT INFORMATION

A. FUND BALANCES B. ISS	SSUANCE FEE
-------------------------	-------------

	Principal Amt	Minimum Bond	Capitalized	Bond Reserve		
Year	Outstanding	Reserve	<u>Interest</u>	<u>Fund</u>	Issuance Cost	
11/12	\$15,970,000	\$1,382,678	\$0	\$1,382,678	\$304,028	
C. TEETER PI	LAN	D. INVESTMENT CO	NTRACT (Current Year C	Only)	E. PROFESSIONAL SEI	RVICE FEE (Current Year Only)
		Maturity	Commission	Interest		Service
Teeter Plan Par	ticipant	<u>Date</u>	Amount	<u>Earn</u>	Type of Service	<u>Amount</u>
N			NR	NR	Disclosure	\$55,000
					Special Tax Consultan	\$36,093
					Financial Advisor	\$46,813
					Bond Counsel	\$76,000
					Fiscal Agent	\$11.150

F. LOCAL OBLIGORS

			Purchase or	Loan Amount		Current Year	Delin	quency	
Type	<u>Issuer</u>	Date of Loan	Loan Amount	Outstanding	CDIAC Nbr	Admin Fees	Rate	Reported	Tax Type
Purchase	Rancho Cucamonga CFD No 2000-01		\$658,000.00		2012-0002				
Purchase	Rancho Cucamonga CFD No 2000-02		\$5,407,000.00		2012-0003				
Purchase	Rancho Cucamonga CFD No 2001-01		\$9,093,000.00		2012-0004				
Purchase	Rancho Cucamonga CFD No 2001-01		\$812,000.00		2012-0005				
		Total	\$15,970,000.00	\$0.00					

2012 MARKS ROOS FISCAL STATUS REPORT

		Issuing Entity,	Rating(s)	Type o	f	Maturity Date/	
<u>Date</u>	Amount(s)	County, Type of Debt, Purpose	<u>Enhancmt</u>	<u>Sale</u>	Role Participant	<u>Type</u>	<u>Interest</u>
01-18-2012	\$658,000	Rancho Cucamonga CFD No 2000-01 San Bernardino CDIAC Number: 2012-0002 Limited tax obligation bond Multiple Capital Improvements, Public Works South Etiwanda Federally Taxable Refunding	NR	Neg	(BC) Best Best & Krieger (FA) Fieldman Rolapp (PU) Rancho Cucamonga PFA (TR) Wells Fargo Bank NA	09-01-25 Serial	TIC: 4.481 NIC:

LOCAL OBLIGOR INFORMATION

A. FUND BALANCES	Authority	B. DELINQUENCY	C. TEETER PLAN
	indicity		

	Principal Amt	Minimum Bond	Capitalized	Bond Reserve	Reserve		
<u>Year</u>	Outstanding	Reserve	<u>Interest</u>	Fund	Fund (%)	Rate(%)	<u>Teeter Plan Participant</u>
11/12	\$658,000	\$65,800	\$0	\$65,800			N

<u>Issuing Authority</u>	CDIAC Nbr	Principal Amt
Rancho Cucamonga Public Financing Authority	2012-0001	\$15,970,000.00

2012 MARKS ROOS FISCAL STATUS REPORT

<u>Date</u>	Amount(s)	Issuing Entity, County, Type of Debt, Purpose	Rating(s) Enhancmt	Type of Sale	f <u>Role Participant</u>	Maturity Date/ <u>Type</u>	Interest
01-18-2012	\$5,407,000	Rancho Cucamonga CFD No 2000-02 San Bernardino CDIAC Number: 2012-0003 Limited tax obligation bond Multiple Capital Improvements, Public Works RC Corp Pk Federally Taxable Refunding	NR	Neg	(BC) Best Best & Krieger (FA) Fieldman Rolapp (PU) Rancho Cucamonga PFA (TR) Wells Fargo Bank NA	09-01-25 Serial	TIC: 4.96 NIC:

LOCAL OBLIGOR INFORMATION

A. FUND BALANCES		B. DELINQUENCY	C. TEETER PLAN
	Authority	•	

	Principal Amt	Minimum Bond	Capitalized	Bond Reserve	Reserve		
<u>Year</u>	Outstanding	Reserve	Interest	<u>Fund</u>	Fund (%)	Rate(%)	Teeter Plan Participant
11/12	\$5,407,000	\$540,700	\$0	\$540,700			N

<u>Issuing Authority</u>	CDIAC Nbr	Principal Amt
Rancho Cucamonga Public Financing Authority	2012-0001	\$15,970,000.00

2012 MARKS ROOS FISCAL STATUS REPORT

<u>Date</u>	Amount(s)	Issuing Entity, County, Type of Debt, Purpose	Rating(s) <u>Enhancmt</u>	Type of Sale	f <u>Role Participant</u>	Maturity Date/ <u>Type</u>	Interest
01-18-2012	\$9,093,000	Rancho Cucamonga CFD No 2001-01 San Bernardino CDIAC Number: 2012-0004 Limited tax obligation bond Multiple Capital Improvements, Public Works Imp Area No 1 & No 2 Series A Federally Taxable Refunding	NR	Neg	(BC) Best Best & Krieger (FA) Fieldman Rolapp (PU) Rancho Cucamonga PFA (TR) Wells Fargo Bank NA	09-01-31 Serial	TIC: 4.966 NIC:

LOCAL OBLIGOR INFORMATION

A. FUND BALANCES		B. DELINQUENCY	C. TEETER PLAN
	Authority		
	D		

	Principal Amt	Minimum Bond	Capitalized	Bond Reserve	Reserve		
Year	Outstanding	Reserve	<u>Interest</u>	Fund	Fund (%)	Rate(%)	Teeter Plan Participant
11/12	\$9,093,000	\$709,358	\$0	\$709,358			N

<u>Issuing Authority</u>	CDIAC Nbr	<u>Principal Amt</u>
Rancho Cucamonga Public Financing Authority	2012-0001	\$15,970,000.00

2012 MARKS ROOS FISCAL STATUS REPORT

<u>Date</u>	Amount(s)	Issuing Entity, County, Type of Debt, Purpose	Rating(s) <u>Enhancmt</u>	Type of	f <u>Role Participant</u>	Maturity Date/ <u>Type</u>	Interest
01-18-2012	\$812,000	Rancho Cucamonga CFD No 2001-01 San Bernardino CDIAC Number: 2012-0005 Limited tax obligation bond Multiple Capital Improvements, Public Works Imp Area No 3 Series B Federally Taxable Refunding	NR	Neg	(BC) Best Best & Krieger (FA) Fieldman Rolapp (PU) Rancho Cucamonga PFA (TR) Wells Fargo Bank NA	09-01-31 Serial	TIC: 4.97 NIC:

LOCAL OBLIGOR INFORMATION

A. FUND BALANCES	Authority	B. DELINQUENCY	C. TEETER PLAN
	indicity		

	Principal Amt	Minimum Bond	Capitalized	Bond Reserve	Reserve		
Year	Outstanding	Reserve	Interest	Fund	Fund (%)	Rate(%)	Teeter Plan Participant
11/12	\$812,000	\$66,820	\$0	\$66,820			N

Issuing Authority	CDIAC Nbr	Principal Amt
Rancho Cucamonga Public Financing Authority	2012-0001	\$15,970,000.00

2012 MARKS ROOS FISCAL STATUS REPORT

<u>Date</u>	Amount(s)	Issuing Entity, <u>County, Type of Debt, Purpose</u>	Rating(s) Enhancmt	Type of <u>Sale</u>	f <u>Role Participant</u>	Maturity Date/ <u>Type</u>	<u>Interest</u>
04-02-1998	\$27,590,000	San Bernardino Joint Powers Financing Authority San Bernardino CDIAC Number: 1998-0083 Tax allocation bond Redevelopment, Multiple Purposes Central City Merged Refunding	S:AAA M:Aaaa F:AAA Ins	Neg	(BC) Sabo & Green (EN) Ambac (TR) US Bank Corp Trust (UW) Miller & Schroeder	07-01-20 Comb	TIC: NIC: 5.284

YEARLY FISCAL STATUS REPORT INFORMATION

A. FUND BALANCES	B. ISSUANCE FEE
------------------	-----------------

	Principal Amt	Minimum Bond	Capitalized	Bond Reserve	
<u>Year</u>	Outstanding	Reserve	Interest	<u>Fund</u>	Issuance Cost
11/12	\$14,990,000	\$2,096,137	\$11	\$2,096,137	

C. TEETER PLAN D. INVESTMENT CONTRACT (Current Year Only) E. PROFESSIONAL SERVICE FEE (Current Year Only)

Maturity Commission Interest Service Amount

Teeter Plan Participant Date Amount Earn Type of Service Amount NR NR

F. LOCAL OBLIGORS

			Purchase or	Loan Amount		Current Year	Delinquency		
Type	<u>Issuer</u>	Date of Loan	Loan Amount	Outstanding	CDIAC Nbr	Admin Fees	Rate	Reported	Tax Type
Loan	San Bernardino Redevelopment Agency	03-01-1998	\$27,590,000.00	\$14,990,000.00			6	06-30-2010	Tax Increment
		Total	\$27,590,000.00	\$14,990,000.00					

2012 MARKS ROOS FISCAL STATUS REPORT

<u>Date</u>	Amount(s)	Issuing Entity, County, Type of Debt, Purpose	Rating(s) <u>Enhancmt</u>	Type of	f <u>Role Participant</u>	Maturity Date/ <u>Type</u>	<u>Interest</u>
01-24-2002	\$3,635,000	San Bernardino Joint Powers Financing Authority San Bernardino CDIAC Number: 2001-2096 Tax allocation bond Redevelopment, Multiple Purposes Mt Vernon	NR	Neg	(BC) Lewis D'Amato Brisbois (FA) Connolly Capital Group (TR) US Bank NA (UW) Kinsell Newcomb	12-01-31 Comb	TIC: NIC:6.366

YEARLY FISCAL STATUS REPORT INFORMATION

A. FUND BALANCES

B. ISSUANCE FEE

YearOutstandingReserveInterestFundIssuance Cost11/12\$3,020,000\$263,658\$2\$263,658

NR

1/1/2031

C. TEETER PLAN D. INVESTMENT CONTRACT (Current Year Only) E. PROFESSIONAL SERVICE FEE (Current Year Only)

MaturityCommissionInterestService<u>Date</u><u>Amount</u><u>Earn</u><u>Type of Service</u><u>Amount</u>

NR

F. LOCAL OBLIGORS

Teeter Plan Participant

Ν

			Purchase or	Loan Amount		Current Year	Delinquency		
Type	<u>Issuer</u>	Date of Loan	Loan Amount	Outstanding	CDIAC Nbr	Admin Fees	Rate	Reported	Tax Type
Loan	San Bernardino Redevelopment Agency	01-01-2002	\$3,635,000.00	\$3,020,000.00			6	06-30-2010	Tax Increment
		Total	\$3,635,000.00	\$3,020,000.00					

2012 MARKS ROOS FISCAL STATUS REPORT

<u>Date</u>	Amount(s)	Issuing Entity, County, Type of Debt, Purpose	Rating(s) Enhancmt	Type of <u>Sale</u>	Role Participant	Maturity Date/ <u>Type</u>	<u>Interest</u>
04-09-2002	\$30,330,000	San Bernardino Joint Powers Financing Authority San Bernardino CDIAC Number: 2002-0265 Tax allocation bond Redevelopment, Multiple Purposes	NR	Neg	(BC) Lewis D'Amato Brisbois (FA) Connolly Capital Group (TR) US Bank NA (UW) Kinsell Newcomb	04-01-26 Comb	TIC: NIC:6.342

YEARLY FISCAL STATUS REPORT INFORMATION

Refunding

A. FUND BALANCES

Year Outstanding Reserve Interest Fund Issuar 11/12 \$21,205,000 \$2,685,267 \$12 \$2,685,267	ance Cost
---	-----------

C. TEETER PLAN D. INVESTMENT CONTRACT (Current Year Only) E. PROFESSIONAL SERVICE FEE (Current Year Only)

Maturity Commission Interest Service

Teeter Plan ParticipantDateAmountEarnType of ServiceAmountNNRNR

F. LOCAL OBLIGORS

			Purchase or	Loan Amount		Current Year	Delin	quency	
Type	Issuer	Date of Loan	Loan Amount	Outstanding	CDIAC Nbr	Admin Fees	Rate	Reported	Tax Type
Loan	San Bernardino Redevelopment Agency	04-01-2002	\$30,330,000.00	\$21,205,000.00			6	06-30-2010	Tax Increment
		Total	\$30,330,000.00	\$21,205,000.00					

2012 MARKS ROOS FISCAL STATUS REPORT

<u>Date</u>	Amount(s)	Issuing Entity, County, Type of Debt, Purpose	Rating(s) Enhancmt	Type of <u>Sale</u>	Role Participant	Maturity Date/ <u>Type</u>	Interest
09-30-2005	\$55,800,000	San Bernardino Joint Powers Financing Authority San Bernardino CDIAC Number: 2005-1703 Tax allocation bond Redevelopment, Multiple Purposes Central City North Series A Refunding	S:AAA M:Aaa Ins	Neg	(BC) Lewis Brisbois Bisgaard (FA) Connolly Capital Group (EN) FSA (TR) US Bank NA (UW) Kinsell Newcomb	10-01-25 Serial	TIC: NIC:4.255

YEARLY FISCAL STATUS REPORT INFORMATION

A. FUND BALANCES B.	B. ISSUANCE FEE
---------------------	-----------------

	Principal Amt	Minimum Bond	Capitalized	Bond Reserve	
Year	Outstanding	Reserve	<u>Interest</u>	<u>Fund</u>	Issuance Cost
11/12	\$42,624,266	\$5,100,919	\$22	\$5,100,919	

C. TEETER PLAN D. INVESTMENT CONTRACT (Current Year Only) E. PROFESSIONAL SERVICE FEE (Current Year Only)

Maturity Commission Interest Service Amount

Teeter Plan Participant Date Amount Earn Type of Service Amount NR NR

F. LOCAL OBLIGORS

			Purchase or	Loan Amount		Current Year	Delin	quency	
Type	<u>Issuer</u>	Date of Loan	Loan Amount	Outstanding	CDIAC Nbr	Admin Fees	Rate	Reported	Tax Type
Loan	San Bernardino Redevelopment Agency	09-01-2005	\$55,800,000.00	\$42,624,265.51			6	06-30-2010	Tax Increment
		Total	\$55,800,000.00	\$42,624,265.51					

2012 MARKS ROOS FISCAL STATUS REPORT

<u>Date</u>	Amount(s)	Issuing Entity, County, Type of Debt, Purpose	Rating(s) Enhancmt	Type of <u>Sale</u>	Role Participant	Maturity Date/ <u>Type</u>	Interest
09-30-2005	\$21,105,000	San Bernardino Joint Powers Financing Authority San Bernardino CDIAC Number: 2005-1704 Tax allocation bond Redevelopment, Multiple Purposes Central City North Series B Refunding	S:AAA M:Aaa Ins	Neg	(BC) Lewis Brisbois Bisgaard (FA) Connolly Capital Group (EN) FSA (TR) US Bank NA (UW) Kinsell Newcomb	10-01-25 Serial	TIC: NIC:4.255

YEARLY FISCAL STATUS REPORT INFORMATION

A. FUND BALANCES	B. ISSUANCE FEE
------------------	-----------------

	Principal Amt	Minimum Bond	Capitalized	Bond Reserve	
<u>Year</u>	Outstanding	Reserve	<u>Interest</u>	<u>Fund</u>	Issuance Cost
11/12	\$16,007,219	\$1,942,801	\$8	\$1,942,801	

NR

C. TEETER PLAN D. INVESTMENT CONTRACT (Current Year Only) E. PROFESSIONAL SERVICE FEE (Current Year Only)

Maturity Commission Interest Service

<u>Date</u> Amount Earn Type of Service Amount

NR

F. LOCAL OBLIGORS

Teeter Plan Participant

Ν

			Purchase or	Loan Amount		Current Year	Delin	quency	
Type	<u>Issuer</u>	Date of Loan	Loan Amount	Outstanding	CDIAC Nbr	Admin Fees	Rate	Reported	Tax Type
Loan	San Bernardino Redevelopment Agency	09-10-2005	\$21,105,000.00	\$16,007,219.25			6	06-30-2010	Tax Increment
		Total	\$21,105,000,00	\$16.007.219.25					

2012 MARKS ROOS FISCAL STATUS REPORT

Current Year

<u>Date</u>	Amount(s)	Issuing Entity, County, Type of Debt, Purpose	Rating(s) <u>Enhancmt</u>	Type of	f <u>Role Participant</u>	Maturity Date/ <u>Type</u>	<u>Interest</u>
04-26-2006	\$28,665,000	San Bernardino Joint Powers Financing Authority San Bernardino CDIAC Number: 2006-0238 Tax allocation bond Redevelopment, Multiple Purposes Downtown Area (Central City North) Federally Taxable	S:AAA/A- Ins	Neg	(BC) Lewis Brisbois Bisgaard (FA) Connolly Capital Group (EN) Ambac (TR) US Bank NA (UW) Kinsell Newcomb	05-01-27 Comb	TIC: NIC:6.162

YEARLY FISCAL STATUS REPORT INFORMATION

B. ISSUANCE FEE A. FUND BALANCES

Minimum Bond Capitalized **Bond Reserve Principal Amt Year Outstanding** Reserve **Interest** Fund **Issuance Cost** 11/12 \$21,720,000 \$2,634,491 \$65,591 \$2,634,491

C. TEETER PLAN D. INVESTMENT CONTRACT (Current Year Only) E. PROFESSIONAL SERVICE FEE (Current Year Only)

> Service Maturity Commission Interest **Type of Service Amount Date Amount Earn**

Teeter Plan Participant Ν

NR NR

F. LOCAL OBLIGORS

Purchase or Delinquency Loan Amount **Type Issuer** Date of Loan Loan Amount Outstanding CDIAC Nbr Admin Fees Rate Reported Tax Type 04-01-2006 06-30-2010 Tax Increment Loan San Bernardino Redevelopment Agency \$28,665,000.00 \$21,720,000.00 \$28,665,000.00 \$21,720,000.00 Total

2012 MARKS ROOS FISCAL STATUS REPORT

<u>Date</u>	Amount(s)	Issuing Entity, <u>County, Type of Debt, Purpose</u>	Rating(s) Enhancmt	Type of <u>Sale</u>	Role Participant	Maturity Date/ <u>Type</u>	<u>Interest</u>
12-23-2010	\$7,065,000	San Bernardino Joint Powers Financing Authority San Bernardino CDIAC Number: 2010-1504 Tax allocation bond Redevelopment, Multiple Purposes "E" Street & Downtown Series A, Recovery Zone Facility Bonds Federally Taxable	S:BBB	Neg	(BC) Lewis Brisbois Bisgaard (TR) US Bank NA (UW) Kinsell Newcomb	04-01-30 Comb	TIC: 5.349 NIC:

YEARLY FISCAL STATUS REPORT INFORMATION

A. FUND BALANCES	B. ISSUANCE FEE
------------------	-----------------

<u>Year</u> 11/12	Principal Amt Outstanding \$6,335,000	Minimum Bond <u>Reserve</u> \$687,819	Capitalized <u>Interest</u> \$6	Bond Reserve <u>Fund</u> \$687,819	<u>Issuance Cost</u>	
C. TEETER PLAN		D. INVESTMENT	D. INVESTMENT CONTRACT (Current Year Only)		E. PROFESSIONAL	SERVICE FEE (Current Year Only)
		Maturity	Commission	Interest		Service
Teeter Plan	Participant	<u>Date</u>	Amount	Earn	Type of Service	<u>Amount</u>

 Teeter Plan Participant
 Date
 Amount
 Earn

 N
 12/1/2030
 \$0
 \$17,611

F. LOCAL OBLIGORS

			Purchase or	Loan Amount		Current Year	Delii	quency	
Type	<u>Issuer</u>	Date of Loan	Loan Amount	Outstanding	CDIAC Nbr	Admin Fees	Rate	Reported	Tax Type
Loan	San Bernardino Redevelopment Agency	12-01-2010	\$7,065,000.00	\$6,335,000.00			6	06-30-2010	Tax Increment
		Total	\$7,065,000.00	\$6,335,000.00					

2012 MARKS ROOS FISCAL STATUS REPORT

<u>Date</u>	Amount(s)	Issuing Entity, County, Type of Debt, Purpose	Rating(s) Enhancmt	Type of Sale	Role Participant	Maturity Date/ <u>Type</u>	<u>Interest</u>
02-09-2011	\$3,220,000	San Bernardino Joint Powers Financing Authority San Bernardino CDIAC Number: 2011-0427 Tax allocation bond Redevelopment, Multiple Purposes Northwest Area Series B	S:BBB	Neg	(BC) Lewis Brisbois Bisgaard (TR) US Bank NA (UW) Kinsell Newcomb	04-01-28 Comb	TIC: NIC:7.516

YEARLY FISCAL STATUS REPORT INFORMATION

A. FUND BALANCES

B. ISSUANCE FEE

 Year
 Outstanding \$2,905,000
 Reserve \$309,619
 Interest \$3
 Fund \$309,619
 Issuance Cost \$309,619

NR

1/1/2028

C. TEETER PLAN D. INVESTMENT CONTRACT (Current Year Only) E. PROFESSIONAL SERVICE FEE (Current Year Only)

MaturityCommissionInterestService<u>Date</u><u>Amount</u><u>Earn</u><u>Type of Service</u><u>Amount</u>

NR

F. LOCAL OBLIGORS

Ν

Teeter Plan Participant

			Purchase or	Loan Amount		Current Year	Delin	quency	
Type	Issuer	Date of Loan	Loan Amount	Outstanding	CDIAC Nbr	Admin Fees	Rate	Reported	Tax Type
Loan	San Bernardino Redevelopment Agency	01-01-2011	\$3,220,000.00	\$2,905,000.00			6	06-30-2010	Tax Increment
		Total	\$3,220,000.00	\$2,905,000.00					



2012 MARKS ROOS FISCAL STATUS REPORT

Issuance Cost

<u>Date</u>	Amount(s)	Issuing Entity, County, Type of Debt, Purpose	Rating(s) <u>Enhancmt</u>	Type o <u>Sale</u>	f <u>Role Participant</u>	Maturity Date/ <u>Type</u>	<u>Interest</u>
09-04-2001	\$25,885,000	Chula Vista Public Financing Authority San Diego CDIAC Number: 2001-1537 Revenue bond Multiple Capital Improvements, Public Works Sr Series A	S:AAA M:Aaa Ins	Neg	(BC) Best Best & Krieger (FA) Sutro & Co (EN) FSA (TR) US Bank Corp Trust (UW) Stone & Youngberg	09-02-17 Serial	TIC: NIC:4.343

YEARLY FISCAL STATUS REPORT INFORMATION

A. FUND BALANCES

B. ISSUANCE FEE

NR

 Year
 Outstanding
 Reserve
 Interest
 Fund

 11/12
 \$10,605,000
 \$1,141,403
 \$0
 \$1,235,054

9/2/2017

C. TEETER PLAN D. INVESTMENT CONTRACT (Current Year Only) E. PROFESSIONAL SERVICE FEE (Current Year Only)

MaturityCommissionInterestService<u>Date</u><u>Amount</u><u>Earn</u><u>Type of Service</u><u>Amount</u>

NR

F. LOCAL OBLIGORS

Teeter Plan Participant

Ν

			Purchase or	Loan Amount		Current Year	Delin	quency	
Type	<u>Issuer</u>	Date of Loan	Loan Amount	Outstanding	CDIAC Nbr	Admin Fees	Rate	Reported	Tax Type
Purchase	Chula Vista Public Financing Authority		\$4,265,000.00		2001-1538				
Purchase	Chula Vista		\$9,705,000.00		2001-1539	\$0.00			
Purchase	Chula Vista		\$20,445,000.00		2001-1540	\$0.00			
		Total	\$34,415,000.00	\$0.00					

2012 MARKS ROOS FISCAL STATUS REPORT

<u>Date</u>	Amount(s)	Issuing Entity, County, Type of Debt, Purpose	Rating(s) <u>Enhancmt</u>	Type of Sale	f <u>Role Participant</u>	Maturity Date/ <u>Type</u>	<u>Interest</u>
09-04-2001	\$4,265,000	Chula Vista Public Financing Authority San Diego CDIAC Number: 2001-1538 Revenue bond Multiple Capital Improvements, Public Works Sub Series B	NR	Neg	(BC) Best Best & Krieger (FA) Sutro & Co (TR) US Bank Corp Trust (UW) Stone & Youngberg	09-01-17 Serial	TIC: NIC:5.479

YEARLY FISCAL STATUS REPORT INFORMATION

A. FUND BALANCES

B. ISSUANCE FEE

<u>Year</u> 11/12	Principal Amt Outstanding \$1,730,000	Minimum Bond Reserve \$382,985	Capitalized <u>Interest</u> \$0	Bond Reserve <u>Fund</u> \$438,310	<u>Issuance Cost</u> \$0	
C. TEETER PLAN		D. INVESTMENT O	D. INVESTMENT CONTRACT (Current Year Only)			SERVICE FEE (Current Year Only)
		Maturity	Commission	Interest		Service
Teeter Plan F	<u>Participant</u>	<u>Date</u>	Amount	<u>Earn</u>	Type of Service	<u>Amount</u>
N		9/2/2017	NR	NR		

2012 MARKS ROOS FISCAL STATUS REPORT

<u>Date</u>	Amount(s)	Issuing Entity, <u>County, Type of Debt, Purpose</u>	Rating(s) <u>Enhancmt</u>	Type of <u>Sale</u>	f <u>Role Participant</u>	Maturity Date/ <u>Type</u>	<u>Interest</u>
09-04-2001	\$9,705,000	Chula Vista San Diego CDIAC Number: 2001-1539 Special assessment bond Multiple Capital Improvements, Public Works ReAD No 2001-2 Refunding	NR	Neg	(BC) Best Best & Krieger (FA) Sutro & Co (TR) US Bank Corp Trust (UW) Chula Vista PFA	09-02-17 Serial	TIC: 5.63 NIC:

LOCAL OBLIGOR INFORMATION

A. FUND BALANCES						B. DELINQUENCY	C. TEETER PLAN
	Principal Amt	Minimum Bond	Capitalized	Bond Reserve	Reserve		
<u>Year</u>	Outstanding	Reserve	Interest	<u>Fund</u>	Fund (%)	Rate(%)	Teeter Plan Participant
11/12	\$4,097,476	\$0	\$0	\$0	32	1.77	N

D. AUTHORITY

Issuing Authority	CDIAC Nbr	Principal Amt
Chula Vista Public Financing Authority	2001-1537	\$25,885,000.00

2012 MARKS ROOS FISCAL STATUS REPORT

<u>Date</u>	Amount(s)	Issuing Entity, County, Type of Debt, Purpose	Rating(s) <u>Enhancmt</u>	Type o <u>Sale</u>	f <u>Role Participant</u>	Maturity Date/ <u>Type</u>	<u>Interest</u>
09-04-2001	\$20,445,000	Chula Vista San Diego CDIAC Number: 2001-1540 Special assessment bond Multiple Capital Improvements, Public Works ReAD No 2001-1 Refunding	NR	Neg	(BC) Best Best & Krieger (FA) Sutro & Co (TR) US Bank Corp Trust (UW) Chula Vista PFA	09-02-17 Serial	TIC: 5.63 NIC:

LOCAL OBLIGOR INFORMATION

A. FUND BALANCES						B. DELINQUENCY	C. TEETER PLAN
	Principal Amt	Minimum Bond	Capitalized	Bond Reserve	Reserve		
<u>Year</u>	Outstanding	Reserve	<u>Interest</u>	Fund	Fund (%)	Rate(%)	Teeter Plan Participant
11/12	\$9,056,022	\$0	\$0	\$0	69	1.52	N

D. AUTHORITY

Issuing Authority	CDIAC Nbr	Principal Amt
Chula Vista Public Financing Authority	2001-1537	\$25,885,000.00



2012 MARKS ROOS FISCAL STATUS REPORT

<u>Date</u>	Amount(s)	Issuing Entity, County, Type of Debt, Purpose	Rating(s) <u>Enhanemt</u>	Type of <u>Sale</u>	Role Participant	Maturity Date/ <u>Type</u>	<u>Interest</u>
08-02-2005	\$93,930,000	Chula Vista Public Financing Authority San Diego CDIAC Number: 2005-1374 Revenue bond Multiple Capital Improvements, Public Works ReAD Nos 2005-1 & 2, CFD Nos 97-3, 99-1, 2000-1 & 2001-1	S:AAA/BBB	Neg	(BC) Best Best & Krieger (FA) Fieldman Rolapp (EN) MBIA Corp (TR) US Bank NA (UW) Stone & Youngberg	09-01-32 Comb	TIC: 4.422 NIC:

YEARLY FISCAL STATUS REPORT INFORMATION

A. FUND BALANCES

B. ISSUANCE FEE

 Year
 Outstanding
 Reserve
 Interest
 Fund
 Issuance Cost

 11/12
 \$77,710,000
 \$6,436,873
 \$0
 \$6,436,873
 \$0

NR

9/2/2032

C. TEETER PLAN D. INVESTMENT CONTRACT (Current Year Only) E. PROFESSIONAL SERVICE FEE (Current Year Only)

MaturityCommissionInterestService<u>Date</u><u>Amount</u><u>Earn</u><u>Type of Service</u><u>Amount</u>

NR

F. LOCAL OBLIGORS

Teeter Plan Participant

Ν

			Purchase or	Loan Amount		Current Year	Delin	quency	
Type	<u>Issuer</u>	Date of Loan	Loan Amount	Outstanding	CDIAC Nbr	Admin Fees	Rate	Reported	Tax Type
Purchase	Chula Vista		\$10,455,000.00		2005-1375	\$0.00			
Purchase	Chula Vista		\$3,525,000.00		2005-1376	\$0.00			
Purchase	Chula Vista CFD No 97-3		\$12,010,000.00		2005-1377	\$0.00			
Purchase	Chula Vista CFD No 99-1		\$44,875,000.00		2005-1378	\$0.00			
Purchase	Chula Vista CFD No 2000-1		\$7,560,000.00		2005-1379	\$0.00			
Purchase	Chula Vista CFD No 2001-1		\$15,505,000.00		2005-1380	\$0.00			
		Total	\$93,930,000.00	\$0.00					

2012 MARKS ROOS FISCAL STATUS REPORT

<u>Date</u>	Amount(s)	Issuing Entity, County, Type of Debt, Purpose	Rating(s) Enhancmt	Type of Sale	Role Participant	Maturity Date/ <u>Type</u>	<u>Interest</u>
08-02-2005	\$10,455,000	Chula Vista San Diego CDIAC Number: 2005-1375 Special assessment bond Multiple Capital Improvements, Public Works ReAD No 2005-2 (AD No 97-2) Refunding	NR	Neg	(BC) Best Best & Krieger (FA) Fieldman Rolapp (TR) US Bank NA (UW) Chula Vista PFA	09-01-29 Comb	TIC: 4.221 NIC:

LOCAL OBLIGOR INFORMATION

A. FUND BALANCES						B. DELINQUENCY	C. TEETER PLAN	
	Principal Amt	Minimum Bond	Capitalized	Bond Reserve	Reserve			
<u>Year</u>	Outstanding	Reserve	<u>Interest</u>	Fund	Fund (%)	Rate(%)	Teeter Plan Participant	
11/12	\$8,859,000	\$697,028	\$0	\$697,028	10.83	1.24	N	

D. AUTHORITY

Issuing Authority	CDIAC Nbr	Principal Amt
Chula Vista Public Financing Authority	2005-1374	\$93,930,000.00

2012 MARKS ROOS FISCAL STATUS REPORT

<u>Date</u>	Amount(s)	Issuing Entity, County, Type of Debt, Purpose	Rating(s) Enhancmt	Type of <u>Sale</u>	f <u>Role Participant</u>	Maturity Date/ <u>Type</u>	<u>Interest</u>
08-02-2005	\$3,525,000	Chula Vista San Diego CDIAC Number: 2005-1376 Special assessment bond Multiple Capital Improvements, Public Works ReAD No 2005-1 (AD No 87-1 & 88-2) Federally Taxable Refunding	NR	Neg	(BC) Best Best & Krieger (FA) Fieldman Rolapp (TR) US Bank NA (UW) Chula Vista PFA	09-01-14 Serial	TIC: 4.395 NIC:

LOCAL OBLIGOR INFORMATION

A. FUND B	ALANCES	B. DELINQUENCY	C. TEETER PLAN					
<u>Year</u> 11/12	Principal Amt Outstanding \$1,200,000	Minimum Bond Reserve \$480,726	Capitalized <u>Interest</u> \$0	Bond Reserve Fund \$470,726	Authority Reserve <u>Fund (%)</u> 7.47	Rate(%) 0.9	<u>Teeter Plan Participant</u> N	
D. AUTHORITY								

2012 MARKS ROOS FISCAL STATUS REPORT

<u>Date</u>	Amount(s)	Issuing Entity, County, Type of Debt, Purpose	Rating(s) Enhancmt	Type of <u>Sale</u>	f <u>Role Participant</u>	Maturity Date/ <u>Type</u>	<u>Interest</u>
08-02-2005	\$12,010,000	Chula Vista CFD No 97-3 San Diego CDIAC Number: 2005-1377 Limited tax obligation bond Multiple Capital Improvements, Public Works Otay Ranch McMillin Spa One Federally Taxable Refunding	NR	Neg	(BC) Best Best & Krieger (FA) Fieldman Rolapp (PU) Chula Vista PFA (TR) US Bank NA	09-01-29 Comb	TIC: 4.329 NIC:

LOCAL OBLIGOR INFORMATION

A. FUND BA	ALANCES	B. DELINQUENCY	C. TEETER PLAN								
<u>Year</u> 11/12	Principal Amt Outstanding \$9,955,000	Minimum Bond Reserve \$797,262	Capitalized <u>Interest</u> \$0	Bond Reserve Fund \$797,262	Authority Reserve Fund (%) 12.39	<u>Rate(%)</u> 2.16	<u>Teeter Plan Participant</u> N				
D. AUTHOI	D. AUTHORITY										

2012 MARKS ROOS FISCAL STATUS REPORT

<u>Date</u>	Amount(s)	Issuing Entity, <u>County, Type of Debt, Purpose</u>	Rating(s) Enhancmt	Type of Sale	f <u>Role Participant</u>	Maturity Date/ <u>Type</u>	Interest
08-02-2005	\$44,875,000	Chula Vista CFD No 99-1 San Diego CDIAC Number: 2005-1378 Limited tax obligation bond Multiple Capital Improvements, Public Works Otay Ranch Spa One - Village 1, 5, & 1 West Federally Taxable Refunding	NR	Neg	(BC) Best Best & Krieger (FA) Fieldman Rolapp (PU) Chula Vista PFA (TR) US Bank NA	09-01-31 Comb	TIC: 4.386 NIC:

LOCAL OBLIGOR INFORMATION

A. FUND BA	LANCES	B. DELINQUENCY	C. TEETER PLAN							
<u>Year</u> 11/12	Principal Amt Outstanding \$38,245,000	Minimum Bond Reserve \$3,002,258	Capitalized <u>Interest</u> \$0	Bond Reserve <u>Fund</u> \$3,002,258	Authority Reserve Fund (%) 46.64	<u>Rate(%)</u> 1.39	<u>Teeter Plan Participant</u> N			
D. AUTHOR	D. AUTHORITY									

2012 MARKS ROOS FISCAL STATUS REPORT

<u>Date</u>	Amount(s)	Issuing Entity, County, Type of Debt, Purpose	Rating(s) Enhancmt	Type of	f <u>Role Participant</u>	Maturity Date/ <u>Type</u>	Interest
08-02-2005	\$7,560,000	Chula Vista CFD No 2000-1 San Diego CDIAC Number: 2005-1379 Limited tax obligation bond Multiple Capital Improvements, Public Works Sunbow II - Villages 5 thru 10 Federally Taxable Refunding	NR	Neg	(BC) Best Best & Krieger (FA) Fieldman Rolapp (PU) Chula Vista PFA (TR) US Bank NA	09-01-30 Comb	TIC: 4.358 NIC:

LOCAL OBLIGOR INFORMATION

A. FUND BA	LANCES		Authority	B. DELINQUENCY	C. TEETER PLAN		
	Principal Amt	Minimum Bond	Capitalized	Bond Reserve	Reserve		
Year	Outstanding	Reserve	<u>Interest</u>	Fund	Fund (%)	Rate(%)	Teeter Plan Participant
11/12	\$6,345,000	\$492,469	\$0	\$492,469	7.65	1.87	N

D. AUTHORITY

2012 MARKS ROOS FISCAL STATUS REPORT

<u>Date</u>	Amount(s)	Issuing Entity, County, Type of Debt, Purpose	Rating(s) <u>Enhancmt</u>	Type of	f <u>Role Participant</u>	Maturity Date/ <u>Type</u>	<u>Interest</u>
08-02-2005	\$15,505,000	Chula Vista CFD No 2001-1 San Diego CDIAC Number: 2005-1380 Limited tax obligation bond Multiple Capital Improvements, Public Works San Miguel Ranch IA A Federally Taxable Refunding	NR	Neg	(BC) Best Best & Krieger (FA) Fieldman Rolapp (PU) Chula Vista PFA (TR) US Bank NA	09-01-32 Comb	TIC: 4.405 NIC:

LOCAL OBLIGOR INFORMATION

A. FUND BA	LANCES		Authority	B. DELINQUENCY	C. TEETER PLAN					
<u>Year</u> 11/12	Principal Amt Outstanding \$13,330,000	Minimum Bond Reserve \$967,129	Capitalized <u>Interest</u> \$0	Bond Reserve Fund \$967,129	Reserve <u>Fund (%)</u> 15.02	Rate(%) 1.15	<u>Teeter Plan Participant</u> N			
D AUTHOR	D AUTHODITY									

D. AUTHORITY

2012 MARKS ROOS FISCAL STATUS REPORT

<u>Date</u>	Amount(s)	Issuing Entity, County, Type of Debt, Purpose	Rating(s) <u>Enhancmt</u>	Type of <u>Sale</u>	f <u>Role Participant</u>	Maturity Date/ <u>Type</u>	<u>Interest</u>
12-02-2003	\$22,765,000	Imperial Beach Public Financing Authority San Diego CDIAC Number: 2003-1726 Tax allocation bond Redevelopment, Multiple Purposes Palm Ave/Commercial Loan Agreement No. 1 & 2 Series A	NR	Neg	(BC) Stradling Yocca (FA) A M Miller & Co (TR) Wells Fargo Bank NA (UW) Kinsell Newcomb	06-01-33 Comb	TIC: NIC:5.911

YEARLY FISCAL STATUS REPORT INFORMATION

A. FUND BALANCES

B. ISSUANCE FEE

 Year
 Outstanding
 Reserve
 Interest
 Fund
 Issuance Cost

 11/12
 \$18,455,000
 \$1,555,575
 \$0
 \$1,555,586

NR

C. TEETER PLAN D. INVESTMENT CONTRACT (Current Year Only) E. PROFESSIONAL SERVICE FEE (Current Year Only)

MaturityCommissionInterestServiceTeeter Plan ParticipantDateAmountEarnType of ServiceAmount

F. LOCAL OBLIGORS

N

			Purchase or	Loan Amount		Current Year	Delin	quency	
Type	Issuer	Date of Loan	Loan Amount	Outstanding	CDIAC Nbr	Admin Fees	Rate	Reported	Tax Type
Loan	Imperial Redevelopment Agency	12-02-2003	\$4,755,000.00	\$3,855,000.00			0	06-30-2012	Property Tax Incremen
Loan	Imperial Redevelopment Agency	12-03-2003	\$18,010,000.00	\$14,600,000.00			0	06-30-2012	Property Tax Incremen
		Total	\$22,765,000.00	\$18,455,000.00					

NR

2012 MARKS ROOS FISCAL STATUS REPORT

<u>Date</u>	Amount(s)	Issuing Entity, County, Type of Debt, Purpose	Rating(s) <u>Enhancmt</u>	Type of <u>Sale</u>	Role Participant	Maturity Date/ <u>Type</u>	<u>Interest</u>
05-10-201	\$27,485,000	North City West School Facilities Financing Authority San Diego CDIAC Number: 2012-0476 Revenue bond K-12 School Facility Series A Refunding	S:AA-/A Ins	Neg	(BC) Manatt Phelps & Phillips (FA) Fieldman Rolapp (EN) Assured Guaranty Corp (TR) US Bank NA (UW) De La Rosa & Co	09-01-27 Serial	TIC: NIC:3.385

YEARLY FISCAL STATUS REPORT INFORMATION

A. FUND BALANCES	B. ISSUANCE FEE
------------------	-----------------

<u>Year</u> 11/12	Principal Amt Outstanding \$27,485,000	Minimum Bond <u>Reserve</u> \$3,103,231	Capitalized <u>Interest</u> \$0	Bond Reserve <u>Fund</u> \$3,103,231	<u>Issuance Cost</u> \$684,040
C. TEETER PLAN		D. INVESTMENT	CONTRACT (Current	Year Only)	E. PROFESSIONAL SERVICE FEE (Current Year Only) Service

	Maturity	Commission	Interest		Service
Teeter Plan Participant	<u>Date</u>	Amount	<u>Earn</u>	Type of Service	Amount
N		NR	NR	Financial Advisor	\$60,339
				D 10 1	#120 000

Financial Advisor \$60,339

Bond Counsel \$130,000

Special Tax Consultan \$8,500

Trustee \$7,250

Issuing Counsel \$10,155

F. LOCAL OBLIGORS

			Purchase or	Loan Amount		Current Year	Delir	quency	
Type	<u>Issuer</u>	Date of Loan	Loan Amount	Outstanding	CDIAC Nbr	Admin Fees	Rate	Reported	Tax Type
Purchase	North City West School Facilities Financing		\$21,857,921.00		2002-1605				
Purchase	North City West School Facilities Financing		\$79,805,000.00		2005-1270				
		Total	\$101,662,921.00	\$0.00					

2012 MARKS ROOS FISCAL STATUS REPORT

<u>Date</u>	Amount(s)	Issuing Entity, County, Type of Debt, Purpose	Rating(s) Enhancmt	Type of <u>Sale</u>	Role Participant	Maturity Date/ <u>Type</u>	<u>Interest</u>
09-05-2002	\$21,857,921	North City West School Facilities Financing Authority CFD No 1 San Diego CDIAC Number: 2002-1605 Limited tax obligation bond K-12 School Facility	S:AAA M:Aaa Ins	Neg	(BC) Orrick Herrington (FA) David Taussig (EN) Ambac (PU) N City W Sch FFA (TR) State Street Bank Corp	09-01-27 Comb	TIC: NIC:6.038

LOCAL OBLIGOR INFORMATION

A. FUND BAI	LANCES		Authority	B. DELINQUENCY	C. TEETER PLAN		
						-	
	Principal Amt	Minimum Bond	Capitalized	Bond Reserve	Reserve		
<u>Year</u>	Outstanding	Reserve	Interest	Fund	Fund (%)	Rate(%)	Teeter Plan Participant
11/12	\$21,857,921	\$2,185,792	\$0	\$2,281,694		0.13	N

D. AUTHORITY

<u>Issuing Authority</u>	CDIAC Nbr	Principal Amt
North City West School Facilities Financing Authority	2012-0476	\$27,485,000,00

MISCELLANEOUS

The taxing information reported for this CFD - 2002-1605 is shared by 2005-1270



2012 MARKS ROOS FISCAL STATUS REPORT

<u>Date</u>	Amount(s)	Issuing Entity, County, Type of Debt, Purpose	Rating(s) <u>Enhancmt</u>	Type o <u>Sale</u>	f <u>Role Participant</u>	Maturity Date/ <u>Type</u>	Interest
07-21-2005	\$79,805,000	North City West School Facilities Financing Authority CFD No 1 San Diego CDIAC Number: 2005-1270 Limited tax obligation bond K-12 School Facility Del Mar UnSD & Carmel Vly MS Sub Ser A, B & C Refunding	S:AAA/A- M:Aaa/Baa1 Ins	Neg	(BC) O'Melveny & Myers (FA) BLX Group (EN) Ambac (TR) US Bank NA (UW) Morgan Stanley	09-01-27 Comb	TIC: 4.59 NIC:

LOCAL OBLIGOR INFORMATION

A. FUND BA	LANCES					B. DELINOUENCY	C. TEETER PLAN
					Authority		
	Principal Amt	Minimum Bond	Capitalized	Bond Reserve	Reserve		
		_	_				

	r rincipai Aint	Millilliulii Dolla	Capitanzeu	Dona Reserve	reser ve		
<u>Year</u>	Outstanding	Reserve	<u>Interest</u>	Fund	Fund (%)	Rate(%)	Teeter Plan Participant
11/12	\$44,530,000	\$7,059,313	\$0	\$7,059,664		0.13	N

D. AUTHORITY

<u>Issuing Authority</u>	CDIAC Nbr	Principal Amt
North City West School Facilities Financing Authority	2012-0476	\$27,485,000.00

MISCELLANEOUS

The taxing information reported for this CFD - 2005-1270 is shared by 2002-1605



2012 MARKS ROOS FISCAL STATUS REPORT

Issuance Cost

<u>Date</u>	Amount(s)	Issuing Entity, County, Type of Debt, Purpose	Rating(s) Enhancmt	Type of <u>Sale</u>	f <u>Role Participant</u>	Maturity Date/ <u>Type</u>	<u>Interest</u>
03-20-2003	\$21,335,000	Poway Unified School District Public Financing Authority San Diego CDIAC Number: 2003-0251 Revenue bond K-12 School Facility CFD Nos 2, 3, 5 & 7	S:AAA M:Aaa Ins	Neg	(BC) Best Best & Krieger (EN) Ambac (TR) US Bank NA (UW) Stone & Youngberg	09-01-28 Comb	TIC: NIC:4.532

YEARLY FISCAL STATUS REPORT INFORMATION

A. FUND BALANCES

B. ISSUANCE FEE

NR

 Year
 Outstanding
 Reserve
 Interest
 Fund

 11/12
 \$18,385,000
 \$1,895,975
 \$0
 \$1,895,999

C. TEETER PLAN D. INVESTMENT CONTRACT (Current Year Only) E. PROFESSIONAL SERVICE FEE (Current Year Only)

MaturityCommissionInterestService<u>Date</u><u>Amount</u><u>Earn</u><u>Type of Service</u><u>Amount</u>

NR

N

F. LOCAL OBLIGORS

Teeter Plan Participant

			Purchase or	Loan Amount		Current Year	Current Year Delinquency		
Type	<u>Issuer</u>	Date of Loan	Loan Amount	Outstanding	CDIAC Nbr	Admin Fees	Rate	Reported	Tax Type
Purchase	Poway Unified School District CFD No 2		\$12,635,000.00		2003-0252	\$0.00			
Purchase	Poway Unified School District CFD No 7		\$1,545,000.00		2003-0253	\$0.00			
Purchase	Poway Unified School District CFD No 5		\$1,670,000.00		2003-0254	\$0.00			
Purchase	Poway Unified School District CFD No 3		\$5,485,000.00		2003-0255	\$0.00			
		Total	\$21,335,000.00	\$0.00					

2012 MARKS ROOS FISCAL STATUS REPORT

<u>Date</u>	Amount(s)	Issuing Entity, County, Type of Debt, Purpose	Rating(s) Enhancmt	Type of	f <u>Role Participant</u>	Maturity Date/ <u>Type</u>	<u>Interest</u>
03-20-2003	\$12,635,000	Poway Unified School District CFD No 2 San Diego CDIAC Number: 2003-0252 Limited tax obligation bond K-12 School Facility Subarea IV - Torrey Highlands	NR	Neg	(BC) Best Best & Krieger (PU) Poway USD PFA (TR) US Bank NA	09-01-28 Comb	TIC: 4.562 NIC:

LOCAL OBLIGOR INFORMATION

A. FUND BALANCES		B. DELINQUENCY	C. TEETER PLAN
	Authority	-	

	Principal Amt	Minimum Bond	Capitalized	Bond Reserve	Reserve		
<u>Year</u>	Outstanding	Reserve	Interest	Fund	Fund (%)	Rate(%)	Teeter Plan Participant
11/12	\$10,895,000	\$0	\$0	\$0	59.22	0.98	N

D. AUTHORITY

2012 MARKS ROOS FISCAL STATUS REPORT

<u>Date</u>	Amount(s)	Issuing Entity, County, Type of Debt, Purpose	Rating(s) Enhancmt	Type of Sale	f <u>Role Participant</u>	Maturity Date/ <u>Type</u>	<u>Interest</u>
03-20-2003	\$1,545,000	Poway Unified School District CFD No 7 San Diego CDIAC Number: 2003-0253 Limited tax obligation bond K-12 School Facility Fairbank Highlands	NR	Neg	(BC) Best Best & Krieger (PU) Poway USD PFA (TR) US Bank NA	09-01-28 Comb	TIC: 4.584 NIC:

LOCAL OBLIGOR INFORMATION

A. FUND BALANCES		B. DELINQUENCY	C. TEETER PLAN
	Authority	•	

Capitalized Reserve **Bond Reserve** Principal Amt Minimum Bond <u>Year</u> 11/12 Outstanding Interest \$0 **Fund** \$0 **Teeter Plan Participant** Reserve Fund (%) Rate(%) \$1,360,000 7.24 N 1.08

D. AUTHORITY



2012 MARKS ROOS FISCAL STATUS REPORT

<u>Date</u>	Amount(s)	Issuing Entity, County, Type of Debt, Purpose	Rating(s) Enhancmt	Type of	f <u>Role Participant</u>	Maturity Date/ <u>Type</u>	<u>Interest</u>
03-20-2003	\$1,670,000	Poway Unified School District CFD No 5 San Diego CDIAC Number: 2003-0254 Limited tax obligation bond K-12 School Facility Santa Fe Valley Area IV	NR	Neg	(BC) Best Best & Krieger (PU) Poway USD PFA (TR) US Bank NA	09-01-28 Comb	TIC: 4.553 NIC:

LOCAL OBLIGOR INFORMATION

A. FUND BALANCES		B. DELINQUENCY	C. TEETER PLAN
	Authority	•	

	Principal Amt	Minimum Bond	Capitalized	Bond Reserve	Reserve		
<u>Year</u>	Outstanding	Reserve	Interest	Fund	Fund (%)	Rate(%)	Teeter Plan Participant
11/12	\$1,430,000	\$0	\$0	\$0	7.83	1	N

D. AUTHORITY

Issuing Authority	CDIAC Nbr	Principal Amt
Poway Unified School District Public Financing Authority	2003-0251	\$21,335,000.00

2012 MARKS ROOS FISCAL STATUS REPORT

<u>Date</u>	Amount(s)	Issuing Entity, County, Type of Debt, Purpose	Rating(s) Enhancmt	Type of Sale	f <u>Role Participant</u>	Maturity Date/ <u>Type</u>	<u>Interest</u>
03-20-2003	\$5,485,000	Poway Unified School District CFD No 3 San Diego CDIAC Number: 2003-0255 Limited tax obligation bond K-12 School Facility Christopherhill	NR	Neg	(BC) Best Best & Krieger (PU) Poway USD PFA (TR) US Bank NA	09-01-28 Comb	TIC: 4.555 NIC:

LOCAL OBLIGOR INFORMATION

A. FUND BALANCES		B. DELINQUENCY	C. TEETER PLAN
	Authority	•	

	Principal Amt	Minimum Bond	Capitalized	Bond Reserve	Reserve		
<u>Year</u>	Outstanding	Reserve	Interest	Fund	Fund (%)	Rate(%)	Teeter Plan Participant
11/12	\$4,700,000	\$0	\$0	\$0	25.71	1.52	N

D. AUTHORITY



2012 MARKS ROOS FISCAL STATUS REPORT

Issuance Cost

<u>Date</u>	Amount(s)	Issuing Entity, <u>County, Type of Debt, Purpose</u>	Rating(s) <u>Enhancmt</u>	Type of <u>Sale</u>	f <u>Role Participant</u>	Maturity Date/ <u>Type</u>	<u>Interest</u>
05-31-2007	\$69,945,000	Poway Unified School District Public Financing Authority San Diego CDIAC Number: 2007-0888 Revenue bond	S:AAA/A- F:AAA	Neg	(BC) Best Best & Krieger (EN) Ambac (TR) Zions First Natl Bank (UW) Stone & Youngberg	09-15-42 Comb	TIC: NIC:4.698
		K-12 School Facility CFD Nos 2, 4, 8, 9, 10 & 12	Ins		(ow) Stone & Foungoeig		

YEARLY FISCAL STATUS REPORT INFORMATION

A. FUND BALANCES

B. ISSUANCE FEE

NR

 Year
 Outstanding \$69,050,000
 Reserve \$3,490,000
 Interest \$0
 Fund \$0
 \$3,497,381

C. TEETER PLAN D. INVESTMENT CONTRACT (Current Year Only) E. PROFESSIONAL SERVICE FEE (Current Year Only)

NR

MaturityCommissionInterestServiceTeeter Plan ParticipantDateAmountEarnType of ServiceAmount

N

F. LOCAL OBLIGORS

			Purchase or	Loan Amount		Current Year	Delin	quency	
Type	<u>Issuer</u>	Date of Loan	Loan Amount	Outstanding	CDIAC Nbr	Admin Fees	Rate	Reported	Tax Type
Purchase	Poway Unified School District CFD No 2		\$1,598,847.00		2007-0889	\$0.00			
Purchase	Poway Unified School District CFD No 4		\$11,989,000.00		2007-0890	\$0.00			
Purchase	Poway Unified School District CFD No 8		\$7,329,000.00		2007-0891	\$0.00			
Purchase	Poway Unified School District CFD No 9		\$1,711,000.00		2007-0892	\$0.00			
Purchase	Poway Unified School District CFD No 10		\$38,230,000.00		2007-0893	\$0.00			
Purchase	Poway Unified School District CFD No 12		\$7,689,087.00		2007-0894	\$0.00			
		Total	\$68,546,934.00	\$0.00					

2012 MARKS ROOS FISCAL STATUS REPORT

<u>Date</u>	Amount(s)	Issuing Entity, <u>County, Type of Debt, Purpose</u>	Rating(s) Enhancmt	Type of	f <u>Role Participant</u>	Maturity Date/ <u>Type</u>	Interest
05-31-2007	\$1,598,847	Poway Unified School District CFD No 2 San Diego CDIAC Number: 2007-0889 Limited tax obligation bond K-12 School Facility Subarea IV - Torrey Highlands	NR	Neg	(BC) Best Best & Krieger (PU) Poway USD PFA (TR) Zions First Natl Bank	09-01-32 Serial	TIC: 4.8 NIC:

LOCAL OBLIGOR INFORMATION

A. FUND BALANCES		B. DELINQUENCY	C. TEETER PLAN
	Authority	•	

	Principal Amt	Minimum Bond	Capitalized	Bond Reserve	Reserve		
<u>Year</u>	Outstanding	Reserve	Interest	Fund	Fund (%)	Rate(%)	Teeter Plan Participant
11/12	\$1,598,847	\$0	\$0	\$0	0	0.98	N

D. AUTHORITY

2012 MARKS ROOS FISCAL STATUS REPORT

		Issuing Entity,	Rating(s)	Type of	f	Maturity Date/	
<u>Date</u>	Amount(s)	County, Type of Debt, Purpose	Enhancmt	Sale	Role Participant	Type	<u>Interest</u>
05-31-2007	\$11,989,000	Poway Unified School District CFD No 4 San Diego CDIAC Number: 2007-0890 Limited tax obligation bond K-12 School Facility Black Mountain Ranch	NR	Neg	(BC) Best Best & Krieger (PU) Poway USD PFA (TR) Zions First Natl Bank	09-01-42 Term	TIC: 4.8 NIC:

LOCAL OBLIGOR INFORMATION

A. FUND BALANCES		B. DELINQUENCY	C. TEETER PLAN
	Authority		

	Principal Amt	Minimum Bond	Capitalized	Bond Reserve	Reserve		
<u>Year</u>	Outstanding	Reserve	<u>Interest</u>	Fund	Fund (%)	Rate(%)	Teeter Plan Participant
11/12	\$11,837,000	\$0	\$0	\$0	17.49	2.02	N

D. AUTHORITY

2012 MARKS ROOS FISCAL STATUS REPORT

<u>Date</u>	Amount(s)	Issuing Entity, <u>County, Type of Debt, Purpose</u>	Rating(s) Enhancmt	Type o	f <u>Role Participant</u>	Maturity Date/ <u>Type</u>	Interest
05-31-2007	\$7,329,000	Poway Unified School District CFD No 8 San Diego CDIAC Number: 2007-0891 Limited tax obligation bond K-12 School Facility Black Mountain Ranch Phase II	NR	Neg	(BC) Best Best & Krieger (PU) Poway USD PFA (TR) Zions First Natl Bank	09-01-32 Term	TIC: 4.801 NIC:

LOCAL OBLIGOR INFORMATION

A. FUND BALANCES		B. DELINQUENCY	C. TEETER PLAN
	Authority		

Reserve Capitalized **Bond Reserve** Principal Amt Minimum Bond <u>Year</u> 11/12 Outstanding Interest \$0 **Fund** \$0 **Teeter Plan Participant** Reserve Fund (%) Rate(%) \$6,996,000 10.69 N 2.88

D. AUTHORITY

2012 MARKS ROOS FISCAL STATUS REPORT

		Issuing Entity,	Rating(s)	Type of	f	Maturity Date/	
<u>Date</u>	Amount(s)	County, Type of Debt, Purpose	Enhancmt	Sale	Role Participant	Type	<u>Interest</u>
05-31-2007	\$1,711,000	Poway Unified School District CFD No 9 San Diego CDIAC Number: 2007-0892 Limited tax obligation bond K-12 School Facility Portswood	NR	Neg	(BC) Best Best & Krieger (PU) Poway USD PFA (TR) Zions First Natl Bank	09-01-32 Term	TIC: 4.801 NIC:

LOCAL OBLIGOR INFORMATION

A. FUND BALANCES		B. DELINQUENCY	C. TEETER PLAN
	Authority		

	Principal Amt	Minimum Bond	Capitalized	Bond Reserve	Reserve		
<u>Year</u>	Outstanding	Reserve	Interest	Fund	Fund (%)	Rate(%)	Teeter Plan Participant
11/12	\$1,633,000	\$0	\$0	\$0	2.5	1.59	N

D. AUTHORITY

Issuing Authority	CDIAC Nbr	Principal Amt
Poway Unified School District Public Financing Authority	2007-0888	\$69,945,000.00

2012 MARKS ROOS FISCAL STATUS REPORT

<u>Date</u>	Amount(s)	Issuing Entity, County, Type of Debt, Purpose	Rating(s) Enhancmt	Type of Sale	f <u>Role Participant</u>	Maturity Date/ <u>Type</u>	<u>Interest</u>
05-31-2007	\$38,230,000	Poway Unified School District CFD No 10 San Diego CDIAC Number: 2007-0893 Limited tax obligation bond K-12 School Facility Torrey Highlands - Subarea IV, Zones 1 & 2	NR	Neg	(BC) Best Best & Krieger (PU) Poway USD PFA (TR) Zions First Natl Bank	09-01-38 Term	TIC: 4.801 NIC:

LOCAL OBLIGOR INFORMATION

A. FUND BALANCES		B. DELINQUENCY	C. TEETER PLAN
	Authority		

	Principal Amt	Minimum Bond	Capitalized	Bond Reserve	Reserve		
<u>Year</u>	Outstanding	Reserve	Interest	<u>Fund</u>	Fund (%)	Rate(%)	Teeter Plan Participant
11/12	\$37,782,000	\$0	\$0	\$0	55.77	1.53	N

D. AUTHORITY



2012 MARKS ROOS FISCAL STATUS REPORT

<u>Date</u>	Amount(s)	Issuing Entity, <u>County, Type of Debt, Purpose</u>	Rating(s) Enhancmt	Type of Sale	f <u>Role Participant</u>	Maturity Date/ <u>Type</u>	<u>Interest</u>
05-31-2007	\$7,689,087	Poway Unified School District CFD No 12 San Diego CDIAC Number: 2007-0894 Limited tax obligation bond K-12 School Facility Black Mountain Ranch Phase II - Southern Village & The Clusters	NR	Neg	(BC) Best Best & Krieger (PU) Poway USD PFA (TR) Zions First Natl Bank	09-01-40 Serial	TIC: 4.801 NIC:

LOCAL OBLIGOR INFORMATION

A. FUND BALANCES	B. DELIN	QUENCY	C. TEETER PLAN
------------------	----------	--------	----------------

	Principal Amt	Minimum Bond	Capitalized	Bond Reserve	Reserve		
<u>Year</u>	Outstanding	Reserve	<u>Interest</u>	Fund	Fund (%)	Rate(%)	Teeter Plan Participant
11/12	\$6,186,929	\$0	\$0	\$0	11.22	0.3	N

D. AUTHORITY

Issuing Authority	CDIAC Nbr	Principal Amt
Poway Unified School District Public Financing Authority	2007-0888	\$69,945,000.00

2012 MARKS ROOS FISCAL STATUS REPORT

Issuance Cost

<u>Date</u>	Amount(s)	Issuing Entity, County, Type of Debt, Purpose	Rating(s) Enhancmt	Type of <u>Sale</u>	f <u>Role Participant</u>	Maturity Date/ <u>Type</u>	<u>Interest</u>
07-02-2009	\$8,995,000	Poway Unified School District Public Financing Authority San Diego CDIAC Number: 2009-0763 Revenue bond K-12 School Facility CFD No 11 StoneBridge Estates	NR	Neg	(BC) Best Best & Krieger (TR) Zions First Natl Bank (UW) Stone & Youngberg	09-15-39 Comb	TIC: NIC:7.808

YEARLY FISCAL STATUS REPORT INFORMATION

A. FUND BALANCES

B. ISSUANCE FEE

Principal AmtMinimum BondCapitalizedBond ReserveYearOutstandingReserveInterestFund

11/12 \$8,995,000 \$899,500 \$0 \$899,568

C. TEETER PLAN D. INVESTMENT CONTRACT (Current Year Only) E. PROFESSIONAL SERVICE FEE (Current Year Only)

Maturity Commission Interest Service Amount

Teeter Plan Participant Date Amount NR NR Type of Service Amount NR

F. LOCAL OBLIGORS

			Purchase or	Loan Amount		Current Year	Delin	quency	
Type	<u>Issuer</u>	Date of Loan	Loan Amount	Outstanding	CDIAC Nbr	Admin Fees	Rate	Reported	Tax Type
Purchase	Poway Unified School District CFD No 11		\$5,150,000.00		2009-0764	\$0.00			
Purchase	Poway Unified School District CFD No 11		\$3,845,000.00		2009-0765	\$0.00			
		Total	\$8,995,000.00	\$0.00					

2012 MARKS ROOS FISCAL STATUS REPORT

<u>Date</u>	Amount(s)	Issuing Entity, County, Type of Debt, Purpose	Rating(s) Enhancmt	Type of Sale	f <u>Role Participant</u>	Maturity Date/ <u>Type</u>	<u>Interest</u>
07-02-2009	\$5,150,000	Poway Unified School District CFD No 11 San Diego CDIAC Number: 2009-0764 Limited tax obligation bond K-12 School Facility StoneBridge Estates Zone 2	NR	Neg	(BC) Best Best & Krieger (PU) Poway USD PFA (TR) Zions First Natl Bank	09-01-39 Comb	TIC: 9.226 NIC:

LOCAL OBLIGOR INFORMATION

A. FUND BALANCES		B. DELINQUENCY	C. TEETER PLAN
	Authority		

	Principal Amt	Minimum Bond	Capitalized	Bond Reserve	Reserve		
<u>Year</u>	Outstanding	Reserve	Interest	<u>Fund</u>	Fund (%)	Rate(%)	Teeter Plan Participant
11/12	\$5,150,000	\$0	\$0	\$0	57.25	1.21	N

D. AUTHORITY

2012 MARKS ROOS FISCAL STATUS REPORT

		Issuing Entity,	Rating(s)	Type of	f	Maturity Date/	
<u>Date</u>	Amount(s)	County, Type of Debt, Purpose	Enhancmt	Sale	Role Participant	<u>Type</u>	<u>Interest</u>
07-02-2009	\$3,845,000	Poway Unified School District CFD No 11 San Diego CDIAC Number: 2009-0765 Limited tax obligation bond K-12 School Facility StoneBridge Estates Zone 3	NR	Neg	(BC) Best Best & Krieger (PU) Poway USD PFA (TR) Zions First Natl Bank	09-01-39 Comb	TIC: 9.228 NIC:

LOCAL OBLIGOR INFORMATION

A. FUND BALANCES		B. DELINQUENCY	C. TEETER PLAN
	Authority	•	

	Principal Amt	Minimum Bond	Capitalized	Bond Reserve	Reserve		
<u>Year</u>	Outstanding	Reserve	Interest	Fund	Fund (%)	Rate(%)	Teeter Plan Participant
11/12	\$3.845.000	\$0	\$0	\$0	42.75	0.8	N

D. AUTHORITY

Issuing Authority	CDIAC Nbr	Principal Amt
Poway Unified School District Public Financing Authority	2009-0763	\$8,995,000.00

2012 MARKS ROOS FISCAL STATUS REPORT

<u>Date</u>	Amount(s)	Issuing Entity, <u>County, Type of Debt, Purpose</u>	Rating(s) <u>Enhancmt</u>	Type of Sale	f <u>Role Participant</u>	Maturity Date/ <u>Type</u>	<u>Interest</u>
11-03-2011	\$34,615,000	Poway Unified School District Public Financing Authority San Diego CDIAC Number: 2011-1354 Revenue bond K-12 School Facility	NR	Neg	(BC) Best Best & Krieger (FA) Dolinka Group LLC (TR) Zions Bank Pub (UW) Stone & Youngberg	09-15-33 Comb	TIC: NIC:5.154

YEARLY FISCAL STATUS REPORT INFORMATION

A. FUND BALANCES

B. ISSUANCE FEE

 Year
 Outstanding
 Reserve
 Interest
 Fund
 Issuance Cost

 11/12
 \$34,615,000
 \$3,226,656
 \$0
 \$3,226,843
 \$793,656

NR

C. TEETER PLAN D. INVESTMENT CONTRACT (Current Year Only) E. PROFESSIONAL SERVICE FEE (Current Year Only)

NR

MaturityCommissionInterestServiceTeeter Plan ParticipantDateAmountEarnType of ServiceAmount

N

			Purchase or	Loan Amount	Current Year		Delinquency		
Type	<u>Issuer</u>	Date of Loan	Loan Amount	Outstanding	CDIAC Nbr	Admin Fees	Rate	Reported	Tax Type
Purchase	Poway Unified School District CFD No 10		\$9,670,000.00		2011-1355	\$0.00			
Purchase	Poway Unified School District CFD No 10		\$6,360,000.00		2011-1356	\$0.00			
Purchase	Poway Unified School District CFD No 6		\$18,585,000.00		2011-1384	\$0.00			
		Total	\$34,615,000.00	\$0.00					

2012 MARKS ROOS FISCAL STATUS REPORT

<u>Date</u>	Amount(s)	Issuing Entity, County, Type of Debt, Purpose	Rating(s) <u>Enhancmt</u>	Type of	f <u>Role Participant</u>	Maturity Date/ <u>Type</u>	<u>Interest</u>
11-03-2011	\$9,670,000	Poway Unified School District CFD No 10 San Diego CDIAC Number: 2011-1355 Limited tax obligation bond K-12 School Facility Imp Area A Torrey Highlands-Subarea IV Refunding	NR	Neg	(BC) Best Best & Krieger (FA) Dolinka Group LLC (PU) Poway USD PFA (TR) Zions Bank Pub	09-01-31 Comb	TIC: NIC:5.056

LOCAL OBLIGOR INFORMATION

A. FUND BALANCES						B. DELINQUENCY	C. TEETER PLAN
	Principal Amt	Minimum Bond	Capitalized	Bond Reserve	Authority Reserve		
<u>Year</u>	Outstanding	Reserve	<u>Interest</u>	Fund	Fund (%)	Rate(%)	Teeter Plan Participant
11/12	\$9,670,000	\$0	\$0	\$0	27.94	1.26	N

Issuing Authority	CDIAC Nbr	Principal Amt
Poway Unified School District Public Financing Authority	2011-1354	\$34,615,000.00

2012 MARKS ROOS FISCAL STATUS REPORT

<u>Date</u>	Amount(s)	Issuing Entity, County, Type of Debt, Purpose	Rating(s) Enhancmt	Type of <u>Sale</u>	f Role Participant	Maturity Date/ <u>Type</u>	<u>Interest</u>
11-03-2011	\$6,360,000	Poway Unified School District CFD No 10 San Diego CDIAC Number: 2011-1356 Limited tax obligation bond K-12 School Facility Imp Area B Torrey Highlands-Subarea IV Refunding	NR	Neg	(BC) Best Best & Krieger (FA) Dolinka Group LLC (PU) Poway USD PFA (TR) Zions Bank Pub	09-01-31 Comb	TIC: NIC:5.061

LOCAL OBLIGOR INFORMATION

A. FUND BA	ALANCES				Authority	B. DELINQUENCY	C. TEETER PLAN
	Principal Amt	Minimum Bond	Capitalized	Bond Reserve	Reserve		
<u>Year</u>	Outstanding	Reserve	<u>Interest</u>	Fund	Fund (%)	Rate(%)	Teeter Plan Participant
11/12	\$6,360,000	\$0	\$0	\$0	18.37	2.49	N

Issuing Authority	CDIAC Nbr	Principal Amt
Poway Unified School District Public Financing Authority	2011-1354	\$34,615,000.00

2012 MARKS ROOS FISCAL STATUS REPORT

<u>Date</u>	Amount(s)	Issuing Entity, County, Type of Debt, Purpose	Rating(s) <u>Enhancmt</u>	Type o <u>Sale</u>	f <u>Role Participant</u>	Maturity Date/ <u>Type</u>	<u>Interest</u>
11-03-2011	\$18,585,000	Poway Unified School District CFD No 6 San Diego CDIAC Number: 2011-1384 Limited tax obligation bond K-12 School Facility Imp Area A 4S Ranch Refunding	NR	Neg	(BC) Best Best & Krieger (FA) Dolinka Group LLC (PU) Poway USD PFA (TR) Zions Bank Pub	09-01-33 Comb	TIC: NIC:5.228

LOCAL OBLIGOR INFORMATION

A. FUND BALANCES						B. DELINQUENCY	C. TEETER PLAN	
	Principal Amt	Minimum Bond	Capitalized	Bond Reserve	Reserve			
<u>Year</u>	Outstanding	Reserve	Interest	Fund	Fund (%)	Rate(%)	Teeter Plan Participant	
11/12	\$18,585,000	\$0	\$0	\$0	53.69	0.78	N	

<u>Issuing Authority</u>	CDIAC Nbr	Principal Amt
Poway Unified School District Public Financing Authority	2011-1354	\$34,615,000.00

2012 MARKS ROOS FISCAL STATUS REPORT

<u>Date</u>	Amount(s)	Issuing Entity, <u>County, Type of Debt, Purpose</u>	Rating(s) <u>Enhancmt</u>	Type of Sale	Role Participant	Maturity Date/ <u>Type</u>	<u>Interest</u>
11-20-2007	\$20,685,000	R E Badger Water Facilities Financing Authority San Diego CDIAC Number: 2007-0805 Public enterprise revenue bond Water Supply, Storage, Distribution Santa Fe IRD & San Dieguito WD Refunding	S:AAA/AA- F:AAA Ins	Comp	(BC) Best Best & Krieger (FA) Fieldman Rolapp (EN) MBIA Ins Corp (TR) The Bank of NY Trust Co (UW) Citigroup Global Markets	10-01-24 Serial	TIC: NIC:4.011

YEARLY FISCAL STATUS REPORT INFORMATION

A. FUND BALANCES	B. ISSUANCE FEE
------------------	-----------------

	Principal Amt	Minimum Bond	Capitalized	Bond Reserve					
Year	Outstanding	Reserve	<u>Interest</u>	<u>Fund</u>	<u>Issuance Cost</u>				
11/12	\$15,555,000	\$1,688,500	\$0	\$2,013,914	\$0				
C. TEETER PLAN		D. INVESTMENT	D. INVESTMENT CONTRACT (Current Year Only)			E. PROFESSIONAL SERVICE FEE (Current Year Only)			
		Maturity	Commission	Interest		Service			
Teeter Plan	<u>Participant</u>	<u>Date</u>	Amount	<u>Earn</u>	Type of Service	<u>Amount</u>			
N			NR	NR					

F. LOCAL OBLIGORS

			Purchase or	Loan Amount		Current Year	Delinquency		
Type	<u>Issuer</u>	Date of Loan	Loan Amount	Outstanding	CDIAC Nbr	Admin Fees	Rate	Reported	Tax Type
Loan	San Dieguito Water District	11-20-2007	\$7,705,000.00	\$6,295,000.00		\$0.00	0		
Loan	Santa Fe Irrigation District	11-20-2007	\$12,980,000.00	\$9,260,000.00		\$0.00	0		
		Total	\$20,685,000.00	\$15,555,000.00					

2012 MARKS ROOS FISCAL STATUS REPORT

<u>Date</u>	Amount(s)	Issuing Entity, <u>County, Type of Debt, Purpose</u>	Rating(s) Enhancmt	Type of	f <u>Role Participant</u>	Maturity Date/ <u>Type</u>	<u>Interest</u>
07-21-2011	\$22,860,000	Rancho Santa Fe Community Services District Financing Authority San Diego CDIAC Number: 2011-0986 Revenue bond Multiple Capital Improvements, Public Works CFD No 1 Series A	S:BBB+	Neg	(BC) Best Best & Krieger (FA) David Taussig (TR) The Bank of NY Mellon (UW) Piper Jaffray & Co	09-01-30 Comb	TIC: NIC:5.658

YEARLY FISCAL STATUS REPORT INFORMATION

A. FUND BALANCES

B. ISSUANCE FEE

Principal Amt Minimum Bond Capitalized **Bond Reserve** Outstanding **Year** Reserve Interest **Fund Issuance Cost** 11/12 \$22,860,000 \$4,757,536 \$0 \$0 \$636,474

\$0

C. TEETER PLAN D. INVESTMENT CONTRACT (Current Year Only) E. PROFESSIONAL SERVICE FEE (Current Year Only)

MaturityCommissionInterestService<u>Date</u><u>Amount</u><u>Earn</u><u>Type of Service</u><u>Amount</u>

\$0

 $\frac{\textbf{Teeter Plan Participant}}{N}$

			Purchase or	Loan Amount		Current Year	Delin	quency	
Type	<u>Issuer</u>	Date of Loan	Loan Amount	Outstanding	CDIAC Nbr	Admin Fees	Rate	Reported	Tax Type
Purchase	Rancho Santa Fe Community Services		\$28,430,000.00		2011-0985				
		Total	\$28,430,000.00	\$0.00					

2012 MARKS ROOS FISCAL STATUS REPORT

<u>Date</u>	Amount(s)	Issuing Entity, <u>County, Type of Debt, Purpose</u>	Rating(s) Enhancmt	Type of <u>Sale</u>	Role Participant	Maturity Date/ <u>Type</u>	<u>Interest</u>
07-21-2011	\$28,430,000	Rancho Santa Fe Community Services District CFD No 1 San Diego CDIAC Number: 2011-0985 Limited tax obligation bond Multiple Capital Improvements, Public Works Santa Fe Valley Refunding	NR	Neg	(BC) Best Best & Krieger (FA) David Taussig (UW) Piper Jaffray & Co	09-01-30 Comb	TIC: 5.658 NIC:

LOCAL OBLIGOR INFORMATION

A. FUND BA	LANCES				Authority	B. DELINQUENCY	C. TEETER PLAN
	Principal Amt	Minimum Bond	Capitalized	Bond Reserve	Reserve		
<u>Year</u>	Outstanding	Reserve	<u>Interest</u>	<u>Fund</u>	Fund (%)	Rate(%)	Teeter Plan Participant
11/12	\$28,360,000	\$4,757,536	\$0	\$4,757,536		0.24	N

Issuing Authority	CDIAC Nbr	Principal Amt
Rancho Santa Fe Community Services District Financing Authority	2011-0986	\$22,860,000.00

2012 MARKS ROOS FISCAL STATUS REPORT

<u>Date</u>	Amount(s)	Issuing Entity, County, Type of Debt, Purpose	Rating(s) Enhancmt	Type of Sale	f <u>Role Participant</u>	Maturity Date/ <u>Type</u>	<u>Interest</u>
07-21-2011	\$5,570,000	Rancho Santa Fe Community Services District Financing Authority San Diego CDIAC Number: 2011-0987 Revenue bond Multiple Capital Improvements, Public Works CFD No 1 Series B	NR	Neg	(BC) Best Best & Krieger (FA) David Taussig (TR) The Bank of NY Mellon (UW) Piper Jaffray & Co	09-01-30 Comb	TIC: 5.658 NIC:

YEARLY FISCAL STATUS REPORT INFORMATION

A. FUND BALANCES	B. ISSUANCE FEE
A. FUND BALANCES	B. ISSUANCE F

<u>Year</u> 11/12	Principal Amt Outstanding \$5,500,000	Minimum Bond <u>Reserve</u> \$4,757,536	Capitalized <u>Interest</u> \$0	Bond Reserve Fund \$0	<u>Issuance Cost</u> \$152,251			
C. TEETER PLAN		D. INVESTMENT	D. INVESTMENT CONTRACT (Current Year Only)			E. PROFESSIONAL SERVICE FEE (Current Year Only)		
		Maturity	Commission	Interest		Service		
Teeter Plan	<u>Participant</u>	<u>Date</u>	Amount	<u>Earn</u>	Type of Service	<u>Amount</u>		
N			\$0	\$0				

2012 MARKS ROOS FISCAL STATUS REPORT

<u>Date</u>	Amount(s)	Issuing Entity, County, Type of Debt, Purpose	Rating(s) Enhancmt	Type of	f <u>Role Participant</u>	Maturity Date/ <u>Type</u>	Interest
02-23-1999	\$7,630,000	San Diego Public Facilities Financing Authority San Diego CDIAC Number: 1999-0164 Revenue bond Multiple Capital Improvements, Public Works ReAD No 1999-1 Sub Series B	NR	Neg	(BC) Brown Diven Hessell (FA) Evensen Dodge (TR) US Bank Corp Trust (UW) Salomon Smith Barney	09-02-17 Serial	TIC: NIC:

YEARLY FISCAL STATUS REPORT INFORMATION

B. ISSUANCE FEE A. FUND BALANCES

<u>Year</u> 11/12	Principal Amt Outstanding \$1,605,000	Minimum Bond <u>Reserve</u> \$617,164	Capitalized <u>Interest</u> \$0	Bond Reserve <u>Fund</u> \$618,091	<u>Issuance Cost</u> \$0			
C. TEETER PLAN		D. INVESTMENT C	D. INVESTMENT CONTRACT (Current Year Only)			E. PROFESSIONAL SERVICE FEE (Current Year Only)		
		Maturity	Commission	Interest		Service		
Teeter Plan P	<u>Participant</u>	Date	Amount	<u>Earn</u>	Type of Service	<u>Amount</u>		
N			NR	NR				

2012 MARKS ROOS FISCAL STATUS REPORT

<u>Date</u>	Amount(s)	Issuing Entity, County, Type of Debt, Purpose	Rating(s) <u>Enhancmt</u>	Type of <u>Sale</u>	Role Participant	Maturity Date/ <u>Type</u>	<u>Interest</u>
02-23-1999	\$30,515,000	San Diego Public Facilities Financing Authority San Diego CDIAC Number: 1999-0165 Revenue bond Multiple Capital Improvements, Public Works ReAD No 1999-1 Sr Series A	S:AAA M:Aaa Ins	Neg	(BC) Brown Diven Hessell (FA) Evensen Dodge (EN) Ambac (TR) US Bank Corp Trust (UW) Salomon Smith Barney	09-02-17 Serial	TIC: NIC:
YEARLY FISO	CAL STATUS REP	ORT INFORMATION					

A. FUND BALANCES	B. ISSUANCE FEE

	Principal Amt	Minimum Bond	Capitalized	Bond Reserve		
Year	Outstanding	Reserve	<u>Interest</u>	<u>Fund</u>	<u>Issuance Cost</u>	
11/12	\$6,500,000	\$3,051,500	\$0	\$3,051,500	\$0	
C. TEE	TER PLAN	D. INVESTMENT	CONTRACT (Current	Year Only)	E. PROFESSIONAL SI	ERVICE FEE (Current Year Only)
		Maturity	Commission	Interest		Service
Teeter l	Plan Participant	<u>Date</u>	<u>Amount</u>	<u>Earn</u>	Type of Service	<u>Amount</u>
N			NR	NR	Consultant	\$7,331
					Fiscal Agent	\$1,760
					Trustee	\$2,200
					Arbitrage Calculation	\$1,500
					District Administration	\$54,096

			Purchase or	Loan Amount	Loan Amount Current Year Delinquen		quency		
Type	<u>Issuer</u>	Date of Loan	Loan Amount	Outstanding	CDIAC Nbr	Admin Fees	Rate	Reported	Tax Type
Purchase	San Diego		\$38,145,000.00		1999-0163				
		Total	\$38,145,000.00	\$0.00					

2012 MARKS ROOS FISCAL STATUS REPORT

<u>Date</u>	Amount(s)	Issuing Entity, County, Type of Debt, Purpose	Rating(s) <u>Enhancmt</u>	Type of Sale	f <u>Role Participant</u>	Maturity Date/ <u>Type</u>	<u>Interest</u>
02-23-1999	\$38,145,000	San Diego San Diego CDIAC Number: 1999-0163 Special assessment bond Multiple Capital Improvements, Public Works ReAD No 1999-1 Refunding	NR	Neg	(BC) Brown Diven Hessell (FA) Evensen Dodge (TR) US Bank Corp Trust (UW) San Diego PFFA	09-02-17 Serial	TIC: NIC:

LOCAL OBLIGOR INFORMATION

A. FUND BALANCES						B. DELINQUENCY	C. TEETER PLAN	
	Principal Amt	Minimum Bond	Capitalized	Bond Reserve	Reserve			
<u>Year</u>	Outstanding	Reserve	<u>Interest</u>	Fund	Fund (%)	Rate(%)	Teeter Plan Participant	
11/12	\$9,679,902	\$0	\$0	\$0		1.23	N	

<u>Issuing Authority</u>	CDIAC Nbr	Principal Amt
San Diego Public Facilities Financing Authority	1999-0165	\$30,515,000.00

2012 MARKS ROOS FISCAL STATUS REPORT

\$2,000

Legal, Law Firm

<u>Date</u>	Amount(s)	Issuing Entity, County, Type of Debt, Purpose	Rating(s) <u>Enhancmt</u>	Type of <u>Sale</u>	f <u>Role Participant</u>	Maturity Date/ <u>Type</u>	<u>Interest</u>
07-26-2006	\$91,125,000	San Dieguito Public Financing Authority San Diego CDIAC Number: 2006-0407 Revenue bond K-12 School Facility CFD Nos 94-1, 94-2, 94-3, 95-1, 95-2, 99-1, 99-2, 99-3 & 03-1 Refunding	S:AAA/A M:Aaa/A3 Ins	Neg	(BC) O'Melveny & Myers (FA) BLX Group (EN) Ambac (TR) US Bank NA (UW) Morgan Stanley	08-01-41 Term	TIC: NIC: Variable

YEARLY FISCAL STATUS REPORT INFORMATION

A. FUND RALANCES	B. ISSUANCE FEE

<u>Year</u> 11/12	Principal Amt Outstanding \$83,070,000	Minimum Bond Reserve \$5,702,830	Capitalized <u>Interest</u> \$0	Bond Reserve <u>Fund</u> \$5,889,411	<u>Issuance Cost</u> \$0			
C. TEETER PLAN		D. INVESTMENT C	D. INVESTMENT CONTRACT (Current Year Only)			E. PROFESSIONAL SERVICE FEE (Current Year Only)		
		Maturity	Commission	Interest		Service		
Teeter Plan P	articipant	<u>Date</u>	Amount	<u>Earn</u>	Type of Service	Amount		
N			NR	NR	District Administration	\$40,809		
					Arbitrage Calculation	\$1,250		
					Disclosure	\$2,850		
					Trustee	\$2,475		

F. LOCAL OBLIGORS

			Purchase or	Loan Amount		Current Year	Delin	quency	
Type	<u>Issuer</u>	Date of Loan	Loan Amount	Outstanding	CDIAC Nbr	Admin Fees	Rate	Reported	Tax Type
Loan	San Dieguito Union High School District	07-26-2006	\$8,635,405.00	\$8,048,278.93		\$0.00	0.34	09-04-2012	Mello Roos
Loan	San Dieguito Union High School District	07-26-2006	\$100,267.00	\$93,449.79		\$0.00	0	09-04-2012	Mello Roos
Loan	San Dieguito Union High School District	07-26-2006	\$27,798,623.00	\$25,908,578.91		\$0.00	0.27	09-04-2012	Mello Roos
Loan	San Dieguito Union High School District	07-26-2006	\$8,401,096.00	\$7,829,900.74		\$0.00	0.64	09-04-2012	Mello Roos
Loan	San Dieguito Union High School District	07-26-2006	\$32,999,271.00	\$30,755,631.92		\$0.00	0.25	09-04-2012	Mello Roos
Loan	San Dieguito Union High School District	07-26-2006	\$4,577,412.00	\$4,247,550.98		\$0.00	0.37	09-04-2012	Mello Roos
Loan	San Dieguito Union High School District	07-26-2006	\$5,289,508.00	\$4,929,871.36		\$0.00	0.3	09-04-2012	Mello Roos
				A - 030					

A - 930

2012 MARKS ROOS FISCAL STATUS REPORT

			Purchase or	Loan Amount		Current Year	Delir	quency	
Type	<u>Issuer</u>	Date of Loan	Loan Amount	Outstanding	CDIAC Nbr	Admin Fees	Rate	Reported	Tax Type
Loan	San Dieguito Union High School District	07-26-2006	\$294,685.00	\$274,649.20		\$0.00	2.31	09-04-2012	Mello Roos
Loan	San Dieguito Union High School District	07-26-2006	\$1,053,732.00	\$982,088.17		\$0.00	0.76	09-04-2012	Mello Roos
		Total	\$89,149,999.00	\$83,070,000.00					

2012 MARKS ROOS FISCAL STATUS REPORT

<u>Date</u>	Amount(s)	Issuing Entity, County, Type of Debt, Purpose	Rating(s) <u>Enhancmt</u>	Type of <u>Sale</u>	Role Participant	Maturity Date/ <u>Type</u>	<u>Interest</u>
04-16-2003	\$18,640,000	San Elijo Joint Powers Authority San Diego CDIAC Number: 2003-0416 Revenue bond Wastewater Collection, Treatment Cardiff San Dist, Solana Beach San Dist & San Elijo Wstwtr Treatment Fac Refunding	S:AAA/A+ F:AAA/A+ Ins	Neg	(BC) Jones Hall (FA) Fieldman Rolapp (EN) FSA (TR) Union Bank of CA (UW) RBC Dain Rauscher	03-01-20 Serial	TIC: 4.07 NIC:

YEARLY FISCAL STATUS REPORT INFORMATION

A. FUND BALANCES	B. ISSUANCE FEE
------------------	-----------------

	Principal Amt	Minimum Bond	Capitalized	Bond Reserve			
<u>Year</u> 11/12	Outstanding	Reserve	<u>Interest</u>	<u>Fund</u>	Issuance Cost		
11/12	\$0	\$1,612,486	\$0	\$0	\$0		
C. TEETER PLAN		D. INVESTMENT	CONTRACT (Current Yea	r Only)	E. PROFESSIONAL SERVICE FEE (Current Year On		
		Maturity	Commission	Interest		Service	
Teeter Plan I	Participant	<u>Date</u>	Amount	<u>Earn</u>	Type of Service	<u>Amount</u>	
N			NR	NR			

			Purchase or	Loan Amount		Current Year	Delir	quency	
Type	<u>Issuer</u>	Date of Loan	Loan Amount	Outstanding	CDIAC Nbr	Admin Fees	Rate	Reported	Tax Type
Loan	Solana Beach	04-16-2003	\$9,905,000.00	\$0.00			0		
Loan	Encinitas	04-16-2003	\$8,735,000.00	\$0.00			0		
		Total	\$18,640,000.00	\$0.00					

2012 MARKS ROOS FISCAL STATUS REPORT

<u>Date</u>	Amount(s)	Issuing Entity, County, Type of Debt, Purpose	Rating(s) <u>Enhancmt</u>	Type of <u>Sale</u>	Role Participant	Maturity Date/ <u>Type</u>	<u>Interest</u>
12-08-2011	\$9,235,000	San Elijo Joint Powers Authority San Diego CDIAC Number: 2011-1511 Public enterprise revenue bond Wastewater Collection, Treatment Reclamation Fac Refunding	S:AA-/AA- F:AA Ins	Neg	(BC) Jones Hall (EN) Assured Guaranty Corp (TR) Union Bank NA (UW) Brandis Tallman LLC	03-01-21 Serial	TIC: NIC:1.841

YEARLY FISCAL STATUS REPORT INFORMATION

A. FUND BALANCES B.	B. ISSUANCE FEE
---------------------	-----------------

NR

	Principal Amt	Minimum Bond	Capitalized	Bond Reserve			
<u>Year</u>	Outstanding	Reserve	<u>Interest</u>	<u>Fund</u>	Issuance Cost		
11/12	\$9,185,000	\$0	\$0	\$0	\$0		
C. TEETER	PLAN	D. INVESTMENT (CONTRACT (Current	Year Only)	E. PROFESSIONAL	SERVICE FEE (Current Year Only	7)
		Maturity	Commission	Interest		Service	
Teeter Plan P	Participant	<u>Date</u>	Amount	<u>Earn</u>	Type of Service	<u>Amount</u>	

F. LOCAL OBLIGORS

N

			Purchase or	Loan Amount		Current Year	Delir	quency	
Type	<u>Issuer</u>	Date of Loan	Loan Amount	Outstanding	CDIAC Nbr	Admin Fees	Rate	Reported	Tax Type
Loan	Encinitas	12-11-2011	\$8,735,000.00	\$4,316,362.00			0		
Loan	Solana Beach	12-11-2011	\$9,905,000.00	\$4,868,638.00					
		Total	\$18,640,000,00	\$9.185.000.00					

NR

2012 MARKS ROOS FISCAL STATUS REPORT

<u>Date</u>	Amount(s)	Issuing Entity, County, Type of Debt, Purpose	Rating(s) Enhancmt	Type of Sale	Role Participant	Maturity Date/ <u>Type</u>	<u>Interest</u>
08-19-1998	\$33,560,000	San Marcos Public Facilities Authority San Diego CDIAC Number: 1998-2133 Revenue bond Multiple Capital Improvements, Public Works Improvement Areas No 1, 2 & 3 Refunding	NR	Neg	(BC) Brown Diven Hessell (FA) Fieldman Rolapp (TR) US Bank Corp Trust (UW) PaineWebber	09-01-27 Comb	TIC: NIC:5.884

YEARLY FISCAL STATUS REPORT INFORMATION

A. FUND BALANCES	B. ISSUANCE FEE
------------------	-----------------

	Principal Amt	Minimum Bond	Capitalized	Bond Reserve			
<u>Year</u> 11/12	Outstanding	Reserve	<u>Interest</u>	Fund	<u>Issuance Cost</u>		
11/12	\$0	\$0	\$0	\$0	\$0		
C. TEETER PLAN		D. INVESTMENT	CONTRACT (Current Ye	ar Only)	E. PROFESSIONAL SERVICE FEE (Current Year Only)		
		Maturity	Commission	Interest		Service	
Teeter Plan l	<u>Participant</u>	<u>Date</u>	Amount	<u>Earn</u>	Type of Service	<u>Amount</u>	
N			NR	NR			

			Purchase or	Loan Amount		Current Year	Delin	quency	
Type	<u>Issuer</u>	Date of Loan	Loan Amount	Outstanding	CDIAC Nbr	Admin Fees	Rate	Reported	Tax Type
Purchase	San Marcos CFD No 88-1		\$16,535,000.00		2001-0443				
Purchase	San Marcos CFD No 88-1		\$14,320,000.00		2001-0444				
Purchase	San Marcos CFD No 88-1		\$2,705,000.00		2001-0445				
		Total	\$33,560,000.00	\$0.00					

2012 MARKS ROOS FISCAL STATUS REPORT

<u>Date</u>	Amount(s)	Issuing Entity, <u>County, Type of Debt, Purpose</u>	Rating(s) <u>Enhancmt</u>	Type of <u>Sale</u>	Role Participant	Maturity Date/ <u>Type</u>	<u>Interest</u>
08-19-1998	\$16,535,000	San Marcos CFD No 88-1 San Diego CDIAC Number: 2001-0443 Limited tax obligation bond Multiple Capital Improvements, Public Works IA No 1 Refunding	NR	Neg	(BC) Brown Diven Hessell (FA) Fieldman Rolapp (PU) San Marcos PFA (TR) US Bank Corp Trust	09-01-27 Comb	TIC: NIC:5.884

LOCAL OBLIGOR INFORMATION

A. FUND BAL	ANCES					B. DELINOUENCY	C. TEETER PLAN	
					Authority			
	Principal Amt	Minimum Rond	Canitalized	Rond Reserve	Reserve			

	i i incipai Aint	Millimum Dona	Capitanzeu	Dona Reserve			
<u>Year</u>	Outstanding	Reserve	<u>Interest</u>	Fund	Fund (%)	Rate(%)	Teeter Plan Participant
11/12	\$0	\$0	\$0	\$0			N

Issuing Authority	CDIAC Nbr	Principal Amt
San Marcos Public Facilities Authority	1998-2133	\$33,560,000.00

2012 MARKS ROOS FISCAL STATUS REPORT

<u>Date</u>	Amount	<u>(s)</u>	Issuing Entity, County, Type of Debt, Purpose	Rating(s) <u>Enhancmt</u>	Type of <u>Sale</u>	f <u>Role Participant</u>	Maturity Date/ <u>Type</u>	<u>Interest</u>
08-19-19	998 \$14,320,0	000	San Marcos CFD No 88-1 San Diego CDIAC Number: 2001-0444 Limited tax obligation bond Multiple Capital Improvements, Public Works IA No 2 Refunding	NR	Neg	(BC) Brown Diven Hessell (FA) Fieldman Rolapp (PU) San Marcos PFA (TR) US Bank Corp Trust	09-01-27 Comb	TIC: NIC:5.884

LOCAL OBLIGOR INFORMATION

A. FUND BALANCES		B. DELINQUENCY	C. TEETER PLAN
	Authority	•	

	Principal Amt	Minimum Bond	Capitalized	Bond Reserve	Reserve		
<u>Year</u>	Outstanding	Reserve	<u>Interest</u>	Fund	Fund (%)	Rate(%)	Teeter Plan Participant
11/12	\$0	\$0	\$0	\$0			N

D. AUTHORITY

Issuing AuthorityCDIAC NbrPrincipal AmtSan Marcos Public Facilities Authority1998-2133\$33,560,000.00

2012 MARKS ROOS FISCAL STATUS REPORT

<u>Date</u>	Amount(s)	Issuing Entity, County, Type of Debt, Purpose	Rating(s) Enhancmt	Type of <u>Sale</u>	Role Participant	Maturity Date/ <u>Type</u>	<u>Interest</u>
08-19-1998	\$2,705,000	San Marcos CFD No 88-1 San Diego CDIAC Number: 2001-0445 Limited tax obligation bond Multiple Capital Improvements, Public Works IA No 3 Refunding	NR	Neg	(BC) Brown Diven (FA) Fieldman Rolapp (PU) San Marcos PFA (TR) US Bank Corp Trust	09-01-27 Comb	TIC: NIC: 5.884

LOCAL OBLIGOR INFORMATION

A. FUND BALANCES		B. DELINQUENCY	C. TEETER PLAN
	Authority	•	

	Principal Amt	Minimum Bond	Capitalized	Bond Reserve	Reserve		
<u>Year</u>	Outstanding	Reserve	<u>Interest</u>	Fund	Fund (%)	Rate(%)	Teeter Plan Participant
11/12	\$0		\$0	\$0			N

Issuing Authority	CDIAC Nbr	Principal Amt
San Marcos Public Facilities Authority	1998-2133	\$33,560,000.00

2012 MARKS ROOS FISCAL STATUS REPORT

<u>Date</u>	Amount(s)	Issuing Entity, County, Type of Debt, Purpose	Rating(s) <u>Enhancmt</u>	Type of <u>Sale</u>	Role Participant	Maturity Date/ <u>Type</u>	<u>Interest</u>
05-08-2003	\$69,740,000	San Marcos Public Facilities Authority San Diego CDIAC Number: 2003-0477 Tax allocation bond Redevelopment, Multiple Purposes Area Nos 1, 2 & 3 Series A Refunding	S:AAA/A- M:Aaa/A3	Neg	(BC) Best Best & Krieger (FA) Fieldman Rolapp (EN) FGIC (TR) US Bank NA (UW) Stone & Youngberg	08-01-33 Comb	TIC: NIC:4.784

YEARLY FISCAL STATUS REPORT INFORMATION

A. FUND BALANCES	B. ISSUANCE FEE
------------------	-----------------

			Maturity	Commission	Interest	Service
C. TEETER PLAN		D. INVESTMENT CONTRACT (Current Year Only)		Only)	E. PROFESSIONAL SERVICE FEE (Current Year Only)	
	11/12	\$58,640,000	\$5,072,500	\$0	\$5,094,806	\$0
	<u>Year</u>	Principal Amt Outstanding	Minimum Bond Reserve	Capitalized Interest	Bond Reserve Fund	<u>Issuance Cost</u>

Teeter Plan Participant NR NR Interest Service Amount NR NR

			Purchase or	Loan Amount		Current Year	Delir	nquency	
Type	Issuer	Date of Loan	Loan Amount	Outstanding	CDIAC Nbr	Admin Fees	Rate	Reported	Tax Type
Loan	San Marcos Redevelopment Agency	05-01-2003	\$33,435,000.00	\$28,965,000.00		\$0.00			Tax Increment
Loan	San Marcos Redevelopment Agency	05-01-2003	\$9,155,000.00	\$7,740,000.00		\$0.00			Tax Increment
Loan	San Marcos Redevelopment Agency	05-01-2003	\$27,150,000.00	\$21,935,000.00		\$0.00			Tax Increment
Purchase	San Marcos Public Facilities Authority		\$21,360,000.00		2003-0476				
		Total	\$91,100,000.00	\$58,640,000.00					

2012 MARKS ROOS FISCAL STATUS REPORT

Current Year

<u>Date</u>	Amount(s)	Issuing Entity, <u>County, Type of Debt, Purpose</u>	Rating(s) <u>Enhancmt</u>	Type of	f <u>Role Participant</u>	Maturity Date/ <u>Type</u>	<u>Interest</u>
05-08-2003	\$21,360,000	San Marcos Public Facilities Authority San Diego CDIAC Number: 2003-0476 Tax allocation bond Redevelopment, Multiple Purposes Area No 1 Series B Federally Taxable Refunding	S:AAA/A-M:Aaa/A3	Neg	(BC) Best Best & Krieger (FA) Fieldman Rolapp (EN) FGIC (TR) US Bank NA (UW) Stone & Youngberg	08-01-33 Comb	TIC: NIC:5.701

YEARLY FISCAL STATUS REPORT INFORMATION

A. FUND BALANCES	B. ISSUANCE FEE
------------------	-----------------

	Principal Amt	Minimum Bond	Capitalized	Bond Reserve	
<u>Year</u>	Outstanding	Reserve	<u>Interest</u>	<u>Fund</u>	Issuance Cost
11/12	\$18,150,000	\$1,587,131	\$0	\$1,594,106	\$0

D. INVESTMENT CONTRACT (Current Year Only) E. PROFESSIONAL SERVICE FEE (Current Year Only) C. TEETER PLAN Service

Commission Maturity Interest Type of Service **Teeter Plan Participant Amount Date Amount** Earn NR NR

F. LOCAL OBLIGORS

			Purchase or	Loan Amount		Current Year	Delii	quency	
Type	<u>Issuer</u>	Date of Loan	Loan Amount	Outstanding	CDIAC Nbr	Admin Fees	Rate	Reported	Tax Type
Loan	San Marcos Redevelopment Agency	05-01-2003	\$21,360,000.00	\$18,150,000.00		\$0.00			Tax Increment
		Total	\$21,360,000.00	\$18,150,000.00					

2012 MARKS ROOS FISCAL STATUS REPORT

<u>Date</u>	Amount(s)	Issuing Entity, County, Type of Debt, Purpose	Rating(s) Enhancmt	Type o	f <u>Role Participant</u>	Maturity Date/ <u>Type</u>	<u>Interest</u>
12-15-2004	\$14,035,000	San Marcos Public Facilities Authority San Diego CDIAC Number: 2004-1526 Revenue bond Multiple Capital Improvements, Public Works IA Nos II/ I2 & C2B	NR	Neg	(BC) Fulbright & Jaworski (TR) Union Bank of CA (UW) Spelman & Co	09-01-36 Comb	TIC: NIC:5.51

YEARLY FISCAL STATUS REPORT INFORMATION

A. FUND BALANCES

B. ISSUANCE FEE

 Year
 Outstanding
 Reserve
 Interest
 Fund
 Issuance Cost

 11/12
 \$12,710,000
 \$1,008,958
 \$0
 \$1,014,858
 \$0

NR

C. TEETER PLAN D. INVESTMENT CONTRACT (Current Year Only) E. PROFESSIONAL SERVICE FEE (Current Year Only)

MaturityCommissionInterestService<u>Date</u><u>Amount</u><u>Earn</u><u>Type of Service</u><u>Amount</u>

NR

N

F. LOCAL OBLIGORS

Teeter Plan Participant

			Purchase or	Loan Amount		Current Year	Delin	quency	
Type	<u>Issuer</u>	Date of Loan	Loan Amount	Outstanding	CDIAC Nbr	Admin Fees	Rate	Reported	Tax Type
Purchase	San Marcos CFD No 99-01		\$6,350,000.00		2004-1528	\$19,708.33			
Purchase	San Marcos CFD No 99-01		\$6,575,000.00		2004-1529	\$19,708.33			
Purchase	San Marcos CFD No 99-01		\$1,110,000.00		2004-1530	\$19,708.33			
		Total	\$14,035,000.00	\$0.00					

2012 MARKS ROOS FISCAL STATUS REPORT

		Issuing Entity,	Rating(s)	Type of	f	Maturity Date/	
<u>Date</u>	Amount(s)	County, Type of Debt, Purpose	Enhancmt	<u>Sale</u>	Role Participant	Type	Interest
12-15-2004	\$6,350,000	San Marcos CFD No 99-01 San Diego CDIAC Number: 2004-1528 Limited tax obligation bond Multiple Capital Improvements, Public Works IA No I2	NR	Neg	(BC) Fulbright & Jaworski (PU) San Marcos PFA (TR) Union Bank of CA	09-01-36 Serial	TIC: NIC:5.512

LOCAL OBLIGOR INFORMATION

A. FUND BALA	NCES					B. DELINOUENCY	C. TEETER PLAN
					Authority		
1	Principal Amt	Minimum Rond	Capitalized	Rond Recerve	Reserve		

	Principal Amt	Minimum Bona	Capitalized	Bona Reserve	Reserve		
<u>Year</u>	Outstanding	Reserve	Interest	Fund	Fund (%)	Rate(%)	Teeter Plan Participant
11/12	\$5,780,000	\$1	\$0	\$0	43.23	0.923	Y

D. AUTHORITY

Issuing AuthorityCDIAC NbrPrincipal AmtSan Marcos Public Facilities Authority2004-1526\$14,035,000.00

2012 MARKS ROOS FISCAL STATUS REPORT

.		Issuing Entity,	Rating(s)	Type of		Maturity Date/	Turkennek
<u>Date</u>	Amount(s)	County, Type of Debt, Purpose	Enhancmt	<u>Sale</u>	Role Participant	Type	<u>Interest</u>
12-15-2004	\$6,575,000	San Marcos CFD No 99-01 San Diego CDIAC Number: 2004-1529 Limited tax obligation bond Multiple Capital Improvements, Public Works IA No I1	NR	Neg	(BC) Fulbright & Jaworski (PU) San Marcos PFA (TR) Union Bank of CA	09-01-36 Serial	TIC: NIC:5.508

LOCAL OBLIGOR INFORMATION

A. FUND BALANCES		B. DELINQUENCY	C. TEETER PLAN
	Authority		

Capitalized Reserve **Bond Reserve Principal Amt** Minimum Bond <u>Year</u> 11/12 Outstanding Interest \$0 **Fund** \$0 Rate(%) **Teeter Plan Participant** Reserve Fund (%) \$5,925,000 46.62 N 1.088

D. AUTHORITY

Issuing AuthorityCDIAC NbrPrincipal AmtSan Marcos Public Facilities Authority2004-1526\$14,035,000.00

2012 MARKS ROOS FISCAL STATUS REPORT

<u>Date</u>	Amount(s)	Issuing Entity, County, Type of Debt, Purpose	Rating(s) Enhancmt	Type of <u>Sale</u>	Role Participant	Maturity Date/ <u>Type</u>	<u>Interest</u>
12-15-2004	\$1,110,000	San Marcos CFD No 99-01 San Diego CDIAC Number: 2004-1530 Limited tax obligation bond Multiple Capital Improvements, Public Works IA No C2B	NR	Neg	(BC) Fulbright & Jaworski (PU) San Marcos PFA (TR) Union Bank of CA	09-01-36 Serial	TIC: NIC:5.512

LOCAL OBLIGOR INFORMATION

A. FUND BALANCES	Authority	B. DELINQUENCY	C. TEETER PLAN
------------------	-----------	----------------	----------------

	Principal Amt	Minimum Bond	Capitalized	Bond Reserve	Reserve		
<u>Year</u>	Outstanding	Reserve	<u>Interest</u>	Fund	Fund (%)	Rate(%)	Teeter Plan Participant
11/12	\$1,005,000	\$0	\$0	\$0	7.91	1.945	N

D. AUTHORITY

Issuing AuthorityCDIAC NbrPrincipal AmtSan Marcos Public Facilities Authority2004-1526\$14,035,000.00

2012 MARKS ROOS FISCAL STATUS REPORT

Amount

<u>Date</u>	Amount(s)	Issuing Entity, <u>County, Type of Debt, Purpose</u>	Rating(s) <u>Enhancmt</u>	Type of <u>Sale</u>	Role Participant	Maturity Date/ <u>Type</u>	<u>Interest</u>
09-15-2004	\$33,805,000	San Marcos Public Facilities Authority San Diego CDIAC Number: 2004-1568 Revenue bond Multiple Capital Improvements, Public Works CFD Nos 91-01 & 99-01 Series A Refunding	S:AAA M:Aaa Ins	Neg	(BC) Best Best & Krieger (FA) Fieldman Rolapp (EN) FGIC (TR) Union Bank of CA (UW) UBS Financial Services	09-01-34 Comb	TIC: NIC:4.693

YEARLY FISCAL STATUS REPORT INFORMATION

B. ISSUANCE FEE A. FUND BALANCES

Principal Amt Minimum Bond Capitalized **Bond Reserve** Outstanding **Issuance Cost Interest** Fund **Year** Reserve 11/12 \$28,865,000 \$2,456,056 \$0 \$2,470,864 \$0

E. PROFESSIONAL SERVICE FEE (Current Year Only) C. TEETER PLAN D. INVESTMENT CONTRACT (Current Year Only) Service

Commission Interest Maturity Type of Service **Teeter Plan Participant Date Amount Earn** NR NR

F. LOCAL OBLIGORS

Ν

			Purchase or	Loan Amount		Current Year	Delin	quency	
Type	<u>Issuer</u>	Date of Loan	Loan Amount	Outstanding	CDIAC Nbr	Admin Fees	Rate	Reported	Tax Type
Purchase	San Marcos Public Facilities Authority		\$3,690,000.00		2004-1569				
Purchase	San Marcos CFD No 91-01		\$3,690,000.00		2004-1570	\$50,000.00			
Purchase	San Marcos CFD No 99-01		\$2,270,000.00		2004-1571	\$19,012.33			
Purchase	San Marcos CFD No 99-01		\$2,360,000.00		2004-1572	\$19,012.33			
Purchase	San Marcos CFD No 99-01		\$2,255,000.00		2004-1573	\$19,012.33			
Purchase	San Marcos CFD No 99-01		\$1,940,000.00		2004-1574	\$19,012.33			
Purchase	San Marcos CFD No 99-01		\$3,565,000.00		2004-1575	\$19,012.33			
Purchase	San Marcos CFD No 99-01		\$1,960,000.00		2004-1576	\$19,012.33			
Purchase	San Marcos CFD No 99-01		\$1,430,000.00		2004-1577	\$19,012.33			
Purchase	San Marcos CFD No 99-01		\$1,555,000.00		2004-1578	\$19,012.33			

2012 MARKS ROOS FISCAL STATUS REPORT

			Purchase or	Loan Amount		Current Year	Delir	quency	
Type	Issuer	Date of Loan	Loan Amount	Outstanding	CDIAC Nbr	Admin Fees	Rate	Reported	Tax Type
Purchase	San Marcos CFD No 99-01		\$1,410,000.00		2004-1579	\$19,012.33			
Purchase	San Marcos CFD No 99-01		\$4,560,000.00		2004-1580	\$19,012.33			
Purchase	San Marcos CFD No 99-01		\$2,805,000.00		2004-1581	\$19,012.33			
Purchase	San Marcos CFD No 99-01		\$2,575,000.00		2004-1582	\$19,012.33			
Purchase	San Marcos CFD No 99-01		\$2,875,000.00		2004-1583	\$19,012.33			
Purchase	San Marcos CFD No 99-01		\$2,245,000.00		2004-1584	\$19,012.33			
		Total	\$41,185,000.00	\$0.00					

2012 MARKS ROOS FISCAL STATUS REPORT

<u>Date</u>	Amount(s)	Issuing Entity, County, Type of Debt, Purpose	Rating(s) Enhancmt	Type of <u>Sale</u>	Role Participant	Maturity Date/ <u>Type</u>	Interest
09-15-2004	\$3,690,000	San Marcos Public Facilities Authority San Diego CDIAC Number: 2004-1569 Revenue bond Multiple Capital Improvements, Public Works CFD Nos 91-01 & 99-01 Series B Refunding	S:AAA M:Aaa Ins	Neg	(BC) Best Best & Krieger (FA) Fieldman Rolapp (EN) FGIC (TR) Union Bank of CA (UW) UBS Financial Services	09-01-20 Serial	TIC: NIC:4.693

YEARLY FISCAL STATUS REPORT INFORMATION

A. FUND BALANCES	B. ISSUANCE FEE
------------------	-----------------

	Principal Amt	Minimum Bond	Capitalized	Bond Reserve					
Year	Outstanding	Reserve	<u>Interest</u>	<u>Fund</u>	Issuance Cost				
11/12	\$2,320,000	\$2,456,056	\$0	\$2,470,864	\$0				
C. TEETER PLAN		D. INVESTMENT	D. INVESTMENT CONTRACT (Current Year Only)			E. PROFESSIONAL SERVICE FEE (Current Year Only)			
		Maturity	Commission	Interest		Service			
Teeter Plan P	<u>articipant</u>	<u>Date</u>	Amount	Earn	Type of Service	<u>Amount</u>			
N			NR	NR					

2012 MARKS ROOS FISCAL STATUS REPORT

<u>Date</u>	Amount(s)	Issuing Entity, County, Type of Debt, Purpose	Rating(s) Enhancmt	Type of Sale	f <u>Role Participant</u>	Maturity Date/ <u>Type</u>	<u>Interest</u>
09-15-2004	\$3,690,000	San Marcos CFD No 91-01 San Diego CDIAC Number: 2004-1570 Limited tax obligation bond Multiple Capital Improvements, Public Works	NR	Neg	(BC) Best Best & Krieger (FA) Fieldman Rolapp (PU) San Marcos PFA (TR) Union Bank of CA	09-01-20 Serial	TIC: 4.692 NIC:

LOCAL OBLIGOR INFORMATION

Refunding

A. FUND BALANCES	Authority	B. DELINQUENCY	C. TEETER PLAN

	Principal Amt	Minimum Bond	Capitalized	Bond Reserve	Reserve		
<u>Year</u>	Outstanding	Reserve	<u>Interest</u>	<u>Fund</u>	Fund (%)	Rate(%)	Teeter Plan Participant
11/12	\$2,349,447	\$0	\$0	\$0	7.47	1.21	N

<u>Issuing Authority</u>	<u>CDIAC Nbr</u>	Principal Amt
San Marcos Public Facilities Authority	2004-1568	\$33,805,000.00

2012 MARKS ROOS FISCAL STATUS REPORT

<u>Date</u>	Amount(s)	Issuing Entity, County, Type of Debt, Purpose	Rating(s) Enhancmt	Type of <u>Sale</u>	Role Participant	Maturity Date/ <u>Type</u>	<u>Interest</u>
09-15-2004	\$2,270,000	San Marcos CFD No 99-01 San Diego CDIAC Number: 2004-1571 Limited tax obligation bond Multiple Capital Improvements, Public Works IA A1 Refunding	NR	Neg	(BC) Best Best & Krieger (FA) Fieldman Rolapp (PU) San Marcos PFA (TR) Union Bank of CA	09-01-32 Serial	TIC: 5.249 NIC:

LOCAL OBLIGOR INFORMATION

A. FUND BAI	LANCES				Authority	B. DELINQUENCY	C. TEETER PLAN
	Principal Amt	Minimum Bond	Capitalized	Bond Reserve	Reserve		
<u>Year</u>	Outstanding	Reserve	<u>Interest</u>	Fund	Fund (%)	Rate(%)	Teeter Plan Participant
11/12	\$1,936,219	\$0	\$0	\$0	6.16	1.115	N

Issuing Authority	CDIAC Nbr	Principal Amt
San Marcos Public Facilities Authority	2004-1568	\$33,805,000.00

2012 MARKS ROOS FISCAL STATUS REPORT

<u>Date</u>	Amount(s)	Issuing Entity, County, Type of Debt, Purpose	Rating(s) <u>Enhancmt</u>	Type o <u>Sale</u>	f <u>Role Participant</u>	Maturity Date/ <u>Type</u>	<u>Interest</u>
09-15-200	\$2,360,000	San Marcos CFD No 99-01 San Diego CDIAC Number: 2004-1572 Limited tax obligation bond Multiple Capital Improvements, Public Works IA A2 Refunding	NR	Neg	(BC) Best Best & Krieger (FA) Fieldman Rolapp (PU) San Marcos PFA (TR) Union Bank of CA	09-01-33 Serial	TIC: 5.249 NIC:

LOCAL OBLIGOR INFORMATION

A. FUND BA	ALANCES					B. DELINQUENCY	C. TEETER PLAN
					Authority	_	
	Principal Amt	Minimum Bond	Capitalized	Bond Reserve	Reserve		
Year	Outstanding	Reserve	Interest	Fund	Fund (%)	<u>Rate(%)</u>	Teeter Plan Participant
11/12	\$2,023,399	\$0	\$0	\$0	6.47	1.154	N

<u>Issuing Authority</u>	CDIAC Nbr	Principal Amt
San Marcos Public Facilities Authority	2004-1568	\$33.805.000.00

2012 MARKS ROOS FISCAL STATUS REPORT

<u>Date</u>	Amount(s)	Issuing Entity, County, Type of Debt, Purpose	Rating(s) Enhancmt	Type of <u>Sale</u>	Role Participant	Maturity Date/ <u>Type</u>	<u>Interest</u>
09-15-2004	\$2,255,000	San Marcos CFD No 99-01 San Diego CDIAC Number: 2004-1573 Limited tax obligation bond Multiple Capital Improvements, Public Works IA B1 Refunding	NR	Neg	(BC) Best Best & Krieger (FA) Fieldman Rolapp (PU) San Marcos PFA (TR) Union Bank of CA	09-01-33 Serial	TIC: 4.995 NIC:

LOCAL OBLIGOR INFORMATION

A. FUND B.	ALANCES					B. DELINQUENCY	C. TEETER PLAN
					Authority		
	Principal Amt	Minimum Bond	Capitalized	Bond Reserve	Reserve		
<u>Year</u>	Outstanding	Reserve	Interest	Fund	Fund (%)	<u>Rate(%)</u>	Teeter Plan Participant
11/12	\$1,930,642	\$0	\$0	\$0	6.14	0	N

Issuing Authority	CDIAC Nbr	Principal Amt
San Marcos Public Facilities Authority	2004-1568	\$33,805,000.00

2012 MARKS ROOS FISCAL STATUS REPORT

<u>Date</u>	<u>Amoi</u>		Issuing Entity, <u>County, Type of Debt, Purpose</u>	Rating(s) Enhancmt	Type of Sale	Role Participant	Maturity Date/ <u>Type</u>	<u>Interest</u>
09-15-2	004 \$1,94]	San Marcos CFD No 99-01 San Diego CDIAC Number: 2004-1574 Limited tax obligation bond Multiple Capital Improvements, Public Works IA B2 Refunding	NR	Neg	(BC) Best Best & Krieger (FA) Fieldman Rolapp (PU) San Marcos PFA (TR) Union Bank of CA	09-01-32 Serial	TIC: 5.239 NIC:

LOCAL OBLIGOR INFORMATION

A. FUND BA	LANCES				Authority	B. DELINQUENCY	C. TEETER PLAN
	Principal Amt	Minimum Bond	Capitalized	Bond Reserve	Reserve		
<u>Year</u>	Outstanding	Reserve	Interest	Fund	Fund (%)	<u>Rate(%)</u>	Teeter Plan Participant
11/12	\$1,653,369	\$0	\$0	\$0	5.26	0.457	N

Issuing Authority	CDIAC Nbr	Principal Amt
San Marcos Public Facilities Authority	2004-1568	\$33,805,000.00

2012 MARKS ROOS FISCAL STATUS REPORT

<u>Date</u>	Amount(s)	Issuing Entity, County, Type of Debt, Purpose	Rating(s) <u>Enhancmt</u>	Type o Sale	f <u>Role Participant</u>	Maturity Date/ <u>Type</u>	<u>Interest</u>
09-15-2004	\$3,565,000	San Marcos CFD No 99-01 San Diego CDIAC Number: 2004-1575 Limited tax obligation bond Multiple Capital Improvements, Public Works IA C1 Refunding	NR	Neg	(BC) Best Best & Krieger (FA) Fieldman Rolapp (PU) San Marcos PFA (TR) Union Bank of CA	09-01-34 Serial	TIC: 4.954 NIC:

LOCAL OBLIGOR INFORMATION

A. FUND BA	ALANCES				Authority	B. DELINQUENCY	C. TEETER PLAN
	Principal Amt	Minimum Bond	Capitalized	Bond Reserve	Reserve		
<u>Year</u>	Outstanding	Reserve	<u>Interest</u>	Fund	Fund (%)	Rate(%)	Teeter Plan Participant
11/12	\$3,072,948	\$0	\$0	\$0	9.78	1.21	N

Issuing Authority	CDIAC Nbr	Principal Amt
San Marcos Public Facilities Authority	2004-1568	\$33,805,000.00

2012 MARKS ROOS FISCAL STATUS REPORT

<u>Date</u>	Amount(s)	Issuing Entity, County, Type of Debt, Purpose	Rating(s) Enhancmt	Type of <u>Sale</u>	Role Participant	Maturity Date/ <u>Type</u>	<u>Interest</u>
09-15-2004	\$1,960,000	San Marcos CFD No 99-01 San Diego CDIAC Number: 2004-1576 Limited tax obligation bond Multiple Capital Improvements, Public Works IA D1 Refunding	NR	Neg	(BC) Best Best & Krieger (FA) Fieldman Rolapp (PU) San Marcos PFA (TR) Union Bank of CA	09-01-33 Serial	TIC: 5.25 NIC:

LOCAL OBLIGOR INFORMATION

A. FUND BA	ALANCES				Authority	B. DELINQUENCY	C. TEETER PLAN
	Principal Amt	Minimum Bond	Capitalized	Bond Reserve	Reserve		
<u>Year</u>	Outstanding	Reserve	<u>Interest</u>	Fund	Fund (%)	Rate(%)	Teeter Plan Participant
11/12	\$1,683,365	\$0	\$0	\$0	5.35	1.475	N

<u>Issuing Authority</u>	CDIAC Nbr	Principal Amt
San Marcos Public Facilities Authority	2004-1568	\$33,805,000.00

2012 MARKS ROOS FISCAL STATUS REPORT

<u>Date</u>	Amount(s)	Issuing Entity, County, Type of Debt, Purpose	Rating(s) Enhancmt	Type of <u>Sale</u>	Role Participant	Maturity Date/ <u>Type</u>	<u>Interest</u>
09-15-2004	\$1,430,000	San Marcos CFD No 99-01 San Diego CDIAC Number: 2004-1577 Limited tax obligation bond Multiple Capital Improvements, Public Works IA G3 Refunding	NR	Neg	(BC) Best Best & Krieger (FA) Fieldman Rolapp (PU) San Marcos PFA (TR) Union Bank of CA	09-01-33 Serial	TIC: 5.248 NIC:

LOCAL OBLIGOR INFORMATION

A. FUND BAI	LANCES				Authority	B. DELINQUENCY	C. TEETER PLAN
	Principal Amt	Minimum Bond	Capitalized	Bond Reserve	Reserve		
<u>Year</u>	Outstanding	Reserve	<u>Interest</u>	Fund	Fund (%)	Rate(%)	Teeter Plan Participant
11/12	\$1,228,356	\$0	\$0	\$0	3.91	1.755	N

Issuing Authority	CDIAC Nbr	Principal Amt
San Marcos Public Facilities Authority	2004-1568	\$33,805,000.00

2012 MARKS ROOS FISCAL STATUS REPORT

<u>Date</u>	Amount(s)	Issuing Entity, County, Type of Debt, Purpose	Rating(s) <u>Enhancmt</u>	Type of	f <u>Role Participant</u>	Maturity Date/ <u>Type</u>	<u>Interest</u>
09-15-2004	\$1,555,000	San Marcos CFD No 99-01 San Diego CDIAC Number: 2004-1578 Limited tax obligation bond Multiple Capital Improvements, Public Works IA H1A Refunding	NR	Neg	(BC) Best Best & Krieger (FA) Fieldman Rolapp (PU) San Marcos PFA (TR) Union Bank of CA	09-01-33 Serial	TIC: 4.992 NIC:

LOCAL OBLIGOR INFORMATION

A. FUND BA	LANCES					B. DELINOUENCY	C. TEETER PLAN	
					Authority			
	Dringing Amt	Minimum Pand	Conitalized	Rond Poservo	Reserve			

	Principal Amt	Minimum Bond	Capitalized	Bond Reserve	Reserve		
Year	Outstanding	Reserve	Interest	Fund	Fund (%)	Rate(%)	Teeter Plan Participant
11/12	\$1,337,452	\$0	\$0	\$0	4.25	4.647	N

Issuing Authority	CDIAC Nbr	Principal Amt
San Marcos Public Facilities Authority	2004-1568	\$33,805,000.00

2012 MARKS ROOS FISCAL STATUS REPORT

<u>Date</u>	Amount(s)	Issuing Entity, County, Type of Debt, Purpose	Rating(s) <u>Enhancmt</u>	Type o Sale	f <u>Role Participant</u>	Maturity Date/ <u>Type</u>	<u>Interest</u>
09-15-2004	\$1,410,000	San Marcos CFD No 99-01 San Diego CDIAC Number: 2004-1579 Limited tax obligation bond Multiple Capital Improvements, Public Works IA H1B Refunding	NR	Neg	(BC) Best Best & Krieger (FA) Fieldman Rolapp (PU) San Marcos PFA (TR) Union Bank of CA	09-01-34 Serial	TIC: 4.952 NIC:

LOCAL OBLIGOR INFORMATION

A. FUND BALANCES						B. DELINQUENCY	C. TEETER PLAN
	Principal Amt	Minimum Bond	Capitalized	Bond Reserve	Reserve		
<u>Year</u>	Outstanding	Reserve	Interest	Fund	Fund (%)	Rate(%)	Teeter Plan Participant
11/12	\$1,225,264	\$0	\$0	\$0	3.9	2.845	N

Issuing Authority	CDIAC Nbr	Principal Amt
San Marcos Public Facilities Authority	2004-1568	\$33,805,000.00

2012 MARKS ROOS FISCAL STATUS REPORT

<u>Date</u>	Amount(s)	Issuing Entity, County, Type of Debt, Purpose	Rating(s) Enhancmt	Type of <u>Sale</u>	Role Participant	Maturity Date/ <u>Type</u>	Interest
09-15-2004	\$4,560,000	San Marcos CFD No 99-01 San Diego CDIAC Number: 2004-1580 Limited tax obligation bond Multiple Capital Improvements, Public Works IA M Refunding	NR	Neg	(BC) Best Best & Krieger (FA) Fieldman Rolapp (PU) San Marcos PFA (TR) Union Bank of CA	09-01-33 Serial	TIC: 4.994 NIC:

LOCAL OBLIGOR INFORMATION

A. FUND BALANCES						B. DELINQUENCY	C. TEETER PLAN	
	Principal Amt	Minimum Bond	Capitalized	Bond Reserve	Reserve			
<u>Year</u>	Outstanding	Reserve	<u>Interest</u>	Fund	Fund (%)	Rate(%)	Teeter Plan Participant	
11/12	\$3,911,665	\$0	\$0	\$0	12.44	1.14	N	

<u>Issuing Authority</u>	CDIAC Nbr	Principal Amt
San Marcos Public Facilities Authority	2004-1568	\$33,805,000.00

2012 MARKS ROOS FISCAL STATUS REPORT

<u>Date</u>	Amount(s)	Issuing Entity, County, Type of Debt, Purpose	Rating(s) Enhancmt	Type of <u>Sale</u>	Role Participant	Maturity Date/ <u>Type</u>	<u>Interest</u>
09-15-2004	\$2,805,000	San Marcos CFD No 99-01 San Diego CDIAC Number: 2004-1581 Limited tax obligation bond Multiple Capital Improvements, Public Works IA N1 Refunding	NR	Neg	(BC) Best Best & Krieger (FA) Fieldman Rolapp (PU) San Marcos PFA (TR) Union Bank of CA	09-01-33 Serial	TIC: 5.251 NIC:

LOCAL OBLIGOR INFORMATION

A. FUND BALANCES						B. DELINQUENCY	C. TEETER PLAN
					Authority		
	Principal Amt	Minimum Bond	Capitalized	Bond Reserve	Reserve		
<u>Year</u>	Outstanding	Reserve	<u>Interest</u>	Fund	Fund (%)	Rate(%)	Teeter Plan Participant
11/12	\$2,416,591	\$0	\$0	\$0	7.69	1.024	N

Issuing Authority	CDIAC Nbr	Principal Amt
San Marcos Public Facilities Authority	2004-1568	\$33,805,000.00

2012 MARKS ROOS FISCAL STATUS REPORT

<u>Date</u>	Amount(s)	Issuing Entity, County, Type of Debt, Purpose	Rating(s) Enhancmt	Type of <u>Sale</u>	Role Participant	Maturity Date/ <u>Type</u>	<u>Interest</u>
09-15-2004	\$2,575,000	San Marcos CFD No 99-01 San Diego CDIAC Number: 2004-1582 Limited tax obligation bond Multiple Capital Improvements, Public Works IA N2 Refunding	NR	Neg	(BC) Best Best & Krieger (FA) Fieldman Rolapp (PU) San Marcos PFA (TR) Union Bank of CA	09-01-34 Serial	TIC: 4.958 NIC:

LOCAL OBLIGOR INFORMATION

A. FUND B.	ALANCES					B. DELINOUENCY	C. TEETER PLAN
					Authority		
	Principal Amt	Minimum Bond	Capitalized	Bond Reserve	Reserve		
Year	Outstanding	Reserve	Interest	Fund	Fund (%)	Rate(%)	Teeter Plan Participant
11/12	\$2,224,300	\$0	\$0	\$0	7.08	0	N

Issuing Authority	CDIAC Nbr	Principal Amt
San Marcos Public Facilities Authority	2004-1568	\$33,805,000.00

2012 MARKS ROOS FISCAL STATUS REPORT

<u>Date</u>	Amount(s)	Issuing Entity, <u>County, Type of Debt, Purpose</u>	Rating(s) <u>Enhancmt</u>	Type o Sale	f <u>Role Participant</u>	Maturity Date/ <u>Type</u>	<u>Interest</u>
09-15-2004	\$2,875,000	San Marcos CFD No 99-01 San Diego CDIAC Number: 2004-1583 Limited tax obligation bond Multiple Capital Improvements, Public Works IA R1 Refunding	NR	Neg	(BC) Best Best & Krieger (FA) Fieldman Rolapp (PU) San Marcos PFA (TR) Union Bank of CA	09-01-34 Serial	TIC: 4.956 NIC:

LOCAL OBLIGOR INFORMATION

A. FUND BAI	LANCES				Authority	B. DELINQUENCY	C. TEETER PLAN
	Principal Amt	Minimum Bond	Capitalized	Bond Reserve	Reserve		
<u>Year</u>	Outstanding	Reserve	Interest	Fund	Fund (%)	<u>Rate(%)</u>	Teeter Plan Participant
11/12	\$2,485,535	\$0	\$0	\$0	7.91	0	N

Issuing Authority	CDIAC Nbr	Principal Amt
San Marcos Public Facilities Authority	2004-1568	\$33,805,000.00

2012 MARKS ROOS FISCAL STATUS REPORT

<u>Date</u>	Amount(s)	Issuing Entity, County, Type of Debt, Purpose	Rating(s) <u>Enhancmt</u>	Type o Sale	f <u>Role Participant</u>	Maturity Date/ <u>Type</u>	<u>Interest</u>
09-15-2004	\$2,245,000	San Marcos CFD No 99-01 San Diego CDIAC Number: 2004-1584 Limited tax obligation bond Multiple Capital Improvements, Public Works IA R2 Refunding	NR	Neg	(BC) Best Best & Krieger (FA) Fieldman Rolapp (PU) San Marcos PFA (TR) Union Bank of CA	09-01-34 Serial	TIC: 4.955 NIC:

LOCAL OBLIGOR INFORMATION

A. FUND BA	LANCES					B. DELINQUENCY	C. TEETER PLAN
					Authority		
	Principal Amt	Minimum Bond	Capitalized	Bond Reserve	Reserve		
<u>Year</u>	Outstanding	Reserve	<u>Interest</u>	Fund	Fund (%)	Rate(%)	Teeter Plan Participant
11/12	\$1,948,248	\$0	\$0	\$0	6.2	0	N

<u>Issuing Authority</u>	CDIAC Nbr	Principal Amt
San Marcos Public Facilities Authority	2004-1568	\$33.805.000.00

2012 MARKS ROOS FISCAL STATUS REPORT

<u>Date</u>	Amount(s)	Issuing Entity, County, Type of Debt, Purpose	Rating(s) <u>Enhancmt</u>	Type o Sale	f <u>Role Participant</u>	Maturity Date/ <u>Type</u>	<u>Interest</u>
05-31-2005	\$30,235,000	San Marcos Public Facilities Authority San Diego CDIAC Number: 2005-0931 Tax allocation bond Redevelopment, Multiple Purposes Areas Nos 1 & 3 Series A Refunding	S:AAA/A- M:Aaa/A3	Neg	(BC) Best Best & Krieger (EN) Ambac (TR) Union Bank of CA (UW) Spelman & Co	08-01-34 Comb	TIC: NIC:4.457

YEARLY FISCAL STATUS REPORT INFORMATION

A. FUND BALANCES	B. ISSUANCE FEE
------------------	-----------------

<u>Year</u> 11/12	Principal Amt Outstanding \$28,140,000	Minimum Bond <u>Reserve</u> \$2,690,633	Capitalized <u>Interest</u> \$0	Bond Reserve Fund \$2,667,601	<u>Issuance Cost</u> \$0
C. TEETER PLAN		D. INVESTMENT CONTRACT (Current		Year Only)	E. PROFESSIONAL SERVICE FEE (Current Year Only)
		Maturity	Commission	Interest	Service

Teeter Plan Participant NR NR Interest Service Amount NR NR NR

			Purchase or	Loan Amount		Current Year	Delii	iquency	
Type	Issuer	Date of Loan	Loan Amount	Outstanding	CDIAC Nbr	Admin Fees	Rate	Reported	Tax Type
Loan	San Marcos Redevelopment Agency	06-01-2005	\$2,600,000.00	\$2,000,000.00		\$0.00	0		Tax Increment
Loan	San Marcos Redevelopment Agency	06-01-2005	\$27,635,000.00	\$26,140,000.00		\$0.00	0		Tax Increment
Purchase	San Marcos Public Facilities Authority		\$33,265,000.00		2005-0932				
Purchase	San Marcos Public Facilities Authority		\$61,735,000.00		2005-1168				
		Total	\$125,235,000.00	\$28,140,000.00					

2012 MARKS ROOS FISCAL STATUS REPORT

Current Year

Delinquency

<u>Date</u>	Amount(s)	Issuing Entity, County, Type of Debt, Purpose	Rating(s) Enhancmt	Type of Sale	f <u>Role Participant</u>	Maturity Date/ <u>Type</u>	<u>Interest</u>
05-31-2005	\$33,265,000	San Marcos Public Facilities Authority San Diego CDIAC Number: 2005-0932 Tax allocation bond Redevelopment, Multiple Purposes Area No 1 Series B Federally Taxable Refunding	S:AAA/A- M:Aaa/A3	Neg	(BC) Best Best & Krieger (EN) Ambac (TR) Union Bank of CA (UW) Spelman & Co	08-01-34 Comb	TIC: NIC:5.318

YEARLY FISCAL STATUS REPORT INFORMATION

A. FUND BALANCES

B. ISSUANCE FEE

	Principal Amt	Minimum Bond	Capitalized	Bond Reserve	
<u>Year</u>	Outstanding	Reserve	<u>Interest</u>	<u>Fund</u>	Issuance Cost
11/12	\$28,925,000	\$2,314,736	\$0	\$2,314,849	\$0

C. TEETER PLAN

D. INVESTMENT CONTRACT (Current Year Only)

E. PROFESSIONAL SERVICE FEE (Current Year Only)

F. LOCAL OBLIGORS

Type	<u>Issuer</u>	Date of Loan	Loan Amount	Outstanding	CDIAC Nbr	Admin Fees	Rate	Reported	Tax Type
Loan	San Marcos Redevelopment Agency	06-01-2005	\$33,265,000.00	\$28,925,000.00		\$0.00			Tax Increment
		Total	\$33,265,000.00	\$28,925,000.00					

Purchase or

Loan Amount

2012 MARKS ROOS FISCAL STATUS REPORT

<u>Date</u>	Amount(s)	Issuing Entity, County, Type of Debt, Purpose	Rating(s) <u>Enhancmt</u>	Type o Sale	f <u>Role Participant</u>	Maturity Date/ <u>Type</u>	<u>Interest</u>
05-31-2005	\$61,735,000	San Marcos Public Facilities Authority San Diego CDIAC Number: 2005-1168 Tax allocation bond Redevelopment, Multiple Purposes Areas No 2 & No 3	S:AAA/A- M:Aaa Ins	Neg	(BC) Best Best & Krieger (EN) Ambac (TR) Union Bank of CA (UW) Spelman & Co	08-01-38 Comb	TIC: NIC:4.717

YEARLY FISCAL STATUS REPORT INFORMATION

A. FUND BALANCES

B. ISSUANCE FEE

 Year
 Outstanding
 Reserve
 Interest
 Fund
 Issuance Cost

 11/12
 \$54,765,000
 \$4,844,208
 \$0
 \$0
 \$0

C. TEETER PLAN D. INVESTMENT CONTRACT (Current Year Only) E. PROFESSIONAL SERVICE FEE (Current Year Only)

			Purchase or	Loan Amount		Current Year	Delin	quency	
Type	<u>Issuer</u>	Date of Loan	Loan Amount	Outstanding	CDIAC Nbr	Admin Fees	Rate	Reported	Tax Type
Loan	San Marcos Redevelopment Agency	06-01-2005	\$34,100,000.00	\$28,225,000.00		\$0.00			Tax Increment
Loan	San Marcos Redevelopment Agency	06-01-2005	\$27,635,000.00	\$26,540,000.00		\$0.00			Tax Increment
		Total	\$61,735,000.00	\$54,765,000.00					

2012 MARKS ROOS FISCAL STATUS REPORT

<u>Date</u>	Amount(s)	Issuing Entity, County, Type of Debt, Purpose	Rating(s) Enhancmt	Type o	f <u>Role Participant</u>	Maturity Date/ <u>Type</u>	Interest
01-26-2006	\$56,860,000	San Marcos Public Facilities Authority San Diego CDIAC Number: 2005-2010 Revenue bond K-12 School Facility Area No 3 San Marcos USD Series A Refunding	S:AAA M:Aaa Ins	Neg	(BC) Fulbright & Jaworski (EN) Ambac (TR) Union Bank of CA (UW) Spelman Securities	10-01-39 Comb	TIC: NIC:4.638

YEARLY FISCAL STATUS REPORT INFORMATION

A. FUND BALANCES	B. ISSUANCE FEE
------------------	-----------------

	Principal Amt	Minimum Bond	Capitalized	Bond Reserve	
<u>Year</u>	Outstanding	Reserve	<u>Interest</u>	<u>Fund</u>	Issuance Cost
11/12	\$52,005,000	\$3,359,675	\$0	\$0	\$0

E. PROFESSIONAL SERVICE FEE (Current Year Only) C. TEETER PLAN D. INVESTMENT CONTRACT (Current Year Only)

Service Commission Interest Maturity Type of Service **Amount Earn**

Teeter Plan Participant Date Amount Ν NR NR

			Purchase or	Loan Amount		Current Year Delinquency			
Type	Issuer	Date of Loan	Loan Amount	Outstanding	CDIAC Nbr	Admin Fees	Rate	Reported	Tax Type
Loan	San Marcos Redevelopment Agency	02-01-2006	\$56,860,000.00	\$52,005,000.00		\$0.00			Tax Increment
		Total	\$56,860,000.00	\$52,005,000.00					

2012 MARKS ROOS FISCAL STATUS REPORT

Issuance Cost

<u>Date</u>	Amount(s)	Issuing Entity, County, Type of Debt, Purpose	Rating(s) Enhancmt	Type of <u>Sale</u>	f <u>Role Participant</u>	Maturity Date/ <u>Type</u>	Interest
03-30-2006	\$36,165,000	San Marcos Public Facilities Authority San Diego CDIAC Number: 2006-0359 Tax allocation bond Redevelopment, Multiple Purposes Area No 3	S:AAA/A M:Aaa Ins	Neg	(BC) Best Best & Krieger (EN) Ambac (TR) Union Bank of CA (UW) Spelman Securities	08-01-36 Comb	TIC: 4.697 NIC:

YEARLY FISCAL STATUS REPORT INFORMATION

A. FUND BALANCES

B. ISSUANCE FEE

 Year
 Outstanding
 Reserve
 Interest
 Fund

 11/12
 \$32,865,000
 \$2,256,259
 \$0
 \$2,256,259

C. TEETER PLAN D. INVESTMENT CONTRACT (Current Year Only) E. PROFESSIONAL SERVICE FEE (Current Year Only)

Maturity Commission Interest Service Amount

Teeter Plan Participant Date Amount NR STREET NR STREET NR STREET NR STREET NR STREET NR STREET

			Purchase or	Loan Amount		Current Year	Delir	quency	
Type	Issuer	Date of Loan	Loan Amount	Outstanding	CDIAC Nbr	Admin Fees	Rate	Reported	Tax Type
Loan	San Marcos Redevelopment Agency	03-01-2006	\$36,165,000.00	\$32,865,000.00					Tax Increment
		Total	\$36,165,000,00	\$32,865,000.00					

2012 MARKS ROOS FISCAL STATUS REPORT

<u>Date</u>	Amount(s)	Issuing Entity, County, Type of Debt, Purpose	Rating(s) Enhancmt	Type of <u>Sale</u>	f <u>Role Participant</u>	Maturity Date/ <u>Type</u>	<u>Interest</u>
11-09-2006	\$13,660,000	San Marcos Public Facilities Authority San Diego CDIAC Number: 2006-1400 Revenue bond Multiple Capital Improvements, Public Works San Elijo Hills CFD No 99-01	NR	Neg	(BC) Fulbright & Jaworski (TR) Union Bank of CA (UW) Spelman & Co	09-01-38 Comb	TIC: NIC:5.066

YEARLY FISCAL STATUS REPORT INFORMATION

A. FUND BALANCES

B. ISSUANCE FEE

 Year
 Outstanding
 Reserve
 Interest
 Fund
 Issuance Cost

 11/12
 \$12,780,000
 \$892,925
 \$0
 \$898,554
 \$0

NR

C. TEETER PLAN D. INVESTMENT CONTRACT (Current Year Only) E. PROFESSIONAL SERVICE FEE (Current Year Only)

MaturityCommissionInterestService<u>Date</u><u>Amount</u><u>Earn</u><u>Type of Service</u><u>Amount</u>

NR

N

F. LOCAL OBLIGORS

Teeter Plan Participant

			Purchase or	Loan Amount		Current Year	Delin	quency	
Type	<u>Issuer</u>	Date of Loan	Loan Amount	Outstanding	CDIAC Nbr	Admin Fees	Rate	Reported	Tax Type
Purchase	San Marcos CFD No 99-01		\$3,220,000.00		2006-1401	\$19,468.75			
Purchase	San Marcos CFD No 99-01		\$4,675,000.00		2006-1402	\$19,468.75			
Purchase	San Marcos CFD No 99-01		\$3,010,000.00		2006-1403	\$19,468.75			
Purchase	San Marcos CFD No 99-01		\$2,755,000.00		2006-1404	\$19,468.75			
		Total	\$13,660,000.00	\$0.00					

2012 MARKS ROOS FISCAL STATUS REPORT

<u>Date</u>	Amount(s)	Issuing Entity, County, Type of Debt, Purpose	Rating(s) Enhancmt	Type of Sale	f <u>Role Participant</u>	Maturity Date/ <u>Type</u>	<u>Interest</u>
11-09-2006	\$3,220,000	San Marcos CFD No 99-01 San Diego CDIAC Number: 2006-1401 Limited tax obligation bond Multiple Capital Improvements, Public Works San Elijo Hills IA F2/V2	NR	Neg	(BC) Fulbright & Jaworski (PU) San Marcos PFA (TR) Union Bank of CA	09-01-38 Comb	TIC: NIC:5.072

Doconvo

LOCAL OBLIGOR INFORMATION

A. FUND BALANCES	B. DELIN	QUENCY	C. TEETER PLAN
------------------	----------	--------	----------------

	Principal Amt	Minimum Bond	Capitalized	Bond Reserve	Kesei ve		
<u>Year</u>	Outstanding	Reserve	<u>Interest</u>	Fund	Fund (%)	Rate(%)	Teeter Plan Participant
11/12	\$3,010,000	\$0	\$0	\$0	23.55	0	N

D. AUTHORITY

2012 MARKS ROOS FISCAL STATUS REPORT

<u>Date</u>	Amount(s)	Issuing Entity, County, Type of Debt, Purpose	Rating(s) Enhancmt	Type of	f Role Participant	Maturity Date/ <u>Type</u>	<u>Interest</u>
11-09-2006	\$4,675,000	San Marcos CFD No 99-01 San Diego CDIAC Number: 2006-1402 Limited tax obligation bond Multiple Capital Improvements, Public Works San Elijo Hills IA J	NR	Neg	(BC) Fulbright & Jaworski (PU) San Marcos PFA (TR) Union Bank of CA	09-01-38 Comb	TIC: NIC:5.061

LOCAL OBLIGOR INFORMATION

A. FUND BALANCES		B. DELINQUENCY	C. TEETER PLAN
	Authority	-	

	Principal Amt	Minimum Bond	Capitalized	Bond Reserve	Reserve		
Year	Outstanding	Reserve	Interest	Fund	Fund (%)	Rate(%)	Teeter Plan Participant
11/12	\$4,375,000	\$0	\$0	\$0	34.23	0.68	N

D. AUTHORITY

2012 MARKS ROOS FISCAL STATUS REPORT

		Issuing Entity,	Rating(s)	Type of	f	Maturity Date/	
<u>Date</u>	Amount(s)	County, Type of Debt, Purpose	Enhancmt	<u>Sale</u>	Role Participant	Type	Interest
11-09-2006	\$3,010,000	San Marcos CFD No 99-01 San Diego CDIAC Number: 2006-1403 Limited tax obligation bond Multiple Capital Improvements, Public Works San Elijo Hills IA T	NR	Neg	(BC) Fulbright & Jaworski (PU) San Marcos PFA (TR) Union Bank of CA	09-01-38 Comb	TIC: NIC:5.072

LOCAL OBLIGOR INFORMATION

A. FUND BALANCES		B. DELINQUENCY	C. TEETER PLAN
	Authority		

	Principal Amt	Minimum Bond	Capitalized	Bond Reserve	Reserve		
<u>Year</u>	Outstanding	Reserve	Interest	Fund	Fund (%)	Rate(%)	Teeter Plan Participant
11/12	\$2,815,000	\$0	\$0	\$0	22.03	0	N

D. AUTHORITY

2012 MARKS ROOS FISCAL STATUS REPORT

<u>Date</u>	Amount(s)	Issuing Entity, County, Type of Debt, Purpose	Rating(s) Enhancmt	Type of Sale	f <u>Role Participant</u>	Maturity Date/ <u>Type</u>	<u>Interest</u>
11-09-2006	\$2,755,000	San Marcos CFD No 99-01 San Diego CDIAC Number: 2006-1404 Limited tax obligation bond Multiple Capital Improvements, Public Works San Elijo Hills IA V1A	NR	Neg	(BC) Fulbright & Jaworski (PU) San Marcos PFA (TR) Union Bank of CA	09-01-38 Comb	TIC: NIC:5.061

LOCAL OBLIGOR INFORMATION

A. FUND BALANCES		B. DELINQUENCY	C. TEETER PLAN
	Authority		

	Principal Amt	Minimum Bond	Capitalized	Bond Reserve	Reserve		
<u>Year</u>	Outstanding	Reserve	Interest	Fund	Fund (%)	Rate(%)	Teeter Plan Participant
11/12	\$2,580,000	\$0	\$0	\$0	20.19	0	N

D. AUTHORITY

2012 MARKS ROOS FISCAL STATUS REPORT

<u>Date</u>	Amount(s)	Issuing Entity, County, Type of Debt, Purpose	Rating(s) <u>Enhancmt</u>	Type of Sale	f <u>Role Participant</u>	Maturity Date/ <u>Type</u>	<u>Interest</u>
07-12-2007	\$26,405,000	San Marcos Public Facilities Authority San Diego CDIAC Number: 2007-0966 Revenue bond Multiple Capital Improvements, Public Works IAs D2L, D2U, D3, D4, E1, E2, H2 & H3 Refunding	S:AAA/A- Ins	Neg	(BC) Best Best & Krieger (FA) Fieldman Rolapp (EN) Ambac (TR) Union Bank of CA (UW) Stone & Youngberg	09-01-35 Comb	TIC: 4.858 NIC:

YEARLY FISCAL STATUS REPORT INFORMATION

A. FUND BALANCES	B. ISSUANCE FEE
------------------	-----------------

11/12 C. TEETE	\$24,485,000	\$1,859,313	\$0 CONTRACT (Current	\$935,881	\$0 E. PROFESSIONAL SERVICE FEE (Current Year Only)
<u>Year</u>	Principal Amt <u>Outstanding</u>	Minimum Bond <u>Reserve</u>	Capitalized <u>Interest</u>	Bond Reserve <u>Fund</u>	Issuance Cost

Maturity Commission Interest Service

Maturity Commission Interest

Teeter Plan Participant
N

N

N

Maturity

Commission
Interest

Earn

N

Type of Service

Amount
N

NR

			Purchase or	Loan Amount		Current Year	Delin	quency	
Type	<u>Issuer</u>	Date of Loan	Loan Amount	Outstanding	CDIAC Nbr	Admin Fees	Rate	Reported	Tax Type
Purchase	San Marcos CFD No 99-01		\$4,325,000.00		2007-0967	\$19,192.71			
Purchase	San Marcos CFD No 99-01		\$4,990,000.00		2007-0968	\$19,192.71			
Purchase	San Marcos CFD No 99-01		\$2,745,000.00		2007-0969	\$19,192.71			
Purchase	San Marcos CFD No 99-01		\$3,115,000.00		2007-0970	\$19,192.71			
Purchase	San Marcos CFD No 99-01		\$2,755,000.00		2007-0971	\$19,192.71			
Purchase	San Marcos CFD No 99-01		\$2,400,000.00		2007-0972	\$19,192.71			
Purchase	San Marcos CFD No 99-01		\$2,045,000.00		2007-0973	\$19,359.38			
Purchase	San Marcos CFD No 99-01		\$4,030,000.00		2007-0974	\$19,192.71			
		Total	\$26,405,000.00	\$0.00					

2012 MARKS ROOS FISCAL STATUS REPORT

<u>Date</u>	Amount(s)	Issuing Entity, County, Type of Debt, Purpose	Rating(s) Enhancmt	Type of <u>Sale</u>	Role Participant	Maturity Date/ <u>Type</u>	<u>Interest</u>
07-12-2007	\$4,325,000	San Marcos CFD No 99-01 San Diego CDIAC Number: 2007-0967 Limited tax obligation bond Multiple Capital Improvements, Public Works IA D2L, Saverne Refunding	NR	Neg	(BC) Best Best & Krieger (FA) Fieldman Rolapp (EN) Ambac (PU) San Marcos PFA (TR) Union Bank of CA	09-01-35 Serial	TIC: 5.273 NIC:

LOCAL OBLIGOR INFORMATION

A. FUND BALANCES						B. DELINQUENCY	C. TEETER PLAN
	Principal Amt	Minimum Bond	Capitalized	Bond Reserve	Authority Reserve		
<u>Year</u>	Outstanding	Reserve	<u>Interest</u>	Fund	Fund (%)	Rate(%)	Teeter Plan Participant
11/12	\$4,030,000	\$0	\$0	\$0	16.37	0.55	N

Issuing Authority	CDIAC Nbr	Principal Amt
San Marcos Public Facilities Authority	2007-0966	\$26,405,000.00

2012 MARKS ROOS FISCAL STATUS REPORT

<u>Date</u>	Amount(s)	Issuing Entity, County, Type of Debt, Purpose	Rating(s) <u>Enhancmt</u>	Type of <u>Sale</u>	f <u>Role Participant</u>	Maturity Date/ <u>Type</u>	<u>Interest</u>
07-12-2007	\$4,990,000	San Marcos CFD No 99-01 San Diego CDIAC Number: 2007-0968 Limited tax obligation bond Multiple Capital Improvements, Public Works IA D2U, Azure Refunding	NR Ins	Neg	(BC) Best Best & Krieger (FA) Fieldman Rolapp (EN) Ambac (PU) San Marcos PFA (TR) Union Bank of CA	09-01-35 Serial	TIC: 5.273 NIC:

LOCAL OBLIGOR INFORMATION

A. FUND BALANCES					B. DELINQUENCY	C. TEETER PLAN
				Authority	•	
D: 114 (3.61 t D 1	a	D 1D	Docorvo		

	Principal Amt	Minimum Bond	Capitalized	Bond Reserve	Reserve		
Year	Outstanding	Reserve	<u>Interest</u>	Fund	Fund (%)	Rate(%)	Teeter Plan Participant
11/12	\$4,635,000	\$0	\$0	\$0	18.82	2.17	N

Issuing Authority	CDIAC Nbr	Principal Amt
San Marcos Public Facilities Authority	2007-0966	\$26,405,000.00

2012 MARKS ROOS FISCAL STATUS REPORT

<u>Date</u>	Amount(s)	Issuing Entity, <u>County, Type of Debt, Purpose</u>	Rating(s) <u>Enhancmt</u>	Type of <u>Sale</u>	f <u>Role Participant</u>	Maturity Date/ <u>Type</u>	<u>Interest</u>
07-12-2007	\$2,745,000	San Marcos CFD No 99-01 San Diego CDIAC Number: 2007-0969 Limited tax obligation bond Multiple Capital Improvements, Public Works IA D3, Cambria Refunding	NR	Neg	(BC) Best Best & Krieger (FA) Fieldman Rolapp (EN) Ambac (PU) San Marcos PFA (TR) Union Bank of CA	09-01-35 Serial	TIC: 5.272 NIC:

LOCAL OBLIGOR INFORMATION

A. FUND BALANCES					Authority	B. DELINQUENCY	C. TEETER PLAN
	Principal Amt	Minimum Bond	Capitalized	Bond Reserve	Reserve		
Year	Outstanding	Reserve	<u>Interest</u>	Fund	Fund (%)	Rate(%)	Teeter Plan Participant
11/12	\$2,565,000	\$0	\$0	\$0	10.42	0.96	N

D. AUTHORITY

Issuing Authority	CDIAC Nbr	Principal Amt
San Marcos Public Facilities Authority	2007-0966	\$26,405,000.00

2012 MARKS ROOS FISCAL STATUS REPORT

<u>Date</u>	Amount(s)	Issuing Entity, County, Type of Debt, Purpose	Rating(s) <u>Enhancmt</u>	Type of	f <u>Role Participant</u>	Maturity Date/ <u>Type</u>	<u>Interest</u>
07-12-2007	\$3,115,000	San Marcos CFD No 99-01 San Diego CDIAC Number: 2007-0970 Limited tax obligation bond Multiple Capital Improvements, Public Works IA D4, Woodley Glen Refunding	NR Ins	Neg	(BC) Best Best & Krieger (FA) Fieldman Rolapp (EN) Ambac (PU) San Marcos PFA (TR) Union Bank of CA	09-01-35 Serial	TIC: 5.274 NIC:

LOCAL OBLIGOR INFORMATION

A. FUND BALANCES						B. DELINQUENCY	C. TEETER PLAN
	Principal Amt	Minimum Bond	Capitalized	Bond Reserve	Reserve		
<u>Year</u>	Outstanding	Reserve	<u>Interest</u>	Fund	Fund (%)	Rate(%)	Teeter Plan Participant
11/12	\$2,905,000	\$0	\$0	\$0	11.8	1.69	N

Issuing Authority	CDIAC Nbr	Principal Amt
San Marcos Public Facilities Authority	2007-0966	\$26,405,000.00

2012 MARKS ROOS FISCAL STATUS REPORT

<u>Date</u>	Amount(s)	Issuing Entity, County, Type of Debt, Purpose	Rating(s) <u>Enhancmt</u>	Type o <u>Sale</u>	f <u>Role Participant</u>	Maturity Date/ <u>Type</u>	<u>Interest</u>
07-12-2007	\$2,755,000	San Marcos CFD No 99-01 San Diego CDIAC Number: 2007-0971 Limited tax obligation bond Multiple Capital Improvements, Public Works IA E1, Crestview Refunding	NR Ins	Neg	(BC) Best Best & Krieger (FA) Fieldman Rolapp (EN) Ambac (PU) San Marcos PFA (TR) Union Bank of CA	09-01-35 Serial	TIC: 5.275 NIC:

LOCAL OBLIGOR INFORMATION

A. FUND BALANCES		B. DELINQUENCY	C. TEETER PLAN
	Authority	•	

	Principal Amt	Minimum Bond	Capitalized	Bond Reserve	Keserve		
<u>Year</u>	Outstanding	Reserve	<u>Interest</u>	Fund	Fund (%)	Rate(%)	Teeter Plan Participant
11/12	\$2,595,000	\$0	\$0	\$0	10.54	0	N

Issuing Authority	CDIAC Nbr	Principal Amt
San Marcos Public Facilities Authority	2007-0966	\$26,405,000.00

2012 MARKS ROOS FISCAL STATUS REPORT

<u>Date</u>	Amount(s)	Issuing Entity, County, Type of Debt, Purpose	Rating(s) <u>Enhancmt</u>	Type o Sale	f <u>Role Participant</u>	Maturity Date/ <u>Type</u>	<u>Interest</u>
07-12-2007	\$2,400,000	San Marcos CFD No 99-01 San Diego CDIAC Number: 2007-0972 Limited tax obligation bond Multiple Capital Improvements, Public Works IA E2 Refunding	NR	Neg	(BC) Best Best & Krieger (FA) Fieldman Rolapp (EN) Ambac (PU) San Marcos PFA (TR) Union Bank of CA	09-01-35 Serial	TIC: 5.276 NIC:

LOCAL OBLIGOR INFORMATION

A. FUND BAL	ANCES			B. DELINOUENCY	C. TEETER PLAN		
					Authority		
	Principal Amt	Minimum Bond	Capitalized	Bond Reserve	Reserve		
<u>Year</u>	Outstanding	Reserve	<u>Interest</u>	<u>Fund</u>	Fund (%)	Rate(%)	Teeter Plan Participant

11/12 \$2,235,000 \$0 \$0 \$0 \$0 0.63

D. AUTHORITY

2012 MARKS ROOS FISCAL STATUS REPORT

<u>Date</u>	Amount(s)	Issuing Entity, County, Type of Debt, Purpose	Rating(s) <u>Enhancmt</u>	Type of <u>Sale</u>	f <u>Role Participant</u>	Maturity Date/ <u>Type</u>	<u>Interest</u>
07-12-2007	\$2,045,000	San Marcos CFD No 99-01 San Diego CDIAC Number: 2007-0973 Limited tax obligation bond Multiple Capital Improvements, Public Works IA H2, Village Square Refunding	NR Ins	Neg	(BC) Best Best & Krieger (FA) Fieldman Rolapp (EN) Ambac (PU) San Marcos PFA (TR) Union Bank of CA	09-01-35 Serial	TIC: 5.275 NIC:

LOCAL OBLIGOR INFORMATION

A. FUND BA	ALANCES		Authority	B. DELINQUENCY	C. TEETER PLAN		
	Principal Amt	Minimum Bond	Capitalized	Bond Reserve	Reserve		
<u>Year</u>	Outstanding	Reserve	Interest	Fund	Fund (%)	<u>Rate(%)</u>	Teeter Plan Participant
11/12	\$1,910,000	\$0	\$0	\$0	7.76	0.39	N

Issuing Authority	CDIAC Nbr	Principal Amt
San Marcos Public Facilities Authority	2007-0966	\$26,405,000.00

2012 MARKS ROOS FISCAL STATUS REPORT

<u>Date</u>	Amount(s)	Issuing Entity, County, Type of Debt, Purpose	Rating(s) <u>Enhancmt</u>	Type o Sale	f <u>Role Participant</u>	Maturity Date/ <u>Type</u>	<u>Interest</u>
07-12-2007	\$4,030,000	San Marcos CFD No 99-01 San Diego CDIAC Number: 2007-0974 Limited tax obligation bond Multiple Capital Improvements, Public Works IA H3, The Village Refunding	NR	Neg	(BC) Best Best & Krieger (FA) Fieldman Rolapp (EN) Ambac (PU) San Marcos PFA (TR) Union Bank of CA	09-01-35 Serial	TIC: 5.273 NIC:

LOCAL OBLIGOR INFORMATION

A. FUND BALANCES						B. DELINQUENCY	C. TEETER PLAN		
					Authority	_			
	Principal Amt	Minimum Bond	Capitalized	Bond Reserve	Reserve				
<u>Year</u>	Outstanding	Reserve	Interest	Fund	Fund (%)	Rate(%)	Teeter Plan Participant		
11/12	\$3,750,000	\$0	\$0	\$0	15.23	0.65	N		

D. AUTHORITY

2012 MARKS ROOS FISCAL STATUS REPORT

<u>Date</u>	Amount(s)	Issuing Entity, <u>County, Type of Debt, Purpose</u>	Rating(s) <u>Enhancmt</u>	Type of <u>Sale</u>	Role Participant	Maturity Date/ <u>Type</u>	<u>Interest</u>
02-16-2012	\$22,425,000	San Marcos Public Financing Authority San Diego CDIAC Number: 2012-0282 Revenue bond Multiple Capital Improvements, Public Works Refunding	S:A-	Neg	(BC) Best Best & Krieger (FA) Fieldman Rolapp (TR) US Bank NA (UW) Stifel Nicolaus & Co Inc	09-01-27 Serial	TIC: NIC:3.31

YEARLY FISCAL STATUS REPORT INFORMATION

A. FUND BALANCES	B. ISSUANCE FEE

	Principal Amt	Minimum Bond	Capitalized	Bond Reserve					
<u>Year</u>	Outstanding	Reserve	Interest	<u>Fund</u>	Issuance Cost				
11/12	\$22,425,000	\$2,242,500	\$0	\$2,242,497	\$272,103				
C. TEETER PLAN		D. INVESTMENT	D. INVESTMENT CONTRACT (Current Year Only)			E. PROFESSIONAL SERVICE FEE (Current Year Only)			
		Maturity	Commission	Interest		Service			
Teeter Plan P	articipant	<u>Date</u>	Amount	<u>Earn</u>	Type of Service	<u>Amount</u>			
N			NR	NR					

			Purchase or	Loan Amount	Current Year Delinquency		quency		
Type	<u>Issuer</u>	Date of Loan	Loan Amount	Outstanding	CDIAC Nbr	Admin Fees	Rate	Reported	Tax Type
Purchase	San Marcos CFD No 88-1		\$8,107,846.00		2012-0283	\$30,000.00			
Purchase	San Marcos CFD No 88-1		\$12,119,442.00		2012-0284	\$24,000.00			
Purchase	San Marcos CFD No 88-1		\$2,238,600.00		2012-0285	\$6,000.00			
		Total	\$22,465,888.00	\$0.00					

2012 MARKS ROOS FISCAL STATUS REPORT

<u>Date</u>	Amount(s)	Issuing Entity, County, Type of Debt, Purpose	Rating(s) Enhancmt	Type of <u>Sale</u>	f <u>Role Participant</u>	Maturity Date/ <u>Type</u>	<u>Interest</u>
02-16-2012	\$8,107,846	San Marcos CFD No 88-1 San Diego CDIAC Number: 2012-0283 Limited tax obligation bond Multiple Capital Improvements, Public Works Imp Area No. 1 Federally Taxable Refunding	NR	Neg	(BC) Best Best & Krieger (FA) Fieldman Rolapp (PU) San Marcos PFA (TR) US Bank NA	09-01-19 Serial	TIC: NIC:1.379

LOCAL OBLIGOR INFORMATION

A. FUND BALANCES						B. DELINQUENCY	C. TEETER PLAN	
<u>Year</u>	Principal Amt Outstanding	Minimum Bond Reserve	Capitalized <u>Interest</u>	Bond Reserve Fund	Reserve Fund (%)	Rate(%)	Teeter Plan Participant	
11/12	\$8,107,846	\$0	\$0	\$0	37.14	0.01	N	
D ATITUO	DT/DS7							

D. AUTHORITY

Issuing AuthorityCDIAC NbrPrincipal AmtSan Marcos Public Financing Authority2012-0282\$22,425,000.00

2012 MARKS ROOS FISCAL STATUS REPORT

<u>Date</u>	Amount(s)	Issuing Entity, County, Type of Debt, Purpose	Rating(s) <u>Enhancmt</u>	Type of Sale	f <u>Role Participant</u>	Maturity Date/ <u>Type</u>	Interest
02-16-2012	\$12,119,442	San Marcos CFD No 88-1 San Diego CDIAC Number: 2012-0284 Limited tax obligation bond Multiple Capital Improvements, Public Works Imp Area No 2 Federally Taxable Refunding	NR	Neg	(BC) Best Best & Krieger (FA) Fieldman Rolapp (PU) San Marcos PFA (TR) US Bank NA	09-01-27 Serial	TIC: NIC:4.82

LOCAL OBLIGOR INFORMATION

A. FUND BA	LANCES		B. DELINQUENCY	C. TEETER PLAN			
<u>Year</u> 11/12	Principal Amt Outstanding \$12,119,442	Minimum Bond Reserve \$0	Capitalized <u>Interest</u> \$0	Bond Reserve Fund \$0	Authority Reserve Fund (%) 53.1	<u>Rate(%)</u> 0.008	<u>Teeter Plan Participant</u> N
D. AUTHOR	ITY						

Issuing Authority CDIAC Nbr Principal Amt San Marcos Public Financing Authority 2012-0282 \$22,425,000.00

2012 MARKS ROOS FISCAL STATUS REPORT

<u>Date</u>	Amount(s)	Issuing Entity, <u>County, Type of Debt, Purpose</u>	Rating(s) Enhancmt	Type of <u>Sale</u>	f <u>Role Participant</u>	Maturity Date/ <u>Type</u>	<u>Interest</u>
02-16-2012	\$2,238,600	San Marcos CFD No 88-1 San Diego CDIAC Number: 2012-0285 Limited tax obligation bond Multiple Capital Improvements, Public Works Imp Area No 3 Federally Taxable Refunding	NR	Neg	(BC) Best Best & Krieger (FA) Fieldman Rolapp (PU) San Marcos PFA (TR) US Bank NA	09-01-27 Serial	TIC: NIC:4.82

LOCAL OBLIGOR INFORMATION

A. FUND BALA	ANCES					B. DELINOUENCY	C. TEETER PLAN	
					Authority			
	D	M:: D J	C:4-1: J	Dand Daganga	Reserve			

	Principal Amt	Minimum Bond	Capitalized	Bond Reserve	Reserve		
<u>Year</u>	Outstanding	Reserve	Interest	Fund	Fund (%)	Rate(%)	Teeter Plan Participant
11/12	\$2,238,600	\$0	\$0	\$0	9.81	0.013	N

<u>Issuing Authority</u>	CDIAC Nbr	Principal Amt
San Marcos Public Financing Authority	2012-0282	\$22,425,000.00

2012 MARKS ROOS FISCAL STATUS REPORT

		Issuing Entity,	Rating(s)	Type of	f	Maturity Date/	
<u>Date</u>	Amount(s)	County, Type of Debt, Purpose	Enhancmt	<u>Sale</u>	Role Participant	Type	<u>Interest</u>
06-06-2012	\$13,820,000	San Marcos Public Financing Authority San Diego CDIAC Number: 2012-0959 Revenue bond Multiple Capital Improvements, Public Works CFD No 2002-1, Series B	S:BBB	Neg	(BC) Best Best & Krieger (FA) Fieldman Rolapp (TR) Union Bank NA (UW) Piper Jaffray & Co	09-01-35 Comb	TIC: 4.505 NIC: ⁰

YEARLY FISCAL STATUS REPORT INFORMATION

A. FUND BALANCES

B. ISSUANCE FEE

Principal Amt **Minimum Bond** Capitalized **Bond Reserve Year** Outstanding Reserve Interest **Fund Issuance Cost** 11/12 \$281,527 \$13,820,000 \$984,000 \$0 \$984,000

C. TEETER PLAN

D. INVESTMENT CONTRACT (Current Year Only)

E. PROFESSIONAL SERVICE FEE (Current Year Only)

Maturity Commission Interest Service

Date Amount Form Type of Service Amount

 Teeter Plan Participant
 Date
 Amount
 Earn
 Type of Service

 N
 NR
 NR

			Purcnase or	Loan Amount		Current rear	Denn	quency	
Type	<u>Issuer</u>	Date of Loan	Loan Amount	Outstanding	CDIAC Nbr	Admin Fees	Rate	Reported	Tax Type
Purchase	San Marcos CFD No 2002-1		\$13,820,000.00		2012-0961	\$0.00			
		Total	\$13,820,000.00	\$0.00					

2012 MARKS ROOS FISCAL STATUS REPORT

<u>Date</u>	Amount(s)	Issuing Entity, <u>County, Type of Debt, Purpose</u>	Rating(s) <u>Enhancmt</u>	Type of <u>Sale</u>	f <u>Role Participant</u>	Maturity Date/ <u>Type</u>	<u>Interest</u>
06-06-2012	\$13,820,000	San Marcos CFD No 2002-1 San Diego CDIAC Number: 2012-0961 Limited tax obligation bond Multiple Capital Improvements, Public Works University Common IA No 1 Series A Refunding	NR	Neg	(BC) Best Best & Krieger (FA) Fieldman Rolapp (PU) San Marcos PFA (TR) Union Bank NA	09-01-35 Comb	TIC: 4.599 NIC: ⁰

LOCAL OBLIGOR INFORMATION

A. FUND BALANCES						B. DELINQUENCY	C. TEETER PLAN	
<u>Year</u> 11/12	Principal Amt Outstanding \$13,820,000	Minimum Bond <u>Reserve</u> \$0	Capitalized <u>Interest</u> \$0	Bond Reserve Fund \$984,000	Authority Reserve <u>Fund (%)</u> 100	Rate(%) 0.58	<u>Teeter Plan Participant</u> N	

<u>Issuing Authority</u>	CDIAC Nbr	Principal Amt
San Marcos Public Financing Authority	2012-0959	\$13.820.000.00

2012 MARKS ROOS FISCAL STATUS REPORT

<u>Date</u>	Amount(s)	Issuing Entity, County, Type of Debt, Purpose	Rating(s) Enhancmt	Type of	f <u>Role Participant</u>	Maturity Date/ <u>Type</u>	<u>Interest</u>
06-06-2012	\$4,240,000	San Marcos Public Financing Authority San Diego CDIAC Number: 2012-0960 Revenue bond Multiple Capital Improvements, Public Works CFD No 2002-1, Series C	NR	Neg	(BC) Best Best & Krieger (FA) Fieldman Rolapp (TR) Union Bank NA (UW) Piper Jaffray & Co	09-01-35 Comb	TIC: 4.505 NIC: ⁰

YEARLY FISCAL STATUS REPORT INFORMATION

B. ISSUANCE FEE A. FUND BALANCES

Bond Reserve Principal Amt **Minimum Bond** Capitalized **Year** Outstanding Reserve Interest **Fund Issuance Cost** 11/12 \$4,240,000 \$307,500 \$0 \$307,500 \$94,681

C. TEETER PLAN E. PROFESSIONAL SERVICE FEE (Current Year Only) D. INVESTMENT CONTRACT (Current Year Only)

> Service Commission Maturity Interest Type of Service **Amount**

Teeter Plan Participant Date Amount Earn Ν NR NR

			Purcnase or	Loan Amount		Current fear	Denn	quency	
Type	<u>Issuer</u>	Date of Loan	Loan Amount	Outstanding	CDIAC Nbr	Admin Fees	Rate	Reported	Tax Type
Purchase	San Marcos CFD No 2002-1		\$4,240,000.00		2012-0962	\$0.00			
		Total	\$4,240,000.00	\$0.00					

2012 MARKS ROOS FISCAL STATUS REPORT

<u>Date</u>	Amount(s)	Issuing Entity, <u>County, Type of Debt, Purpose</u>	Rating(s) Enhancmt	Type of <u>Sale</u>	f <u>Role Participant</u>	Maturity Date/ <u>Type</u>	Interest
06-06-2012	\$4,240,000	San Marcos CFD No 2002-1 San Diego CDIAC Number: 2012-0962 Limited tax obligation bond Multiple Capital Improvements, Public Works University Commons IA No 1 Series B Refunding	NR	Neg	(BC) Best Best & Krieger (FA) Fieldman Rolapp (PU) San Marcos PFA (TR) Union Bank NA	09-01-35 Comb	TIC: 4.599 NIC:0

LOCAL OBLIGOR INFORMATION

A. FUND BA	LANCES				Authority	B. DELINQUENCY	C. TEETER PLAN
₹7	Principal Amt	Minimum Bond	Capitalized	Bond Reserve	Reserve	D. 4. (0/.)	The District
<u>Year</u>	Outstanding	Reserve	<u>Interest</u>	<u>Fund</u>	Fund (%)	Rate(%)	Teeter Plan Participant
11/12	\$4,240,000	\$0	\$0	\$307,500	100	0.58	N

Issuing Authority	CDIAC Nbr	Principal Amt
San Marcos Public Financing Authority	2012-0960	\$4,240,000.00



2012 MARKS ROOS FISCAL STATUS REPORT

<u>Date</u>	Amount(s)	Issuing Entity, County, Type of Debt, Purpose	Rating(s) Enhancmt	Type of Sale	Role Participant	Maturity Date/ <u>Type</u>	<u>Interest</u>
03-21-2001	\$10,380,000	San Marcos School Financing Authority San Diego CDIAC Number: 2001-0153	S:AAA F:AAA	Neg	(BC) Bowie Arneson Wiles (EN) FSA (TR) US Trust Co of CA	09-01-24 Comb	TIC: 4.513 NIC:
		Revenue bond K-12 School Facility	Ins		(UW) Stone & Youngberg		

YEARLY FISCAL STATUS REPORT INFORMATION

A. FUND BALANCES

B. ISSUANCE FEE

 Year
 Outstanding 11/12
 Reserve \$4,420,000
 Interest \$514,319
 Fund \$0
 Issuance Cost \$514,319

NR

C. TEETER PLAN D. INVESTMENT CONTRACT (Current Year Only) E. PROFESSIONAL SERVICE FEE (Current Year Only)

Maturity Commission Interest Service

<u>Date</u> Amount Earn Type of Service Amount

NR

N

F. LOCAL OBLIGORS

Teeter Plan Participant

			Purchase or	Loan Amount		Current Year	Delin	quency	
Type	<u>Issuer</u>	Date of Loan	Loan Amount	Outstanding	CDIAC Nbr	Admin Fees	Rate	Reported	Tax Type
Purchase	San Marcos Unified School District CFD No		\$2,700,000.00		2001-0150	\$0.00			
Purchase	San Marcos Unified School District CFD No		\$3,850,000.00		2001-0151	\$0.00			
Purchase	San Marcos Unified School District CFD No		\$3,830,000.00		2001-0152	\$0.00			
		Total	\$10,380,000.00	\$0.00					

2012 MARKS ROOS FISCAL STATUS REPORT

<u>Date</u>	Amount(s)	Issuing Entity, County, Type of Debt, Purpose	Rating(s) Enhancmt	Type of <u>Sale</u>	Role Participant	Maturity Date/ <u>Type</u>	<u>Interest</u>
03-21-2001	\$2,700,000	San Marcos Unified School District CFD No 3 San Diego CDIAC Number: 2001-0150 Limited tax obligation bond K-12 School Facility Federally Taxable State Taxable	NR	Neg	(BC) Bowie Arneson Wiles (PU) San Marcos School FA (TR) US Trust Co of CA	09-01-24 Serial	TIC: 4.827 NIC:

LOCAL OBLIGOR INFORMATION

A. FUND BAL	ANCES						B. DELINOUENCY	C. TEETER PLAN
						Authority		
	D	3.41	n 1	a	D 1D	Docorvo		

	Principal Amt	Minimum Bond	Capitalized	Bond Reserve	Reserve		
<u>Year</u>	Outstanding	Reserve	Interest	Fund	Fund (%)	Rate(%)	Teeter Plan Participant
11/12	\$1,710,000	\$0	\$0	\$0	26.01	1.04	N

D. AUTHORITY

Issuing AuthorityCDIAC NbrPrincipal AmtSan Marcos School Financing Authority2001-0153\$10,380,000.00

2012 MARKS ROOS FISCAL STATUS REPORT

<u>Date</u>	Amount(s)	Issuing Entity, County, Type of Debt, Purpose	Rating(s) Enhancmt	Type of <u>Sale</u>	Role Participant	Maturity Date/ <u>Type</u>	<u>Interest</u>
03-21-2001	\$3,850,000	San Marcos Unified School District CFD No 1 San Diego CDIAC Number: 2001-0151 Limited tax obligation bond K-12 School Facility Federally Taxable State Taxable Refunding	NR	Neg	(BC) Bowie Arneson Wiles (PU) San Marcos School FA (TR) US Trust Co of CA	09-01-15 Serial	TIC: 4.366 NIC:

LOCAL OBLIGOR INFORMATION

A. FUND BA	ALANCES				Authority	B. DELINQUENCY	C. TEETER PLAN
	Principal Amt	Minimum Bond	Capitalized	Bond Reserve	Reserve		
<u>Year</u>	Outstanding	Reserve	<u>Interest</u>	Fund	Fund (%)	Rate(%)	Teeter Plan Participant
11/12	\$1,235,000	\$0	\$0	\$0	37.09	1.4	N

D. AUTHORITY

Issuing Authority	CDIAC Nbr	Principal Amt
San Marcos School Financing Authority	2001-0153	\$10,380,000.00

2012 MARKS ROOS FISCAL STATUS REPORT

<u>Date</u>	Amount(s)	Issuing Entity, County , Type of Debt, Purpose	Rating(s) <u>Enhancmt</u>	Type o	f <u>Role Participant</u>	Maturity Date/ <u>Type</u>	<u>Interest</u>
03-21-2001	\$3,830,000	San Marcos Unified School District CFD No 2 San Diego CDIAC Number: 2001-0152 Limited tax obligation bond K-12 School Facility Federally Taxable State Taxable Refunding	NR	Neg	(BC) Bowie Arneson Wiles (PU) San Marcos School FA (TR) US Trust Co of CA	09-01-16 Serial	TIC: 4.433 NIC:
TOGLE ORE	TOOD INTODIA	TON					

LOCAL OBLIGOR INFORMATION

A. FUND BALANCES		B. DELINOUENCY	C. TEETER PLAN
	Authority		

	Principal Amt	Minimum Bond	Capitalized	Bond Reserve	Reserve		
<u>Year</u>	Outstanding	Reserve	<u>Interest</u>	Fund	Fund (%)	Rate(%)	Teeter Plan Participant
11/12	\$1,475,000	\$0	\$0	\$0	36.9	1.4	N

D. AUTHORITY

Issuing Authority	CDIAC Nbr	Principal Amt
San Marcos School Financing Authority	2001-0153	\$10,380,000.00

2012 MARKS ROOS FISCAL STATUS REPORT

Trustee

\$2,500

<u>Date</u>	Amount(s)	Issuing Entity, County, Type of Debt, Purpose	Rating(s) Enhancmt	Type of <u>Sale</u>	Role Participant	Maturity Date/ <u>Type</u>	<u>Interest</u>
06-27-2006	\$2,112,000	Solana Beach Public Financing Authority San Diego CDIAC Number: 2006-0834 Revenue bond Other Capital Improvements, Public Works AD Nos 2005-1 & 2005-2	NR	Neg	(BC) Best Best & Krieger (FA) Del Rio Advisors (TR) Wells Fargo Bank NA (UW) Wedbush Morgan Sec	09-02-36 Comb	TIC: NIC:5.07

YEARLY FISCAL STATUS REPORT INFORMATION

A. FUND BALANCES	B. ISSUANCE FEE

	Principal Amt	Minimum Bond	Capitalized	Bond Reserve			
<u>Year</u>	Outstanding	Reserve	Interest	<u>Fund</u>	Issuance Cost		
11/12	\$1,940,000	\$141,750	\$0	\$161,857	\$0		
C. TEETER I	PLAN	D. INVESTMENT	CONTRACT (Current	Year Only)	E. PROFESSIONAL	SERVICE FEE (Current Y	Year Only)
		Maturity	Commission	Interest		Service	
Teeter Plan Pa	articipant	<u>Date</u>	Amount	<u>Earn</u>	Type of Service	<u>Amount</u>	
N			NR	NR	Consultant	\$4,116	

			Purchase or	Loan Amount		Current Year	Delin	quency	
Type	<u>Issuer</u>	Date of Loan	Loan Amount	Outstanding	CDIAC Nbr	Admin Fees	Rate	Reported	Tax Type
Purchase	Solana Beach		\$1,577,000.00		2006-0835	\$3,816.00			
Purchase	Solana Beach		\$535,000.00		2006-0836	\$2,800.00			
		Total	\$2,112,000.00	\$0.00					

2012 MARKS ROOS FISCAL STATUS REPORT

		Issuing Entity,	Rating(s)	Type of	f	Maturity Date/	
<u>Date</u>	Amount(s)	County, Type of Debt, Purpose	Enhancmt	Sale	Role Participant	<u>Type</u>	<u>Interest</u>
06-27-2006	\$1,577,000	Solana Beach San Diego CDIAC Number: 2006-0835 Special assessment bond Other Capital Improvements, Public Works Barbara-Granados Utility Undergrounding AD No 2005-1 Federally Taxable	NR	Neg	(BC) Best Best & Krieger (FA) Del Rio Advisors (TR) Wells Fargo Bank NA (UW) Solana Beach PFA	09-02-36 Term	TIC: NIC:5.07

LOCAL OBLIGOR INFORMATION

A. FUND BALANCES		Authority	B. DELINQUENCY	C. TEETER PLAN		
Year Outstanding 11/12 \$1,450,000	Minimum Bond <u>Reserve</u> \$104,603	Capitalized <u>Interest</u> \$0	Bond Reserve Fund \$119,484	Reserve Fund (%) 73.79	<u>Rate(%)</u> 1.28	<u>Teeter Plan Participant</u> N

D. AUTHORITY

Issuing Authority	CDIAC Nbr	Principal Amt
Solana Beach Public Financing Authority	2006-0834	\$2,112,000.00

2012 MARKS ROOS FISCAL STATUS REPORT

<u>Date</u>	Amount(s)	Issuing Entity, County, Type of Debt, Purpose	Rating(s) Enhancmt	Type of Sale	Role Participant	Maturity Date/ <u>Type</u>	Interest
06-27-2006	\$535,000	Solana Beach San Diego CDIAC Number: 2006-0836 Special assessment bond Other Capital Improvements, Public Works Pacific Utility Undergrounding AD No 2005-2 Federally Taxable	NR	Neg	(BC) Best Best & Krieger (FA) Del Rio Advisors (TR) Wells Fargo Bank NA (UW) Solana Beach PFA	09-02-36 Term	TIC: NIC:5.069

LOCAL OBLIGOR INFORMATION

A. FUND BAL	ANCES					B. DELINQUENCY	C. TEETER PLAN
					Authority	•	
	Dringing Amt	Minimum Pand	Capitalizad	Rond Posorvo	Reserve		

	i i incipai Aint	Millimum Dona	Capitalizeu	Dona Reserve			
<u>Year</u>	Outstanding	Reserve	Interest	Fund	Fund (%)	Rate(%)	Teeter Plan Participant
11/12	\$490,000	\$37,147	\$0	\$42,373	26.21	4.08	N

D. AUTHORITY

Issuing Authority	CDIAC Nbr	Principal Amt
Solana Beach Public Financing Authority	2006-0834	\$2,112,000.00

2012 MARKS ROOS FISCAL STATUS REPORT

<u>Date</u>	Amount(s)	Issuing Entity, <u>County, Type of Debt, Purpose</u>	Rating(s) Enhancmt	Type of <u>Sale</u>	Role Participant	Maturity Date/ <u>Type</u>	Interest
02-24-1998	\$12,915,026	San Francisco City & County Redevelopment Financing Authority San Francisco CDIAC Number: 1998-0647 Tax allocation bond Redevelopment, Multiple Purposes Golden Gateway Series C Refunding	S:A M:A2	Comp	(BC) Nossaman Guthner (FA) Stephens McCarthy (TR) BNY Mellon Capital (UW) BancAmerica Robert	08-01-25 Comb	TIC: 5.249 NIC:

YEARLY FISCAL STATUS REPORT INFORMATION

<u>Year</u> 11/12	Principal Amt Outstanding \$4,274,300	Minimum Bond <u>Reserve</u> \$955,002	Capitalized <u>Interest</u> \$0	Bond Reserve Fund \$955,002	<u>Issuance Cost</u> \$272,488	
C. TEETER PLAN		D. INVESTMENT	D. INVESTMENT CONTRACT (Current Year Only)		E. PROFESSIONAL	SERVICE FEE (Current Year Only)
		Maturity	Commission	Interest		Service
Teeter Pl	an Participant	<u>Date</u>	Amount	<u>Earn</u>	Type of Service	<u>Amount</u>
Y			NR	NP	Trustee	\$1 988

			Purchase or	Loan Amount		Current Year	Delin	quency	
Type	<u>Issuer</u>	Date of Loan	Loan Amount	Outstanding	CDIAC Nbr	Admin Fees	Rate	Reported	Tax Type
Loan	San Francisco City & County	03-10-1998	\$577,192.00	\$217,993.00		\$0.00	0.6	09-25-2012	Tax Increment
Loan	San Francisco City & County	03-10-1998	\$5,339,381.00	\$1,413,134.00		\$0.00	0.5	09-25-2012	Tax Increment
Loan	San Francisco City & County	03-10-1998	\$12,915,026.00	\$1,573,641.00		\$0.00	1.4	09-25-2012	Tax Increment
Loan	San Francisco City & County	03-10-1998	\$2,831,848.00	\$1,069,531.00		\$0.00	0.3	09-25-2012	Tax Increment
		Total	\$21,663,447.00	\$4,274,299.00					

2012 MARKS ROOS FISCAL STATUS REPORT

<u>Date</u>	Amount(s)	Issuing Entity, County, Type of Debt, Purpose	Rating(s) Enhancmt	Type of Sale	Role Participant	Maturity Date/ <u>Type</u>	Interest
			~				·
06-16-1998	\$9,165,000	San Francisco City & County Redevelopment Financing Authority San Francisco CDIAC Number: 1998-1430 Tax allocation bond Redevelopment, Multiple Purposes Hunters Pt, Golden Gateway/South of Market Earthquake Recovery, Western Addition A-2 & Yerba Buena Ctr Series D Refunding	S:AAA M:Aaa Ins	Comp	(BC) Nossaman Guthner (FA) Stephens McCarthy (EN) MBIA Corp (TR) BNY Mellon Capital (UW) Salomon Smith Barney	08-01-19 Comb	TIC: 4.809 NIC:

YEARLY FISCAL STATUS REPORT INFORMATION

A. FUND BALANCES	B. ISSUANCE FEE

	Principal Amt	Minimum Bond	Capitalized	Bond Reserve				
<u>Year</u>	Outstanding	Reserve	Interest	<u>Fund</u>	Issuance Cost			
11/12	\$4,610,000	\$1,174,597	\$0	\$1,174,597	\$487,062			
C. TEETER PLAN		D. INVESTMENT CONTRACT (Current Year Only)			E. PROFESSIONAL SERVICE FEE (Current Year Only)			
		Maturity	Commission	Interest		Service		
Teeter Plan Participant		<u>Date</u>	Amount	<u>Earn</u>	Type of Service	<u>Amount</u>		
Y			NR	NR	Trustee	\$1.560		

			Purchase or	Loan Amount		Current Year	Delin	quency	
Type	<u>Issuer</u>	Date of Loan	Loan Amount	Outstanding	CDIAC Nbr	Admin Fees	Rate	Reported	Tax Type
Loan	San Francisco City & County	03-16-1998	\$775,000.00	\$380,000.00		\$0.00	2.3	09-25-2012	Tax Increment
Loan	San Francisco City & County	03-16-1998	\$375,000.00	\$185,000.00		\$0.00	0.6	09-24-2012	Tax Increment
Loan	San Francisco City & County	03-16-1998	\$9,165,000.00	\$4,045,000.00		\$0.00	0.3	09-25-2012	Tax Increment
		Total	\$10,315,000.00	\$4,610,000.00					

2012 MARKS ROOS FISCAL STATUS REPORT

<u>Date</u>	Amount(s)	Issuing Entity, County, Type of Debt, Purpose	Rating(s) Enhancmt	Type of <u>Sale</u>	Role Participant	Maturity Date/ <u>Type</u>	<u>Interest</u>
06-16-1998	\$11,869,002	San Francisco City & County Redevelopment Financing Authority San Francisco CDIAC Number: 1998-1525 Tax allocation bond Redevelopment, Multiple Purposes Hunters Pt, Golden Gateway/South of Market Earthquake Recovery, Western Addition A-2 & Yerba Buena Ctr Series D Refunding	S:AAA M:Aaa Ins	Comp	(BC) Nossaman Guthner (FA) Stephens McCarthy (EN) MBIA Corp (TR) BNY Mellon Capital (UW) Prudential Sec Inc	08-01-24 Serial	TIC: 5.236 NIC:

YEARLY FISCAL STATUS REPORT INFORMATION

A. FUND BALANCES	B. ISSUANCE FEE
------------------	-----------------

		Principal Amt	Minimum Bond	Capitalized	Bond Reserve				
Year	<u>:</u>	Outstanding	Reserve	Interest	<u>Fund</u>	Issuance Cost			
11/12	2	\$11,869,002	\$1,174,597	\$0	\$1,174,597	\$388,791			
C. TEETER PLAN		PLAN	D. INVESTMENT CONTRACT (Current Year Only)			E. PROFESSIONAL SERVICE FEE (Current Year Only)			
			Maturity	Commission	Interest		Service		
Teeter Plan Participant		articipant	<u>Date</u>	Amount	<u>Earn</u>	Type of Service	<u>Amount</u>		
Y				NR	NR	Trustee	\$1,244		

			Purchase or	Loan Amount		Current Year	Delin	quency	
Type	<u>Issuer</u>	Date of Loan	Loan Amount	Outstanding	CDIAC Nbr	Admin Fees	Rate	Reported	Tax Type
Loan	San Francisco City & County	03-16-1998	\$93,033.00	\$93,033.00		\$0.00	2.3	09-25-2012	Tax Increment
Loan	San Francisco City & County	03-16-1998	\$461,538.00	\$461,538.00		\$0.00	2.7	09-23-2010	Tax Increment
Loan	San Francisco City & County	03-16-1998	\$3,526,019.00	\$3,526,019.00		\$0.00	1.4	09-25-2012	Tax Increment
Loan	San Francisco City & County	03-16-1998	\$7,788,412.00	\$7,788,412.00		\$0.00	0.3	09-25-2012	Tax Increment
		Total	\$11,869,002.00	\$11,869,002.00					

2012 MARKS ROOS FISCAL STATUS REPORT

<u>Date</u>	Amount(s)	Issuing Entity, County, Type of Debt, Purpose	Rating(s) Enhancmt	Type of <u>Sale</u>	Role Participant	Maturity Date/ <u>Type</u>	<u>Interest</u>
02-11-2003	\$78,025,000	San Francisco City & County Redevelopment Financing Authority San Francisco CDIAC Number: 2003-0141 Tax allocation bond Redevelopment, Multiple Purposes Golden Gateway, Yerba Buena, Western Addition, Rincon Pt/So Beach Series A Federally Taxable	S:AAA/A M:Aaa/A2 Ins	Neg	(BC) Webster & Anderson (FA) Kitahata & Co (EN) FGIC (TR) US Bank NA (UW) Banc of America Sec	08-01-18 Serial	TIC: 4.635 NIC:

YEARLY FISCAL STATUS REPORT INFORMATION

A. FUND BALANCES	B. ISSUANCE FEE

<u>Year</u> 11/12	Principal Amt Outstanding \$29,280,000	Minimum Bond Reserve \$7,802,500	Capitalized <u>Interest</u> \$0	Bond Reserve Fund \$7,802,500	<u>Issuance Cost</u> \$0			
C. TEETER PLAN		D. INVESTMENT CONTRACT (Current Year Only)			E. PROFESSIONAL SERVICE FEE (Current Year Only			
		Maturity	Commission	Interest		Service		
Teeter Plan Participant		<u>Date</u>	Amount	<u>Earn</u>	Type of Service	<u>Amount</u>		
Y			NR	NR	Trustee	\$1,575		

				Purchase or	Loan Amount		Current Year	Delin	quency	
1	ype	<u>Issuer</u>	Date of Loan	Loan Amount	Outstanding	CDIAC Nbr	Admin Fees	Rate	Reported	Tax Type
L	oan	San Francisco City & County	02-11-2003	\$46,895,000.00	\$21,150,000.00		\$0.00	0	06-30-2012	Tax Increment
L	oan	San Francisco City & County	02-11-2003	\$6,350,000.00	\$1,895,000.00		\$0.00	0.5	06-30-2012	Tax Increment
L	oan	San Francisco City & County	02-11-2003	\$13,205,000.00	\$0.00		\$0.00	0.3	06-30-2012	Tax Increment
L	oan	San Francisco City & County	02-11-2003	\$11,575,000.00	\$120,000.00			1.4	06-30-2012	Tax Increment
P	urchase	San Francisco City & County		\$51,280,000.00		2003-0142				
P	urchase	San Francisco City & County		\$15,130,000.00		2003-0143				
			Total	\$144,435,000.00	\$23,165,000.00					

2012 MARKS ROOS FISCAL STATUS REPORT

MISCELLANEOUS

Golden Gateway \$46,895,000 Yorba Buena Ctr \$13,205,000, Final maturity 8-1-2009 FY 09/10 Western Addition A-2 \$11,575,000, Final maturity 8-1-2013 FY 12/13 Rincon Pt/So Beach \$6,350,000, Final maturity 8-1-2014 FY 14/15 Leaving 3 Loan(s) and 1 Authority remain outstanding.



2012 MARKS ROOS FISCAL STATUS REPORT

<u>Date</u>	Amount(s)	Issuing Entity, County, Type of Debt, Purpose	Rating(s) Enhancmt	Type of <u>Sale</u>	Role Participant	Maturity Date/ <u>Type</u>	<u>Interest</u>
02-12-2003	\$51,280,000	San Francisco City & County Redevelopment Financing Authority San Francisco CDIAC Number: 2003-0142 Tax allocation bond Redevelopment, Multiple Purposes Golden Gateway, Yerba Buena, Western Addition, Rincon Pt/So Beach Series B	S:AAA/A M:Aaa/A2 Ins	Neg	(BC) Webster & Anderson (FA) Kitahata & Co (EN) FGIC (TR) US Bank NA (UW) E J De La Rosa	08-01-18 Serial	TIC: NIC:4.289

YEARLY FISCAL STATUS REPORT INFORMATION

A. FUND BALANCES	B. ISSUANCE FEE

	Principal Amt	Minimum Bond	Capitalized	Bond Reserve		
<u>Year</u>	Outstanding	Reserve	<u>Interest</u>	<u>Fund</u>	<u>Issuance Cost</u>	
11/12	\$35,775,000	\$5,128,000	\$0	\$5,128,000	\$0	
C. TEETER	PLAN	D. INVESTMENT	CONTRACT (Current	Year Only)	E. PROFESSIONAL	SERVICE FEE (Current Year Only)
		Maturity	Commission	Interest		Service
Teeter Plan	<u>Participant</u>	<u>Date</u>	Amount	<u>Earn</u>	Type of Service	<u>Amount</u>
Y			NR	NR	Trustee	\$1,575

			Purchase or	Loan Amount		Current Year	Delin	quency	
Type	<u>Issuer</u>	Date of Loan	Loan Amount	Outstanding	CDIAC Nbr	Admin Fees	Rate	Reported	Tax Type
Loan	San Francisco City & County	02-12-2003	\$43,915,000.00	\$29,560,000.00		\$0.00	0.3	06-30-2012	Tax Increment
Loan	San Francisco City & County	02-12-2003	\$2,355,000.00	\$2,355,000.00		\$0.00	0.5	06-30-2012	Tax Increment
Loan	San Francisco City & County	02-12-2003	\$4,420,000.00	\$3,270,000.00		\$0.00	1.4	06-30-2012	Tax Increment
Loan	San Francisco City & County	02-12-2003	\$590,000.00	\$590,000.00		\$0.00	0	06-30-2012	Tax Increment
		Total	\$51,280,000.00	\$35,775,000.00					

2012 MARKS ROOS FISCAL STATUS REPORT

<u>Date</u>	Amount(s)	Issuing Entity, County, Type of Debt, Purpose	Rating(s) Enhancmt	Type of <u>Sale</u>	Role Participant	Maturity Date/ <u>Type</u>	<u>Interest</u>
02-27-2003	\$15,130,000	San Francisco City & County Redevelopment Financing Authority San Francisco CDIAC Number: 2003-0143 Tax allocation bond Redevelopment, Multiple Purposes Yerba Buena Ctr Series C	S:AAA/A M:Aaa/A2 Ins	Neg	(BC) Webster & Anderson (FA) Kitahata & Co (EN) FGIC (TR) US Bank NA (UW) E J De La Rosa	08-01-18 Serial	TIC: NIC:3.697

YEARLY FISCAL STATUS REPORT INFORMATION

A. FUND BALANCES	B. ISSUANCE FEE
A. FUND BALANCES	B. ISSUANCE FE

	Principal Amt	Minimum Bond	Capitalized	Bond Reserve	
<u>Year</u>	Outstanding	Reserve	<u>Interest</u>	<u>Fund</u>	Issuance Cost
11/12	\$8,960,000	\$1,513,000	\$0	\$1,513,000	\$0

E. PROFESSIONAL SERVICE FEE (Current Year Only) C. TEETER PLAN D. INVESTMENT CONTRACT (Current Year Only)

Service Maturity Commission Interest **Teeter Plan Participant** Type of Service **Amount Date Amount** Earn NR NR Trustee \$1,838

			Purchase or	Loan Amount		Current Year	Delin	quency	
Type	Issuer	Date of Loan	Loan Amount	Outstanding	CDIAC Nbr	Admin Fees	Rate	Reported	Tax Type
Loan	San Francisco City & County	02-27-2003	\$15,130,000.00	\$8,960,000.00		\$0.00	0.03	06-30-2012	Tax Increment
		Total	\$15,130,000.00	\$8,960,000.00					

2012 MARKS ROOS FISCAL STATUS REPORT

<u>Date</u>	Amount(s)	Issuing Entity, County, Type of Debt, Purpose	Rating(s) <u>Enhancmt</u>	Type of <u>Sale</u>	Role Participant	Maturity Date/ <u>Type</u>	<u>Interest</u>
03-24-2004	\$82,960,000	San Francisco City & County Redevelopment Financing Authority San Francisco CDIAC Number: 2004-0246 Tax allocation bond Redevelopment, Multiple Purposes Rincon Pt/So Beach Series A Refunding	S:AAA M:Aaa Ins	Comp	(BC) Sidley Austin Brown Wood (FA) Sutter Securities (EN) FGIC (TR) BNY Mellon Capital (UW) Citigroup Global Markets	08-01-21 Serial	TIC: NIC:3.839

YEARLY FISCAL STATUS REPORT INFORMATION

A. FUND BALANCES	B. ISSUANCE FEE
------------------	-----------------

		Principal Amt	Minimum Bond	Capitalized	Bond Reserve			
	<u>Year</u>	Outstanding	Reserve	Interest	<u>Fund</u>	Issuance Cost		
	11/12	\$65,445,000	\$8,296,000	\$0	\$8,296,000	\$2,014,401		
C. TEETER PLAN		D. INVESTMENT CO	ONTRACT (Current Year (Only)	E. PROFESSIONAL SI	OFESSIONAL SERVICE FEE (Current Year Only)		
			Maturity	Commission	Interest		Service	
	Teeter Plan Par	rticipant	<u>Date</u>	Amount	<u>Earn</u>	Type of Service	<u>Amount</u>	
	Y			NR	NR	Trustee	\$1,900	

			Purchase or	Loan Amount		Current Year	Delin	quency	
Type	<u>Issuer</u>	Date of Loan	Loan Amount	Outstanding	CDIAC Nbr	Admin Fees	Rate	Reported	Tax Type
Loan	San Francisco City & County	04-07-2004	\$31,037,116.00	\$23,291,746.00		\$0.00		06-30-2012	Tax Increment
Loan	San Francisco City & County	04-07-2004	\$2,212,486.00	\$1,660,356.00		\$0.00		06-30-2012	Tax Increment
Loan	San Francisco City & County	04-07-2004	\$1,435,538.00	\$1,077,297.00		\$0.00		06-30-2012	Tax Increment
Loan	San Francisco City & County	04-07-2004	\$26,230,116.00	\$19,684,342.00		\$0.00		06-30-2012	Tax Increment
Loan	San Francisco City & County	04-07-2004	\$26,292,634.00	\$19,731,259.00		\$0.00		06-30-2012	Tax Increment
		Total	\$87,207,890.00	\$65,445,000.00					

2012 MARKS ROOS FISCAL STATUS REPORT

<u>Date</u>	Amount(s)	Issuing Entity, <u>County, Type of Debt, Purpose</u>	Rating(s) Enhancmt	Type of Sale	Role Participant	Maturity Date/ <u>Type</u>	<u>Interest</u>
06-08-2004	\$7,790,000	San Francisco City & County Redevelopment Financing Authority San Francisco CDIAC Number: 2004-0587 Tax allocation bond Redevelopment, Multiple Purposes Rincon Point/So Beach Series C	S:AAA M:Aaa Ins	Comp	(BC) Sidley Austin Brown Wood (FA) Sutter Securities (EN) FSA (TR) BNY Mellon Capital (UW) Morgan Stanley Dean	08-01-30 Serial	TIC: NIC:4.833

YEARLY FISCAL STATUS REPORT INFORMATION

A. FUND BALANCES	B. ISSUANCE FEE
------------------	-----------------

	Principal Amt	Minimum Bond	Capitalized	Bond Reserve	
<u>Year</u>	Outstanding	Reserve	Interest	<u>Fund</u>	<u>Issuance Cost</u>
11/12	\$6,590,000	\$541,296	\$0	\$541,296	\$278,249
C. TEETER PLAN		D. INVESTMENT	CONTRACT (Current	Year Only)	E. PROFESSIONAL SERVICE FEE (Current Year Only)

D. INVESTMENT CONTRACT (Current Year Only)

Service Maturity Commission Interest **Teeter Plan Participant** Type of Service **Amount Date Amount** Earn NR NR Trustee \$1,650

			Purchase or	Loan Amount		Current Year	Delin	quency	
Type	<u>Issuer</u>	Date of Loan	Loan Amount	Outstanding	CDIAC Nbr	Admin Fees	Rate	Reported	Tax Type
Loan	San Francisco City & County	06-08-2004	\$7,790,000.00	\$6,360,000.00		\$0.00	0.5	06-30-2012	Tax Increment
Purchase	San Francisco City & County		\$45,865,000.00		2004-0588				
		Total	\$53,655,000.00	\$6,360,000.00					

2012 MARKS ROOS FISCAL STATUS REPORT

<u>Date</u>	Amount(s)	Issuing Entity, County, Type of Debt, Purpose	Rating(s) <u>Enhancmt</u>	Type of <u>Sale</u>	Role Participant	Maturity Date/ <u>Type</u>	<u>Interest</u>
06-08-2004	\$45,865,000	San Francisco City & County Redevelopment Financing Authority San Francisco CDIAC Number: 2004-0588 Tax allocation bond Redevelopment, Multiple Purposes Golden Gateway, Yerba Buena, Western Add, Rincon Pt/So Beach Series D Federally Taxable	S:AAA M:Aaa Ins	Comp	(BC) Sidley Austin Brown Wood (FA) Sutter Securities (EN) FSA (TR) BNY Mellon Capital (UW) First Albany Capital Inc	08-01-30 Comb	TIC: NIC:5.835

YEARLY FISCAL STATUS REPORT INFORMATION

A. FUND BALANCES	B. ISSUANCE FEE

<u>Year</u> 11/12	Principal Amt Outstanding \$30,520,000	Minimum Bond <u>Reserve</u> \$3,729,810	Capitalized <u>Interest</u> \$0	Bond Reserve <u>Fund</u> \$3,729,810	<u>Issuance Cost</u> \$0	
C. TEETER PLAN		D. INVESTMENT	D. INVESTMENT CONTRACT (Current Year Only)			SERVICE FEE (Current Year Only)
		Maturity	Commission	Interest		Service
Teeter Plan	Participant	<u>Date</u>	Amount	<u>Earn</u>	Type of Service	<u>Amount</u>
Y			NR	NR	Trustee	\$1,650

			Purchase or	Loan Amount		Current Year	Delin	quency	
Type	<u>Issuer</u>	Date of Loan	Loan Amount	Outstanding	CDIAC Nbr	Admin Fees	Rate	Reported	Tax Type
Loan	San Francisco City & County	06-08-2004	\$12,086,070.00	\$12,110,000.00		\$0.00	0.5	06-30-2012	Tax Increment
Loan	San Francisco City & County	06-08-2004	\$22,622,590.00	\$12,329,637.00		\$0.00	0.3	06-30-2012	Tax Increment
Loan	San Francisco City & County	06-08-2004	\$1,342,881.00	\$731,890.00		\$0.00	1.7	06-30-2012	Tax Increment
Loan	San Francisco City & County	06-08-2004	\$9,813,459.00	\$5,348,473.00		\$0.00	0	06-30-2012	Tax Increment
		Total	\$45,865,000.00	\$30,520,000.00					

2012 MARKS ROOS FISCAL STATUS REPORT

<u>Date</u>	Amount(s)	Issuing Entity, County, Type of Debt, Purpose	Rating(s) Enhancmt	Type of <u>Sale</u>	Role Participant	Maturity Date/ <u>Type</u>	<u>Interest</u>
06-29-2005	\$20,350,000	San Francisco City & County Redevelopment Financing Authority San Francisco CDIAC Number: 2005-1040 Revenue bond Redevelopment, Multiple Purposes Merged Golden Gateway, So Mkt, Fed Off Bldg, Rincon Pt S Bch, Western Addition A-2 Ser A Refunding	S:AAA/A M:Aaa/A2 Ins	Comp	(BC) Jones Hall (FA) First Albany Capital Inc (EN) Ambac (TR) US Bank NA (UW) Stone & Youngberg	08-01-25 Serial	TIC: 3.744 NIC:

YEARLY FISCAL STATUS REPORT INFORMATION

A. FUND BALANCES	B. ISSUANCE FEE
------------------	-----------------

<u>Year</u> 11/12	Principal Amt Outstanding \$9,480,000	Minimum Bond Reserve \$1,689,050	Capitalized <u>Interest</u> \$0	Bond Reserve <u>Fund</u> \$1,689,050	<u>Issuance Cost</u> \$0				
C. TEETER PLAN		D. INVESTMENT	D. INVESTMENT CONTRACT (Current Year Only)			E. PROFESSIONAL SERVICE FEE (Current Year Only)			
		Maturity Commission		Interest		Service			
Teeter Plan l	<u>Participant</u>	<u>Date</u>	<u>Amount</u>	<u>Earn</u>	Type of Service	<u>Amount</u>			
Y			NR	NR	Trustee	\$1,500			

			Purchase or	Loan Amount		Current Year	Delin	quency	
Type	<u>Issuer</u>	Date of Loan	Loan Amount	Outstanding	CDIAC Nbr	Admin Fees	Rate	Reported	Tax Type
Loan	San Francisco City & County	06-29-2005	\$3,330,000.00	\$0.00		\$0.00	0.5	06-30-2012	Tax Increment
Loan	San Francisco City & County	06-29-2005	\$6,914,929.00	\$3,845,000.00		\$0.00	1.4	06-30-2012	Tax Increment
Loan	San Francisco City & County	06-29-2005	\$10,115,000.00	\$5,635,000.00		\$0.00	0	06-30-2012	Tax Increment
Purchase	San Francisco City & County		\$8,090,000.00		2005-1041				
Purchase	San Francisco City & County		\$43,940,000.00		2005-1042				
		Total	\$72,389,929.00	\$9,480,000.00					

2012 MARKS ROOS FISCAL STATUS REPORT

Trustee

\$1,500

<u>Date</u>	Amount(s)	Issuing Entity, County, Type of Debt, Purpose	Rating(s) Enhancmt	Type of <u>Sale</u>	Role Participant	Maturity Date/ <u>Type</u>	<u>Interest</u>
06-29-2005	\$8,090,000	San Francisco City & County Redevelopment Financing Authority San Francisco CDIAC Number: 2005-1041 Revenue bond Redevelopment, Multiple Purposes Merged Golden Gateway, So Mkt, Fed Off Bldg, Western Addition A-2 Ser B Federally Taxable Refunding	S:AAA/A M:Aaa/A2 Ins	Comp	(BC) Jones Hall (FA) First Albany Capital Inc (EN) Ambac (TR) US Bank NA (UW) Morgan Keegan & Co	08-01-15 Serial	TIC: 4.491 NIC:

YEARLY FISCAL STATUS REPORT INFORMATION

A. FUND BALANCES	B. ISSUANCE FEE

NR

	Principal Amt	Minimum Bond	Capitalized	Bond Reserve				
<u>Year</u>	Outstanding	Reserve	<u>Interest</u>	<u>Fund</u>	Issuance Cost			
11/12	\$3,265,000	\$809,000	\$0	\$809,000	\$0			
C. TEETER PLAN		D. INVESTMENT CONTRACT (Current Year Only		Year Only)	E. PROFESSIONAL SERVICE FEE (Current Year			
		Maturity	Commission	Interest		Service		
Teeter Plan Pa	articipant	<u>Date</u>	Amount	<u>Earn</u>	Type of Service	<u>Amount</u>		

F. LOCAL OBLIGORS

Y

			Purchase or	Loan Amount		Current Year	Delin	quency	
Type	<u>Issuer</u>	Date of Loan	Loan Amount	Outstanding	CDIAC Nbr	Admin Fees	Rate	Reported	Tax Type
Loan	San Francisco City & County	06-29-2005	\$4,825,000.00	\$3,265,000.00		\$0.00	1.4	06-30-2012	Tax Increment
Loan	San Francisco City & County	06-29-2005	\$3,265,000.00	\$0.00		\$0.00	0	06-12-2012	Tax Increment
		Total	\$8,090,000.00	\$3,265,000.00					

NR

2012 MARKS ROOS FISCAL STATUS REPORT

<u>Date</u>	Amount(s)	Issuing Entity, County, Type of Debt, Purpose	Rating(s) Enhanemt	Type of Sale	Role Participant	Maturity Date/ <u>Type</u>	Interest
06-29-2005	\$43,940,000	San Francisco City & County Redevelopment Financing Authority San Francisco CDIAC Number: 2005-1042 Revenue bond Redevelopment, Multiple Purposes Golden Gateway, Hunters Pt, India Basin, Western Addition A-2, Yerba Buena Ctr Ser C Federally Taxable	S:AAA/A M:Aaa/A2 Ins	Comp	(BC) Jones Hall (FA) First Albany Capital Inc (EN) Ambac (TR) US Bank NA (UW) Raymond James	08-01-35 Comb	TIC: 4.979 NIC:

YEARLY FISCAL STATUS REPORT INFORMATION

A. FUND BALANCES	B. ISSUANCE FEE
------------------	-----------------

	Principal Amt	Minimum Bond	Capitalized	Bond Reserve						
<u>Year</u>	Outstanding	Reserve	Interest	<u>Fund</u>	Issuance Cost					
11/12	\$33,755,000	\$4,212,398	\$0	\$4,212,398	\$0	\$0				
C. TEETER PLAN		D. INVESTMENT	CONTRACT (Current	Year Only)	E. PROFESSIONAL SERVICE FEE (Current Year Only)					
		Maturity	Commission	Interest		Service				
Teeter Plan P	<u>'articipant</u>	<u>Date</u>	Amount	<u>Earn</u>	Type of Service	<u>Amount</u>				
Y			NR	NR	Trustee	\$1,500				

			Purchase or	Loan Amount		Current Year	Delin	quency	
Type	<u>Issuer</u>	Date of Loan	Loan Amount	Outstanding	CDIAC Nbr	Admin Fees	Rate	Reported	Tax Type
Loan	San Francisco City & County	06-29-2005	\$21,565,000.00	\$14,554,000.00		\$0.00	0.3	06-30-2012	Tax Increment
Loan	San Francisco City & County	06-29-2005	\$3,150,000.00	\$2,875,000.00		\$0.00	0.6	06-30-2012	Tax Increment
Loan	San Francisco City & County	06-29-2005	\$3,110,000.00	\$3,110,000.00		\$0.00	7	06-30-2012	Tax Increment
Loan	San Francisco City & County	06-29-2005	\$6,840,000.00	\$4,122,000.00		\$0.00	1.4	06-30-2012	Tax Increment
Loan	San Francisco City & County	06-29-2005	\$9,320,000.00	\$9,094,000.00		\$0.00	0	06-30-2012	Tax Increment
		Total	\$43,985,000.00	\$33,755,000,00					

2012 MARKS ROOS FISCAL STATUS REPORT

<u>Date</u>	Amount(s)	Issuing Entity, County, Type of Debt, Purpose	Rating(s) Enhancmt	Type of <u>Sale</u>	Role Participant	Maturity Date/ <u>Type</u>	<u>Interest</u>
06-29-2005	\$16,230,000	San Francisco City & County Redevelopment Financing Authority San Francisco CDIAC Number: 2005-1043 Tax allocation bond Redevelopment, Multiple Purposes Mission Bay North	S:BBB- M:Baa3	Comp	(BC) Jones Hall (FA) First Albany Corp (TR) US Bank NA (UW) Stone & Youngberg	08-01-35 Comb	TIC: 4.733 NIC:

YEARLY FISCAL STATUS REPORT INFORMATION

A. FUND BALANCES	B. ISSUANCE FEE
------------------	-----------------

	Principal Amt	Minimum Bond	Capitalized	Bond Reserve						
<u>Year</u>	Outstanding	Reserve	<u>Interest</u>	<u>Fund</u>	Issuance Cost					
11/12	\$14,060,000	\$1,024,250	\$0	\$1,024,250	\$0					
C. TEETER PLAN		D. INVESTMENT	D. INVESTMENT CONTRACT (Current Year Only)			E. PROFESSIONAL SERVICE FEE (Current Year Only)				
		Maturity	Commission	Interest		Service				
Teeter Plan	Participant	<u>Date</u>	Amount	<u>Earn</u>	Type of Service	<u>Amount</u>				
Y			NR	NR	Trustee	\$1,500				

			Purchase or	Loan Amount		Current Year	Delinquency			
Type	<u>Issuer</u>	Date of Loan	Loan Amount	Outstanding	CDIAC Nbr	Admin Fees	Rate	Reported	Tax Type	
Loan	San Francisco City & County	06-29-2005	\$16,230,000.00	\$14,060,000.00		\$0.00	0.3	06-30-2012	Tax Increment	
		Total	\$16,230,000.00	\$14,060,000.00						

2012 MARKS ROOS FISCAL STATUS REPORT

Current Voor

Dolingmoner

<u>Date</u>	Amount(s)	Issuing Entity, County, Type of Debt, Purpose	Rating(s) Enhancmt	Type of <u>Sale</u>	Role Participant	Maturity Date/ <u>Type</u>	<u>Interest</u>
08-10-2006	\$34,510,000	San Francisco City & County Redevelopment Financing Authority San Francisco CDIAC Number: 2006-0980 Tax allocation bond Redevelopment, Multiple Purposes Mission Bay North Series B	S:AA/BBB M:Aa3/Baa3	Neg	(BC) Quint & Thimmig (EN) Radian Asset Assurance (TR) The Bank of NY Trust Co (UW) UBS Securities	08-01-36 Comb	TIC: 5.008 NIC:

YEARLY FISCAL STATUS REPORT INFORMATION

A. FUND BALANCES

B. ISSUANCE FEE

 Year
 Outstanding
 Reserve
 Interest
 Fund
 Issuance Cost

 11/12
 \$31,730,000
 \$1,249,750
 \$0
 \$1,249,750
 \$0

Maturity

C. TEETER PLAN D. INVESTMENT CONTRACT (Current Year Only) E. PROFESSIONAL SERVICE FEE (Current Year Only)

Commission Interest Service

Teeter Plan ParticipantDateAmountEarnType of ServiceAmountYNRNRTrustee\$1,100

			r ui chase of	Loan Amount		Current rear	Delli	quency	
Type	Issuer	Date of Loan	Loan Amount	Outstanding	CDIAC Nbr	Admin Fees	Rate	Reported	Tax Type
Loan	San Francisco City & County	08-10-2006	\$34,510,000.00	\$31,730,000.00		\$0.00	0.6	06-30-2012	Tax Increment
		Total	\$34,510,000.00	\$31,730,000.00					

2012 MARKS ROOS FISCAL STATUS REPORT

<u>Date</u>	Amount(s)	Issuing Entity, County, Type of Debt, Purpose	Rating(s) Enhancmt	Type of <u>Sale</u>	Role Participant	Maturity Date/ <u>Type</u>	<u>Interest</u>
08-10-2006	\$50,731,331	San Francisco City & County Redevelopment Financing Authority San Francisco CDIAC Number: 2006-0981 Tax allocation bond Redevelopment, Multiple Purposes Yerba Buena, Golden Gateway, Rincon Pt & Mission Bay N Series A Federally Taxable	S:AAA/A M:Aaa/A2 Ins	Neg	(BC) Quint & Thimmig (EN) MBIA Corp (TR) The Bank of NY Trust Co (UW) UBS Securities	08-01-36 Comb	TIC: 6.138 NIC:

YEARLY FISCAL STATUS REPORT INFORMATION

A. FUND BALANCES

B. ISSUANCE FEE

	Principal Amt	Minimum Bond	Capitalized	Bond Reserve	
Year	Outstanding	Reserve	<u>Interest</u>	<u>Fund</u>	Issuance Cost
11/12	\$47,191,331	\$1,023,500	\$0	\$1,023,500	\$0

C. TEETER PLAN

D. INVESTMENT CONTRACT (Current Year Only)

Maturity

Commission

Interest

E. PROFESSIONAL SERVICE FEE (Current Year Only)

Service

Teeter Plan ParticipantDateAmountEarnType of ServiceAmountYNRNRTrustee\$1,100

			Purchase or	Loan Amount		Current Year	Delin	quency	
Type	<u>Issuer</u>	Date of Loan	Loan Amount	Outstanding	CDIAC Nbr	Admin Fees	Rate	Reported	Tax Type
Loan	San Francisco City & County	08-10-2006	\$10,235,000.00	\$8,955,000.00		\$0.00	0.3	06-30-2012	Tax Increment
Loan	San Francisco City & County	08-10-2006	\$3,795,000.00	\$2,750,000.00		\$0.00	0.5	06-30-2012	Tax Increment
Loan	San Francisco City & County	08-10-2006	\$32,801,331.00	\$31,951,331.00		\$0.00	0	06-30-2012	Tax Increment
Loan	San Francisco City & County	08-10-2006	\$3,900,000.00	\$3,535,000.00		\$0.00	0.6	06-30-2012	Tax Increment
		Total	\$50,731,331.00	\$47,191,331.00					

2012 MARKS ROOS FISCAL STATUS REPORT

<u>Date</u>	Amount(s)	Issuing Entity, County, Type of Debt, Purpose	Rating(s) Enhancmt	Type of <u>Sale</u>	Role Participant	Maturity Date/ <u>Type</u>	<u>Interest</u>
10-17-2007	\$118,285,000	San Francisco City & County Redevelopment Financing Authority San Francisco CDIAC Number: 2007-1480 Revenue bond Redevelopment, Multiple Purposes Series A Federally Taxable	S:AAA/A M:Aaa/A2 Ins	Comp	(BC) Jones Hall (FA) Backstrom McCarley (EN) MBIA Ins Corp (TR) The Bank of NY Trust Co (UW) Lehman Brothers	08-01-37 Comb	TIC: NIC:5.87

YEARLY FISCAL STATUS REPORT INFORMATION

A. FUND BALANCES

B. ISSUANCE FEE

	Principal Amt	Minimum Bond	Capitalized	Bond Reserve	
Year	Outstanding	Reserve	<u>Interest</u>	<u>Fund</u>	Issuance Cost
11/12	\$112,325,000	\$1,136,450	\$0	\$1,136,450	\$3,025,205

C. TEETER PLAN D. INVESTMENT CONTRACT (Current Year Only) E. PROFESSIONAL SERVICE FEE (Current Year Only)

			Purchase or	Loan Amount		Current Year	Delinquency		
Type	Issuer	Date of Loan	Loan Amount	Outstanding	CDIAC Nbr	Admin Fees	Rate	Reported	Tax Type
Loan	San Francisco City & County	10-17-2007	\$15,710,000.00	\$11,945,000.00		\$0.00	0.3	06-30-2012	Tax Increment
Loan	San Francisco City & County	10-17-2007	\$69,835,000.00	\$69,835,000.00		\$0.00	0	06-30-2012	Tax Increment
Loan	San Francisco City & County	10-17-2007	\$7,965,000.00	\$7,965,000.00		\$0.00	2.3	06-30-2012	Tax Increment
Loan	San Francisco City & County	10-17-2007	\$14,225,000.00	\$12,975,000.00		\$0.00	0.6	06-30-2012	Tax Increment
Loan	San Francisco City & County	10-17-2007	\$4,350,000.00	\$3,965,000.00		\$0.00	2.5	06-30-2012	Tax Increment
Loan	San Francisco City & County	10-17-2007	\$6,200,000.00	\$5,640,000.00		\$0.00	0.8	06-30-2012	Tax Increment
		Total	\$118,285,000.00	\$112,325,000.00					

2012 MARKS ROOS FISCAL STATUS REPORT

<u>Date</u>	Amount(s)	Issuing Entity, County, Type of Debt, Purpose	Rating(s) Enhancmt	Type of <u>Sale</u>	Role Participant	Maturity Date/ <u>Type</u>	<u>Interest</u>
10-17-2007	\$94,115,000	San Francisco City & County Redevelopment Financing Authority San Francisco CDIAC Number: 2007-1481 Revenue bond Redevelopment, Multiple Purposes Series B Refunding	S:AAA/A M:Aaa/A2 Ins	Comp	(BC) Jones Hall (FA) Backstrom McCarley (EN) MBIA Ins Corp (TR) The Bank of NY Trust Co (UW) Merrill Lynch & Co	08-01-22 Serial	TIC: NIC:3.917

YEARLY FISCAL STATUS REPORT INFORMATION

A. FUND BALANCES	B. ISSUANCE FEE
------------------	-----------------

<u>Year</u> 11/12	Principal Amt Outstanding \$61,005,000	Minimum Bond <u>Reserve</u> \$9,375,794	Capitalized <u>Interest</u> \$0	Bond Reserve <u>Fund</u> \$9,375,794	<u>Issuance Cost</u> \$0
C. TEETEI	R PLAN	D. INVESTMENT	CONTRACT (Current	Year Only)	E. PROFESSIONAL S

C. TEETER PLAN

D. INVESTMENT CONTRACT (Current Year Only)

Maturity

Commission

Interest

E. PROFESSIONAL SERVICE FEE (Current Year Only)

Service

Teeter Plan ParticipantDateAmountEarnType of ServiceAmountYNRNRTrustee\$1,100

			Purchase or	Loan Amount		Current Year	Delinquency		
Type	Issuer	Date of Loan	Loan Amount	Outstanding	CDIAC Nbr	Admin Fees	Rate	Reported	Tax Type
Loan	San Francisco City & County	10-17-2007	\$9,785,000.00	\$5,890,000.00		\$0.00	0	06-30-2012	Tax Increment
Loan	San Francisco City & County	10-17-2007	\$18,310,000.00	\$12,710,000.00		\$0.00	0.5	06-30-2012	Tax Increment
Loan	San Francisco City & County	10-17-2007	\$725,000.00	\$525,000.00		\$0.00	0.6	06-30-2012	Tax Increment
Loan	San Francisco City & County	10-17-2007	\$625,000.00	\$410,000.00		\$0.00	7	06-30-2012	Tax Increment
Loan	San Francisco City & County	10-17-2007	\$4,935,000.00	\$3,145,000.00		\$0.00	1.4	06-30-2012	Tax Increment
Loan	San Francisco City & County	10-17-2007	\$59,735,000.00	\$38,325,000.00		\$0.00	2.3	06-30-2012	Tax Increment
		Total	\$94,115,000.00	\$61,005,000.00					

2012 MARKS ROOS FISCAL STATUS REPORT

<u>Date</u>	Amount(s)	Issuing Entity, County, Type of Debt, Purpose	Rating(s) Enhancmt	Type of <u>Sale</u>	Role Participant	Maturity Date/ <u>Type</u>	Interest
08-18-2009	\$75,000,000	San Francisco City & County Redevelopment Financing Authority San Francisco CDIAC Number: 2009-0930 Tax allocation bond Redevelopment, Multiple Purposes Bayview Hunters Pt Area B, Mission Bay N/S, Rincon Pt S Beach, Transbay, W Addition A-2 & Yerba Buena Ctr Ser A Federally Taxable	S:A M:A2	Neg	(BC) Jones Hall (FA) The PFM Group (TR) US Bank NA (UW) Piper Jaffray & Co	08-01-24 Comb	TIC: 8.121 NIC:

YEARLY FISCAL STATUS REPORT INFORMATION

A. FUND BALANCES

		Principal Amt	Minimum Bond	Capitalized	Bond Reserve				
	<u>Year</u>	Outstanding	Reserve	<u>Interest</u>	<u>Fund</u>	Issuance Cost			
	11/12	\$63,760,000	\$7,500,000	\$0	\$7,500,000	\$786,611			
C. TEETER PLAN		LAN	D. INVESTMENT CONTRACT (Current Year Only)			E. PROFESSIONAL SERVICE FEE (Current Year Only			
			Maturity	Commission	Interest		Service		
Teeter Plan Participant		<u>Date</u>	Amount	<u>Earn</u>	Type of Service	Amount			
	Y			NR	NR	Trustee	\$1,000		

			Purchase or	Loan Amount		Current Year	Delin	quency	
Type	Issuer	Date of Loan	Loan Amount	Outstanding	CDIAC Nbr	Admin Fees	Rate	Reported	Tax Type
Loan	San Francisco City & County	08-18-2009	\$26,875,000.00	\$19,795,000.00		\$0.00	36	06-30-2012	Tax Increment
Loan	San Francisco City & County	08-18-2009	\$29,680,000.00	\$28,510,000.00		\$0.00	0.5	06-30-2012	Tax Increment
Loan	San Francisco City & County	08-18-2009	\$3,525,000.00	\$3,525,000.00		\$0.00	5	06-30-2012	Tax Increment
Loan	San Francisco City & County	08-18-2009	\$2,920,000.00	\$2,235,000.00		\$0.00	6	06-30-2012	Tax Increment
Loan	San Francisco City & County	08-18-2009	\$4,680,000.00	\$3,585,000.00		\$0.00	0.3	06-30-2012	Tax Increment
Loan	San Francisco City & County	08-18-2009	\$5,980,000.00	\$5,085,000.00		\$0.00	2.5	06-30-2012	Tax Increment
Loan	San Francisco City & County	08-18-2009	\$1,340,000.00	\$1,025,000.00		\$0.00	0.8	06-30-2012	Tax Increment
		Total	\$75,000,000.00	\$63,760,000.00					

2012 MARKS ROOS FISCAL STATUS REPORT

C----- X7----

<u>Date</u>	Amount(s)	Issuing Entity, County, Type of Debt, Purpose	Rating(s) Enhancmt	Type of <u>Sale</u>	f <u>Role Participant</u>	Maturity Date/ <u>Type</u>	<u>Interest</u>
08-14-2009	\$17,625,000	San Francisco City & County Redevelopment Financing Authority San Francisco CDIAC Number: 2009-0931 Tax allocation bond Redevelopment, Multiple Purposes Bayview Hunters Pt Area B, South of Market, Transbay & Yerba Buena Ctr Series B	S:A M:A2	Neg	(BC) Jones Hall (FA) The PFM Group (TR) US Bank NA (UW) E J De La Rosa	08-01-39 Comb	TIC: 5.893 NIC:

YEARLY FISCAL STATUS REPORT INFORMATION

A. FUND BALANCES

B. ISSUANCE FEE

	Principal Amt	Minimum Bond	Capitalized	Bond Reserve	
<u>Year</u>	Outstanding	Reserve	<u>Interest</u>	<u>Fund</u>	Issuance Cost
11/12	\$15,335,000	\$1,762,500	\$0	\$1,762,500	\$0

D. INVESTMENT CONTRACT (Current Year Only) E. PROFESSIONAL SERVICE FEE (Current Year Only) C. TEETER PLAN Service Maturity Commission Interest **Teeter Plan Participant Type of Service Amount Date Amount Earn** NR NR Trustee \$1,000

			Purchase or	Loan Amount		Current Year	Delin	quency	
Type	Issuer	Date of Loan	Loan Amount	Outstanding	CDIAC Nbr	Admin Fees	Rate	Reported	Tax Type
Loan	San Francisco City & County	08-14-2009	\$9,590,000.00	\$7,300,000.00		\$0.00	1.3	06-30-2012	Tax Increment
Loan	San Francisco City & County	08-14-2009	\$2,905,000.00	\$2,905,000.00		\$0.00	2.3	06-30-2012	Tax increment
Loan	San Francisco City & County	08-14-2009	\$2,800,000.00	\$2,800,000.00		\$0.00	0	06-30-2012	Tax Increment
Loan	San Francisco City & County	08-14-2009	\$2,330,000.00	\$2,330,000.00		\$0.00	0.8	06-30-2012	Tax Increment
		Total	\$17,625,000.00	\$15,335,000.00					

2012 MARKS ROOS FISCAL STATUS REPORT

<u>Date</u>	Amount(s)	Issuing Entity, County, Type of Debt, Purpose	Rating(s) Enhancmt	Type of Sale	f <u>Role Participant</u>	Maturity Date/ <u>Type</u>	<u>Interest</u>
08-18-2009	\$25,715,000	San Francisco City & County Redevelopment Financing Authority San Francisco CDIAC Number: 2009-0932 Tax allocation bond Redevelopment, Multiple Purposes Mission Bay North Series C	S:A-	Neg	(BC) Jones Hall (FA) The PFM Group (TR) US Bank NA (UW) E J De La Rosa	08-01-39 Comb	TIC: 6.467 NIC:

YEARLY FISCAL STATUS REPORT INFORMATION

A. FUND BALANCES	B. ISSUANCE FEE
------------------	-----------------

	Principal Amt	Minimum Bond	Capitalized	Bond Reserve	
<u>Year</u>	Outstanding	Reserve	<u>Interest</u>	<u>Fund</u>	Issuance Cost
11/12	\$25,715,000	\$2,571,500	\$0	\$2,571,500	\$0
C. TEETER	R PLAN	D. INVESTMENT	CONTRACT (Current	Year Only)	E. PROFESSIONAL SERVICE FEE (Current Year Only)

Service Commission Interest Maturity

Teeter Plan Participant Type of Service **Amount Date Amount** Earn NR NR Trustee \$1,000

			Purchase or	Loan Amount		Current Year	Delin	quency	
Type	<u>Issuer</u>	Date of Loan	Loan Amount	Outstanding	CDIAC Nbr	Admin Fees	Rate	Reported	Tax Type
Loan	San Francisco City & County	08-18-2009	\$25,715,000.00	\$25,715,000.00		\$0.00	0.6	06-30-2012	Tax Increment
		Total	\$25,715,000.00	\$25,715,000.00					

2012 MARKS ROOS FISCAL STATUS REPORT

<u>Date</u>	Amount(s)	Issuing Entity, <u>County, Type of Debt, Purpose</u>	Rating(s) Enhancmt	Type of <u>Sale</u>	f <u>Role Participant</u>	Maturity Date/ <u>Type</u>	<u>Interest</u>
08-20-2009	\$49,810,000	San Francisco City & County Redevelopment Financing Authority San Francisco CDIAC Number: 2009-0934 Tax allocation bond Redevelopment, Multiple Purposes Mission Bay South Series D	S:BBB	Neg	(BC) Jones Hall (FA) The PFM Group (TR) US Bank NA (UW) E J De La Rosa	08-01-39 Comb	TIC: 6.483 NIC:

YEARLY FISCAL STATUS REPORT INFORMATION

A. FUND BALANCES	B. ISSUANCE FEE
------------------	-----------------

	Principal Amt	Minimum Bond	Capitalized	Bond Reserve	
<u>Year</u>	<u>Outstanding</u>	Reserve	<u>Interest</u>	<u>Fund</u>	<u>Issuance Cost</u>
11/12	\$47,395,000	\$3,754,688	\$0	\$3,754,688	\$0

C. TEETER PLAN D. INVESTMENT CONTRACT (Current Year Only) E. PROFESSIONAL SERVICE FEE (Current Year Only)

Service Commission Interest Maturity **Teeter Plan Participant** Type of Service **Amount Date Amount** Earn NR NR Trustee \$1,000

			Purchase or	Loan Amount		Current Year	Delir	quency	
Type	<u>Issuer</u>	Date of Loan	Loan Amount	Outstanding	CDIAC Nbr	Admin Fees	Rate	Reported	Tax Type
Loan	San Francisco City & County	08-20-2009	\$49,810,000.00	\$47,395,000.00		\$0.00	0.3	06-30-2012	Tax Increment
		Total	\$49,810,000.00	\$47,395,000.00					

2012 MARKS ROOS FISCAL STATUS REPORT

E. PROFESSIONAL SERVICE FEE (Current Year Only)

		Issuing Entity,	Rating(s)	Type of		Maturity Date/	
<u>Date</u>	Amount(s)	County, Type of Debt, Purpose	Enhancmt	<u>Sale</u>	Role Participant	Type	<u>Interest</u>
12-03-2009	\$72,565,000	San Francisco City & County Redevelopment Financing Authority San Francisco CDIAC Number: 2009-1318 Tax allocation bond Multifamily Housing Series E Federally Taxable	S:A M:A2	Neg	(BC) Jones Hall (FA) The PFM Group (TR) US Bank NA (UW) Piper Jaffray & Co	08-01-39 Comb	TIC: 8.325 NIC:

YEARLY FISCAL STATUS REPORT INFORMATION

A. FUND BALANCES

B. ISSUANCE FEE

	Principal Amt	Minimum Bond	Capitalized	Bond Reserve	
Year	Outstanding	Reserve	Interest	<u>Fund</u>	Issuance Cost
11/12	\$72.135.000	\$7,256,500	\$0	\$7,256,500	\$0

C. TEETER PLAN

D. INVESTMENT CONTRACT (Current Year Only)

MaturityCommissionInterestServiceDateAmountEarnType of ServiceAmountNRNRTrustee\$1,000

F. LOCAL OBLIGORS

Teeter Plan Participant

			Purchase or	Loan Amount		Current Year	Delin	quency	
Type	Issuer	Date of Loan	Loan Amount	Outstanding	CDIAC Nbr	Admin Fees	Rate	Reported	Tax Type
Loan	San Francisco City & County	12-03-2009	\$5,230,000.00	\$4,980,000.00		\$0.00	0.3	06-30-2012	Tax Increment
Loan	San Francisco City & County	12-03-2009	\$19,140,000.00	\$19,090,000.00		\$0.00	0.3	06-30-2012	Tax Increment
Loan	San Francisco City & County	12-03-2009	\$1,780,000.00	\$1,725,000.00		\$0.00	0.5	06-30-2009	Tax Increment
Loan	San Francisco City & County	12-03-2009	\$34,655,000.00	\$34,655,000.00		\$0.00	1.4	06-30-2012	Tax Increment
Loan	San Francisco City & County	12-03-2009	\$975,000.00	\$900,000.00		\$0.00	0.6	06-30-2012	Tax Increment
Loan	San Francisco City & County	12-03-2009	\$10,785,000.00	\$10,785,000.00		\$0.00	2.5	06-30-2012	Tax Increment
		Total	\$72,565,000.00	\$72,135,000.00					



2012 MARKS ROOS FISCAL STATUS REPORT

<u>Date</u>	Amount(s)	Issuing Entity, County, Type of Debt, Purpose	Rating(s) Enhancmt	Type o Sale	of <u>Role Participant</u>	Maturity Date/ <u>Type</u>	<u>Interest</u>
12-03-2009	\$6,610,000	San Francisco City & County Redevelopment Financing Authority San Francisco CDIAC Number: 2009-1319 Tax allocation bond Redevelopment, Multiple Purposes Series F	S:A M:A2	Neg	(BC) Jones Hall (FA) The PFM Group (TR) US Bank NA (UW) De La Rosa & Co	08-01-39 Comb	TIC: 5.734 NIC:

YEARLY FISCAL STATUS REPORT INFORMATION

A. FUND BALANCES	B. ISSUANCE FEE

	Principal Amt	Minimum Bond	Capitalized	Bond Reserve				
Year	Outstanding	Reserve	<u>Interest</u>	<u>Fund</u>	<u>Issuance Cost</u>			
11/12	\$6,525,000	\$562,918	\$0	\$562,918	\$0			
C. TEETER PLAN		D. INVESTMENT	CONTRACT (Current	Year Only)	E. PROFESSIONAL SERVICE FEE (Current Year Only)			
		Maturity	Commission	Interest		Service		
Teeter Plan I	<u>Participant</u>	<u>Date</u>	Amount	<u>Earn</u>	Type of Service	<u>Amount</u>		
Y			NR	NR	Trustee	\$1,000		

			Purchase or	Loan Amount		Current Year	Delin	quency	
Type	<u>Issuer</u>	Date of Loan	Loan Amount	Outstanding	CDIAC Nbr	Admin Fees	Rate	Reported	Tax Type
Loan	San Francisco City & County	12-03-2009	\$1,385,000.00	\$1,385,000.00		\$0.00	2.3	06-30-2012	Tax Increment
Loan	San Francisco City & County	12-03-2009	\$3,945,000.00	\$3,860,000.00		\$0.00	0.8	06-30-2012	Tax Increment
Loan	San Francisco City & County	12-03-2009	\$1,280,000.00	\$1,280,000.00		\$0.00	1.4	06-30-2012	Tax Increment
		Total	\$6,610,000.00	\$6,525,000.00					

2012 MARKS ROOS FISCAL STATUS REPORT

<u>Date</u>	Amount(s)	Issuing Entity, County, Type of Debt, Purpose	Rating(s) Enhancmt	Type of <u>Sale</u>	Role Participant	Maturity Date/ <u>Type</u>	<u>Interest</u>
09-16-2010	\$40,055,000	San Francisco City & County Redevelopment Financing Authority San Francisco CDIAC Number: 2010-0899 Tax allocation bond Redevelopment, Multiple Purposes Series A Federally Taxable	S:A M:A1	Neg	(BC) Jones Hall (FA) The PFM Group (TR) The Bank of NY Mellon (UW) Piper Jaffray & Co	08-01-40 Comb	TIC: NIC:7.021

YEARLY FISCAL STATUS REPORT INFORMATION

A. FUND BALANCES

B. ISSUANCE FEE

	Principal Amt	Minimum Bond	Capitalized	Bond Reserve	
<u>Year</u>	Outstanding	Reserve	<u>Interest</u>	<u>Fund</u>	Issuance Cost
11/12	\$39,730,000	\$4,005,500	\$0	\$4,005,500	\$0

C. TEETER PLAN D. INVESTMENT CONTRACT (Current Year Only) E. PROFESSIONAL SERVICE FEE (Current Year Only)

Maturity
Teeter Plan ParticipantMaturity
DateCommission
Amount
NRInterest
EarnType of Service
TrusteeAmount
Trustee

			Purchase or	Loan Amount		Current Year	Delin	quency	
Type	<u>Issuer</u>	Date of Loan	Loan Amount	Outstanding	CDIAC Nbr	Admin Fees	Rate	Reported	Tax Type
Loan	San Francisco City & County	09-16-2010	\$7,535,000.00	\$7,535,000.00		\$0.00	1.4	06-30-2012	Tax Increment
Loan	San Francisco City & County	09-16-2010	\$7,525,000.00	\$7,525,000.00		\$0.00	0	06-30-2012	Tax Increment
Loan	San Francisco City & County	09-16-2010	\$24,995,000.00	\$24,670,000.00		\$0.00	0.8	06-30-2012	Tax Increment
		Total	\$40,055,000.00	\$39,730,000.00					

2012 MARKS ROOS FISCAL STATUS REPORT

<u>Date</u>	Amount(s)	Issuing Entity, County, Type of Debt, Purpose	Rating(s) Enhancmt	Type of Sale	Role Participant	Maturity Date/ <u>Type</u>	Interest
03-17-2011	\$22,370,000	San Francisco City & County Redevelopment Financing Authority San Francisco CDIAC Number: 2011-0161 Tax allocation bond Redevelopment, Multiple Purposes Bayview Hunters Pt (B), Golden Gateway, Hunters Pt, So of Market, Transbay & Western Add A-2 Series A Federally Taxable	S:A M:A1	Neg	(BC) Jones Hall (FA) The PFM Group (TR) US Bank NA (UW) Piper Jaffray & Co	08-01-41 Comb	TIC: NIC:8.971

YEARLY FISCAL STATUS REPORT INFORMATION

A. FUND BALANCES	B. ISSUANCE FEE

		Principal Amt	Minimum Bond	Capitalized	Bond Reserve				
	Year	Outstanding	Reserve	<u>Interest</u>	<u>Fund</u>	Issuance Cost	nance Cost		
	11/12	\$22,130,000	\$2,237,000	\$0	\$2,237,000	\$408,202			
C. TEETER PLAN		D. INVESTMENT CONTRACT (Current Year Only)			E. PROFESSIONAL SERVICE FEE (Current Year Only)				
			Maturity	Commission	Interest		Service		
	Teeter Plan Par	ticipant	<u>Date</u>	Amount	<u>Earn</u>	Type of Service	<u>Amount</u>		
	Y			NR	NR	Trustee	\$750		

			Purchase or	Loan Amount		Current Year	Delin	quency	
Type	Issuer	Date of Loan	Loan Amount	Outstanding	CDIAC Nbr	Admin Fees	Rate	Reported	Tax Type
Loan	San Francisco City & County	03-17-2011	\$2,505,000.00	\$2,505,000.00		\$0.00	2.5	06-30-2012	Tax Increment
Loan	San Francisco City & County	03-17-2011	\$8,755,000.00	\$8,755,000.00		\$0.00	0	06-30-2012	Tax Increment
Loan	San Francisco City & County	03-17-2011	\$1,440,000.00	\$1,440,000.00		\$0.00	0.6	06-30-2012	Tax Increment
Loan	San Francisco City & County	03-17-2011	\$1,315,000.00	\$1,280,000.00		\$0.00	2.3	06-30-2012	Tax Increment
Loan	San Francisco City & County	03-17-2011	\$2,355,000.00	\$2,150,000.00		\$0.00	0.8	06-30-2012	Tax Increment
Loan	San Francisco City & County	03-17-2011	\$6,000,000.00	\$6,000,000.00		\$0.00	1.4	06-30-2012	Tax Increment
		Total	\$22,370,000.00	\$22,130,000.00					



2012 MARKS ROOS FISCAL STATUS REPORT

<u>Date</u>	Amount(s)	Issuing Entity, County, Type of Debt, Purpose	Rating(s) Enhancmt	Type o <u>Sale</u>	of <u>Role Participant</u>	Maturity Date/ <u>Type</u>	<u>Interest</u>
04-18-2011	\$16,020,000	San Francisco City & County Redevelopment Financing Authority San Francisco CDIAC Number: 2011-0162 Tax allocation bond Redevelopment, Multiple Purposes Transbay, Byaview Hunters Pt & S of Market RDAs Series B	S:A M:A1	Neg	(BC) Jones Hall (FA) The PFM Group (TR) US Bank NA (UW) Piper Jaffray & Co	08-01-41 Comb	TIC: 6.676 NIC:

YEARLY FISCAL STATUS REPORT INFORMATION

A. FUND BALANCES	B. ISSUANCE FEE
A. FUILD DALAINCES	

	Principal Amt	Minimum Bond	Capitalized	Bond Reserve				
<u>Year</u>	Outstanding	Reserve	Interest	<u>Fund</u>	Issuance Cost			
11/12	\$16,020,000	\$1,602,000	\$0	\$1,602,000	\$0			
C. TEETER PLAN		D. INVESTMENT	D. INVESTMENT CONTRACT (Current Year Only)			E. PROFESSIONAL SERVICE FEE (Current Year Only		
		Maturity	Commission	Interest		Service		
Teeter Plan	<u>Participant</u>	<u>Date</u>	Amount	<u>Earn</u>	Type of Service	Amount		
Y			NR	NR	Trustee	\$750		

			Purchase or	Loan Amount		Current Year	Delin	quency	
Type	<u>Issuer</u>	Date of Loan	Loan Amount	Outstanding	CDIAC Nbr	Admin Fees	Rate	Reported	Tax Type
Loan	San Francisco City & County	04-16-2011	\$1,165,000.00	\$1,165,000.00		\$0.00	2.3	09-25-2012	Tax Allocation
Loan	San Francisco City & County	04-16-2011	\$13,915,000.00	\$13,915,000.00		\$0.00	0.8	09-25-2012	Tax Increment
Loan	San Francisco City & County	04-16-2011	\$940,000.00	\$940,000.00		\$0.00	2.5	09-25-2012	Tax Allocation
		Total	\$16,020,000.00	\$16,020,000.00					

2012 MARKS ROOS FISCAL STATUS REPORT

<u>Date</u>	Amount(s)	Issuing Entity, <u>County, Type of Debt, Purpose</u>	Rating(s) Enhancmt	Type of <u>Sale</u>	Role Participant	Maturity Date/ <u>Type</u>	<u>Interest</u>
03-17-2011	\$27,335,000	San Francisco City & County Redevelopment Financing Authority San Francisco CDIAC Number: 2011-0163 Tax allocation bond Redevelopment, Multiple Purposes Mission Bay North Series C Refunding	S:A-	Neg	(BC) Jones Hall (FA) The PFM Group (TR) US Bank NA (UW) E J De La Rosa	08-01-41 Comb	TIC: 6.869 NIC:

YEARLY FISCAL STATUS REPORT INFORMATION

A. FUND BALANCES B.	B. ISSUANCE FEE
---------------------	-----------------

			Maturity	Commission	Interest	Service
C. TEETER PLAN		LAN	D. INVESTMENT CO	NTRACT (Current Year O	only)	E. PROFESSIONAL SERVICE FEE (Current Year Only)
	11/12	\$27,335,000	\$2,733,500	\$0	\$2,733,500	\$366,374
	<u>Year</u>	Outstanding	Reserve	<u>Interest</u>	<u>Fund</u>	<u>Issuance Cost</u>
		Principal Amt	Minimum Bond	Capitalized	Bond Reserve	

Maturity Commission Interest Service

Teeter Plan Participant
Y NR NR

Maturity Commission Interest Service

Service Service Amount
NR NR

			Purchase or	Loan Amount		Current Year	Delinquency		
Type	Issuer	Date of Loan	Loan Amount	Outstanding	CDIAC Nbr	Admin Fees	Rate	Reported	Tax Type
Loan	San Francisco City & County	03-18-2011	\$27,335,000.00	\$27,335,000.00			0.6	09-25-2012	Tax Increment
		Total	\$27,335,000.00	\$27,335,000.00					

2012 MARKS ROOS FISCAL STATUS REPORT

<u>Date</u>	Amount(s)	Issuing Entity, County, Type of Debt, Purpose	Rating(s) Enhancmt	Type o <u>Sale</u>	of Role Participant	Maturity Date/ <u>Type</u>	<u>Interest</u>
03-17-2011	\$36,485,000	San Francisco City & County Redevelopment Financing Authority San Francisco CDIAC Number: 2011-0164 Tax allocation bond Redevelopment, Multiple Purposes Mission Bay South Series D	S:BBB	Neg	(BC) Jones Hall (FA) The PFM Group (TR) US Bank NA (UW) E J De La Rosa	08-01-41 Comb	TIC: 7.165 NIC:

YEARLY FISCAL STATUS REPORT INFORMATION

A. FUND BALANCES	B. ISSUANCE FEE
------------------	-----------------

	Principal Amt	Minimum Bond	Capitalized	Bond Reserve	
<u>Year</u>	Outstanding	Reserve	<u>Interest</u>	<u>Fund</u>	Issuance Cost
11/12	\$36,485,000	\$36,485,000	\$0	\$3,648,500	\$0

C. TEETER PLAN D. INVESTMENT CONTRACT (Current Year Only) E. PROFESSIONAL SERVICE FEE (Current Year Only)

> Service Commission Interest Maturity Type of Service **Amount Amount** Earn

Teeter Plan Participant Date \$0 \$0 Trustee \$750

			Purchase or	Purchase or Loan Amount Current		Current Year	ar Delinquency		
Type	<u>Issuer</u>	Date of Loan	Loan Amount	Outstanding	CDIAC Nbr	Admin Fees	Rate	Reported	Tax Type
Loan	San Francisco City & County	03-18-2011	\$36,485,000.00	\$36,485,000.00		\$0.00	0.3		
		Total	\$36,485,000.00	\$36,485,000.00					

2012 MARKS ROOS FISCAL STATUS REPORT

<u>Date</u>	Amount(s)	Issuing Entity, <u>County, Type of Debt, Purpose</u>	Rating(s) Enhancmt	Type of <u>Sale</u>	Role Participant	Maturity Date/ <u>Type</u>	<u>Interest</u>
04-11-2011	\$9,455,000	San Francisco City & County Redevelopment Financing Authority San Francisco CDIAC Number: 2011-0361 Tax allocation bond Multifamily Housing Mission Bay North & South Series E Federally Taxable	S:A M:A1	Neg	(BC) Jones Hall (FA) The PFM Group (TR) US Bank NA (UW) Piper Jaffray & Co	08-01-31 Comb	TIC: 8.741 NIC:

YEARLY FISCAL STATUS REPORT INFORMATION

A. FUND BALANCES

B. ISSUANCE FEE

	Principal Amt	Minimum Bond	Capitalized	Bond Reserve	
Year	Outstanding	Reserve	Interest	<u>Fund</u>	Issuance Cost
11/12	\$9,455,000	\$945,500	\$0	\$945,500	\$211,106

C. TEETER PLAN D. INVESTMENT CONTRACT (Current Year Only) E. PROFESSIONAL SERVICE FEE (Current Year Only)

MaturityCommissionInterestServiceTeeter Plan ParticipantDateAmountEarnType of ServiceAmountYNRNRTrustee\$750

			Purchase or Loan Amount			Current Year Delinquency		quency		
Type	<u>Issuer</u>	Date of Loan	Loan Amount	Outstanding CDI	IAC Nbr	Admin Fees	Rate	Reported	Tax Type	
Loan	San Francisco City & County	04-26-2011	\$7,795,000.00	\$7,795,000.00		\$0.00	0.3	09-25-2012	Tax Increment	
Loan	San Francisco City & County	04-26-2011	\$1,660,000.00	\$1,660,000.00		\$0.00	0.6	09-25-2012	Tax Increment	
		Total	\$9,455,000.00	\$9,455,000.00						

2012 MARKS ROOS FISCAL STATUS REPORT

<u>Date</u>	Amount(s)	Issuing Entity, County, Type of Debt, Purpose	Rating(s) Enhancmt	Type of <u>Sale</u>	Role Participant	Maturity Date/ <u>Type</u>	Interest
05-27-2009	\$16,115,000	RD 17 Levee Area Public Financing Authority San Joaquin CDIAC Number: 2009-0041 Special assessment bond Flood Control, Storm Drainage	S:BBB	Neg	(BC) Jones Hall (TR) Wells Fargo Bank NA (UW) Piper Jaffray & Co	09-01-39 Comb	TIC: 7.009 NIC:

YEARLY FISCAL STATUS REPORT INFORMATION

A. FUND BALANCES B.	B. ISSUANCE FEE
---------------------	-----------------

<u>Year</u> 11/12	Principal Amt Outstanding \$15,675,000	Minimum Bond Reserve \$1,267,588	Capitalized <u>Interest</u> \$0	Bond Reserve <u>Fund</u> \$1,267,640	<u>Issuance Cost</u> \$0
C. TEETER PLAN		D. INVESTMENT	D. INVESTMENT CONTRACT (Current Ye		E. PROFESSIONAL SERVICE FEE (Current Year Only) Service

Teeter Plan ParticipantDateAmountEarnType of ServiceAmountYNRNRAdministration\$200,000

			Purchase or Loan Amount		Current Year		Delinquency		
Type	<u>Issuer</u>	Date of Loan	Loan Amount	Outstanding	CDIAC Nbr	Admin Fees	Rate	Reported	Tax Type
Loan	Reclamation District No 17	05-28-2009	\$16,115,000.00	\$15,675,000.00			0		Special Assessment
		Total	\$16,115,000.00	\$15,675,000.00					

2012 MARKS ROOS FISCAL STATUS REPORT

<u>Date</u>	Amount(s)	Issuing Entity, County, Type of Debt, Purpose	Rating(s) Enhancmt	Type of <u>Sale</u>	Role Participant	Maturity Date/ <u>Type</u>	<u>Interest</u>
03-20-1998	\$15,670,000	Stockton Public Financing Authority San Joaquin CDIAC Number: 1998-0274 Revenue bond Multiple Capital Improvements, Public Works Arch Rd & Stockton Airport Bus Pk AD	NR	Neg	(BC) Timothy Hachman Law Off (TR) US Bank Corp Trust (UW) Westhoff Cone	09-02-20 Comb	TIC: NIC:5.645

YEARLY FISCAL STATUS REPORT INFORMATION

A. FUND BALANCES	B. ISSUANCE FEE

<u>Year</u> 11/12	Principal Amt Outstanding \$4,875,000	Minimum Bond Reserve \$1,379,845	Capitalized <u>Interest</u> \$0	Bond Reserve <u>Fund</u> \$1,379,845	<u>Issuance Cost</u> \$0	
C. TEETER	PLAN	D. INVESTMENT	CONTRACT (Current	Year Only)	E. PROFESSIONAL	SERVICE FEE (Current Year Only)
		Maturity	Commission	Interest		Service
Teeter Plan I	Participant	<u>Date</u>	<u>Amount</u>	<u>Earn</u>	Type of Service	<u>Amount</u>
Y			NR	NR	Trustee	\$3,400
					Consultant	\$4,464

				Purchase or	Loan Amount		Current Year	Delin	quency	
Ty	<u>oe</u>	<u>Issuer</u>	Date of Loan	Loan Amount	Outstanding	CDIAC Nbr	Admin Fees	Rate	Reported	Tax Type
Pur	chase	Stockton		\$7,890,000.00		1998-0271	\$3,628.00			
Pur	chase	Stockton		\$2,840,000.00		1998-0272	\$2,002.77			
Pur	chase	Stockton		\$4,810,000.00		1998-0273	\$2,233.36			
			Total	\$15,540,000.00	\$0.00					

2012 MARKS ROOS FISCAL STATUS REPORT

<u>Date</u>	Amount(s)	Issuing Entity, County, Type of Debt, Purpose	Rating(s) Enhancmt	Type of <u>Sale</u>	Role Participant	Maturity Date/ <u>Type</u>	<u>Interest</u>
03-19-1998	\$7,890,000	Stockton San Joaquin CDIAC Number: 1998-0271 Special assessment bond Multiple Capital Improvements, Public Works Airport Bus Prk AD No 84-1 Phase IV Refunding	NR	Neg	(BC) Timothy Hachman Law Off (TR) US Bank Corp Trust (UW) Stockton PFA	09-02-13 Serial	TIC: NIC:5.621

LOCAL OBLIGOR INFORMATION

A. FUND B	ALANCES		B. DELINQUENCY	C. TEETER PLAN			
<u>Year</u> 11/12	Principal Amt Outstanding \$1,075,000	Minimum Bond Reserve \$1,379,845	Capitalized <u>Interest</u> \$0	Bond Reserve <u>Fund</u> \$1,379,845	Authority Reserve <u>Fund (%)</u>	<u>Rate(%)</u> 0.75	<u>Teeter Plan Participant</u> Y
D. AUTHO	RITY						

<u>Issuing Authority</u>	CDIAC Nbr	Principal Amt
Stockton Public Financing Authority	1998-0274	\$15,670,000.00

2012 MARKS ROOS FISCAL STATUS REPORT

<u>Date</u>	Amount(s)	Issuing Entity, County, Type of Debt, Purpose	Rating(s) Enhancmt	Type of Sale	Role Participant	Maturity Date/ <u>Type</u>	<u>Interest</u>
03-19-1998	\$2,840,000	Stockton San Joaquin CDIAC Number: 1998-0272 Special assessment bond Multiple Capital Improvements, Public Works Airport Bus Park AD No 84-1 Phase V Refunding	NR	Neg	(BC) Timothy Hachman Law Off (TR) US Bank Corp Trust (UW) Stockton PFA	09-02-20 Serial	TIC: NIC:6.095

LOCAL OBLIGOR INFORMATION

A. FUND BALANCES						B. DELINQUENCY	C. TEETER PLAN	
<u>Year</u> 11/12	Principal Amt Outstanding \$1,375,000	Minimum Bond <u>Reserve</u> \$1,379,845	Capitalized <u>Interest</u> \$0	Bond Reserve <u>Fund</u> \$1,379,845	Authority Reserve <u>Fund (%)</u>	<u>Rate(%)</u>	Teeter Plan Participant	
D 41/01/10	DIE					v	•	

Issuing Authority	CDIAC Nbr	Principal Amt
Stockton Public Financing Authority	1998-0274	\$15,670,000.00

2012 MARKS ROOS FISCAL STATUS REPORT

<u>Date</u>	Amount(s)	Issuing Entity, County, Type of Debt, Purpose	Rating(s) Enhancmt	Type of <u>Sale</u>	Role Participant	Maturity Date/ <u>Type</u>	<u>Interest</u>
03-19-1998	\$4,810,000	Stockton San Joaquin CDIAC Number: 1998-0273 Special assessment bond Multiple Capital Improvements, Public Works Arch Rd Indus Pk AD No 84-2 Refunding	NR	Neg	(BC) Timothy Hachman Law Off (TR) US Bank Corp Trust (UW) Stockton PFA	09-02-18 Serial	TIC: NIC:5.787

LOCAL OBLIGOR INFORMATION

A. FUND BALAN	NCES				Authority	B. DELINQUENCY	C. TEETER PLAN
Year C	Principal Amt <u>Outstanding</u> 1.855.000	Minimum Bond Reserve \$1,379,845	Capitalized <u>Interest</u> \$0	Bond Reserve <u>Fund</u> \$1,379,845	Reserve Fund (%)	<u>Rate(%)</u>	<u>Teeter Plan Participant</u> Y

Issuing Authority	CDIAC Nbr	Principal Amt
Stockton Public Financing Authority	1998-0274	\$15,670,000.00

2012 MARKS ROOS FISCAL STATUS REPORT

<u>Date</u>	Amount(s)	Issuing Entity, County, Type of Debt, Purpose	Rating(s) Enhancmt	Type of <u>Sale</u>	f <u>Role Participant</u>	Maturity Date/ <u>Type</u>	<u>Interest</u>
08-05-1999	\$11,610,000	Stockton Public Financing Authority San Joaquin CDIAC Number: 1999-1536 Revenue bond Multiple Capital Improvements, Public Works W Eighth St AD	NR	Neg	(BC) Jones Hall (TR) US Bank Corp Trust (UW) Sutro & Co	09-02-21 Comb	TIC: NIC:6.225

YEARLY FISCAL STATUS REPORT INFORMATION

A. FUND BALANCES	B. ISSUANCE FEE
A. FUND BALANCES	B. ISSUANCE F

<u>Year</u> 11/12	Principal Amt Outstanding \$6,830,000	Minimum Bond Reserve \$845,176	Capitalized <u>Interest</u> \$0	Bond Reserve Fund \$845,530	<u>Issuance Cost</u> \$0	
C. TEETER	PLAN	D. INVESTMENT C	ONTRACT (Current Year	Only)	E. PROFESSIONAL SI	ERVICE FEE (Current Year Only)
		Maturity	Commission	Interest		Service
Teeter Plan P	articipant	<u>Date</u>	Amount	<u>Earn</u>	Type of Service	<u>Amount</u>
Y			NR	NR	District Administration	\$10,601
					Fiscal Agent	\$2,650

			Purchase or	Loan Amount		Current Year	Delin	quency	
Type	<u>Issuer</u>	Date of Loan	Loan Amount	Outstanding	CDIAC Nbr	Admin Fees	Rate	Reported	Tax Type
Purchase	Stockton		\$10,619,463.00		1999-1534				
		Total	\$10,619,463.00	\$0.00					

2012 MARKS ROOS FISCAL STATUS REPORT

<u>Date</u>	Amount(s)	Issuing Entity, County, Type of Debt, Purpose	Rating(s) Enhancmt	Type of Sale	Role Participant	Maturity Date/ <u>Type</u>	<u>Interest</u>
08-05-1999	\$10,619,463	Stockton San Joaquin CDIAC Number: 1999-1534 Special assessment bond Multiple Capital Improvements, Public Works W Eighth St AD No 90-5 Phases I and II Refunding	NR	Neg	(BC) Jones Hall (TR) US Bank Corp Trust (UW) Stockton PFA	09-02-21 Serial	TIC: NIC:8.246

LOCAL OBLIGOR INFORMATION

A. FUND BA	LANCES				Authority	B. DELINQUENCY	C. TEETER PLAN
	Principal Amt	Minimum Bond	Capitalized	Bond Reserve	Reserve		
<u>Year</u>	Outstanding	Reserve	<u>Interest</u>	<u>Fund</u>	Fund (%)	Rate(%)	Teeter Plan Participant
11/12	\$6,235,000	\$845,176	\$0	\$845,530	100	0.94	Y

Issuing Authority	CDIAC Nbr	Principal Amt
Stockton Public Financing Authority	1999-1536	\$11,610,000.00



2012 MARKS ROOS FISCAL STATUS REPORT

<u>Date</u>	Amount(s)	Issuing Entity, County, Type of Debt, Purpose	Rating(s) <u>Enhancmt</u>	Type of	f <u>Role Participant</u>	Maturity Date/ <u>Type</u>	<u>Interest</u>
08-18-2005	\$18,035,000	Stockton Public Financing Authority San Joaquin CDIAC Number: 2005-1326 Revenue bond	S:AA M:Aa3	Neg	(BC) Stradling Yocca (FA) Del Rio Advisors (EN) Radian Asset Assurance (TR) Wells Fargo Bank NA	09-02-32 Comb	TIC: 4.621 NIC:
		Multiple Capital Improvements, Public Works ADs Sr Lien Ser A & Sub Lien Ser B	Ins		(UW) RBC Dain Rauscher		

YEARLY FISCAL STATUS REPORT INFORMATION

A. FUND BALANCES	B. ISSUANCE FEE

<u>Year</u> 11/12	Principal Amt Outstanding \$14,440,000	Minimum Bond <u>Reserve</u> \$1,246,851	Capitalized <u>Interest</u> \$0	Bond Reserve <u>Fund</u> \$1,367,748	<u>Issuance Cost</u> \$0		
C. TEETER	PLAN	D. INVESTMENT	CONTRACT (Current	Year Only)	E. PROFESSIONAL	SERVICE FEE (Current	Year Only)
		Maturity	Commission	Interest		Service	
Teeter Plan I	Participant	<u>Date</u>	<u>Amount</u>	<u>Earn</u>	Type of Service	<u>Amount</u>	
Y			NR	NR	Trustee	\$6,750	
					Consultant	\$20,065	

			Purchase or	Loan Amount Current Year Del		Delin	quency		
Type	<u>Issuer</u>	Date of Loan	Loan Amount	Outstanding	CDIAC Nbr	Admin Fees	Rate	Reported	Tax Type
Purchase	Stockton		\$1,460,953.00		2005-1327	\$4,171.01			
Purchase	Stockton		\$1,087,209.00		2005-1328	\$3,338.58			
Purchase	Stockton		\$6,325,802.00		2005-1329	\$8,902.93			
Purchase	Stockton		\$3,912,081.00		2005-1330	\$5,904.34			
Purchase	Stockton		\$3,928,051.00		2005-1331	\$4,498.25			
		Total	\$16,714,096.00	\$0.00					

2012 MARKS ROOS FISCAL STATUS REPORT

<u>Date</u>	Amount(s)	Issuing Entity, <u>County, Type of Debt, Purpose</u>	Rating(s) Enhancmt	Type of Sale	f <u>Role Participant</u>	Maturity Date/ <u>Type</u>	<u>Interest</u>
08-18-2005	\$1,460,953	Stockton San Joaquin CDIAC Number: 2005-1327 Special assessment bond Multiple Capital Improvements, Public Works Blossom Ranch AD No 93-1 Refunding	NR	Neg	(BC) Stradling Yocca (FA) Del Rio Advisors (TR) Wells Fargo Bank NA (UW) Stockton PFA	09-02-19 Serial	TIC: 4.269 NIC:

LOCAL OBLIGOR INFORMATION

A. FUND BAI	LANCES				Authority	B. DELINQUENCY	C. TEETER PLAN
<u>Year</u> 11/12	Principal Amt Outstanding \$979,946	Minimum Bond Reserve \$93,956	Capitalized <u>Interest</u> \$0	Bond Reserve <u>Fund</u> \$129,136	Reserve Fund (%) 7.54	<u>Rate(%)</u> 0.58	<u>Teeter Plan Participant</u> Y

Issuing Authority	CDIAC Nbr	Principal Amt
Stockton Public Financing Authority	2005-1326	\$18,035,000.00

2012 MARKS ROOS FISCAL STATUS REPORT

<u>Date</u>	Amount(s)	Issuing Entity, County, Type of Debt, Purpose	Rating(s) <u>Enhancmt</u>	Type o <u>Sale</u>	f <u>Role Participant</u>	Maturity Date/ <u>Type</u>	<u>Interest</u>
08-18-20	05 \$1,087,209	Stockton San Joaquin CDIAC Number: 2005-1328 Special assessment bond Multiple Capital Improvements, Public Works La Morada AD No 96-4 Refunding	NR	Neg	(BC) Stradling Yocca (FA) Del Rio Advisors (TR) Wells Fargo Bank NA (UW) Stockton PFA	09-02-32 Serial	TIC: 4.447 NIC:

LOCAL OBLIGOR INFORMATION

A. FUND BA	LANCES				A41	B. DELINQUENCY	C. TEETER PLAN
	Principal Amt	Minimum Bond	Capitalized	Bond Reserve	Authority Reserve		
<u>Year</u>	Outstanding	Reserve	Interest	<u>Fund</u>	Fund (%)	Rate(%)	Teeter Plan Participant
11/12	\$828,063	\$69,926	\$0	\$74,751	5.61	1.85	Υ

Issuing Authority	CDIAC Nbr	Principal Amt
Stockton Public Financing Authority	2005-1326	\$18,035,000.00

2012 MARKS ROOS FISCAL STATUS REPORT

<u>Date</u>	Amount(s)	Issuing Entity, County, Type of Debt, Purpose	Rating(s) Enhancmt	Type of Sale	Role Participant	Maturity Date/ <u>Type</u>	Interest
08-18-2005	\$6,325,802	Stockton San Joaquin CDIAC Number: 2005-1329 Special assessment bond Multiple Capital Improvements, Public Works Morada Ranch AD No 2000-01 Refunding	NR	Neg	(BC) Stradling Yocca (FA) Del Rio Advisors (TR) Wells Fargo Bank NA (UW) Stockton PFA	09-02-27 Serial	TIC: 4.581 NIC:

LOCAL OBLIGOR INFORMATION

A. FUND B	ALANCES				Authority	B. DELINQUENCY	C. TEETER PLAN
	Principal Amt	Minimum Bond	Capitalized	Bond Reserve	Reserve		
Year	Outstanding	Reserve	<u>Interest</u>	Fund	Fund (%)	Rate(%)	Teeter Plan Participant
11/12	\$5,220,146	\$477,874	\$0	\$400,874	38.33	1.07	Y

Issuing Authority	CDIAC Nbr	Principal Amt
Stockton Public Financing Authority	2005-1326	\$18,035,000.00

2012 MARKS ROOS FISCAL STATUS REPORT

<u>Date</u>	Amount(s)	Issuing Entity, County, Type of Debt, Purpose	Rating(s) Enhancmt	Type of <u>Sale</u>	Role Participant	Maturity Date/ <u>Type</u>	<u>Interest</u>
08-18-2005	\$3,912,081	Stockton San Joaquin CDIAC Number: 2005-1330 Special assessment bond Multiple Capital Improvements, Public Works Morada North AD No 2002-01 Refunding	NR	Neg	(BC) Stradling Yocca (FA) Del Rio Advisors (TR) Wells Fargo Bank NA (UW) Stockton PFA	09-02-27 Serial	TIC: 4.586 NIC:

LOCAL OBLIGOR INFORMATION

A. FUND BA	ALANCES				Authority	B. DELINQUENCY	C. TEETER PLAN
	Principal Amt	Minimum Bond	Capitalized	Bond Reserve	Reserve		
<u>Year</u>	<u>Outstanding</u>	Reserve	<u>Interest</u>	<u>Fund</u>	<u>Fund (%)</u>	Rate(%)	Teeter Plan Participant
11/12	\$3,241,070	\$273,693	\$0	\$448,116	21.95	1.03	Y

<u>Issuing Authority</u>	CDIAC Nbr	Principal Amt
Stockton Public Financing Authority	2005-1326	\$18,035,000.00

2012 MARKS ROOS FISCAL STATUS REPORT

<u>Date</u>	Amount(s)	Issuing Entity, County, Type of Debt, Purpose	Rating(s) <u>Enhancmt</u>	Type of <u>Sale</u>	f <u>Role Participant</u>	Maturity Date/ <u>Type</u>	<u>Interest</u>
08-18-2005	\$3,928,051	Stockton San Joaquin CDIAC Number: 2005-1331 Special assessment bond Multiple Capital Improvements, Public Works Waterford Estates East AD No 2002-03 Refunding	NR	Neg	(BC) Stradling Yocca (FA) Del Rio Advisors (TR) Wells Fargo Bank NA (UW) Stockton PFA	09-02-32 Serial	TIC: 4.447 NIC:

LOCAL OBLIGOR INFORMATION

A. FUND BALANCES						B. DELINQUENCY	C. TEETER PLAN
	Principal Amt	Minimum Bond	Capitalized	Bond Reserve	Authority Reserve		
<u>Year</u>	Outstanding	Reserve	<u>Interest</u>	Fund	Fund (%)	Rate(%)	Teeter Plan Participant
11/12	\$3,456,460	\$331,402	\$0	\$314,870	26.58	0.77	Y

Issuing Authority	CDIAC Nbr	Principal Amt
Stockton Public Financing Authority	2005-1326	\$18,035,000.00

2012 MARKS ROOS FISCAL STATUS REPORT

<u>Date</u>	Amount(s)	Issuing Entity, <u>County, Type of Debt, Purpose</u>	Rating(s) Enhancmt	Type of <u>Sale</u>	f <u>Role Participant</u>	Maturity Date/ <u>Type</u>	Interest
06-21-2006	\$75,755,000	Stockton Public Financing Authority San Joaquin CDIAC Number: 2006-0560 Revenue bond Redevelopment, Multiple Purposes North, Midtown & South Merged Ser A	S:AA/BBB	Neg	(BC) Jones Hall (EN) Radian Asset Assurance (TR) Wells Fargo Bank NA (UW) Stone & Youngberg	09-01-37 Comb	TIC: 5.023 NIC:

YEARLY FISCAL STATUS REPORT INFORMATION

A. FUND BALANCES

B. ISSUANCE FEE

		Principal Amt	Minimum Bond	Capitalized	Bond Reserve		
Ye	<u>ar</u>	Outstanding	Reserve	<u>Interest</u>	<u>Fund</u>	Issuance Cost	
11,	/12	\$52,415,000	\$4,501,335	\$0	\$4,620,349	\$0	
C. TEETER PLAN		LAN	D. INVESTMENT CONTRACT (Current Y		Only)	E. PROFESSIONAL SE	RVICE FEE (Current Year Only)
			Maturity	Commission	Interest		Service
-	, DI D					T CC ·	A

Teeter Plan ParticipantDateAmountEarnType of ServiceAmountY9/1/2037NRNRBank\$2,500Consultant\$1,547

			Purchase or	Loan Amount		Current Year	Delir	quency	
Type	Issuer	Date of Loan	Loan Amount	Outstanding	CDIAC Nbr	Admin Fees	Rate	Reported	Tax Type
Loan	Stockton Redevelopment Agency	07-01-2006	\$75,755,000.00	\$52,415,000.00		\$0.00	0		
Purchase	Stockton Public Financing Authority		\$8,445,000.00		2006-0561				
Purchase	Stockton Public Financing Authority		\$25,985,000.00		2006-0562				
		Total	\$110,185,000.00	\$52,415,000.00					

2012 MARKS ROOS FISCAL STATUS REPORT

<u>Date</u>	Amount(s)	Issuing Entity, County, Type of Debt, Purpose	Rating(s) Enhancmt	Type of Sale	Role Participant	Maturity Date/ <u>Type</u>	<u>Interest</u>
06-21-2006	\$8,445,000	Stockton Public Financing Authority San Joaquin CDIAC Number: 2006-0561 Revenue bond Redevelopment, Multiple Purposes North, Midtown & South Merged Ser B Federally Taxable	S:AA/BBB	Neg	(BC) Jones Hall (EN) Radian Asset Assurance (TR) Wells Fargo Bank NA (UW) Stone & Youngberg	09-01-13 Serial	TIC: 6.464 NIC:

YEARLY FISCAL STATUS REPORT INFORMATION

B. ISSUANCE FEE A. FUND BALANCES

	Principal Amt	Minimum Bond	Capitalized	Bond Reserve	
Year	Outstanding	Reserve	Interest	<u>Fund</u>	Issuance Cost
11/12	\$2,335,000	\$344,780	\$0	\$344,878	\$0

C. TEETER PLAN D. INVESTMENT CONTRACT (Current Year Only) E. PROFESSIONAL SERVICE FEE (Current Year Only)

Service Maturity Commission Interest Type of Service **Teeter Plan Participant Amount Date** Amount **Earn** 9/1/2037 NR NR Bank \$2,000 Consultant \$172

			Purchase or	Loan Amount		Current Year	Delir	quency	
Type	<u>Issuer</u>	Date of Loan	Loan Amount	Outstanding	CDIAC Nbr	Admin Fees	Rate	Reported	Tax Type
Loan	Stockton Redevelopment Agency	07-01-2006	\$8,445,000.00	\$2,335,000.00		\$0.00	0		
		Total	\$8,445,000,00	\$2,335,000,00					

2012 MARKS ROOS FISCAL STATUS REPORT

E. PROFESSIONAL SERVICE FEE (Current Year Only)

<u>Date</u>	Amount(s)	Issuing Entity, <u>County, Type of Debt, Purpose</u>	Rating(s) Enhanemt	Type of <u>Sale</u>	Role Participant	Maturity Date/ <u>Type</u>	<u>Interest</u>
06-21-2006	\$25,985,000	Stockton Public Financing Authority San Joaquin CDIAC Number: 2006-0562 Revenue bond Multifamily Housing Housing Set-Aside Series C Federally Taxable	S:AA/BBB+	Neg	(BC) Jones Hall (EN) Radian Asset Assurance (TR) Wells Fargo Bank NA (UW) Stone & Youngberg	09-01-37 Comb	TIC: 7.045 NIC:

YEARLY FISCAL STATUS REPORT INFORMATION

B. ISSUANCE FEE A. FUND BALANCES

	Principal Amt	Minimum Bond	Capitalized	Bond Reserve	
<u>Year</u>	Outstanding	Reserve	Interest	<u>Fund</u>	Issuance Cost
11/12	\$24,355,000	\$2,128,965	\$0	\$2,129,565	\$0

C. TEETER PLAN D. INVESTMENT CONTRACT (Current Year Only)

Service Maturity Commission Interest **Teeter Plan Participant** Type of Service **Amount Date Amount Earn** 9/1/2037 NR NR Bank \$2,000 Consultant \$531

F. LOCAL OBLIGORS

			Purchase or	Loan Amount		Current Year	Delir	quency	
Type	<u>Issuer</u>	Date of Loan	Loan Amount	Outstanding	CDIAC Nbr	Admin Fees	Rate	Reported	Tax Type
Loan	Stockton Redevelopment Agency	07-01-2006	\$25,985,000.00	\$24,355,000.00		\$0.00	0		
		Total	\$25,985,000.00	\$24,355,000.00					

2012 MARKS ROOS FISCAL STATUS REPORT

<u>Date</u>	Amount(s)	Issuing Entity, <u>County, Type of Debt, Purpose</u>	Rating(s) Enhancmt	Type of Sale	Role Participant	Maturity Date/ <u>Type</u>	Interest
01-18-2008	\$12,745,000	Stockton Public Financing Authority San Joaquin CDIAC Number: 2007-0702 Revenue bond Multiple Capital Improvements, Public Works Spanos Park (ReAD No 91-1R & CFD No 90-4) Refunding	S:AAA/A- Ins	Neg	(BC) Jones Hall (FA) Del Rio Advisors (EN) Assured Guaranty Corp (TR) Wells Fargo Bank NA (UW) Stone & Youngberg	09-02-16 Serial	TIC: 3.434 NIC:

YEARLY FISCAL STATUS REPORT INFORMATION

A. FUND BALANCES B.	B. ISSUANCE FEE
---------------------	-----------------

<u>Year</u> 11/12	Principal Amt Outstanding \$7,215,000	Minimum Bond Reserve \$1,274,500	Capitalized <u>Interest</u> \$0	Bond Reserve Fund \$1,298,620	<u>Issuance Cost</u> \$0	
C. TEETER	PLAN	D. INVESTMENT C	CONTRACT (Current Yea	ar Only)	E. PROFESSIONAL	SERVICE FEE (Current Year Only)
		Maturity	Commission	Interest		Service
Teeter Plan P	articipant	<u>Date</u>	<u>Amount</u>	<u>Earn</u>	Type of Service	<u>Amount</u>
Y			NR	NR	Trustee	\$2,000
					Consultant	\$20,086

			Purchase or	Loan Amount		Current Year	Delin	quency	
Type	<u>Issuer</u>	Date of Loan	Loan Amount	Outstanding	CDIAC Nbr	Admin Fees	Rate	Reported	Tax Type
Purchase	Stockton Public Financing Authority CFD		\$17,890,000.00		1997-0825	\$12,693.08			
Purchase	Stockton		\$7,055,000.00		1997-0826	\$9,392.92			
		Total	\$24,945,000.00	\$0.00					

2012 MARKS ROOS FISCAL STATUS REPORT

<u>Date</u>	Amount(s)	Issuing Entity, County, Type of Debt, Purpose	Rating(s) Enhancmt	Type of Sale	Role Participant	Maturity Date/ <u>Type</u>	<u>Interest</u>
04-23-1997	\$17,890,000	Stockton Public Financing Authority CFD No 90-4 San Joaquin CDIAC Number: 1997-0825 Limited tax obligation bond Multiple Capital Improvements, Public Works Spanos Park Refunding	NR	Neg	(BC) Orrick Herrington (PU) Stockton PFA (TR) First Trust of CA	09-02-16 Serial	TIC: NIC:6.125

LOCAL OBLIGOR INFORMATION

A. FUND BA	ALANCES					B. DELINQUENCY	C. TEETER PLAN
					Authority		
	Principal Amt	Minimum Bond	Capitalized	Bond Reserve	Reserve		
<u>Year</u>	Outstanding	Reserve	Interest	Fund	Fund (%)	Rate(%)	Teeter Plan Participant
11/12	\$6,250,000	\$0	\$0	\$0		0.68	Y

Issuing Authority	CDIAC Nbr	Principal Amt
Stockton Public Financing Authority	2007-0702	\$12,745,000.00

2012 MARKS ROOS FISCAL STATUS REPORT

<u>Date</u>	Amount(s)	Issuing Entity, <u>County, Type of Debt, Purpose</u>	Rating(s) Enhancmt	Type of <u>Sale</u>	f <u>Role Participant</u>	Maturity Date/ <u>Type</u>	<u>Interest</u>
04-23-1997	\$7,055,000	Stockton San Joaquin CDIAC Number: 1997-0826 Special assessment bond Multiple Capital Improvements, Public Works Spanos Park ReAD 91-R Refunding	NR	Neg	(BC) Orrick Herrington (PU) Stockton PFA (TR) First Trust of CA	09-02-16 Serial	TIC: NIC:6.125

LOCAL OBLIGOR INFORMATION

A. FUND BA	LANCES				Anthonity	B. DELINQUENCY	C. TEETER PLAN
	Principal Amt	Minimum Bond	Capitalized	Bond Reserve	Authority Reserve		
<u>Year</u>	Outstanding	Reserve	<u>Interest</u>	Fund	Fund (%)	Rate(%)	Teeter Plan Participant
11/12	\$1,515,000	\$0	\$0	\$0		0.35	Y

Issuing Authority	CDIAC Nbr	Principal Amt
Stockton Public Financing Authority	2007-0702	\$12,745,000.00

2012 MARKS ROOS FISCAL STATUS REPORT

		Issuing Entity,	Rating(s)	Type of	f	Maturity Date/	
<u>Date</u>	Amount(s)	County, Type of Debt, Purpose	Enhancmt	<u>Sale</u>	Role Participant	Type	Interest
01-22-2002	\$4,500,000	Tracy Operating Partnership Joint Powers Authority San Joaquin CDIAC Number: 2002-0060 Revenue bond Street Construction and Improvements AD No 94-1	NR	Neg	(BC) Jones Hall (TR) BNY Mellon Capital (UW) Stone & Youngberg	09-02-21 Comb	TIC: 5.986 NIC:

YEARLY FISCAL STATUS REPORT INFORMATION

A. FUND BALANCES	B. ISSUANCE FEE
A. FUND BALANCES	B. ISSUANCE F

<u>Year</u> 11/12	Principal Amt Outstanding \$2,945,000	Minimum Bond <u>Reserve</u> \$415,000	Capitalized <u>Interest</u> \$0	Bond Reserve <u>Fund</u> \$374,204	<u>Issuance Cost</u> \$0			
C. TEETER PLAN		D. INVESTMENT CONTRACT (Current Year Only)			E. PROFESSIONAL SERVICE FEE (Current Year Only)			
		Maturity Commission		Interest	Service			
Teeter Plan P	articipant	<u>Date</u>	Amount	<u>Earn</u>	Type of Service	<u>Amount</u>		
Y			NR	NR	Consultant	\$3,731		
					Fiscal Agent	\$2,500		

			Purchase or		Loan Amount		Current Year	Delin	quency		
	Type	<u>Issuer</u>	Date of Loan	Loan Amount	Outstanding	CDIAC Nbr	Admin Fees	Rate	Reported	Tax Type	
	Purchase	Tracy		\$4,150,000.00		2002-0061	\$6,230.92				
			Total	\$4,150,000.00	\$0.00						

2012 MARKS ROOS FISCAL STATUS REPORT

D. (Issuing Entity,	Rating(s) Enhancmt	Type of		Maturity Date/	Interest
<u>Date</u>	Amount(s)	County, Type of Debt, Purpose	Elliancint	<u>Sale</u>	Role Participant	Type	<u>Interest</u>
01-22-2002	\$4,150,000	Tracy San Joaquin CDIAC Number: 2002-0061 Special assessment bond Street Construction and Improvements ReAD No 94-1 Federally Taxable State Taxable Refunding	NR	Neg	(BC) Jones Hall (TR) BNY Mellon Capital (UW) Tracy Oper Ptrs JPA	09-02-21 Comb	TIC: 6.764 NIC:

LOCAL OBLIGOR INFORMATION

A. FUND BALANCES						B. DELINQUENCY	C. TEETER PLAN
					Authority	-	
	Principal Amt	Minimum Bond	Capitalized	Bond Reserve	Reserve		
Year	Outstanding	Reserve	Interest	Fund	Fund (%)	Rate(%)	Teeter Plan Participant
11/12	\$2,845,000	\$415,000	\$0	\$374,204		5.3	Y

D. AUTHORITY

Issuing AuthorityCDIAC NbrPrincipal AmtTracy Operating Partnership Joint Powers Authority2002-0060\$4,500,000.00

2012 MARKS ROOS FISCAL STATUS REPORT

Consultant

\$6,561

<u>Date</u>	Amount(s)	Issuing Entity, County, Type of Debt, Purpose	Rating(s) Enhancmt	Type of <u>Sale</u>	Role Participant	Maturity Date/ <u>Type</u>	<u>Interest</u>
07-17-2003	\$11,070,000	Tracy Operating Partnership Joint Powers Authority San Joaquin CDIAC Number: 2003-0740 Revenue bond Multiple Capital Improvements, Public Works Sr Series A Refunding	S:AAA M:Aaa Ins	Comp	(BC) Jones Hall (FA) The PFM Group (EN) Ambac (TR) BNY Mellon Capital (UW) Morgan Stanley Dean	09-02-22 Serial	TIC: 4.364 NIC:

YEARLY FISCAL STATUS REPORT INFORMATION

<u>Year</u> 11/12	Principal Amt Outstanding \$6,425,000	Minimum Bond <u>Reserve</u> \$856,516	Capitalized <u>Interest</u> \$0	Bond Reserve Fund \$990,328	<u>Issuance Cost</u> \$0			
C. TEETER PLAN		D. INVESTMENT CONTRACT (Current Year Only)			E. PROFESSIONAL SERVICE FEE (Current Year Only)			
		Maturity	Commission	Interest		Service		
Teeter Plan Participant		<u>Date</u>	<u>Amount</u>	<u>Earn</u>	Type of Service	<u>Amount</u>		
Y			NR	NR	Trustee	\$12,500		

			Purchase or	Loan Amount		Current Year	Delin	quency	
Type	<u>Issuer</u>	Date of Loan	Loan Amount	Outstanding	CDIAC Nbr	Admin Fees	Rate	Reported	Tax Type
Purchase	Tracy		\$10,545,000.00		1999-1605	\$19,060.72			
Purchase	Tracy Operating Partnership Joint Powers		\$535,000.00		2003-0741				
		Total	\$11,080,000.00	\$0.00					

2012 MARKS ROOS FISCAL STATUS REPORT

<u>Date</u>	Amount(s)	Issuing Entity, <u>County, Type of Debt, Purpose</u>	Rating(s) Enhancmt	Type of <u>Sale</u>	Role Participant	Maturity Date/ <u>Type</u>	<u>Interest</u>
07-17-2003	\$535,000	Tracy Operating Partnership Joint Powers Authority San Joaquin CDIAC Number: 2003-0741 Revenue bond Multiple Capital Improvements, Public Works Jr Series B Refunding	NR	Comp	(BC) Jones Hall (FA) The PFM Group (TR) BNY Mellon Capital (UW) Morgan Stanley Dean	09-02-22 Serial	TIC: 5.258 NIC:

YEARLY FISCAL STATUS REPORT INFORMATION

A. FUND BALANCES	B. ISSUANCE FEE

	Principal Amt	Minimum Bond	Capitalized	Bond Reserve				
<u>Year</u>	Outstanding	Reserve	Interest	<u>Fund</u>	Issuance Cost			
11/12	\$325,000	\$50,940	\$0	\$60,259	\$0			
C. TEETER PLAN		D. INVESTMENT CONTRACT (Current Year Only)			E. PROFESSIONAL SERVICE FEE (Current Year Only)			
		Maturity	Commission	Interest	Service			
Teeter Plan P	articipant	<u>Date</u>	<u>Amount</u>	<u>Earn</u>	Type of Service	<u>Amount</u>		
Y			NR	NR	Trustee	\$12,500		
					Consultant	\$6,561		

2012 MARKS ROOS FISCAL STATUS REPORT

		Issuing Entity,	Rating(s)	Type of		Maturity Date/	T
<u>Date</u>	Amount(s)	County, Type of Debt, Purpose	Enhancmt	<u>Sale</u>	Role Participant	<u>Type</u>	<u>Interest</u>
07-09-1999	\$10,545,000	Tracy San Joaquin CDIAC Number: 1999-1605 Special assessment bond Multiple Capital Improvements, Public Works I-205 ReAD Federally Taxable State Taxable Refunding	NR	Neg	(BC) Jones Hall (TR) BNY Mellon Capital (UW) Tracy Oper Ptrs JPA	09-02-22 Serial	TIC: NIC:6.972

LOCAL OBLIGOR INFORMATION

A. FUND BALANCES		B. DELINQUENCY	C. TEETER PLAN
	Authority		

	Principal Amt	Minimum Bond	Capitalized	Bond Reserve	Reserve		
<u>Year</u>	Outstanding	Reserve	Interest	Fund	Fund (%)	Rate(%)	Teeter Plan Participant
11/12	\$6,285,000	\$0	\$0	\$0		0.68	Y

Issuing Authority	CDIAC Nbr	Principal Amt
Tracy Operating Partnership Joint Powers Authority	2003-0740	\$11,070,000.00

2012 MARKS ROOS FISCAL STATUS REPORT

<u>Date</u>	Amount(s)	Issuing Entity, <u>County, Type of Debt, Purpose</u>	Rating(s) Enhancmt	Type of Sale	Role Participant	Maturity Date/ <u>Type</u>	<u>Interest</u>
07-17-2003	\$9,930,000	Tracy Operating Partnership Joint Powers Authority San Joaquin CDIAC Number: 2003-0742 Revenue bond Multiple Capital Improvements, Public Works AD No 87-3 Sr Series C Refunding	S:AAA M:Aaa Ins	Comp	(BC) Jones Hall (FA) The PFM Group (EN) FSA (TR) BNY Mellon Capital (UW) Citigroup Global Markets	09-02-11 Serial	TIC: 3.142 NIC:

YEARLY FISCAL STATUS REPORT INFORMATION

A. FUND BALANCES	B. ISSUANCE FEE
------------------	-----------------

<u>Year</u> 11/12	Principal Amt Outstanding \$0	Minimum Bond <u>Reserve</u> \$0	Capitalized <u>Interest</u> \$0	Bond Reserve Fund \$0	<u>Issuance Cost</u> \$0
C. TEETER PLAN		D. INVESTMENT CONTRACT (Current Year Only)		Year Only)	E. PROFESSIONAL SERVICE FEE (Current Year Only)

Maturity Commission Interest Service

			Purchase or	Loan Amount		Current Year	Delin	quency	
Type	<u>Issuer</u>	Date of Loan	Loan Amount	Outstanding	CDIAC Nbr	Admin Fees	Rate	Reported	Tax Type
Purchase	Tracy		\$14,925,000.00		1997-0424				
Purchase	Tracy Operating Partnership Joint Powers		\$2,330,000.00		2003-0743				
		Total	\$17,255,000.00	\$0.00					

2012 MARKS ROOS FISCAL STATUS REPORT

<u>Date</u>	Amount(s)	Issuing Entity, County, Type of Debt, Purpose	Rating(s) <u>Enhancmt</u>	Type of <u>Sale</u>	Role Participant	Maturity Date/ <u>Type</u>	<u>Interest</u>
07-17-2003	\$2,330,000	Tracy Operating Partnership Joint Powers Authority San Joaquin CDIAC Number: 2003-0743 Revenue bond Multiple Capital Improvements, Public Works AD No 87-3 Jr Series D Refunding	NR	Comp	(BC) Jones Hall (FA) The PFM Group (TR) BNY Mellon Capital (UW) Citigroup Global Markets	09-01-11 Serial	TIC: 3.827 NIC:

YEARLY FISCAL STATUS REPORT INFORMATION

A. FUND BALANCES B. IS

	Principal Amt	Minimum Bond	Capitalized	Bond Reserve		
Year	Outstanding	Reserve	Interest	<u>Fund</u>	Issuance Cost	
11/12	\$0	\$0	\$0	\$0	\$0	
С. ТЕЕТЕГ	R PLAN	D. INVESTMENT	CONTRACT (Current Y	Year Only)	E. PROFESSIONAL	SERVICE FEE (Current Year Only)
		Maturity	Commission	Interest		Service
Teeter Plan	Participant	<u>Date</u>	Amount	<u>Earn</u>	Type of Service	<u>Amount</u>
V			NR	ND		

2012 MARKS ROOS FISCAL STATUS REPORT

<u>Date</u>	Amount(s)	Issuing Entity, <u>County, Type of Debt, Purpose</u>	Rating(s) Enhancmt	Type of Sale	Role Participant	Maturity Date/ <u>Type</u>	<u>Interest</u>
06-03-1997	\$14,925,000	Tracy San Joaquin CDIAC Number: 1997-0424 Special assessment bond Water Supply, Storage, Distribution AD No 87-3 Refunding	NR	Neg	(BC) Jones Hall Hill (TR) First Trust of CA (UW) Tracy Oper Ptrs JPA	09-02-11 Serial	TIC: NIC:7.486

LOCAL OBLIGOR INFORMATION

A. FUND BALANCES	Authority	B. DELINQUENCY	C. TEETER PLAN

	Principal Amt	Minimum Bond	Capitalized	Bond Reserve	Reserve		
<u>Year</u>	Outstanding	Reserve	<u>Interest</u>	Fund	Fund (%)	Rate(%)	Teeter Plan Participant
11/12	\$0	\$0	\$0	\$0		0.05	Y

Issuing Authority	CDIAC Nbr	Principal Amt
Tracy Operating Partnership Joint Powers Authority	2003-0742	\$9,930,000.00

2012 MARKS ROOS FISCAL STATUS REPORT

<u>Date</u>	Amount(s)	Issuing Entity, County , Type of Debt, Purpose	Rating(s) <u>Enhancmt</u>	Type of Sale	Role Participant	Maturity Date/ <u>Type</u>	<u>Interest</u>
08-04-2005	\$73,555,000	Tracy Operating Partnership Joint Powers Authority San Joaquin CDIAC Number: 2005-1320	M:Aaa	Comp	(BC) Jones Hall(FA) John C Fitzgerald & Assoc(EN) Ambac	08-01-35 Comb	TIC: NIC:4.306
		Revenue bond Multiple Capital Improvements, Public Works Sr Lien Series A & Jr Lien Series B	Ins		(TR) The Bank of NY Trust Co (UW) UBS Financial Services		

YEARLY FISCAL STATUS REPORT INFORMATION

A. FUND BALANCES	B. ISSUANCE FEE

<u>Year</u> 11/12	Principal Amt Outstanding \$59,825,000	Minimum Bond <u>Reserve</u> \$1,313,737	Capitalized <u>Interest</u> \$0	Bond Reserve <u>Fund</u> \$2,850,339	<u>Issuance Cost</u> \$0		
C. TEETER	PLAN	D. INVESTMENT	CONTRACT (Current	Year Only)	E. PROFESSIONAL	SERVICE FEE (Curre	nt Year Only)
		Maturity	Commission	Interest		Service	
Teeter Plan l	<u>Participant</u>	Date	<u>Amount</u>	<u>Earn</u>	Type of Service	<u>Amount</u>	
Y			NR	NR	Trustee	\$5,300	
					Consultant	\$11,101	

			Purchase or	Loan Amount		Current Year	Delin	quency	
Type	<u>Issuer</u>	Date of Loan	Loan Amount	Outstanding	CDIAC Nbr	Admin Fees	Rate	Reported	Tax Type
Purchas	e Tracy CFD No 98-1		\$65,945,000.00		2005-1432	\$9,942.32			
Purchas	e Tracy CFD No 98-3		\$3,660,000.00		2005-1433	\$6,458.46			
		Total	\$69,605,000.00	\$0.00					

2012 MARKS ROOS FISCAL STATUS REPORT

<u>Date</u>	Amount(s)	Issuing Entity, <u>County, Type of Debt, Purpose</u>	Rating(s) <u>Enhancmt</u>	Type of	f <u>Role Participant</u>	Maturity Date/ <u>Type</u>	<u>Interest</u>
08-04-2005	\$65,945,000	Tracy CFD No 98-1 San Joaquin CDIAC Number: 2005-1432 Limited tax obligation bond Multiple Capital Improvements, Public Works Plan C Properties Refunding	NR	Neg	(BC) Jones Hall (FA) John C Fitzgerald & Assoc (PU) Tracy Oper Ptrs JPA (TR) The Bank of NY Trust Co	08-01-28 Serial	TIC: NIC:5.192

LOCAL OBLIGOR INFORMATION

A. FUND BAI	LANCES					B. DELINQUENCY	C. TEETER PLAN
					Authority	-	
	Principal Amt	Minimum Bond	Capitalized	Bond Reserve	Reserve		
Year	Outstanding	Reserve	Interest	Fund	Fund (%)	<u>Rate(%)</u>	Teeter Plan Participant
11/12	\$57,365,000	\$1,110,593	\$0	\$2,546,799	84.54	1.11	Y

Issuing Authority	CDIAC Nbr	Principal Amt
Tracy Operating Partnership Joint Powers Authority	2005-1320	\$73,555,000.00

2012 MARKS ROOS FISCAL STATUS REPORT

<u>Date</u>	Amount(s)	Issuing Entity, County, Type of Debt, Purpose	Rating(s) <u>Enhancmt</u>	Type of	f <u>Role Participant</u>	Maturity Date/ <u>Type</u>	<u>Interest</u>
08-04-2005	\$3,660,000	Tracy CFD No 98-3 San Joaquin CDIAC Number: 2005-1433 Limited tax obligation bond Multiple Capital Improvements, Public Works Plan C Development Agreements Refunding	NR	Neg	(BC) Jones Hall (FA) John C Fitzgerald & Assoc (PU) Tracy Oper Ptrs JPA (TR) The Bank of NY Trust Co	08-01-35 Serial	TIC: NIC:5.1

LOCAL OBLIGOR INFORMATION

A. FUND BA	ALANCES				Authority	B. DELINQUENCY	C. TEETER PLAN
	Principal Amt	Minimum Bond	Capitalized	Bond Reserve	Reserve		
<u>Year</u>	Outstanding	Reserve	<u>Interest</u>	<u>Fund</u>	Fund (%)	Rate(%)	Teeter Plan Participant
11/12	\$2,785,000	\$203,144	\$0	\$311,206	15.46	1.03	Y

<u>Issuing Authority</u>	CDIAC Nbr	Principal Amt
Tracy Operating Partnership Joint Powers Authority	2005-1320	\$73,555,000.00

2012 MARKS ROOS FISCAL STATUS REPORT

<u>Date</u>	Amount(s)	Issuing Entity, County, Type of Debt, Purpose	Rating(s) <u>Enhancmt</u>	Type of <u>Sale</u>	Role Participant	Maturity Date/ <u>Type</u>	<u>Interest</u>
12-14-2005	\$14,965,000	Tracy Operating Partnership Joint Powers Authority San Joaquin CDIAC Number: 2005-1853 Revenue bond Multiple Capital Improvements, Public Works CFD No 2000-1	S:AAA Ins	Neg	(BC) Jones Hall (EN) Ambac (TR) The Bank of NY Trust Co (UW) Stone & Youngberg	09-01-35 Comb	TIC: NIC:4.686

YEARLY FISCAL STATUS REPORT INFORMATION

A. FUND BALANCES	B. ISSUANCE FEE
A. FUND BALANCES	B. ISSUANCE F

<u>Year</u> 11/12	Principal Amt Outstanding \$13,525,000	Minimum Bond <u>Reserve</u> \$1,108,355	Capitalized <u>Interest</u> \$0	Bond Reserve <u>Fund</u> \$1,636,019	<u>Issuance Cost</u> \$0				
C. TEETER PLAN		D. INVESTMENT	D. INVESTMENT CONTRACT (Current Year Only)			E. PROFESSIONAL SERVICE FEE (Current Year Only)			
		Maturity	Commission	Interest		Service			
Teeter Plan Pa	articipant	<u>Date</u>	Amount	<u>Earn</u>	Type of Service	<u>Amount</u>			
Y			NR	NR	Consultant	\$4,659			
					Fiscal Agent	\$2,100			

			Purchase or	Loan Amount		Current Year	Delin	quency	
Type	<u>Issuer</u>	Date of Loan	Loan Amount	Outstanding	CDIAC Nbr	Admin Fees	Rate	Reported	Tax Type
Purchase	Tracy CFD No 2000-1		\$14,585,000.00		2005-2040	\$6,759.24			
		Total	\$14,585,000.00	\$0.00					



2012 MARKS ROOS FISCAL STATUS REPORT

<u>Date</u>	Amount(s)	Issuing Entity, County, Type of Debt, Purpose	Rating(s) Enhancmt	Type of Sale	f <u>Role Participant</u>	Maturity Date/ <u>Type</u>	<u>Interest</u>
12-14-2005	\$14,585,000	Tracy CFD No 2000-1 San Joaquin CDIAC Number: 2005-2040 Limited tax obligation bond Multiple Capital Improvements, Public Works Presidio Planning Area	NR	Neg	(BC) Jones Hall (PU) Tracy Oper Ptrs JPA (TR) The Bank of NY Trust Co	09-01-35 Serial	TIC: 4.799 NIC:

LOCAL OBLIGOR INFORMATION

A. FUND BALANCES		B. DELINQUENCY	C. TEETER PLAN
	Authority	•	

	Principal Amt	Minimum Bond	Capitalized	Bond Reserve	Reserve		
<u>Year</u>	Outstanding	Reserve	<u>Interest</u>	Fund	Fund (%)	Rate(%)	Teeter Plan Participant
11/12	\$13,155,000	\$1,115,837	\$0	\$1,636,019	100	1.64	Y

Issuing Authority	CDIAC Nbr	Principal Amt
Tracy Operating Partnership Joint Powers Authority	2005-1853	\$14,965,000.00

2012 MARKS ROOS FISCAL STATUS REPORT

Data	Amount(s)	Issuing Entity, County, Type of Debt, Purpose	Rating(s) Enhancmt	Type of	Role Participant	Maturity Date/ <u>Type</u>	<u>Interest</u>
<u>Date</u>	Amount(s)	County, Type of Debt, I in pose	Emianeme	Baic	Kole I articipant	<u>1,7pc</u>	merest
11-09-2011	\$13,685,000	Tracy Operating Partnership Joint Powers Authority San Joaquin CDIAC Number: 2011-1420 Revenue bond Multiple Capital Improvements, Public Works CFD 99-2 & ReAD No 2011-1 Series A	NR	Neg	(BC) Jones Hall (TR) The Bank of NY Mellon (UW) Stone & Youngberg	09-02-27 Serial	TIC: 4.736 NIC:

YEARLY FISCAL STATUS REPORT INFORMATION

A. FUND BALANCES	B. ISSUANCE FEE
A. FUND BALANCES	B. ISSUANCE F

<u>Year</u> 11/12	Principal Amt Outstanding \$13,685,000	Minimum Bond <u>Reserve</u> \$0	Capitalized <u>Interest</u> \$0	Bond Reserve Fund \$0	<u>Issuance Cost</u> \$150,051		
C. TEETER PLAN		D. INVESTMENT CONTRACT (Current Year Only)			E. PROFESSIONAL SERVICE FEE (Current Year Only		
	Maturity		Commission	Interest		Service	
Teeter Plan P	<u>Participant</u>	<u>Date</u>	Amount	<u>Earn</u>	Type of Service	<u>Amount</u>	
Y			NR	NR	Trustee	\$6,350	
					Consultant	\$10,424	

			Purchase or	Loan Amount		Current Year	nt Year Delinquency		
Type	<u>Issuer</u>	Date of Loan	Loan Amount	Outstanding	CDIAC Nbr	Admin Fees	Rate	Reported	Tax Type
Purchase	Tracy CFD No 99-2		\$10,560,000.00		2011-1418	\$8,414.20			
Purchase	Tracy		\$2,220,000.00		2011-1419				
		Total	\$12,780,000.00	\$0.00					

2012 MARKS ROOS FISCAL STATUS REPORT

		Issuing Entity,	Rating(s)	Type of		Maturity Date/	
<u>Date</u>	Amount(s)	County, Type of Debt, Purpose	Enhancmt	Sale	Role Participant	Type	<u>Interest</u>
11-09-2011	\$10,560,000	Tracy CFD No 99-2 San Joaquin CDIAC Number: 2011-1418 Limited tax obligation bond Multiple Capital Improvements, Public Works S MacArthur Series A Federally Taxable Refunding	NR	Comp	(BC) Jones Hall (PU) Tracy Oper Ptrs JPA (TR) The Bank of NY Mellon	09-01-27 Serial	TIC: 5.887 NIC:

LOCAL OBLIGOR INFORMATION

A. FUND BALANCES		B. DELINQUENCY	C. TEETER PLAN
	Authority		

	Principal Amt	Minimum Bond	Capitalized	Bond Reserve	Reserve		
<u>Year</u>	Outstanding	Reserve	<u>Interest</u>	Fund	Fund (%)	Rate(%)	Teeter Plan Participant
11/12	\$10,560,000	\$913,177	\$0	\$913,177		1.14	Y

<u>Issuing Authority</u>	CDIAC Nbr	Principal Amt
Tracy Operating Partnership Joint Powers Authority	2011-1420	\$13,685,000.00

2012 MARKS ROOS FISCAL STATUS REPORT

<u>Date</u>	Amount(s)	Issuing Entity, County, Type of Debt, Purpose	Rating(s) Enhancmt	Type of <u>Sale</u>	Role Participant	Maturity Date/ <u>Type</u>	Interest
11-09-2011	\$2,220,000	Tracy San Joaquin CDIAC Number: 2011-1419 Special assessment bond Multiple Capital Improvements, Public Works ReAD No 2011-1 Morrison Homes:Heartland Three Federally Taxable Refunding	NR	Comp	(BC) Jones Hall (TR) The Bank of NY Mellon (UW) Tracy Oper Ptrs JPA	09-02-25 Comb	TIC: 5.798 NIC:

LOCAL OBLIGOR INFORMATION

A. FUND BA	ALANCES				Authority	B. DELINQUENCY	C. TEETER PLAN
<u>Year</u> 11/12	Principal Amt Outstanding \$2,220,000	Minimum Bond Reserve \$192,225	Capitalized <u>Interest</u> \$0	Bond Reserve <u>Fund</u> \$192,225	Reserve Fund (%)	<u>Rate(%)</u> 1.49	<u>Teeter Plan Participant</u> Y
D ATTENDE	N T (P Y)						

<u>Issuing Authority</u>	CDIAC Nbr	Principal Amt
Tracy Operating Partnership Joint Powers Authority	2011-1420	\$13,685,000.00

2012 MARKS ROOS FISCAL STATUS REPORT

<u>Date</u>	Amount(s)	Issuing Entity, County, Type of Debt, Purpose	Rating(s) <u>Enhancmt</u>	Type of <u>Sale</u>	r <u>Role Participant</u>	Maturity Date/ <u>Type</u>	<u>Interest</u>
05-12-2011	\$22,750,000	San Luis Obispo County Financing Authority San Luis Obispo CDIAC Number: 2010-1587 Public enterprise revenue bond Water Supply, Storage, Distribution Lopez Dam Imp Series A Refunding	S:AA+/A+ M:Aa3 Ins	Neg	(BC) Fulbright & Jaworski (FA) The PFM Group (EN) Assured Guaranty Corp (TR) US Bank NA (UW) Wedbush Securities Inc	08-01-30 Comb	TIC: NIC:4.634

YEARLY FISCAL STATUS REPORT INFORMATION

A. FUND BALANCES B.	B. ISSUANCE FEE
---------------------	-----------------

<u>Year</u>	Principal Amt Outstanding	Minimum Bond <u>Reserve</u>	Capitalized <u>Interest</u>	Bond Reserve <u>Fund</u>	Issuance Cost	
11/12	\$21,665,000	\$0	\$0	\$0	\$0	
C. TEETER	PLAN	D. INVESTMENT C	ONTRACT (Current Year	Only)	E. PROFESSIONAL S	ERVICE FEE (Current Year Only)
		Maturity	Commission	Interest		Service
Teeter Plan P	Participant	<u>Date</u>	<u>Amount</u>	<u>Earn</u>	Type of Service	Amount
Y			NR	NR	Fiscal Agent	\$2,420

F. LOCAL OBLIGORS

			Purchase or	Loan Amount		Current Year	Delir	quency	
Type	<u>Issuer</u>	Date of Loan	Loan Amount	Outstanding	CDIAC Nbr	Admin Fees	Rate	Reported	Tax Type
Loan	San Luis Obispo County	05-12-2011	\$11,990,000.00	\$11,420,000.00		\$770.00	0		
Purchase	San Luis Obispo County Flood Control &		\$10,760,000.00		2010-1586	\$1,650.00			
		Total	\$22,750,000.00	\$11,420,000.00					

2012 MARKS ROOS FISCAL STATUS REPORT

<u>Date</u>	Amount(s)	Issuing Entity, <u>County, Type of Debt, Purpose</u>	Rating(s) Enhancmt	Type of <u>Sale</u>	Role Participant	Maturity Date/ <u>Type</u>	Interest
05-12-2011	\$10,760,000	San Luis Obispo County Flood Control & Water Conservation District San Luis Obispo CDIAC Number: 2010-1586 General obligation bond Water Supply, Storage, Distribution Zone 3 Series A Refunding	S:AA+ M:Aa3	Neg	(BC) Fulbright & Jaworski (FA) The PFM Group (EN) Assured Guaranty Corp (TR) US Bank NA (UW) San Luis Obispo Co FA	08-01-30 Comb	TIC: NIC:4.634

LOCAL OBLIGOR INFORMATION

A. FUND BALANCES						B. DELINQUENCY	C. TEETER PLAN
					Authority	-	
	Principal Amt	Minimum Bond	Capitalized	Bond Reserve	Reserve		
<u>Year</u>	Outstanding	Reserve	Interest	Fund	Fund (%)	Rate(%)	Teeter Plan Participant
11/12	\$10,245,000	\$0	\$0	\$0		0	Y

<u>Issuing Authority</u>	CDIAC Nbr	Principal Amt
San Luis Obispo County Financing Authority	2010-1587	\$22,750,000.00

2012 MARKS ROOS FISCAL STATUS REPORT

Issuance Cost

<u>Date</u>	Amount(s)	Issuing Entity, County, Type of Debt, Purpose	Rating(s) Enhancmt	Type of <u>Sale</u>	Role Participant	Maturity Date/ <u>Type</u>	<u>Interest</u>
02-22-2001	\$26,300,000	Brisbane Public Financing Authority San Mateo CDIAC Number: 2000-1660 Revenue bond Redevelopment, Multiple Purposes Community RDA Area No 1	NR	Neg	(BC) Quint & Thimmig (FA) Urban Futures (TR) US Trust Co of CA (UW) US Bancorp Piper	05-01-26 Comb	TIC: 5.96 NIC:

YEARLY FISCAL STATUS REPORT INFORMATION

A. FUND BALANCES

B. ISSUANCE FEE

 Year
 Outstanding
 Reserve
 Interest
 Fund

 11/12
 \$18,900,000
 \$2,033,770
 \$0
 \$2,064,995

C. TEETER PLAN D. INVESTMENT CONTRACT (Current Year Only) E. PROFESSIONAL SERVICE FEE (Current Year Only)

Maturity Commission Interest Service Amount

Teeter Plan ParticipantDateAmountEarnType of ServiceAmountNNRNR

F. LOCAL OBLIGORS

			Purchase or	Loan Amount		Current Year	Delin	quency	
Type	<u>Issuer</u>	Date of Loan	Loan Amount	Outstanding	CDIAC Nbr	Admin Fees	Rate	Reported	Tax Type
Purchase	Brisbane Public Financing Authority		\$8,935,000.00		2000-1661				
Purchase	Brisbane		\$7,450,000.00		2001-0191	\$41,691.90			
		Total	\$16,385,000.00	\$0.00					

2012 MARKS ROOS FISCAL STATUS REPORT

<u>Date</u>	Amount(s)	Issuing Entity, County, Type of Debt, Purpose	Rating(s) <u>Enhancmt</u>	Type of Sale	f <u>Role Participant</u>	Maturity Date/ <u>Type</u>	<u>Interest</u>
02-22-2001	\$8,935,000	Brisbane Public Financing Authority San Mateo CDIAC Number: 2000-1661 Revenue bond Multiple Capital Improvements, Public Works Marina Blvd & Lagoon Rd Local ID 79-1	NR	Neg	(BC) Quint & Thimmig (FA) Urban Futures (TR) US Trust Co of CA (UW) US Bancorp Piper	09-02-15 Serial	TIC: 5.33 NIC:

YEARLY FISCAL STATUS REPORT INFORMATION

A. FUND BALANCES

B. ISSUANCE FEE

<u>Year</u> 11/12	Principal Amt Outstanding \$4,195,000	Minimum Bond <u>Reserve</u> \$714,800	Capitalized <u>Interest</u> \$0	Bond Reserve <u>Fund</u> \$786,181	<u>Issuance Cost</u> \$0
C. TEETER PLAN		D. INVESTMENT	D. INVESTMENT CONTRACT (Current		E. PROFESSIONAL SERVICE FEE (Current Year Only)
		Maturity	Commission	Interest	Service

2012 MARKS ROOS FISCAL STATUS REPORT

<u>Date</u>	Amount(s)	Issuing Entity, <u>County, Type of Debt, Purpose</u>	Rating(s) Enhancmt	Type of <u>Sale</u>	Role Participant	Maturity Date/ <u>Type</u>	<u>Interest</u>
02-22-2001	\$7,450,000	Brisbane San Mateo CDIAC Number: 2001-0191 Special assessment bond Multiple Capital Improvements, Public Works LID 79-1 ReAD Refunding	NR	Neg	(BC) Quint & Thimmig (FA) Brad Kerwin & Assoc (PU) Brisbane PFA	09-02-15 Serial	TIC: 5.33 NIC:

LOCAL OBLIGOR INFORMATION

A. FUND BA	LANCES					B. DELINQUENCY	C. TEETER PLAN
					Authority	-	
	Principal Amt	Minimum Bond	Capitalized	Bond Reserve	Reserve		
<u>Year</u>	Outstanding	Reserve	Interest	Fund	Fund (%)	Rate(%)	Teeter Plan Participant
11/12	\$3,430,000	\$0	\$0	\$0		0	N

Issuing Authority	CDIAC Nbr	Principal Amt
Brisbane Public Financing Authority	2000-1660	\$26,300,000.00

2012 MARKS ROOS FISCAL STATUS REPORT

Issuance Cost

<u>Date</u>	Amount(s)	Issuing Entity, <u>County, Type of Debt, Purpose</u>	Rating(s) Enhancmt	Type of <u>Sale</u>	Role Participant	Maturity Date/ <u>Type</u>	<u>Interest</u>
01-11-2007	\$9,995,000	Jefferson Elementary School Facilities Financing Authority San Mateo CDIAC Number: 2007-0003 Revenue bond K-12 School Facility	M:Aaa/A1	Neg	(BC) Jones Hall (EN) MBIA Corp (TR) US Bank NA (UW) Piper Jaffray & Co	09-01-22 Comb	TIC: 4.94 NIC:

YEARLY FISCAL STATUS REPORT INFORMATION

A. FUND BALANCES

B. ISSUANCE FEE

NR

YearOutstanding
11/12Reserve
\$8,710,000Minimum Bond
ReserveCapitalized
Interest
\$0Bond Reserve
Fund
\$0\$0\$0\$0

C. TEETER PLAN D. INVESTMENT CONTRACT (Current Year Only) E. PROFESSIONAL SERVICE FEE (Current Year Only)

Maturity Commission Interest Service

<u>Date</u> Amount Earn Type of Service Amount

NR

Y

F. LOCAL OBLIGORS

Teeter Plan Participant

			Purchase or	Loan Amount		Current Year	Delir	quency	
Type	<u>Issuer</u>	Date of Loan	Loan Amount	Outstanding	CDIAC Nbr	Admin Fees	Rate	Reported	Tax Type
Purchase	Jefferson Elementary School District		\$9,229,269.00		2007-0043				
		Total	\$9,229,269.00	\$0.00					

2012 MARKS ROOS FISCAL STATUS REPORT

<u>Date</u>	Amount(s)	Issuing Entity, County, Type of Debt, Purpose	Rating(s) Enhancmt	Type of Sale	Role Participant	Maturity Date/ <u>Type</u>	<u>Interest</u>
01-11-2007	\$9,229,269	Jefferson Elementary School District San Mateo CDIAC Number: 2007-0043 General obligation bond K-12 School Facility Refunding	NR	Neg	(BC) Jones Hall (TR) San Mateo Co (UW) Jefferson ESFFA San Mateo	09-01-22 Serial	TIC: NIC:4.025

LOCAL OBLIGOR INFORMATION

A. FUND BALANCES	B. DELINQUENCY	C. TEETER PLAN
------------------	----------------	----------------

	Principal Amt	Minimum Bond	Capitalized	Bond Reserve	Reserve		
<u>Year</u>	Outstanding	Reserve	Interest	Fund	Fund (%)	Rate(%)	Teeter Plan Participant
11/12	\$8,247,259	\$0	\$0	\$0		1.62	Y

Issuing Authority	CDIAC Nbr	Principal Amt
Jefferson Elementary School Facilities Financing Authority	2007-0003	\$9,995,000.00

2012 MARKS ROOS FISCAL STATUS REPORT

<u>Date</u>	Amount(s)	Issuing Entity, County, Type of Debt, Purpose	Rating(s) Enhancmt	Type of Sale	Role Participant	Maturity Date/ <u>Type</u>	<u>Interest</u>
10-12-2006	\$15,215,000	Ravenswood City School District School Facilities Financing Authority San Mateo CDIAC Number: 2006-1213 Revenue bond K-12 School Facility	S:AAA/BBB+ F:AAA/A- Ins	Neg	(BC) Orrick Herrington (FA) A M Peche (EN) Ambac (TR) US Bank NA (UW) Piper Jaffray & Co	08-15-22 Serial	TIC: NIC:4.201

YEARLY FISCAL STATUS REPORT INFORMATION

A. FUND BALANCES	B. ISSUANCE FEE

<u>Year</u> 11/12	Principal Amt Outstanding \$11,715,000	Minimum Bond <u>Reserve</u> \$0	Capitalized <u>Interest</u> \$0	Bond Reserve <u>Fund</u> \$0	<u>Issuance Cost</u> \$0		
C. TEETER	PLAN	D. INVESTMENT	CONTRACT (Current	Year Only)	E. PROFESSIONAL	SERVICE FEE (Curre	nt Year Only)
		Maturity	Commission	Interest		Service	
Teeter Plan l	<u>Participant</u>	Date	<u>Amount</u>	<u>Earn</u>	Type of Service	Amount	
Y			NR	NR	Disclosure	\$1,850	
					Trustee	\$1,250	

F. LOCAL OBLIGORS

			Purchase or	Loan Amount		Current Year	Delii	quency	
Type	Issuer	Date of Loan	Loan Amount	Outstanding	CDIAC Nbr	Admin Fees	Rate	Reported	Tax Type
Purchase	Ravenswood City School District		\$14,520,226.00		2006-1214				
		Total	\$14,520,226.00	\$0.00					

2012 MARKS ROOS FISCAL STATUS REPORT

<u>Date</u>	Amount(s)	Issuing Entity, County, Type of Debt, Purpose	Rating(s) Enhancmt	Type of <u>Sale</u>	Role Participant	Maturity Date/ <u>Type</u>	Interest
10-12-2006	\$14,520,226	Ravenswood City School District San Mateo CDIAC Number: 2006-1214 General obligation bond K-12 School Facility	NR	Neg	(BC) Orrick Herrington (FA) A M Peche (TR) US Bank NA (UW) Ravens City SD SFFA	08-01-22 Serial	TIC: NIC:5.127

Refunding

LOCAL OBLIGOR INFORMATION

A. FUND BA	ALANCES				Authority	B. DELINQUENCY	C. TEETER PLAN
	Principal Amt	Minimum Bond	Capitalized	Bond Reserve	Reserve		
<u>Year</u>	Outstanding	Reserve	Interest	Fund	Fund (%)	Rate(%)	Teeter Plan Participant
11/12	\$10,927,551	\$0	\$0	\$0		1.94	Y

<u>Issuing Authority</u>	CDIAC Nbr	Principal Amt
Ravenswood City School District School Facilities Financing Authority	2006-1213	\$15,215,000.00

2012 MARKS ROOS FISCAL STATUS REPORT

<u>Date</u>	Amount(s)	Issuing Entity, <u>County, Type of Debt, Purpose</u>	Rating(s) Enhancmt	Type of <u>Sale</u>	Role Participant	Maturity Date/ <u>Type</u>	Interest
10-13-2005	\$79,975,000	San Mateo-Foster City School Facilities Financing Authority San Mateo CDIAC Number: 2005-1732 Revenue bond Other, Multiple Educational Uses (Equipment, etc.)	S:AAA/AA- Ins	Neg	(BC) Orrick Herrington (EN) FSA (TR) US Bank NA (UW) Piper Jaffray & Co	08-15-23 Serial	TIC: 4.292 NIC:

YEARLY FISCAL STATUS REPORT INFORMATION

A. FUND BALANCES	B. ISSUANCE FEE
------------------	-----------------

	Principal Amt	Minimum Bond	Capitalized	Bond Reserve	
<u>Year</u> 11/12	Outstanding \$63,700,000	Reserve \$0	Interest \$0	<u>Fund</u> \$0	Issuance Cost \$0
11/12	\$03,700,000	ΦU	\$ 0	φU	\$0

C. TEETER PLAN

D. INVESTMENT CONTRACT (Current Year Only)

Maturity

Commission

Interest

E. PROFESSIONAL SERVICE FEE (Current Year Only)

Service

Maturity Commission Interest Service
Teeter Plan Participant
Y NR NR

Maturity Commission Interest Service
Earn Type of Service Amount
NR

F. LOCAL OBLIGORS

			Purchase or	Loan Amount		Current Year	Delir	iquency	
Type	<u>Issuer</u>	Date of Loan	Loan Amount	Outstanding	CDIAC Nbr	Admin Fees	Rate	Reported	Tax Type
Purchase	San Mateo-Foster City School District		\$76,752,425.00		2005-1634				
		Total	\$76,752,425.00	\$0.00					

2012 MARKS ROOS FISCAL STATUS REPORT

<u>Date</u>	Amount(s)	Issuing Entity, County, Type of Debt, Purpose	Rating(s) Enhancmt	Type of <u>Sale</u>	Role Participant	Maturity Date/ <u>Type</u>	<u>Interest</u>
10-13-2005	\$76,752,425	San Mateo-Foster City School District San Mateo CDIAC Number: 2005-1634 General obligation bond Other, Multiple Educational Uses (Equipment, etc.) Refunding	NR	Neg	(BC) Orrick Herrington (TR) San Mateo Co (UW) San Mateo-Foster Cty SFFA	08-01-23 Serial	TIC: 5.199 NIC:

LOCAL OBLIGOR INFORMATION

A. FUND BA	LANCES					B. DELINQUENCY	C. TEETER PLAN
					Authority	-	
	Principal Amt	Minimum Bond	Capitalized	Bond Reserve	Reserve		
<u>Year</u>	Outstanding	Reserve	Interest	Fund	Fund (%)	Rate(%)	Teeter Plan Participant
11/12	\$61,812,972	\$0	\$0	\$0		0.92	Y

Issuing Authority	CDIAC Nbr	Principal Amt
San Mateo-Foster City School Facilities Financing Authority	2005-1732	\$79,975,000.00



2012 MARKS ROOS FISCAL STATUS REPORT

<u>Date</u>	Amount(s)	Issuing Entity, County, Type of Debt, Purpose	Rating(s) <u>Enhancmt</u>	Type of Sale	f <u>Role Participant</u>	Maturity Date/ <u>Type</u>	Interest
02-17-1999	\$3,675,000	South San Francisco Redevelopment Agency San Mateo CDIAC Number: 1999-0208 Tax allocation bond Multifamily Housing Housing Set-Aside	NR	Neg	(BC) Jones Hall (TR) US Bank Corp Trust (UW) S San Francisco CIFA	09-01-18 Serial	TIC: NIC:4.827

LOCAL OBLIGOR INFORMATION

A. FUND BAL	ANCES					B. DELINOUENCY	C. TEETER PLAN
					Authority		
	D 1 A 4	M:	0 4 1 1	D. ID.	Reserve		

	Principal Amt	Minimum Bond	Capitalized	Bond Reserve	Reserve		
<u>Year</u>	Outstanding	Reserve	Interest	Fund	Fund (%)	Rate(%)	Teeter Plan Participant
11/12	\$1,720,000	\$303,000	\$0	\$326,158		0	Y

D. AUTHORITY

Issuing AuthorityCDIAC NbrPrincipal AmtSouth San Francisco Capital Improvements Financing Authority1998-1918\$31,720,000.00

2012 MARKS ROOS FISCAL STATUS REPORT

<u>Date</u>	Amount(s)	Issuing Entity, County, Type of Debt, Purpose	Rating(s) Enhancmt	Type of <u>Sale</u>	Role Participant	Maturity Date/ <u>Type</u>	<u>Interest</u>
01-10-2006	\$39,035,000	South San Francisco Unified School District School Facilities Financing Authori San Mateo CDIAC Number: 2006-0027 Revenue bond K-12 School Facility S San Francisco USD	M:Aaa/A1	Neg	(BC) Orrick Herrington (EN) MBIA Corp (TR) US Bank NA (UW) Piper Jaffray & Co	09-15-23 Serial	TIC: 4.081 NIC:

YEARLY FISCAL STATUS REPORT INFORMATION

A. FUND BALANCES	B. ISSUANCE FEE
------------------	-----------------

<u>Year</u> 11/12	Principal Amt Outstanding \$32,595,000	Minimum Bond <u>Reserve</u> \$0	Capitalized <u>Interest</u> \$0	Bond Reserve <u>Fund</u> \$0	<u>Issuance Cost</u> \$0
C. TEETER I	PLAN	D. INVESTMENT (CONTRACT (Current Ye	ear Only)	E. PROFESSIONAL SERVICE FEE (Current Year Only)

Service Maturity Commission Interest

Teeter Plan Participant Type of Service **Amount Date Amount** Earn NR NR

F. LOCAL OBLIGORS

			Purcnase or	Loan Amount		Current rear	Denn	quency	
Type	<u>Issuer</u>	Date of Loan	Loan Amount	Outstanding	CDIAC Nbr	Admin Fees	Rate	Reported	Tax Type
Purcha	se South San Francisco Unified School District		\$36,825,170.00		2006-0028				
		Total	\$36,825,170.00	\$0.00					

2012 MARKS ROOS FISCAL STATUS REPORT

<u>Date</u>	Amount(s)	Issuing Entity, County, Type of Debt, Purpose	Rating(s) Enhancmt	Type of Sale	Role Participant	Maturity Date/ <u>Type</u>	<u>Interest</u>
01-10-2006	\$36,825,170	South San Francisco Unified School District San Mateo CDIAC Number: 2006-0028 General obligation bond K-12 School Facility	NR	Neg	(BC) Orrick Herrington (TR) San Francisco Cty/Co Trea (UW) S San Francisco USD SFFA	09-01-23 Serial	TIC: 5.015 NIC:
		Refunding					

LOCAL OBLIGOR INFORMATION

A. FUND BALANCES		B. DELINQUENCY	C. TEETER PLAN
	Authority	-	

Principal Amt Reserve **Minimum Bond** Capitalized **Bond Reserve** Interest \$0 **Year** Outstanding Reserve **Fund** Fund (%) Rate(%) **Teeter Plan Participant** 11/12 \$31,571,751 Y 0.78

<u>Issuing Authority</u>	CDIAC Nbr	Principal Amt
South San Francisco Unified School District School Facilities Financing Authority	2006-0027	\$39,035,000.00

2012 MARKS ROOS FISCAL STATUS REPORT

<u>Date</u>	Amount(s)	Issuing Entity, County, Type of Debt, Purpose	Rating(s) Enhancmt	Type of <u>Sale</u>	Role Participant	Maturity Date/ <u>Type</u>	<u>Interest</u>
01-24-2007	\$10,195,000	Woodside Elementary School District School Facilities Financing Authority San Mateo CDIAC Number: 2007-0073 Revenue bond K-12 School Facility ESD GOB Program	S:AAA/A+	Neg	(BC) Orrick Herrington (EN) FSA (TR) US Bank NA (UW) Piper Jaffray & Co	10-15-30 Comb	TIC: NIC:4.456

YEARLY FISCAL STATUS REPORT INFORMATION

A. FUND BALANCES	B. ISSUANCE FEE

<u>Year</u> 11/12	Principal Amt Outstanding \$9,645,000	Minimum Bond <u>Reserve</u> \$0	Capitalized <u>Interest</u> \$0	Bond Reserve Fund \$0	<u>Issuance Cost</u> \$0
C. TEETE	R PLAN	D. INVESTMENT	CONTRACT (Current	Year Only)	E. PROFESSIO

C. TEETER PLAN

D. INVESTMENT CONTRACT (Current Year Only)

Maturity

Commission

Interest

E. PROFESSIONAL SERVICE FEE (Current Year Only)

Service

F. LOCAL OBLIGORS

			Purchase or	Loan Amount		Current Year	Delin	quency	
Type	<u>Issuer</u>	Date of Loan	Loan Amount	Outstanding	CDIAC Nbr	Admin Fees	Rate	Reported	Tax Type
Purchase	Woodside Elementary School District		\$9,516,693.00		2007-0348				
		Total	\$9,516,693.00	\$0.00					

2012 MARKS ROOS FISCAL STATUS REPORT

<u>Date</u>	Amount(s)	Issuing Entity, County, Type of Debt, Purpose	Rating(s) Enhancmt	Type of <u>Sale</u>	Role Participant	Maturity Date/ <u>Type</u>	<u>Interest</u>
01-24-2007	\$9,516,693	Woodside Elementary School District San Mateo CDIAC Number: 2007-0348 General obligation bond K-12 School Facility Refunding	NR	Neg	(BC) Orrick Herrington (TR) San Mateo Co (UW) Woodside ESD School FFA	10-01-30 Serial	TIC: NIC:4.968

LOCAL OBLIGOR INFORMATION

A. FUND BALANCES		B. DELINQUENCY	C. TEETER PLAN
	Authority	•	

Reserve Principal Amt **Minimum Bond** Capitalized **Bond Reserve** <u>Year</u> 11/12 Interest \$0 **Fund** \$0 Outstanding Reserve Fund (%) Rate(%) **Teeter Plan Participant** \$9,123,698 Y 0.76

D. AUTHORITY

 Issuing Authority
 CDIAC Nbr
 Principal Amt

 Woodside Elementary School District School Facilities Financing Authority
 2007-0073
 \$10,195,000.00

2012 MARKS ROOS FISCAL STATUS REPORT

<u>Date</u>	Amount(s)	Issuing Entity, <u>County, Type of Debt, Purpose</u>	Rating(s) Enhanemt	Type of <u>Sale</u>	Role Participant	Maturity Date/ <u>Type</u>	<u>Interest</u>
11-09-2004	\$9,955,000	Lompoc Public Financing Authority Santa Barbara CDIAC Number: 2004-1734 Revenue bond Recreation and Sports Facilities Aquatic Center	M:Aaa/Baa1 Ins	Neg	(BC) Jones Hall (FA) KNN (EN) XL Capital Assurance (TR) The Bank of NY Trust Co (UW) UBS Financial Services	09-02-34 Comb	TIC: 4.589 NIC:

YEARLY FISCAL STATUS REPORT INFORMATION

A. FUND BALANCES

B. ISSUANCE FEE

YearOutstanding
11/12Reserve
\$8,735,000Interest
\$0Fund
\$0Issuance Cost
\$0

C. TEETER PLAN D. INVESTMENT CONTRACT (Current Year Only) E. PROFESSIONAL SERVICE FEE (Current Year Only)

MaturityCommissionInterestServiceDateAmountEarnType of ServiceAmountNRNRTrustee\$3,080

F. LOCAL OBLIGORS

Teeter Plan Participant

			Purchase or	Loan Amount		Current Year	Delin	quency	
Type	<u>Issuer</u>	Date of Loan	Loan Amount	Outstanding	CDIAC Nbr	Admin Fees	Rate	Reported	Tax Type
Loan	Lompoc Redevelopment Agency	11-09-2004	\$7,350,000.00	\$6,410,000.00		\$1,540.00			
Purchase	Lompoc		\$2,605,000.00		2004-1927	\$1,540.00			
		Total	\$9,955,000.00	\$6,410,000.00					

2012 MARKS ROOS FISCAL STATUS REPORT

<u>Date</u>	Amount(s)	Issuing Entity, <u>County, Type of Debt, Purpose</u>	Rating(s) <u>Enhancmt</u>	Type of Sale	f <u>Role Participant</u>	Maturity Date/ <u>Type</u>	<u>Interest</u>
11-09-2004	\$2,605,000	Lompoc Santa Barbara CDIAC Number: 2004-1927 Special assessment bond Recreation and Sports Facilities AD No 2002-1	NR	Neg	(BC) Jones Hall (FA) KNN (TR) The Bank of NY Trust Co (UW) Lompoc PFA	09-02-34 Serial	TIC: NIC:

LOCAL OBLIGOR INFORMATION

A. FUND BAL	ANCES					B. DELINOUENCY	C. TEETER PLAN
					Authority		
	Duinainal Amt	Minimum Dand	Conitalized	Dand Dagarra	Reserve		

	Principal Amt	Minimum Bond	Capitalized	Bond Reserve	Kesei ve		
<u>Year</u>	Outstanding	Reserve	<u>Interest</u>	Fund	Fund (%)	Rate(%)	Teeter Plan Participant
11/12	\$2,325,000	\$0	\$0	\$0		0	Y

D. AUTHORITY

Issuing AuthorityCDIAC NbrPrincipal AmtLompoc Public Financing Authority2004-1734\$9,955,000.00

2012 MARKS ROOS FISCAL STATUS REPORT

<u>Date</u>	Amount(s)	Issuing Entity, <u>County, Type of Debt, Purpose</u>	Rating(s) Enhancmt	Type of <u>Sale</u>	Role Participant	Maturity Date/ <u>Type</u>	<u>Interest</u>
06-28-2012	\$18,000,000	Santa Barbara County Schools Financing Authority Santa Barbara CDIAC Number: 2012-0669 Tax and revenue anticipation note Cash Flow, Interim Financing	M:MIG1	Neg	(BC) Hawkins Delafield (PU) Wells Fargo Bank NA (TR) Wells Fargo Bank NA	06-28-13 Term	TIC: 0.457 NIC:0.464

YEARLY FISCAL STATUS REPORT INFORMATION

A. FUND BALANCES

B. ISSUANCE FEE

Minimum Bond Principal Amt Capitalized **Bond Reserve** Interest Outstanding **Issuance Cost Year** Reserve Fund 11/12 \$18,000,000 \$0 \$0 \$49,700 \$0

C. TEETER PLAN D. INVESTMENT CONTRACT (Current Year Only) E. PROFESSIONAL SERVICE FEE (Current Year Only)

Maturity Commission Interest Service Amount

F. LOCAL OBLIGORS

			Purchase or	Loan Amount		Current Year	Delin	quency	
Type	<u>Issuer</u>	Date of Loan	Loan Amount	Outstanding	CDIAC Nbr	Admin Fees	Rate	Reported	Tax Type
Purchase	Goleta Union School District		\$3,000,000.00		2012-0670				
Purchase	Hope Elementary School District		\$1,000,000.00		2012-0671				
Purchase	Santa Barbara Unified School District		\$14,000,000.00		2012-0675				
		Total	\$18,000,000.00	\$0.00					

2012 MARKS ROOS FISCAL STATUS REPORT

<u>Date</u>	Amount(s)	Issuing Entity, County, Type of Debt, Purpose	Rating(s) Enhancmt	Type of <u>Sale</u>	Role Participant	Maturity Date/ <u>Type</u>	<u>Interest</u>
06-28-2012	\$3,000,000	Goleta Union School District Santa Barbara CDIAC Number: 2012-0670 Tax and revenue anticipation note Cash Flow, Interim Financing	M:MIG1	Neg	(BC) Hawkins Delafield (PU) Santa Barbara Schools FA (TR) Wells Fargo Bank NA	06-28-13 Term	TIC: 0.457 NIC:0.464

LOCAL OBLIGOR INFORMATION

A. FUND BALANCES		B. DELINQUENCY	C. TEETER PLAN
	Authority		

	Principal Amt	Minimum Bond	Capitalized	Bond Reserve	Reserve		
<u>Year</u>	Outstanding	Reserve	Interest	Fund	Fund (%)	Rate(%)	Teeter Plan Participant
11/12	\$3,000,000	\$0	\$0	\$0		0	Y

D. AUTHORITY

Issuing AuthorityCDIAC NbrPrincipal AmtSanta Barbara County Schools Financing Authority2012-0669\$18,000,000.00

2012 MARKS ROOS FISCAL STATUS REPORT

<u>Date</u>	Amount(s)	Issuing Entity, <u>County, Type of Debt, Purpose</u>	Rating(s) Enhancmt	Type of <u>Sale</u>	Role Participant	Maturity Date/ <u>Type</u>	<u>Interest</u>
06-28-2012	\$1,000,000	Hope Elementary School District Santa Barbara CDIAC Number: 2012-0671 Tax and revenue anticipation note Cash Flow, Interim Financing	M:MIG1	Neg	(BC) Hawkins Delafield (PU) Santa Barbara Schools FA (TR) Wells Fargo Bank NA	06-28-13 Term	TIC: 0.457 NIC:0.464

LOCAL OBLIGOR INFORMATION

A. FUND BALANCES		B. DELINQUENCY	C. TEETER PLAN
	Authority	•	

	Principal Amt	Minimum Bond	Capitalized	Bond Reserve	Reserve		
Year	Outstanding	Reserve	Interest	Fund	Fund (%)	Rate(%)	Teeter Plan Participant
11/12	\$1,000,000	\$0	\$0	\$0		0	Y

D. AUTHORITY

Issuing AuthorityCDIAC NbrPrincipal AmtSanta Barbara County Schools Financing Authority2012-0669\$18,000,000.00

2012 MARKS ROOS FISCAL STATUS REPORT

<u>Date</u>	Amount(s)	Issuing Entity, <u>County, Type of Debt, Purpose</u>	Rating(s) Enhancmt	Type of <u>Sale</u>	Role Participant	Maturity Date/ <u>Type</u>	<u>Interest</u>
06-28-2012	\$14,000,000	Santa Barbara Unified School District Santa Barbara CDIAC Number: 2012-0675 Tax and revenue anticipation note Cash Flow, Interim Financing	M:MIG1	Neg	(BC) Hawkins Delafield (PU) Santa Barbara Schools FA (TR) Wells Fargo Bank NA	06-28-13 Term	TIC: 0.457 NIC:0.464

LOCAL OBLIGOR INFORMATION

A. FUND BALANCES

B. DELINQUENCY

C. TEETER PLAN

Authority

Reserve Capitalized **Bond Reserve Principal Amt Minimum Bond** <u>Year</u> 11/12 Outstanding Interest Reserve **Fund Fund (%)** Rate(%) **Teeter Plan Participant** \$0 \$0 \$14,000,000

D. AUTHORITY

Issuing AuthorityCDIAC NbrPrincipal AmtSanta Barbara County Schools Financing Authority2012-0669\$18,000,000.00

2012 MARKS ROOS FISCAL STATUS REPORT

<u>Date</u>	Amount(s)	Issuing Entity, <u>County, Type of Debt, Purpose</u>	Rating(s) Enhancmt	Type of Sale	Role Participant	Maturity Date/ <u>Type</u>	<u>Interest</u>
07-18-2007	\$23,650,000	Santa Barbara Schools Financing Authority Santa Barbara CDIAC Number: 2007-0983 Revenue bond K-12 School Facility HSD Ser B	M:Aaa/Aa3	Neg	(BC) Jones Hall (FA) Dale Scott & Co Inc (EN) MBIA Corp (TR) US Bank NA (UW) Piper Jaffray & Co	08-01-28 Serial	TIC: NIC:4.439

YEARLY FISCAL STATUS REPORT INFORMATION

A. FUND BALANCES

B. ISSUANCE FEE

NR

C. TEETER PLAN D. INVESTMENT CONTRACT (Current Year Only) E. PROFESSIONAL SERVICE FEE (Current Year Only)

MaturityCommissionInterestService<u>Date</u><u>Amount</u><u>Earn</u><u>Type of Service</u><u>Amount</u>

NR

V

F. LOCAL OBLIGORS

Teeter Plan Participant

			Purchase or	Loan Amount		Current Year	Delir	quency	
Type	<u>Issuer</u>	Date of Loan	Loan Amount	Outstanding	CDIAC Nbr	Admin Fees	Rate	Reported	Tax Type
Purchase	Santa Barbara Secondary/High School		\$22,149,730.00		2007-0982				
		Total	\$22,149,730.00	\$0.00					

2012 MARKS ROOS FISCAL STATUS REPORT

<u>Date</u>	Amount(s)	Issuing Entity, <u>County, Type of Debt, Purpose</u>	Rating(s) Enhancmt	Type of <u>Sale</u>	Role Participant	Maturity Date/ <u>Type</u>	<u>Interest</u>
07-18-2007	\$22,149,730	Santa Barbara Secondary/High School District Santa Barbara CDIAC Number: 2007-0982 General obligation bond K-12 School Facility	NR	Neg	(BC) Jones Hall (FA) Dale Scott & Co Inc (TR) US Bank NA (UW) Santa Barbara Schools FA	08-01-28 Serial	TIC: NIC:5.481
		Federally Taxable Refunding					

LOCAL OBLIGOR INFORMATION

A. FUND F	BALANCES					B. DELINOUENCY	C. TEETER PLAN
					Authority		
	Principal Amt	Minimum Bond	Capitalized	Bond Reserve	Reserve		
<u>Year</u>	Outstanding	Reserve	Interest	Fund	Fund (%)	Rate(%)	Teeter Plan Participant

<u>Year</u> 11/12 Reserve \$0 Interest \$0 Outstanding **Fund** Rate(%) **Fund (%)** \$20,542,911 \$0 0.96

D. AUTHORITY

Issuing Authority CDIAC Nbr **Principal Amt** Santa Barbara Schools Financing Authority 2007-0983 \$23,650,000.00

2012 MARKS ROOS FISCAL STATUS REPORT

<u>Date</u>	Amount(s)	Issuing Entity, County, Type of Debt, Purpose	Rating(s) Enhancmt	Type of <u>Sale</u>	Role Participant	Maturity Date/ <u>Type</u>	<u>Interest</u>
07-18-2007	\$13,265,000	Santa Barbara Schools Financing Authority Santa Barbara CDIAC Number: 2007-1162 Revenue bond K-12 School Facility ESD Ser A	M:Aaa/Aa3	Neg	(BC) Jones Hall (FA) Dale Scott & Co Inc (EN) MBIA Corp (TR) US Bank NA (UW) Piper Jaffray & Co	08-01-24 Serial	TIC: NIC:4.505

YEARLY FISCAL STATUS REPORT INFORMATION

A. FUND BALANCES	B. ISSUANCE FEE
A. FUND BALANCES	B. ISSUANCE FE

	Principal Amt	Minimum Bond	Capitalized	Bond Reserve	
<u>Year</u>	Outstanding	Reserve	<u>Interest</u>	<u>Fund</u>	Issuance Cost
11/12	\$11,620,000	\$0	\$0	\$0	\$0

NR

C. TEETER PLAN

D. INVESTMENT CONTRACT (Current Year Only)

E. PROFESSIONAL SERVICE FEE (Current Year Only)

MaturityCommissionInterestServiceTeeter Plan ParticipantDateAmountEarnType of ServiceAmount

F. LOCAL OBLIGORS

			Purchase or	Loan Amount		Current Year	Delir	iquency	
Type	<u>Issuer</u>	Date of Loan	Loan Amount	Outstanding	CDIAC Nbr	Admin Fees	Rate	Reported	Tax Type
Purchase	Santa Barbara Elementary School District		\$12,697,109.00		2007-0981				
		Total	\$12,697,109.00	\$0.00					

NR

2012 MARKS ROOS FISCAL STATUS REPORT

<u>Date</u>	Amount(s)	Issuing Entity, County, Type of Debt, Purpose	Rating(s) <u>Enhancmt</u>	Type of Sale	f <u>Role Participant</u>	Maturity Date/ <u>Type</u>	<u>Interest</u>
07-18-2007	\$12,697,109	Santa Barbara Elementary School District Santa Barbara CDIAC Number: 2007-0981 General obligation bond K-12 School Facility	NR	Neg	(BC) Jones Hall (FA) Dale Scott & Co Inc (TR) US Bank NA (UW) Santa Barbara Schools FA	08-01-24 Serial	TIC: NIC:5.347
		Federally Taxable Refunding					

LOCAL OBLIGOR INFORMATION

A. FUND BALANCES		B. DELINQUENCY	C. TEETER PLAN
	Authority	•	

	Principal Amt	Minimum Bond	Capitalized	Bond Reserve	Reserve		
Year	Outstanding	Reserve	Interest	Fund	Fund (%)	Rate(%)	Teeter Plan Participant
11/12	\$11,283,234	\$0	\$0	\$0		1.14	N

Issuing Authority	CDIAC Nbr	Principal Amt
Santa Barbara Schools Financing Authority	2007-1162	\$13,265,000.00

2012 MARKS ROOS FISCAL STATUS REPORT

<u>Date</u>	Amount(s)	Issuing Entity, <u>County, Type of Debt, Purpose</u>	Rating(s) Enhanemt	Type o <u>Sale</u>	f <u>Role Participant</u>	Maturity Date/ <u>Type</u>	<u>Interest</u>
01-28-2004	\$4,795,000	Morgan Hill Financing Authority Santa Clara CDIAC Number: 2003-2129 Revenue bond Street Construction and Improvements Morgan Hill Ranch AD Series 1994-1	NR	Neg	(BC) Richards Watson (FA) RBC Dain Rauscher (TR) BNY Mellon Capital (UW) Piper Jaffray & Co	09-02-16 Serial	TIC: 4.032 NIC:

YEARLY FISCAL STATUS REPORT INFORMATION

A. FUND BALANCES	B. ISSUANCE FEE
------------------	-----------------

NR

	Principal Amt	Minimum Bond	Capitalized	Bond Reserve	
<u>Year</u>	Outstanding	Reserve	<u>Interest</u>	<u>Fund</u>	Issuance Cost
11/12	\$1,435,000	\$114,800	\$0	\$207,205	\$0
C. TEETE	R PLAN	D. INVESTMENT	CONTRACT (Current	t Year Only)	E. PROFESSIONAL SERVICE FEE (Current Year Only)
		3.5	a	.	Service

MaturityCommissionInterestServiceTeeter Plan ParticipantDateAmountEarnType of ServiceAmount

F. LOCAL OBLIGORS

N

			Purchase or	Loan Amount		Current Year Delinquency		quency	
Type	<u>Issuer</u>	Date of Loan	Loan Amount	Outstanding	CDIAC Nbr	Admin Fees	Rate	Reported	Tax Type
Purchase	Morgan Hill		\$4,795,000.00		2003-2130	\$0.00			
		Total	\$4,795,000.00	\$0.00					

NR

2012 MARKS ROOS FISCAL STATUS REPORT

<u>Date</u>	Amount(s)	Issuing Entity, County, Type of Debt, Purpose	Rating(s) <u>Enhancmt</u>	Type o <u>Sale</u>	f <u>Role Participant</u>	Maturity Date/ <u>Type</u>	<u>Interest</u>
01-28-200	04 \$4,795,000	Morgan Hill Santa Clara CDIAC Number: 2003-2130 Special assessment bond Street Construction and Improvements Morgan Hill Ranch AD Series 1994-1 Refunding	NR	Neg	(BC) Richards Watson (FA) RBC Dain Rauscher (PU) Morgan Hill FA (TR) BNY Mellon Capital	09-02-16 Serial	TIC: 4.032 NIC:

LOCAL OBLIGOR INFORMATION

A. FUND BALANCES						B. DELINQUENCY	C. TEETER PLAN		
<u>Year</u> 11/12	Principal Amt Outstanding \$1,435,000	Minimum Bond Reserve \$0	Capitalized <u>Interest</u> \$0	Bond Reserve Fund \$0	Authority Reserve <u>Fund (%)</u>	<u>Rate(%)</u> 0	<u>Teeter Plan Participant</u> N		

Issuing Authority	CDIAC Nbr	Principal Amt
Morgan Hill Financing Authority	2003-2129	\$4,795,000.00

2012 MARKS ROOS FISCAL STATUS REPORT

<u>Date</u>	Amount(s)	Issuing Entity, County, Type of Debt, Purpose	Rating(s) Enhancmt	Type of <u>Sale</u>	Role Participant	Maturity Date/ <u>Type</u>	<u>Interest</u>
02-09-2005	\$9,325,000	Morgan Hill Financing Authority Santa Clara CDIAC Number: 2005-0051 Revenue bond Multiple Capital Improvements, Public Works Madrone Business Park Series A	NR	Neg	(BC) Richards Watson (FA) RBC Dain Rauscher (TR) The Bank of NY Trust Co (UW) Piper Jaffray & Co	09-02-25 Comb	TIC: NIC:4.92

YEARLY FISCAL STATUS REPORT INFORMATION

A. FUND BALANCES

B. ISSUANCE FEE

 Year
 Outstanding
 Reserve
 Interest
 Fund
 Issuance Cost

 11/12
 \$6,962,000
 \$854,369
 \$0
 \$852,775
 \$0

NR

C. TEETER PLAN D. INVESTMENT CONTRACT (Current Year Only) E. PROFESSIONAL SERVICE FEE (Current Year Only)

MaturityCommissionInterestService<u>Date</u><u>Amount</u><u>Earn</u><u>Type of Service</u><u>Amount</u>

NR

F. LOCAL OBLIGORS

N

Teeter Plan Participant

			Purchase or	Loan Amount		Current Year	r Delinquency		
Type	<u>Issuer</u>	Date of Loan	Loan Amount	Outstanding	CDIAC Nbr	Admin Fees	Rate	Reported	Tax Type
Purchase	Morgan Hill Financing Authority		\$1,110,000.00		2005-0052				
Purchase	Morgan Hill		\$8,620,000.00		2005-0053	\$0.00			
Purchase	Morgan Hill		\$1,110,000.00		2005-0054	\$0.00			
		Total	\$10,840,000.00	\$0.00					

2012 MARKS ROOS FISCAL STATUS REPORT

<u>Date</u>	Amount(s)	Issuing Entity, County, Type of Debt, Purpose	Rating(s) <u>Enhancmt</u>	Type of Sale	Role Participant	Maturity Date/ <u>Type</u>	<u>Interest</u>
02-09-2005	\$1,110,000	Morgan Hill Financing Authority Santa Clara CDIAC Number: 2005-0052 Revenue bond Multiple Capital Improvements, Public Works Madrone Business Park Series B Federally Taxable	NR	Neg	(BC) Richards Watson (FA) RBC Dain Rauscher (TR) The Bank of NY Trust Co (UW) Piper Jaffray & Co	09-02-25 Comb	TIC: NIC:7.34

YEARLY FISCAL STATUS REPORT INFORMATION

A. FUND BALANCES

B. ISSUANCE FEE

	Principal Amt	Minimum Bond	Capitalized	Bond Reserve		
<u>Year</u>	Outstanding	Reserve	<u>Interest</u>	<u>Fund</u>	Issuance Cost	
11/12	\$914,000	\$854,369	\$0	\$852,775	\$0	
C. TEETER PLAN		D. INVESTMENT	D. INVESTMENT CONTRACT (Current Year Only)			SERVICE FEE (Current Year Only)
		Maturity	Commission	Interest		Service
Teeter Plan P	<u>articipant</u>	<u>Date</u>	Amount	Earn	Type of Service	<u>Amount</u>
N			NR	NR		

2012 MARKS ROOS FISCAL STATUS REPORT

<u>Date</u>	Amount(s)	Issuing Entity, County, Type of Debt, Purpose	Rating(s) Enhancmt	Type of <u>Sale</u>	Role Participant	Maturity Date/ <u>Type</u>	<u>Interest</u>
02-09-2005	\$8,620,000	Morgan Hill Santa Clara CDIAC Number: 2005-0053 Special assessment bond Multiple Capital Improvements, Public Works Madrone Business Park AD No 2000-1 Series A Refunding	NR	Neg	(BC) Richards Watson (FA) RBC Dain Rauscher (TR) The Bank of NY Trust Co (UW) Morgan Hill FA	09-02-25 Serial	TIC: NIC:5.82

LOCAL OBLIGOR INFORMATION

A. FUND BA	LANCES				Authority	B. DELINQUENCY	C. TEETER PLAN
	Principal Amt	Minimum Bond	Capitalized	Bond Reserve	Reserve		
<u>Year</u>	Outstanding	Reserve	<u>Interest</u>	<u>Fund</u>	Fund (%)	Rate(%)	Teeter Plan Participant
11/12	\$6,962,000	\$0	\$0	\$0		4.37	N

Issuing Authority	CDIAC Nbr	Principal Amt
Morgan Hill Financing Authority	2005-0051	\$9,325,000.00

2012 MARKS ROOS FISCAL STATUS REPORT

<u>Date</u>	Amount(s)	Issuing Entity, County, Type of Debt, Purpose	Rating(s) Enhancmt	Type of Sale	Role Participant	Maturity Date/ <u>Type</u>	Interest
02-09-2005	\$1,110,000	Morgan Hill Santa Clara CDIAC Number: 2005-0054 Special assessment bond Multiple Capital Improvements, Public Works Madrone Business Park AD No 2000-1 Series B Federally Taxable Refunding	NR	Neg	(BC) Richards Watson (FA) RBC Dain Rauscher (TR) The Bank of NY Trust Co (UW) Morgan Hill FA	09-02-25 Serial	TIC: NIC:7.07

LOCAL OBLIGOR INFORMATION

A. FUND BA	ALANCES				Authority	B. DELINQUENCY	C. TEETER PLAN
<u>Year</u> 11/12	Principal Amt Outstanding \$914,000	Minimum Bond Reserve \$0	Capitalized <u>Interest</u> \$0	Bond Reserve Fund \$0	Reserve Fund (%)	Rate(%) 4.37	<u>Teeter Plan Participant</u> N
D. AUTHO	RITY						
Issuing Auth	<u>nority</u>			CDIAC Nbr	Principa	l Amt	
Morgan Hill F	inancing Authority			2005-0051	\$9,325,0	00.00	



2012 MARKS ROOS FISCAL STATUS REPORT

<u>Date</u>	Amount(s)	Issuing Entity, County, Type of Debt, Purpose	Rating(s) Enhancmt	Type of Sale	Role Participant	Maturity Date/ <u>Type</u>	<u>Interest</u>
08-18-1999	\$895,000	Santa Cruz County Public Financing Authority Santa Cruz CDIAC Number: 1999-1413 Revenue bond Water Supply, Storage, Distribution	NR	Neg	(BC) Robert M Haight (TR) BNY Mellon Capital (UW) Mark Pressman	09-02-19 Serial	TIC: 5.194 NIC:

YEARLY FISCAL STATUS REPORT INFORMATION

A. FUND BALANCES

B. ISSUANCE FEE

<u>Year</u> 11/12	Principal Amt Outstanding \$250,000	Minimum Bond <u>Reserve</u> \$44,750	Capitalized <u>Interest</u> \$0	Bond Reserve Fund \$50,121	<u>Issuance Cost</u> \$0
C. TEETER I	PLAN	D. INVESTMENT	CONTRACT (Current	Year Only)	E. PROFESSIONAL SERVICE FEE (Current Year Only)

Trustee \$3,495 Disclosure \$750

F. LOCAL OBLIGORS

			Purchase or	Loan Amount		Current Year	Delinquency		
Type	<u>Issuer</u>	Date of Loan	Loan Amount	Outstanding	CDIAC Nbr	Admin Fees	Rate	Reported	Tax Type
Purchase	Santa Cruz County		\$266,000.00		1999-1411				
Purchase	Santa Cruz County		\$135,000.00		1999-1412				
Purchase	Santa Cruz County		\$440,535.00		1999-1414				
		Total	\$841,535.00	\$0.00					

MISCELLANEOUS

The following have previously Matured: 1999-1411 on 9-2-2007 FY 07/08 1999-1412 on 9-2-2008 FY 08/09

Leaving 1 Local Obligors and the Authority report outstanding.

2012 MARKS ROOS FISCAL STATUS REPORT

<u>Date</u>	Amount(s)	Issuing Entity, County, Type of Debt, Purpose	Rating(s) Enhancmt	Type of Sale	f <u>Role Participant</u>	Maturity Date/ <u>Type</u>	<u>Interest</u>
08-18-1999	\$440,535	Santa Cruz County Santa Cruz CDIAC Number: 1999-1414 Special assessment bond Water Supply, Storage, Distribution Sunset Beach AD	NR	Neg	(BC) Robert M Haight (TR) BNY Mellon Capital (UW) Santa Cruz Co PFA	09-02-19 Serial	TIC: 6.331 NIC:

LOCAL OBLIGOR INFORMATION

A. FUND BALANCES		B. DELINQUENCY	C. TEETER PLAN
	Authority	•	

	Principal Amt	Minimum Bond	Capitalized	Bond Reserve	Reserve		
Year	Outstanding	Reserve	Interest	Fund	Fund (%)	Rate(%)	Teeter Plan Participant
11/12	\$250,000	\$44,750	\$0	\$50,121	100	0	Y

D. AUTHORITY

Issuing AuthorityCDIAC NbrPrincipal AmtSanta Cruz County Public Financing Authority1999-1413\$895,000.00

2012 MARKS ROOS FISCAL STATUS REPORT

<u>Date</u>	Amount(s)	Issuing Entity, County, Type of Debt, Purpose	Rating(s) Enhancmt	Type of <u>Sale</u>	f <u>Role Participant</u>	Maturity Date/ <u>Type</u>	<u>Interest</u>
01-22-1998	\$10,570,000	Dixon Public Financing Authority Solano CDIAC Number: 1998-0014 Revenue bond Multiple Capital Improvements, Public Works Sr Lien Series A Refunding	M:Aaa Ins	Neg	(BC) Jones Hall (FA) KNN (EN) MBIA Corp (TR) First Trust of CA (UW) M L Stern & Co	09-02-20 Comb	TIC: NIC:4.87

YEARLY FISCAL STATUS REPORT INFORMATION

A. FUND BALANCES	B. ISSUANCE FEE
------------------	-----------------

T 7	Principal Amt	Minimum Bond	Capitalized	Bond Reserve	•
<u>Year</u> 11/12	Outstanding \$3,125,000	<u>Reserve</u> \$620,263	Interest \$0	<u>Fund</u> \$633,300	Issuance Cost \$0
	45,125,000	\$0 2 0, 2 00	40	4055,500	40

C. TEETER PLAN D. INVESTMENT CONTRACT (Current Year Only) E. PROFESSIONAL SERVICE FEE (Current Year Only)

Maturity Commission Interest Service

Teeter Plan ParticipantDateAmountEarnType of ServiceAmountYNRNR

F. LOCAL OBLIGORS

			Purchase or	Loan Amount		Current Year	Delin	quency	
Type	<u>Issuer</u>	Date of Loan	Loan Amount	Outstanding	CDIAC Nbr	Admin Fees	Rate	Reported	Tax Type
Purchase	Dixon Public Financing Authority		\$18,600,000.00		1998-0015				
Purchase	Dixon		\$6,847,053.00		1998-0016				
Purchase	Dixon		\$20,997,433.00		1998-0017				
		Total	\$46,444,486.00	\$0.00					

2012 MARKS ROOS FISCAL STATUS REPORT

<u>Date</u>	Amount(s)	Issuing Entity, County, Type of Debt, Purpose	Rating(s) <u>Enhancmt</u>	Type of <u>Sale</u>	f <u>Role Participant</u>	Maturity Date/ <u>Type</u>	<u>Interest</u>
01-22-1998	\$18,600,000	Dixon Public Financing Authority Solano CDIAC Number: 1998-0015 Revenue bond Multiple Capital Improvements, Public Works Jr Lien Series B Refunding	NR	Neg	(BC) Jones Hall (FA) KNN (TR) First Trust of CA (UW) M L Stern & Co	09-02-20 Comb	TIC: NIC: 5.605

YEARLY FISCAL STATUS REPORT INFORMATION

A. FUND BALANCES	B. ISSUANCE FEE
------------------	-----------------

	Principal Amt	Minimum Bond	Capitalized	Bond Reserve			
<u>Year</u>	Outstanding	Reserve	<u>Interest</u>	<u>Fund</u>	Issuance Cost		
11/12	\$6,715,000	\$1,059,095	\$0	\$1,059,095	\$0		
C. TEETER PLAN		D. INVESTMENT	CONTRACT (Current Y	Year Only)	E. PROFESSIONAL SERVICE FEE (Current Year Only)		
		Maturity	Commission	Interest		Service	
Teeter Plan P	articipant	<u>Date</u>	Amount	<u>Earn</u>	Type of Service	<u>Amount</u>	
Y			NR	NR			

2012 MARKS ROOS FISCAL STATUS REPORT

<u>Date</u>	Amount(s)	Issuing Entity, County, Type of Debt, P	urpose			ng(s) ancmt	Type of <u>Sale</u>	Role Pa	articipant	Maturity Date/ <u>Type</u>	Interest
01-22-1998	\$6,847,053	Dixon Solano CDIAC Number: 1998-0 Special assessment bond Multiple Capital Improve West A St AD Refunding			NR		Neg	(BC) (FA) (PU) (TR)	Jones Hall KNN Dixon PFA Dixon	09-02-14 Serial	TIC: NIC:6.865
LOCAL OBLI	GOR INFORMAT	ION									
A. FUND BA	LANCES Principal Amt	Minimum Bond	Capitalized	Bond Reserve	Authority Reserve	B. DEL	INQUEN	CY	C. TEETER PLAN		

<u>Year</u>	Out
11/12	\$1,1

Outstanding \$1,185,000 Reserve \$0 Capitaliz <u>Interest</u> \$0

lized B st <u>F</u>

Bond Reserve Fund \$0 Reserve
Fund (%) Rate(%)

Rate(%)

Teeter Plan Participant

D. AUTHORITY

Issuing Authority

Dixon Public Financing Authority

CDIAC Nbr

Principal Amt

2013-1598 \$3,798,902.00

LOCAL OBLIGOR INFORMATION

A. FUND BALANCES					Authority	B. DELINQUENCY	C. TEETER PLAN
	Principal Amt	Minimum Bond	Capitalized	Bond Reserve	Reserve		
<u>Year</u>	Outstanding	Reserve	Interest	<u>Fund</u>	Fund (%)	Rate(%)	Teeter Plan Participant
11/12	\$1,185,000	\$0	\$0	\$0		1.89	Y

Issuing Authority	CDIAC Nbr	Principal Amt
Dixon Public Financing Authority	1998-0014	\$10,570,000.00

2012 MARKS ROOS FISCAL STATUS REPORT

MISCELLANEOUS

Issue 1998-0014 will be removed from issue 1998-0016 on the 13/14 MKR Calendar after it's been published.

2012 MARKS ROOS FISCAL STATUS REPORT

<u>Date</u>	Amount(s)	Issuing Entity, <u>County, Type of Debt, Purpose</u>	Ratin <u>Enha</u>		Type of Sale	Role Pa	articipant	Maturity Date/ <u>Type</u>	Interest
01-22-1998	\$20,997,433	Dixon Solano CDIAC Number: 1998-0017 Special assessment bond Multiple Capital Improvements, Public Works North First St AD Refunding	NR	N	Neg	(BC) (FA) (PU) (TR)	Jones Hall KNN Dixon PFA Dixon	09-02-20 Serial	TIC: NIC:6.821
LOCAL OBLI	GOR INFORMAT	TION							
A. FUND BA	LANCES		Authority	B. DELIN	NQUENC	CY	C. TEETER PLAN		

Reserve

Fund (%)

Rate(%)

10.42

Teeter Plan Participant

,	Outstanding
11/12	\$9,445,000
D. AUTHO	ORITY

<u>Issuing Authority</u>	CDIAC Nbr	Principal Amt
Dixon Public Financing Authority	2013-1598	\$3,798,902.00

Minimum Bond

Reserve

Capitalized

Interest \$0

LOCAL OBLIGOR INFORMATION

Principal Amt

Outstanding

LOCALOBL	AGOK INFORMATIO	11					
A. FUND BA	ALANCES				Authority	B. DELINQUENCY	C. TEETER PLAN
<u>Year</u> 11/12	Principal Amt Outstanding \$9,445,000	Minimum Bond <u>Reserve</u> \$0	Capitalized <u>Interest</u> \$0	Bond Reserve Fund \$0	Reserve Fund (%)	<u>Rate(%)</u> 10.42	<u>Teeter Plan Participant</u> Y
D. AUTHO	RITY						
<u>Issuing Authority</u> <u>CDIAC Nbr</u> <u>Principal Amt</u>							
Dixon Public I	Financing Authority			1998-0014	\$10,570	,000.00	

Bond Reserve

Fund

\$0

2012 MARKS ROOS FISCAL STATUS REPORT

MISCELLANEOUS

Issue 1998-0014 will be removed from issue 1998-0017 on the 13/14 MKR Calendar after it's been published.

2012 MARKS ROOS FISCAL STATUS REPORT

<u>Date</u>	Amount(s)	Issuing Entity, County , Type of Debt, Purpose	Rating(s) <u>Enhancmt</u>	Type of <u>Sale</u>	Role Participant	Maturity Date/ <u>Type</u>	<u>Interest</u>
06-25-2003	\$79,455,000	Fairfield Public Financing Authority Solano CDIAC Number: 2003-0750 Revenue bond Redevelopment, Multiple Purposes Regional Ctr, Hwy 12, City Ctr & Cordelia Series A Refunding	S:AAA/A- M:Aaa Ins	Neg	(BC) Jones Hall (EN) Ambac (TR) BNY Mellon Capital (UW) Stone & Youngberg	08-01-23 Serial	TIC: 3.913 NIC:

YEARLY FISCAL STATUS REPORT INFORMATION

A. FUND BALANCES	B. ISSUANCE FEE
------------------	-----------------

NR

	Principal Amt	Minimum Bond	Capitalized	Bond Reserve		
<u>Year</u>	Outstanding	Reserve	<u>Interest</u>	<u>Fund</u>	Issuance Cost	
11/12	\$38,585,000	\$4,242,567	\$0	\$4,302,025	\$0	
C. TEETER I	PLAN	D. INVESTMENT C	ONTRACT (Current Year	Only)	E. PROFESSIONAL S	ERVICE FEE (Current Year Only)
		Maturity	Commission	Interest		Service
Teeter Plan P	articipant	<u>Date</u>	Amount	<u>Earn</u>	Type of Service	<u>Amount</u>

NR

F. LOCAL OBLIGORS

Y

			Purchase or	Loan Amount		Current Year	Delir	quency	
Type	<u>Issuer</u>	Date of Loan	Loan Amount	Outstanding	CDIAC Nbr	Admin Fees	Rate	Reported	Tax Type
Loan	Fairfield Redevelopment Agency	06-25-2003	\$10,110,000.00	\$6,920,000.00		\$1,396.00	0		
Loan	Fairfield Redevelopment Agency	06-25-2003	\$13,320,000.00	\$9,150,000.00		\$1,684.00	0		
Loan	Fairfield Redevelopment Agency	06-25-2003	\$22,995,000.00	\$0.00		\$0.00	0		
Loan	Fairfield Redevelopment Agency	06-25-2003	\$33,030,000.00	\$22,515,000.00		\$3,466.00	0		
Purchase	Fairfield Public Financing Authority		\$4,810,000.00		2003-1238				
		Total	\$84,265,000.00	\$38,585,000.00					

2012 MARKS ROOS FISCAL STATUS REPORT

<u>Date</u>	Amount(s)	Issuing Entity, County, Type of Debt, Purpose	Rating(s) Enhanemt	Type of <u>Sale</u>	Role Participant	Maturity Date/ <u>Type</u>	<u>Interest</u>
06-25-2003	\$4,810,000	Fairfield Public Financing Authority Solano CDIAC Number: 2003-1238 Revenue bond Redevelopment, Multiple Purposes Series B Refunding	S:AAA/A M:Aaa Ins	Neg	(BC) Jones Hall (EN) Ambac (TR) BNY Mellon Capital (UW) Stone & Youngberg	08-01-28 Comb	TIC: 4.288 NIC:

YEARLY FISCAL STATUS REPORT INFORMATION

A. FUND BALANCES	B. ISSUANCE FEE
------------------	-----------------

	Principal Amt	Minimum Bond	Capitalized	Bond Reserve	
<u>Year</u>	Outstanding	Reserve	Interest	<u>Fund</u>	Issuance Cost
11/12	\$3,695,000	\$314,989	\$0	\$335,733	\$0

C. TEETER PLAN

D. INVESTMENT CONTRACT (Current Year Only)

E. PROFESSIONAL SERVICE FEE (Current Year Only)

Maturity Commission Interest Service

Teeter Plan Participant
Y NR NR

Maturity Commission Interest Service

Service Manount
New Maturity NR NR

			Purchase or	Loan Amount		Current Year	Delir	quency	
Type	Issuer	Date of Loan	Loan Amount	Outstanding	CDIAC Nbr	Admin Fees	Rate	Reported	Tax Type
Loan	Fairfield Redevelopment Agency	06-25-2003	\$4,810,000.00	\$3,695,000.00			0		
		Total	\$4,810,000.00	\$3,695,000.00					

2012 MARKS ROOS FISCAL STATUS REPORT

<u>Date</u>	Amount(s)	Issuing Entity, County, Type of Debt, Purpose	Rating(s) <u>Enhancmt</u>	Type of <u>Sale</u>	f <u>Role Participant</u>	Maturity Date/ <u>Type</u>	<u>Interest</u>
01-30-1996	\$9,250,000	Vacaville Public Financing Authority Solano CDIAC Number: 1996-0021 Revenue bond Redevelopment, Multiple Purposes Vacaville Community	S:AAA M:Aaa Ins	Neg	(BC) Jones Hall Hill (FA) KNN (EN) MBIA Corp (TR) First Trust of CA (UW) BA Securities	09-01-22 Comb	TIC: NIC:5.281

YEARLY FISCAL STATUS REPORT INFORMATION

A. FUND BALANCES	B. ISSUANCE FEE
------------------	-----------------

	Principal Amt	Minimum Bond	Capitalized	Bond Reserve	
<u>Year</u>	Outstanding	Reserve	<u>Interest</u>	<u>Fund</u>	Issuance Cost
11/12	\$4,130,000	\$500,124	\$0	\$652,645	\$0

C. TEETER PLAN D. INVESTMENT CONTRACT (Current Year Only) E. PROFESSIONAL SERVICE FEE (Current Year Only)

 Maturity
 Commission
 Interest
 Service

 Teeter Plan Participant
 Date
 Amount
 Earn
 Type of Service
 Amount

 Y
 9/1/2022
 \$8,158
 \$43,401
 Trustee
 \$2,860

			Purcnase or	Loan Amount		Current rear	Denn	quency	
Type	<u>Issuer</u>	Date of Loan	Loan Amount	Outstanding	CDIAC Nbr	Admin Fees	Rate	Reported	Tax Type
Loan	Vacaville Redevelopment Agency	01-30-1996	\$9,250,000.00	\$4,130,000.00			0	06-30-2012	Tax Increment
		Total	\$9,250,000.00	\$4,130,000.00					

2012 MARKS ROOS FISCAL STATUS REPORT

<u>Date</u>	Amount(s)	Issuing Entity, County, Type of Debt, Purpose	Rating(s) Enhancmt	Type of Sale	Role Participant	Maturity Date/ <u>Type</u>	<u>Interest</u>
02-24-2000	\$11,995,000	Vacaville Public Financing Authority Solano CDIAC Number: 2000-0092 Tax allocation bond Redevelopment, Multiple Purposes	S:AAA M:Aaa Ins	Comp	(BC) Jones Hall (FA) KNN (EN) Ambac (TR) US Bank Corp Trust (UW) Salomon Smith Barney	09-01-31 Comb	TIC: 5.788 NIC:

YEARLY FISCAL STATUS REPORT INFORMATION

A. FUND BALANCES

B. ISSUANCE FEE

	Principal Amt	Minimum Bond	Capitalized	Bond Reserve	
<u>Year</u>	Outstanding	Reserve	<u>Interest</u>	<u>Fund</u>	Issuance Cost
11/12	\$7,600,000	\$637,203	\$0	\$723,468	\$0

C. TEETER PLAN

D. INVESTMENT CONTRACT (Current Year Only)

E. PROFESSIONAL SERVICE FEE (Current Year Only)

			Purchase or	Loan Amount		Current Year	Delin	quency	
Type	<u>Issuer</u>	Date of Loan	Loan Amount	Outstanding	CDIAC Nbr	Admin Fees	Rate	Reported	Tax Type
Loan	Vacaville Redevelopment Agency	02-24-2000	\$11,995,000.00	\$7,600,000.00			0	06-30-2012	Tax Increment
		Total	\$11.995.000.00	\$7,600,000,00					

2012 MARKS ROOS FISCAL STATUS REPORT

		Issuing Entity,	Rating(s)	Type of	•	Maturity Date/	
<u>Date</u>	Amount(s)	County, Type of Debt, Purpose	Enhancmt	Sale	Role Participant	Type	<u>Interest</u>
12-08-2003	\$5,100,000	Vallejo Public Financing Authority Solano CDIAC Number: 2003-2005 Revenue bond Multiple Capital Improvements, Public Works Northeast Quadrant AD Nos 58, 64 & 68 Refunding	NR	Neg	(BC) Jones Hall (FA) Rod Gunn (TR) Wells Fargo Bank NA (UW) Wulff Hansen & Co	09-02-14 Serial	TIC: NIC:3.268

YEARLY FISCAL STATUS REPORT INFORMATION

A. FUND BALANCES

B. ISSUANCE FEE

Principal Amt Minimum Bond Capitalized **Bond Reserve** Interest **Outstanding** Reserve **Issuance Cost Year** Fund 11/12 \$170,000 \$255,000 \$0 \$255,000 \$0

C. TEETER PLAN

D. INVESTMENT CONTRACT (Current Year Only)

E. PROFESSIONAL SERVICE FEE (Current Year Only)

F. LOCAL OBLIGORS

			Purchase or	Loan Amount		Current Year	r Delinquency		
Type	<u>Issuer</u>	Date of Loan	Loan Amount	Outstanding	CDIAC Nbr	Admin Fees	Rate	Reported	Tax Type
Purchase	Vallejo		\$4,430,000.00		1986-0547				
Purchase	Vallejo		\$4,540,000.00		1989-0539				
Purchase	Vallejo		\$750,000.00		1994-1265	\$0.00			
Purchase	Vallejo		\$8,170,000.00		2003-2006	\$0.00			
		Total	\$17,890,000.00	\$0.00					

MISCELLANEOUS

The following have previously Matured: 1986-0547 on 9-2-2011 FY 11/12 1989-0539 on 9-2-2011 FY 11/12

Leaving 2 Local Obligors and 1 Authority report outstanding.

2012 MARKS ROOS FISCAL STATUS REPORT

<u>Date</u>	Amount(s)	Issuing Entity, County, Type of Debt, Purpose	Rating(s) Enhancmt	Type of <u>Sale</u>	Role Participant	Maturity Date/ <u>Type</u>	<u>Interest</u>
07-21-1986	\$4,430,000	Vallejo Solano CDIAC Number: 1986-0547 Special assessment bond Multiple Capital Improvements, Public Works Northeast Quadrant AD No 58 Refunding	O:none	Neg	(BC) Jones Hall Hill (UW) Wulff Hansen & Co	09-01-11 Serial	TIC: NIC:8.209

LOCAL OBLIGOR INFORMATION

A. FUND BA	ALANCES				Authority	B. DELINQUENCY	C. TEETER PLAN
<u>Year</u> 11/12	Principal Amt Outstanding \$0	Minimum Bond Reserve \$0	Capitalized <u>Interest</u> \$0	Bond Reserve Fund \$0	Reserve Fund (%)	<u>Rate(%)</u> 0	<u>Teeter Plan Participant</u> Y

D. AUTHORITY

Issuing Authority	CDIAC Nbr	Principal Amt
Vallejo Public Financing Authority	2003-2005	\$5,100,000.00

2012 MARKS ROOS FISCAL STATUS REPORT

<u>Date</u>	Amount(s)	Issuing Entity, County, Type of Debt, Purpose	Rating(s) <u>Enhancmt</u>	Type o Sale	f <u>Role Participant</u>	Maturity Date/ <u>Type</u>	<u>Interest</u>
06-20-1989	\$4,540,000	Vallejo Solano CDIAC Number: 1989-0539 Special assessment bond Multiple Capital Improvements, Public Works Northeast Quadrant AD No 64 Refunding	NR	Neg	(BC) Jones Hall Hill (UW) Mark Pressman	09-02-11 Serial	TIC: NIC:7.427

LOCAL OBLIGOR INFORMATION

A. FUND BA	ALANCES				Authority	B. DELINQUENCY	C. TEETER PLAN
<u>Year</u> 11/12	Principal Amt Outstanding \$0	Minimum Bond <u>Reserve</u> \$0	Capitalized <u>Interest</u> \$0	Bond Reserve Fund \$0	Reserve Fund (%)	<u>Rate(%)</u> 0	<u>Teeter Plan Participant</u> Y

D. AUTHORITY

Issuing Authority	CDIAC Nbr	Principal Amt
Vallejo Public Financing Authority	2003-2005	\$5,100,000.00

2012 MARKS ROOS FISCAL STATUS REPORT

		Issuing Entity,	Rating(s)	Type of		Maturity Date/	T 4 4
<u>Date</u>	Amount(s)	County, Type of Debt, Purpose	Enhancmt	<u>Sale</u>	Role Participant	Type	<u>Interest</u>
07-07-1994	\$750,000	Vallejo Solano CDIAC Number: 1994-1265 Special assessment bond Multiple Capital Improvements, Public Works NEQ Neighborhood F AD No 68 Subject to Alternative Minimum Tax	NR	Neg	(BC) Jones Hall Hill (FA) Rod Gunn (TR) Union Bank (UW) M L Stern & Co	09-02-14 Serial	TIC: 7.098 NIC:

LOCAL OBLIGOR INFORMATION

A. FUND BALANCES	B. DELINQUENCY	C. TEETER PLAN
II. I CILD BILLIII (CED	 D. DELINQUENCI	C. ILLIER ILLI

Authority

Reserve **Principal Amt Minimum Bond** Capitalized **Bond Reserve** Outstanding Reserve Interest Year **Fund** Fund (%) Rate(%) **Teeter Plan Participant** 11/12 \$185,000 \$0 \$0 \$0

D. AUTHORITY

<u>Issuing Authority</u>	CDIAC Nbr	Principal Amt
Vallejo Public Financing Authority	2003-2005	\$5,100,000.00



2012 MARKS ROOS FISCAL STATUS REPORT

<u>Date</u>	Amount(s)	Issuing Entity, County, Type of Debt, Purpose	Rating(s) <u>Enhancmt</u>	Type o Sale	f <u>Role Participant</u>	Maturity Date/ <u>Type</u>	<u>Interest</u>
12-08-2003	\$8,170,000	Vallejo Solano CDIAC Number: 2003-2006 Special assessment bond Multiple Capital Improvements, Public Works Northeast Quadrant ID No 2003-1	NR	Neg	(BC) Jones Hall (FA) Rod Gunn (TR) Wells Fargo Bank NA (UW) Wulff Hansen & Co	09-01-34 Comb	TIC: 6.257 NIC:

LOCAL OBLIGOR INFORMATION

A. FUND BALANCES		B. DELINQUENCY	C. TEETER PLAN
	Authority		

	Principal Amt	Minimum Bond	Capitalized	Bond Reserve	Reserve		
<u>Year</u>	Outstanding	Reserve	<u>Interest</u>	Fund	Fund (%)	Rate(%)	Teeter Plan Participant
11/12	\$7,245,000	\$594,675	\$0	\$598,619		0.14	Y

D. AUTHORITY

Issuing AuthorityCDIAC NbrPrincipal AmtVallejo Public Financing Authority2003-2005\$5,100,000.00

2012 MARKS ROOS FISCAL STATUS REPORT

Current Year

<u>Date</u>	Amount(s)	Issuing Entity, County, Type of Debt, Purpose	Rating(s) <u>Enhancmt</u>	Type of Sale	f <u>Role Participant</u>	Maturity Date/ <u>Type</u>	Interest
06-01-2009	\$342,122	Sonoma County Public Financing Authority Sonoma CDIAC Number: 2009-0457 Special assessment bond Residential Energy Conservation, Improvement Energy Independence Ser B-20 Federally Taxable Refunding	NR	Neg	(BC) Richards Watson (PU) Sonoma Co (TR) Sonoma Co PFA	09-02-29 Term	TIC: NIC: Variable

YEARLY FISCAL STATUS REPORT INFORMATION

A. FUND BALANCES	B. ISSUANCE FEE
------------------	-----------------

<u>Year</u> 11/12	Principal Amt Outstanding \$219,036	Minimum Bond Reserve \$0	Capitalized <u>Interest</u> \$0	Fund \$0	<u>Issuance Cost</u> \$2,500	
C. TEETER PLAN		D. INVESTMENT	D. INVESTMENT CONTRACT (Current Year Only)			SERVICE FEE (Current Year Only)
		Maturity	Commission	Interest		Service
Teeter Plan Pa	articipant	Date	Amount	Earn	Type of Service	<u>Amount</u>
Y			NR	NR		

			Purchase or	Loan Amount		Current Year Deling		quency	
Type	<u>Issuer</u>	Date of Loan	Loan Amount	Outstanding	CDIAC Nbr	Admin Fees	Rate	Reported	Tax Type
Loan	Sonoma County	06-01-2009	\$342,122.00	\$219,035.55		\$0.00	0		
		Total	\$342,122.00	\$219,035.55					

2012 MARKS ROOS FISCAL STATUS REPORT

<u>Date</u>	Amount(s)	Issuing Entity, County, Type of Debt, Purpose	Rating(s) Enhancmt	Type of <u>Sale</u>	Role Participant	Maturity Date/ <u>Type</u>	<u>Interest</u>
07-01-2009	\$427,655	Sonoma County Public Financing Authority Sonoma CDIAC Number: 2009-0828 Special assessment bond Residential Energy Conservation, Improvement Energy Independence Ser C-20 Federally Taxable	NR	Neg	(BC) Richards Watson (PU) Sonoma Co (TR) Sonoma Co	09-02-29 Term	TIC: NIC: Variable

YEARLY FISCAL STATUS REPORT INFORMATION

A FUND RALANCES	B. ISSUANCE FEE

NR

	Principal Amt	Minimum Bond	Capitalized	Bond Reserve				
Year	Outstanding	Reserve	Interest	<u>Fund</u>	Issuance Cost			
11/12	\$316,453	\$0	\$0	\$0	\$1,250			
C. TEETER PLAN		D. INVESTMENT	CONTRACT (Current	Year Only)	E. PROFESSIONAL SERVICE FEE (Current Year Only)			
		Maturity	Commission	Interest		Service		
Teeter Plan	Participant	Date	Amount	Earn	Type of Service	<u>Amount</u>		

NR

F. LOCAL OBLIGORS

Y

			Purchase or	Loan Amount		Current Year		quency	
Type	<u>Issuer</u>	Date of Loan	Loan Amount	Outstanding	CDIAC Nbr	Admin Fees	Rate	Reported	Tax Type
Loan	Sonoma County	07-01-2009	\$427,655.00	\$316,452.84		\$0.00	0		
		Total	\$427,655.00	\$316,452.84					

2012 MARKS ROOS FISCAL STATUS REPORT

<u>Date</u>	Amount(s)	Issuing Entity, County, Type of Debt, Purpose	Rating(s) <u>Enhancmt</u>	Type o <u>Sale</u>	of <u>Role Participant</u>	Maturity Date/ <u>Type</u>	Interest
07-01-2009	\$139,813	Sonoma County Public Financing Authority Sonoma CDIAC Number: 2009-0841 Special assessment bond Residential Energy Conservation, Improvement Energy Independence Series A-10 Federally Taxable	NR	Neg	(BC) Richards Watson (PU) Sonoma Co (TR) Sonoma Co	09-02-19 Term	TIC: NIC: Variable

YEARLY FISCAL STATUS REPORT INFORMATION

A. FUND BALANCES	B. ISSUANCE FEE
------------------	-----------------

<u>Year</u> 11/12	Principal Amt Outstanding \$107,321	Minimum Bond Reserve \$0	Capitalized <u>Interest</u> \$0	Bond Reserve Fund \$0	<u>Issuance Cost</u> \$1,250				
C. TEETER PLAN		D. INVESTMENT	D. INVESTMENT CONTRACT (Current Year Only)			E. PROFESSIONAL SERVICE FEE (Current Year Only)			
		Maturity	Commission	Interest		Service			
Teeter Plan	<u>Participant</u>	<u>Date</u>	Amount	<u>Earn</u>	Type of Service	<u>Amount</u>			
Y			NR	NR					

			Purchase or	Loan Amount		Current Year	Delinquency			
Type	<u>Issuer</u>	Date of Loan	Loan Amount	Outstanding	CDIAC Nbr	Admin Fees	Rate	Reported	Tax Type	
Loan	Sonoma County	07-01-2009	\$139,813.00	\$107,320.97		\$0.00	0			
		Total	\$139,813.00	\$107,320.97						

2012 MARKS ROOS FISCAL STATUS REPORT

<u>Date</u>	Amount(s)	Issuing Entity, County, Type of Debt, Purpose	Rating(s) <u>Enhancmt</u>	Type o <u>Sale</u>	of <u>Role Participant</u>	Maturity Date/ <u>Type</u>	Interest
08-03-2009	\$2,806	Sonoma County Public Financing Authority Sonoma CDIAC Number: 2009-0923 Special assessment bond Residential Energy Conservation, Improvement Energy Independence Program Series A-5 Federally Taxable	NR	Neg	(BC) Richards Watson (PU) Sonoma Co (TR) Sonoma Co PFA	09-02-14 Term	TIC: NIC: Variable

YEARLY FISCAL STATUS REPORT INFORMATION

A FUND RALANCES	B. ISSUANCE FEE

NR

	Principal Amt	Minimum Bond	Capitalized	Bond Reserve				
Year	Outstanding	Reserve	Interest	<u>Fund</u>	Issuance Cost			
11/12	\$1,532	\$0	\$0	\$0	\$833			
C. TEETER PLAN		D. INVESTMENT	CONTRACT (Current	Year Only)	E. PROFESSIONAL SERVICE FEE (Current Year Only)			
		Maturity	Commission	Interest		Service		
Teeter F	Plan Participant	Date	Amount	Earn	Type of Service	<u>Amount</u>		

NR

F. LOCAL OBLIGORS

Y

			Purchase or	Loan Amount		Current Year	Delir	quency	
Type	<u>Issuer</u>	Date of Loan	Loan Amount	Outstanding	CDIAC Nbr	Admin Fees	Rate	Reported	Tax Type
Loan	Sonoma County	08-03-2009	\$2,806.00	\$1,531.57		\$0.00	0		
		Total	\$2,806.00	\$1,531.57					

2012 MARKS ROOS FISCAL STATUS REPORT

Current Year

Delinquency

<u>Date</u>	Amount(s)	Issuing Entity, County, Type of Debt, Purpose	Rating(s) <u>Enhancmt</u>	Type of Sale	f <u>Role Participant</u>	Maturity Date/ <u>Type</u>	Interest
08-03-2009	\$159,981	Sonoma County Public Financing Authority Sonoma CDIAC Number: 2009-0924 Special assessment bond Residential Energy Conservation, Improvement Energy Independence Program Series B-10 Federally Taxable	NR	Neg	(BC) Richards Watson (PU) Sonoma Co (TR) Sonoma Co PFA	09-02-19 Term	TIC: NIC: Variable

YEARLY FISCAL STATUS REPORT INFORMATION

A. FUND BALANCES

B. ISSUANCE FEE

	Principal Amt	Minimum Bond	Capitalized	Bond Reserve	
Year	Outstanding	Reserve	<u>Interest</u>	<u>Fund</u>	Issuance Cost
11/12	\$130,337	\$0	\$0	\$0	\$833

C. TEETER PLAN D. INVESTMENT CONTRACT (Current Year Only) E. PROFESSIONAL SERVICE FEE (Current Year Only)

MaturityCommissionInterestServiceDateAmountEarnType of ServiceAmountNRNR

F. LOCAL OBLIGORS

Teeter Plan Participant

Y

			I di ciidoc oi	Loan Amount			Delli	quency	
Type	<u>Issuer</u>	Date of Loan	Loan Amount	Outstanding	CDIAC Nbr	Admin Fees	Rate	Reported	Tax Type
Loan	Sonoma County	08-03-2009	\$159,981.00	\$130,336.95		\$0.00	0		
		Total	\$159,981.00	\$130,336.95					

Purchase or

Loan Amount

2012 MARKS ROOS FISCAL STATUS REPORT

<u>Date</u>	Amount(s)	Issuing Entity, County, Type of Debt, Purpose	Rating(s) Enhancmt	Type of <u>Sale</u>	Role Participant	Maturity Date/ <u>Type</u>	Interest
08-03-2009	\$957,473	Sonoma County Public Financing Authority Sonoma CDIAC Number: 2009-0925 Special assessment bond Residential Energy Conservation, Improvement Energy Independence Program Series D-20 Federally Taxable	NR	Neg	(BC) Richards Watson (PU) Sonoma Co (TR) Sonoma Co PFA	09-02-29 Term	TIC: NIC: Variable

YEARLY FISCAL STATUS REPORT INFORMATION

A. FUND BALANCES B. ISSUA

<u>Year</u> 11/12	Principal Amt Outstanding \$694,384	Minimum Bond <u>Reserve</u> \$0	Capitalized <u>Interest</u> \$0	Bond Reserve Fund \$0	<u>Issuance Cost</u> \$833			
C. TEETER PLAN		D. INVESTMENT	CONTRACT (Current Year	r Only)	E. PROFESSIONAL SERVICE FEE (Current Year Only			
		Maturity	Commission	Interest		Service		
Teeter Plan I	<u>Participant</u>	<u>Date</u>	<u>Amount</u>	<u>Earn</u>	Type of Service	<u>Amount</u>		
Y			NR	NR				

F. LOCAL OBLIGORS

			Purchase or	Loan Amount		Current Year	Delir	quency	
Type	<u>Issuer</u>	Date of Loan	Loan Amount	Outstanding	CDIAC Nbr	Admin Fees	Rate	Reported	Tax Type
Loan	Sonoma County	08-03-2009	\$957,473.00	\$694,383.90		\$0.00	0		
		Total	\$957,473.00	\$694,383.90					

2012 MARKS ROOS FISCAL STATUS REPORT

Amount

Delinquency

Current Year

<u>Date</u>	Amount(s)	Issuing Entity, County, Type of Debt, Purpose	Rating(s) Enhancmt	Type of <u>Sale</u>	Role Participant	Maturity Date/ <u>Type</u>	<u>Interest</u>
09-01-2009	\$9,024	Sonoma County Public Financing Authority Sonoma CDIAC Number: 2009-1033 Special assessment bond Residential Energy Conservation, Improvement	NR	Neg	(BC) Richards Watson (TR) Sonoma Co PFA (UW) Sonoma Co	09-02-14 Term	TIC: NIC: Variable

YEARLY FISCAL STATUS REPORT INFORMATION

A. FUND BALANCES

B. ISSUANCE FEE

YearOutstandingReserveInterestFundIssuance Cost11/12\$4,900\$0\$0\$0\$833

Energy Independence Series B-5

Federally Taxable

C. TEETER PLAN

D. INVESTMENT CONTRACT (Current Year Only)

Maturity

Commission

Interest

Service

Maturity Commission Interest

Date Amount Earn NR

NR

F. LOCAL OBLIGORS

Teeter Plan Participant

			i di chase oi	Loan Amount		Current rem	Dem	iquency	
Type	<u>Issuer</u>	Date of Loan	Loan Amount	Outstanding	CDIAC Nbr	Admin Fees	Rate	Reported	Tax Type
Loan	Sonoma County	09-01-2009	\$9,024.00	\$4,899.75		\$0.00	0		
		Total	\$9,024.00	\$4,899.75					

Purchase or

I oan Amount

2012 MARKS ROOS FISCAL STATUS REPORT

<u>Date</u>	Amount(s)	Issuing Entity, County, Type of Debt, Purpose	Rating(s) <u>Enhancmt</u>	Type of Sale	f <u>Role Participant</u>	Maturity Date/ <u>Type</u>	<u>Interest</u>
09-01-2009	\$146,236	Sonoma County Public Financing Authority Sonoma CDIAC Number: 2009-1034 Special assessment bond Residential Energy Conservation, Improvement Energy Independence Series C-10 Federally Taxable	NR	Neg	(BC) Richards Watson (PU) Sonoma Co (TR) Sonoma Co PFA	09-02-19 Term	TIC: NIC: Variable

YEARLY FISCAL STATUS REPORT INFORMATION

A. FUND BAL	ANCES				B. ISSUANCE FEE
	D	M:: D J	C:4-1: J	D J D	

NR

<u>Year</u> 11/12	Principal Amt Outstanding \$80,822	Minimum Bond Reserve \$0	Capitalized <u>Interest</u> \$0	Bond Reserve Fund \$0	<u>Issuance Cost</u> \$833	
C. TEETER PLAN		D. INVESTMENT O	CONTRACT (Current Yea	ar Only)	E. PROFESSIONAL S	SERVICE FEE (Current Year Only)
		Maturity	Commission	Interest		Service
Teeter Plan F	<u>Participant</u>	<u>Date</u>	Amount	<u>Earn</u>	Type of Service	<u>Amount</u>

NR

F. LOCAL OBLIGORS

Y

			Purchase or	Loan Amount		Current Year	Delir	quency	
Type	<u>Issuer</u>	Date of Loan	Loan Amount	Outstanding	CDIAC Nbr	Admin Fees	Rate	Reported	Tax Type
Loan	Sonoma County	09-01-2009	\$146,236.00	\$80,821.79		\$0.00	0		
		Total	\$146,236.00	\$80,821.79					

2012 MARKS ROOS FISCAL STATUS REPORT

<u>Date</u>	Amount(s)	Issuing Entity, County, Type of Debt, Purpose	Rating(s) Enhancmt	Type of <u>Sale</u>	Role Participant	Maturity Date/ <u>Type</u>	Interest
09-01-2009	\$3,856,497	Sonoma County Public Financing Authority Sonoma CDIAC Number: 2009-1035 Special assessment bond Residential Energy Conservation, Improvement Energy Independence Series E-20 Federally Taxable	NR	Neg	(BC) Richards Watson (TR) Sonoma Co PFA (UW) Sonoma Co	09-02-29 Term	TIC: NIC: Variable

YEARLY FISCAL STATUS REPORT INFORMATION

A. FUND BALANCES	B. ISSUANCE FEE
------------------	-----------------

<u>Year</u> 11/12	Principal Amt Outstanding \$3,384,809	Minimum Bond <u>Reserve</u> \$0	Capitalized <u>Interest</u> \$0	Bond Reserve Fund \$0	<u>Issuance Cost</u> \$833		
C. TEETER PLAN		D. INVESTMENT	CONTRACT (Current Year	r Only)	E. PROFESSIONAL SERVICE FEE (Current Year Only)		
		Maturity	Commission	Interest		Service	
Teeter Plan l	<u>Participant</u>	<u>Date</u>	<u>Amount</u>	Earn	Type of Service	<u>Amount</u>	
Y			NR	NR			

F. LOCAL OBLIGORS

			Purchase or	Loan Amount		Current Year	Delir	quency	
Type	<u>Issuer</u>	Date of Loan	Loan Amount	Outstanding	CDIAC Nbr	Admin Fees	Rate	Reported	Tax Type
Loan	Sonoma County	09-01-2009	\$3,856,497.00	\$3,384,809.24		\$0.00	0		
		Total	\$3,856,497.00	\$3,384,809.24					

2012 MARKS ROOS FISCAL STATUS REPORT

<u>Date</u>	Amount(s)	Issuing Entity, County, Type of Debt, Purpose	Rating(s) <u>Enhancmt</u>	Type of Sale	f <u>Role Participant</u>	Maturity Date/ <u>Type</u>	<u>Interest</u>
10-01-2009	\$1,889,774	Sonoma County Public Financing Authority Sonoma CDIAC Number: 2009-1135 Special assessment bond Residential Energy Conservation, Improvement Energy Independence Series F-20 Federally Taxable	NR	Neg	(BC) Richards Watson (PU) Sonoma Co (TR) Sonoma Co PFA	09-02-29 Term	TIC: NIC: Variable

YEARLY FISCAL STATUS REPORT INFORMATION

A. FUND BALANCES	B. ISSUANCE FEE
------------------	-----------------

	Principal Amt	Minimum Bond	Capitalized	Bond Reserve		
<u>Year</u>	Outstanding	Reserve	Interest	<u>Fund</u>	Issuance Cost	
11/12	\$1,354,729	\$0	\$0	\$0	\$1,250	
C. TEETEI	R PLAN	D. INVESTMENT	CONTRACT (Current	Year Only)	E. PROFESSIONAL	SERVICE FEE (Current Year Only)
		Maturity	Commission	Interest		Service
Tootor Plan	Dontisinant	D-4-		•	Type of Service	Amount

Teeter Plan Participant **Date Amount Earn** Type of Service Y NR NR

F. LOCAL OBLIGORS

			Purchase or	Loan Amount		Current Year	Delir	quency	
Type	<u>Issuer</u>	Date of Loan	Loan Amount	Outstanding	CDIAC Nbr	Admin Fees	Rate	Reported	Tax Type
Loan	Sonoma County	10-01-2009	\$1,889,774.00	\$1,354,729.28		\$0.00	0		
		Total	\$1,889,774.00	\$1,354,729.28					

2012 MARKS ROOS FISCAL STATUS REPORT

		Issuing Entity,	Rating(s)	Type of	Î	Maturity Date/	
<u>Date</u>	Amount(s)	County, Type of Debt, Purpose	Enhancmt	Sale	Role Participant	Type	<u>Interest</u>
10-01-2009	\$1,034,499	Sonoma County Public Financing Authority Sonoma CDIAC Number: 2009-1136 Special assessment bond Residential Energy Conservation, Improvement Energy Independence Series D-10 Federally Taxable	NR	Neg	(BC) Richards Watson (PU) Sonoma Co (TR) Sonoma Co PFA	09-02-19 Term	TIC: NIC: Variable

YEARLY FISCAL STATUS REPORT INFORMATION

A. FUND BALANCES	B. ISSUANCE FEE
------------------	-----------------

<u>Year</u> 11/12	Principal Amt Outstanding \$772,874	Minimum Bond <u>Reserve</u> \$0	Capitalized <u>Interest</u> \$0	Bond Reserve Fund \$0	<u>Issuance Cost</u> \$1,250			
C. TEETER PLAN		D. INVESTMENT (D. INVESTMENT CONTRACT (Current Year Only)			E. PROFESSIONAL SERVICE FEE (Current Year Only)		
		Maturity	Commission	Interest		Service		
Teeter Plan I	Participant	<u>Date</u>	<u>Amount</u>	Earn	Type of Service	<u>Amount</u>		
Y			NR	NR				

F. LOCAL OBLIGORS

			Purchase or	Loan Amount		Current Year	Delir	quency	
Type	<u>Issuer</u>	Date of Loan	Loan Amount	Outstanding	CDIAC Nbr	Admin Fees	Rate	Reported	Tax Type
Loan	Sonoma County	10-01-2009	\$1,034,499.00	\$772,874.26		\$0.00	0		
		Total	\$1,034,499.00	\$772,874.26					

2012 MARKS ROOS FISCAL STATUS REPORT

<u>Date</u>	Amount(s)	Issuing Entity, County, Type of Debt, Purpose	Rating(s) <u>Enhancmt</u>	Type of <u>Sale</u>	f <u>Role Participant</u>	Maturity Date/ <u>Type</u>	<u>Interest</u>
11-02-2009	\$1,665,180	Sonoma County Public Financing Authority Sonoma CDIAC Number: 2009-1287 Special assessment bond Residential Energy Conservation, Improvement Energy Independence Series G-20 Federally Taxable	NR	Neg	(BC) Richards Watson (PU) Sonoma Co (TR) Sonoma Co PFA	09-02-30 Term	TIC: NIC: Variable

YEARLY FISCAL STATUS REPORT INFORMATION

A. FUND BALANCES	B. ISSUANCE FEE
------------------	-----------------

<u>Year</u> 11/12	Principal Amt Outstanding \$1,408,511	Minimum Bond <u>Reserve</u> \$0	Capitalized <u>Interest</u> \$0	Bond Reserve Fund \$0	<u>Issuance Cost</u> \$833			
C. TEETER PLAN		D. INVESTMENT	D. INVESTMENT CONTRACT (Current Year Only)			E. PROFESSIONAL SERVICE FEE (Current Year Only)		
		Maturity	Commission	Interest		Service		
Teeter Plan I	<u>Participant</u>	<u>Date</u>	Amount	<u>Earn</u>	Type of Service	<u>Amount</u>		
Y			NR	NR				

F. LOCAL OBLIGORS

			Purchase or	Loan Amount		Current Year	Delir	quency	
Type	<u>Issuer</u>	Date of Loan	Loan Amount	Outstanding	CDIAC Nbr	Admin Fees	Rate	Reported	Tax Type
Loan	Sonoma County	11-02-2009	\$1,665,180.00	\$1,408,511.12		\$0.00	0		
		Total	\$1,665,180.00	\$1,408,511.12					

2012 MARKS ROOS FISCAL STATUS REPORT

<u>Date</u>	Amount(s)	Issuing Entity, County, Type of Debt, Purpose	Rating(s) <u>Enhancmt</u>	Type of <u>Sale</u>	f <u>Role Participant</u>	Maturity Date/ <u>Type</u>	Interest
11-02-2009	\$29,720	Sonoma County Public Financing Authority Sonoma CDIAC Number: 2009-1288 Special assessment bond Residential Energy Conservation, Improvement Energy Independence Series C-5 Federally Taxable	NR	Neg	(BC) Richards Watson (PU) Sonoma Co (TR) Sonoma Co PFA	09-02-15 Term	TIC: NIC: Variable

YEARLY FISCAL STATUS REPORT INFORMATION

A. FUND BAI	LANCES				B. ISSUANCE FEE
	D'' 1 A4	M:: D J	C!4-1! J	D J D	

<u>Year</u> 11/12	Principal Amt Outstanding \$21,851	Minimum Bond <u>Reserve</u> \$0	Capitalized <u>Interest</u> \$0	Bond Reserve Fund \$0	<u>Issuance Cost</u> \$833
C. TEETER PLAN		D. INVESTMENT CONTRACT (Current Year		Year Only)	E. PROFESSIONAL SERVICE FEE (Current Year Only)
		Maturity	Commission	Interest	Service

Teeter Plan Participant Type of Service **Amount Date Amount Earn** Y NR NR

F. LOCAL OBLIGORS

			Purchase or	Loan Amount		Current Year	Delir	quency	
Type	<u>Issuer</u>	Date of Loan	Loan Amount	Outstanding	CDIAC Nbr	Admin Fees	Rate	Reported	Tax Type
Loan	Sonoma County	11-02-2009	\$29,720.00	\$21,850.78		\$0.00	0		
		Total	\$29,720.00	\$21,850.78					

2012 MARKS ROOS FISCAL STATUS REPORT

<u>Date</u>	Amount(s)	Issuing Entity, County, Type of Debt, Purpose	Rating(s) <u>Enhancmt</u>	Type of <u>Sale</u>	f <u>Role Participant</u>	Maturity Date/ <u>Type</u>	Interest
11-02-2009	\$164,954	Sonoma County Public Financing Authority Sonoma CDIAC Number: 2009-1289 Special assessment bond Residential Energy Conservation, Improvement Energy Independence Series E-10 Federally Taxable	NR	Neg	(BC) Richards Watson (PU) Sonoma Co (TR) Sonoma Co PFA	09-02-20 Term	TIC: NIC: Variable

YEARLY FISCAL STATUS REPORT INFORMATION

A. FUND BAL	ANCES				B. ISSUANCE FEE
	D	M:: D J	C:4-1: J	D J D	

<u>Year</u> 11/12	Principal Amt Outstanding \$122,419	Minimum Bond <u>Reserve</u> \$0	Capitalized <u>Interest</u> \$0	Bond Reserve Fund \$0	<u>Issuance Cost</u> \$833			
C. TEETER PLAN		D. INVESTMENT	D. INVESTMENT CONTRACT (Current Year Only)			E. PROFESSIONAL SERVICE FEE (Current Year Only)		
		Maturity	Commission	Interest		Service		
Teeter Plan Participant		<u>Date</u>	Amount	<u>Earn</u>	Type of Service	<u>Amount</u>		
Y			NR	NR				

F. LOCAL OBLIGORS

			Purchase or	Loan Amount		Current Year	Delir	quency	
Type	<u>Issuer</u>	Date of Loan	Loan Amount	Outstanding	CDIAC Nbr	Admin Fees	Rate	Reported	Tax Type
Loan	Sonoma County	11-02-2009	\$164,954.00	\$122,419.46		\$0.00	0		
		Total	\$164,954.00	\$122,419.46					

2012 MARKS ROOS FISCAL STATUS REPORT

<u>Date</u>	Amount(s)	Issuing Entity, County, Type of Debt, Purpose	Rating(s) <u>Enhanemt</u>	Type of Sale	f <u>Role Participant</u>	Maturity Date/ <u>Type</u>	Interest
12-01-2009	\$178,432	Sonoma County Public Financing Authority Sonoma CDIAC Number: 2009-1396 Special assessment bond Residential Energy Conservation, Improvement Energy Independence Program Series F-10 Federally Taxable	NR	Neg	(BC) Richards Watson (PU) Sonoma Co (TR) Sonoma Co PFA	09-02-20 Term	TIC: NIC: Variable

YEARLY FISCAL STATUS REPORT INFORMATION

A TUND DAY ANGEG	B. ISSUANCE FEE
A. FUND BALANCES	D. ISSUANCE FEE

Voor	Principal Amt Outstanding	Minimum Bond Reserve	Capitalized <u>Interest</u>	Bond Reserve <u>Fund</u>	Issuance Cost		
<u>Year</u> 11/12	\$121,350	\$0	\$0	\$0	\$833		
C TELEBER	DY AN	D INTEGRACION (NONTED A CITE (C	0.1.)	E DDOEEGGIONAL		
C. TEETER	PLAN	D. INVESTMENT C	CONTRACT (Current Year	r Only)	E. PROFESSIONAL SERVICE FEE (Current Year Only)		
		Maturity	Commission	Interest		Service	
Teeter Plan Participant		Date	<u>Amount</u>	<u>Earn</u>	Type of Service	<u>Amount</u>	
Y			NR	NR			

			Purchase or	Loan Amount		Current Year	Delir	quency	
Type	<u>Issuer</u>	Date of Loan	Loan Amount	Outstanding	CDIAC Nbr	Admin Fees	Rate	Reported	Tax Type
Loan	Sonoma County	12-01-2009	\$178,432.00	\$121,350.01		\$0.00	0		
		Total	\$178,432.00	\$121,350.01					

2012 MARKS ROOS FISCAL STATUS REPORT

<u>Date</u>	Amount(s)	Issuing Entity, County, Type of Debt, Purpose	Rating(s) Enhancmt	Type of <u>Sale</u>	f <u>Role Participant</u>	Maturity Date/ <u>Type</u>	<u>Interest</u>
12-01-2009	\$2,528,032	Sonoma County Public Financing Authority Sonoma CDIAC Number: 2009-1397 Special assessment bond Residential Energy Conservation, Improvement Energy Independence Program Series H-20 Federally Taxable	NR	Neg	(BC) Richards Watson (PU) Sonoma Co (TR) Sonoma Co PFA	09-02-30 Term	TIC: NIC: Variable

YEARLY FISCAL STATUS REPORT INFORMATION

A TUND DAY ANGEG	B. ISSUANCE FEE
A. FUND BALANCES	D. ISSUANCE FEE

NR

<u>Year</u> 11/12	Principal Amt Outstanding \$2,275,116	Minimum Bond <u>Reserve</u> \$0	Capitalized <u>Interest</u> \$0	Bond Reserve Fund \$0	<u>Issuance Cost</u> \$833		
C. TEETER PLAN		D. INVESTMENT CONTRACT (Current Year Only)			E. PROFESSIONAL SERVICE FEE (Current Year Only)		
		Maturity	Commission	Interest		Service	
Teeter Plan Participant		<u>Date</u>	Amount	<u>Earn</u>	Type of Service	<u>Amount</u>	

NR

F. LOCAL OBLIGORS

Y

			Purchase or	Loan Amount		Current Year	Delir	quency	
Type	<u>Issuer</u>	Date of Loan	Loan Amount	Outstanding	CDIAC Nbr	Admin Fees	Rate	Reported	Tax Type
Loan	Sonoma County	12-01-2009	\$2,528,032.00	\$2,275,116.23		\$0.00	0		
		Total	\$2,528,032.00	\$2,275,116.23					

2012 MARKS ROOS FISCAL STATUS REPORT

<u>Date</u>	Amount(s)	Issuing Entity, County, Type of Debt, Purpose	Rating(s) <u>Enhancmt</u>	Type o <u>Sale</u>	of <u>Role Participant</u>	Maturity Date/ <u>Type</u>	<u>Interest</u>
12-01-2009	\$3,158	Sonoma County Public Financing Authority Sonoma CDIAC Number: 2009-1398 Special assessment bond Residential Energy Conservation, Improvement Energy Independence Program Series D-5 Federally Taxable	NR	Neg	(BC) Richards Watson (PU) Sonoma Co (TR) Sonoma Co PFA	09-02-15 Term	TIC: NIC: Variable

YEARLY FISCAL STATUS REPORT INFORMATION

٨	FUND RALANCES	B. ISSUANCE FEE

NR

	Principal Amt	Minimum Bond	Capitalized	Bond Reserve				
Year	Outstanding	Reserve	Interest	<u>Fund</u>	Issuance Cost			
11/12	\$2,322	\$0	\$0	\$0	\$833			
C. TEETER	R PLAN	D. INVESTMENT	D. INVESTMENT CONTRACT (Current Year Only)			E. PROFESSIONAL SERVICE FEE (Current Year Only)		
		Maturity	Commission	Interest		Service		
Teeter Plan	Participant	Date	Amount	Earn	Type of Service	<u>Amount</u>		

NR

			Purchase or	Loan Amount		Current Year	Delinquency		
Type	Issuer	Date of Loan	Loan Amount	Outstanding	CDIAC Nbr	Admin Fees	Rate	Reported	Tax Type
Loan	Sonoma County	12-01-2009	\$3,158.00	\$2,321.89		\$0.00	0		
		Total	\$3,158.00	\$2,321.89					

2012 MARKS ROOS FISCAL STATUS REPORT

<u>Date</u>	Amount(s)	Issuing Entity, <u>County, Type of Debt, Purpose</u>	Rating(s) Enhancmt	Type of <u>Sale</u>	f <u>Role Participant</u>	Maturity Date/ <u>Type</u>	Interest
01-04-2010	\$303,788	Sonoma County Public Financing Authority Sonoma CDIAC Number: 2009-1544 Special assessment bond Residential Energy Conservation, Improvement Energy Independence Series A-10 Federally Taxable	NR	Neg	(BC) Richards Watson (PU) Sonoma Co (TR) Sonoma Co PFA	09-02-20 Term	TIC: NIC: Variable

YEARLY FISCAL STATUS REPORT INFORMATION

A. FUND BALANCES	B. ISSUANCE FEE
------------------	-----------------

<u>Year</u> 11/12	Principal Amt <u>Outstanding</u> \$214,914	Minimum Bond <u>Reserve</u> \$0	Capitalized <u>Interest</u> \$0	Bond Reserve Fund \$0	<u>Issuance Cost</u> \$833			
C. TEETER PLAN		D. INVESTMENT (CONTRACT (Current Yea	r Only)	E. PROFESSIONAL SERVICE FEE (Current Year Only)			
		Maturity	Commission	Interest		Service		
Teeter Plan Participant		<u>Date</u>	Amount	<u>Earn</u>	Type of Service	<u>Amount</u>		
Y			NR	NR				

F. LOCAL OBLIGORS

			Purchase or	Loan Amount		Current Year	ear Delinquency		
Type	<u>Issuer</u>	Date of Loan	Loan Amount	Outstanding	CDIAC Nbr	Admin Fees	Rate	Reported	Tax Type
Loan	Sonoma County	01-04-2010	\$303,788.00	\$214,914.06		\$0.00	0		
		Total	\$303,788.00	\$214,914.06					

2012 MARKS ROOS FISCAL STATUS REPORT

<u>Date</u>	Amount(s)	Issuing Entity, County, Type of Debt, Purpose	Rating(s) Enhancmt	Type of <u>Sale</u>	f <u>Role Participant</u>	Maturity Date/ <u>Type</u>	<u>Interest</u>
01-04-2010	\$17,073	Sonoma County Public Financing Authority Sonoma CDIAC Number: 2009-1545 Special assessment bond Residential Energy Conservation, Improvement	NR	Neg	(BC) Richards Watson (PU) Sonoma Co (TR) Sonoma Co PFA	09-02-15 Term	TIC: NIC: Variable

YEARLY FISCAL STATUS REPORT INFORMATION

B. ISSUANCE FEE A. FUND BALANCES

Principal Amt Minimum Bond Capitalized **Bond Reserve Issuance Cost Year Outstanding** Reserve **Interest** Fund 11/12 \$0 \$0 \$833 \$12,553

Energy Independence Series A-5

Federally Taxable

C. TEETER PLAN D. INVESTMENT CONTRACT (Current Year Only) E. PROFESSIONAL SERVICE FEE (Current Year Only)

Service Maturity Commission Interest Type of Service **Amount Date Amount Earn** NR NR

F. LOCAL OBLIGORS

Teeter Plan Participant

			Purchase or	Loan Amount		Current Year	Delinquency		
Type	<u>Issuer</u>	Date of Loan	Loan Amount	Outstanding	CDIAC Nbr	Admin Fees	Rate	Reported	Tax Type
Loan	Sonoma County	01-04-2010	\$17,073.00	\$12,552.75		\$0.00	0		
		Total	\$17,073.00	\$12,552.75					

2012 MARKS ROOS FISCAL STATUS REPORT

<u>Date</u>	Amount(s)	Issuing Entity, <u>County, Type of Debt, Purpose</u>	Rating(s) Enhancmt	Type of <u>Sale</u>	f <u>Role Participant</u>	Maturity Date/ <u>Type</u>	Interest
01-04-2010	\$3,099,465	Sonoma County Public Financing Authority Sonoma CDIAC Number: 2009-1546 Special assessment bond Residential Energy Conservation, Improvement Energy Independence Series A-20 Federally Taxable	NR	Neg	(BC) Richards Watson (PU) Sonoma Co (TR) Sonoma Co PFA	09-02-30 Term	TIC: NIC: Variable

YEARLY FISCAL STATUS REPORT INFORMATION

A. FUND BALANCES	B. ISSUANCE FEE
A. HUND BALANCES	D. IBBUANCE FEE

<u>Year</u> 11/12	Principal Amt Outstanding \$2,488,910	Minimum Bond Reserve \$0	Capitalized <u>Interest</u> \$0	Bond Reserve Fund \$0	<u>Issuance Cost</u> \$833				
C. TEETER PLAN		D. INVESTMENT	D. INVESTMENT CONTRACT (Current Year Only)			E. PROFESSIONAL SERVICE FEE (Current Year Only)			
		Maturity	Commission	Interest		Service			
Teeter Plan I	Participant	<u>Date</u>	Amount	<u>Earn</u>	Type of Service	<u>Amount</u>			
Y			NR	NR					

F. LOCAL OBLIGORS

			Purchase or	Loan Amount		Current Year	Delinquency		
Type	<u>Issuer</u>	Date of Loan	Loan Amount	Outstanding	CDIAC Nbr	Admin Fees	Rate	Reported	Tax Type
Loan	Sonoma County	01-04-2010	\$3,099,465.00	\$2,488,909.72		\$0.00	0		
		Total	\$3,099,465.00	\$2,488,909.72					

2012 MARKS ROOS FISCAL STATUS REPORT

<u>Date</u>	Amount(s)	Issuing Entity, <u>County, Type of Debt, Purpose</u>	Rating(s) <u>Enhancmt</u>	Type of Sale	f <u>Role Participant</u>	Maturity Date/ <u>Type</u>	Interest
02-01-2010	\$2,220,683	Sonoma County Public Financing Authority Sonoma CDIAC Number: 2010-0088 Special assessment bond Residential Energy Conservation, Improvement Energy Independence Series B-20 Federally Taxable	NR	Neg	(BC) Richards Watson (PU) Sonoma Co (TR) Sonoma Co PFA	09-02-30 Term	TIC: NIC: Variable

YEARLY FISCAL STATUS REPORT INFORMATION

A. FUND BALANCES	B. ISSUANCE FEE

	Principal Amt	Minimum Bond	Capitalized	Bond Reserve					
<u>Year</u>	Outstanding	Reserve	Interest	<u>Fund</u>	Issuance Cost				
11/12	\$1,864,655	\$0	\$0	\$0	\$1,250				
C. TEETE	R PLAN	D. INVESTMENT	D. INVESTMENT CONTRACT (Current Year Only)			E. PROFESSIONAL SERVICE FEE (Current Year Only)			
		Maturity	Commission	Interest		Service			
Teeter Plan	n Participant	Date	Amount	Earn	Type of Service	<u>Amount</u>			

NR

F. LOCAL OBLIGORS

			Purchase or	Loan Amount		Current Year	Delinquency		
Type	<u>Issuer</u>	Date of Loan	Loan Amount	Outstanding	CDIAC Nbr	Admin Fees	Rate	Reported	Tax Type
Loan	Sonoma County	02-01-2010	\$2,220,683.00	\$1,864,655.08		\$0.00	0		
		Total	\$2,220,683.00	\$1,864,655.08					

2012 MARKS ROOS FISCAL STATUS REPORT

<u>Date</u>	Amount(s)	Issuing Entity, <u>County, Type of Debt, Purpose</u>	Rating(s) Enhancmt	Type of <u>Sale</u>	Role Participant	Maturity Date/ <u>Type</u>	Interest
02-01-2010	\$154,750	Sonoma County Public Financing Authority Sonoma CDIAC Number: 2010-0089 Special assessment bond Residential Energy Conservation, Improvement Energy Independence Series B-10 Federally Taxable	NR	Neg	(BC) Richards Watson (PU) Sonoma Co (TR) Sonoma Co PFA	09-02-20 Term	TIC: NIC: Variable

YEARLY FISCAL STATUS REPORT INFORMATION

A. FUND BAL	ANCES				B. ISSUANCE FEE
	D	M:: D J	C:4-1: J	D J D	

<u>Year</u> 11/12	Principal Amt Outstanding \$95,460	Minimum Bond <u>Reserve</u> \$0	Capitalized <u>Interest</u> \$0	Bond Reserve Fund \$0	<u>Issuance Cost</u> \$1,250				
C. TEETER PLAN		D. INVESTMENT	D. INVESTMENT CONTRACT (Current Year Only)			E. PROFESSIONAL SERVICE FEE (Current Year Only)			
		Maturity	Commission	Interest		Service			
Teeter Plan I	<u>Participant</u>	<u>Date</u>	Amount	<u>Earn</u>	Type of Service	<u>Amount</u>			
Y			NR	NR					

			Purchase or	Loan Amount		Current Year	Delinquency		
Type	<u>Issuer</u>	Date of Loan	Loan Amount	Outstanding	CDIAC Nbr	Admin Fees	Rate	Reported	Tax Type
Loan	Sonoma County	02-01-2010	\$154,750.00	\$95,459.76		\$0.00	0		
		Total	\$154,750.00	\$95,459.76					

2012 MARKS ROOS FISCAL STATUS REPORT

_		Issuing Entity,	Rating(s)	Type of		Maturity Date/	*
<u>Date</u>	Amount(s)	County, Type of Debt, Purpose	Enhancmt	Sale	Role Participant	Type	<u>Interest</u>
03-01-2010	\$2,022,604	Sonoma County Public Financing Authority Sonoma CDIAC Number: 2010-0169 Special assessment bond Residential Energy Conservation, Improvement Energy Independence Series C-20 Federally Taxable	NR	Neg	(BC) Richards Watson (PU) Sonoma Co (TR) Sonoma Co PFA	09-02-30 Term	TIC: NIC: Variable

YEARLY FISCAL STATUS REPORT INFORMATION

A. FUND BALANCES	B. ISSUANCE FEE
------------------	-----------------

	Principal Amt	Minimum Bond	Capitalized	Bond Reserve	
<u>Year</u>	Outstanding	Reserve	<u>Interest</u>	<u>Fund</u>	Issuance Cost
11/12	\$1,691,283	\$0	\$0	\$0	\$833
C. TEETER	PLAN	D. INVESTMENT	CONTRACT (Current	Year Only)	E. PROFESSIONAL SERVICE FEE (Current Year Only)

Service Commission Maturity Interest **Teeter Plan Participant** Type of Service **Amount** Date **Earn Amount**

Y NR

F. LOCAL OBLIGORS

			Purchase or	Loan Amount		Current Year	Delinquency		
Type	Issuer	Date of Loan	Loan Amount	Outstanding	CDIAC Nbr	Admin Fees	Rate	Reported	Tax Type
Loan	Sonoma County	03-01-2010	\$2,022,604.00	\$1,691,282.76		\$0.00	0		
		Total	\$2,022,604.00	\$1,691,282.76					

NR

2012 MARKS ROOS FISCAL STATUS REPORT

<u>Date</u>	Amount(s)	Issuing Entity, County, Type of Debt, Purpose	Rating(s) <u>Enhancmt</u>	Type of <u>Sale</u>	f <u>Role Participant</u>	Maturity Date/ <u>Type</u>	Interest
03-01-2010	\$195,689	Sonoma County Public Financing Authority Sonoma CDIAC Number: 2010-0170 Special assessment bond Residential Energy Conservation, Improvement Energy Independence Series C-10 Federally Taxable	NR	Neg	(BC) Richards Watson (PU) Sonoma Co (TR) Sonoma Co PFA	09-02-20 Term	TIC: NIC: Variable

YEARLY FISCAL STATUS REPORT INFORMATION

A. FUND BALANCES	B. ISSUANCE FEE
------------------	-----------------

<u>Year</u> 11/12	Principal Amt Outstanding \$174,195	Minimum Bond <u>Reserve</u> \$0	Capitalized <u>Interest</u> \$0	Bond Reserve Fund \$0	<u>Issuance Cost</u> \$833		
C. TEETER PLAN		D. INVESTMENT CONTRACT (Current Year Only)		E. PROFESSIONAL SERVICE FEE (Current Year Only)			
		Maturity	Commission	Interest		Service	
Teeter Plan I	<u>Participant</u>	<u>Date</u>	<u>Amount</u>	<u>Earn</u>	Type of Service	<u>Amount</u>	
Y			NR	NR			

F. LOCAL OBLIGORS

			Purchase or	Loan Amount		Current Year	Delinquency		
Type	<u>Issuer</u>	Date of Loan	Loan Amount	Outstanding	CDIAC Nbr	Admin Fees	Rate	Reported	Tax Type
Loan	Sonoma County	03-01-2010	\$195,689.00	\$174,194.75		\$0.00	0		
		Total	\$195,689.00	\$174,194.75					

2012 MARKS ROOS FISCAL STATUS REPORT

<u>Date</u>	Amount(s)	Issuing Entity, County , Type of Debt, Purpose	Rating(s) Enhancmt	Type of <u>Sale</u>	f <u>Role Participant</u>	Maturity Date/ <u>Type</u>	Interest
03-01-2010	\$73,013	Sonoma County Public Financing Authority Sonoma CDIAC Number: 2010-0171 Special assessment bond Residential Energy Conservation, Improvement Energy Independence Series B-5 Federally Taxable	NR	Neg	(BC) Richards Watson (PU) Sonoma Co (TR) Sonoma Co PFA	09-02-15 Serial	TIC: NIC: Variable

YEARLY FISCAL STATUS REPORT INFORMATION

A. FUND BALANCES	B. ISSUANCE FEE

	Principal Amt	Minimum Bond	Capitalized	Bond Reserve	
<u>Year</u>	Outstanding	Reserve	<u>Interest</u>	<u>Fund</u>	Issuance Cost
11/12	\$51,755	\$0	\$0	\$0	\$833
С. ТЕЕТЕР	R PLAN	D. INVESTMENT	CONTRACT (Current	Year Only)	E. PROFESSIONAL SERVICE FEE (Current Year Only)

Maturity Commission Interest Service

 Teeter Plan Participant
 Date
 Amount
 Earn
 Type of Service
 Amount

Teeter Plan ParticipantDateAmountEarnType of ServiceAmountYNRNR

			Purchase or	Loan Amount		Current Year	Delinquency		
Type	Issuer	Date of Loan	Loan Amount	Outstanding	CDIAC Nbr	Admin Fees	Rate	Reported	Tax Type
Loan	Sonoma County	03-01-2010	\$73,013.00	\$51,754.57		\$0.00	0		
		Total	\$73,013.00	\$51,754.57					

2012 MARKS ROOS FISCAL STATUS REPORT

<u>Date</u>	Amount(s)	Issuing Entity, County, Type of Debt, Purpose	Rating(s) Enhanemt	Type of <u>Sale</u>	Role Participant	Maturity Date/ <u>Type</u>	<u>Interest</u>
04-01-2010	\$16,627	Sonoma County Public Financing Authority Sonoma CDIAC Number: 2010-0278 Special assessment bond Residential Energy Conservation, Improvement Energy Independence Series C-5 Federally Taxable	NR	Neg	(BC) Richards Watson (PU) Sonoma Co (TR) Sonoma Co PFA	09-02-15 Serial	TIC: NIC: Variable

YEARLY FISCAL STATUS REPORT INFORMATION

A FUND RALANCES	B. ISSUANCE FEE
A. FUND RALANCES	B. ISSUANCE FEB

<u>Year</u> 11/12	Principal Amt Outstanding \$12,225	Minimum Bond Reserve \$0	Capitalized <u>Interest</u> \$0	Bond Reserve Fund \$0	<u>Issuance Cost</u> \$833				
C. TEETER PLAN		D. INVESTMENT	D. INVESTMENT CONTRACT (Current Year Only)			E. PROFESSIONAL SERVICE FEE (Current Year Only)			
		Maturity	Commission	Interest		Service			
Teeter Plan I	<u>Participant</u>	<u>Date</u>	Amount	<u>Earn</u>	Type of Service	<u>Amount</u>			
Y			NR	NR					

			Purchase or	Loan Amount		Current Year	ar Delinquency		
Type	Issuer	Date of Loan	Loan Amount	Outstanding	CDIAC Nbr	Admin Fees	Rate	Reported	Tax Type
Loan	Sonoma County	04-01-2010	\$16,627.00	\$12,224.72		\$0.00	0		
		Total	\$16,627.00	\$12,224.72					

2012 MARKS ROOS FISCAL STATUS REPORT

<u>Date</u>	Amount(s)	Issuing Entity, County, Type of Debt, Purpose	Rating(s) <u>Enhancmt</u>	Type of <u>Sale</u>	f <u>Role Participant</u>	Maturity Date/ <u>Type</u>	Interest
04-01-2010	\$123,251	Sonoma County Public Financing Authority Sonoma CDIAC Number: 2010-0345 Special assessment bond Residential Energy Conservation, Improvement Energy Independence Series D-10 Federally Taxable	NR	Neg	(BC) Richards Watson (PU) Sonoma Co (TR) Sonoma Co PFA	09-02-20 Serial	TIC: NIC: Variable

YEARLY FISCAL STATUS REPORT INFORMATION

٨	FUND RALANCES	B. ISSUANCE FEE

NR

	Principal Amt	Minimum Bond	Capitalized	Bond Reserve				
Year	Outstanding	Reserve	Interest	<u>Fund</u>	Issuance Cost			
11/12	\$105,626	\$0	\$0	\$0	\$833			
C. TEETE	R PLAN	D. INVESTMENT	D. INVESTMENT CONTRACT (Current Year Only)			E. PROFESSIONAL SERVICE FEE (Current Year Only)		
		Maturity	Commission	Interest		Service		
Teeter Plan	<u>Participant</u>	Date	Amount	Earn	Type of Service	<u>Amount</u>		

NR

F. LOCAL OBLIGORS

Y

			Purchase or	Loan Amount		Current Year	Delinquency		
Type	<u>Issuer</u>	Date of Loan	Loan Amount	Outstanding	CDIAC Nbr	Admin Fees	Rate	Reported	Tax Type
Loan	Sonoma County	04-01-2010	\$123,251.00	\$105,626.17		\$0.00	0		
		Total	\$123,251.00	\$105,626.17					

2012 MARKS ROOS FISCAL STATUS REPORT

<u>Date</u>	Amount(s)	Issuing Entity, <u>County, Type of Debt, Purpose</u>	Rating(s) Enhancmt	Type of <u>Sale</u>	f <u>Role Participant</u>	Maturity Date/ <u>Type</u>	Interest
04-01-2010	\$2,300,901	Sonoma County Public Financing Authority Sonoma CDIAC Number: 2010-0346 Special assessment bond Residential Energy Conservation, Improvement Energy Independence Series D-20 Federally Taxable	NR	Neg	(BC) Richards Watson (PU) Sonoma Co (TR) Sonoma Co PFA	09-02-30 Serial	TIC: NIC: Variable

YEARLY FISCAL STATUS REPORT INFORMATION

A. FUND BALANCES	B. ISSUANCE FEE
------------------	-----------------

NR

<u>Year</u> 11/12	Principal Amt Outstanding \$1,818,022	Minimum Bond <u>Reserve</u> \$0	Capitalized <u>Interest</u> \$0	Bond Reserve Fund \$0	<u>Issuance Cost</u> \$833			
C. TEETER PLAN		D. INVESTMENT CONTRACT (Current Year Only)			E. PROFESSIONAL SERVICE FEE (Current Year Only)			
		Maturity	Commission	Interest		Service		
Teeter Plan Participant		<u>Date</u>	Amount	<u>Earn</u>	Type of Service	<u>Amount</u>		

NR

F. LOCAL OBLIGORS

Y

			Purchase or	Loan Amount		Current Year	ear Delinquency		
Type	<u>Issuer</u>	Date of Loan	Loan Amount	Outstanding	CDIAC Nbr	Admin Fees	Rate	Reported	Tax Type
Loan	Sonoma County	04-01-2010	\$2,300,901.00	\$1,818,021.55		\$0.00	0		
		Total	\$2,300,901.00	\$1,818,021.55					

2012 MARKS ROOS FISCAL STATUS REPORT

<u>Date</u>	Amount(s)	Issuing Entity, <u>County, Type of Debt, Purpose</u>	Rating(s) Enhanemt	Type of <u>Sale</u>	f <u>Role Participant</u>	Maturity Date/ <u>Type</u>	Interest
05-03-2010	\$1,955,599	Sonoma County Public Financing Authority Sonoma CDIAC Number: 2010-0439 Special assessment bond Residential Energy Conservation, Improvement Energy Independence Series E-20 Federally Taxable	NR	Neg	(BC) Richards Watson (TR) Sonoma Co PFA (UW) Sonoma Co	09-02-30 Term	TIC: NIC: Variable

YEARLY FISCAL STATUS REPORT INFORMATION

UANCE FI	EЕ
UP	NCE F

<u>Year</u> 11/12	Principal Amt Outstanding \$1,439,708	Minimum Bond Reserve \$0	Capitalized <u>Interest</u> \$0	Bond Reserve Fund \$0	<u>Issuance Cost</u> \$1,250	
C. TEETER	PLAN	D. INVESTMENT	CONTRACT (Current Ye	ar Only)	E. PROFESSIONAL	SERVICE FEE (Current Year Only)
		Maturity	Commission	Interest		Service
Teeter Plan	<u>Participant</u>	<u>Date</u>	Amount	<u>Earn</u>	Type of Service	<u>Amount</u>
Y			NR	NR		

F. LOCAL OBLIGORS

			Purchase or	Loan Amount		Current Year	Delir	quency	
Type	<u>Issuer</u>	Date of Loan	Loan Amount	Outstanding	CDIAC Nbr	Admin Fees	Rate	Reported	Tax Type
Loan	Sonoma County	05-03-2010	\$1,955,599.00	\$1,439,707.59		\$0.00	0		
		Total	\$1,955,599.00	\$1,439,707.59					

2012 MARKS ROOS FISCAL STATUS REPORT

<u>Date</u>	Amount(s)	Issuing Entity, County, Type of Debt, Purpose	Rating(s) <u>Enhancmt</u>	Type of <u>Sale</u>	f <u>Role Participant</u>	Maturity Date/ <u>Type</u>	Interest
05-03-2010	\$62,438	Sonoma County Public Financing Authority Sonoma CDIAC Number: 2010-0440 Special assessment bond Residential Energy Conservation, Improvement Energy Independence Series E-10 Federally Taxable	NR	Neg	(BC) Richards Watson (PU) Sonoma Co (TR) Sonoma Co PFA	09-02-20 Term	TIC: NIC: Variable

YEARLY FISCAL STATUS REPORT INFORMATION

A. FUND BALANCES	B. ISSUANCE FEE
------------------	-----------------

<u>Year</u> 11/12	Principal Amt Outstanding \$55,580	Minimum Bond <u>Reserve</u> \$0	Capitalized <u>Interest</u> \$0	Bond Reserve Fund \$0	<u>Issuance Cost</u> \$1,250	
C. TEETER	PLAN	D. INVESTMENT	CONTRACT (Current Ye	ar Only)	E. PROFESSIONAL	SERVICE FEE (Current Year Only)
		Maturity	Commission	Interest		Service
Teeter Plan	<u>Participant</u>	Date	Amount	Earn	Type of Service	<u>Amount</u>
Y			NR	NR		

			Purchase or	Loan Amount		Current Year	Delir	quency	
Type	<u>Issuer</u>	Date of Loan	Loan Amount	Outstanding	CDIAC Nbr	Admin Fees	Rate	Reported	Tax Type
Loan	Sonoma County	05-03-2010	\$62,438.00	\$55,580.23		\$0.00	0		
		Total	\$62,438.00	\$55,580.23					

2012 MARKS ROOS FISCAL STATUS REPORT

Current Year

Delinquency

<u>Date</u>	Amount(s)	Issuing Entity, County, Type of Debt, Purpose	Rating(s) <u>Enhancmt</u>	Type of Sale	f <u>Role Participant</u>	Maturity Date/ <u>Type</u>	<u>Interest</u>
06-01-2010	\$280,811	Sonoma County Public Financing Authority Sonoma CDIAC Number: 2010-0654 Special assessment bond Residential Energy Conservation, Improvement Energy Independence Series F-10	NR	Neg	(BC) Richards Watson (PU) Sonoma Co (TR) Sonoma Co PFA	09-02-20 Term	TIC: NIC: Variable

YEARLY FISCAL STATUS REPORT INFORMATION

Federally Taxable

B. ISSUANCE FEE A. FUND BALANCES

Principal Amt **Minimum Bond** Capitalized **Bond Reserve Issuance Cost Year Outstanding** Reserve **Interest** Fund 11/12 \$0 \$0 \$500 \$187,413

C. TEETER PLAN D. INVESTMENT CONTRACT (Current Year Only) E. PROFESSIONAL SERVICE FEE (Current Year Only)

Service Maturity Commission Interest Type of Service **Teeter Plan Participant Amount Date Amount Earn** NR NR

F. LOCAL OBLIGORS

Y

			I di ciidoc oi	Loan Amount			Demi	quency	
Type	<u>Issuer</u>	Date of Loan	Loan Amount	Outstanding	CDIAC Nbr	Admin Fees	Rate	Reported	Tax Type
Loan	Sonoma County	06-01-2010	\$280,811.00	\$187,412.88		\$0.00	0		
		Total	\$280,811.00	\$187,412.88					

Purchase or

I oan Amount

2012 MARKS ROOS FISCAL STATUS REPORT

<u>Date</u>	Amount(s)	Issuing Entity, County, Type of Debt, Purpose	Rating(s) <u>Enhancmt</u>	Type of Sale	f <u>Role Participant</u>	Maturity Date/ <u>Type</u>	Interest
06-01-2010	\$2,136,930	Sonoma County Public Financing Authority Sonoma CDIAC Number: 2010-0655 Special assessment bond Residential Energy Conservation, Improvement Energy Independence Series F-20 Federally Taxable	NR	Neg	(BC) Richards Watson (PU) Sonoma Co (TR) Sonoma Co PFA	09-02-30 Term	TIC: NIC: Variable

YEARLY FISCAL STATUS REPORT INFORMATION

A. FUND BALANCES	B. ISSUANCE FEE
------------------	-----------------

<u>Year</u> 11/12	Principal Amt <u>Outstanding</u> \$1,765,096	Minimum Bond <u>Reserve</u> \$0	Capitalized <u>Interest</u> \$0	Bond Reserve Fund \$0	<u>Issuance Cost</u> \$500			
C. TEETER PLAN		D. INVESTMENT	D. INVESTMENT CONTRACT (Current Year Only)			E. PROFESSIONAL SERVICE FEE (Current Year Only)		
		Maturity	Commission	Interest		Service		
Teeter Plan l	<u>Participant</u>	<u>Date</u>	Amount	<u>Earn</u>	Type of Service	<u>Amount</u>		
Y			NR	NR				

F. LOCAL OBLIGORS

			Purchase or	Loan Amount		Current Year	Delir	nquency	
Type	<u>Issuer</u>	Date of Loan	Loan Amount	Outstanding	CDIAC Nbr	Admin Fees	Rate	Reported	Tax Type
Loan	Sonoma County	06-01-2010	\$2,136,930.00	\$1,765,096.47	\$0.00		0		
		Total	\$2,136,930.00	\$1,765,096.47					

2012 MARKS ROOS FISCAL STATUS REPORT

<u>Date</u>	Amount(s)	Issuing Entity, County, Type of Debt, Purpose	Rating(s) <u>Enhancmt</u>	Type o <u>Sale</u>	of <u>Role Participant</u>	Maturity Date/ <u>Type</u>	<u>Interest</u>
06-30-2010	\$223,877	Sonoma County Public Financing Authority Sonoma CDIAC Number: 2010-0935 Special assessment bond Residential Energy Conservation, Improvement Energy Independence Series G-10 Federally Taxable	NR	Neg	(BC) Richards Watson (PU) Sonoma Co (TR) Sonoma Co PFA	09-02-20 Term	TIC: NIC: Variable

YEARLY FISCAL STATUS REPORT INFORMATION

A FUND RALANCES	B. ISSUANCE FEE

NR

	Principal Amt	Minimum Bond	Capitalized	Bond Reserve				
<u>Year</u>	Outstanding	Reserve	<u>Interest</u>	<u>Fund</u>	Issuance Cost			
11/12	\$165,105	\$0	\$0	\$0	\$500			
C. TEETE	R PLAN	D. INVESTMENT	D. INVESTMENT CONTRACT (Current Year Only)			E. PROFESSIONAL SERVICE FEE (Current Year Only)		
		Maturity	Commission	Interest		Service		
Teeter Plan	n Participant	Date	Amount	Earn	Type of Service	<u>Amount</u>		

NR

			Purchase or	Loan Amount		Current Year	Delir	quency	
Type	<u>Issuer</u>	Date of Loan	Loan Amount	Outstanding	CDIAC Nbr	Admin Fees	Rate	Reported	Tax Type
Loan	Sonoma County	06-30-2010	\$223,877.00	\$165,105.42		\$0.00	0		
		Total	\$223,877.00	\$165,105.42					

2012 MARKS ROOS FISCAL STATUS REPORT

<u>Date</u>	Amount(s)	Issuing Entity, County, Type of Debt, Purpose	Rating(s) <u>Enhancmt</u>	Type of Sale	f <u>Role Participant</u>	Maturity Date/ <u>Type</u>	Interest
06-30-2010	\$1,839,000	Sonoma County Public Financing Authority Sonoma CDIAC Number: 2010-0936 Special assessment bond Residential Energy Conservation, Improvement Energy Independence Series G-20 Federally Taxable	NR	Neg	(BC) Richards Watson (PU) Sonoma Co (TR) Sonoma Co PFA	09-02-30 Term	TIC: NIC: Variable

YEARLY FISCAL STATUS REPORT INFORMATION

A FUND RALANCES	B. ISSUANCE FEE

NR

	Principal Amt	Minimum Bond	Capitalized	Bond Reserve				
Year	Outstanding	Reserve	Interest	<u>Fund</u>	Issuance Cost			
11/12	\$1,461,580	\$0	\$0	\$0	\$500			
C. TEETE	R PLAN	D. INVESTMENT	D. INVESTMENT CONTRACT (Current Year Only)			E. PROFESSIONAL SERVICE FEE (Current Year Only		
		Maturity	Commission	Interest		Service		
Teeter Plan	n Participant	Date	Amount	Earn	Type of Service	<u>Amount</u>		

NR

F. LOCAL OBLIGORS

			Purchase or	Loan Amount		Current Year	Delir	quency	
Type	<u>Issuer</u>	Date of Loan	Loan Amount	Outstanding	CDIAC Nbr	Admin Fees	Rate	Reported	Tax Type
Loan	Sonoma County	06-30-2010	\$1,839,000.00	\$1,461,579.73	\$0.00		0		
		Total	\$1,839,000.00	\$1,461,579.73					

2012 MARKS ROOS FISCAL STATUS REPORT

<u>Date</u>	Amount(s)	Issuing Entity, County, Type of Debt, Purpose	Rating(s) Enhancmt	Type of <u>Sale</u>	f <u>Role Participant</u>	Maturity Date/ <u>Type</u>	<u>Interest</u>
06-30-2010	\$5,058	Sonoma County Public Financing Authority Sonoma CDIAC Number: 2010-0937 Special assessment bond Residential Energy Conservation, Improvement Energy Independence Series D-5 Federally Taxable	NR	Neg	(BC) Richards Watson (PU) Sonoma Co (TR) Sonoma Co PFA	09-02-15 Term	TIC: NIC: Variable

YEARLY FISCAL STATUS REPORT INFORMATION

A. FUND BA	ALANCES				B. ISSUANCE FEE
	D	M:: D J	Conitalizad	Dand Daganya	

NR

<u>Year</u> 11/12	Principal Amt Outstanding \$3,719	Minimum Bond <u>Reserve</u> \$0	Capitalized <u>Interest</u> \$0	Bond Reserve Fund \$0	<u>Issuance Cost</u> \$500	
C. TEETER I	PLAN	D. INVESTMENT C	ONTRACT (Current Year	Only)	E. PROFESSIONAL S	ERVICE FEE (Current Year Only)
		Maturity	Commission	Interest		Service
Teeter Plan Pa	articipant	<u>Date</u>	Amount	<u>Earn</u>	Type of Service	<u>Amount</u>

NR

F. LOCAL OBLIGORS

Y

			Purchase or	Loan Amount		Current Year	Delir	quency	
Type	<u>Issuer</u>	Date of Loan	Loan Amount	Outstanding	CDIAC Nbr	Admin Fees	Rate	Reported	Tax Type
Loan	Sonoma County	06-30-2010	\$5,058.00	\$3,718.95		\$0.00	0		
		Total	\$5,058.00	\$3,718.95					

2012 MARKS ROOS FISCAL STATUS REPORT

<u>Date</u>	Amount(s)	Issuing Entity, County, Type of Debt, Purpose	Rating(s) <u>Enhancmt</u>	Type of <u>Sale</u>	f <u>Role Participant</u>	Maturity Date/ <u>Type</u>	<u>Interest</u>
08-02-2010	\$246,321	Sonoma County Public Financing Authority Sonoma CDIAC Number: 2010-1073 Special assessment bond Residential Energy Conservation, Improvement Energy Independence Program Series H-10 Federally Taxable	NR	Neg	(BC) Richards Watson (PU) Sonoma Co (TR) Sonoma Co PFA	09-02-20 Term	TIC: NIC: Variable

YEARLY FISCAL STATUS REPORT INFORMATION

A. FUND BALANCES	B. ISSUANCE FEE
------------------	-----------------

<u>Year</u> 11/12	Principal Amt Outstanding \$219,266	Minimum Bond <u>Reserve</u> \$0	Capitalized <u>Interest</u> \$0	Bond Reserve Fund \$0	<u>Issuance Cost</u> \$1,250	
C. TEETER	PLAN	D. INVESTMENT	CONTRACT (Current Ye	ar Only)	E. PROFESSIONAL	SERVICE FEE (Current Year Only)
		Maturity	Commission	Interest		Service
Teeter Plan	<u>Participant</u>	Date	Amount	<u>Earn</u>	Type of Service	<u>Amount</u>
Y			NR	NR		

			Purchase or	Loan Amount		Current Year	Delir	quency	
Type	<u>Issuer</u>	Date of Loan	Loan Amount	Outstanding	CDIAC Nbr	Admin Fees	Rate	Reported	Tax Type
Loan	Sonoma County	08-02-2010	\$246,321.00	\$219,265.60		\$0.00	0		
		Total	\$246,321.00	\$219,265.60					

2012 MARKS ROOS FISCAL STATUS REPORT

<u>Date</u>	Amount(s)	Issuing Entity, County, Type of Debt, Purpose	Rating(s) Enhancmt	Type of <u>Sale</u>	f <u>Role Participant</u>	Maturity Date/ <u>Type</u>	Interest
08-02-2010	\$2,141,200	Sonoma County Public Financing Authority Sonoma CDIAC Number: 2010-1074 Special assessment bond Residential Energy Conservation, Improvement Energy Independence Program Series H-20 Federally Taxable	NR	Neg	(BC) Richards Watson (TR) Sonoma Co PFA (UW) Sonoma Co	09-02-30 Term	TIC: NIC: Variable

YEARLY FISCAL STATUS REPORT INFORMATION

A FUND RALANCES	B. ISSUANCE FEE

<u>Year</u>	Principal Amt <u>Outstanding</u>	Minimum Bond <u>Reserve</u>	Capitalized <u>Interest</u>	Bond Reserve <u>Fund</u>	Issuance Cost	
11/12	\$1,655,741	\$0	\$0	\$0	\$1,250	
C. TEETER PLAN D. INVESTMENT (CONTRACT (Current	Year Only)	E. PROFESSIONAL	ERVICE FEE (Current Year Only) Service <u>Amount</u>	
		Maturity	Commission	Interest		Service
Teeter Plan P	<u>'articipant</u>	<u>Date</u>	Amount	<u>Earn</u>	Type of Service	<u>Amount</u>
Y			NR	NR		

			Purchase or	Loan Amount		Current Year	Delir	quency	
Type	<u>Issuer</u>	Date of Loan	Loan Amount	Outstanding	CDIAC Nbr	Admin Fees	Rate	Reported	Tax Type
Loan	Sonoma County	08-02-2010	\$2,141,200.00	\$1,655,740.63		\$0.00	0		
		Total	\$2,141,200.00	\$1,655,740.63					

2012 MARKS ROOS FISCAL STATUS REPORT

<u>Date</u>	Amount(s)	Issuing Entity, County, Type of Debt, Purpose	Rating(s) <u>Enhancmt</u>	Type o <u>Sale</u>	of <u>Role Participant</u>	Maturity Date/ <u>Type</u>	<u>Interest</u>
09-01-2010	\$324,930	Sonoma County Public Financing Authority Sonoma CDIAC Number: 2010-1173 Special assessment bond Residential Energy Conservation, Improvement Energy Independence Program Series I-10 Federally Taxable	NR	Neg	(BC) Richards Watson (TR) Sonoma Co PFA (UW) Sonoma Co	09-02-20 Serial	TIC: NIC: Variable

YEARLY FISCAL STATUS REPORT INFORMATION

A. FUND BALANCES	B. ISSUANCE FEE
------------------	-----------------

NR

	Principal Amt	Minimum Bond	Capitalized	Bond Reserve			
Year	Outstanding	Reserve	<u>Interest</u>	<u>Fund</u>	Issuance Cost		
11/12	\$62,170	\$0	\$0	\$0	\$1,250		
C. TEETER PI	LAN	D. INVESTMENT CO	NTRACT (Current Year O	Only)	E. PROFESSIONAL SERVICE FEE (Current Year Or		
		Maturity	Commission	Interest		Service	
Teeter Plan Par	ticinant	Date	Amount	Earn	Type of Service	Amount	
iccici i iun i ui	ticipani	Date	Amount	Lain	-,		

NR

F. LOCAL OBLIGORS

Y

			Purchase or	Loan Amount		Current Year	Delinquency		
Type	<u>Issuer</u>	Date of Loan	Loan Amount	Outstanding	CDIAC Nbr	Admin Fees	Rate	Reported	Tax Type
Loan	Sonoma County	09-01-2010	\$324,930.00	\$62,169.55		\$0.00	0		
		Total	\$324,930.00	\$62,169.55					

2012 MARKS ROOS FISCAL STATUS REPORT

<u>Date</u>	Amount(s)	Issuing Entity, County, Type of Debt, Purpose	Rating(s) Enhancmt	Type of <u>Sale</u>	f <u>Role Participant</u>	Maturity Date/ <u>Type</u>	Interest
09-01-2010	\$1,639,853	Sonoma County Public Financing Authority Sonoma CDIAC Number: 2010-1175 Special assessment bond Residential Energy Conservation, Improvement Energy Independence Program Series I-20 Federally Taxable	NR	Neg	(BC) Richards Watson (TR) Sonoma Co PFA (UW) Sonoma Co	09-02-30 Serial	TIC: NIC: Variable

YEARLY FISCAL STATUS REPORT INFORMATION

A. FUND BA	LANCES				B. ISSUANCE FEE
	Duinging LAme	Minimum Dand	Conitalized	Dand Daganya	

<u>Year</u> 11/12	Principal Amt Outstanding \$1,396,788	Minimum Bond Reserve \$0	Capitalized <u>Interest</u> \$0	Bond Reserve Fund \$0	<u>Issuance Cost</u> \$1,250	
C. TEETER PLAN		D. INVESTMENT	D. INVESTMENT CONTRACT (Current Year Only)			SERVICE FEE (Current Year Only)
		Maturity	Maturity Commission			Service
Teeter Plan Participant		<u>Date</u>	Amount	<u>Earn</u>	Type of Service	<u>Amount</u>
Y			NR	NR		

F. LOCAL OBLIGORS

			Purchase or	Loan Amount		Current Year	Delinquency		
Type	<u>Issuer</u>	Date of Loan	Loan Amount	Outstanding	CDIAC Nbr	Admin Fees	Rate	Reported	Tax Type
Loan	Sonoma County	09-01-2010	\$1,639,853.00	\$1,396,787.96		\$0.00	0		
		Total	\$1,639,853.00	\$1,396,787.96					

2012 MARKS ROOS FISCAL STATUS REPORT

Current Year

Delinquency

<u>Date</u>	Amount(s)	Issuing Entity, County, Type of Debt, Purpose	Rating(s) Enhancmt	Type of <u>Sale</u>	f <u>Role Participant</u>	Maturity Date/ <u>Type</u>	<u>Interest</u>
10-01-2010	\$119,995	Sonoma County Public Financing Authority Sonoma CDIAC Number: 2010-1291 Special assessment bond Residential Energy Conservation, Improvement Energy Independence Program Series J-10 Federally Taxable	NR	Neg	(BC) Richards Watson (TR) Sonoma Co PFA (UW) Sonoma Co	09-02-20 Serial	TIC: NIC: Variable

YEARLY FISCAL STATUS REPORT INFORMATION

B. ISSUANCE FEE A. FUND BALANCES

Principal Amt Minimum Bond Capitalized **Bond Reserve Issuance Cost Year Outstanding** Reserve **Interest** Fund 11/12 \$1,250 \$102,657 \$0 \$0

NR

C. TEETER PLAN D. INVESTMENT CONTRACT (Current Year Only) E. PROFESSIONAL SERVICE FEE (Current Year Only)

NR

Maturity Commission Interest

Service Type of Service **Teeter Plan Participant Amount Date Amount Earn**

Y

F. LOCAL OBLIGORS

			i urchase or	Loan Amount		Current rem	Dem	iquency	
Type	<u>Issuer</u>	Date of Loan	Loan Amount	Outstanding	CDIAC Nbr	Admin Fees	Rate	Reported	Tax Type
Loan	Sonoma County Public Financing Authority	10-01-2010	\$119,995.00	\$102,656.58		\$0.00	0		
		Total	\$119,995.00	\$102,656.58					

Purchase or

I oan Amount

2012 MARKS ROOS FISCAL STATUS REPORT

<u>Date</u>	Amount(s)	Issuing Entity, <u>County, Type of Debt, Purpose</u>	Rating(s) Enhancmt	Type of <u>Sale</u>	Role Participant	Maturity Date/ <u>Type</u>	Interest
10-01-2010	\$1,327,264	Sonoma County Public Financing Authority Sonoma CDIAC Number: 2010-1292 Special assessment bond Residential Energy Conservation, Improvement Energy Independence Program Series J-20 Federally Taxable	NR	Neg	(BC) Richards Watson (TR) Sonoma Co PFA (UW) Sonoma Co	09-02-30 Serial	TIC: NIC: Variable

YEARLY FISCAL STATUS REPORT INFORMATION

A. FUND BALANCES	B. ISSUANCE FEE
A. HUND BALANCES	D. IBBUANCE FEE

<u>Year</u> 11/12	Principal Amt <u>Outstanding</u> \$894,076	Minimum Bond <u>Reserve</u> \$0	Capitalized <u>Interest</u> \$0	Fund \$0	<u>Issuance Cost</u> \$1,250				
C. TEETER PLAN		D. INVESTMENT	CONTRACT (Current Y	ear Only)	E. PROFESSIONAL SERVICE FEE (Current Year Only				
		Maturity	Commission	Interest		Service			
Teeter Plan Participant		<u>Date</u>	Amount	<u>Earn</u>	Type of Service	<u>Amount</u>			
Y			NR	NR					

F. LOCAL OBLIGORS

			Purchase or	Loan Amount		Current Year	Delinquency		
Type	Issuer	Date of Loan	Loan Amount	Outstanding	CDIAC Nbr	Admin Fees	Rate	Reported	Tax Type
Loan	Sonoma County	10-01-2010	\$1,327,264.00	\$894,075.73		\$0.00	0		
		Total	\$1,327,264.00	\$894,075.73					

2012 MARKS ROOS FISCAL STATUS REPORT

<u>Date</u>	Amount(s)	Issuing Entity, County, Type of Debt, Purpose	Rating(s) <u>Enhancmt</u>	Type of <u>Sale</u>	f <u>Role Participant</u>	Maturity Date/ <u>Type</u>	Interest
12-01-2010	\$138,689	Sonoma County Public Financing Authority Sonoma CDIAC Number: 2010-1474 Special assessment bond Residential Energy Conservation, Improvement Energy Independence Program Series K-10 Federally Taxable	NR	Neg	(BC) Richards Watson (PU) Sonoma Co (TR) Sonoma Co PFA	09-02-21 Serial	TIC: NIC: Variable

YEARLY FISCAL STATUS REPORT INFORMATION

A. FUND BA	ALANCES				B. ISSUANCE FEE
	D	M:: D J	C:4-1: J	D J D	

<u>Year</u> 11/12	Principal Amt Outstanding \$130,342	Minimum Bond Reserve \$0	Capitalized <u>Interest</u> \$0	Bond Reserve Fund \$0	<u>Issuance Cost</u> \$1,250				
C. TEETER PLAN		D. INVESTMENT	D. INVESTMENT CONTRACT (Current Year Only)			E. PROFESSIONAL SERVICE FEE (Current Year Only)			
		Maturity	Commission	Interest		Service			
Teeter Plan I	Participant	<u>Date</u>	Amount	<u>Earn</u>	Type of Service	<u>Amount</u>			
Y			NR	NR					

F. LOCAL OBLIGORS

			Purchase or	Loan Amount		Current Year	Delir	quency	
Type	<u>Issuer</u>	Date of Loan	Loan Amount	Outstanding	CDIAC Nbr	Admin Fees	Rate	Reported	Tax Type
Loan	Sonoma County	12-01-2010	\$138,689.00	\$130,341.53		\$0.00	0		
		Total	\$138,689.00	\$130,341.53					

2012 MARKS ROOS FISCAL STATUS REPORT

<u>Date</u>	Amount(s)	Issuing Entity, County, Type of Debt, Purpose	Rating(s) <u>Enhancmt</u>	Type of Sale	f <u>Role Participant</u>	Maturity Date/ <u>Type</u>	Interest
12-01-2010	\$1,428,167	Sonoma County Public Financing Authority Sonoma CDIAC Number: 2010-1475 Special assessment bond Residential Energy Conservation, Improvement Energy Independence Program Series K-20 Federally Taxable	NR	Neg	(BC) Richards Watson (TR) Sonoma Co PFA (UW) Sonoma Co	09-02-31 Serial	TIC: NIC: Variable

YEARLY FISCAL STATUS REPORT INFORMATION

A FUND RALANCES	B. ISSUANCE FEE

<u>Year</u> 11/12	Principal Amt Outstanding \$1,201,446	Minimum Bond <u>Reserve</u> \$0	Capitalized <u>Interest</u> \$0	Bond Reserve Fund \$0	Issuance Cost \$1,250				
C. TEETER PLAN		D. INVESTMENT	D. INVESTMENT CONTRACT (Current Year Only)			E. PROFESSIONAL SERVICE FEE (Current Year Only)			
		Maturity	Commission	Interest		Service			
Teeter Plan l	<u>Participant</u>	<u>Date</u>	Amount	Earn	Type of Service	<u>Amount</u>			
Y			NR	NR					

F. LOCAL OBLIGORS

			Purchase or	Loan Amount		Current Year	Delir	nquency	
Type	<u>Issuer</u>	Date of Loan	Loan Amount	Outstanding	CDIAC Nbr	Admin Fees	Rate	Reported	Tax Type
Loan	Sonoma County	12-01-2010	\$1,428,167.00	\$1,201,446.24		\$0.00	0		
		Total	\$1,428,167.00	\$1,201,446.24					

2012 MARKS ROOS FISCAL STATUS REPORT

<u>Date</u>	Amount(s)	Issuing Entity, <u>County, Type of Debt, Purpose</u>	Rating(s) Enhancmt	Type of <u>Sale</u>	Role Participant	Maturity Date/ <u>Type</u>	Interest
12-01-2010	\$348,720	Sonoma County Public Financing Authority Sonoma CDIAC Number: 2010-1603 Special assessment bond Residential Energy Conservation, Improvement Energy Independence Program Series L-10 Federally Taxable	NR	Neg	(BC) Richards Watson (PU) Sonoma Co (TR) Sonoma Co PFA	09-02-21 Term	TIC: NIC: Variable

YEARLY FISCAL STATUS REPORT INFORMATION

A. FUND BAL	ANCES				B. ISSUANCE FEE
	D1 A4	M:: D J	C!4-1! J	D J D	

<u>Year</u> 11/12	Principal Amt Outstanding \$298,663	Minimum Bond Reserve \$0	Capitalized <u>Interest</u> \$0	Bond Reserve Fund \$0	<u>Issuance Cost</u> \$1,250				
C. TEETER PLAN		D. INVESTMENT	D. INVESTMENT CONTRACT (Current Year Only)			E. PROFESSIONAL SERVICE FEE (Current Year Only)			
		Maturity	Commission	Interest		Service			
Teeter Plan	<u>Participant</u>	<u>Date</u>	Amount	<u>Earn</u>	Type of Service	<u>Amount</u>			
Y			NR	NR					

F. LOCAL OBLIGORS

			Purchase or	Loan Amount		Current Year	Delir	quency	
Type	<u>Issuer</u>	Date of Loan	Loan Amount	Outstanding	CDIAC Nbr	Admin Fees	Rate	Reported	Tax Type
Loan	Sonoma County	12-01-2010	\$348,720.00	\$298,662.50		\$0.00	0		
		Total	\$348,720.00	\$298,662.50					

2012 MARKS ROOS FISCAL STATUS REPORT

<u>Date</u>	Amount(s)	Issuing Entity, County, Type of Debt, Purpose	Rating(s) Enhancmt	Type of Sale	Role Participant	Maturity Date/ <u>Type</u>	Interest
12-01-2010	\$1,582,286	Sonoma County Public Financing Authority Sonoma CDIAC Number: 2010-1604 Special assessment bond Residential Energy Conservation, Improvement Energy Independence Program Series L-20 Federally Taxable	NR	Neg	(BC) Richards Watson (PU) Sonoma Co (TR) Sonoma Co PFA	09-02-31 Term	TIC: NIC: Variable

YEARLY FISCAL STATUS REPORT INFORMATION

A. FUND BALANCES	B. ISSUANCE FEE
A. HUND BALANCES	D. IBBUANCE FEE

<u>Year</u> 11/12	Principal Amt Outstanding \$1,424,315	Minimum Bond <u>Reserve</u> \$0	Capitalized <u>Interest</u> \$0	Fund \$0	<u>Issuance Cost</u> \$1,250				
C. TEETER PLAN		D. INVESTMENT	D. INVESTMENT CONTRACT (Current Year Only)			E. PROFESSIONAL SERVICE FEE (Current Year Only)			
		Maturity	Commission	Interest		Service			
Teeter Plan P	<u>'articipant</u>	<u>Date</u>	Amount	<u>Earn</u>	Type of Service	<u>Amount</u>			
Y			NR	NR					

F. LOCAL OBLIGORS

			Purchase or	Loan Amount		Current Year	Delinquency		
Type	<u>Issuer</u>	Date of Loan	Loan Amount	Outstanding	CDIAC Nbr	Admin Fees	Rate	Reported	Tax Type
Loan	Sonoma County	12-01-2010	\$1,582,286.00	\$1,424,315.13		\$0.00	0		
		Total	\$1,582,286.00	\$1,424,315.13					

2012 MARKS ROOS FISCAL STATUS REPORT

<u>Date</u>	Amount(s)	Issuing Entity, County, Type of Debt, Purpose	Rating(s) <u>Enhancmt</u>	Type o <u>Sale</u>	of <u>Role Participant</u>	Maturity Date/ <u>Type</u>	<u>Interest</u>
01-03-2011	\$1,278,369	Sonoma County Public Financing Authority Sonoma CDIAC Number: 2010-1744 Special assessment bond Residential Energy Conservation, Improvement Energy Independence Program Series A-20 Federally Taxable	NR	Neg	(BC) Richards Watson (PU) Sonoma Co (TR) Sonoma Co PFA	09-02-31 Term	TIC: NIC: Variable

YEARLY FISCAL STATUS REPORT INFORMATION

A. FUND B	ALANCES				B. ISSUANCE FEE
	D	M:: D1	C:4-1: J	D J D	

<u>Year</u> 11/12	Principal Amt Outstanding \$1,206,526	Minimum Bond <u>Reserve</u> \$0	Capitalized <u>Interest</u> \$0	Bond Reserve Fund \$0	<u>Issuance Cost</u> \$1,250			
C. TEETER PLAN		D. INVESTMENT	D. INVESTMENT CONTRACT (Current Year Only)			E. PROFESSIONAL SERVICE FEE (Current Year Only)		
		Maturity	Commission	Interest		Service		
Teeter Plan	<u>Participant</u>	Date	Amount	<u>Earn</u>	Type of Service	<u>Amount</u>		
Y			NR	NR				

F. LOCAL OBLIGORS

			Purchase or	Loan Amount		Current Year	Delinquency		
Type	<u>Issuer</u>	Date of Loan	Loan Amount	Outstanding	CDIAC Nbr	Admin Fees	Rate	Reported	Tax Type
Loan	Sonoma County	01-03-2011	\$1,278,369.00	\$1,206,525.87		\$0.00	0		
		Total	\$1,278,369.00	\$1,206,525.87					

2012 MARKS ROOS FISCAL STATUS REPORT

<u>Date</u>	Amount(s)	Issuing Entity, County, Type of Debt, Purpose	Rating(s) Enhancmt	Type of Sale	f <u>Role Participant</u>	Maturity Date/ <u>Type</u>	Interest
01-03-2011	\$45,797	Sonoma County Public Financing Authority Sonoma CDIAC Number: 2010-1745 Special assessment bond Residential Energy Conservation, Improvement Energy Independence Program Series A-10 Federally Taxable	NR	Neg	(BC) Richards Watson (PU) Sonoma Co (TR) Sonoma Co PFA	09-02-21 Term	TIC: NIC: Variable

YEARLY FISCAL STATUS REPORT INFORMATION

A. FUND BALANCES	B. ISSUANCE FEE

NR

<u>Year</u> 11/12	Principal Amt Outstanding \$44,177	Minimum Bond <u>Reserve</u> \$0	Capitalized <u>Interest</u> \$0	Bond Reserve Fund \$0	<u>Issuance Cost</u> \$1,250		
C. TEETER PLAN		D. INVESTMENT CONTRACT (Current Year Only)		Only)	E. PROFESSIONAL SERVICE FEE (Current Year Only)		
		Maturity	Commission	Interest		Service	
Teeter Plan Pa	articipant	<u>Date</u>	Amount	<u>Earn</u>	Type of Service	<u>Amount</u>	

NR

F. LOCAL OBLIGORS

Y

			Purchase or	Loan Amount		Current Year	Year Delinquency		
Type	<u>Issuer</u>	Date of Loan	Loan Amount	Outstanding	CDIAC Nbr	Admin Fees	Rate	Reported	Tax Type
Loan	Sonoma County	02-01-2011	\$45,797.00	\$44,176.93		\$0.00	0		
		Total	\$45,797.00	\$44,176.93					

2012 MARKS ROOS FISCAL STATUS REPORT

<u>Date</u>	Amount(s)	Issuing Entity, County, Type of Debt, Purpose	Rating(s) Enhancmt	Type of <u>Sale</u>	f <u>Role Participant</u>	Maturity Date/ <u>Type</u>	<u>Interest</u>
02-01-2011	\$4,372	Sonoma County Public Financing Authority Sonoma CDIAC Number: 2011-0053 Special assessment bond Power Generation/Transmission Energy Independence Program Series A-5 Federally Taxable	NR	Neg	(BC) Richards Watson (PU) Sonoma Co (TR) Sonoma Co PFA	09-02-16 Term	TIC: NIC: Variable

YEARLY FISCAL STATUS REPORT INFORMATION

A. FUND BALANCES	B. ISSUANCE FEE
------------------	-----------------

		Principal Amt	Minimum Bond	Capitalized	Bond Reserve	
Ye	<u>ar</u>	Outstanding	Reserve	<u>Interest</u>	<u>Fund</u>	Issuance Cost
	12	\$0	\$0	\$0	\$0	\$833
C. TEETER PLAN		D. INVESTMENT (CONTRACT (Current Year	Only)	E. PROFESSIONAL SERVICE FEE (Current Year Only)	
			Maturity	Commission	Interest	Service

Maturity Commission Interest Service

Teeter Plan Participant Date Amount Earn Type of Service Amount

Y NR NR

			Purchase or	Loan Amount		Current Year	t Year Delinquency		
Type	<u>Issuer</u>	Date of Loan	Loan Amount	Outstanding	CDIAC Nbr	Admin Fees	Rate	Reported	Tax Type
Loan	Sonoma County		\$4,372.00			\$0.00			
		Total	\$4,372.00	\$0.00					

2012 MARKS ROOS FISCAL STATUS REPORT

<u>Date</u>	Amount(s)	Issuing Entity, County, Type of Debt, Purpose	Rating(s) Enhancmt	Type of	f Role Participant	Maturity Date/ <u>Type</u>	Interest
Date	Amount(s)	County, Type of Debt, I di pose	<u> </u>	Suic	Koic Tarticipant	1,750	merese
02-01-2011	\$118,476	Sonoma County Public Financing Authority Sonoma CDIAC Number: 2011-0054 Special assessment bond Residential Energy Conservation, Improvement Energy Independence Program Series B-10 Federally Taxable	NR	Neg	(BC) Richards Watson (PU) Sonoma Co (TR) Sonoma Co PFA	09-02-21 Term	TIC: NIC: Variable

YEARLY FISCAL STATUS REPORT INFORMATION

A FUND RALANCES	B. ISSUANCE FEE

NR

<u>Year</u> 11/12	Principal Amt Outstanding \$104,162	Minimum Bond <u>Reserve</u> \$0	Capitalized <u>Interest</u> \$0	Bond Reserve Fund \$0	<u>Issuance Cost</u> \$833	
C. TEETER PLAN		D. INVESTMENT O	CONTRACT (Current Yea	ar Only)	E. PROFESSIONAL S	SERVICE FEE (Current Year Only)
		Maturity	Commission	Interest		Service
Teeter Plan P	<u>Participant</u>	<u>Date</u>	Amount	Earn	Type of Service	<u>Amount</u>

NR

F. LOCAL OBLIGORS

Y

			Purchase or	Loan Amount		Current Year	Delinquency		
Type	Issuer	Date of Loan	Loan Amount	Outstanding	CDIAC Nbr	Admin Fees	Rate	Reported	Tax Type
Loan	Sonoma County	02-01-2011	\$118,476.00	\$104,162.01		\$0.00	0		
		Total	\$118,476.00	\$104,162.01					

2012 MARKS ROOS FISCAL STATUS REPORT

<u>Date</u>	Amount(s)	Issuing Entity, County , Type of Debt, Purpose	Rating(s) <u>Enhancmt</u>	Type o <u>Sale</u>	of <u>Role Participant</u>	Maturity Date/ <u>Type</u>	<u>Interest</u>
02-01-2011	\$1,280,022	Sonoma County Public Financing Authority Sonoma CDIAC Number: 2011-0055 Special assessment bond Residential Energy Conservation, Improvement Energy Independence Program Series B-20 Federally Taxable	NR	Neg	(BC) Richards Watson (PU) Sonoma Co (TR) Sonoma Co PFA	09-02-31 Term	TIC: NIC: Variable

YEARLY FISCAL STATUS REPORT INFORMATION

A. FUND BALANCES	B. ISSUANCE FEE
A. FUND BALANCES	D. ISSUANCE FEE

	Principal Amt	Minimum Bond	Capitalized	Bond Reserve				
<u>Year</u> 11/12	Outstanding	Reserve	<u>Interest</u>	<u>Fund</u>	<u>Issuance Cost</u>			
11/12	\$1,170,807	\$0	\$0	\$0	\$833			
C. TEETER PLAN		D. INVESTMENT O	D. INVESTMENT CONTRACT (Current Year Only)			E. PROFESSIONAL SERVICE FEE (Current Year Only)		
		Maturity	Commission	Interest		Service		
Teeter Plan I	<u>Participant</u>	<u>Date</u>	Amount	<u>Earn</u>	Type of Service	<u>Amount</u>		
Y			NR	NR				

F. LOCAL OBLIGORS

			Purchase or	Loan Amount		Current Year	Delinquency		
Type	<u>Issuer</u>	Date of Loan	Loan Amount	Outstanding	CDIAC Nbr	Admin Fees	Rate	Reported	Tax Type
Loan	Sonoma County	02-01-2011	\$1,280,022.00	\$1,170,806.69		\$0.00	0		
		Total	\$1,280,022.00	\$1,170,806.69					

2012 MARKS ROOS FISCAL STATUS REPORT

<u>Date</u>	Amount(s)	Issuing Entity, County , Type of Debt, Purpose	Rating(s) <u>Enhancmt</u>	Type o <u>Sale</u>	of <u>Role Participant</u>	Maturity Date/ <u>Type</u>	<u>Interest</u>
03-01-2011	\$1,109,898	Sonoma County Public Financing Authority Sonoma CDIAC Number: 2011-0153 Special assessment bond Residential Energy Conservation, Improvement Energy Independence Program Series C-20 Federally Taxable	NR	Neg	(BC) Richards Watson (PU) Sonoma Co (TR) Sonoma Co PFA	09-02-31 Serial	TIC: NIC: Variable

YEARLY FISCAL STATUS REPORT INFORMATION

A FUND RALANCES	B. ISSUANCE FEE
A. FUND RALANCES	B. ISSUANCE FEB

<u>Year</u> 11/12	Principal Amt Outstanding \$1,046,760	Minimum Bond <u>Reserve</u> \$0	Capitalized <u>Interest</u> \$0	Bond Reserve Fund \$0	<u>Issuance Cost</u> \$1,250				
C. TEETER PLAN		D. INVESTMENT	D. INVESTMENT CONTRACT (Current Year Only)			E. PROFESSIONAL SERVICE FEE (Current Year Only)			
		Maturity	Commission	Interest		Service			
Teeter Plan	<u>Participant</u>	Date	Amount	<u>Earn</u>	Type of Service	<u>Amount</u>			
Y			NR	NR					

F. LOCAL OBLIGORS

			Purchase or	Loan Amount		Current Year	Delinquency		
Type	<u>Issuer</u>	Date of Loan	Loan Amount	Outstanding	CDIAC Nbr	Admin Fees	Rate	Reported	Tax Type
Loan	Sonoma County	03-01-2011	\$1,109,898.00	\$1,046,759.79		\$0.00	0		
		Total	\$1,109,898.00	\$1,046,759.79					

2012 MARKS ROOS FISCAL STATUS REPORT

Current Year

Delinquency

<u>Date</u>	Amount(s)	Issuing Entity, County, Type of Debt, Purpose	Rating(s) Enhancmt	Type of <u>Sale</u>	f <u>Role Participant</u>	Maturity Date/ <u>Type</u>	<u>Interest</u>
03-01-2011	\$130,261	Sonoma County Public Financing Authority Sonoma CDIAC Number: 2011-0154 Special assessment bond Residential Energy Conservation, Improvement Energy Independence Program Series C-10	NR	Neg	(BC) Richards Watson (PU) Sonoma Co (TR) Sonoma Co PFA	09-02-21 Serial	TIC: NIC: Variable

YEARLY FISCAL STATUS REPORT INFORMATION

Federally Taxable

A. FUND BALANCES

B. ISSUANCE FEE

	Principal Amt	Minimum Bond	Capitalized	Bond Reserve	
Year	Outstanding	Reserve	<u>Interest</u>	<u>Fund</u>	Issuance Cost
11/12	\$82,309	\$0	\$0	\$0	\$1,250

C. TEETER PLAN D. INVESTMENT CONTRACT (Current Year Only) E. PROFESSIONAL SERVICE FEE (Current Year Only)

 Maturity
 Commission
 Interest
 Service

 Date
 Amount NR
 Earn NR
 Type of Service Amount NR

F. LOCAL OBLIGORS

Teeter Plan Participant

Y

			i di chase oi	Loan Amount		Current rem	Demi	quency	
Type	<u>Issuer</u>	Date of Loan	Loan Amount	Outstanding	CDIAC Nbr	Admin Fees	Rate	Reported	Tax Type
Loan	Sonoma County	03-01-2011	\$130,261.00	\$82,309.16		\$0.00	0		
		Total	\$130,261.00	\$82,309.16					

Purchase or

Loan Amount

2012 MARKS ROOS FISCAL STATUS REPORT

<u>Date</u>	Amount(s)	Issuing Entity, <u>County, Type of Debt, Purpose</u>	Rating(s) Enhancmt	Type of Sale	Role Participant	Maturity Date/ <u>Type</u>	Interest
04-01-2011	\$1,370,210	Sonoma County Public Financing Authority Sonoma CDIAC Number: 2011-0348 Special assessment bond Residential Energy Conservation, Improvement Energy Independence Program Series D-20 Federally Taxable	NR	Neg	(BC) Richards Watson (PU) Sonoma Co (TR) Sonoma Co PFA	09-02-31 Serial	TIC: NIC: Variable

YEARLY FISCAL STATUS REPORT INFORMATION

A. FUND BAL	ANCES				B. ISSUANCE FEE
	D	M:: D1	C:4-1: J	D J D	

<u>Year</u> 11/12	Principal Amt Outstanding \$1,282,853	Minimum Bond <u>Reserve</u> \$0	Capitalized <u>Interest</u> \$0	Bond Reserve Fund \$0	<u>Issuance Cost</u> \$1,250				
C. TEETER PLAN		D. INVESTMENT	D. INVESTMENT CONTRACT (Current Year Only)			E. PROFESSIONAL SERVICE FEE (Current Year Only)			
		Maturity	Commission	Interest		Service			
Teeter Plan	<u>Participant</u>	Date	Amount	Earn	Type of Service	<u>Amount</u>			
Y			NR	NR					

F. LOCAL OBLIGORS

			Purchase or	Loan Amount		Current Year Delinquency		quency	
Type	<u>Issuer</u>	Date of Loan	Loan Amount	Outstanding	CDIAC Nbr	Admin Fees	Rate	Reported	Tax Type
Loan	Sonoma County	04-01-2011	\$1,370,209.89	\$1,282,852.85		\$0.00	0		
		Total	\$1,370,209.89	\$1,282,852.85					

2012 MARKS ROOS FISCAL STATUS REPORT

<u>Date</u>	Amount(s)	Issuing Entity, County, Type of Debt, Purpose	Rating(s) Enhancmt	Type of Sale	Role Participant	Maturity Date/ <u>Type</u>	Interest
04-01-2011	\$286,402	Sonoma County Public Financing Authority Sonoma CDIAC Number: 2011-0349 Special assessment bond Residential Energy Conservation, Improvement Energy Independence Program Series D-10 Federally Taxable	NR	Neg	(BC) Richards Watson (PU) Sonoma Co (TR) Sonoma Co PFA	09-02-21 Serial	TIC: NIC: Variable

YEARLY FISCAL STATUS REPORT INFORMATION

A. FUND BALANCES	B. ISSUANCE FEE
------------------	-----------------

<u>Year</u> 11/12	Principal Amt Outstanding \$276,275	Minimum Bond <u>Reserve</u> \$0	Capitalized <u>Interest</u> \$0	Bond Reserve Fund \$0	<u>Issuance Cost</u> \$1,250			
C. TEETER PLAN		D. INVESTMENT	D. INVESTMENT CONTRACT (Current Year Only)			E. PROFESSIONAL SERVICE FEE (Current Year Only)		
		Maturity	Commission	Interest		Service		
Teeter Plan I	<u>Participant</u>	<u>Date</u>	Amount	<u>Earn</u>	Type of Service	<u>Amount</u>		
Y			NR	NR				

			Purchase or	Loan Amount		Current Year Delinquency		quency	
Type	<u>Issuer</u>	Date of Loan	Loan Amount	Outstanding	CDIAC Nbr	Admin Fees	Rate	Reported	Tax Type
Loan	Sonoma County	04-01-2011	\$286,402.23	\$276,274.73		\$0.00	0		
		Total	\$286,402.23	\$276,274.73					

2012 MARKS ROOS FISCAL STATUS REPORT

<u>Date</u>	Amount(s)	Issuing Entity, County, Type of Debt, Purpose	Rating(s) <u>Enhancmt</u>	Type of <u>Sale</u>	Role Participant	Maturity Date/ <u>Type</u>	Interest
05-02-2011	\$784,004	Sonoma County Public Financing Authority Sonoma CDIAC Number: 2011-0465 Special assessment bond Residential Energy Conservation, Improvement Energy Independence Program Series E-20 Federally Taxable	NR	Neg	(BC) Richards Watson (PU) Sonoma Co PFA (TR) Sonoma Co PFA	09-02-31 Serial	TIC: NIC: Variable

YEARLY FISCAL STATUS REPORT INFORMATION

A. FUND BA	ALANCES				B. ISSUANCE FEE
	D	Minimum Dand	Conitalized	Dand Daganya	

<u>Year</u> 11/12	Principal Amt Outstanding \$731,756	Minimum Bond Reserve \$0	Capitalized <u>Interest</u> \$0	Bond Reserve Fund \$0	<u>Issuance Cost</u> \$1,250			
C. TEETER PLAN		D. INVESTMENT	D. INVESTMENT CONTRACT (Current Year Only)			E. PROFESSIONAL SERVICE FEE (Current Year Only)		
		Maturity	Commission	Interest		Service		
Teeter Plan I	Participant	<u>Date</u>	Amount	<u>Earn</u>	Type of Service	<u>Amount</u>		
Y			NR	NR				

F. LOCAL OBLIGORS

			Purchase or	Loan Amount		Current Year Delinquency		quency	
Type	<u>Issuer</u>	Date of Loan	Loan Amount	Outstanding	CDIAC Nbr	Admin Fees	Rate	Reported	Tax Type
Loan	Sonoma County	05-02-2011	\$784,004.00	\$731,756.28		\$0.00	0		
		Total	\$784,004.00	\$731,756.28					

2012 MARKS ROOS FISCAL STATUS REPORT

<u>Date</u>	Amount(s)	Issuing Entity, County, Type of Debt, Purpose	Rating(s) Enhancmt	Type of <u>Sale</u>	Role Participant	Maturity Date/ <u>Type</u>	Interest
05-02-2011	\$134,479	Sonoma County Public Financing Authority Sonoma CDIAC Number: 2011-0466 Special assessment bond Residential Energy Conservation, Improvement Energy Independence Program Series E-10 Federally Taxable	NR	Neg	(BC) Richards Watson (PU) Sonoma Co (TR) Sonoma Co PFA	09-02-21 Serial	TIC: NIC: Variable

YEARLY FISCAL STATUS REPORT INFORMATION

A. FUND BAL	ANCES				B. ISSUANCE FEE
	D	M:: D1	C:4-1: J	D J D	

<u>Year</u> 11/12	Principal Amt Outstanding \$117,878	Minimum Bond Reserve \$0	Capitalized <u>Interest</u> \$0	Bond Reserve Fund \$0	<u>Issuance Cost</u> \$1,250			
C. TEETER PLAN		D. INVESTMENT	D. INVESTMENT CONTRACT (Current Year Only)			E. PROFESSIONAL SERVICE FEE (Current Year Only)		
		Maturity	Commission	Interest		Service		
Teeter Plan I	<u>Participant</u>	<u>Date</u>	Amount	<u>Earn</u>	Type of Service	<u>Amount</u>		
Y			NR	NR				

			Purchase or	Loan Amount		Current Year Delinquency		quency	
Type	<u>Issuer</u>	Date of Loan	Loan Amount	Outstanding	CDIAC Nbr	Admin Fees	Rate	Reported	Tax Type
Loan	Sonoma County	05-02-2011	\$134,479.00	\$117,877.91			0		
		Total	\$134,479.00	\$117,877.91					

2012 MARKS ROOS FISCAL STATUS REPORT

<u>Date</u>	Amount(s)	Issuing Entity, <u>County, Type of Debt, Purpose</u>	Rating(s) <u>Enhancmt</u>	Type of	f <u>Role Participant</u>	Maturity Date/ <u>Type</u>	Interest
06-01-2011	\$731,280	Sonoma County Public Financing Authority Sonoma CDIAC Number: 2011-0640 Special assessment bond Residential Energy Conservation, Improvement Energy Independence Program Series F-20 Federally Taxable	NR	Neg	(BC) Richards Watson (PU) Sonoma Co (TR) Sonoma Co PFA	09-02-31 Term	TIC: NIC: Variable

YEARLY FISCAL STATUS REPORT INFORMATION

A. FUND B	ALANCES				B. ISSUANCE FEE
	D	M:: D1	C:4-1: J	D J D	

<u>Year</u> 11/12	Principal Amt Outstanding \$659,759	Minimum Bond <u>Reserve</u> \$0	Capitalized <u>Interest</u> \$0	Bond Reserve Fund \$0	<u>Issuance Cost</u> \$625			
C. TEETER PLAN		D. INVESTMENT	D. INVESTMENT CONTRACT (Current Year Only)			E. PROFESSIONAL SERVICE FEE (Current Year Only)		
		Maturity	Commission	Interest		Service		
Teeter Plan	<u>Participant</u>	<u>Date</u>	Amount	<u>Earn</u>	Type of Service	<u>Amount</u>		
Y			NR	NR				

F. LOCAL OBLIGORS

			Purchase or	Loan Amount		Current Year	Delir	quency	
Type	<u>Issuer</u>	Date of Loan	Loan Amount	Outstanding	CDIAC Nbr	Admin Fees	Rate	Reported	Tax Type
Loan	Sonoma County	06-01-2011	\$731,280.00	\$659,758.93		\$0.00	0		
		Total	\$731,280.00	\$659,758.93					

2012 MARKS ROOS FISCAL STATUS REPORT

<u>Date</u>	Amount(s)	Issuing Entity, <u>County, Type of Debt, Purpose</u>	Rating(s) Enhancmt	Type of <u>Sale</u>	f <u>Role Participant</u>	Maturity Date/ <u>Type</u>	Interest
06-01-2011	\$203,142	Sonoma County Public Financing Authority Sonoma CDIAC Number: 2011-0641 Special assessment bond Residential Energy Conservation, Improvement Energy Independence Program Series F-10 Federally Taxable	NR	Neg	(BC) Richards Watson (PU) Sonoma Co (TR) Sonoma Co PFA	09-02-21 Term	TIC: NIC: Variable

YEARLY FISCAL STATUS REPORT INFORMATION

A. FUND BALANCES	B. ISSUANCE FEE
------------------	-----------------

<u>Year</u> 11/12	Principal Amt <u>Outstanding</u> \$167,595	Minimum Bond <u>Reserve</u> \$0	Capitalized <u>Interest</u> \$0	Bond Reserve Fund \$0	<u>Issuance Cost</u> \$625			
C. TEETER PLAN D. 1		D. INVESTMENT	D. INVESTMENT CONTRACT (Current Year Only)			E. PROFESSIONAL SERVICE FEE (Current Year Only)		
		Maturity	Commission	Interest		Service		
Teeter Plan I	Participant	<u>Date</u>	Amount	Earn	Type of Service	<u>Amount</u>		
Y			NR	NR				

			Purchase or	Loan Amount		Current Year	Delir	quency	
Type	<u>Issuer</u>	Date of Loan	Loan Amount	Outstanding	CDIAC Nbr	Admin Fees	Rate	Reported	Tax Type
Loan	Sonoma County	06-01-2011	\$203,142.00	\$167,594.92		\$0.00	0		
		Total	\$203,142.00	\$167,594.92					

2012 MARKS ROOS FISCAL STATUS REPORT

<u>Date</u>	Amount(s)	Issuing Entity, County , Type of Debt, Purpose	Rating(s) <u>Enhancmt</u>	Type of <u>Sale</u>	f <u>Role Participant</u>	Maturity Date/ <u>Type</u>	Interest
06-30-2011	\$1,367,654	Sonoma County Public Financing Authority Sonoma CDIAC Number: 2011-0898 Special assessment bond Residential Energy Conservation, Improvement Energy Independence Program Series G-20 Federally Taxable	NR	Neg	(BC) Richards Watson (PU) Sonoma Co (TR) Sonoma Co PFA	09-02-31 Serial	TIC: NIC: Variable

YEARLY FISCAL STATUS REPORT INFORMATION

A. FUND BA	LANCES				B. ISSUANCE FEE
	Duinging LAme	Minimum Dand	Conitalized	Dand Daganya	

<u>Year</u> 11/12	Principal Amt Outstanding \$1,289,389	Minimum Bond <u>Reserve</u> \$0	Capitalized <u>Interest</u> \$0	Bond Reserve Fund \$0	<u>Issuance Cost</u> \$625			
C. TEETER PLAN		D. INVESTMENT	D. INVESTMENT CONTRACT (Current Year Only)			E. PROFESSIONAL SERVICE FEE (Current Year Only)		
		Maturity	Commission	Interest		Service		
Teeter Plan	<u>Participant</u>	Date	Amount	<u>Earn</u>	Type of Service	<u>Amount</u>		
Y			NR	NR				

F. LOCAL OBLIGORS

			Purchase or	Loan Amount		Current Year	Delir	quency	
Type	<u>Issuer</u>	Date of Loan	Loan Amount	Outstanding	CDIAC Nbr	Admin Fees	Rate	Reported	Tax Type
Loan	Sonoma County	06-30-2011	\$1,367,654.00	\$1,289,389.37		\$0.00	0		
		Total	\$1,367,654.00	\$1,289,389.37					

2012 MARKS ROOS FISCAL STATUS REPORT

<u>Date</u>	Amount(s)	Issuing Entity, County, Type of Debt, Purpose	Rating(s) <u>Enhancmt</u>	Type of Sale	f <u>Role Participant</u>	Maturity Date/ <u>Type</u>	<u>Interest</u>
06-30-2011	\$88,131	Sonoma County Public Financing Authority Sonoma CDIAC Number: 2011-0899 Special assessment bond Residential Energy Conservation, Improvement Energy Independence Program Series G-10	NR	Neg	(BC) Richards Watson (TR) Sonoma Co PFA (UW) Sonoma Co	09-02-21 Serial	TIC: NIC: Variable

YEARLY FISCAL STATUS REPORT INFORMATION

Federally Taxable

A. FUND BALANCES

B. ISSUANCE FEE

	Principal Amt	Minimum Bond	Capitalized	Bond Reserve	
<u>Year</u>	Outstanding	Reserve	<u>Interest</u>	<u>Fund</u>	Issuance Cost
11/12	\$61,271	\$0	\$0	\$0	\$625

C. TEETER PLAN

D. INVESTMENT CONTRACT (Current Year Only)

E. PROFESSIONAL SERVICE FEE (Current Year Only)

Maturity Commission Interest Service

Date Amount
NR NR

Service
Type of Service Amount
NR

F. LOCAL OBLIGORS

Teeter Plan Participant

			Purchase or	Loan Amount		Current Year	Delinquency		
Type	Issuer	Date of Loan	Loan Amount	Outstanding	CDIAC Nbr	Admin Fees	Rate	Reported	Tax Type
Loan	Sonoma County	06-30-2011	\$88,131.00	\$61,271.42		\$0.00	0		
		Total	\$88,131.00	\$61,271.42					

2012 MARKS ROOS FISCAL STATUS REPORT

<u>Date</u>	Amount(s)	Issuing Entity, <u>County, Type of Debt, Purpose</u>	Rating(s) Enhancmt	Type of <u>Sale</u>	Role Participant	Maturity Date/ <u>Type</u>	Interest
08-01-2011	\$936,736	Sonoma County Public Financing Authority Sonoma CDIAC Number: 2011-1029 Special assessment bond Residential Energy Conservation, Improvement Energy Independence Program Series H-20 Federally Taxable	NR	Neg	(BC) Richards Watson (PU) Sonoma Co (TR) Sonoma Co PFA	09-02-31 Serial	TIC: NIC: Variable

YEARLY FISCAL STATUS REPORT INFORMATION

UANCE FI	EЕ
UP	NCE F

<u>Year</u> 11/12	Principal Amt Outstanding \$863,502	Minimum Bond <u>Reserve</u> \$0	Capitalized <u>Interest</u> \$0	Fund \$0	<u>Issuance Cost</u> \$1,250				
C. TEETER PLAN		D. INVESTMENT CONTRACT (Current Year Only)			E. PROFESSIONAL SERVICE FEE (Current Year Only)				
		Maturity	Commission	Interest		Service			
Teeter Plan Participant		Date	Amount	<u>Earn</u>	Type of Service	<u>Amount</u>			
Y			NR	NR					

			Purchase or	Loan Amount		Current Year	Delinquency		
Type	Issuer	Date of Loan	Loan Amount	Outstanding	CDIAC Nbr	Admin Fees	Rate	Reported	Tax Type
Loan	Sonoma County	08-01-2011	\$936,736.00	\$863,501.85		\$0.00	0		
		Total	\$936,736.00	\$863,501.85					

2012 MARKS ROOS FISCAL STATUS REPORT

<u>Date</u>	Amount(s)	Issuing Entity, County, Type of Debt, Purpose	Rating(s) <u>Enhancmt</u>	Type of Sale	f <u>Role Participant</u>	Maturity Date/ <u>Type</u>	Interest
08-01-2011	\$275,226	Sonoma County Public Financing Authority Sonoma CDIAC Number: 2011-1030 Special assessment bond Residential Energy Conservation, Improvement Energy Independence Program Series H-10 Federally Taxable	NR	Neg	(BC) Richards Watson (PU) Sonoma Co (TR) Sonoma Co PFA	09-02-21 Serial	TIC: NIC: Variable

YEARLY FISCAL STATUS REPORT INFORMATION

A. FUND B	ALANCES				B. ISSUANCE FEE
	D	M:: D1	C:4-1: J	D J D	

<u>Year</u> 11/12	Principal Amt Outstanding \$265,494	Minimum Bond Reserve \$0	Capitalized <u>Interest</u> \$0	Bond Reserve Fund \$0	<u>Issuance Cost</u> \$1,250				
C. TEETER PLAN		D. INVESTMENT	D. INVESTMENT CONTRACT (Current Year Only)			E. PROFESSIONAL SERVICE FEE (Current Year Only)			
		Maturity	Commission	Interest		Service			
Teeter Plan Participant		<u>Date</u>	Amount	<u>Earn</u>	Type of Service	<u>Amount</u>			
Y			NR	NR					

			Purchase or	Loan Amount		Current Year	Delinquency		
Type	<u>Issuer</u>	Date of Loan	Loan Amount	Outstanding	CDIAC Nbr	Admin Fees	Rate	Reported	Tax Type
Loan	Sonoma County	08-01-2011	\$275,226.00	\$265,493.61		\$0.00	0		
		Total	\$275,226.00	\$265,493.61					

2012 MARKS ROOS FISCAL STATUS REPORT

<u>Date</u>	Amount(s)	Issuing Entity, County, Type of Debt, Purpose	Rating(s) <u>Enhancmt</u>	Type of	f <u>Role Participant</u>	Maturity Date/ <u>Type</u>	Interest
09-01-2011	\$208,200	Sonoma County Public Financing Authority Sonoma CDIAC Number: 2011-1153 Special assessment bond Residential Energy Conservation, Improvement Energy Independence Program Series I-10 Federally Taxable	NR	Neg	(BC) Richards Watson (PU) Sonoma Co (TR) Sonoma Co PFA	09-02-21 Term	TIC: NIC: Variable

YEARLY FISCAL STATUS REPORT INFORMATION

A. FUND BALANCES	B. ISSUANCE FEE
------------------	-----------------

NR

<u>Year</u> 11/12	Principal Amt Outstanding \$159,042	Minimum Bond <u>Reserve</u> \$0	Capitalized <u>Interest</u> \$0	Bond Reserve Fund \$0	<u>Issuance Cost</u> \$833			
C. TEETER PLAN		D. INVESTMENT CONTRACT (Current Year Only)			E. PROFESSIONAL SERVICE FEE (Current Year Only)			
		Maturity	Commission	Interest		Service		
Teeter Plan P	<u>articipant</u>	Date	Amount	<u>Earn</u>	Type of Service	<u>Amount</u>		

NR

F. LOCAL OBLIGORS

Y

			Purchase or	Loan Amount		Current Year	Delir	quency	
Type	<u>Issuer</u>	Date of Loan	Loan Amount	Outstanding	CDIAC Nbr	Admin Fees	Rate	Reported	Tax Type
Loan	Sonoma County	09-01-2011	\$208,200.00	\$159,042.19		\$0.00	0		
		Total	\$208,200.00	\$159,042.19					

2012 MARKS ROOS FISCAL STATUS REPORT

<u>Date</u>	Amount(s)	Issuing Entity, County, Type of Debt, Purpose	Rating(s) <u>Enhancmt</u>	Type of <u>Sale</u>	f <u>Role Participant</u>	Maturity Date/ <u>Type</u>	<u>Interest</u>
09-01-2011	\$1,257,073	Sonoma County Public Financing Authority Sonoma CDIAC Number: 2011-1154 Special assessment bond Residential Energy Conservation, Improvement Energy Independence Program Series I-20 Federally Taxable	NR	Neg	(BC) Richards Watson (PU) Sonoma Co (TR) Sonoma Co PFA	09-02-31 Term	TIC: NIC: Variable

YEARLY FISCAL STATUS REPORT INFORMATION

A. FUND BALANCES	B. ISSUANCE FEE
------------------	-----------------

<u>Year</u> 11/12	Principal Amt Outstanding \$1,187,604	Minimum Bond <u>Reserve</u> \$0	Capitalized <u>Interest</u> \$0	Bond Reserve Fund \$0	<u>Issuance Cost</u> \$833				
C. TEETER PLAN		D. INVESTMENT	D. INVESTMENT CONTRACT (Current Year Only)			E. PROFESSIONAL SERVICE FEE (Current Year Only)			
		Maturity	Commission	Interest		Service			
Teeter Plan l	<u>Participant</u>	<u>Date</u>	<u>Amount</u>	Earn	Type of Service	<u>Amount</u>			
Y			NR	NR					

F. LOCAL OBLIGORS

			Purchase or	Loan Amount		Current Year	Delinquency		
Type	<u>Issuer</u>	Date of Loan	Loan Amount	Outstanding	CDIAC Nbr	Admin Fees	Rate	Reported	Tax Type
Loan	Sonoma County	09-01-2011	\$1,257,073.00	\$1,187,604.46		\$0.00	0		
		Total	\$1,257,073.00	\$1,187,604.46					

2012 MARKS ROOS FISCAL STATUS REPORT

<u>Date</u>	Amount(s)	Issuing Entity, County, Type of Debt, Purpose	Rating(s) <u>Enhancmt</u>	Type of Sale	f <u>Role Participant</u>	Maturity Date/ <u>Type</u>	Interest
09-01-2011	\$1,600,000	Sonoma County Public Financing Authority Sonoma CDIAC Number: 2011-1174 Special assessment bond Residential Energy Conservation, Improvement Energy Independence Program Series A-20 Federally Taxable	NR	Neg	(BC) Richards Watson (PU) Clean Fund SMV LLC (TR) Sonoma Co PFA	09-02-31 Serial	TIC: NIC: Variable

YEARLY FISCAL STATUS REPORT INFORMATION

UANCE FI	EЕ
UP	NCE F

<u>Year</u> 11/12	Principal Amt Outstanding	Minimum Bond Reserve	Capitalized <u>Interest</u>	Bond Reserve Fund	Issuance Cost		
11/12	\$1,581,076	\$0	\$0	\$0	\$833		
C. TEETER PLAN		D. INVESTMENT (CONTRACT (Current Year	r Only)	E. PROFESSIONAL SERVICE FEE (Current Year Only)		
		Maturity	Commission	Interest		Service	
Teeter Plan I	<u>Participant</u>	<u>Date</u>	Amount	<u>Earn</u>	Type of Service	<u>Amount</u>	
Y			NR	NR			

F. LOCAL OBLIGORS

			Purchase or	Loan Amount		Current Year	Delir	quency	
Type	<u>Issuer</u>	Date of Loan	Loan Amount	Outstanding	CDIAC Nbr	Admin Fees	Rate	Reported	Tax Type
Loan	Sonoma County	09-01-2011	\$1,600,000.00	\$1,581,076.35		\$0.00	0		
		Total	\$1,600,000.00	\$1,581,076.35					

2012 MARKS ROOS FISCAL STATUS REPORT

<u>Date</u>	Amount(s)	Issuing Entity, County, Type of Debt, Purpose	Rating(s) Enhancmt	Type of Sale	Role Participant	Maturity Date/ <u>Type</u>	Interest
10-03-2011	\$310,937	Sonoma County Public Financing Authority Sonoma CDIAC Number: 2011-1259 Special assessment bond Residential Energy Conservation, Improvement Energy Independence Program Series J-20 Federally Taxable	NR	Neg	(BC) Richards Watson (PU) Sonoma Co (TR) Sonoma Co PFA	09-02-32 Term	TIC: NIC: Variable

YEARLY FISCAL STATUS REPORT INFORMATION

A FUND RALANCES	B. ISSUANCE FEE

<u>Year</u> 11/12	Principal Amt <u>Outstanding</u> \$307,496	Minimum Bond <u>Reserve</u> \$0	Capitalized <u>Interest</u> \$18,487	Fund \$0	<u>Issuance Cost</u> \$1,250		
C. TEETER PLAN		D. INVESTMENT	CONTRACT (Current Y	Year Only)	E. PROFESSIONAL SERVICE FEE (Current Year Only)		
		Maturity	Commission	Interest		Service	
Teeter Plan P	articipant	<u>Date</u>	Amount	<u>Earn</u>	Type of Service	<u>Amount</u>	
Y			NR	NR			

			Purchase or	Loan Amount		Current Year	Delinquency		
Type	<u>Issuer</u>	Date of Loan	Loan Amount	Outstanding	CDIAC Nbr	Admin Fees	Rate	Reported	Tax Type
Loan	Sonoma County	10-03-2011	\$310,937.00	\$307,496.66					
		Total	\$310,937.00	\$307,496.66					

2012 MARKS ROOS FISCAL STATUS REPORT

<u>Date</u>	Amount(s)	Issuing Entity, County, Type of Debt, Purpose	Rating(s) Enhancmt	Type of Sale	Role Participant	Maturity Date/ <u>Type</u>	<u>Interest</u>
10-03-2011	\$109,067	Sonoma County Public Financing Authority Sonoma CDIAC Number: 2011-1261 Special assessment bond Residential Energy Conservation, Improvement Energy Independence Program Series J-10 Federally Taxable	NR	Neg	(BC) Richards Watson (PU) Sonoma Co (TR) Sonoma Co PFA	09-02-22 Term	TIC: NIC: Variable

YEARLY FISCAL STATUS REPORT INFORMATION

A. FUND BALANCES	B. ISSUANCE FEE
------------------	-----------------

<u>Year</u> 11/12	Principal Amt Outstanding \$30.796	Minimum Bond <u>Reserve</u> \$0	Capitalized <u>Interest</u> \$1.852	Bond Reserve Fund \$0	<u>Issuance Cost</u> \$1,250	
C. TEETER	PLAN	D. INVESTMENT (CONTRACT (Current Yea	r Only)	E. PROFESSIONAL	SERVICE FEE (Current Year Only)
<u>Teeter Plan F</u> Y	articipant	Maturity <u>Date</u>	Commission <u>Amount</u> NR	Interest <u>Earn</u> NR	Type of Service	Service <u>Amount</u>

F. LOCAL OBLIGORS

			Purchase or	Loan Amount		Current Year	Delin	quency	
Type	<u>Issuer</u>	Date of Loan	Loan Amount	Outstanding	CDIAC Nbr	Admin Fees	Rate	Reported	Tax Type
Loan	Sonoma County	10-03-2011	\$109,067.00	\$30,795.61			0		
		Total	\$109,067.00	\$30,795.61					

2012 MARKS ROOS FISCAL STATUS REPORT

<u>Date</u>	Amount(s)	Issuing Entity, County, Type of Debt, Purpose	Rating(s) <u>Enhancmt</u>	Type of <u>Sale</u>	f <u>Role Participant</u>	Maturity Date/ <u>Type</u>	Interest
11-01-2011	\$511,268	Sonoma County Public Financing Authority Sonoma CDIAC Number: 2011-1262 Special assessment bond Residential Energy Conservation, Improvement Energy Independence Program Series K-20 Federally Taxable	NR	Neg	(BC) Richards Watson (PU) Sonoma Co (TR) Sonoma Co PFA	09-02-32 Serial	TIC: NIC: Variable

YEARLY FISCAL STATUS REPORT INFORMATION

A. FUND BALANCES	B. ISSUANCE FEE

<u>Year</u> 11/12	Principal Amt Outstanding \$491,348	Minimum Bond Reserve \$0	Capitalized <u>Interest</u> \$27,165	Bond Reserve Fund \$0	<u>Issuance Cost</u> \$1,250				
C. TEETER PLAN		D. INVESTMENT	D. INVESTMENT CONTRACT (Current Year Only)			E. PROFESSIONAL SERVICE FEE (Current Year Only)			
		Maturity	Commission	Interest		Service			
Teeter Plan Participant		<u>Date</u>	Amount	<u>Earn</u>	Type of Service	<u>Amount</u>			
Y			NR	NR					

			Purchase or	Loan Amount		Current Year	ear Delinquency		
Type	Issuer	Date of Loan	Loan Amount	Outstanding	CDIAC Nbr	Admin Fees	Rate	Reported	Tax Type
Loan	Sonoma County	11-01-2011	\$511,268.00	\$491,348.48		\$0.00	0		
		Total	\$511,268.00	\$491,348.48					

2012 MARKS ROOS FISCAL STATUS REPORT

<u>Date</u>	Amount(s)	Issuing Entity, County, Type of Debt, Purpose	Rating(s) <u>Enhancmt</u>	Type of <u>Sale</u>	f <u>Role Participant</u>	Maturity Date/ <u>Type</u>	Interest
11-01-2011	\$124,852	Sonoma County Public Financing Authority Sonoma CDIAC Number: 2011-1263 Special assessment bond Residential Energy Conservation, Improvement Energy Independence Program Series K-10 Federally Taxable	NR	Neg	(BC) Richards Watson (PU) Sonoma Co (TR) Sonoma Co PFA	09-02-22 Serial	TIC: NIC: Variable

YEARLY FISCAL STATUS REPORT INFORMATION

A. FUND B	ALANCES				B. ISSUANCE FEE
	D	M:: D1	C:4-1: J	D J D	

<u>Year</u> 11/12	Principal Amt Outstanding \$124,852	Minimum Bond Reserve \$0	Capitalized <u>Interest</u> \$6,903	Bond Reserve Fund \$0	<u>Issuance Cost</u> \$1,250				
C. TEETER PLAN		D. INVESTMENT	D. INVESTMENT CONTRACT (Current Year Only)			E. PROFESSIONAL SERVICE FEE (Current Year Only)			
		Maturity	Commission	Interest		Service			
Teeter Plan Participant		<u>Date</u>	Amount	Earn	Type of Service	<u>Amount</u>			
Y			NR	NR					

			Purchase or	Loan Amount		Current Year	r Delinquency		
Type	<u>Issuer</u>	Date of Loan	Loan Amount	Outstanding	CDIAC Nbr	Admin Fees	Rate	Reported	Tax Type
Loan	Sonoma County	11-01-2011	\$124,852.00	\$124,852.00		\$0.00	0		
		Total	\$124,852.00	\$124,852.00					

2012 MARKS ROOS FISCAL STATUS REPORT

<u>Date</u>	Amount(s)	Issuing Entity, County, Type of Debt, Purpose	Rating(s) Enhancmt	Type of <u>Sale</u>	Role Participant	Maturity Date/ <u>Type</u>	Interest
12-01-2011	\$29,436	Sonoma County Public Financing Authority Sonoma CDIAC Number: 2011-1358 Special assessment bond Residential Energy Conservation, Improvement Energy Independence Program Series L-10 Federally Taxable	NR	Neg	(BC) Richards Watson (PU) Sonoma Co (TR) Sonoma Co PFA	09-02-22 Term	TIC: NIC: Variable

YEARLY FISCAL STATUS REPORT INFORMATION

UANCE FI	EЕ
UP	NCE F

<u>Year</u> 11/12	Principal Amt Outstanding \$29,436	Minimum Bond <u>Reserve</u> \$0	Capitalized <u>Interest</u> \$1,473	Bond Reserve <u>Fund</u> \$0	<u>Issuance Cost</u> \$1,250					
C. TEETER PLAN			D. INVESTMENT CONTRACT (Current Year Only)			E. PROFESSIONAL SERVICE FEE (Current Year Only)				
<u>Teeter Plan Participant</u> Y		Maturity <u>Date</u>	Commission <u>Amount</u> NR	Interest <u>Earn</u> NR	Type of Service	Service <u>Amount</u>				

			Purchase or	Loan Amount		Current Year	Delinquency		
Type	<u>Issuer</u>	Date of Loan	Loan Amount	Outstanding	CDIAC Nbr	Admin Fees	Rate	Reported	Tax Type
Loan	Sonoma County	12-01-2011	\$29,436.00	\$29,436.45					
		Total	\$29,436.00	\$29,436.45					

2012 MARKS ROOS FISCAL STATUS REPORT

<u>Date</u>	Amount(s)	Issuing Entity, County, Type of Debt, Purpose	Rating(s) Enhancmt	Type of Sale	Role Participant	Maturity Date/ <u>Type</u>	Interest
12-01-2011	\$270,655	Sonoma County Public Financing Authority Sonoma CDIAC Number: 2011-1359 Special assessment bond Residential Energy Conservation, Improvement Energy Independence Program Series L-20 Federally Taxable	NR	Neg	(BC) Richards Watson (PU) Sonoma Co (TR) Sonoma Co PFA	09-02-32 Term	TIC: NIC: Variable

YEARLY FISCAL STATUS REPORT INFORMATION

A. FUND B	ALANCES				B. ISSUANCE FEE
	D	M:: D1	C:4-1: J	D J D	

<u>Year</u> 11/12	Principal Amt Outstanding \$270,655	Minimum Bond <u>Reserve</u> \$0	Capitalized <u>Interest</u> \$13,548	Bond Reserve Fund \$0	<u>Issuance Cost</u> \$13,548				
C. TEETER PLAN		D. INVESTMENT	D. INVESTMENT CONTRACT (Current Year Only)			E. PROFESSIONAL SERVICE FEE (Current Year Only)			
		Maturity	Commission	Interest		Service			
Teeter Plan	<u>Participant</u>	<u>Date</u>	Amount	Earn	Type of Service	<u>Amount</u>			
Y			NR	NR					

F. LOCAL OBLIGORS

			Purchase or	Loan Amount		Current Year Deli		quency	
Type	<u>Issuer</u>	Date of Loan	Loan Amount	Outstanding	CDIAC Nbr	Admin Fees	Rate	Reported	Tax Type
Loan	Sonoma County	12-01-2011	\$270,655.00	\$270,655.30					
		Total	\$270,655.00	\$270,655.30					

2012 MARKS ROOS FISCAL STATUS REPORT

<u>Date</u>	Amount(s)	Issuing Entity, County, Type of Debt, Purpose	Rating(s) Enhancmt	Type of <u>Sale</u>	r <u>Role Participant</u>	Maturity Date/ <u>Type</u>	<u>Interest</u>
01-03-2012	\$26,298	Sonoma County Public Financing Authority Sonoma CDIAC Number: 2011-1499 Special assessment bond Residential Energy Conservation, Improvement Energy Independence Series A-10 Federally Taxable	NR	Neg	(BC) Richards Watson (PU) Sonoma Co (TR) Sonoma Co PFA	09-02-22 Serial	TIC: NIC: Variable

YEARLY FISCAL STATUS REPORT INFORMATION

A. FUND BALANCES	B. ISSUANCE FEE
A. HUND BALANCES	D. IBBUANCE FEE

<u>Year</u> 11/12	Principal Amt Outstanding \$26,298	Minimum Bond Reserve \$0	Capitalized <u>Interest</u> \$1,168	Bond Reserve Fund \$0	<u>Issuance Cost</u> \$1,250				
C. TEETER PLAN		D. INVESTMENT (D. INVESTMENT CONTRACT (Current Year Only)			E. PROFESSIONAL SERVICE FEE (Current Year Only)			
		Maturity	Commission	Interest		Service			
Teeter Plan l	<u>Participant</u>	<u>Date</u>	<u>Amount</u>	<u>Earn</u>	Type of Service	<u>Amount</u>			
Y			NR	NR					

			Purchase or	Loan Amount		Current Year	Delinquency		
Type	<u>Issuer</u>	Date of Loan	Loan Amount	Outstanding	CDIAC Nbr	Admin Fees	Rate	Reported	Tax Type
Loan	Sonoma County	01-03-2012	\$26,298.41	\$26,298.41					
		Total	\$26,298.41	\$26,298.41					

2012 MARKS ROOS FISCAL STATUS REPORT

<u>Date</u>	Amount(s)	Issuing Entity, <u>County, Type of Debt, Purpose</u>	Rating(s) Enhancmt	Type of <u>Sale</u>	Role Participant	Maturity Date/ <u>Type</u>	<u>Interest</u>
01-03-2012	\$163,594	Sonoma County Public Financing Authority Sonoma CDIAC Number: 2011-1501 Special assessment bond Residential Energy Conservation, Improvement Energy Independence Series A-20 Federally Taxable	NR	Neg	(BC) Richards Watson (PU) Sonoma Co (TR) Sonoma Co PFA	09-02-32 Term	TIC: NIC: Variable

YEARLY FISCAL STATUS REPORT INFORMATION

A. FUND BAL	ANCES				B. ISSUANCE FEE
	D1 A4	M:: D J	C!4-1! J	D J D	

<u>Year</u> 11/12	Principal Amt Outstanding \$163,594	Minimum Bond <u>Reserve</u> \$0	Capitalized <u>Interest</u> \$7,265	Bond Reserve Fund \$0	<u>Issuance Cost</u> \$1,250				
C. TEETER PLAN		D. INVESTMENT	D. INVESTMENT CONTRACT (Current Year Only)			E. PROFESSIONAL SERVICE FEE (Current Year Only)			
		Maturity	Commission	Interest		Service			
Teeter Plan	<u>Participant</u>	Date	Amount	Earn	Type of Service	<u>Amount</u>			
Y			NR	NR					

			Purchase or	Loan Amount		Current Year	r Delinquency		
Type	<u>Issuer</u>	Date of Loan	Loan Amount	Outstanding	CDIAC Nbr	Admin Fees	Rate	Reported	Tax Type
Loan	Sonoma County	01-03-2012	\$163,593.94	\$163,593.94					
		Total	\$163,593.94	\$163,593.94					

2012 MARKS ROOS FISCAL STATUS REPORT

<u>Date</u>	Amount(s)	Issuing Entity, County, Type of Debt, Purpose	Rating(s) Enhancmt	Type of <u>Sale</u>	f <u>Role Participant</u>	Maturity Date/ <u>Type</u>	Interest
02-01-2012	\$85,911	Sonoma County Public Financing Authority Sonoma CDIAC Number: 2012-0022 Special assessment bond Residential Energy Conservation, Improvement Energy Independence Program Series B-10 Federally Taxable	NR	Neg	(BC) Richards Watson (PU) Sonoma Co (TR) Sonoma Co PFA	09-02-22 Term	TIC: NIC: Variable

YEARLY FISCAL STATUS REPORT INFORMATION

A. FUND BALANCES	B. ISSUANCE FEE
------------------	-----------------

NR

	Principal Amt	Minimum Bond	Capitalized	Bond Reserve			
<u>Year</u>	Outstanding	Reserve	Interest	<u>Fund</u>	Issuance Cost		
11/12	\$14,285	\$0	\$563	\$0	\$1,250		
C. TEETE	R PLAN	D. INVESTMENT	CONTRACT (Current	Year Only)	E. PROFESSIONAL	SERVICE FEE (Current Year Only	y)
		Maturity	Commission	Interest		Service	
Teeter Plan	Participant	Date	Amount	Earn	Type of Service	<u>Amount</u>	

NR

			Purchase or	Loan Amount		Current Year Delin		quency	
Type	<u>Issuer</u>	Date of Loan	Loan Amount	Outstanding	CDIAC Nbr	Admin Fees	Rate	Reported	Tax Type
Loan	Sonoma County	02-01-2012	\$85,911.00	\$14,284.71					
		Total	\$85,911.00	\$14,284.71					

2012 MARKS ROOS FISCAL STATUS REPORT

<u>Date</u>	Amount(s)	Issuing Entity, <u>County, Type of Debt, Purpose</u>	Rating(s) Enhancmt	Type of <u>Sale</u>	Role Participant	Maturity Date/ <u>Type</u>	Interest
02-01-2012	\$1,089,673	Sonoma County Public Financing Authority Sonoma CDIAC Number: 2012-0023 Special assessment bond Residential Energy Conservation, Improvement Energy Independence Program Series B-20 Federally Taxable	NR	Neg	(BC) Richards Watson (PU) Sonoma Co (TR) Sonoma Co PFA	09-02-32 Term	TIC: NIC: Variable

YEARLY FISCAL STATUS REPORT INFORMATION

A. FUND BALANCES	B. ISSUANCE FEE
A. HUND BALANCES	D. IBBUANCE FEE

	Principal Amt	Minimum Bond	Capitalized	Bond Reserve				
<u>Year</u>	<u>Outstanding</u>	Reserve	<u>Interest</u>	<u>Fund</u>	Issuance Cost			
11/12	\$1,089,673	\$0	\$42,945	\$0	\$1,250			
C. TEETER PLAN		D. INVESTMENT (CONTRACT (Current Ye	ar Only)	E. PROFESSIONAL	E. PROFESSIONAL SERVICE FEE (Current Year Only)		
		Maturity	Commission	Interest		Service		
Teeter Plan Pa	articipant	<u>Date</u>	Amount	<u>Earn</u>	Type of Service	<u>Amount</u>		
Y			NR	NR				

F. LOCAL OBLIGORS

			Purchase or	Loan Amount		Current Year	Delir	quency	
Type	<u>Issuer</u>	Date of Loan	Loan Amount	Outstanding	CDIAC Nbr	Admin Fees	Rate	Reported	Tax Type
Loan	Sonoma County	02-01-2012	\$1,089,673.27	\$1,089,673.27					
		Total	\$1,089,673.27	\$1,089,673.27					

2012 MARKS ROOS FISCAL STATUS REPORT

<u>Date</u>	Amount(s)	Issuing Entity, County, Type of Debt, Purpose	Rating(s) Enhancmt	Type of <u>Sale</u>	Role Participant	Maturity Date/ <u>Type</u>	<u>Interest</u>
03-01-2012	\$12,377	Sonoma County Public Financing Authority Sonoma CDIAC Number: 2012-0092 Special assessment bond Residential Energy Conservation, Improvement Energy Independence Series C-10 Federally Taxable	NR	Neg	(BC) Richards Watson (PU) Sonoma Co (TR) Sonoma Co PFA	09-02-22 Term	TIC: NIC: Variable

YEARLY FISCAL STATUS REPORT INFORMATION

A FUND BALANCES	B. ISSUANCE FEE

<u>Year</u> 11/12	Principal Amt Outstanding \$12,377	Minimum Bond Reserve \$0	Capitalized <u>Interest</u> \$421	Bond Reserve Fund \$0	<u>Issuance Cost</u> \$1,250			
C. TEETER PLAN		D. INVESTMENT	D. INVESTMENT CONTRACT (Current Year Only)			E. PROFESSIONAL SERVICE FEE (Current Year Only)		
		Maturity	Commission	Interest		Service		
Teeter Plan l	<u>Participant</u>	<u>Date</u>	Amount	<u>Earn</u>	Type of Service	<u>Amount</u>		
Y			NR	NR				

			Purchase or	Loan Amount		Current Year	Delinquency		
Type	<u>Issuer</u>	Date of Loan	Loan Amount	Outstanding	CDIAC Nbr	Admin Fees	Rate	Reported	Tax Type
Loan	Sonoma County	03-01-2012	\$12,376.78	\$12,376.78					
		Total	\$12,376.78	\$12,376.78					

2012 MARKS ROOS FISCAL STATUS REPORT

E. PROFESSIONAL SERVICE FEE (Current Year Only)

<u>Date</u>	Amount(s)	Issuing Entity, County, Type of Debt, Purpose	Rating(s) Enhancmt	Type of <u>Sale</u>	Role Participant	Maturity Date/ <u>Type</u>	Interest
03-01-2012	\$122,081	Sonoma County Public Financing Authority Sonoma CDIAC Number: 2012-0093 Special assessment bond Residential Energy Conservation, Improvement Energy Independence Series C-20	NR	Neg	(BC) Richards Watson (PU) Sonoma Co (TR) Sonoma Co PFA	09-02-32 Term	TIC: NIC: Variable

YEARLY FISCAL STATUS REPORT INFORMATION

Federally Taxable

A. FUND BALANCES

B. ISSUANCE FEE

	Principal Amt	Minimum Bond	Capitalized	Bond Reserve	
Year	Outstanding	Reserve	<u>Interest</u>	<u>Fund</u>	Issuance Cost
11/12	\$122,081	\$0	\$4,151	\$0	\$1,250

D. INVESTMENT CONTRACT (Current Year Only)

Maturity Commission Interest Service

F. LOCAL OBLIGORS

C. TEETER PLAN

			Purchase or	Loan Amount		Current Year	Delir	quency	
Type	Issuer	Date of Loan	Loan Amount	Outstanding	CDIAC Nbr	Admin Fees	Rate	Reported	Tax Type
Loan	Sonoma County	03-01-2012	\$122,081.00	\$122,081.00					
		Total	\$122,081.00	\$122,081.00					

2012 MARKS ROOS FISCAL STATUS REPORT

<u>Date</u>	Amount(s)	Issuing Entity, <u>County, Type of Debt, Purpose</u>	Rating(s) Enhancmt	Type of Sale	f <u>Role Participant</u>	Maturity Date/ <u>Type</u>	Interest
04-02-2012	\$31,108	Sonoma County Public Financing Authority Sonoma CDIAC Number: 2012-0361 Special assessment bond Residential Energy Conservation, Improvement Energy Independence Program Series D-10 Federally Taxable	NR	Neg	(BC) Richards Watson (PU) Sonoma Co (TR) Sonoma Co PFA	09-02-22 Term	TIC: NIC: Variable

YEARLY FISCAL STATUS REPORT INFORMATION

A. FUND BALANCES	B. ISSUANCE FEE
------------------	-----------------

<u>Year</u> 11/12	Principal Amt Outstanding \$31,108	Minimum Bond <u>Reserve</u> \$0	Capitalized <u>Interest</u> \$882	Bond Reserve Fund \$0	<u>Issuance Cost</u> \$1,250		
C. TEETER PLAN		D. INVESTMENT	D. INVESTMENT CONTRACT (Current Year Only)			SERVICE FEE (Current Year Only)	
		Maturity	Commission	Interest		Service	
Teeter Plan I	<u>Participant</u>	<u>Date</u>	Amount	<u>Earn</u>	Type of Service	<u>Amount</u>	
Y			NR	NR			

			Purchase or	Loan Amount		Current Year	Delinquency		
Type	<u>Issuer</u>	Date of Loan	Loan Amount	Outstanding	CDIAC Nbr	Admin Fees	Rate	Reported	Tax Type
Loan	Sonoma County	04-02-2012	\$31,108.00	\$31,107.60		\$0.00	0		
		Total	\$31,108.00	\$31,107.60					

2012 MARKS ROOS FISCAL STATUS REPORT

<u>Date</u>	Amount(s)	Issuing Entity, County, Type of Debt, Purpose	Rating(s) <u>Enhancmt</u>	Type of Sale	f <u>Role Participant</u>	Maturity Date/ <u>Type</u>	<u>Interest</u>
04-02-2012	\$537,914	Sonoma County Public Financing Authority Sonoma CDIAC Number: 2012-0362 Special assessment bond Residential Energy Conservation, Improvement Energy Independence Series D-20 Federally Taxable	NR	Neg	(BC) Richards Watson (PU) Sonoma Co (TR) Sonoma Co PFA	09-02-32 Term	TIC: NIC: Variable

YEARLY FISCAL STATUS REPORT INFORMATION

A. FUND BAI	LANCES				B. ISSUANCE FEE
	D	M:: D J	Canitalizad	Dand Dagarra	

<u>Year</u> 11/12	Principal Amt Outstanding \$537,914	Minimum Bond <u>Reserve</u> \$0	Capitalized <u>Interest</u> \$15,245	Bond Reserve Fund \$0	<u>Issuance Cost</u> \$1,250
C. TEETER PLAN		D. INVESTMENT	D. INVESTMENT CONTRACT (Current Year Only)		E. PROFESSIONAL SERVICE FEE (Current Year Only)
		Maturity	Commission	Interest	Service

Teeter Plan Participant Type of Service <u>Amount</u> **Date Amount Earn** Y NR NR

			Purchase or	Loan Amount		Current Year	r Delinquency		
Type	Issuer	Date of Loan	Loan Amount	Outstanding	CDIAC Nbr	Admin Fees	Rate	Reported	Tax Type
Loan	Sonoma County	04-02-2012	\$537,914.00	\$537,913.74		\$0.00	0		
		Total	\$537,914.00	\$537,913.74					

2012 MARKS ROOS FISCAL STATUS REPORT

<u>Date</u>	Amount(s)	Issuing Entity, County, Type of Debt, Purpose	Rating(s) <u>Enhancmt</u>	Type of <u>Sale</u>	f <u>Role Participant</u>	Maturity Date/ <u>Type</u>	Interest
05-01-2012	\$159,553	Sonoma County Public Financing Authority Sonoma CDIAC Number: 2012-0521 Special assessment bond Residential Energy Conservation, Improvement Energy Independence Program Series E-20 Federally Taxable	NR	Neg	(BC) Richards Watson (PU) Sonoma Co (TR) Sonoma Co PFA	09-02-32 Term	TIC: NIC: Variable

YEARLY FISCAL STATUS REPORT INFORMATION

A FUND RALANCES	B. ISSUANCE FEE

<u>Year</u> 11/12	Principal Amt Outstanding \$159,553	Minimum Bond Reserve \$0	Capitalized <u>Interest</u> \$3,668	Bond Reserve Fund \$0	<u>Issuance Cost</u> \$2,500	
C. TEETER	C. TEETER PLAN D. INVESTMENT CONTRACT (Current Year Only)			E. PROFESSIONAL SERVICE FEE (Current Year Only)		
		Maturity	Commission	Interest		Service
Teeter Plan l	<u>Participant</u>	<u>Date</u>	<u>Amount</u>	Earn	Type of Service	<u>Amount</u>
Y			NR	NR		

			Purchase or	Loan Amount		Current Year	Delir	quency	
Type	<u>Issuer</u>	Date of Loan	Loan Amount	Outstanding	CDIAC Nbr	Admin Fees	Rate	Reported	Tax Type
Loan	Sonoma County	05-01-2012	\$159,553.00	\$159,552.60		\$0.00	0		
		Total	\$159,553.00	\$159,552.60					

2012 MARKS ROOS FISCAL STATUS REPORT

Current Year

Delinquency

<u>Date</u>	Amount(s)	Issuing Entity, County, Type of Debt, Purpose	Rating(s) Enhancmt	Type of <u>Sale</u>	f <u>Role Participant</u>	Maturity Date/ <u>Type</u>	<u>Interest</u>
06-01-2012	\$103,504	Sonoma County Public Financing Authority Sonoma CDIAC Number: 2012-0614 Special assessment bond Residential Energy Conservation, Improvement Energy Independence Program Series F-10	NR	Neg	(BC) Richards Watson (PU) Sonoma Co (TR) Sonoma Co PFA	09-02-22 Serial	TIC: NIC: Variable

YEARLY FISCAL STATUS REPORT INFORMATION

Federally Taxable

B. ISSUANCE FEE A. FUND BALANCES

	Principal Amt	Minimum Bond	Capitalized	Bond Reserve	
<u>Year</u>	Outstanding	Reserve	Interest	<u>Fund</u>	Issuance Cost
11/12	\$103,504	\$0	\$1,800	\$0	\$625

D. INVESTMENT CONTRACT (Current Year Only) C. TEETER PLAN E. PROFESSIONAL SERVICE FEE (Current Year Only)

Service Maturity Commission Interest Type of Service **Teeter Plan Participant Amount Date Amount Earn** NR NR

Purchase or

F. LOCAL OBLIGORS

Y

			I di chase oi	Loan Amount			Delli	quency	
Type	<u>Issuer</u>	Date of Loan	Loan Amount	Outstanding	CDIAC Nbr	Admin Fees	Rate	Reported	Tax Type
Loan	Sonoma County	06-01-2012	\$103,504.00	\$103,503.97		\$0.00	0		
		Total	\$103,504.00	\$103,503.97					

Loan Amount

2012 MARKS ROOS FISCAL STATUS REPORT

Current Year

Delinquency

<u>Date</u>	Amount(s)	Issuing Entity, County, Type of Debt, Purpose	Rating(s) Enhancmt	Type of Sale	Role Participant	Maturity Date/ <u>Type</u>	<u>Interest</u>
06-01-2012	\$250,885	Sonoma County Public Financing Authority Sonoma CDIAC Number: 2012-0615 Special assessment bond Residential Energy Conservation, Improvement Series F-20 Energy Independence Federally Taxable	NR	Neg	(BC) Richards Watson (PU) Sonoma Co (TR) Sonoma Co PFA	09-02-32 Serial	TIC: NIC: Variable

YEARLY FISCAL STATUS REPORT INFORMATION

B. ISSUANCE FEE A. FUND BALANCES

	Principal Amt	Minimum Bond	Capitalized	Bond Reserve	
Year	Outstanding	Reserve	Interest	<u>Fund</u>	<u>Issuance Cost</u>
11/12	\$250,885	\$0	\$4,362	\$0	\$625

D. INVESTMENT CONTRACT (Current Year Only) C. TEETER PLAN E. PROFESSIONAL SERVICE FEE (Current Year Only)

Service Maturity Commission Interest Type of Service **Teeter Plan Participant Amount Date Earn Amount** NR NR

F. LOCAL OBLIGORS

Y

			I di citabe oi	Loan Amount			Demi	quency	
Type	<u>Issuer</u>	Date of Loan	Loan Amount	Outstanding	CDIAC Nbr	Admin Fees	Rate	Reported	Tax Type
Loan	Sonoma County	06-01-2012	\$250,885.00	\$250,885.47		\$0.00	0		
		Total	\$250,885.00	\$250,885.47					

Purchase or

Loan Amount

2012 MARKS ROOS FISCAL STATUS REPORT

<u>Date</u>	Amount(s)	Issuing Entity, County, Type of Debt, Purpose	Rating(s) Enhancmt	Type of Sale	Role Participant	Maturity Date/ <u>Type</u>	<u>Interest</u>
06-29-2012	\$7,896	Sonoma County Public Financing Authority Sonoma CDIAC Number: 2012-0861 Special assessment bond Residential Energy Conservation, Improvement Energy Independence Program Series G-10 Federally Taxable	NR	Neg	(BC) Richards Watson (PU) Sonoma Co (TR) Sonoma Co PFA	09-02-22 Serial	TIC: NIC: Variable

YEARLY FISCAL STATUS REPORT INFORMATION

A. FUND BALANCES	B. ISSUANCE FEE
------------------	-----------------

	Principal Amt	Minimum Bond	Capitalized	Bond Reserve	
Year	Outstanding	Reserve	Interest	<u>Fund</u>	Issuance Cost
11/12	\$7,896	\$0	\$96	\$0	\$625
C. TEETER PLAN		D. INVESTMENT	CONTRACT (Current	Year Only)	E. PROFESSIONAL SERVICE FEE (Current Year Only)
		Maturity	Commission	Interest	Service

			Purchase or	Loan Amount		Current Year	Delir	iquency	
Type	<u>Issuer</u>	Date of Loan	Loan Amount	Outstanding	CDIAC Nbr	Admin Fees	Rate	Reported	Tax Type
Loan	Sonoma County	06-29-2012	\$7,896.00	\$7,895.55		\$0.00	0		
		Total	\$7,896.00	\$7,895.55					

2012 MARKS ROOS FISCAL STATUS REPORT

<u>Date</u>	Amount(s)	Issuing Entity, County, Type of Debt, Purpose	Rating(s) <u>Enhancmt</u>	Type of	f <u>Role Participant</u>	Maturity Date/ <u>Type</u>	<u>Interest</u>
06-29-2012	\$110,898	Sonoma County Public Financing Authority Sonoma CDIAC Number: 2012-0862 Special assessment bond Residential Energy Conservation, Improvement Energy Independence Program Series G-20 Federally Taxable	NR	Neg	(BC) Richards Watson (PU) Sonoma Co (TR) Sonoma Co PFA	09-02-32 Serial	TIC: NIC: Variable

YEARLY FISCAL STATUS REPORT INFORMATION

A. FUND BALANCES

B. ISSUANCE FEE

YearOutstanding
11/12Reserve
\$110,898Interest
\$0Fund
\$1,342Issuance Cost
\$0\$1,342\$0\$625

C. TEETER PLAN D. INVESTMENT CONTRACT (Current Year Only) E. PROFESSIONAL SERVICE FEE (Current Year Only)

 Maturity
 Commission
 Interest
 Service

 Date
 Amount NR
 Earn NR
 Type of Service Amount

F. LOCAL OBLIGORS

Teeter Plan Participant

Y

Purchase or Loan Amount **Current Year** Delinquency **Type Issuer** Date of Loan Loan Amount Outstanding CDIAC Nbr Admin Fees Rate Reported Tax Type 06-29-2012 \$110,898.41 0 Loan Sonoma County \$110,898.00 \$110,898.00 \$110,898.41 Total

2012 MARKS ROOS FISCAL STATUS REPORT

<u>Date</u>	Amount(s)	Issuing Entity, County, Type of Debt, Purpose	Rating(s) Enhancmt	Type of <u>Sale</u>	Role Participant	Maturity Date/ <u>Type</u>	<u>Interest</u>
03-07-2011	\$820,000	Oakdale Public Financing Authority Stanislaus CDIAC Number: 2011-0247 Tax allocation bond Multifamily Housing Central City Federally Taxable	S:BBB	Neg	(BC) Jones Hall (FA) Northcross Hill Ach (TR) US Bank NA (UW) E J De La Rosa	06-01-36 Term	TIC: NIC: 10.016

YEARLY FISCAL STATUS REPORT INFORMATION

A. FUND BALANCES	B. ISSUANCE FEE
------------------	-----------------

	Principal Amt	Minimum Bond	Capitalized	Bond Reserve	
<u>Year</u>	Outstanding	Reserve	<u>Interest</u>	<u>Fund</u>	Issuance Cost
11/12	\$820,000	\$123.000	\$0	\$123.000	\$0

C. TEETER PLAN D. INVESTMENT CONTRACT (Current Year Only) E. PROFESSIONAL SERVICE FEE (Current Year Only)

Service Maturity Commission Interest Type of Service **Teeter Plan Participant Amount Date Amount Earn** 6/1/2036 NR NR

			Purchase or	Loan Amount	Current Yea		Delinquency		
Type	<u>Issuer</u>	Date of Loan	Loan Amount	Outstanding	CDIAC Nbr	Admin Fees	Rate	Reported	Tax Type
Loan	Oakdale Redevelopment Agency	03-07-2011	\$820,000.00	\$820,000.00			0		tax increment
		Total	\$820,000.00	\$820,000.00					

2012 MARKS ROOS FISCAL STATUS REPORT

<u>Date</u>	Amount(s)	Issuing Entity, County, Type of Debt, Purpose	Rating(s) Enhancmt	Type of <u>Sale</u>	Role Participant	Maturity Date/ <u>Type</u>	<u>Interest</u>
03-07-2011	\$2,550,000	Oakdale Public Financing Authority Stanislaus CDIAC Number: 2011-0248 Tax allocation bond Redevelopment, Multiple Purposes Central City	S:BBB	Neg	(BC) Jones Hall (FA) Northcross Hill Ach (TR) US Bank NA (UW) E J De La Rosa	06-01-36 Term	TIC: NIC:7.738

YEARLY FISCAL STATUS REPORT INFORMATION

A. FUND BALANCES

B. ISSUANCE FEE

 Year
 Outstanding
 Reserve
 Interest
 Fund
 Issuance Cost

 11/12
 \$2,550,000
 \$0
 \$0
 \$191,312
 \$0

C. TEETER PLAN D. INVESTMENT CONTRACT (Current Year Only) E. PROFESSIONAL SERVICE FEE (Current Year Only)

Maturity Commission Interest Service Amount

			Purchase or	Loan Amount		Current Year	Delin	quency	
Type	<u>Issuer</u>	Date of Loan	Loan Amount	Outstanding	CDIAC Nbr	Admin Fees	Rate	Reported	Tax Type
Loan	Oakdale Redevelopment Agency	03-07-2011	\$2,550,000.00	\$2,550,000.00			0		Tax Increment
		Total	\$2,550,000.00	\$2,550,000.00					

2012 MARKS ROOS FISCAL STATUS REPORT

Trustee

\$3,000

<u>Date</u>	Amount(s)	Issuing Entity, County, Type of Debt, Purpose	Rating(s) Enhancmt	Type of Sale	f <u>Role Participant</u>	Maturity Date/ <u>Type</u>	<u>Interest</u>
08-07-2002	\$7,560,000	Patterson Public Financing Authority Stanislaus CDIAC Number: 2002-1502 Revenue bond Multiple Capital Improvements, Public Works Heartland Ranch ReAD	NR	Neg	(BC) Quint & Thimmig (TR) BNY Mellon Capital (UW) Wulff Hansen & Co	09-02-27 Serial	TIC: 5.563 NIC:

YEARLY FISCAL STATUS REPORT INFORMATION

A. FUND BALANCES	B. ISSUANCE FEE
------------------	-----------------

<u>Year</u> 11/12	Principal Amt Outstanding \$5,060,000	Minimum Bond Reserve \$293,003	Capitalized <u>Interest</u> \$0	Bond Reserve <u>Fund</u> \$304,226	<u>Issuance Cost</u> \$0				
C. TEETER PLAN		D. INVESTMENT	CONTRACT (Current	Year Only)	E. PROFESSIONAL SERVICE FEE (Current Year Only				
		Maturity	Commission	Interest		Service			
Teeter Plan P	articipant	<u>Date</u>	<u>Amount</u>	<u>Earn</u>	Type of Service	<u>Amount</u>			
N			NR	NR	Administration	\$46,334			

			Purchase or	Loan Amount		Current Year	Delinquency			
Type	<u>Issuer</u>	Date of Loan	Loan Amount	Outstanding	CDIAC Nbr	Admin Fees	Rate	Reported	Tax Type	
Purchase	Patterson		\$6,989,926.00		2002-1501					
		Total	\$6,989,926.00	\$0.00						

2012 MARKS ROOS FISCAL STATUS REPORT

<u>Date</u>	Amount(s)	Issuing Entity, County, Type of Debt, Purpose	Rating(s) <u>Enhancmt</u>	Type of Sale	f <u>Role Participant</u>	Maturity Date/ <u>Type</u>	<u>Interest</u>
08-07-2002	\$6,989,926	Patterson Stanislaus CDIAC Number: 2002-1501 Special assessment bond Multiple Capital Improvements, Public Works Heartland Ranch ReAD Federally Taxable Refunding	NR	Neg	(BC) Quint & Thimmig (TR) BNY Mellon Capital (UW) Patterson PFA	09-02-27 Serial	TIC: 6.162 NIC:

LOCAL OBLIGOR INFORMATION

A. FUND BA	LANCES				Authority	B. DELINQUENCY	C. TEETER PLAN
	Principal Amt	Minimum Bond	Capitalized	Bond Reserve	Reserve		
<u>Year</u>	Outstanding	Reserve	<u>Interest</u>	Fund	Fund (%)	Rate(%)	Teeter Plan Participant
11/12	\$4,829,809	\$0	\$0	\$0		0.73	N

D. AUTHORITY

Issuing AuthorityCDIAC NbrPrincipal AmtPatterson Public Financing Authority2002-1502\$7,560,000.00

2012 MARKS ROOS FISCAL STATUS REPORT

<u>Date</u>	Amount(s)	Issuing Entity, County, Type of Debt, Purpose	Rating(s) <u>Enhancmt</u>	Type of <u>Sale</u>	f <u>Role Participant</u>	Maturity Date/ <u>Type</u>	Interest
08-31-2005	\$945,000	Riverbank Public Financing Authority Stanislaus CDIAC Number: 2005-0953 Revenue bond Other Capital Improvements, Public Works	NR	Neg	(BC) Cameron Weist (FA) Delta Managed Solutions (TR) Union Bank of CA (UW) M L Stern & Co	09-15-21 Serial	TIC: 4.619 NIC:
		Refunding					

YEARLY FISCAL STATUS REPORT INFORMATION

A. FUND BALANCES	B. ISSUANCE FEE
A. FUND BALANCES	B. ISSUANCE F

<u>Year</u> 11/12	Principal Amt Outstanding \$540,000	Minimum Bond <u>Reserve</u> \$91,768	Capitalized <u>Interest</u> \$0	Bond Reserve <u>Fund</u> \$91,768	<u>Issuance Cost</u> \$0	
C. TEETER	PLAN	D. INVESTMENT C	CONTRACT (Current Y	ear Only)	E. PROFESSIONAL	SERVICE FEE (Current Year Only)
		Maturity	Commission	Interest		Service
Teeter Plan P	articipant	<u>Date</u>	Amount	<u>Earn</u>	Type of Service	<u>Amount</u>
N		9/15/2021	NR	NR	Trustee	\$5,500
					Consultant	\$5,437

			Purchase or	Loan Amount		Current Year	Delin	quency	
Type	<u>Issuer</u>	Date of Loan	Loan Amount	Outstanding	CDIAC Nbr	Admin Fees	Rate	Reported	Tax Type
Purchase	Riverbank		\$1,605,000.00		1991-0588	\$5,248.68			
Purchase	Riverbank		\$2,217,000.00		1991-1420	\$5,688.59			
		Total	\$3,822,000.00	\$0.00					



2012 MARKS ROOS FISCAL STATUS REPORT

<u>Date</u>	Amount(s)	Issuing Entity, County, Type of Debt, Purpose	Rating(s) Enhancmt	Type of <u>Sale</u>	f <u>Role Participant</u>	Maturity Date/ <u>Type</u>	<u>Interest</u>
07-11-1991	\$1,605,000	Riverbank Stanislaus CDIAC Number: 1991-0588 Special assessment bond Multiple Capital Improvements, Public Works AD No 1991-1	NR	Neg	(BC) Orrick Herrington (FA) First CA Regnl Sec (UW) Riverbank PFA	Serial	TIC: NIC:9.75

LOCAL OBLIGOR INFORMATION

A. FUND BALANCES		B. DELINQUENCY	C. TEETER PLAN
	Authority	•	

Capitalized Reserve **Bond Reserve** Principal Amt Minimum Bond <u>Year</u> 11/12 Outstanding Interest \$0 **Fund** \$0 Rate(%) **Teeter Plan Participant** Reserve Fund (%) \$495,959 N 8.88

D. AUTHORITY

Issuing AuthorityCDIAC NbrPrincipal AmtRiverbank Public Financing Authority2005-0953\$945,000.00

2012 MARKS ROOS FISCAL STATUS REPORT

<u>Date</u>	Amount(s)	Issuing Entity, County, Type of Debt, Purpose	Rating(s) Enhancmt	Type of <u>Sale</u>	Role Participant	Maturity Date/ <u>Type</u>	<u>Interest</u>
01-14-1992	\$2,217,000	Riverbank Stanislaus CDIAC Number: 1991-1420 Special assessment bond Multiple Capital Improvements, Public Works AD 1991-3 Refunding	NR	Neg	(BC) Orrick Herrington (FA) First CA Cap Mrkts (UW) Riverbank PFA	Serial	TIC: NIC:9.269

LOCAL OBLIGOR INFORMATION

A. FUND BALANCES	Authority	B. DELINQUENCY	C. TEETER PLAN

	Principal Amt	Minimum Bond	Capitalized	Bond Reserve	Reserve		
<u>Year</u>	Outstanding	Reserve	Interest	Fund	Fund (%)	Rate(%)	Teeter Plan Participant
11/12	\$94,133	\$0	\$0	\$0		12.62	N

D. AUTHORITY

Issuing Authority	CDIAC Nbr	Principal Amt
Riverbank Public Financing Authority	2005-0953	\$945,000.00



2012 MARKS ROOS FISCAL STATUS REPORT

Legal, Law Firm

\$37,802

<u>Date</u>	Amount(s)	Issuing Entity, <u>County, Type of Debt, Purpose</u>	Rating(s) <u>Enhancmt</u>	Type of <u>Sale</u>	Role Participant	Maturity Date/ <u>Type</u>	<u>Interest</u>
07-28-2004	\$38,660,000	Schools Infrastructure Financing Agency Stanislaus CDIAC Number: 2004-1308 Revenue bond K-12 School Facility CFD Nos 1994-1, 1997-1 & 1998-1 Riverbank	S:AAA Ins	Neg	(BC) Orrick Herrington (EN) Ambac (TR) BNY Mellon Capital (UW) Piper Jaffray & Co	09-01-37 Comb	TIC: NIC:4.99

YEARLY FISCAL STATUS REPORT INFORMATION

A. FUND BALANCES	B. ISSUANCE FEE

Year	Outstanding	Minimum Bond Reserve	Capitalized <u>Interest</u>	Bond Reserve Fund	<u>Issuance Cost</u>	
11/12	\$37,780,000	\$0	\$0	\$0	\$0	
C. TEETER	PLAN	D. INVESTMENT	CONTRACT (Current	Year Only)	E. PROFESSIONAI	L SERVICE FEE (Current Year Only)
		Maturity	Commission	Interest		Service
Teeter Plan	<u>Participant</u>	Date	Amount	<u>Earn</u>	Type of Service	<u>Amount</u>
N			\$0	\$0	Tax Consultant	\$11,661
					Audit	\$10,885
					Trustee	\$4,240

			Purchase or	Loan Amount		Current Year	Delin	quency	
Type	<u>Issuer</u>	Date of Loan	Loan Amount	Outstanding	CDIAC Nbr	Admin Fees	Rate	Reported	Tax Type
Purchase	Schools Infrastructure Financing Agency		\$22,915,000.00		2004-1342	\$46,329.76			
Purchase	Schools Infrastructure Financing Agency		\$5,885,000.00		2004-1343	\$7,770.99			
Purchase	Schools Infrastructure Financing Agency		\$9,860,000.00		2004-1344	\$10,487.25			
		Total	\$38,660,000.00	\$0.00					

2012 MARKS ROOS FISCAL STATUS REPORT

<u>Date</u>	Amount(s)	Issuing Entity, County, Type of Debt, Purpose	Rating(s) Enhancmt	Type of Sale	Role Participant	Maturity Date/ <u>Type</u>	<u>Interest</u>
07-28-2004	\$22,915,000	Schools Infrastructure Financing Agency CFD No 1994-1 Stanislaus CDIAC Number: 2004-1342 Limited tax obligation bond K-12 School Facility	NR	Neg	(BC) Orrick Herrington (PU) Schools Infrasturcture FA	09-01-37 Comb	TIC: NIC:4.979
		Federally Taxable State Taxable					
LOCAL ORI	ICOR INFORMA						

LOCAL OBLIGOR INFORMATION

A. FUND BALANCES		B. DELINQUENCY	C. TEETER PLAN
	Authority		

	Principal Amt	Minimum Bond	Capitalized	Bond Reserve	Reserve		
<u>Year</u>	Outstanding	Reserve	<u>Interest</u>	Fund	Fund (%)	Rate(%)	Teeter Plan Participant
11/12	\$22,355,000	\$0	\$0	\$0		1.86	N

D. AUTHORITY

Issuing AuthorityCDIAC NbrPrincipal AmtSchools Infrastructure Financing Agency2004-1308\$38,660,000.00

2012 MARKS ROOS FISCAL STATUS REPORT

<u>Date</u>	Amount(s)	Issuing Entity, County, Type of Debt, Purpose	Rating(s) <u>Enhancmt</u>	Type of <u>Sale</u>	f <u>Role Participant</u>	Maturity Date/ <u>Type</u>	<u>Interest</u>
07-28-2004	\$5,885,000	Schools Infrastructure Financing Agency CFD No 1998-1 Stanislaus CDIAC Number: 2004-1343 Limited tax obligation bond K-12 School Facility Riverbank Federally Taxable State Taxable	NR	Neg	(BC) Orrick Herrington (PU) Schools Infrasturcture FA	09-01-37 Comb	TIC: NIC:5.059

LOCAL OBLIGOR INFORMATION

A. FUND BALANCES		B. DELINOUENCY	C. TEETER PLAN
	Authority		

	Principal Amt	Minimum Bond	Capitalized	Bond Reserve	Reserve		
<u>Year</u>	Outstanding	Reserve	<u>Interest</u>	Fund	Fund (%)	Rate(%)	Teeter Plan Participant
11/12	\$5,810,000	\$0	\$0	\$0		1.89	N

D. AUTHORITY

Issuing AuthorityCDIAC NbrPrincipal AmtSchools Infrastructure Financing Agency2004-1308\$38,660,000.00

2012 MARKS ROOS FISCAL STATUS REPORT

<u>Date</u>	Amount(s)	Issuing Entity, County, Type of Debt, Purpose	Rating(s) Enhancmt	Type of <u>Sale</u>	Role Participant	Maturity Date/ <u>Type</u>	<u>Interest</u>
07-28-2004	\$9,860,000	Schools Infrastructure Financing Agency CFD No 1997-1 Stanislaus CDIAC Number: 2004-1344 Limited tax obligation bond K-12 School Facility Federally Taxable State Taxable	NR	Neg	(BC) Orrick Herrington (PU) Schools Infrasturcture FA	09-01-37 Comb	TIC: NIC:4.976
TOCAL OBL	COD INFORMAT	TON					

LOCAL OBLIGOR INFORMATION

A. FUND BALANCES		B. DELINQUENCY	C. TEETER PLAN
	Authority	•	

	Principal Amt	Minimum Bond	Capitalized	Bond Reserve	Reserve		
<u>Year</u>	Outstanding	Reserve	Interest	Fund	Fund (%)	Rate(%)	Teeter Plan Participant
11/12	\$9,615,000	\$0	\$0	\$0		2.47	N

D. AUTHORITY

Issuing AuthorityCDIAC NbrPrincipal AmtSchools Infrastructure Financing Agency2004-1308\$38,660,000.00

2012 MARKS ROOS FISCAL STATUS REPORT

<u>Date</u>	Amount(s)	Issuing Entity, County, Type of Debt, Purpose	Rating(s) Enhancmt	Type of <u>Sale</u>	f <u>Role Participant</u>	Maturity Date/ <u>Type</u>	<u>Interest</u>
01-27-2011	\$15,300,000	Turlock Public Financing Authority Stanislaus CDIAC Number: 2009-1290 Tax allocation bond Redevelopment, Multiple Purposes Downtown Revitalization	S:BBB+	Neg	(BC) Richards Watson (FA) Urban Futures (TR) US Bank NA (UW) Stone & Youngberg	09-01-39 Comb	TIC: NIC:7.445

YEARLY FISCAL STATUS REPORT INFORMATION

A. FUND BALANCES

B. ISSUANCE FEE

 Year
 Outstanding
 Reserve
 Interest
 Fund
 Issuance Cost

 11/12
 \$15,010,000
 \$1,329,144
 \$0
 \$1,329,320
 \$0

NR

C. TEETER PLAN D. INVESTMENT CONTRACT (Current Year Only) E. PROFESSIONAL SERVICE FEE (Current Year Only)

MaturityCommissionInterestService<u>Date</u><u>Amount</u><u>Earn</u><u>Type of Service</u><u>Amount</u>

NR

 $\frac{\textbf{Teeter Plan Participant}}{N}$

			Purchase or	Loan Amount	Current Year D		Delin	Delinquency	
Type	<u>Issuer</u>	Date of Loan	Loan Amount	Outstanding	CDIAC Nbr	Admin Fees	Rate	Reported	Tax Type
Loan	Turlock Redevelopment Agency	02-01-2011	\$15,300,000.00	\$15,010,000.00			0		
		Total	\$15,300,000.00	\$15,010,000.00					

2012 MARKS ROOS FISCAL STATUS REPORT

Amount

<u>Date</u>	Amount(s)	Issuing Entity, County, Type of Debt, Purpose	Rating(s) <u>Enhancmt</u>	Type of	f <u>Role Participant</u>	Maturity Date/ <u>Type</u>	<u>Interest</u>
08-26-2003	\$5,795,000	Waterford Public Financing Authority Stanislaus CDIAC Number: 2003-1605 Revenue bond Multiple Capital Improvements, Public Works Refunding	NR	Neg	(BC) Orrick Herrington (FA) Munisoft (TR) BNY Mellon Capital (UW) Western Muni Sec	09-15-27 Comb	TIC: NIC: 6.071

YEARLY FISCAL STATUS REPORT INFORMATION

B. ISSUANCE FEE A. FUND BALANCES

Minimum Bond Capitalized **Bond Reserve Principal Amt** Outstanding **Issuance Cost** Interest **Year** Reserve **Fund** 11/12 \$0 \$455,668 \$0 \$0

C. TEETER PLAN D. INVESTMENT CONTRACT (Current Year Only) E. PROFESSIONAL SERVICE FEE (Current Year Only) Service

Maturity Commission Interest Type of Service **Teeter Plan Participant Date Amount** Earn NR NR

F. LOCAL OBLIGORS

N

			Purchase or	Loan Amount		Current Year		quency	
Type	<u>Issuer</u>	Date of Loan	Loan Amount	Outstanding	CDIAC Nbr	Admin Fees	Rate	Reported	Tax Type
Purchase	Waterford		\$394,000.00		1996-1211	\$605.00			
Purchase	Waterford		\$156,000.00		1996-1212	\$135.00			
Purchase	Waterford		\$218,000.00		1996-1213	\$35.00			
Purchase	Waterford		\$944,000.00		1996-1214	\$370.00			
Purchase	Waterford		\$509,000.00		1996-1215	\$1,260.00			
Purchase	Waterford		\$2,564,000.00		1996-1216				
Purchase	Waterford		\$1,950,000.00		1996-1728	\$2,720.00			
Purchase	Waterford		\$270,000.00		1996-1729	\$205.00			
Purchase	Waterford		\$408,000.00		1996-1730	\$505.00			

2012 MARKS ROOS FISCAL STATUS REPORT

F. LOCAL OBLIGORS

			Purchase or	Loan Amount		Current Year	Delinquency		
Type	Issuer	Date of Loan	Loan Amount	Outstanding	CDIAC Nbr	Admin Fees	Rate	Reported	Tax Type
Loan	Waterford		\$670,000.00						
		Total	\$8,083,000.00	\$0.00					

<u>Date</u>	Amount(s)	Issuing Entity, County, Type of Debt, Purpose	Rating(s) Enhancmt	Type of <u>Sale</u>	Role Participant	Maturity Date/ <u>Type</u>	<u>Interest</u>
07-31-1996	\$394,000	Waterford Stanislaus CDIAC Number: 1996-1211 Special assessment bond Multiple Capital Improvements, Public Works ReAD 1991-1 Refunding	NR	Neg	(BC) Buchalter Nemer (TR) US Trust Co of CA (UW) Waterford PFA	09-15-27 Serial	TIC: NIC:8.95
LOCAL OBLI	GOR INFORMAT	ION					
A TITINID DA	T A NICEC		D DEI	TATOLIES	ICE C TELEPORT DE AN		

A. FUND I	BALANCES				Authority	B. DELINQUENCY	C. TEETER PLAN
<u>Year</u> 11/12	Principal Amt Outstanding \$126,001	Minimum Bond Reserve \$0	Capitalized <u>Interest</u> \$0	Bond Reserve Fund \$0	Reserve Fund (%)	<u>Rate(%)</u> 0	<u>Teeter Plan Participant</u> N
D. AUTHO	ORITY						
Issuing Au	<u>thority</u>			CDIAC Nbr	Principa	<u>ll Amt</u>	
Waterford Pu	blic Financing Authority			2012-0269	\$4,095,0	00.00	
LOCAL OB	LIGOR INFORMATIO	N					
A. FUND I	BALANCES				Authority	B. DELINQUENCY	C. TEETER PLAN
<u>Year</u> 11/12	Principal Amt Outstanding \$126,001	Minimum Bond Reserve \$0	Capitalized <u>Interest</u> \$0	Bond Reserve Fund \$0	Reserve Fund (%)	<u>Rate(%)</u> 0	<u>Teeter Plan Participant</u> N
D. AUTHO	ORITY						
Issuing Au	<u>thority</u>			CDIAC Nbr	<u>Principa</u>	<u>ll Amt</u>	

2012 MARKS ROOS FISCAL STATUS REPORT

MISCELLANEOUS

Issue 2003-1605 will be removed from issue 1996-1211 on the 11/12 MKR Calendar after it's been published.

2012 MARKS ROOS FISCAL STATUS REPORT

<u>Date</u>	Amount(s)	Issuing Entity, <u>County, Type of Debt, Purpose</u>	Rating(s) Enhancmt	Type of <u>Sale</u>	Role Participant	Maturity Date/ <u>Type</u>	<u>Interest</u>
07-31-1996	\$156,000	Waterford Stanislaus CDIAC Number: 1996-1212 Special assessment bond Multiple Capital Improvements, Public Works ReAD 1991-3 Refunding	NR	Neg	(BC) Buchalter Nemer (TR) US Trust Co of CA (UW) Waterford PFA	09-15-27 Serial	TIC: NIC:8.95
TOGLE ORE	COD DECDA	TION					

LOCAL OBLIGOR INFORMATION

A. FUND BA	LANCES				Authority	B. DELINQUENCY	C. TEETER PLAN
<u>Year</u> 11/12	Principal Amt Outstanding \$33,209	Minimum Bond <u>Reserve</u> \$0	Capitalized <u>Interest</u> \$0	Bond Reserve Fund \$0	Reserve Fund (%)	<u>Rate(%)</u> 0	<u>Teeter Plan Participant</u> N
D. AUTHOR	ITY						
Issuing Autho	<u>rity</u>			CDIAC Nbr	Principal	l Amt	
Waterford Public	c Financing Authority			2012-0269	\$4,095,00	00.00	
LOCAL OBLIC	GOR INFORMATION						
A. FUND BA	LANCES				Authority	B. DELINQUENCY	C. TEETER PLAN
<u>Year</u> 11/12	Principal Amt Outstanding \$33,209	Minimum Bond <u>Reserve</u> \$0	Capitalized <u>Interest</u> \$0	Bond Reserve Fund \$0	Reserve Fund (%)	<u>Rate(%)</u> 0	<u>Teeter Plan Participant</u> N
D. AUTHOR	ITY						
Issuing Autho	<u>ority</u>			CDIAC Nbr	<u>Principal</u>	<u>l Amt</u>	
Waterford Public	c Financing Authority			2003-1605	\$5,795,00	00.00	

2012 MARKS ROOS FISCAL STATUS REPORT

MISCELLANEOUS

Issue 2003-1605 will be removed from issue 1996-1212 on the 11/12 MKR Calendar after it's been published.

<u>Date</u>	Amount(s)	Issuing Entity, County, Type of Debt, Purpose	Rating(s) <u>Enhancmt</u>	Type of <u>Sale</u>	Role Participant	Maturity Date/ <u>Type</u>	<u>Interest</u>
07-31-1996	\$218,000	Waterford Stanislaus CDIAC Number: 1996-1213 Special assessment bond Multiple Capital Improvements, Public Works ReAD 1992-2 Refunding	NR	Neg	(BC) Buchalter Nemer (TR) US Trust Co of CA (UW) Waterford PFA	09-15-27 Serial	TIC: NIC:8.95
LOCAL OBL	IGOR INFORMA	TION					

LOCAL OBLI	GOR INFORMATION								
A. FUND BA	LANCES				Authority	B. DELINQUENCY	C. TEETER PLAN		
<u>Year</u> 11/12	Principal Amt Outstanding \$8,658	Minimum Bond Reserve \$0	Capitalized <u>Interest</u> \$0	Bond Reserve Fund \$0	Reserve Fund (%)	<u>Rate(%)</u> 0	<u>Teeter Plan Participant</u> N		
D. AUTHOR	ITY								
Issuing Autho	<u>rity</u>			CDIAC Nbr	Principa	l Amt			
Waterford Publi	e Financing Authority			2012-0269	\$4,095,00	00.00			
LOCAL OBLI	GOR INFORMATION								
A. FUND BA	LANCES				Authority	B. DELINQUENCY	C. TEETER PLAN		
<u>Year</u> 11/12	Principal Amt <u>Outstanding</u> \$8,658	Minimum Bond Reserve \$0	Capitalized <u>Interest</u> \$0	Bond Reserve Fund \$0	Reserve Fund (%)	Rate(%)	<u>Teeter Plan Participant</u> N		
D. AUTHOR	D. AUTHORITY								
				Principal Amt					
Issuing Author	<u>rity</u>			CDIAC Nbr	<u>Principal</u>	l Amt			

2012 MARKS ROOS FISCAL STATUS REPORT

MISCELLANEOUS

Issue 2003-1605 will be removed from issue 1996-1213 on the 11/12 MKR Calendar after it's been published.

2012 MARKS ROOS FISCAL STATUS REPORT

<u>Date</u>	Amount(s)	Issuing Entity, County, Type of Debt, Purpose	Rating(s) <u>Enhancmt</u>	Type of <u>Sale</u>	f <u>Role Participant</u>	Maturity Date/ <u>Type</u>	<u>Interest</u>
07-31-1996	\$944,000	Waterford Stanislaus CDIAC Number: 1996-1214 Special assessment bond Multiple Capital Improvements, Public Works ReAD 1992-4 Refunding	NR	Neg	(BC) Buchalter Nemer (TR) US Trust Co of CA (UW) Waterford PFA	09-15-27 Serial	TIC: NIC:8.95
LOCAL ODI	ICOD INFORMA	TION					

LOCAL OBLIGOR INFORMATION

GOR INFORMATION						
ANCES				Authority	B. DELINQUENCY	C. TEETER PLAN
Principal Amt Outstanding \$75,577	Minimum Bond <u>Reserve</u> \$0	Capitalized <u>Interest</u> \$0	Bond Reserve Fund \$0	Reserve Fund (%)	Rate(%)	<u>Teeter Plan Participant</u> N
TY						
<u>rity</u>			CDIAC Nbr	Principa	ıl Amt	
Financing Authority			2012-0269	\$4,095,0	00.00	
GOR INFORMATION						
A. FUND BALANCES				Authority	B. DELINQUENCY	C. TEETER PLAN
Principal Amt Outstanding \$75,577	Minimum Bond <u>Reserve</u> \$0	Capitalized <u>Interest</u> \$0	Bond Reserve Fund \$0	Reserve Fund (%)	Rate(%)	<u>Teeter Plan Participant</u> N
TY						
<u>rity</u>			CDIAC Nbr	Principa	l Amt	
	Outstanding \$75,577 TY rity Financing Authority GOR INFORMATION ANCES Principal Amt Outstanding	Principal Amt Outstanding \$75,577 TY City Financing Authority GOR INFORMATION ANCES Principal Amt Outstanding \$75,577 Minimum Bond Reserve \$0 TY TY TY TY TY TY TY TY TY T	Principal Amt Outstanding \$75,577 So TY City Financing Authority GOR INFORMATION ANCES Principal Amt Outstanding \$75,577 So Minimum Bond Reserve Interest \$0 Capitalized Interest \$0 Capitalized Interest \$0 Capitalized Interest \$75,577 So So TY	Principal Amt Outstanding Reserve SO	Principal Amt Outstanding Reserve Interest Fund % Fund (%) TY Tity CDIAC Nbr Principal Amt Outstanding Authority Financing Authority Financing Authority COBAC Nbr Principal Amt Outstanding Reserve Fund (%) Authority Reserve Fund (%)	Principal Amt Outstanding Reserve Interest Fund Reserve Reserve Fund (%) Rate(%) 0 (%) (%) (%) (%) (%) (%) (%) (%) (%) (%)

2012 MARKS ROOS FISCAL STATUS REPORT

MISCELLANEOUS

Issue 2003-1605 will be removed from issue 1996-1214 on the 11/12 MKR Calendar after it's been published.

<u>Date</u>	Amount(s)	Issuing Entity, County, Type of Debt, Purpose	Rating(s) Enhancmt	Type of <u>Sale</u>	Role Participant	Maturity Date/ <u>Type</u>	<u>Interest</u>
07-31-1996	\$509,000	Waterford Stanislaus CDIAC Number: 1996-1215 Special assessment bond Multiple Capital Improvements, Public Works ReAD 1992-5 Refunding	NR	Neg	(BC) Buchalter Nemer (TR) US Trust Co of CA (UW) Waterford PFA	09-15-27 Serial	TIC: NIC:8.95
LOCAL OBLI	GOR INFORMAT	ION					

LOCAL OBL	IGOR INFORMATION	N					
A. FUND B.	ALANCES				Authority	B. DELINQUENCY	C. TEETER PLAN
<u>Year</u> 11/12	Principal Amt Outstanding \$285,000	Minimum Bond Reserve \$0	Capitalized <u>Interest</u> \$0	Bond Reserve Fund \$0	Reserve Fund (%)	<u>Rate(%)</u>	<u>Teeter Plan Participant</u> N
D. AUTHO	RITY						
Issuing Auth	<u>nority</u>			CDIAC Nbr	Principa	l Amt	
Waterford Pub	lic Financing Authority			2012-0269	\$4,095,0	00.00	
LOCAL OBL	IGOR INFORMATION	N					
A. FUND B.			~		Authority Reserve	B. DELINQUENCY	C. TEETER PLAN
<u>Year</u> 11/12	Principal Amt Outstanding \$285,000	Minimum Bond Reserve \$0	Capitalized <u>Interest</u> \$0	Bond Reserve Fund \$0	Fund (%)	<u>Rate(%)</u> 0	<u>Teeter Plan Participant</u> N
D. AUTHO	RITY						
Issuing Auth	<u>nority</u>			CDIAC Nbr	Principa	l Amt	
Waterford Pub	lic Financing Authority			2003-1605	\$5,795,0	00.00	

2012 MARKS ROOS FISCAL STATUS REPORT

MISCELLANEOUS

Issue 2003-1605 will be removed from issue 1996-1215 on the 11/12 MKR Calendar after it's been published.

<u>Date</u>	Amount(s)	Issuing Entity, County, Type of Debt, Purpose	Rating(s) Enhancmt	Type of <u>Sale</u>	Role Participant	Maturity Date/ <u>Type</u>	<u>Interest</u>
02-14-1997	\$1,950,000	Waterford Stanislaus CDIAC Number: 1996-1728 Special assessment bond Multiple Capital Improvements, Public Works ReAD No 1991-5 Refunding	NR	Neg	(BC) Buchalter Nemer (TR) US Trust Co of CA (UW) Waterford PFA	09-02-20 Serial	TIC: NIC:8.95
LOCAL OBLI	IGOR INFORMAT	ION					

A. FUND BA		Minimum Bond	Carritaliand	Bond Reserve	Authority Reserve	B. DELINQUENCY	C. TEETER PLAN	
<u>Year</u> 11/12	Principal Amt Outstanding \$654,290	Reserve \$0	Capitalized <u>Interest</u> \$0	Fund \$0	Fund (%)	Rate(%) 12.75	<u>Teeter Plan Participant</u> N	
D. AUTHOR	ITY							
Issuing Autho	<u>ority</u>			CDIAC Nbr	Principa	<u>l Amt</u>		
Waterford Publi	c Financing Authority			2012-0269	\$4,095,0	00.00		
LOCAL OBLI	GOR INFORMATION							
A. FUND BA	LANCES				Authority	B. DELINQUENCY	C. TEETER PLAN	
<u>Year</u> 11/12	Principal Amt Outstanding \$654,290	Minimum Bond <u>Reserve</u> \$0	Capitalized <u>Interest</u> \$0	Bond Reserve Fund \$0	Reserve <u>Fund (%)</u>	Rate(%)	<u>Teeter Plan Participant</u> N	
D. AUTHOR		ΨΟ	90	ΨΟ		12.75	IN	
<u>Issuing Authority</u> <u>CDIAC NI</u>					Principa	l Amt		
Waterford Public Financing Authority				2003-1605	\$5,795,000.00			

2012 MARKS ROOS FISCAL STATUS REPORT

MISCELLANEOUS

Issue 2003-1605 will be removed from issue 1996-1728 on the 11/12 MKR Calendar after it's been published.

2012 MARKS ROOS FISCAL STATUS REPORT

<u>Date</u>	Amount(s)	Issuing Entity, County, Type of Debt, P	<u>urpose</u>			nting(s) nhancmt	Type of Sale	Role Pa	articipant	Maturity Date/ <u>Type</u>	<u>Interest</u>
02-14-1997	\$270,000	Waterford Stanislaus CDIAC Number: 1996-1 Special assessment bond Street Construction and In ReAD No 1991-7 Refunding			NE	R	Neg	(BC) (TR) (UW)	Buchalter Nemer US Trust Co of CA Waterford PFA	09-02-20 Serial	TIC: NIC:8.95
LOCAL OBLI	GOR INFORMAT	ION									
A. FUND BA					Authority	B. DEI	LINQUEN	CY	C. TEETER PLAN		
<u>Year</u> 11/12	Principal Amt Outstanding \$38,407	Minimum Bond <u>Reserve</u> \$0	Capitalized <u>Interest</u> \$0	Bond Reserve Fund \$0	Reserve Fund (%)	Rate(% 0	<u>6)</u>		<u>Teeter Plan Participant</u> N		

D. AUTHORITY

Issuing AuthorityCDIAC NbrPrincipal AmtWaterford Public Financing Authority2012-0269\$4,095,000.00

LOCAL OBLIGOR INFORMATION

A. FUND BAI Year 11/12	LANCES Principal Amt Outstanding \$38,407	Minimum Bond <u>Reserve</u> \$0	Capitalized <u>Interest</u> \$0	Bond Reserve Fund \$0	Authority Reserve <u>Fund (%)</u>	B. DELINQUENCY Rate(%) 0	C. TEETER PLAN Teeter Plan Participant N
D. AUTHORI	TTY						
Issuing Autho	<u>rity</u>			CDIAC Nbr	Principa	<u>ll Amt</u>	
Waterford Public	Financing Authority			2003-1605	\$5,795,0	00.00	

2012 MARKS ROOS FISCAL STATUS REPORT

MISCELLANEOUS

Issue 2003-1605 will be removed from issue 1996-1729 on the 11/12 MKR Calendar after it's been published.

2012 MARKS ROOS FISCAL STATUS REPORT

<u>Date</u>	Amount(s)	Issuing Entity, County, Type of Debt, Purpose	Rating(s) Enhancmt	Type of <u>Sale</u>	Role Participant	Maturity Date/ <u>Type</u>	<u>Interest</u>
02-14-1997	\$408,000	Waterford Stanislaus CDIAC Number: 1996-1730 Special assessment bond Multiple Capital Improvements, Public Works ReAD No 1993-1 Refunding	NR	Neg	(BC) Buchalter Nemer (TR) US Trust Co of CA (UW) Waterford PFA	09-02-20 Serial	TIC: NIC:8.95

LOCAL OBLIGOR INFORMATION

LOCAL OBLI	GOR INFORMATION						
A. FUND BA	LANCES				Authority	B. DELINQUENCY	C. TEETER PLAN
<u>Year</u> 11/12	Principal Amt Outstanding \$116,072	Minimum Bond <u>Reserve</u> \$0	Capitalized <u>Interest</u> \$0	Bond Reserve Fund \$0	Reserve Fund (%)	Rate(%) 3.85	<u>Teeter Plan Participant</u> N
D. AUTHOR	ITY						
Issuing Autho	<u>ority</u>			CDIAC Nbr	<u>Principa</u>	l Amt	
Waterford Publi	c Financing Authority			2012-0269	\$4,095,0	00.00	
LOCAL OBLI	GOR INFORMATION	ſ					
A. FUND BA	LANCES				Authority	B. DELINQUENCY	C. TEETER PLAN
<u>Year</u> 11/12	Principal Amt Outstanding \$116,072	Minimum Bond <u>Reserve</u> \$0	Capitalized Interest \$0	Bond Reserve Fund \$0	Reserve Fund (%)	Rate(%) 3.85	<u>Teeter Plan Participant</u> N
D. AUTHOR	ITY						
Issuing Autho	<u>ority</u>			CDIAC Nbr	<u>Principa</u>	<u>l Amt</u>	
Waterford Dubli	ic Financing Authority			2003-1605	\$5,795,0		

2012 MARKS ROOS FISCAL STATUS REPORT

MISCELLANEOUS

Issue 2003-1605 will be removed from issue 1996-1730 on the 11/12 MKR Calendar after it's been published.

2012 MARKS ROOS FISCAL STATUS REPORT

<u>Date</u>	Amount(s)	Issuing Entity, County, Type of Debt, Purpose	Rating(s) <u>Enhancmt</u>	Type of <u>Sale</u>	Role Participant	Maturity Date/ <u>Type</u>	<u>Interest</u>
02-13-2012	\$4,095,000	Waterford Public Financing Authority Stanislaus CDIAC Number: 2012-0269 Revenue bond Multiple Capital Improvements, Public Works Refunding	NR	Neg	(BC) Meyers Nave (FA) Del Rio Advisors (TR) The Bank of NY Mellon (UW) Southwest Securities	09-15-27 Serial	TIC: NIC:4.432

YEARLY FISCAL STATUS REPORT INFORMATION

A. FUND BALANCES	B. ISSUANCE FEE
------------------	-----------------

	Principal Amt	Minimum Bond	Capitalized	Bond Reserve		
<u>Year</u>	Outstanding	Reserve	Interest	<u>Fund</u>	Issuance Cost	
11/12	\$4,095,000	\$409,500	\$0	\$404,989	\$197,420	
C. TEETER	R PLAN	D. INVESTMENT	CONTRACT (Current	Year Only)	E. PROFESSIONAL SI	ERVICE FEE (Current Year Only)
		Maturity	Commission	Interest		Service
Teeter Plan	Participant	<u>Date</u>	Amount	<u>Earn</u>	Type of Service	<u>Amount</u>
N		9/15/2027	\$0	\$0	Bank	\$5,000
					Administration	\$5,835
					Arbitrage Calculation	\$2,750
					Disclosure	\$1,825
					Legal, Law Firm	\$1,500

F. LOCAL OBLIGORS

			Purchase or	Loan Amount		Current Year	Delin	quency	
Type	<u>Issuer</u>	Date of Loan	Loan Amount	Outstanding	CDIAC Nbr	Admin Fees	Rate	Reported	Tax Type
Purchase	Waterford		\$394,000.00		1996-1211	\$605.00			
Purchase	Waterford		\$156,000.00		1996-1212	\$135.00			
Purchase	Waterford		\$218,000.00		1996-1213	\$35.00			
Purchase	Waterford		\$944,000.00		1996-1214	\$370.00			
Purchase	Waterford		\$509,000.00		1996-1215	\$1,260.00			
Purchase	Waterford		\$2,564,000.00		1996-1216				
Purchase	Waterford		\$1,950,000.00		1996-1728	\$2,720.00			

2012 MARKS ROOS FISCAL STATUS REPORT

F. LOCAL OBLIGORS

			Purchase or	Loan Amount		Current Year	Delin	quency	
Type	Issuer	Date of Loan	Loan Amount	Outstanding	CDIAC Nbr	Admin Fees	Rate	Reported	Tax Type
Purchase	Waterford		\$270,000.00		1996-1729	\$205.00			
Purchase	Waterford		\$408,000.00		1996-1730	\$505.00			
Loan	Waterford Redevelopment Agency	07-01-1996	\$670,000.00	\$535,000.00		\$0.00	0		
Loan	Waterford Redevelopment Agency	02-14-1997	\$2,564,000.00	\$1,930,000.00		\$0.00	0		
		Total	\$10,647,000.00	\$2,465,000.00					

2012 MARKS ROOS FISCAL STATUS REPORT

<u>Date</u>	Amount(s)	Issuing Entity, County, Type of Debt, Purpose	Rating(s) <u>Enhancmt</u>	Type of <u>Sale</u>	Role Participant	Maturity Date/ <u>Type</u>	<u>Interest</u>
07-31-1996	\$394,000	Waterford Stanislaus CDIAC Number: 1996-1211 Special assessment bond Multiple Capital Improvements, Public Works ReAD 1991-1 Refunding	NR	Neg	(BC) Buchalter Nemer (TR) US Trust Co of CA (UW) Waterford PFA	09-15-27 Serial	TIC: NIC:8.95
TOGLE ORE	ICOD INTODA	THOM					

LOCAL OBLIGOR INFORMATION

LOCAL OBL		•					
A. FUND BA	ALANCES				Authority	B. DELINQUENCY	C. TEETER PLAN
<u>Year</u> 11/12	Principal Amt Outstanding \$126,001	Minimum Bond Reserve \$0	Capitalized <u>Interest</u> \$0	Bond Reserve Fund \$0	Reserve Fund (%)	<u>Rate(%)</u> 0	<u>Teeter Plan Participant</u> N
D. AUTHOR	RITY						
Issuing Auth	<u>ority</u>			CDIAC Nbr	Principa	<u>ıl Amt</u>	
Waterford Publ	ic Financing Authority			2012-0269	\$4,095,0	000.00	
LOCAL OBL	IGOR INFORMATION	ī					
A. FUND BA	ALANCES				Authority	B. DELINQUENCY	C. TEETER PLAN
<u>Year</u> 11/12	Principal Amt Outstanding \$126,001	Minimum Bond Reserve \$0	Capitalized Interest \$0	Bond Reserve Fund \$0	Reserve Fund (%)	<u>Rate(%)</u> 0	<u>Teeter Plan Participant</u> N
D. AUTHOR	RITY						
Issuing Auth	<u>ority</u>			CDIAC Nbr	Principa	ıl Amt	
Waterford Publ	ic Financing Authority			2003-1605	\$5,795,0	00.00	

2012 MARKS ROOS FISCAL STATUS REPORT

MISCELLANEOUS

Issue 2003-1605 will be removed from issue 1996-1211 on the 11/12 MKR Calendar after it's been published.

<u>Date</u>	Amount(s)	Issuing Entity, County, Type of Debt, Purpose	Rating(s) <u>Enhancmt</u>	Type of Sale	f <u>Role Participant</u>	Maturity Date/ <u>Type</u>	<u>Interest</u>
07-31-1996	\$156,000	Waterford Stanislaus CDIAC Number: 1996-1212 Special assessment bond Multiple Capital Improvements, Public Works ReAD 1991-3 Refunding	NR	Neg	(BC) Buchalter Nemer (TR) US Trust Co of CA (UW) Waterford PFA	09-15-27 Serial	TIC: NIC:8.95
LOCAL OBL	IGOR INFORMA	ATION					

LOCAL OBL	IGOR INFORMATION	ſ									
A. FUND BA	ALANCES				Authority	B. DELINQUENCY	C. TEETER PLAN				
<u>Year</u> 11/12	Principal Amt Outstanding \$33,209	Minimum Bond <u>Reserve</u> \$0	Capitalized <u>Interest</u> \$0	Bond Reserve Fund \$0	Reserve Fund (%)	Rate(%)	<u>Teeter Plan Participant</u> N				
D. AUTHOI	RITY										
Issuing Auth	<u>ority</u>			CDIAC Nbr	CDIAC Nbr Principal Amt						
Waterford Pub	lic Financing Authority			2012-0269	\$4,095,0	00.00					
LOCAL OBL	LOCAL OBLIGOR INFORMATION										
A. FUND BA	ALANCES				Authority	B. DELINQUENCY	C. TEETER PLAN				
<u>Year</u> 11/12	Principal Amt Outstanding \$33,209	Minimum Bond <u>Reserve</u> \$0	Capitalized <u>Interest</u> \$0	Bond Reserve Fund \$0	Reserve Fund (%)	<u>Rate(%)</u> 0	<u>Teeter Plan Participant</u> N				
D. AUTHOI	RITY										
Issuing Auth	<u>ority</u>			CDIAC Nbr	<u>Principa</u>	ıl Amt					
Waterford Pub	lic Financing Authority			2003-1605	\$5,795,0	\$5,795,000.00					

2012 MARKS ROOS FISCAL STATUS REPORT

MISCELLANEOUS

Issue 2003-1605 will be removed from issue 1996-1212 on the 11/12 MKR Calendar after it's been published.

2012 MARKS ROOS FISCAL STATUS REPORT

.		Issuing Entity,	Rating(s)	Type of		Maturity Date/	T44
<u>Date</u>	Amount(s)	County, Type of Debt, Purpose	<u>Enhancmt</u>	<u>Sale</u>	Role Participant	Type	Interest
07-31-1996	\$218,000	Waterford Stanislaus CDIAC Number: 1996-1213 Special assessment bond Multiple Capital Improvements, Public Works ReAD 1992-2 Refunding	NR	Neg	(BC) Buchalter Nemer (TR) US Trust Co of CA (UW) Waterford PFA	09-15-27 Serial	TIC: NIC:8.95
TOGLE OFF	TOOD THEODY	TO A CONTRACT OF THE CONTRACT					

LOCAL OBLIGOR INFORMATION

LOCAL OBLIC	JOK INFORMATION									
A. FUND BAI	LANCES				Authority	B. DELINQUENCY	C. TEETER PLAN			
<u>Year</u> 11/12	Principal Amt Outstanding \$8,658	Minimum Bond Reserve \$0	Capitalized <u>Interest</u> \$0	Bond Reserve Fund \$0	Reserve Fund (%)	Rate(%)	<u>Teeter Plan Participant</u> N			
D. AUTHORI	TY									
Issuing Autho	<u>rity</u>			CDIAC Nbr	Principal	Amt				
Waterford Public	Financing Authority			2012-0269	\$4,095,00	00.00				
LOCAL OBLIG	LOCAL OBLIGOR INFORMATION									
A. FUND BALANCES				Authority	B. DELINQUENCY	C. TEETER PLAN				
<u>Year</u> 11/12	Principal Amt Outstanding \$8,658	Minimum Bond Reserve \$0	Capitalized <u>Interest</u> \$0	Bond Reserve Fund \$0	Reserve Fund (%)	Rate(%)	<u>Teeter Plan Participant</u> N			
D. AUTHORI	TY									
Issuing Autho										
Waterford Public	Financing Authority			2003-1605	\$5,795,00	\$5,795,000.00				

2012 MARKS ROOS FISCAL STATUS REPORT

MISCELLANEOUS

Issue 2003-1605 will be removed from issue 1996-1213 on the 11/12 MKR Calendar after it's been published.

<u>Date</u>	Amount(s)	Issuing Entity, County, Type of Debt, Purpose	Rating(s) Enhancmt	Type of <u>Sale</u>	Role Participant	Maturity Date/ <u>Type</u>	<u>Interest</u>
07-31-1996	\$944,000	Waterford Stanislaus CDIAC Number: 1996-1214 Special assessment bond Multiple Capital Improvements, Public Works ReAD 1992-4 Refunding	NR	Neg	(BC) Buchalter Nemer (TR) US Trust Co of CA (UW) Waterford PFA	09-15-27 Serial	TIC: NIC:8.95
LOCAL OBLI	GOR INFORMAT	TION					

LOCAL OBLIGOR INFORMATION											
A. FUND BA	ALANCES				Authority	B. DELINQUENCY	C. TEETER PLAN				
<u>Year</u> 11/12	Principal Amt Outstanding \$75,577	Minimum Bond Reserve \$0	Capitalized <u>Interest</u> \$0	Bond Reserve Fund \$0	Reserve Fund (%)	Rate(%)	<u>Teeter Plan Participant</u> N				
D. AUTHOR	RITY										
Issuing Auth	<u>ority</u>			CDIAC Nbr	<u>Principa</u>	Principal Amt					
Waterford Publ	ic Financing Authority			2012-0269	\$4,095,0	00.00					
LOCAL OBL	IGOR INFORMATION										
A. FUND BALANCES					Authority	B. DELINQUENCY	C. TEETER PLAN				
<u>Year</u>	Principal Amt Outstanding	Minimum Bond <u>Reserve</u>	Capitalized <u>Interest</u>	Bond Reserve <u>Fund</u>	Reserve Fund (%)	Rate(%)	Teeter Plan Participant				
11/12	\$75,577	\$0	\$0	\$0		0	N				
D. AUTHOR	RITY										
Issuing Auth	<u>ority</u>			CDIAC Nbr	Principa	Principal Amt					
Waterford Publ	ic Financing Authority			2003-1605	\$5,795,0	\$5,795,000.00					

2012 MARKS ROOS FISCAL STATUS REPORT

MISCELLANEOUS

Issue 2003-1605 will be removed from issue 1996-1214 on the 11/12 MKR Calendar after it's been published.

<u>Date</u>	Amount(s)	Issuing Entity, County, Type of Debt, Purpose	Rating(s) <u>Enhancmt</u>	Type of Sale	f <u>Role Participant</u>	Maturity Date/ <u>Type</u>	<u>Interest</u>
07-31-1996	\$509,000	Waterford Stanislaus CDIAC Number: 1996-1215 Special assessment bond Multiple Capital Improvements, Public Works ReAD 1992-5 Refunding	NR	Neg	(BC) Buchalter Nemer (TR) US Trust Co of CA (UW) Waterford PFA	09-15-27 Serial	TIC: NIC:8.95
TOCAL OBL	COD INFORMA	TYON					

LOCAL OBL	LOCAL OBLIGOR INFORMATION										
A. FUND BA	ALANCES				Authority	B. DELINQUENCY	C. TEETER PLAN				
<u>Year</u> 11/12	Principal Amt Outstanding \$285,000	Minimum Bond Reserve \$0	Capitalized <u>Interest</u> \$0	Bond Reserve Fund \$0	Reserve Fund (%)	Rate(%)	<u>Teeter Plan Participant</u> N				
D. AUTHOI	RITY										
Issuing Auth	<u>ority</u>			CDIAC Nbr Principal Amt							
Waterford Pub	ic Financing Authority			2012-0269	\$4,095,0	00.00					
LOCAL OBL	IGOR INFORMATION										
A. FUND BA	ALANCES				Authority	B. DELINQUENCY	C. TEETER PLAN				
<u>Year</u> 11/12	Principal Amt Outstanding \$285,000	Minimum Bond Reserve \$0	Capitalized <u>Interest</u> \$0	Bond Reserve Fund \$0	Reserve Fund (%)	Rate(%)	<u>Teeter Plan Participant</u> N				
D. AUTHOI	RITY										
Issuing Auth	<u>ority</u>			CDIAC Nbr	<u>Principa</u>	<u>l Amt</u>					
Waterford Pub	ic Financing Authority			2003-1605	\$5,795,0	\$5,795,000.00					

2012 MARKS ROOS FISCAL STATUS REPORT

MISCELLANEOUS

Issue 2003-1605 will be removed from issue 1996-1215 on the 11/12 MKR Calendar after it's been published.

02-14-1997 \$1,950,000 Waterford	Rating(s) Typ <u>Enhancmt</u> Sale	e of <u>Role Participant</u>	Maturity Date/ <u>Type</u>	<u>Interest</u>
Stanislaus CDIAC Number: 1996-1728 Special assessment bond Multiple Capital Improvements, Public Works ReAD No 1991-5 Refunding LOCAL OBLIGOR INFORMATION	NR Neg	(BC) Buchalter Nemer (TR) US Trust Co of CA (UW) Waterford PFA	09-02-20 Serial	TIC: NIC:8.95

A. FUND BA				B 1B	Authority	B. DELINQUENCY	C. TEETER PLAN			
<u>Year</u> 11/12	Principal Amt Outstanding \$654,290	Minimum Bond <u>Reserve</u> \$0	Capitalized <u>Interest</u> \$0	Bond Reserve Fund \$0	Reserve Fund (%)	Rate(%) 12.75	<u>Teeter Plan Participant</u> N			
D. AUTHOR	ITY									
Issuing Autho	<u>ority</u>			CDIAC Nbr Principal Amt						
Waterford Publi	c Financing Authority			2012-0269	\$4,095,0	000.00				
LOCAL OBLI	LOCAL OBLIGOR INFORMATION									
A. FUND BALANCES				Authority	B. DELINQUENCY	C. TEETER PLAN				
<u>Year</u> 11/12	Principal Amt Outstanding \$654,290	Minimum Bond Reserve \$0	Capitalized <u>Interest</u> \$0	Bond Reserve Fund \$0	Reserve Fund (%)	<u>Rate(%)</u> 12.75	<u>Teeter Plan Participant</u> N			
D. AUTHOR	ITY									
Issuing Autho	<u>rity</u>			CDIAC Nbr	Principa	Principal Amt				
Waterford Publi	c Financing Authority			2003-1605	\$5,795,0	\$5,795,000.00				

2012 MARKS ROOS FISCAL STATUS REPORT

MISCELLANEOUS

Issue 2003-1605 will be removed from issue 1996-1728 on the 11/12 MKR Calendar after it's been published.

2012 MARKS ROOS FISCAL STATUS REPORT

<u>Date</u>	Amount(s)	Issuing Entity, County, Type of Debt, Po	urpose_			ing(s) ancmt	Type of Sale	Role Pa	articipan <u>t</u>	Maturity Date/ <u>Type</u>	<u>Interest</u>
02-14-1997	\$270,000	Special assessment bond	Stanislaus CDIAC Number: 1996-1729 Special assessment bond Street Construction and Improvements ReAD No 1991-7				Neg	(BC) (TR) (UW)	Buchalter Nemer US Trust Co of CA Waterford PFA	09-02-20 Serial	TIC: NIC:8.95
LOCAL OBLI	GOR INFORMATI	ON									
A. FUND BA					Authority	B. DEL	LINQUEN	CY	C. TEETER PLAN		
<u>Year</u> 11/12	Principal Amt Outstanding \$38,407	Minimum Bond <u>Reserve</u> \$0	Capitalized <u>Interest</u> \$0	Bond Reserve <u>Fund</u> \$0	Reserve Fund (%)	Rate(%	<u>′6)</u>		<u>Teeter Plan Participant</u> N		

D. AUTHORIT	Y

<u>Issuing Authority</u>	CDIAC Nbr	Principal Amt
Waterford Public Financing Authority	2012-0269	\$4,095,000.00

LOCAL OBL	IGOR INFORMATIO	N							
A. FUND BALANCES					B. DELINQUENCY C. TEL		C. TEETER PLAN		
<u>Year</u> 11/12	Principal Amt Outstanding \$38,407	Minimum Bond Reserve \$0	Capitalized <u>Interest</u> \$0	Bond Reserve Fund \$0	Reserve Fund (%)	<u>Rate(%)</u>	<u>Teeter Plan Participant</u> N		
D. AUTHOF	D. AUTHORITY								
Issuing Auth	ority			CDIAC Nbr	Principa	l Amt			
Waterford Public Financing Authority				2003-1605	\$5,795,0	795,000.00			

2012 MARKS ROOS FISCAL STATUS REPORT

MISCELLANEOUS

Issue 2003-1605 will be removed from issue 1996-1729 on the 11/12 MKR Calendar after it's been published.

2012 MARKS ROOS FISCAL STATUS REPORT

<u>Date</u>	Amount(s)	Issuing Entity, County, Type of Debt, Purpose	Rating(s) <u>Enhancmt</u>	Type of <u>Sale</u>	Role Participant	Maturity Date/ <u>Type</u>	<u>Interest</u>
02-14-1997	\$408,000	Waterford Stanislaus CDIAC Number: 1996-1730 Special assessment bond Multiple Capital Improvements, Public Works ReAD No 1993-1 Refunding	NR	Neg	(BC) Buchalter Nemer (TR) US Trust Co of CA (UW) Waterford PFA	09-02-20 Serial	TIC: NIC:8.95

LOCAL OBLIGOR INFORMATION

200.12022	0011111011								
A. FUND BALANCES					Authority	B. DELINQUENCY	C. TEETER PLAN		
<u>Year</u> 11/12	Principal Amt Outstanding \$116,072	Minimum Bond Reserve \$0	Capitalized <u>Interest</u> \$0	Bond Reserve Fund \$0	Reserve Fund (%)	Rate(%) 3.85	<u>Teeter Plan Participant</u> N		
D. AUTHOR	ITY								
Issuing Autho	<u>ority</u>			CDIAC Nbr	Princip	oal Amt			
Waterford Publi			2012-0269	\$4,095	00.00				
LOCAL OBLI	GOR INFORMATION								
A. FUND BALANCES				Authority	B. DELINQUENCY	C. TEETER PLAN			
<u>Year</u> 11/12	Principal Amt Outstanding \$116,072	Minimum Bond Reserve \$0	Capitalized <u>Interest</u> \$0	Bond Reserve Fund \$0	Reserve Fund (%)	<u>Rate(%)</u> 3.85	<u>Teeter Plan Participant</u> N		
D. AUTHOR	ITY								
Issuing Authority				CDIAC Nbr	<u>Princip</u>	oal Amt			
Waterford Public Financing Authority 20					\$5,795	000.00			

2012 MARKS ROOS FISCAL STATUS REPORT

MISCELLANEOUS

Issue 2003-1605 will be removed from issue 1996-1730 on the 11/12 MKR Calendar after it's been published.

2012 MARKS ROOS FISCAL STATUS REPORT

Current Voor

Dolingmoner

<u>Date</u>	Amount(s)	Issuing Entity, County, Type of Debt, Purpose	Rating(s) Enhancmt	Type of Sale	f <u>Role Participant</u>	Maturity Date/ <u>Type</u>	<u>Interest</u>
02-02-2005	\$13,225,000	Fillmore Public Financing Authority Ventura CDIAC Number: 2005-0060 Revenue bond Redevelopment, Multiple Purposes Central City	NR	Neg	(BC) Quint & Thimmig (TR) Union Bank of CA (UW) Wulff Hansen & Co	06-01-31 Comb	TIC: 5.553 NIC:

YEARLY FISCAL STATUS REPORT INFORMATION

A. FUND BALANCES

B. ISSUANCE FEE

Principal Amt Minimum Bond Capitalized **Bond Reserve Year Outstanding** Reserve Interest **Fund Issuance Cost** 11/12 \$11,070,000 \$950,000 \$0 \$950,000 \$160,000

NR

C. TEETER PLAN D. INVESTMENT CONTRACT (Current Year Only) E. PROFESSIONAL SERVICE FEE (Current Year Only)

MaturityCommissionInterestServiceTeeter Plan ParticipantDateAmountEarnType of ServiceAmount

NR

N

F. LOCAL OBLIGORS

			rurchase or	Loan Amount	Current rear	Dein	quency	
Type	<u>Issuer</u>	Date of Loan	Loan Amount	Outstanding CDIAC N	br Admin Fees	Rate	Reported	Tax Type
Loan	Fillmore Redevelopment Agency	02-05-2005	\$13,225,000.00	\$11,070,000.00		0	06-30-2012	tax increment
		Total	\$13,225,000.00	\$11,070,000.00				

2012 MARKS ROOS FISCAL STATUS REPORT

Issuance Cost

<u>Date</u>	Amount(s)	Issuing Entity, County, Type of Debt, Purpose	Rating(s) <u>Enhancmt</u>	Type o <u>Sale</u>	f <u>Role Participant</u>	Maturity Date/ <u>Type</u>	Interest
07-29-2005	\$5,180,000	Oxnard Financing Authority Ventura CDIAC Number: 2005-1151 Revenue bond Multiple Capital Improvements, Public Works Sr Lien Ser A	S:AAA/BBB Ins	Neg	(BC) Pillsbury Winthrop Shaw (EN) FSA (TR) Wells Fargo Bank NA (UW) Stone & Youngberg	09-02-16 Serial	TIC: NIC:3.75

YEARLY FISCAL STATUS REPORT INFORMATION

A. FUND BALANCES

B. ISSUANCE FEE

NR

 Year
 Outstanding \$2,375,000
 Reserve \$518,000
 Interest \$0
 Fund \$0

9/2/2016

C. TEETER PLAN D. INVESTMENT CONTRACT (Current Year Only) E. PROFESSIONAL SERVICE FEE (Current Year Only)

MaturityCommissionInterestService<u>Date</u><u>Amount</u><u>Earn</u><u>Type of Service</u><u>Amount</u>

NR

F. LOCAL OBLIGORS

N

Teeter Plan Participant

			Purchase or	Loan Amount		Current Year	Delin	quency	
Type	<u>Issuer</u>	Date of Loan	Loan Amount	Outstanding	CDIAC Nbr	Admin Fees	Rate	Reported	Tax Type
Purchase	Oxnard Financing Authority		\$2,355,000.00		2005-1150				
Purchase	Oxnard CFD No 88-1		\$1,530,000.00		2005-1152	\$0.00			
Purchase	Oxnard		\$5,855,000.00		2005-1153	\$30,630.00			
		Total	\$9,740,000.00	\$0.00					

2012 MARKS ROOS FISCAL STATUS REPORT

<u>Date</u>	Amount(s)	Issuing Entity, County, Type of Debt, Purpose	Rating(s) <u>Enhancmt</u>	Type of	f <u>Role Participant</u>	Maturity Date/ <u>Type</u>	<u>Interest</u>
07-29-2005	\$2,355,000	Oxnard Financing Authority Ventura CDIAC Number: 2005-1150 Revenue bond Multiple Capital Improvements, Public Works Sub Lien Ser B	NR	Neg	(BC) Pillsbury Winthrop Shaw (TR) Wells Fargo Bank NA (UW) Stone & Youngberg	09-02-16 Serial	TIC: NIC:4.445

YEARLY FISCAL STATUS REPORT INFORMATION

A. FUND BALANCES	B. ISSUANCE FEE
A. FUND BALANCES	B. ISSUANCE F

<u>Year</u> 11/12	Principal Amt Outstanding \$1,095,000	Minimum Bond Reserve \$235,500	Capitalized <u>Interest</u> \$0	Bond Reserve <u>Fund</u> \$235,500	<u>Issuance Cost</u> \$0		
C. TEETER PLAN		D. INVESTMENT	CONTRACT (Current Year	r Only)	E. PROFESSIONAL SERVICE FEE (Current Year Only)		
		Maturity	Commission	Interest		Service	
Teeter Plan I	<u>Participant</u>	<u>Date</u>	<u>Amount</u>	<u>Earn</u>	Type of Service	<u>Amount</u>	
N		9/2/2016	NR	NR			

2012 MARKS ROOS FISCAL STATUS REPORT

<u>Date</u>	Amount(s)	Issuing Entity, County, Type of Debt, Purpose	Rating(s) Enhancmt	Type of <u>Sale</u>	Role Participant	Maturity Date/ <u>Type</u>	<u>Interest</u>
07-29-2005	\$1,530,000	Oxnard CFD No 88-1 Ventura CDIAC Number: 2005-1152 Limited tax obligation bond Multiple Capital Improvements, Public Works Town Ctr Refunding	NR	Neg	(BC) Pillsbury Winthrop Shaw (PU) Oxnard FA (TR) Wells Fargo Bank NA	09-02-13 Serial	TIC: NIC:3.644

LOCAL OBLIGOR INFORMATION

A. FUND BALANCES						B. DELINQUENCY C. TEETER PLAN		
	Principal Amt	Minimum Bond	Capitalized	Bond Reserve	Authority Reserve			
<u>Year</u>	Outstanding	Reserve	<u>Interest</u>	Fund	Fund (%)	Rate(%)	Teeter Plan Participant	
11/12	\$450,000	\$0	\$0	\$0		0	N	

Issuing Authority	CDIAC Nbr	Principal Amt
Oxnard Financing Authority	2005-1151	\$5,180,000.00

2012 MARKS ROOS FISCAL STATUS REPORT

<u>Date</u>	Amount(s)	Issuing Entity, County, Type of Debt, Purpose	Rating(s) Enhancmt	Type of <u>Sale</u>	Role Participant	Maturity Date/ <u>Type</u>	<u>Interest</u>
07-29-2005	\$5,855,000	Oxnard Ventura CDIAC Number: 2005-1153 Special assessment bond Street Construction and Improvements Rose Ave/Hwy 101 Interchange AD No 96-1 Refunding	NR	Neg	(BC) Pillsbury Winthrop Shaw (TR) Wells Fargo Bank NA (UW) Oxnard FA	09-02-16 Serial	TIC: NIC:4.99

LOCAL OBLIGOR INFORMATION

A. FUND BALANCES						B. DELINQUENCY	C. TEETER PLAN
<u>Year</u> 11/12	Principal Amt Outstanding \$3,050,000	Minimum Bond Reserve \$0	Capitalized <u>Interest</u> \$0	Bond Reserve Fund \$0	Reserve Fund (%)	<u>Rate(%)</u> 0	<u>Teeter Plan Participant</u> N

Issuing Authority	CDIAC Nbr	Principal Amt
Oxnard Financing Authority	2005-1151	\$5,180,000.00

2012 MARKS ROOS FISCAL STATUS REPORT

<u>Date</u>	Amount(s)	Issuing Entity, <u>County, Type of Debt, Purpose</u>	Rating(s) <u>Enhancmt</u>	Type of Sale	Role Participant	Maturity Date/ <u>Type</u>	<u>Interest</u>
12-13-2006	\$20,530,000	Oxnard Financing Authority Ventura CDIAC Number: 2006-1537 Revenue bond Redevelopment, Multiple Purposes HERO, Ormond Beach & Southwinds	S:AAA Ins	Neg	(BC) Goodwin Procter (EN) Ambac (TR) Wells Fargo Bank NA (UW) E J De La Rosa	09-01-36 Comb	TIC: NIC:4.424

YEARLY FISCAL STATUS REPORT INFORMATION

B. ISSUANCE FEE A. FUND BALANCES

Bond Reserve Principal Amt Minimum Bond Capitalized **Year** Outstanding Reserve Interest **Fund Issuance Cost** 11/12 \$18,555,000 \$1,230,241 \$0 \$1,273,792

C. TEETER PLAN D. INVESTMENT CONTRACT (Current Year Only) E. PROFESSIONAL SERVICE FEE (Current Year Only)

NR

Service Commission Interest Maturity **Teeter Plan Participant** Type of Service **Amount Date Amount Earn** NR

F. LOCAL OBLIGORS

N

			Purchase or	Loan Amount		Current Year	Delin	quency	
Type	<u>Issuer</u>	Date of Loan	Loan Amount	Outstanding	CDIAC Nbr	Admin Fees	Rate	Reported	Tax Type
Purchase	Oxnard Community Development		\$11,490,000.00		2006-1538				
Purchase	Oxnard Community Development		\$5,750,000.00		2006-1539				
Purchase	Oxnard Community Development		\$3,290,000.00		2006-1540				
		Total	\$20,530,000.00	\$0.00					

2012 MARKS ROOS FISCAL STATUS REPORT

<u>Date</u>	Amount(s)	Issuing Entity, County, Type of Debt, Purpose	Rating(s) Enhancmt	Type of Sale	f <u>Role Participant</u>	Maturity Date/ <u>Type</u>	<u>Interest</u>
12-13-2006	\$11,490,000	Oxnard Community Development Commission Ventura CDIAC Number: 2006-1538 Tax allocation bond Redevelopment, Multiple Purposes Historic Enhancement & Revitalization Area (HERO)	NR	Neg	(BC) Goodwin Procter (TR) Wells Fargo Bank NA (UW) Oxnard FA	09-01-36 Comb	TIC: NIC:5.822

LOCAL OBLIGOR INFORMATION

A. FUND BALANCES	Authority	B. DELINQUENCY	C. TEETER PLAN
	•		

	Principal Amt	Minimum Bond	Capitalized	Bond Reserve	Reserve		
<u>Year</u>	Outstanding	Reserve	<u>Interest</u>	Fund	Fund (%)	Rate(%)	Teeter Plan Participant
11/12	\$10,415,000	\$0	\$0	\$0	56	0	N

D. AUTHORITY

Issuing AuthorityCDIAC NbrPrincipal AmtOxnard Financing Authority2006-1537\$20,530,000.00

2012 MARKS ROOS FISCAL STATUS REPORT

		Issuing Entity,	Rating(s)	Type of		Maturity Date/	
<u>Date</u>	Amount(s)	County, Type of Debt, Purpose	<u>Enhanemt</u>	<u>Sale</u>	Role Participant	Type	<u>Interest</u>
12-13-2006	\$5,750,000	Oxnard Community Development Commission Ventura CDIAC Number: 2006-1539 Tax allocation bond Redevelopment, Multiple Purposes Ormond Beach Area	NR	Neg	(BC) Goodwin Procter (TR) Wells Fargo Bank NA (UW) Oxnard FA	09-01-35 Comb	TIC: NIC:4.416

LOCAL OBLIGOR INFORMATION

A. FUND BAL	ANCES					B. DELINOUENCY	C. TEETER PLAN
					Authority		
	Principal Amt	Minimum Bond	Capitalized	Bond Reserve	Reserve		
<u>Year</u>	Outstanding	Reserve	Interest	Fund	Fund (%)	Rate(%)	Teeter Plan Participant

<u>Year</u> 11/12 \$5,180,000 \$0 \$0 28 N

D. AUTHORITY

Issuing Authority CDIAC Nbr Principal Amt Oxnard Financing Authority 2006-1537 \$20,530,000.00

2012 MARKS ROOS FISCAL STATUS REPORT

<u>Date</u>	Amount(s)	Issuing Entity, County, Type of Debt, Purpose	Rating(s) Enhancmt	Type of <u>Sale</u>	Role Participant	Maturity Date/ <u>Type</u>	<u>Interest</u>
12-13-2006	\$3,290,000	Oxnard Community Development Commission Ventura CDIAC Number: 2006-1540 Tax allocation bond Redevelopment, Multiple Purposes Southwinds Area	NR	Neg	(BC) Goodwin Procter (TR) Wells Fargo Bank NA (UW) Oxnard FA	09-01-35 Comb	TIC: NIC:4.416

LOCAL OBLIGOR INFORMATION

A. FUND BALANCES						B. DELINOUENCY	C. TEETER PLAN
					Authority		
Principa	ıl Amt	Minimum Bond	Capitalized	Bond Reserve	Reserve		

Year Outstanding Reserve Interest Fund % 16 % Rate(%) Reter Plan Participant 11/12 \$2,960,000 \$0 \$0 \$0 \$16 0 N

D. AUTHORITY

Issuing AuthorityCDIAC NbrPrincipal AmtOxnard Financing Authority2006-1537\$20,530,000.00

2012 MARKS ROOS FISCAL STATUS REPORT

<u>Date</u>	Amount(s)	Issuing Entity, County, Type of Debt, Purpose	Rating(s) Enhancmt	Type of <u>Sale</u>	Role Participant	Maturity Date/ <u>Type</u>	<u>Interest</u>
06-27-2007	\$93,036,667	Simi Valley Unified School District Ventura CDIAC Number: 2007-0950 General obligation bond K-12 School Facility Federally Taxable Refunding	NR	Neg	(BC) Jones Hall (FA) Caldwell Flores (TR) US Bank NA (UW) Simi Valley School FA	08-01-27 Serial	TIC: NIC:5.286

LOCAL OBLIGOR INFORMATION

A. FUND B.	ALANCES				Authority	B. DELINQUENCY	C. TEETER PLAN
	Principal Amt	Minimum Bond	Capitalized	Bond Reserve	Reserve		
<u>Year</u>	Outstanding	Reserve	<u>Interest</u>	Fund	Fund (%)	Rate(%)	Teeter Plan Participant
11/12	\$89,737,982	\$0	\$0	\$0		4.09	Y

D. AUTHORITY

Issuing AuthorityCDIAC NbrPrincipal AmtSimi Valley School Financing Authority2007-0951\$95,675,000.00

2012 MARKS ROOS FISCAL STATUS REPORT

<u>Date</u>	Amount(s)	Issuing Entity, County, Type of Debt, Purpose	Rating(s) Enhancmt	Type of <u>Sale</u>	Role Participant	Maturity Date/ <u>Type</u>	Interest
08-26-2009	\$9,570,000	Davis Public Facilities Financing Authority Yolo CDIAC Number: 2008-0752 Revenue bond Multiple Capital Improvements, Public Works	S:AAA/A Ins	Neg	(BC) Jones Hall (FA) Northcross Hill Ach (EN) Assured Guaranty Corp (TR) US Bank NA (UW) E J De La Rosa	09-01-29 Comb	TIC: NIC:4.685

Refunding

YEARLY FISCAL STATUS REPORT INFORMATION

A. FUND BALANCES	B. ISSUANCE FEE
------------------	-----------------

	Principal Amt	Minimum Bond	Capitalized	Bond Reserve				
<u>Year</u>	Outstanding	Reserve	Interest	Fund	Issuance Cost			
11/12	\$9,570,000	\$555,133	\$0	\$562,324	\$0			
C. TEETER PLAN		D. INVESTMENT (D. INVESTMENT CONTRACT (Current Year Only)			E. PROFESSIONAL SERVICE FEE (Current Year Only)		
		Maturity	Commission	Interest		Service		
Teeter Plan Pa	articipant	<u>Date</u>	Amount	<u>Earn</u>	Type of Service	<u>Amount</u>		
N			\$0	\$0	Fiscal Agent	\$6,372		

F. LOCAL OBLIGORS

			Purchase or	Loan Amount		Current Year	Delir	quency	
Type	<u>Issuer</u>	Date of Loan	Loan Amount	Outstanding	CDIAC Nbr	Admin Fees	Rate	Reported	Tax Type
Purchase	Davis CFD No 1990-5		\$514,072.00		1999-1596	\$2,200.00			
Purchase	Davis CFD No 1990-4		\$3,008,173.00		1999-1597	\$2,200.00			
Purchase	Davis CFD No 1990-1		\$634,472.00		1999-1598	\$2,200.00			
Purchase	Davis CFD No 1990-2		\$3,518,430.00		1999-1599	\$2,200.00			
Purchase	Davis CFD No 1990-3		\$2,109,853.00		1999-1600	\$2,200.00			
		Total	\$9,785,000.00	\$0.00					
				A - 1252					

2012 MARKS ROOS FISCAL STATUS REPORT

<u>Date</u>	Amount(s)	Issuing Entity, <u>County, Type of Debt, Purpose</u>	Rating(s) Enhancmt	Type of <u>Sale</u>	f <u>Role Participant</u>	Maturity Date/ <u>Type</u>	<u>Interest</u>
08-18-1999	\$514,072	Davis CFD No 1990-5 Yolo CDIAC Number: 1999-1596 Limited tax obligation bond Multiple Capital Improvements, Public Works W Davis Federally Taxable	NR	Neg	(BC) Jones Hall (PU) Davis PFFA (TR) Davis	09-01-29 Comb	TIC: NIC:5.783

LOCAL OBLIGOR INFORMATION

A. FUND BALANCES		B. DELINQUENCY	C. TEETER PLAN
	Authority		

Reserve Capitalized **Bond Reserve Principal Amt Minimum Bond** Outstanding Interest Rate(%) **Year** Reserve Fund Fund (%) **Teeter Plan Participant** 11/12 \$514,072 \$555,133 \$562,324 100 Y 0.24

D. AUTHORITY

Issuing AuthorityCDIAC NbrPrincipal AmtDavis Public Facilities Financing Authority2008-0752\$9,570,000.00

2012 MARKS ROOS FISCAL STATUS REPORT

<u>Date</u>	Amount(s)	Issuing Entity, County, Type of Debt, Purpose	Rating(s) <u>Enhancmt</u>	Type o <u>Sale</u>	f <u>Role Participant</u>	Maturity Date/ <u>Type</u>	<u>Interest</u>
08-18-1999	\$3,008,173	Davis CFD No 1990-4 Yolo CDIAC Number: 1999-1597 Limited tax obligation bond Multiple Capital Improvements, Public Works S Davis Federally Taxable	NR	Neg	(BC) Jones Hall (PU) Davis PFFA (TR) Davis	09-01-29 Comb	TIC: NIC:5.783

LOCAL OBLIGOR INFORMATION

A. FUND BALANCES					Authority	B. DELINQUENCY	C. TEETER PLAN
	Principal Amt	Minimum Bond	Capitalized	Bond Reserve	Reserve		
<u>Year</u>	Outstanding	Reserve	<u>Interest</u>	<u>Fund</u>	Fund (%)	Rate(%)	Teeter Plan Participant
11/12	\$3,008,173	\$555,133		\$562,324	100	0	Y

<u>Issuing Authority</u>	CDIAC Nbr	Principal Amt
Davis Public Facilities Financing Authority	2008-0752	\$9,570,000.00

2012 MARKS ROOS FISCAL STATUS REPORT

<u>Date</u>	Amount(s)	Issuing Entity, County, Type of Debt, Purpose	Rating(s) Enhancmt	Type of Sale	Role Participant	Maturity Date/ <u>Type</u>	<u>Interest</u>
08-18-1999	\$634,472	Davis CFD No 1990-1 Yolo CDIAC Number: 1999-1598 Limited tax obligation bond Multiple Capital Improvements, Public Works E Davis Federally Taxable	NR	Neg	(BC) Jones Hall (PU) Davis PFFA (TR) Davis	09-01-29 Comb	TIC: NIC:5.783

LOCAL OBLIGOR INFORMATION

A. FUND BALANCES	B. DELINOUENCY	C. TEETER PLAN

Authority

Reserve Capitalized **Bond Reserve Principal Amt Minimum Bond** Outstanding Interest **Year** Reserve Fund Fund (%) Rate(%) **Teeter Plan Participant** 11/12 \$634,472 \$555,133 \$562,324 100 Y

D. AUTHORITY

Issuing AuthorityCDIAC NbrPrincipal AmtDavis Public Facilities Financing Authority2008-0752\$9,570,000.00

2012 MARKS ROOS FISCAL STATUS REPORT

<u>Date</u>	Amount(s)	Issuing Entity, County, Type of Debt, Purpose	Rating(s) <u>Enhancmt</u>	Type of Sale	f <u>Role Participant</u>	Maturity Date/ <u>Type</u>	<u>Interest</u>
08-18-1999	\$3,518,430	Davis CFD No 1990-2 Yolo CDIAC Number: 1999-1599 Limited tax obligation bond Multiple Capital Improvements, Public Works E Davis-Mace Ranch Federally Taxable	NR	Neg	(BC) Jones Hall (PU) Davis PFFA (TR) Davis	09-01-29 Comb	TIC: NIC:5.783

LOCAL OBLIGOR INFORMATION

A. FUND BALANCES		B. DELINQUENCY	C. TEETER PLAN
	Authority		

	Principal Amt	Minimum Bond	Capitalized	Bond Reserve	Kesei ve		
<u>Year</u>	Outstanding	Reserve	Interest	Fund	Fund (%)	Rate(%)	Teeter Plan Participant
11/12	\$3,518,430	\$555,133	\$0	\$562,324		0	Y

<u>Issuing Authority</u>	CDIAC Nbr	Principal Amt
Davis Public Facilities Financing Authority	2008-0752	\$9,570,000.00

2012 MARKS ROOS FISCAL STATUS REPORT

Date <u>Amount(s)</u>	Issuing Entity, County, Type of Debt, Purpose	Rating(s) <u>Enhancmt</u>	Type o	f <u>Role Participant</u>	Maturity Date/ <u>Type</u>	<u>Interest</u>
08-18-1999 \$2,109,853	Davis CFD No 1990-3 Yolo CDIAC Number: 1999-1600 Limited tax obligation bond Multiple Capital Improvements, Public Works N Central Davis Federally Taxable	NR	Neg	(BC) Jones Hall (PU) Davis PFFA (TR) Davis	09-01-29 Comb	TIC: NIC: 5.783

LOCAL OBLIGOR INFORMATION

A. FUND BALANCES		B. DELINQUENCY	C. TEETER PLAN
	Authority	•	

	Principal Amt	Minimum Bond	Capitalized	Bond Reserve	Reserve		
<u>Year</u>	Outstanding	Reserve	<u>Interest</u>	Fund	Fund (%)	Rate(%)	Teeter Plan Participant
11/12	\$2,109,853	\$555,133		\$562,324	100	0.56	Y

<u>Issuing Authority</u>	<u>CDIAC Nbr</u>	Principal Amt
Davis Public Facilities Financing Authority	2008-0752	\$9,570,000.00

2012 MARKS ROOS FISCAL STATUS REPORT

<u>Date</u>	Amount(s)	Issuing Entity, <u>County, Type of Debt, Purpose</u>	Rating(s) <u>Enhancmt</u>	Type of Sale	f <u>Role Participant</u>	Maturity Date/ <u>Type</u>	Interest
01-08-1999	\$32,225,000	West Sacramento Financing Authority Yolo CDIAC Number: 1998-2104 Revenue bond Multiple Capital Improvements, Public Works CFD Nos 8 & 9	NR	Neg	(BC) Brown & Wood (TR) US Trust Co of CA (UW) Westhoff Cone	09-01-29 Comb	TIC: NIC:5.369

YEARLY FISCAL STATUS REPORT INFORMATION

A. FUND BALANCES	B. ISSUANCE FEE

	Principal Amt	Minimum Bond	Capitalized	Bond Reserve		
Year	Outstanding	Reserve	Interest	<u>Fund</u>	Issuance Cost	
11/12	\$24,485,000	\$0	\$0	\$0	\$0	
C. TEET	ER PLAN	D. INVESTMENT	CONTRACT (Current	Year Only)	E. PROFESSIONAL S	SERVICE FEE (Current Year Only)
		Maturity	Commission	Interest		Service
Teeter P	an Participant	<u>Date</u>	Amount	<u>Earn</u>	Type of Service	<u>Amount</u>
Y			NR	NR	Administration	\$52,456
					County Government	\$68
					Trustee	\$10,600
					Consultant	\$13.539

F. LOCAL OBLIGORS

			Purchase or	Loan Amount		Current Year	Delin	quency	
Type	<u>Issuer</u>	Date of Loan	Loan Amount	Outstanding	CDIAC Nbr	Admin Fees	Rate	Reported	Tax Type
Purchase	West Sacramento CFD No 9		\$225,000.00		1998-2105	\$3,277.84			
Purchase	West Sacramento CFD No 8		\$32,000,000.00		1998-2106	\$73,385.75			
		Total	\$32,225,000.00	\$0.00					

2012 MARKS ROOS FISCAL STATUS REPORT

<u>Date</u>	Amount(s)	Issuing Entity, County, Type of Debt, Purpose	Rating(s) <u>Enhancmt</u>	Type of Sale	f <u>Role Participant</u>	Maturity Date/ <u>Type</u>	Interest
01-08-1999	\$225,000	West Sacramento CFD No 9 Yolo CDIAC Number: 1998-2105 Limited tax obligation bond Multiple Capital Improvements, Public Works Staples	NR	Neg	(BC) Brown & Wood (TR) US Trust Co of CA (UW) W Sacramento FA	09-01-29 Serial	TIC: NIC:7.108

Doconvo

LOCAL OBLIGOR INFORMATION

A. FUND BALANCES		B. DELINQUENCY	C. TEETER PLAN
	Authority		

	Principal Amt	Minimum Bond	Capitalized	Bond Reserve	Kesei ve		
Year	Outstanding	Reserve	<u>Interest</u>	Fund	Fund (%)	Rate(%)	Teeter Plan Participant
11/12	\$175,000	\$14,317	\$0	\$14,317		0	Y

D. AUTHORITY

Issuing AuthorityCDIAC NbrPrincipal AmtWest Sacramento Financing Authority1998-2104\$32,225,000.00

2012 MARKS ROOS FISCAL STATUS REPORT

<u>Date</u>	Amount(s)	Issuing Entity, <u>County, Type of Debt, Purpose</u>	Rating(s) Enhancmt	Type of <u>Sale</u>	Role Participant	Maturity Date/ <u>Type</u>	<u>Interest</u>
01-08-1999	\$32,000,000	West Sacramento CFD No 8 Yolo CDIAC Number: 1998-2106 Limited tax obligation bond Multiple Capital Improvements, Public Works Southport Industrial Pk Refunding	NR	Neg	(BC) Brown & Wood (TR) US Trust Co of CA (UW) W Sacramento FA	09-01-29 Comb	TIC: NIC: 5.409

LOCAL OBLIGOR INFORMATION

A. FUND BA	ALANCES				Authority	B. DELINQUENCY	C. TEETER PLAN
<u>Year</u> 11/12	Principal Amt Outstanding \$24,310,000	Minimum Bond Reserve \$2,238,088	Capitalized <u>Interest</u> \$0	Bond Reserve <u>Fund</u> \$2,573,771	Reserve Fund (%)	Rate(%) 3.29	<u>Teeter Plan Participant</u> Y

<u>Issuing Authority</u>	CDIAC Nbr	Principal Amt
West Sacramento Financing Authority	1998-2104	\$32,225,000,00



2012 MARKS ROOS FISCAL STATUS REPORT

<u>Date</u>	Amount(s)	Issuing Entity, <u>County, Type of Debt, Purpose</u>	Rating(s) <u>Enhancmt</u>	Type of Sale	f <u>Role Participant</u>	Maturity Date/ <u>Type</u>	<u>Interest</u>
05-23-2006	\$53,340,000	West Sacramento Financing Authority Yolo CDIAC Number: 2006-0483 Revenue bond Multiple Capital Improvements, Public Works Series A & Sub B CFD Nos 10, 11, 15, 16, 18 & 19	S:AAA/BBB	Neg	(BC) Sidley Austin LLP (EN) XL Capital Assurance (TR) US Bank NA (UW) Westhoff Cone	09-01-34 Comb	TIC: NIC:4.783

YEARLY FISCAL STATUS REPORT INFORMATION

A. FUND BALANCES	B. ISSUANCE FEE

	Principal Amt	Minimum Bond	Capitalized	Bond Reserve		
<u>Year</u>	Outstanding	Reserve	<u>Interest</u>	<u>Fund</u>	Issuance Cost	
11/12	\$45,520,000	\$3,671,923	\$0	\$3,671,923	\$0	
C. TEETER	PLAN	D. INVESTMENT (CONTRACT (Current Ye	ar Only)	E. PROFESSIONAL S	ERVICE FEE (Current Year Only)
		Maturity	Commission	Interest		Service
Teeter Plan P	articipant	<u>Date</u>	Amount	<u>Earn</u>	Type of Service	<u>Amount</u>
Y			NR	NR	Administration	\$54,974
					County Government	\$2,930
					Trustee	\$13,900
					Consultant	\$39,802

F. LOCAL OBLIGORS

			Purchase or	Loan Amount		Current Year	Delin	quency	
Type	<u>Issuer</u>	Date of Loan	Loan Amount	Outstanding	CDIAC Nbr	Admin Fees	Rate	Reported	Tax Type
Purchase	West Sacramento CFD No 10		\$24,330,379.00		2006-0519	\$43,603.74			
Purchase	West Sacramento CFD No 11		\$4,427,762.00		2006-0520	\$13,917.78			
Purchase	West Sacramento CFD No 15		\$1,960,220.00		2006-0521	\$10,754.88			
Purchase	West Sacramento CFD No 16		\$14,263,376.00		2006-0522	\$25,886.53			
Purchase	West Sacramento CFD No 18		\$828,722.00		2006-0523	\$7,155.25			
Purchase	West Sacramento CFD No 19		\$2,780,803.00		2006-0524	\$10,288.17			
		Total	\$48,591,262.00	\$0.00					

2012 MARKS ROOS FISCAL STATUS REPORT

<u>Date</u>	Amount(s)	Issuing Entity, County, Type of Debt, Purpose	Rating(s) Enhancmt	Type of <u>Sale</u>	Role Participant	Maturity Date/ <u>Type</u>	<u>Interest</u>
05-23-2006	\$24,330,379	West Sacramento CFD No 10 Yolo CDIAC Number: 2006-0519 Limited tax obligation bond Multiple Capital Improvements, Public Works Bridgeway Island Refunding	NR	Neg	(BC) Sidley Austin LLP (PU) W Sacramento FA (TR) US Bank NA	09-01-30 Serial	TIC: NIC:5.834

LOCAL OBLIGOR INFORMATION

A. FUND BA	ALANCES					B. DELINQUENCY	C. TEETER PLAN
					Authority		
	Principal Amt	Minimum Bond	Capitalized	Bond Reserve	Reserve		
<u>Year</u>	Outstanding	Reserve	Interest	Fund	Fund (%)	Rate(%)	Teeter Plan Participant
11/12	\$20,585,382	\$0	\$0	\$0		0.89	Y

Issuing Authority	CDIAC Nbr	Principal Amt
West Sacramento Financing Authority	2006-0483	\$53,340,000.00

2012 MARKS ROOS FISCAL STATUS REPORT

<u>Date</u>	Amount(s)	Issuing Entity, County, Type of Debt, Purpose	Rating(s) Enhancmt	Type of <u>Sale</u>	f <u>Role Participant</u>	Maturity Date/ <u>Type</u>	<u>Interest</u>
05-23-2006	\$4,427,762	West Sacramento CFD No 11 Yolo CDIAC Number: 2006-0520 Limited tax obligation bond Multiple Capital Improvements, Public Works Southport Gateway Refunding	NR	Neg	(BC) Sidley Austin LLP (PU) W Sacramento FA (TR) US Bank NA	09-01-29 Serial	TIC: NIC:5.859

LOCAL OBLIGOR INFORMATION

A. FUND B	ALANCES					B. DELINOUENCY	C. TEETER PLAN
					Authority		
	Principal Amt	Minimum Bond	Capitalized	Bond Reserve	Reserve		
<u>Year</u>	Outstanding	Reserve	Interest	Fund	Fund (%)	<u>Rate(%)</u>	Teeter Plan Participant
11/12	\$3,736,502	\$0	\$0	\$0		0	v

Issuing Authority	CDIAC Nbr	Principal Amt
West Sacramento Financing Authority	2006-0483	\$53,340,000.00

2012 MARKS ROOS FISCAL STATUS REPORT

<u>Date</u>	Amount(s)	Issuing Entity, <u>County, Type of Debt, Purpose</u>	Rating(s) Enhancmt	Type of <u>Sale</u>	Role Participant	Maturity Date/ <u>Type</u>	<u>Interest</u>
05-23-2006	\$1,960,220	West Sacramento CFD No 15 Yolo CDIAC Number: 2006-0521 Limited tax obligation bond Multiple Capital Improvements, Public Works Pheasant Hollow Refunding	NR	Neg	(BC) Sidley Austin LLP (PU) W Sacramento FA (TR) US Bank NA	09-01-32 Serial	TIC: NIC:5.646

LOCAL OBLIGOR INFORMATION

A. FUND BA	LANCES				Authority	B. DELINQUENCY	C. TEETER PLAN
	Principal Amt	Minimum Bond	Capitalized	Bond Reserve	Reserve		
<u>Year</u>	Outstanding	Reserve	Interest	Fund	Fund (%)	Rate(%)	Teeter Plan Participant
11/12	\$1,696,267	\$0	\$0	\$0		0	Y

Issuing Authority	CDIAC Nbr	Principal Amt
West Sacramento Financing Authority	2006-0483	\$53,340,000.00

2012 MARKS ROOS FISCAL STATUS REPORT

<u>Date</u>	Amount(s)	Issuing Entity, County, Type of Debt, Purpose	Rating(s) Enhancmt	Type of <u>Sale</u>	f <u>Role Participant</u>	Maturity Date/ <u>Type</u>	<u>Interest</u>
05-23-2006	\$14,263,376	West Sacramento CFD No 16 Yolo CDIAC Number: 2006-0522 Limited tax obligation bond Multiple Capital Improvements, Public Works Bridgeway Lakes Refunding	NR	Neg	(BC) Sidley Austin LLP (PU) W Sacramento FA (TR) US Bank NA	09-01-33 Serial	TIC: NIC:5.386

LOCAL OBLIGOR INFORMATION

A. FUND BA	ALANCES				Authority	B. DELINQUENCY	C. TEETER PLAN
	Principal Amt	Minimum Bond	Capitalized	Bond Reserve	Reserve		
<u>Year</u>	Outstanding	Reserve	Interest	Fund	Fund (%)	Rate(%)	Teeter Plan Participant
11/12	\$12,493,535	\$0	\$0	\$0		0.63	Y

Issuing Authority	CDIAC Nbr	Principal Amt
West Sacramento Financing Authority	2006-0483	\$53,340,000.00

2012 MARKS ROOS FISCAL STATUS REPORT

<u>Date</u>	Amount(s)	Issuing Entity, <u>County, Type of Debt, Purpose</u>	Rating(s) <u>Enhancmt</u>	Type of <u>Sale</u>	Role Participant	Maturity Date/ <u>Type</u>	<u>Interest</u>
05-23-2006	\$828,722	West Sacramento CFD No 18 Yolo CDIAC Number: 2006-0523 Limited tax obligation bond Multiple Capital Improvements, Public Works Southport Gateway Unit 4 Refunding	NR	Neg	(BC) Sidley Austin LLP (PU) W Sacramento FA (TR) US Bank NA	09-01-34 Serial	TIC: NIC:5.202

LOCAL OBLIGOR INFORMATION

A. FUND BA	ALANCES					B. DELINQUENCY	C. TEETER PLAN
					Authority	_	
	Principal Amt	Minimum Bond	Capitalized	Bond Reserve	Reserve		
<u>Year</u>	Outstanding	Reserve	Interest	Fund	Fund (%)	<u>Rate(%)</u>	Teeter Plan Participant
11/12	\$728,217	\$0	\$0	\$0		0	Y

Issuing Authority	CDIAC Nbr	Principal Amt
West Sacramento Financing Authority	2006-0483	\$53,340,000.00

2012 MARKS ROOS FISCAL STATUS REPORT

0.54

<u>Date</u>	Amount(s)	Issuing Entity, County, Type of Debt, Purpose	Rating(s) Enhancmt	Type of <u>Sale</u>	f <u>Role Participant</u>	Maturity Date/ <u>Type</u>	<u>Interest</u>
05-23-2006	\$2,780,803	West Sacramento CFD No 19 Yolo CDIAC Number: 2006-0524 Limited tax obligation bond Multiple Capital Improvements, Public Works River Ranch Refunding	NR	Neg	(BC) Sidley Austin LLP (PU) W Sacramento FA (TR) US Bank NA	09-01-34 Serial	TIC: NIC: 5.487

LOCAL OBLIGOR INFORMATION

A. FUND B	BALANCES				Authority	B. DELINQUENCY	C. TEETER PLAN
	Principal Amt	Minimum Bond	Capitalized	Bond Reserve	Reserve		
<u>Year</u>	Outstanding	Reserve	Interest	Fund	Fund (%)	Rate(%)	Teeter Plan Participant
11/12	\$2,449,157	\$0	\$0	\$0		0.54	Y

Issuing Authority	CDIAC Nbr	Principal Amt
West Sacramento Financing Authority	2006-0483	\$53,340,000.00

2012 MARKS ROOS FISCAL STATUS REPORT

<u>Date</u>	Amount(s)	Issuing Entity, County, Type of Debt, Purpose	Rating(s) Enhancmt	Type of <u>Sale</u>	Role Participant	Maturity Date/ <u>Type</u>	<u>Interest</u>
06-08-2007	\$112,545,000	ABAG Finance Authority for Nonprofit Corporations Multiple CDIAC Number: 2007-0577 Revenue bond Multiple Capital Improvements, Public Works Windemere Ranch Infrastructure Sr Series A	S:AAA/BBB	Neg	(BC) Quint & Thimmig (EN) CIFG Assurance N Am (TR) Union Bank of CA (UW) Stone & Youngberg	09-02-34 Comb	TIC: NIC:4.759

YEARLY FISCAL STATUS REPORT INFORMATION

A. FUND BALANCES

B. ISSUANCE FEE

NR

 Year
 Outstanding
 Reserve
 Interest
 Fund
 Issuance Cost

 11/12
 \$99,875,000
 \$7,910,173
 \$0
 \$7,915,236
 \$0

C. TEETER PLAN D. INVESTMENT CONTRACT (Current Year Only) E. PROFESSIONAL SERVICE FEE (Current Year Only)

MaturityCommissionInterestService<u>Date</u><u>Amount</u><u>Earn</u><u>Type of Service</u><u>Amount</u>

NR

Y

F. LOCAL OBLIGORS

Teeter Plan Participant

			Purchase or	Loan Amount		Current Year	Delir	quency	
Type	<u>Issuer</u>	Date of Loan	Loan Amount	Outstanding	CDIAC Nbr	Admin Fees	Rate	Reported	Tax Type
Purchase	Association of Bay Area Governments		\$104,520,000.00		2007-0576	\$0.00			
		Total	\$104,520,000.00	\$0.00					

2012 MARKS ROOS FISCAL STATUS REPORT

<u>Date</u>	Amount(s)	Issuing Entity, County, Type of Debt, Purpose	Rating(s) <u>Enhancmt</u>	Type of <u>Sale</u>	f <u>Role Participant</u>	Maturity Date/ <u>Type</u>	<u>Interest</u>
06-08-2007	\$104,520,000	Association of Bay Area Governments Multiple CDIAC Number: 2007-0576 Special assessment bond Multiple Capital Improvements, Public Works Windemere Ranch ReAD No 1999-1 Refunding	NR	Neg	(BC) Quint & Thimmig (TR) Union Bank of CA (UW) ABAG FA for NPC	09-02-32 Serial	TIC: NIC:4.759

LOCAL OBLIGOR INFORMATION

A. FUND BALA	NCES					B. DELINOUENCY	C. TEETER PLAN	
					Authority			
	Principal Amt	Minimum Rond	Canitalized	Rond Reserve	Reserve			

	r filicipai Ailit	Millilliulii Dolla	Capitanzeu	Dona Reserve	reser ve		
<u>Year</u>	Outstanding	Reserve	<u>Interest</u>	Fund	Fund (%)	Rate(%)	Teeter Plan Participant
11/12	\$92,621,870	\$0	\$0	\$7,867,870		1.26	Y

Issuing Authority	CDIAC Nbr	Principal Amt
ABAG Finance Authority for Nonprofit Corporations	2007-0577	\$112,545,000.00

2012 MARKS ROOS FISCAL STATUS REPORT

<u>Date</u>	Amount(s)	Issuing Entity, County, Type of Debt, Purpose	Rating(s) <u>Enhancmt</u>	Type of <u>Sale</u>	f <u>Role Participant</u>	Maturity Date/ <u>Type</u>	<u>Interest</u>
06-08-2007	\$45,560,000	ABAG Finance Authority for Nonprofit Corporations Multiple CDIAC Number: 2007-0578 Revenue bond Multiple Capital Improvements, Public Works Windemere Ranch Infrastructure Sub Series B	NR	Neg	(BC) Quint & Thimmig (TR) Union Bank of CA (UW) Stone & Youngberg	09-02-34 Comb	TIC: NIC:

YEARLY FISCAL STATUS REPORT INFORMATION

A. FUND BALANCES

B. ISSUANCE FEE

 Year
 Outstanding
 Reserve
 Interest
 Fund
 Issuance Cost

 11/12
 \$40,450,000
 \$3,220,040
 \$0
 \$3,222,648
 \$0

NR

C. TEETER PLAN D. INVESTMENT CONTRACT (Current Year Only) E. PROFESSIONAL SERVICE FEE (Current Year Only)

MaturityCommissionInterestService<u>Date</u><u>Amount</u><u>Earn</u><u>Type of Service</u><u>Amount</u>

NR

v

F. LOCAL OBLIGORS

Teeter Plan Participant

			Purchase or	Loan Amount		Current Year	Delin	quency	
Type	<u>Issuer</u>	Date of Loan	Loan Amount	Outstanding	CDIAC Nbr	Admin Fees	Rate	Reported	Tax Type
Purchase	ABAG Finance Authority for Nonprofit		\$30,235,000.00		2007-0579	\$0.00			
Purchase	ABAG Finance Authority for Nonprofit		\$15,000,000.00		2007-0580	\$0.00			
		Total	\$45,235,000.00	\$0.00					

2012 MARKS ROOS FISCAL STATUS REPORT

<u>Date</u>	Amount(s)	Issuing Entity, <u>County, Type of Debt, Purpose</u>	Rating(s) Enhancmt	Type of <u>Sale</u>	Role Participant	Maturity Date/ <u>Type</u>	<u>Interest</u>
06-08-2007	\$30,235,000	ABAG Finance Authority for Nonprofit Corporations CFD No 2004-2 Alameda CDIAC Number: 2007-0579 Limited tax obligation bond Multiple Capital Improvements, Public Works Windemere Ranch Series A Refunding	NR	Neg	(BC) Quint & Thimmig (PU) ABAG FA for NPC (TR) Union Bank of CA	09-02-34 Serial	TIC: NIC:

LOCAL OBLIGOR INFORMATION

A. FUND BA	LANCES				Authority	B. DELINQUENCY	C. TEETER PLAN
	Principal Amt	Minimum Bond	Capitalized	Bond Reserve	Reserve	D	
<u>Year</u>	<u>Outstanding</u>	Reserve	<u>Interest</u>	<u>Fund</u>	<u>Fund (%)</u>	Rate(%)	Teeter Plan Participant
11/12	\$27,658,290	\$0	\$0	\$0		0	Y

<u>Issuing Authority</u>	CDIAC Nbr	Principal Amt
ABAG Finance Authority for Nonprofit Corporations	2007-0578	\$45,560,000,00

2012 MARKS ROOS FISCAL STATUS REPORT

<u>Date</u>	Amount(s)	Issuing Entity, <u>County, Type of Debt, Purpose</u>	Rating(s) Enhancmt	Type of <u>Sale</u>	f <u>Role Participant</u>	Maturity Date/ <u>Type</u>	<u>Interest</u>
06-08-2007	\$15,000,000	ABAG Finance Authority for Nonprofit Corporations CFD No 2004-2 Alameda CDIAC Number: 2007-0580 Limited tax obligation bond Multiple Capital Improvements, Public Works Windemere Ranch Series B Federally Taxable	NR	Neg	(BC) Quint & Thimmig (PU) ABAG FA for NPC (TR) Union Bank of CA	09-02-34 Serial	TIC: NIC:

LOCAL OBLIGOR INFORMATION

A. FUND BALA	NCES					B. DELINOUENCY	C. TEETER PLAN
					Authority		
]	Principal Amt	Minimum Bond	Capitalized	Bond Reserve	Reserve		

			Cupituiiicu	Doma reserv			
<u>Year</u>	Outstanding	Reserve	Interest	<u>Fund</u>	Fund (%)	Rate(%)	Teeter Plan Participant
11/12	\$13,729,332	\$0	\$0	\$0		1.12	Y

<u>Issuing Authority</u>	CDIAC Nbr	Principal Amt
ABAG Finance Authority for Nonprofit Corporations	2007-0578	\$45,560,000.00

2012 MARKS ROOS FISCAL STATUS REPORT

<u>Date</u>	Amount(s)	Issuing Entity, County, Type of Debt, Purpose	Rating(s) <u>Enhanemt</u>	Type of <u>Sale</u>	Role Participant	Maturity Date/ <u>Type</u>	<u>Interest</u>
10-27-2005	\$22,660,000	Alameda-Contra Costa Schools Financing Authority Multiple CDIAC Number: 2005-1788 Revenue bond K-12 School Facility Sunnyvale SD	S:AAA/AA- Ins	Neg	(BC) Quint & Thimmig (FA) KNN (EN) FSA (TR) US Bank NA (UW) Citigroup Global Markets	09-01-23 Serial	TIC: 4.37 NIC:

YEARLY FISCAL STATUS REPORT INFORMATION

A. FUND BALANCES

B. ISSUANCE FEE

 Year
 Outstanding \$\frac{\text{Reserve}}{\text{\$\$\$}}\$
 Reserve \$\frac{\text{\$\$\$}}{\text{\$\$\$}}\$
 Fund \$\frac{\text{\$\$\$}}{\text{\$\$\$}}\$
 Issuance Cost \$\frac{\text{\$\$}}{\text{\$\$\$}}\$

 11/12
 \$20,230,000
 \$0
 \$0
 \$0
 \$0

NR

C. TEETER PLAN D. INVESTMENT CONTRACT (Current Year Only) E. PROFESSIONAL SERVICE FEE (Current Year Only)

NR

MaturityCommissionInterestServiceTeeter Plan ParticipantDateAmountEarnType of ServiceAmount

F. LOCAL OBLIGORS

			Purchase or	Loan Amount		Current Year	Delin	quency	
Type	<u>Issuer</u>	Date of Loan	Loan Amount	Outstanding	CDIAC Nbr	Admin Fees	Rate	Reported	Tax Type
Purchase	Sunnyvale School District		\$20,817,178.00		2005-1900				
		Total	\$20,817,178.00	\$0.00					



2012 MARKS ROOS FISCAL STATUS REPORT

Issuance Cost

<u>Date</u>	Amount(s)	Issuing Entity, <u>County, Type of Debt, Purpose</u>	Rating(s) Enhancmt	Type of <u>Sale</u>	Role Participant	Maturity Date/ <u>Type</u>	<u>Interest</u>
07-10-1997	\$19,870,000	Association of Bay Area Governments Multiple CDIAC Number: 1996-1255 Revenue bond Redevelopment, Multiple Purposes CA RDA Pool Series A6	S:AAA M:Aaa Ins	Neg	(BC) Jones Hall (EN) FSA (TR) First Trust of WA (UW) Stone & Youngberg	12-15-25 Comb	TIC: NIC:5.303

YEARLY FISCAL STATUS REPORT INFORMATION

A. FUND BALANCES

B. ISSUANCE FEE

NR

YearOutstanding
11/12Reserve
\$885,000Minimum Bond
ReserveCapitalized
InterestBond Reserve
Fund
\$0885,000\$0\$0

C. TEETER PLAN D. INVESTMENT CONTRACT (Current Year Only) E. PROFESSIONAL SERVICE FEE (Current Year Only)

MaturityCommissionInterestService<u>Date</u><u>Amount</u><u>Earn</u><u>Type of Service</u><u>Amount</u>

NR

N

F. LOCAL OBLIGORS

Teeter Plan Participant

			Purchase or	Loan Amount		Current Year	Delir	quency	
Type	<u>Issuer</u>	Date of Loan	Loan Amount	Outstanding	CDIAC Nbr	Admin Fees	Rate	Reported	Tax Type
Purchase	Association of Bay Area Governments		\$7,845,000.00		1996-1256				
Purchase	Covina Public Finance Authority		\$1,995,000.00		1997-1111	\$0.00			
Purchase	Tulare Redevelopment Agency		\$3,255,000.00		1997-1116				
Purchase	Sonoma Community Development Agency		\$2,885,000.00		1997-1120				
Purchase	Brea Redevelopment Agency		\$14,965,000.00		1997-1187				
Purchase	Ojai Redevelopment Agency		\$4,615,000.00		1997-1292				
		Total	\$35,560,000.00	\$0.00					

MISCELLANEOUS

The following have previously Retired: 1997-1116 on 6-7-2010 FY 09/10 1997-1120 on 9-22-2010 FY 10/11 1997-1187 on 10-22-2008 FY 08/09 1997-1292 on 12-1-2007 FY 07/08

Leaving 2 Local Obligors and the Authority report outstanding.

2012 MARKS ROOS FISCAL STATUS REPORT

<u>Date</u>	Amount(s)	Issuing Entity, County, Type of Debt, Purpose	Rating(s) <u>Enhanemt</u>	Type of	f <u>Role Participant</u>	Maturity Date/ <u>Type</u>	<u>Interest</u>
07-10-1997	\$7,845,000	Association of Bay Area Governments Multiple CDIAC Number: 1996-1256 Revenue bond Redevelopment, Multiple Purposes CA RDA Pool Series B6	NR	Neg	(BC) Jones Hall (TR) First Trust of WA (UW) Stone & Youngberg	12-15-25 Comb	TIC: NIC:6.11

YEARLY FISCAL STATUS REPORT INFORMATION

A. FUND BALANCES

B. ISSUANCE FEE

Bond Reserve Principal Amt Minimum Bond Capitalized **Issuance Cost Year** Outstanding Reserve Interest **Fund** 11/12 \$295,000 \$129,358 \$0 \$129,358 C. TEETER PLAN D. INVESTMENT CONTRACT (Current Year Only) E. PROFESSIONAL SERVICE FEE (Current Year Only) Service Commission Interest Maturity **Teeter Plan Participant** Type of Service **Amount Date Amount Earn** N NR NR

2012 MARKS ROOS FISCAL STATUS REPORT

<u>Date</u>	Amount(s)	Issuing Entity, County, Type of Debt, Purpose	Rating(s) <u>Enhancmt</u>	Type of Sale	f <u>Role Participant</u>	Maturity Date/ <u>Type</u>	<u>Interest</u>
07-10-1997	\$1,995,000	Covina Public Finance Authority Los Angeles CDIAC Number: 1997-1111 Tax allocation bond Redevelopment, Multiple Purposes CA RDA Pool Series A6 Federally Taxable State Taxable	NR	Neg	(BC) Jones Hall (FA) Stone & Youngberg (TR) BNY Mellon Capital (UW) ABAG	12-01-22 Serial	TIC: NIC:5.854

LOCAL OBLIGOR INFORMATION

A. FUND BAL	ANCES					B. DELINOUENCY	C. TEETER PLAN
					Authority		
	D 1 A 4	M D. 1	C	D J D	Reserve		

	Principal Amt	Minimum Bond	Capitalized	Bond Reserve	Reserve		
<u>Year</u>	Outstanding	Reserve	<u>Interest</u>	Fund	Fund (%)	Rate(%)	Teeter Plan Participant
11/12	\$1,180,000	\$135,145	\$0	\$135,145		0	N

D. AUTHORITY

Issuing AuthorityCDIAC NbrPrincipal AmtAssociation of Bay Area Governments1996-1255\$19,870,000.00

2012 MARKS ROOS FISCAL STATUS REPORT

<u>Date</u>	Amount(s)	Issuing Entity, County, Type of Debt, Purpose	Rating(s) Enhancmt	Type of <u>Sale</u>	Role Participant	Maturity Date/ <u>Type</u>	<u>Interest</u>
04-22-1998	\$23,025,000	Association of Bay Area Governments Multiple CDIAC Number: 1998-0554 Revenue bond Multiple Capital Improvements, Public Works Coastside Co WD, Fort Bragg, Rialto, San Bernardino MWD, Stinson Beach Co WD & W San Bernardino Co WD Refunding	S:AAA Ins	Neg	(BC) Stradling Yocca (FA) Bartle Wells (EN) FSA (TR) Union Bank of CA (UW) Henderson Capital	10-01-21 Comb	TIC: NIC:5.11

YEARLY FISCAL STATUS REPORT INFORMATION

A. FUND BALANCES

B. ISSUANCE FEE

	Principal Amt	Minimum Bond	Capitalized	Bond Reserve	
Year	Outstanding	Reserve	<u>Interest</u>	<u>Fund</u>	Issuance Cost
11/12	\$4,750,000	\$0	\$0	\$0	\$0

C. TEETER PLAN D. INVESTMENT CONTRACT (Current Year Only) E. PROFESSIONAL SERVICE FEE (Current Year Only)

Maturity Commission Interest Service

Teeter Plan Participant Date Amount
N NR NR

Maturity Commission Interest Service Amount
NRN
NR

F. LOCAL OBLIGORS

			Purchase or Loan Amount			Current Year	Delinquency		
Type	<u>Issuer</u>	Date of Loan	Loan Amount	Outstanding	CDIAC Nbr	Admin Fees	Rate	Reported	Tax Type
Loan	Fort Bragg	04-22-1998	\$770,000.00	\$340,000.00			0		
Loan	Rialto	04-22-1998	\$7,220,000.00						
Loan	Coastside County Water District	04-22-1998	\$2,855,000.00						
Loan	Stinson Beach County Water District	04-22-1998	\$1,140,000.00	\$500,000.00			0		
Loan	West San Bernardino County Water District	04-22-1998	\$2,430,000.00						
Loan	San Bernardino Municipal Water		\$8,610,000.00						
		Total	\$23,025,000.00	\$840,000.00					

2012 MARKS ROOS FISCAL STATUS REPORT

MISCELLANEOUS

San Bernardino Municipal Water Department - Final payment was made on 9-15-2005.



2012 MARKS ROOS FISCAL STATUS REPORT

<u>Date</u>	Amount(s)	Issuing Entity, County, Type of Debt, Purpose	Rating(s) Enhancmt	Type of Sale	f <u>Role Participant</u>	Maturity Date/ <u>Type</u>	<u>Interest</u>
11-23-1998	\$4,640,000	Association of Bay Area Governments Multiple CDIAC Number: 1998-2129 Revenue bond Multiple Capital Improvements, Public Works Big Bear A Reg Wstw Agy, Stinson Beach Co WD & United Wtr CD	S:AAA Ins	Neg	(BC) Stradling Yocca (FA) Bartle Wells (EN) FSA (TR) Union Bank of CA (UW) Henderson Capital	10-01-28 Comb	TIC: NIC:4.9

YEARLY FISCAL STATUS REPORT INFORMATION

A. FUND BALANCES

B. ISSUANCE FEE

 Year
 Outstanding \$445,000
 Reserve \$0
 Interest \$0
 Fund \$0
 Issuance Cost \$0

 11/12
 \$445,000
 \$0
 \$42,050
 \$0

NR

C. TEETER PLAN D. INVESTMENT CONTRACT (Current Year Only) E. PROFESSIONAL SERVICE FEE (Current Year Only)

MaturityCommissionInterestService<u>Date</u><u>Amount</u><u>Earn</u><u>Type of Service</u><u>Amount</u>

NR

N

F. LOCAL OBLIGORS

Teeter Plan Participant

			Purchase or	Loan Amount		Current Year	Delin	quency	
Type	<u>Issuer</u>	Date of Loan	Loan Amount	Outstanding	CDIAC Nbr	Admin Fees	Rate	Reported	Tax Type
Loan	Stinson Beach County Water District	12-08-1998	\$600,000.00						
Loan	Big Bear Area Regional Wastewater Agency	12-08-1998	\$2,740,000.00						
Loan	United Water Conservation District	12-08-1998	\$1,300,000.00						
		Total	\$4,640,000.00	\$0.00					

2012 MARKS ROOS FISCAL STATUS REPORT

<u>Date</u>	Amount(s)	Issuing Entity, County, Type of Debt, Purpose	Rating(s) Enhancmt	Type of <u>Sale</u>	Role Participant	Maturity Date/ <u>Type</u>	<u>Interest</u>
07-20-2001	\$15,110,000	Association of Bay Area Governments Multiple CDIAC Number: 2001-1382 Public lease revenue bond Multiple Capital Improvements, Public Works Antioch, Cypress, Half Moon Bay & Marysville Refunding	S:AAA Ins	Neg	(BC) Quint & Thimmig (EN) Ambac (TR) Wells Fargo Bank NA (UW) Sutro & Co	07-01-31 Comb	TIC: 4.908 NIC:

YEARLY FISCAL STATUS REPORT INFORMATION

A. FUND BALANCES	B. ISSUANCE FEE
------------------	-----------------

	Principal Amt	Minimum Bond	Capitalized	Bond Reserve					
<u>Year</u>	Outstanding	Reserve	<u>Interest</u>	<u>Fund</u>	Issuance Cost				
11/12	\$9,325,000	\$0	\$0	\$0	\$0				
C. TEETER PLAN		D. INVESTMENT	CONTRACT (Current Y	ear Only)	E. PROFESSIONAL SERVICE FEE (Current Year Only)				
		Maturity	Commission	Interest		Service			
Teeter Plan P	<u>Participant</u>	<u>Date</u>	Amount	<u>Earn</u>	Type of Service	<u>Amount</u>			
N			NR	NR					

F. LOCAL OBLIGORS

			Purchase or	Loan Amount		Current Year	Delin	quency	
Type	<u>Issuer</u>	Date of Loan	Loan Amount	Outstanding	CDIAC Nbr	Admin Fees	Rate	Reported	Tax Type
Loan	Antioch	07-20-2001	\$6,300,000.00	\$5,240,000.00					
Loan	Cypress	07-20-2001	\$5,505,000.00	\$2,820,000.00			0		
Loan	Half Moon Bay	07-20-2001	\$580,000.00	\$115,000.00					Property Tax/General F
Loan	Marysville	07-20-2001	\$2,725,000.00	\$1,150,000.00					
		Total	\$15,110,000.00	\$9,325,000.00					

2012 MARKS ROOS FISCAL STATUS REPORT

<u>Date</u>	Amount(s)	Issuing Entity, County, Type of Debt, Purpose	Rating(s) <u>Enhancmt</u>	Type of <u>Sale</u>	Role Participant	Maturity Date/ <u>Type</u>	<u>Interest</u>
12-20-2001	\$14,355,000	Association of Bay Area Governments Multiple CDIAC Number: 2001-2111 Public lease revenue bond Multiple Capital Improvements, Public Works Grass Valley, Hayward, Solana Beach & S Lake Tahoe Refunding	S:AAA Ins	Neg	(BC) Quint & Thimmig (EN) Ambac (TR) Wells Fargo Bank NA (UW) Sutro & Co	12-01-25 Comb	TIC: NIC:4.629

YEARLY FISCAL STATUS REPORT INFORMATION

A. FUND BALANCES	B. ISSUANCE FEE
------------------	-----------------

	Principal Amt	Minimum Bond	Capitalized	Bond Reserve	
<u>Year</u>	Outstanding	Reserve	<u>Interest</u>	<u>Fund</u>	Issuance Cost
11/12	\$1,920,000	\$0	\$0	\$0	\$ 0
C. TEETER PLAN		D. INVESTMENT	D. INVESTMENT CONTRACT (Current Yea		E. PROFESSIONAL SERVICE FEE (Current Year Only)
		Maturity	Commission	Interest	Service
_		•			

Maturity Commission Interest

Teeter Plan Participant
N

Teeter Plan Participant
N

Teeter Plan Participant
N

Tommission
Interest

Earn
So

So

So

Type of Service

Amount
So

So

F. LOCAL OBLIGORS

			Purchase or	Loan Amount		Current Year	Delinquency		
Type	<u>Issuer</u>	Date of Loan	Loan Amount	Outstanding	CDIAC Nbr	Admin Fees	Rate	Reported	Tax Type
Loan	Hayward	12-20-2001	\$7,475,000.00	\$885,000.00					
Loan	Grass Valley	12-20-2001	\$2,005,000.00	\$1,035,000.00					Tax Increment
Loan	Solana Beach	12-01-2001	\$3,465,000.00	\$0.00			0		
Loan	South Lake Tahoe	12-20-2001	\$1,410,000.00						
		Total	\$14,355,000.00	\$1,920,000.00					

MISCELLANEOUS

South Lake Tahoe \$1,410,000 **Was Repaid on 12-1-2010** FY 10/11

Solana Beach - Private financing placement on 11-22-2011 with Municipal Finance Corporation paid off Solana Beach share of ABAG Loan. FY 11/12.

2012 MARKS ROOS FISCAL STATUS REPORT

<u>Date</u>	Amount(s)	Issuing Entity, <u>County, Type of Debt, Purpose</u>	Rating(s) Enhancmt	Type of <u>Sale</u>	Role Participant	Maturity Date/ <u>Type</u>	<u>Interest</u>
12-01-2004	\$25,205,000	Association of Bay Area Governments Multiple CDIAC Number: 2004-1811 Tax allocation bond Redevelopment, Multiple Purposes Claremont, Lakeport & W Sacramento RDAs Series A	S:AAA Ins	Neg	(BC) Jones Hall (EN) XL Capital Assurance (TR) Union Bank of CA (UW) Henderson Capital	09-01-35 Comb	TIC: NIC:5.117

YEARLY FISCAL STATUS REPORT INFORMATION

A. FUND BALANCES

B. ISSUANCE FEE

NR

C. TEETER PLAN D. INVESTMENT CONTRACT (Current Year Only) E. PROFESSIONAL SERVICE FEE (Current Year Only)

MaturityCommissionInterestService<u>Date</u><u>Amount</u><u>Earn</u><u>Type of Service</u><u>Amount</u>

NR

Ν

F. LOCAL OBLIGORS

Teeter Plan Participant

			Purchase or	Loan Amount		Current Year	Delinquency		
Type	<u>Issuer</u>	Date of Loan	Loan Amount	Outstanding	CDIAC Nbr	Admin Fees	Rate	Reported	Tax Type
Purchase	Lakeport Redevelopment Agency		\$1,070,000.00		2004-2013				
Purchase	West Sacramento Redevelopment Agency		\$18,135,000.00		2004-2015				
Purchase	Claremont Redevelopment Agency		\$6,000,000.00		2004-2017				
		Total	\$25,205,000.00	\$0.00					

2012 MARKS ROOS FISCAL STATUS REPORT

0

<u>Date</u>	Amount(s)	Issuing Entity, County, Type of Debt, Purpose	Rating(s) Enhancmt	Type of <u>Sale</u>	Role Participant	Maturity Date/ <u>Type</u>	Interest
12-01-2004	\$1,070,000	Lakeport Redevelopment Agency Lake CDIAC Number: 2004-2013 Tax allocation bond	NR	Neg	(BC) Jones Hall (EN) XL Capital Assurance (PU) ABAG (TR) Union Bank of CA	09-01-35 Serial	TIC: NIC:5.308
LOCAL OBLI	GOR INFORMAT	Redevelopment, Multiple Purposes Series A	Ins				

A. FUND BALANCES						B. DELINQUENCY	C. TEETER PLAN		
					Authority	_			
	Principal Amt	Minimum Bond	Capitalized	Bond Reserve	Reserve				
<u>Year</u>	Outstanding	Reserve	Interest	Fund	Fund (%)	<u>Rate(%)</u>	Teeter Plan Participant		
11/12	\$1,050,000	\$0	\$0	\$0		0	Y		

D. AUTHORITY

Issuing Authority CDIAC Nbr Principal Amt Association of Bay Area Governments 2004-1811 \$25,205,000.00

2012 MARKS ROOS FISCAL STATUS REPORT

<u>Date</u>	Amount(s)	Issuing Entity, County, Type of Debt, Purpose	Rating(s) Enhancmt	Type of <u>Sale</u>	f <u>Role Participant</u>	Maturity Date/ <u>Type</u>	<u>Interest</u>
12-01-2004	\$18,135,000	West Sacramento Redevelopment Agency Yolo CDIAC Number: 2004-2015 Tax allocation bond Redevelopment, Multiple Purposes Series A	NR Ins	Neg	(BC) Jones Hall (EN) XL Capital Assurance (TR) Union Bank of CA (UW) ABAG	09-01-35 Serial	TIC: NIC:5.182

LOCAL OBLIGOR INFORMATION

A. FUND BALANCES	Authority	B. DELINQUENCY	C. TEETER PLAN
------------------	-----------	----------------	----------------

	Principal Amt	Minimum Bond	Capitalized	Bond Reserve	Reserve		
Year	Outstanding	Reserve	Interest	Fund	Fund (%)	Rate(%)	Teeter Plan Participant
11/12	\$17,985,000	\$1,644,338	\$0	\$1,644,338		0	Y

D. AUTHORITY

Issuing AuthorityCDIAC NbrPrincipal AmtAssociation of Bay Area Governments2004-1811\$25,205,000.00

2012 MARKS ROOS FISCAL STATUS REPORT

<u>Date</u>	Amount(s)	Issuing Entity, <u>County, Type of Debt, Purpose</u>	Rating(s) Enhancmt	Type of <u>Sale</u>	f <u>Role Participant</u>	Maturity Date/ <u>Type</u>	<u>Interest</u>
12-01-2004	\$6,000,000	Claremont Redevelopment Agency Los Angeles CDIAC Number: 2004-2017 Tax allocation bond Redevelopment, Multiple Purposes	NR	Neg	(BC) Jones Hall (EN) XL Capital Assurance (TR) Union Bank of CA (UW) ABAG	09-01-25 Serial	TIC: NIC:4.654

LOCAL OBLIGOR INFORMATION

A. FUND BALANCES		B. DELINQUENCY	C. TEETER PLAN
	Authority		

	Principal Amt	Minimum Bond	Capitalized	Bond Reserve	Reserve		
<u>Year</u>	Outstanding	Reserve	Interest	Fund	Fund (%)	Rate(%)	Teeter Plan Participant
11/12	\$4,480,000	\$448,444	\$0	\$448,444		0	N

D. AUTHORITY

Issuing AuthorityCDIAC NbrPrincipal AmtAssociation of Bay Area Governments2004-1811\$25,205,000.00

2012 MARKS ROOS FISCAL STATUS REPORT

Current Year

Delinquency

<u>Date</u>	Amount(s)	Issuing Entity, County, Type of Debt, Purpose	Rating(s) Enhancmt	Type of Sale	Role Participant	Maturity Date/ Type	<u>Interest</u>
12-01-2004	\$8,875,000	Association of Bay Area Governments Multiple CDIAC Number: 2004-2018 Tax allocation bond Redevelopment, Multiple Purposes Lakeport & W Sacramento RDAs Series B Federally Taxable	S:AAA Ins	Neg	(BC) Jones Hall (EN) XL Capital Assurance (TR) Union Bank of CA (UW) Henderson Capital	09-01-26 Comb	TIC: NIC:5.117

YEARLY FISCAL STATUS REPORT INFORMATION

A. FUND BALANCES

B. ISSUANCE FEE

YearOutstanding
1/12Reserve
\$5,705,000Interest
\$0Fund
\$0Issuance Cost
\$0

C. TEETER PLAN D. INVESTMENT CONTRACT (Current Year Only) E. PROFESSIONAL SERVICE FEE (Current Year Only)

Maturity Commission Interest Service

Date Amount Farn Type of Service Amount
NR NR

F. LOCAL OBLIGORS

Ν

Teeter Plan Participant

			I di chase oi	Loan Amount			Delli	quency	
Type	<u>Issuer</u>	Date of Loan	Loan Amount	Outstanding	CDIAC Nbr	Admin Fees	Rate	Reported	Tax Type
Purcha	se Lakeport Redevelopment Agency		\$1,170,000.00		2004-2014				
Purcha	se West Sacramento Redevelopment Agency		\$7,705,000.00		2004-2016				
		Total	\$8,875,000.00	\$0.00					

Purchase or

I oan Amount

2012 MARKS ROOS FISCAL STATUS REPORT

<u>Date</u>	Amount(s)	Issuing Entity, County, Type of Debt, Purpose	Rating(s) <u>Enhancmt</u>	Type of	f <u>Role Participant</u>	Maturity Date/ <u>Type</u>	<u>Interest</u>
12-01-2004	\$1,170,000	Lakeport Redevelopment Agency Lake CDIAC Number: 2004-2014 Tax allocation bond	NR	Neg	(BC) Jones Hall (EN) XL Capital Assurance (PU) ABAG (TR) Union Bank of CA	09-01-26 Serial	TIC: NIC:5.741
		Redevelopment, Multiple Purposes Series B Federally Taxable	Ins				
TOCAL ORI	ICOD INFORM	ATTION					

LOCAL OBLIGOR INFORMATION

A. FUND BALANCES		•.	B. DELINQUENCY	C. TEETER PLAN
------------------	--	----	----------------	----------------

Authority

Reserve **Principal Amt** Capitalized **Bond Reserve Minimum Bond** Outstanding Interest Year Reserve **Fund** Fund (%) Rate(%) **Teeter Plan Participant** 11/12 \$920,000 \$0 \$0 \$0

D. AUTHORITY

<u>Issuing Authority</u>	<u>CDIAC Nbr</u>	Principal Amt
Association of Bay Area Governments	2004-2018	\$8,875,000.00

2012 MARKS ROOS FISCAL STATUS REPORT

<u>Date</u>	Amount(s)	Issuing Entity, <u>County, Type of Debt, Purpose</u>	Rating(s) Enhancmt	Type of Sale	Role Participant	Maturity Date/ <u>Type</u>	<u>Interest</u>
12-01-2004	\$7,705,000	West Sacramento Redevelopment Agency Yolo CDIAC Number: 2004-2016 Tax allocation bond Redevelopment, Multiple Purposes Series B Federally Taxable	NR	Neg	(BC) Jones Hall (EN) XL Capital Assurance (TR) Union Bank of CA (UW) ABAG	09-01-19 Serial	TIC: NIC:5.741

LOCAL OBLIGOR INFORMATION

A. FUND BALANCES					Authority	B. DELINQUENCY	C. TEETER PLAN
<u>Year</u> 11/12	Principal Amt Outstanding \$4,785,000	Minimum Bond Reserve \$1,644,338	Capitalized <u>Interest</u> \$0	Bond Reserve <u>Fund</u> \$1,644,338	Reserve Fund (%)	<u>Rate(%)</u> 0	<u>Teeter Plan Participant</u> Y
D. AUTHO	ORITY						
Issuing Aut	<u>thority</u>			CDIAC Nbr	Principa	<u>ıl Amt</u>	
Association o	of Bay Area Governments			2004-2018	\$8,875,0	00.00	



2012 MARKS ROOS FISCAL STATUS REPORT

Issuance Cost

<u>Date</u>	Amount(s)	Issuing Entity, County, Type of Debt, Purpose	Rating(s) <u>Enhancmt</u>	Type of <u>Sale</u>	f <u>Role Participant</u>	Maturity Date/ <u>Type</u>	<u>Interest</u>
03-29-2006	\$9,605,000	Association of Bay Area Governments Multiple CDIAC Number: 2006-0284 Revenue bond Redevelopment, Multiple Purposes Vacaville RDA & Glendora CRDA	S:AAA Ins	Neg	(BC) Quint & Thimmig (FA) Harrell & Co Advisors (EN) Ambac (TR) US Bank NA (UW) Henderson Capital	09-01-26 Comb	TIC: 4.661 NIC:

YEARLY FISCAL STATUS REPORT INFORMATION

A. FUND BALANCES

B. ISSUANCE FEE

Principal Amt Minimum Bond Capitalized Bond Reserve
Year Outstanding Reserve Interest Fund

 11/12
 \$8,230,000
 \$0
 \$0

 \$0
 \$0

NR

C. TEETER PLAN

D. INVESTMENT CONTRACT (Current Year Only)

E. PROFESSIONAL SERVICE FEE (Current Year Only)

MaturityCommissionInterestServiceTeeter Plan ParticipantDateAmountEarnType of ServiceAmount

N

F. LOCAL OBLIGORS

			Purchase or	Loan Amount		Current Year	Delin	quency	
Type	<u>Issuer</u>	Date of Loan	Loan Amount	Outstanding	CDIAC Nbr	Admin Fees	Rate	Reported	Tax Type
Purchase	Vacaville Redevelopment Agency		\$2,660,000.00		2006-0285				
Purchase	Glendora Community Redevelopment		\$6,945,000.00		2006-0286				
		Total	\$9,605,000.00	\$0.00					

NR

2012 MARKS ROOS FISCAL STATUS REPORT

<u>Date</u>	Amount(s)	Issuing Entity, County, Type of Debt, Purpose	Rating(s) Enhancmt	Type of <u>Sale</u>	Role Participant	Maturity Date/ <u>Type</u>	<u>Interest</u>
03-29-2006	\$2,660,000	Vacaville Redevelopment Agency Solano CDIAC Number: 2006-0285 Tax allocation bond Redevelopment, Multiple Purposes I-505/80	S:AAA Ins	Neg	(BC) Quint & Thimmig (FA) Harrell & Co Advisors (EN) Ambac (TR) US Bank NA (UW) ABAG	09-01-25 Comb	TIC: 4.661 NIC:

LOCAL OBLIGOR INFORMATION

A. FUND BALANCES		B. DELINQUENCY	C. TEETER PLAN
	Authority	-	

	Principal Amt	Minimum Bond	Capitalized	Bond Reserve	Reserve		
<u>Year</u>	Outstanding	Reserve	Interest	<u>Fund</u>	Fund (%)	Rate(%)	Teeter Plan Participant
11/12	\$2,170,000	\$201,938	\$0	\$201,938		0	Y

D. AUTHORITY

Issuing AuthorityCDIAC NbrPrincipal AmtAssociation of Bay Area Governments2006-0284\$9,605,000.00



2012 MARKS ROOS FISCAL STATUS REPORT

<u>Date</u>	Amount(s)	Issuing Entity, County, Type of Debt, Purpose	Rating(s) Enhancmt	Type of <u>Sale</u>	Role Participant	Maturity Date/ <u>Type</u>	<u>Interest</u>
03-29-2006	\$6,945,000	Glendora Community Redevelopment Agency Los Angeles CDIAC Number: 2006-0286 Tax allocation bond Redevelopment, Multiple Purposes Area No One	S:AAA Ins	Neg	(BC) Quint & Thimmig (FA) Harrell & Co Advisors (EN) Ambac (TR) US Bank NA (UW) ABAG	09-01-25 Comb	TIC: 4.661 NIC:

LOCAL OBLIGOR INFORMATION

A. FUND BALA	NCES					B. DELINOUENCY	C. TEETER PLAN
					Authority		
1	Principal Amt	Minimum Rond	Capitalized	Rond Recerve	Reserve		

	Principal Amt	Minimum Bona	Capitalized	Bona Reserve	Reserve		
<u>Year</u>	Outstanding	Reserve	<u>Interest</u>	Fund	Fund (%)	Rate(%)	Teeter Plan Participant
11/12	\$6,060,000	\$0	\$0	\$0		0	N

D. AUTHORITY

Issuing AuthorityCDIAC NbrPrincipal AmtAssociation of Bay Area Governments2006-0284\$9,605,000.00



2012 MARKS ROOS FISCAL STATUS REPORT

Issuance Cost

<u>Date</u>	Amount(s)	Issuing Entity, County, Type of Debt, Purpose	Rating(s) Enhancmt	Type of <u>Sale</u>	f <u>Role Participant</u>	Maturity Date/ <u>Type</u>	<u>Interest</u>
11-27-2007	\$38,835,000	Association of Bay Area Governments Multiple CDIAC Number: 2007-1539 Revenue bond Redevelopment, Multiple Purposes Ojai, W Sacramento, San Carlos RDAs Series A	S:AAA Ins	Neg	(BC) Jones Hall (EN) Ambac (TR) US Bank NA (UW) Henderson Capital	09-01-36 Comb	TIC: NIC:4.89

YEARLY FISCAL STATUS REPORT INFORMATION

A. FUND BALANCES

B. ISSUANCE FEE

NR

 Year
 Outstanding
 Reserve
 Interest
 Fund

 11/12
 \$35,870,000
 \$0
 \$0
 \$0

C. TEETER PLAN D. INVESTMENT CONTRACT (Current Year Only) E. PROFESSIONAL SERVICE FEE (Current Year Only)

MaturityCommissionInterestService<u>Date</u><u>Amount</u><u>Earn</u><u>Type of Service</u><u>Amount</u>

NR

F. LOCAL OBLIGORS

N

Teeter Plan Participant

			Purchase or	Loan Amount	oan Amount Current Year		Delinquency		
Type	<u>Issuer</u>	Date of Loan	Loan Amount	Outstanding	CDIAC Nbr	Admin Fees	Rate	Reported	Tax Type
Purchase	West Sacramento Redevelopment Agency		\$22,830,000.00		2007-1541				
Purchase	West Sacramento Redevelopment Agency		\$13,455,000.00		2007-1542				
Purchase	Ojai Redevelopment Agency		\$3,130,000.00		2007-1543				
Purchase	San Carlos Redevelopment Agency		\$12,875,000.00		2007-1545				
Purchase	San Carlos Redevelopment Agency		\$3,135,000.00		2007-1547				
		Total	\$55,425,000.00	\$0.00					

MISCELLANEOUS

Issues 2007-1539 & 2007-1540 are also linked to Issue 2007-1542 & 2007-1547.

2012 MARKS ROOS FISCAL STATUS REPORT

<u>Date</u>	Amount(s)	Issuing Entity, County, Type of Debt, Purpose	Rating(s) Enhancmt	Type of <u>Sale</u>	Role Participant	Maturity Date/ <u>Type</u>	<u>Interest</u>
11-27-2007	\$22,830,000	West Sacramento Redevelopment Agency Yolo CDIAC Number: 2007-1541 Tax allocation bond Redevelopment, Multiple Purposes Series A	NR	Neg	(BC) Jones Hall (TR) Union Bank of CA (UW) ABAG	09-01-36 Serial	TIC: 5.018 NIC:

LOCAL OBLIGOR INFORMATION

A. FUND B	ALANCES					B. DELINQUENCY	C. TEETER PLAN
					Authority	_	
	Principal Amt	Minimum Bond	Capitalized	Bond Reserve	Reserve		
<u>Year</u>	Outstanding	Reserve	Interest	Fund	Fund (%)	Rate(%)	Teeter Plan Participant
11/12	\$22,830,000	\$2,725,250	\$0	\$2,725,250		0	Y

D. AUTHORITY

Issuing AuthorityCDIAC NbrPrincipal AmtAssociation of Bay Area Governments2007-1539\$38,835,000.00

Issuing Authority

Association of Bay Area Governments

2012 MARKS ROOS FISCAL STATUS REPORT

<u>Date</u>	Amount(s)	Issuing Entity, County, Type of Debt, P	urpose_			ting(s) hancmt	Type of <u>Sale</u>		articipant	Maturity Date/ <u>Type</u>	<u>Interest</u>
11-27-2007	\$13,455,000	West Sacramento Redeve Yolo CDIAC Number: 2007-1 Tax allocation bond Redevelopment, Multiple Series B Federally Taxable	542		NR		Neg	(BC) (TR) (UW)	Jones Hall Union Bank of CA ABAG	09-01-18 Serial	TIC: 5.847 NIC:
LOCAL OBLI	IGOR INFORMATI	ON									
A. FUND BA					Authority	B. DE	LINQUEN	ICY	C. TEETER PLAN		
<u>Year</u> 11/12	Principal Amt Outstanding \$9,405,000	Minimum Bond <u>Reserve</u> \$2,725,250	Capitalized <u>Interest</u> \$0	Bond Reserve <u>Fund</u> \$2,725,250	Reserve Fund (%)	Rate(%	<u>%)</u>		<u>Teeter Plan Participant</u> Y		
D. AUTHOR	RITY										
Issuing Auth	<u>ority</u>			CDIAC Nbr	Princip	al Amt					
Association of	Bay Area Governmen	nts		2007-1540	\$16,590	0.000,00					
LOCAL OBLI	GOR INFORMATI	ON									
A. FUND BA	LANCES				Authority	B. DE	LINQUEN	ICY	C. TEETER PLAN		
<u>Year</u> 11/12	Principal Amt Outstanding \$9,405,000	Minimum Bond Reserve \$2,725,250	Capitalized <u>Interest</u> \$0	Bond Reserve <u>Fund</u> \$2,725,250	Reserve Fund (%)	Rate(%	<u>%)</u>		<u>Teeter Plan Participant</u> Y		
D. AUTHOR	RITY										

CDIAC Nbr

2007-1539

Principal Amt

\$38,835,000.00

2012 MARKS ROOS FISCAL STATUS REPORT

MISCELLANEOUS

Issues 2007-1539 & 2007-1540 are also linked to Issue 2007-1542 & 2007-1547.

2012 MARKS ROOS FISCAL STATUS REPORT

<u>Date</u>	Amount(s)	Issuing Entity, County, Type of Debt, Purpose	Rating(s) Enhancmt	Type of <u>Sale</u>	Role Participant	Maturity Date/ <u>Type</u>	<u>Interest</u>
11-27-2007	\$3,130,000	Ojai Redevelopment Agency Ventura CDIAC Number: 2007-1543 Tax allocation bond Redevelopment, Multiple Purposes Downtown Series A Refunding	NR	Neg	(BC) Jones Hall (TR) US Bank NA (UW) ABAG	09-01-12 Serial	TIC: 3.939 NIC:

LOCAL OBLIGOR INFORMATION

A. FUND BALA	ANCES					B. DELINOUENCY	C. TEETER PLAN	
					Authority			
	Principal Amt	Minimum Rond	Canitalized	Rond Reserve	Reserve			

	r i ilicipai Ailit	Millilliulli Dolla	Capitalizeu	Dona Reserve	210001 10		
Year	Outstanding	Reserve	<u>Interest</u>	Fund	Fund (%)	Rate(%)	Teeter Plan Participant
11/12	\$670,000	\$0	\$0	\$0		0	N

D. AUTHORITY

Issuing Authority	CDIAC Nbr	Principal Amt
Association of Bay Area Governments	2007-1539	\$38,835,000.00

2012 MARKS ROOS FISCAL STATUS REPORT

<u>Date</u>	Amount(s)	Issuing Entity, County, Type of Debt, Purpose	Rating(s) Enhancmt	Type of <u>Sale</u>	Role Participant	Maturity Date/ <u>Type</u>	Interest
11-27-2007	\$12,875,000	San Carlos Redevelopment Agency San Mateo CDIAC Number: 2007-1545 Tax allocation bond Redevelopment, Multiple Purposes Series A Refunding	NR	Neg	(BC) Jones Hall (TR) US Bank NA (UW) ABAG	09-01-33 Serial	TIC: 5.003 NIC:

LOCAL OBLIGOR INFORMATION

A. FUND BALANCES		B. DELINQUENCY	C. TEETER PLAN
	Authority		

	Principal Amt	Minimum Bond	Capitalized	Bond Reserve	Reserve		
<u>Year</u>	Outstanding	Reserve	Interest	Fund	Fund (%)	Rate(%)	Teeter Plan Participant
11/12	\$12,360,000	\$0	\$0	\$0		0	N

D. AUTHORITY

Issuing AuthorityCDIAC NbrPrincipal AmtAssociation of Bay Area Governments2007-1539\$38,835,000.00

2012 MARKS ROOS FISCAL STATUS REPORT

<u>Date</u>	Amount(s)	Issuing Entity, County, Type of Debt, P	<u>turpose</u>		Ratii <u>Enha</u>	-	ype of ale <u>Ro</u>	ole Participant	Maturity Date/ <u>Type</u>	<u>Interest</u>
11-27-2007	\$3,135,000	San Carlos Redevelopme San Mateo CDIAC Number: 2007-1 Tax allocation bond Redevelopment, Multiple Series B Federally Taxable	547		NR	N	Γ)	BC) Jones Hall FR) US Bank NA UW) ABAG	09-01-18 Serial	TIC: 4.909 NIC:
LOCAL OBLI	GOR INFORMAT	ION								
A. FUND BA	LANCES Principal Amt	Minimum Bond	Capitalized	Bond Reserve	Authority Reserve	B. DELIN	QUENCY	C. TEETER PLAN		

Minimum Bond	Capitalized	Bond Reserve
Reserve	Interest	Fund
\$0	\$0	\$0

Fund (%) Rate(%)

Teeter Plan Participant N

D. AUTHORITY

Year

11/12

<u>Issuing Authority</u>	CDIAC Nbr	Principal Amt
Association of Bay Area Governments	2007-1540	\$16,590,000.00

LOCAL OBLIGOR INFORMATION

Outstanding

\$2,190,000

A. FUND BAL	ANCES				Authority	B. DELINQUENCY	C. TEETER PLAN
	Principal Amt	Minimum Bond	Capitalized	Bond Reserve	Reserve		
<u>Year</u>	<u>Outstanding</u>	Reserve	Interest	<u>Fund</u>	<u>Fund (%)</u>	Rate(%)	Teeter Plan Participant
11/12	\$2,190,000	\$0	\$0	\$0		0	N

D. AUTHORITY

<u>Issuing Authority</u>	CDIAC Nbr	Principal Amt
Association of Bay Area Governments	2007-1539	\$38,835,000.00

2012 MARKS ROOS FISCAL STATUS REPORT

MISCELLANEOUS

Issues 2007-1539 & 2007-1540 are also linked to Issue 2007-1542 & 2007-1547.



2012 MARKS ROOS FISCAL STATUS REPORT

<u>Date</u>	Amount(s)	Issuing Entity, County, Type of Debt, Purpose	Rating(s) <u>Enhancmt</u>	Type of <u>Sale</u>	Role Participant	Maturity Date/ <u>Type</u>	<u>Interest</u>
11-27-2007	\$16,590,000	Association of Bay Area Governments Multiple CDIAC Number: 2007-1540 Revenue bond Redevelopment, Multiple Purposes San Carlos & W Sacramento RDAs Series B Federally Taxable	S:AAA Ins	Neg	(BC) Jones Hall (EN) Ambac (TR) US Bank NA (UW) Henderson Capital	09-01-18 Comb	TIC: NIC: 5.757

YEARLY FISCAL STATUS REPORT INFORMATION

A. FUND BALANCES

B. ISSUANCE FEE

YearOutstanding
11/12Reserve
\$11,595,000Interest
\$0Fund
\$0Issuance Cost
\$0

C. TEETER PLAN D. INVESTMENT CONTRACT (Current Year Only) E. PROFESSIONAL SERVICE FEE (Current Year Only)

Maturity Commission Interest Service

Date Amount NR NR

Service Amount Type of Service Amount

F. LOCAL OBLIGORS

Teeter Plan Participant

Ν

			Purchase or	Loan Amount		Current Year	Delin	quency	
Type	<u>Issuer</u>	Date of Loan	Loan Amount	Outstanding	CDIAC Nbr	Admin Fees	Rate	Reported	Tax Type
Purchase	West Sacramento Redevelopment Agency		\$13,455,000.00		2007-1542				
Purchase	San Carlos Redevelopment Agency		\$3,135,000.00		2007-1547				
		Total	\$16,590,000.00	\$0.00					

MISCELLANEOUS

Issues 2007-1539 & 2007-1540 are also linked to Issue 2007-1542 & 2007-1547.

2012 MARKS ROOS FISCAL STATUS REPORT

<u>Date</u>	Amount(s)	Issuing Entity, County, Type of Debt, Po	<u>urpose</u>			ting(s) hancmt	Type of Sale	Role Pa	articipant	Maturity Date/ <u>Type</u>	<u>Interest</u>
11-27-2007	\$13,455,000	West Sacramento Redevel Yolo CDIAC Number: 2007-1: Tax allocation bond Redevelopment, Multiple Series B Federally Taxable	542		NR		Neg	(BC) (TR) (UW)	Jones Hall Union Bank of CA ABAG	09-01-18 Serial	TIC: 5.847 NIC:
LOCAL OBLI	GOR INFORMATI	ON									
A. FUND BA	LANCES				Authority	B. DEI	LINQUEN	CY	C. TEETER PLAN		
<u>Year</u> 11/12	Principal Amt Outstanding \$9,405,000	Minimum Bond Reserve \$2,725,250	Capitalized <u>Interest</u> \$0	Bond Reserve <u>Fund</u> \$2,725,250	Reserve Fund (%)	<u>Rate(%</u>	<u>′6)</u>		<u>Teeter Plan Participant</u> Y		

D. AUTHORITY

Issuing AuthorityCDIAC NbrPrincipal AmtAssociation of Bay Area Governments2007-1540\$16,590,000.00

LOCAL OBLIGOR INFORMATION

Association of Bay Area Governments

A. FUND BALANCES						B. DELINQUENCY	C. TEETER PLAN
<u>Year</u> 11/12	Principal Amt Outstanding \$9,405,000	Minimum Bond Reserve \$2,725,250	Capitalized <u>Interest</u> \$0	Bond Reserve Fund \$2,725,250	Authority Reserve <u>Fund (%)</u>	<u>Rate(%)</u> 0	<u>Teeter Plan Participant</u> Y
D. AUTHOR	ITY						
Issuing Autho	ority			CDIAC Nbr	Princing	al Amt	

2007-1539

\$38,835,000.00

2012 MARKS ROOS FISCAL STATUS REPORT

MISCELLANEOUS

Issues 2007-1539 & 2007-1540 are also linked to Issue 2007-1542 & 2007-1547.

2012 MARKS ROOS FISCAL STATUS REPORT

Teeter Plan Participant

N

	Maturity Date/	
		erest
	09-01-18 TIC: 4 Serial NIC:	.909
LOCAL OBLIGOR INFORMATION		
A. FUND BALANCES Principal Amt Minimum Bond Capitalized Bond Reserve B. DELINQUENCY C. TEETER PLAN Authority Reserve		

Fund (%)

Rate(%)

D. AUTHORITY

Year

11/12

Issuing AuthorityCDIAC NbrPrincipal AmtAssociation of Bay Area Governments2007-1540\$16,590,000.00

<u>Interest</u>

\$0

Reserve

\$0

LOCAL OBLIGOR INFORMATION

Outstanding

\$2,190,000

LUCAL OBL	AGOR INFORMATIO	19						
A. FUND BALANCES					Authority	B. DELINQUENCY	C. TEETER PLAN	
<u>Year</u> 11/12	Principal Amt Outstanding \$2,190,000	Minimum Bond <u>Reserve</u> \$0	Capitalized <u>Interest</u> \$0	Bond Reserve Fund \$0	Reserve Fund (%)	<u>Rate(%)</u> 0	<u>Teeter Plan Participant</u> N	
D. AUTHO	RITY							
Issuing Authority			CDIAC Nbr	Principa	Principal Amt			
Association of	Bay Area Governments			2007-1539	\$38,835	\$38,835,000.00		

Fund

\$0

2012 MARKS ROOS FISCAL STATUS REPORT

MISCELLANEOUS

Issues 2007-1539 & 2007-1540 are also linked to Issue 2007-1542 & 2007-1547.

2012 MARKS ROOS FISCAL STATUS REPORT

Issuance Cost

E. PROFESSIONAL SERVICE FEE (Current Year Only)

<u>Date</u>	Amount(s)	Issuing Entity, County, Type of Debt, Purpose	Rating(s) Enhancmt	Type of	f <u>Role Participant</u>	Maturity Date/ <u>Type</u>	<u>Interest</u>
05-21-2003	\$3,250,000	California Community College Financing Authority Multiple CDIAC Number: 2003-0708 Conduit revenue bond College, University Housing Feather River CCD Series A	S:BBB-	Neg	(BC) Stradling Yocca (TR) US Bank NA (UW) George K Baum	07-01-22 Comb	TIC: NIC:5.496

YEARLY FISCAL STATUS REPORT INFORMATION

B. ISSUANCE FEE A. FUND BALANCES

Bond Reserve Principal Amt Minimum Bond Capitalized **Year** Outstanding Reserve Interest **Fund** 11/12 \$2,520,000 \$319,828 \$0 \$319,828

C. TEETER PLAN D. INVESTMENT CONTRACT (Current Year Only)

Service Commission Maturity Interest

Teeter Plan Participant Type of Service **Amount Date Amount Earn** N NR NR

F. LOCAL OBLIGORS

			Purchase or	Loan Amount		Current Year	Delir	quency	
Type	<u>Issuer</u>	Date of Loan	Loan Amount	Outstanding	CDIAC Nbr	Admin Fees	Rate	Reported	Tax Type
Loan	Feather River Community College District	05-29-2003	\$3,250,000.00	\$2,520,000.00		\$0.00	0		
		Total	\$3,250,000.00	\$2,520,000.00					

2012 MARKS ROOS FISCAL STATUS REPORT

<u>Date</u>	Amount(s)	Issuing Entity, <u>County, Type of Debt, Purpose</u>	Rating(s) Enhancmt	Type of <u>Sale</u>	Role Participant	Maturity Date/ <u>Type</u>	<u>Interest</u>
11-05-2009	\$52,540,000	California Community College Financing Authority Multiple CDIAC Number: 2009-1378 Revenue bond College, University Facility West Valley-Mission CCD Series A-1 Build America Bonds Federally Taxable	S:AA- M:A1	Neg	(BC) Stradling Yocca (FA) Dale Scott & Co Inc (TR) US Bank NA (UW) Piper Jaffray & Co	08-01-28 Comb	TIC: 7.959 NIC:

YEARLY FISCAL STATUS REPORT INFORMATION

A. FUND BALANCES

B. ISSUANCE FEE

	Principal Amt	Minimum Bond	Capitalized	Bond Reserve	
<u>Year</u>	Outstanding	Reserve	<u>Interest</u>	<u>Fund</u>	Issuance Cost
11/12	\$52,540,000	\$5,254,000	\$0	\$5.254.000	\$0

C. TEETER PLAN D. INVESTMENT CONTRACT (Current Year Only) E. PROFESSIONAL SERVICE FEE (Current Year Only)

Maturity Commission Interest Service

Date Amount Farn Type of Service Amount
NR NR

F. LOCAL OBLIGORS

Teeter Plan Participant

			Purchase or	Loan Amount		Current Year	Delin	quency	
Type	<u>Issuer</u>	Date of Loan	Loan Amount	Outstanding	CDIAC Nbr	Admin Fees	Rate	Reported	Tax Type
Purchase	California Community College Financing		\$3,580,000.00		2008-1090				
Purchase	West Valley-Mission Community College		\$1,120,000.00		2009-1379	\$0.00			
		Total	\$4,700,000.00	\$0.00					

2012 MARKS ROOS FISCAL STATUS REPORT

<u>Date</u>	Amount(s)	Issuing Entity, County, Type of Debt, Purpose	Rating(s) <u>Enhancmt</u>	Type of	f <u>Role Participant</u>	Maturity Date/ <u>Type</u>	<u>Interest</u>
11-05-2009	\$3,580,000	California Community College Financing Authority Multiple CDIAC Number: 2008-1090 Revenue bond College, University Facility West Valley-Mission CCD Series A	S:AA- M:A1	Neg	(BC) Stradling Yocca (FA) Dale Scott & Co Inc (TR) US Bank NA (UW) Piper Jaffray & Co	08-01-19 Serial	TIC: 7.959 NIC:

YEARLY FISCAL STATUS REPORT INFORMATION

A. FUND BALANCES

B. ISSUANCE FEE

<u>Year</u> 11/12	Principal Amt Outstanding \$3,540,000	Minimum Bond Reserve \$358,000	Capitalized <u>Interest</u> \$0	Bond Reserve Fund \$358,000	<u>Issuance Cost</u> \$0			
C. TEETER PLAN		D. INVESTMENT	D. INVESTMENT CONTRACT (Current Year Only)			E. PROFESSIONAL SERVICE FEE (Current Year Only)		
		Maturity	Commission	Interest		Service		
Teeter Plan I	<u>Participant</u>	<u>Date</u>	Amount	<u>Earn</u>	Type of Service	<u>Amount</u>		
N			NR	NR				



2012 MARKS ROOS FISCAL STATUS REPORT

<u>Date</u>	Amount(s)	Issuing Entity, County, Type of Debt, Purpose	Rating(s) Enhancmt	Type of <u>Sale</u>	f <u>Role Participant</u>	Maturity Date/ <u>Type</u>	Interest
11-05-2009	\$1,120,000	West Valley-Mission Community College District Multiple CDIAC Number: 2009-1379 Public enterprise revenue bond College, University Facility Student Ctr	NR	Neg	(BC) Stradling Yocca (FA) Piper Jaffray & Co (PU) CA Comm College FA (TR) US Bank NA	07-15-28 Serial	TIC: NIC:

LOCAL OBLIGOR INFORMATION

A. FUND BALANCES		B. DELINQUENCY	C. TEETER PLAN
	Authority		

	Principal Amt	Minimum Bond	Capitalized	Bond Reserve	Reserve		
<u>Year</u>	Outstanding	Reserve	<u>Interest</u>	<u>Fund</u>	Fund (%)	Rate(%)	Teeter Plan Participant
11/12	\$1,080,000	\$112,000	\$0	\$112,000	0	0.93	Y

D. AUTHORITY

Issuing Authority	CDIAC Nbr	Principal Amt
California Community College Financing Authority	2009-1378	\$52,540,000.00

2012 MARKS ROOS FISCAL STATUS REPORT

<u>Date</u>	Amount(s)	Issuing Entity, County, Type of Debt, Purpose	Rating(s) <u>Enhancmt</u>	Type of <u>Sale</u>	Role Participant	Maturity Date/ <u>Type</u>	<u>Interest</u>
05-06-2010	\$25,000,000	California Qualified School Bond Joint Powers Authority Multiple CDIAC Number: 2010-0429 Revenue bond K-12 School Facility San Leandro USD, 2006 Measure B, Qualified School Construction Federally Taxable	NR	Neg	(BC) Jones Hall (FA) Dale Scott & Co Inc (TR) US Bank NA (UW) JP Morgan Chase & Co	03-15-26 Term	TIC: NIC:0.98

YEARLY FISCAL STATUS REPORT INFORMATION

A. FUND BALANCES

B. ISSUANCE FEE

C. TEETER PLAN D. INVESTMENT CONTRACT (Current Year Only) E. PROFESSIONAL SERVICE FEE (Current Year Only)

Maturity Commission Interest Service

Date Amount Earn NR

NR

Service Amount Type of Service Amount

F. LOCAL OBLIGORS

Ν

Teeter Plan Participant

Purchase or **Current Year** Delinquency Loan Amount **Type Issuer Date of Loan** Loan Amount Outstanding CDIAC Nbr Admin Fees Rate Reported Tax Type Purchase San Leandro Unified School District \$18,327,344.00 2010-0430 \$18,327,344.00 \$0.00 Total

2012 MARKS ROOS FISCAL STATUS REPORT

<u>Date</u>	Amount(s)	Issuing Entity, County, Type of Debt, Purpose	Rating(s) <u>Enhancmt</u>	Type of <u>Sale</u>	Role Participant	Maturity Date/ <u>Type</u>	<u>Interest</u>
05-06-2010	\$18,327,344	San Leandro Unified School District Alameda CDIAC Number: 2010-0430 General obligation bond K-12 School Facility Series D, 2006 Measure B, Qualified School Construction Federally Taxable	NR	Neg	(BC) Jones Hall (FA) Dale Scott & Co Inc (PU) CA Qualified School JPA (TR) US Bank NA	02-01-26 Term	TIC: 4.55 NIC:

LOCAL OBLIGOR INFORMATION

A. FUND BA	LANCES		Authority	B. DELINQUENCY	C. TEETER PLAN		
	Principal Amt	Minimum Bond	Capitalized	Bond Reserve	Reserve		
<u>Year</u>	Outstanding	Reserve	Interest	Fund	Fund (%)	Rate(%)	Teeter Plan Participant
11/12	\$18,327,344	\$0	\$0	\$0		2.09	N

D. AUTHORITY

<u>Issuing Authority</u>	CDIAC Nbr	Principal Amt
California Qualified School Bonds Joint Powers Authority	2010-0429	\$25,000,000.00

2012 MARKS ROOS FISCAL STATUS REPORT

<u>Date</u>	Amount(s)	Issuing Entity, County, Type of Debt, Purpose	Rating(s) Enhancmt	Type of <u>Sale</u>	Role Participant	Maturity Date/ <u>Type</u>	<u>Interest</u>
05-26-2010	\$25,000,000	California Qualified School Bond Joint Powers Authority Multiple CDIAC Number: 2010-0642 Revenue bond K-12 School Facility Palm Springs USD, Qualified School Construction Federally Taxable	NR	Neg	(BC) Jones Hall (FA) Dale Scott & Co Inc (TR) US Bank NA (UW) JP Morgan Chase Bank	06-15-26 Term	TIC: 1.103 NIC:

YEARLY FISCAL STATUS REPORT INFORMATION

B. ISSUANCE FEE A. FUND BALANCES

Principal Amt Minimum Bond Capitalized **Bond Reserve Issuance Cost Year Outstanding** Reserve **Interest Fund** 11/12 \$22,060,000 \$0 \$0

C. TEETER PLAN D. INVESTMENT CONTRACT (Current Year Only) E. PROFESSIONAL SERVICE FEE (Current Year Only)

> Service Maturity Commission Interest **Amount**

Teeter Plan Participant Type of Service **Date Amount Earn** NR NR

F. LOCAL OBLIGORS

			Purchase or	Loan Amount		Current Year	Delin	quency	
Type	<u>Issuer</u>	Date of Loan	Loan Amount	Outstanding	CDIAC Nbr	Admin Fees	Rate	Reported	Tax Type
Purchase	Palm Springs Unified School District		\$19,539,035.00		2010-0641				
		Total	\$19,539,035.00	\$0.00					

2012 MARKS ROOS FISCAL STATUS REPORT

<u>Date</u>	Amount(s)	Issuing Entity, County, Type of Debt, Purpose	Rating(s) Enhancmt	Type of <u>Sale</u>	Role Participant	Maturity Date/ <u>Type</u>	<u>Interest</u>
05-26-2010	\$19,539,035	Palm Springs Unified School District Riverside CDIAC Number: 2010-0641 General obligation bond K-12 School Facility Measure E Series A, Qualified School Construction Federally Taxable	NR	Neg	(BC) Bowie Arneson Wiles (FA) Dale Scott & Co Inc (PU) CA Qualified School JPA (TR) US Bank NA	02-01-26 Term	TIC: NIC:4.37

LOCAL OBLIGOR INFORMATION

A. FUND B	SALANCES					B. DELINOUENCY	C. TEETER PLAN
					Authority		• • • • • • • • • • • • • • • • • • • •
	Principal Amt	Minimum Bond	Capitalized	Bond Reserve	Reserve		
<u>Year</u>	Outstanding	Reserve	<u>Interest</u>	Fund	Fund (%)	Rate(%)	Teeter Plan Participant
11/12	\$17,357,451	\$0	\$0	\$0		4 27	Y

D. AUTHORITY

<u>Issuing Authority</u>	CDIAC Nbr	Principal Amt
California Qualified School Bonds Joint Powers Authority	2010-0642	\$25,000,000.00

2012 MARKS ROOS FISCAL STATUS REPORT

<u>Date</u>	Amount(s)	Issuing Entity, County, Type of Debt, Purpose	Rating(s) Enhancmt	Type of Sale	Role Participant	Maturity Date/ <u>Type</u>	<u>Interest</u>
07-09-2010	\$25,000,000	California Qualified School Bond Joint Powers Authority Multiple CDIAC Number: 2010-1065 Revenue bond K-12 School Facility Antioch USD Series C-1, Qualified School Construction Federally Taxable	S:A+	Neg	(BC) Jones Hall (FA) Dale Scott & Co Inc (TR) The Bank of NY Mellon (UW) E J De La Rosa	03-01-27 Comb	TIC: NIC:7.001

YEARLY FISCAL STATUS REPORT INFORMATION

B. ISSUANCE FEE A. FUND BALANCES

Minimum Bond Capitalized **Bond Reserve Principal Amt Year Outstanding** Reserve **Interest** Fund **Issuance Cost** 11/12 \$25,000,000 \$0 \$0

C. TEETER PLAN D. INVESTMENT CONTRACT (Current Year Only) E. PROFESSIONAL SERVICE FEE (Current Year Only)

Service Maturity Commission Interest **Teeter Plan Participant Type of Service Amount Date Amount Earn** NR NR

F. LOCAL OBLIGORS

Y

Purchase or **Current Year** Delinquency Loan Amount **Type Issuer Date of Loan** Loan Amount Outstanding CDIAC Nbr Admin Fees Rate Reported Tax Type Purchase Antioch Unified School District \$20,582,056.00 2010-0926 \$20,582,056.00 \$0.00 Total

2012 MARKS ROOS FISCAL STATUS REPORT

<u>Date</u>	Amount(s)	Issuing Entity, County, Type of Debt, Purpose	Rating(s) Enhancmt	Type of <u>Sale</u>	Role Participant	Maturity Date/ <u>Type</u>	<u>Interest</u>
07-09-2010	\$20,582,056	Antioch Unified School District Contra Costa CDIAC Number: 2010-0926 General obligation bond K-12 School Facility ID No 1 Series C-1, Quallified School Construction Federally Taxable	S:A+	Neg	(BC) Jones Hall (FA) Dale Scott & Co Inc (TR) The Bank of NY Mellon (UW) CA Qualified School JPA	08-01-13 Serial	TIC: NIC:4.519

LOCAL OBLIGOR INFORMATION

A. FUND	BALANCES					B. DELINOUENCY	C. TEETER PLAN
					Authority		
	Principal Amt	Minimum Bond	Capitalized	Bond Reserve	Reserve		
Year	Outstanding	Reserve	Interest	Fund	Fund (%)	Rate(%)	Teeter Plan Particinant

11/12 \$20,262,391 \$0 \$0 \$0 \$1.72

D. AUTHORITY

Issuing AuthorityCDIAC NbrPrincipal AmtCalifornia Qualified School Bonds Joint Powers Authority2010-1065\$25,000,000.00

2012 MARKS ROOS FISCAL STATUS REPORT

Current Year

Delinquency

<u>Date</u>	Amount(s)	Issuing Entity, County, Type of Debt, Purpose	Rating(s) Enhancmt	Type of <u>Sale</u>	f <u>Role Participant</u>	Maturity Date/ <u>Type</u>	<u>Interest</u>
05-25-2011	\$18,000,000	California Qualified School Bond Joint Powers Authority Multiple CDIAC Number: 2011-0408 Revenue bond K-12 School Facility Cajon Valley USD, Qualified School Construction Bonds Federally Taxable	NR	Neg	(BC) Jones Hall (FA) Dale Scott & Co Inc (PU) JP Morgan Chase Bank (TR) US Bank NA	09-01-25 Term	TIC: 5.02 NIC:

YEARLY FISCAL STATUS REPORT INFORMATION

A. FUND BALANCES	B. ISSUANCE FEE

	Principal Amt	Minimum Bond	Capitalized	Bond Reserve	
Year	Outstanding	Reserve	Interest	<u>Fund</u>	Issuance Cost
11/12	\$18,000,000	\$0	\$0	\$ 0	\$0

C. TEETER PLAN D. INVESTMENT CONTRACT (Current Year Only) E. PROFESSIONAL SERVICE FEE (Current Year Only)

Maturity Commission Interest Service

Date Amount NR Farn Type of Service Amount
NR

 $\frac{\textbf{Teeter Plan Participant}}{Y}$

F. LOCAL OBLIGORS

			I di ciidoc oi	Loan Amount			Denni	quency	
Type	<u>Issuer</u>	Date of Loan	Loan Amount	Outstanding	CDIAC Nbr	Admin Fees	Rate	Reported	Tax Type
Purchase	Cajon Valley Union School District		\$13,093,060.00		2011-0407				
		Total	\$13,093,060.00	\$0.00					

Purchase or

Loan Amount

2012 MARKS ROOS FISCAL STATUS REPORT

<u>Date</u>	Amount(s)	Issuing Entity, <u>County, Type of Debt, Purpose</u>	Rating(s) Enhancmt	Type of <u>Sale</u>	Role Participant	Maturity Date/ <u>Type</u>	<u>Interest</u>
05-10-2011	\$13,093,060	Cajon Valley Union School District San Diego CDIAC Number: 2011-0407 General obligation bond K-12 School Facility Series B, California Qualified School Construction Bond Federally Taxable	NR	Neg	(BC) Jones Hall (PU) CA Qualified School JPA (TR) US Bank NA	08-01-25 Term	TIC: 4 NIC:

LOCAL OBLIGOR INFORMATION

A FUND E	BALANCES					B. DELINOUENCY	C. TEETER PLAN
ALT CIVE I	MEMICES				Authority	B. BEER QUEITET	C. TEETERT LAN
	Principal Amt	Minimum Bond	Capitalized	Bond Reserve	Reserve		
<u>Year</u>	Outstanding	Reserve	Interest	Fund	Fund (%)	Rate(%)	Teeter Plan Participant
11/12	\$12 758 175	\$0	\$0	\$0		0	V

<u>Issuing Authority</u>	CDIAC Nbr	Principal Amt
California Qualified School Bonds Joint Powers Authority	2011-0408	\$18,000,000.00

2012 MARKS ROOS FISCAL STATUS REPORT

<u>Date</u>	Amount(s)	Issuing Entity, <u>County, Type of Debt, Purpose</u>	Rating(s) <u>Enhancmt</u>	Type of <u>Sale</u>	Role Participant	Maturity Date/ <u>Type</u>	<u>Interest</u>
06-22-2011	\$14,900,000	California Qualified School Bond Joint Powers Authority Multiple CDIAC Number: 2011-0737 Revenue bond K-12 School Facility John Swett USD, Qualified School Construction Bonds Federally Taxable	S:A+	Neg	(BC) Jones Hall (FA) Dale Scott & Co Inc (TR) US Bank NA (UW) Stone & Youngberg	09-01-26 Comb	TIC: 1.222 NIC:

YEARLY FISCAL STATUS REPORT INFORMATION

A. FUND BALANCES

B. ISSUANCE FEE

YearOutstanding
11/12Reserve
\$14,900,000Interest
\$0Fund
\$0Issuance Cost
\$0

C. TEETER PLAN D. INVESTMENT CONTRACT (Current Year Only) E. PROFESSIONAL SERVICE FEE (Current Year Only)

 Maturity
 Commission
 Interest
 Service

 Date
 Amount
 Earn
 Type of Service
 Amount

 NR
 NR

F. LOCAL OBLIGORS

Teeter Plan Participant

Y

Purchase or **Current Year** Delinquency Loan Amount **Type Issuer Date of Loan** Loan Amount Outstanding CDIAC Nbr Admin Fees Rate Reported Tax Type \$11,963,755.00 Purchase John Swett Unified School District 2011-0738 \$11,963,755.00 \$0.00 Total

2012 MARKS ROOS FISCAL STATUS REPORT

<u>Date</u>	Amount(s)	Issuing Entity, County, Type of Debt, Purpose	Rating(s) <u>Enhancmt</u>	Type of Sale	Role Participant	Maturity Date/ <u>Type</u>	Interest
06-22-2011	\$11,963,755	John Swett Unified School District Contra Costa CDIAC Number: 2011-0738 General obligation bond K-12 School Facility Series B, Qualifed School Construction Bonds Federally Taxable	NR	Neg	(BC) Jones Hall (FA) Dale Scott & Co Inc (PU) CA Qualified School JPA (TR) US Bank NA	08-01-26 Comb	TIC: 3.75 NIC:

LOCAL OBLIGOR INFORMATION

A. FUND BALANCES		B. DELINQUENCY	C. TEETER PLAN
	Authority	•	

	Principal Amt	Minimum Bond	Capitalized	Bond Reserve	Reserve		
<u>Year</u>	Outstanding	Reserve	<u>Interest</u>		Fund (%)	Rate(%)	Teeter Plan Participant
11/12	\$11,797,755	\$0	\$0	\$0		1.72	Y

<u>Issuing Authority</u>	CDIAC Nbr	Principal Amt
California Qualified School Bonds Joint Powers Authority	2011-0737	\$14,900,000.00

2012 MARKS ROOS FISCAL STATUS REPORT

<u>Date</u>	Amount(s)	Issuing Entity, County, Type of Debt, Purpose	Rating(s) Enhancmt	Type of <u>Sale</u>	Role Participant	Maturity Date/ <u>Type</u>	<u>Interest</u>
07-07-2011	\$25,000,000	California Qualified School Bond Joint Powers Authority Multiple CDIAC Number: 2011-1028 Revenue bond K-12 School Facility East Side UnHSD, Qualified School Construction Bonds Federally Taxable	NR	Neg	(BC) Jones Hall (FA) Dale Scott & Co Inc (PU) JP Morgan Chase Bank (TR) US Bank NA	03-01-26 Term	TIC: NIC:6.08

YEARLY FISCAL STATUS REPORT INFORMATION

A. FUND BALANCES	B. ISSUANCE FEE

	Principal Amt	Minimum Bond	Capitalized	Bond Reserve	
Year	Outstanding	Reserve	<u>Interest</u>	<u>Fund</u>	Issuance Cost
11/12	\$24,400,000	\$0	\$0	\$ 0	\$0

C. TEETER PLAN D. INVESTMENT CONTRACT (Current Year Only) E. PROFESSIONAL SERVICE FEE (Current Year Only)

Service Maturity Commission Interest Type of Service **Teeter Plan Participant Amount Date Amount Earn** NR NR

			Purchase or	Loan Amount		Current Year		Delinquency	
Type	<u>Issuer</u>	Date of Loan	Loan Amount	Outstanding	CDIAC Nbr	Admin Fees	Rate	Reported	Tax Type
Purchase	East Side Union High School District		\$20,026,088.00		2011-1027				
		Total	\$20,026,088.00	\$0.00					

2012 MARKS ROOS FISCAL STATUS REPORT

<u>Date</u>	Amount(s)	Issuing Entity, County, Type of Debt, Purpose	Rating(s) Enhancmt	Type of <u>Sale</u>	Role Participant	Maturity Date/ <u>Type</u>	<u>Interest</u>
07-07-2011	\$20,026,088	East Side Union High School District Santa Clara CDIAC Number: 2011-1027 General obligation bond K-12 School Facility Qualified School Construction Bonds, Series C Federally Taxable	NR	Neg	(BC) Jones Hall (FA) Dale Scott & Co Inc (PU) CA Qualified School JPA (TR) US Bank NA	02-01-26 Term	TIC: NIC: ⁴

LOCAL OBLIGOR INFORMATION

A. FUND BA	ND BALANCES					B. DELINQUENCY	C. TEETER PLAN
<u>Year</u> 11/12	Principal Amt Outstanding \$18,905,992	Minimum Bond Reserve \$0	Capitalized Interest \$0	Bond Reserve Fund \$0	Reserve Fund (%)	Rate(%) 2.03	<u>Teeter Plan Participant</u> Y

<u>Issuing Authority</u>	CDIAC Nbr	Principal Amt
California Qualified School Bonds Joint Powers Authority	2011-1028	\$25,000,000.00

2012 MARKS ROOS FISCAL STATUS REPORT

<u>Date</u>	Amount(s)	Issuing Entity, <u>County, Type of Debt, Purpose</u>	Rating(s) Enhancmt	Type of <u>Sale</u>	f <u>Role Participant</u>	Maturity Date/ <u>Type</u>	<u>Interest</u>
10-10-2003	\$6,270,000	California Statewide Communities Development Authority Multiple CDIAC Number: 2003-1745 Revenue bond Multiple Capital Improvements, Public Works Contra Costa/Placer/San Mateo & Ventura Counties AD No 03-01 Refunding	NR	Neg	(BC) Orrick Herrington (TR) Wells Fargo Bank NA (UW) RBC Dain Rauscher	09-02-33 Comb	TIC: NIC:5.843

YEARLY FISCAL STATUS REPORT INFORMATION

A. FUND BALANCES	B. ISSUANCE FEE
------------------	-----------------

	Principal Amt	Minimum Bond	Capitalized	Bond Reserve				
Year	Outstanding	Reserve	<u>Interest</u>	<u>Fund</u>	Issuance Cost			
11/12	\$5,455,000	\$449,594	\$0	\$44,594	\$0			
C. TEETER PLAN		D. INVESTMENT CONTRACT (Current Year Only)			E. PROFESSIONAL SERVICE FEE (Current Year Only)			
		Maturity	Commission	Interest		Service		
Teeter P	lan Participant	<u>Date</u>	<u>Amount</u>	<u>Earn</u>	Type of Service	<u>Amount</u>		
N			NR	NR	County Government	\$1,303		
					Disclosure	\$5,478		
					Trustee	\$3,500		
					Administration	\$12,661		
					Consultant	\$4.423		

			Purchase or	Loan Amount		Current Year	Delin	quency	
Type	<u>Issuer</u>	Date of Loan	Loan Amount	Outstanding	CDIAC Nbr	Admin Fees	Rate	Reported	Tax Type
Purchase	California Statewide Communities		\$192,561.00		2003-1742	\$812.35			
Purchase	California Statewide Communities		\$1,005,338.00		2003-1743	\$4,241.19			
Purchase	California Statewide Communities		\$1,863,488.00		2003-1744	\$8,257.59			
Purchase	California Statewide Communities		\$3,208,613.00		2003-1746	\$14,053.10			
		Total	\$6,270,000.00	\$0.00					

2012 MARKS ROOS FISCAL STATUS REPORT

<u>Date</u>	Amount(s)	Issuing Entity, County, Type of Debt, Purpose	Rating(s) Enhancmt	Type of <u>Sale</u>	Role Participant	Maturity Date/ <u>Type</u>	<u>Interest</u>
10-10-2003	\$192,561	California Statewide Communities Development Authority Multiple CDIAC Number: 2003-1742 Special assessment bond Other Purpose Development Impact Fees Ventura Co AD No 03-01 Refunding	NR	Neg	(BC) Orrick Herrington (TR) Wells Fargo Bank NA (UW) Wells Fargo Bank NA	09-02-33 Comb	TIC: NIC: 5.843
	COD INTODA	TYON.					

LOCAL OBLIGOR INFORMATION

A. FUND B	ALANCES				Authority	B. DELINQUENCY	C. TEETER PLAN			
<u>Year</u> 11/12	Principal Amt Outstanding \$167,531	Minimum Bond Reserve \$0	Capitalized <u>Interest</u> \$0	Bond Reserve Fund \$0	Reserve Fund (%)	Rate(%)	<u>Teeter Plan Participant</u> N			
D. AUTHO	D. AUTHORITY									
Issuing Authority				CDIAC Nbr	Principa	Principal Amt				
California Statewide Communities Development Authority			2013-1186	\$14,402,	\$14,402,000.00					
LOCAL OBI	LOCAL OBLIGOR INFORMATION									
A FUND R	AI ANCES					R DELINOUENCY	C TEETER PLAN			

A. FUND BA	A. FUND BALANCES					B. DELINQUENCY	C. TEETER PLAN	
	Principal Amt	Minimum Bond	Capitalized	Bond Reserve	Reserve			
<u>Year</u>	Outstanding	Reserve	Interest	Fund	Fund (%)	Rate(%)	Teeter Plan Participant	
11/12	\$167,531	\$0	\$0	\$0		0	N	
D. AUTHOR	ITY							

Issuing AuthorityCDIAC NbrPrincipal AmtCalifornia Statewide Communities Development Authority2003-1745\$6,270,000.00

2012 MARKS ROOS FISCAL STATUS REPORT

MISCELLANEOUS

Issue 2003-1745 will be removed from issue 2003-1742 on the 13/14 MKR Calendar after it's been published.



		Issuing Entity,	Rating(s)	Type of	•	Maturity Date/	
<u>Date</u>	Amount(s)	County, Type of Debt, Purpose	Enhancmt	<u>Sale</u>	Role Participant	<u>Type</u>	<u>Interest</u>
10-10-2003	\$1,005,338	California Statewide Communities Development Authority Multiple CDIAC Number: 2003-1743 Special assessment bond Other Purpose Development Impact Fees Placer Co AD No 03-01	NR	Neg	(BC) Orrick Herrington (TR) Wells Fargo Bank NA (UW) Wells Fargo Bank NA	09-02-33 Comb	TIC: NIC: 5.843

LOCAL OBLIGOR INFORMATION

A. FUND BALANCES						B. DELINQUENCY	C. TEETER PLAN
					Authority		
	Principal Amt	Minimum Bond	Capitalized	Bond Reserve	Reserve		
Year	Outstanding	Reserve	<u>Interest</u>	Fund	Fund (%)	Rate(%)	Teeter Plan Participant
11/12	\$874,660	\$0	\$0	\$0		0	N

D. AUTHORITY

Issuing Authority	CDIAC Nbr	Principal Amt
California Statewide Communities Development Authority	2013-1186	\$14,402,000.00

LOCAL OBLIGOR INFORMATION

California Statewide Communities Development Authority

A. FUND BALANCES					Authority	B. DELINQUENCY	C. TEETER PLAN	
<u>Year</u> 11/12	Principal Amt Outstanding \$874,660	Minimum Bond Reserve \$0	Capitalized <u>Interest</u> \$0	Bond Reserve Fund \$0	Reserve Fund (%)	<u>Rate(%)</u> 0	<u>Teeter Plan Participant</u> N	
D. AUTHOI	RITY							
Issuing Auth	<u>ority</u>			CDIAC Nbr	<u>Principa</u>	ıl Amt		

2003-1745

MISCELLANEOUS

Issue 2003-1745 will be removed from issue 2003-1743 on the 13/14 MKR Calendar after it's been published.

\$6,270,000.00



D. DEL INOLIENOS

O TERRED DI ANI

		Issuing Entity,	Rating(s)	Туре о	f	Maturity Date/	
<u>Date</u>	Amount(s)	County, Type of Debt, Purpose	Enhancmt	<u>Sale</u>	Role Participant	<u>Type</u>	Interest
10-10-2003	\$1,863,488	California Statewide Communities Development Authority Multiple CDIAC Number: 2003-1744 Special assessment bond Other Purpose Development Impact Fees San Mateo Co AD No 03-01	NR	Neg	(BC) Orrick Herrington (TR) Wells Fargo Bank NA (UW) Wells Fargo Bank NA	09-02-33 Comb	TIC: NIC:5.843

LOCAL OBLIGOR INFORMATION

A. FUND BAL	ANCES					B. DELINGUENCY	C. TEETER PLAN	
					Authority			
	Principal Amt	Minimum Bond	Capitalized	Bond Reserve	Reserve			

D. AUTHORITY

A ETINID DAT ANGEG

Issuing AuthorityCDIAC NbrPrincipal AmtCalifornia Statewide Communities Development Authority2013-1186\$14,402,000.00

LOCAL OBLIGOR INFORMATION

A. FUND BALANCES					Authority	B. DELINQUENCY	C. TEETER PLAN
	Principal Amt	Minimum Bond	Capitalized	Bond Reserve	Reserve		
<u>Year</u>	Outstanding	Reserve	<u>Interest</u>	Fund	Fund (%)	Rate(%)	Teeter Plan Participant
11/12	\$1,621,264	\$0	\$0	\$0		0.45	N

D. AUTHORITY

<u>Issuing Authority</u>	CDIAC Nbr	Principal Amt
California Statewide Communities Development Authority	2003-1745	\$6,270,000.00

MISCELLANEOUS

Issue 2003-1745 will be removed from issue 2003-1744 on the 13/14 MKR Calendar after it's been published.



		Issuing Entity,	Rating(s)	Type of	f	Maturity Date/	
<u>Date</u>	Amount(s)	County, Type of Debt, Purpose	Enhancmt	<u>Sale</u>	Role Participant	<u>Type</u>	<u>Interest</u>
10-10-2003	\$3,208,613	California Statewide Communities Development Authority Multiple CDIAC Number: 2003-1746 Special assessment bond Other Purpose Development Impact Fees Contra Costa Co AD No 03-01	NR	Neg	(BC) Orrick Herrington (TR) Wells Fargo Bank NA (UW) Wells Fargo Bank NA	09-02-33 Comb	TIC: NIC:5.843

LOCAL OBLIGOR INFORMATION

A. FUND BALANCES		B. DELINOUENCY	C. TEETER PLAN
	Authority		

	Principal Amt	Minimum Bond	Capitalized	Bond Reserve	Reserve		
Year	Outstanding	Reserve	Interest	Fund	Fund (%)	Rate(%)	Teeter Plan Participant
11/12	\$2,791,544	\$0	\$0	\$0		0.99	N

D. AUTHORITY

Issuing AuthorityCDIAC NbrPrincipal AmtCalifornia Statewide Communities Development Authority2013-1186\$14,402,000.00

LOCAL OBLIGOR INFORMATION

A. FUND BALANCES		B. DELINQUENCY	C. TEETER PLAN
	Authority	•	

	Principal Amt	Minimum Bond	Capitalized	Bond Reserve	Keserve		
<u>Year</u>	Outstanding	Reserve	Interest	Fund	Fund (%)	Rate(%)	Teeter Plan Participant
11/12	\$2,791,544	\$0	\$0	\$0		0.99	N

D. AUTHORITY

Issuing Authority	CDIAC Nbr	Principal Amt
California Statewide Communities Development Authority	2003-1745	\$6,270,000.00

MISCELLANEOUS

Issue 2003-1745 will be removed from issue 2003-1746 on the 13/14 MKR Calendar after it's been published.

2012 MARKS ROOS FISCAL STATUS REPORT

<u>Date</u>	Amount(s)	Issuing Entity, <u>County, Type of Debt, Purpose</u>	Rating(s) <u>Enhancmt</u>	Type of <u>Sale</u>	Role Participant	Maturity Date/ <u>Type</u>	<u>Interest</u>
06-15-2004	\$197,084,195	California Statewide Communities Development Authority Multiple CDIAC Number: 2004-0688 Pension obligation bonds Insurance and Pension Funds Pension Obligation Series A-1 & A-2 Federally Taxable	S:AAA M:Aaa Ins	Neg	(BC) Orrick Herrington (EN) Ambac (TR) Wells Fargo Bank NA (UW) Morgan Stanley	06-01-34 Comb	TIC: NIC:6.329

YEARLY FISCAL STATUS REPORT INFORMATION

A. FUND BALANCES	B. ISSUANCE FEE

<u>Year</u> 11/12	Principal Amt Outstanding \$195,300,000	Minimum Bond <u>Reserve</u> \$0	Capitalized <u>Interest</u> \$0	Bond Reserve Fund \$0	<u>Issuance Cost</u> \$0	
C. TEETER	PLAN	D. INVESTMENT C	CONTRACT (Current Yea	r Only)	E. PROFESSIONAL	SERVICE FEE (Current Year Only)
		Maturity	Commission	Interest		Service
Teeter Plan I	Participant	<u>Date</u>	Amount	<u>Earn</u>	Type of Service	<u>Amount</u>
N			\$0	\$0	Trustee	\$2,500
					Issuing Agency	\$29,295

			Purchase or	Loan Amount		Current Year	Delin	quency	
Type	<u>Issuer</u>	Date of Loan	Loan Amount	Outstanding	CDIAC Nbr	Admin Fees	Rate	Reported	Tax Type
Loan	Butte County	06-15-2004	\$28,020,000.00	\$28,020,000.00			0		
Loan	Daly City	06-15-2004	\$36,235,000.00	\$31,060,000.00					
Loan	Merced	06-15-2004	\$7,355,000.00	\$6,485,000.00					
Loan	Monterey Park	06-29-2004	\$17,405,000.00	\$15,850,000.00				06-30-2012	Property Tax
Loan	Riverside	06-15-2004	\$89,540,000.00	\$73,935,000.00					
Loan	Kings County	06-29-2004	\$7,007,565.30	\$4,193,520.75			0		
Loan	Millbrae	06-15-2004	\$11,521,629.55						
		Total	\$197,084,194.85	\$159,543,520.75					



<u>Date</u>	Amount(s)	Issuing Entity, County, Type of Debt, Purpose	Rating(s) Enhancmt	Type of Sale	f <u>Role Participant</u>	Maturity Date/ <u>Type</u>	<u>Interest</u>
11-24-2004	\$3,590,000	California Statewide Communities Development Authority Multiple CDIAC Number: 2004-1837 Revenue bond Multiple Capital Improvements, Public Works Contra Costa/Napa/Placer & Sacramento Counties AD No 04-01	NR	Neg	(BC) Orrick Herrington (TR) Wells Fargo Bank NA (UW) RBC Dain Rauscher	09-02-34 Comb	TIC: NIC:5.557

YEARLY FISCAL STATUS REPORT INFORMATION

A. FUND BALANCES	B. ISSUANCE FEE

<u>Year</u> 11/12	Principal Amt Outstanding \$3,045,000	Minimum Bond <u>Reserve</u> \$240,395	Capitalized <u>Interest</u> \$0	Bond Reserve Fund \$241,171	<u>Issuance Cost</u> \$0	
C. TEETER	PLAN	D. INVESTMENT C	ONTRACT (Current Year	Only)	E. PROFESSIONAL S	ERVICE FEE (Current Year Only)
		Maturity	Commission	Interest		Service
Teeter Plan P	articipant	<u>Date</u>	<u>Amount</u>	<u>Earn</u>	Type of Service	<u>Amount</u>
N			NR	NR	County Government	\$1,515
					Disclosure	\$3,057
					Trustee	\$3,500
					Administration	\$3,028
					Consultant	\$2,935

			Purchase or	Loan Amount		Current Year	Delin	quency	
Type	<u>Issuer</u>	Date of Loan	Loan Amount	Outstanding	CDIAC Nbr	Admin Fees	Rate	Reported	Tax Type
Purchase	California Statewide Communities		\$447,353.00		2004-1841	\$1,781.79			
Purchase	California Statewide Communities		\$352,496.00		2004-1842	\$783.23			
Purchase	California Statewide Communities		\$1,580,473.00		2004-1843	\$6,531.04			
Purchase	California Statewide Communities		\$1,209,677.00		2004-1844	\$4,939.84			
		Total	\$3,589,999.00	\$0.00					

2012 MARKS ROOS FISCAL STATUS REPORT

<u>Date</u>	Amount(s)	Issuing Entity, County, Type of Debt, Purpose	Rating(s) Enhancmt	Type of Sale	Role Participant	Maturity Date/ <u>Type</u>	<u>Interest</u>
11-24-2004	\$447,353	California Statewide Communities Development Authority Multiple CDIAC Number: 2004-1841 Special assessment bond Multiple Capital Improvements, Public Works Contra Costa County AD No 04-01	NR	Neg	(BC) Orrick Herrington (TR) Wells Fargo Bank NA (UW) Wells Fargo Bank NA	09-02-34 Comb	TIC: NIC:5.557

LOCAL OBLIGOR INFORMATION

A. FUND BA						B. DELINQUENCY	C. TEETER PLAN	
					Authority			
	Principal Amt	Minimum Bond	Capitalized	Bond Reserve	Reserve			

	i i incipai / ini	William Dona	Capitalizea	Dona Reserve			
<u>Year</u>	Outstanding	Reserve	<u>Interest</u>	Fund	Fund (%)	Rate(%)	Teeter Plan Participant
11/12	\$396,886	\$0	\$0	\$0		0	N

<u>Issuing Authority</u>	CDIAC Nbr	Principal Amt
California Statewide Communities Development Authority	2004-1837	\$3,590,000.00



<u>Date</u>	Amount(s)	Issuing Entity, County, Type of Debt, Purpose	Rating(s) Enhancmt	Type of Sale	Role Participant	Maturity Date/ <u>Type</u>	<u>Interest</u>
11-24-2004	\$352,496	California Statewide Communities Development Authority Multiple CDIAC Number: 2004-1842 Special assessment bond Multiple Capital Improvements, Public Works Sacramento County AD No 04-01	NR	Neg	(BC) Orrick Herrington (TR) Wells Fargo Bank NA (UW) Wells Fargo Bank NA	09-02-34 Comb	TIC: NIC:5.557

LOCAL OBLIGOR INFORMATION

A. FUND BALANCES		B. DELINQUENCY	C. TEETER PLAN
	Authority		

	Principal Amt	Minimum Bond	Capitalized	Bond Reserve	Reserve		
<u>Year</u>	Outstanding	Reserve	<u>Interest</u>	Fund	Fund (%)	Rate(%)	Teeter Plan Participant
11/12	\$172,730	\$0	\$0	\$0		0	N

<u>Issuing Authority</u>	CDIAC Nbr	Principal Amt
California Statewide Communities Development Authority	2004-1837	\$3,590,000.00



<u>Date</u>	Amount(s)	Issuing Entity, County, Type of Debt, Purpose	Rating(s) Enhancmt	Type of Sale	Role Participant	Maturity Date/ <u>Type</u>	<u>Interest</u>
11-24-2004	\$1,580,473	California Statewide Communities Development Authority Multiple CDIAC Number: 2004-1843 Special assessment bond Multiple Capital Improvements, Public Works Placer County AD No 04-01	NR	Neg	(BC) Orrick Herrington (TR) Wells Fargo Bank NA (UW) Wells Fargo Bank NA	09-02-34 Comb	TIC: NIC:5.557

LOCAL OBLIGOR INFORMATION

A. FUND BAL	ANCES					B. DELINOUENCY	C. TEETER PLAN
					Authority		
	Duinainal Amt	Minimum Dand	Capitalizad	Pand Dagamia	Reserve		

	Principal Amt	Minimum Bond	Capitalized	Bond Reserve	Nesei ve		
<u>Year</u>	Outstanding	Reserve	<u>Interest</u>	Fund	Fund (%)	Rate(%)	Teeter Plan Participant
11/12	\$1,402,175	\$0	\$0	\$0		0	N

Issuing Authority	CDIAC Nbr	Principal Amt
California Statewide Communities Development Authority	2004-1837	\$3,590,000.00

2012 MARKS ROOS FISCAL STATUS REPORT

<u>Date</u>	Amount(s)	Issuing Entity, County, Type of Debt, Purpose	Rating(s) Enhancmt	Type of Sale	Role Participant	Maturity Date/ <u>Type</u>	Interest
11-24-2004	\$1,209,677	California Statewide Communities Development Authority Multiple CDIAC Number: 2004-1844 Special assessment bond Other Capital Improvements, Public Works Napa County AD No 04-01 Refunding	NR	Neg	(BC) Orrick Herrington (TR) Wells Fargo Bank NA (UW) Wells Fargo Bank NA	09-02-34 Comb	TIC: NIC:5.557

LOCAL OBLIGOR INFORMATION

A. FUND BA	LANCES				Authority	B. DELINQUENCY	C. TEETER PLAN
<u>Year</u> 11/12	Principal Amt Outstanding \$1,073,210	Minimum Bond Reserve \$0	Capitalized <u>Interest</u> \$0	Bond Reserve Fund \$0	Reserve Fund (%)	Rate(%)	<u>Teeter Plan Participant</u> N

Issuing Authority	CDIAC Nbr	Principal Amt
California Statewide Communities Development Authority	2004-1837	\$3,590,000.00

2012 MARKS ROOS FISCAL STATUS REPORT

E. PROFESSIONAL SERVICE FEE (Current Year Only)

<u>Date</u>	Amount(s)	Issuing Entity, County, Type of Debt, Purpose	Rating(s) Enhancmt	Type of <u>Sale</u>	Role Participant	Maturity Date/ <u>Type</u>	<u>Interest</u>
04-13-2005	\$27,020,000	California Statewide Communities Development Authority Multiple CDIAC Number: 2005-0489 Revenue bond Redevelopment, Multiple Purposes CRA/ERAF Loan Program Federally Taxable	S:AAA/A- Ins	Neg	(BC) Jones Hall (EN) FSA (TR) Wells Fargo Bank NA (UW) Stone & Youngberg	08-01-15 Serial	TIC: NIC:4.884

YEARLY FISCAL STATUS REPORT INFORMATION

A. FUND BALANCES

B. ISSUANCE FEE

	Principal Amt	Minimum Bond	Capitalized	Bond Reserve	
<u>Year</u>	Outstanding	Reserve	Interest	<u>Fund</u>	Issuance Cost
11/12	\$12,425,000	\$1,753,988	\$0	\$1,753,988	\$0

C. TEETER PLAN

D. INVESTMENT CONTRACT (Current Year Only)

Service Maturity Commission Interest Type of Service **Amount Teeter Plan Participant** Date Amount **Earn** N \$0 Trustee \$3,500 Issuing Agency \$932

			Purchase or	Loan Amount		Current Year	Delir	quency	
Type	<u>Issuer</u>	Date of Loan	Loan Amount	Outstanding	CDIAC Nbr	Admin Fees	Rate	Reported	Tax Type
Loan	Santa Fe Springs Community Development	04-13-2005	\$1,828,108.00	\$660,000.00			2.58	06-01-2012	Property Tax Incremen
Loan	Chula Vista Redevelopment Agency	04-13-2005	\$743,358.00	\$350,000.00			0	11-01-2011	Property Tax Incremen
Loan	Fullerton Redevelopment Agency	04-13-2005	\$1,105,458.00	\$405,000.00			0	12-10-2012	Property Tax Incremen
Loan	Paramount Redevelopment Agency	04-13-2005	\$695,520.00						
Loan	Pomona Redevelopment Agency	04-27-2005	\$1,455,000.00	\$515,000.76			0		
Loan	Riverside Redevelopment Agency	04-13-2005	\$1,425,276.00						
Loan	San Jose Redevelopment Agency	04-13-2005	\$18,626,954.00	\$3,507,975.00				06-01-2012	Property Tax Incremen
Loan	San Ramon Redevelopment Agency	04-13-2005	\$510,347.00	\$185,000.00			0		
		Total	\$26,390,021.00	\$5,622,975.76					

2012 MARKS ROOS FISCAL STATUS REPORT

Trustee

\$2,500

<u>Date</u>	Amount(s)	Issuing Entity, <u>County, Type of Debt, Purpose</u>	Rating(s) <u>Enhanemt</u>	Type of <u>Sale</u>	Role Participant	Maturity Date/ <u>Type</u>	<u>Interest</u>
06-15-2005	\$20,635,000	California Statewide Communities Development Authority Multiple CDIAC Number: 2005-0964 Pension obligation bonds Insurance and Pension Funds Downey Series A Federally Taxable	S:AAA M:Aaa Ins	Neg	(BC) Orrick Herrington (EN) Ambac (TR) Wells Fargo Bank NA (UW) RBC Dain Rauscher	06-01-34 Comb	TIC: NIC:5.033

YEARLY FISCAL STATUS REPORT INFORMATION

A. FUND BALANCES	B. ISSUANCE FEE
------------------	-----------------

	Principal Amt	Minimum Bond	Capitalized	Bond Reserve			
<u>Year</u>	Outstanding	Reserve	<u>Interest</u>	<u>Fund</u>	Issuance Cost		
11/12	\$19,690,000	\$0	\$0	\$0	\$0		
C. TEETER	PLAN	D. INVESTMENT C	CONTRACT (Current Year	Only)	E. PROFESSIONAL SERVICE FEE (Current Year Only)		
		Maturity	Commission	Interest		Service	
Teeter Plan I	Participant	<u>Date</u>	Amount	<u>Earn</u>	Type of Service	<u>Amount</u>	
N			NR	NR	Issuing Agency	\$2,954	

			Purchase or	Loan Amount		Current Year	Delir	quency	
Type	<u>Issuer</u>	Date of Loan	Loan Amount	Outstanding	CDIAC Nbr	Admin Fees	Rate	Reported	Tax Type
Purchase	Downey		\$20,635,000.00		2005-1349				
		Total	\$20,635,000.00	\$0.00					

2012 MARKS ROOS FISCAL STATUS REPORT

<u>Date</u>	Amount(s)	Issuing Entity, County, Type of Debt, Purpose	Rating(s) Enhancmt	Type of <u>Sale</u>	Role Participant	Maturity Date/ <u>Type</u>	<u>Interest</u>
06-15-2005	\$20,635,000	Downey Los Angeles CDIAC Number: 2005-1349 Other bond Insurance and Pension Funds Federally Taxable	S:AAA M:Aaa Ins	Neg	(BC) Orrick Herrington (EN) Ambac (TR) Wells Fargo Bank NA (UW) CSCDA	06-01-34 Serial	TIC: NIC:5.033

LOCAL OBLIGOR INFORMATION

A. FUND BALANCES	B. DELINQUENCY	C. TEETER PLAN

Authority

Reserve Capitalized **Principal Amt Minimum Bond Bond Reserve** Outstanding Reserve Interest **Fund** Fund (%) Rate(%) **Teeter Plan Participant Year** 11/12 \$19,690,000 \$0 \$0 N

Issuing Authority	CDIAC Nbr	Principal Amt
California Statewide Communities Development Authority	2005-0964	\$20,635,000.00



Consultant

\$3,544

<u>Date</u>	Amount(s)	Issuing Entity, County, Type of Debt, Purpose	Rating(s) Enhancmt	Type of Sale	f <u>Role Participant</u>	Maturity Date/ <u>Type</u>	<u>Interest</u>
07-21-2005	\$10,645,000	California Statewide Communities Development Authority Multiple CDIAC Number: 2005-1373 Revenue bond Multiple Capital Improvements, Public Works SCIP AD Development Impact Fees	NR	Neg	(BC) Orrick Herrington (TR) Wells Fargo Bank NA (UW) RBC Dain Rauscher	09-02-35 Comb	TIC: NIC:5.24

YEARLY FISCAL STATUS REPORT INFORMATION

A. FUND BALANCES	B. ISSUANCE FEE

	Principal Amt	Minimum Bond	Capitalized	Bond Reserve		
<u>Year</u>	Outstanding	Reserve	<u>Interest</u>	<u>Fund</u>	Issuance Cost	
11/12	\$9,340,000	\$697,574	\$0	\$697,680	\$0	
C. TEETER PI	LAN	D. INVESTMENT CO	NTRACT (Current Year C	Only)	E. PROFESSIONAL SE	RVICE FEE (Current Year Only)
		Maturity	Commission	Interest		Service
Teeter Plan Par	ticipant	<u>Date</u>	Amount	<u>Earn</u>	Type of Service	<u>Amount</u>
N			NR	NR	County Government	\$2,652
					Disclosure	\$9,377
					Trustee	\$3,500
					Administration	\$21,504

			Purchase or	Loan Amount		Current Year	Delin	quency	
Type	<u>Issuer</u>	Date of Loan	Loan Amount	Outstanding	CDIAC Nbr	Admin Fees	Rate	Reported	Tax Type
Purchase	California Statewide Communities		\$3,786,985.00		2005-1368	\$14,137.28			
Purchase	California Statewide Communities		\$709,728.00		2005-1369	\$2,709.33			
Purchase	California Statewide Communities		\$3,174,563.00		2005-1370	\$12,316.72			
Purchase	California Statewide Communities		\$992,136.00		2005-1371	\$3,787.41			
Purchase	California Statewide Communities		\$1,981,589.00		2005-1372	\$7,625.44			
		Total	\$10,645,001.00	\$0.00					



<u>Date</u>	Amount(s)	Issuing Entity, County, Type of Debt, Purpose	Rating(s) Enhancmt	Type of <u>Sale</u>	f <u>Role Participant</u>	Maturity Date/ <u>Type</u>	<u>Interest</u>
07-21-2005	\$3,786,985	California Statewide Communities Development Authority Multiple CDIAC Number: 2005-1368 Special assessment bond Wastewater Collection, Treatment Los Trancos Woods San Mateo Co AD No 05-01	NR	Neg	(BC) Orrick Herrington (PU) CSCDA (TR) Wells Fargo Bank NA	09-02-35 Comb	TIC: NIC:5.24

LOCAL OBLIGOR INFORMATION

A. FUND BALANCES		B. DELINOUENCY	C. TEETER PLAN
	Authority		

	Principal Amt	Minimum Bond	Capitalized	Bond Reserve	Reserve		
Year	Outstanding	Reserve	<u>Interest</u>	Fund	Fund (%)	Rate(%)	Teeter Plan Participant
11/12	\$3,274,214	\$0	\$0	\$0		1.9	N

D. AUTHORITY

Issuing Authority	CDIAC Nbr	Principal Amt
California Statewide Communities Development Authority	2013-1186	\$14,402,000.00

LOCAL OBLIGOR INFORMATION

A. FUND B	ALANCES					B. DELINOUENCY	C. TEETER PLAN
					Authority		
	Principal Amt	Minimum Bond	Capitalized	Bond Reserve	Reserve		
<u>Year</u>	Outstanding	Reserve	Interest	Fund	Fund (%)	Rate(%)	Teeter Plan Participant

11/12	\$3,274,214	\$0	\$0	\$0	1.9	N

D. AUTHORITY

Issuing Authority	CDIAC Nbr	Principal Amt
California Statewide Communities Development Authority	2005-1373	\$10,645,000.00

MISCELLANEOUS

Issue 2005-1373 will be removed from issue 2005-1368 on the 13/14 MKR Calendar after it's been published.



<u>Date</u>	Amount(s)	Issuing Entity, County, Type of Debt, Purpose	Rating(s) Enhancmt	Type of <u>Sale</u>	Role Participant	Maturity Date/ <u>Type</u>	<u>Interest</u>
07-21-2005	\$709,728	California Statewide Communities Development Authority Multiple CDIAC Number: 2005-1369 Special assessment bond Street Construction and Improvements Beltway II & Laguna 5 Sacramento Co AD No 05-01	NR	Neg	(BC) Orrick Herrington (PU) CSCDA (TR) Wells Fargo Bank NA	09-02-35 Comb	TIC: NIC:5.24

LOCAL OBLIGOR INFORMATION

A. FUND BALANCES		B. DELINQUENCY	C. TEETER PLAN
	Authority	•	

	Principal Amt	Minimum Bond	Capitalized	Bond Reserve	Reserve		
Year	Outstanding	Reserve	<u>Interest</u>	Fund	Fund (%)	Rate(%)	Teeter Plan Participant
11/12	\$637,055	\$0	\$0	\$0		0	N

D. AUTHORITY

Issuing Authority	CDIAC Nbr	Principal Amt
California Statewide Communities Development Authority	2013-1186	\$14,402,000.00

LOCAL OBLIGOR INFORMATION

A. FUND BALANCES		B. DELINOUENCY	C. TEETER PLAN
	Authority	•	

	Principal Amt	Minimum Bond	Capitalized	Bond Reserve	Reserve		
<u>Year</u>	Outstanding	Reserve	Interest	Fund	Fund (%)	Rate(%)	Teeter Plan Participant
11/12	\$637,055	\$0	\$0	\$0		0	N

D. AUTHORITY

Issuing Authority	CDIAC Nbr	Principal Amt
California Statewide Communities Development Authority	2005-1373	\$10,645,000.00

MISCELLANEOUS

Issue 2005-1373 will be removed from issue 2005-1369 on the 13/14 MKR Calendar after it's been published.

2012 MARKS ROOS FISCAL STATUS REPORT

<u>Date</u>	Amount(s)	Issuing Entity, County, Type of Debt, Purpose	Rating(s) Enhancmt	Type of <u>Sale</u>	Role Participant	Maturity Date/ <u>Type</u>	<u>Interest</u>
07-21-2005	\$3,174,563	California Statewide Communities Development Authority Multiple CDIAC Number: 2005-1370 Special assessment bond Multiple Capital Improvements, Public Works Rocklin Hwy 65, Blue Oaks Town Ctr, John Mourier/Parkside Estates Placer Co AD No 05-01	NR	Neg	(BC) Orrick Herrington (PU) CSCDA (TR) Wells Fargo Bank NA	09-02-35 Comb	TIC: NIC:5.24

LOCAL OBLIGOR INFORMATION

		- '							
A. FUND BALANCES					Authority	B. DELINQUENCY	C. TEETER PLAN		
<u>Year</u> 11/12	Principal Amt Outstanding \$2,759,502	Minimum Bond Reserve \$0	Capitalized <u>Interest</u> \$0	Bond Reserve Fund \$0	Reserve Fund (%)	Rate(%) 0.35	<u>Teeter Plan Participant</u> N		
D. AUTHOI	RITY								
<u>Issuing Authority</u>			CDIAC Nbr	Principal Amt					
California State	ewide Communities Dev	velopment Authority		2013-1186	\$14,402,000.00				
LOCAL OBL	IGOR INFORMATIO	N							
A. FUND BA	ALANCES				Authority	B. DELINQUENCY	C. TEETER PLAN		
*7	Principal Amt	Minimum Bond	Capitalized	Bond Reserve	Reserve	D ((0()			
<u>Year</u>	<u>Outstanding</u>	Reserve	<u>Interest</u>	<u>Fund</u>	Fund (%)	<u>Rate(%)</u>	Teeter Plan Participant		

	Principal Amt	Minimum Bond	Capitalized	Bond Reserve	Reserve		
Year	Outstanding	Reserve	Interest	Fund	Fund (%)	Rate(%)	Teeter Plan Participant
11/12	\$2,759,502	\$0	\$0	\$0		0.35	N

D. AUTHORITY

Issuing Authority CDIAC Nbr Principal Amt California Statewide Communities Development Authority 2005-1373 \$10,645,000.00

2012 MARKS ROOS FISCAL STATUS REPORT

MISCELLANEOUS

Issue 2005-1373 will be removed from issue 2005-1370 on the 13/14 MKR Calendar after it's been published.

2012 MARKS ROOS FISCAL STATUS REPORT

<u>Date</u>	Amount(s)	Issuing Entity, <u>County, Type of Debt, Purpose</u>	Rating(s) Enhancmt	Type of <u>Sale</u>	Role Participant	Maturity Date/ <u>Type</u>	<u>Interest</u>
07-21-2005	\$992,136	California Statewide Communities Development Authority Multiple CDIAC Number: 2005-1371 Special assessment bond Multiple Capital Improvements, Public Works Napa Co AD No 05-01 Refunding	NR	Neg	(BC) Orrick Herrington (PU) CSCDA (TR) Wells Fargo Bank NA	09-02-35 Comb	TIC: NIC:5.24

LOCAL OBLIGOR INFORMATION

A. FUND BALANCES					Authority	B. DELINQUENCY	C. TEETER PLAN			
<u>Year</u> 11/12	Principal Amt Outstanding \$890,547	Minimum Bond <u>Reserve</u> \$0	Capitalized Interest \$0	Bond Reserve Fund \$0	Reserve Fund (%)	<u>Rate(%)</u> 0	<u>Teeter Plan Participant</u> N			
D. AUTHO	RITY									
<u>Issuing Authority</u>				CDIAC Nbr	Principa Pri	al Amt	<u>Amt</u>			
California Stat	tewide Communities Dev	elopment Authority		2013-1186	\$14,402,000.00					
LOCAL OBL	LIGOR INFORMATIO	N								
A. FUND B.				p 15	Authority Reserve	B. DELINQUENCY	C. TEETER PLAN			
Vaan	Principal Amt	Minimum Bond	Capitalized	Bond Reserve	Reserve	Data(9/)	Tester Plea Portisinent			

Princij	pal Amt M	linimum Bond	Capitalized	Bond Reserve	Reserve		
Year Outsta	nding Re	<u>eserve</u>	Interest	Fund	Fund (%)	Rate(%)	Teeter Plan Participant
11/12 \$890,54	47 \$0)	\$0	\$0		0	N

Issuing Authority	CDIAC Nbr	Principal Amt
California Statewide Communities Development Authority	2005-1373	\$10,645,000.00

2012 MARKS ROOS FISCAL STATUS REPORT

MISCELLANEOUS

Issue 2005-1373 will be removed from issue 2005-1371 on the 13/14 MKR Calendar after it's been published.

2012 MARKS ROOS FISCAL STATUS REPORT

<u>Date</u>	Amount(s)	Issuing Entity, County, Type of Debt, Purpose	Rating(s) Enhancmt	Type of <u>Sale</u>	Role Participant	Maturity Date/ <u>Type</u>	<u>Interest</u>
07-21-2005	\$1,981,589	California Statewide Communities Development Authority Multiple CDIAC Number: 2005-1372 Special assessment bond Other Capital Improvements, Public Works Sand Creek, Brentwood Asst Living/Medical & B & M Property Contra Costa Co AD No 05-01	NR	Neg	(BC) Orrick Herrington (PU) CSCDA (TR) Wells Fargo Bank NA	09-02-35 Comb	TIC: NIC:5.24

LOCAL OBLIGOR INFORMATION

A. FUND BA	ALANCES				Authority	B. DELINQUENCY	C. TEETER PLAN			
<u>Year</u> 11/12	Principal Amt Outstanding \$1,778,683	Minimum Bond Reserve \$0	Capitalized <u>Interest</u> \$0	Bond Reserve Fund \$0	Reserve Fund (%)	Rate(%) 4.13	<u>Teeter Plan Participant</u> N			
D. AUTHORITY										
<u>Issuing Authority</u> <u>CD</u>				CDIAC Nbr	CDIAC Nbr Principal Amt					
California Stat	tewide Communities Dev	velopment Authority		2013-1186	\$14,402,	00.000				
LOCAL OBL	IGOR INFORMATIO	N								
A. FUND BALANCES			Authority	B. DELINQUENCY C. TEETER PLAN						
<u>Year</u>	Principal Amt Outstanding	Minimum Bond Reserve	Capitalized <u>Interest</u>	Bond Reserve Fund	Reserve <u>Fund (%)</u>	Rate(%)	Teeter Plan Participant			

	Principal Amt	Minimum Bond	Capitalized	Bond Reserve	Reserve		
Year	Outstanding	Reserve	<u>Interest</u>	<u>Fund</u>	Fund (%)	Rate(%)	Teeter Plan Participant
11/12	\$1,778,683	\$0	\$0	\$0		4.13	N

D. AUTHORITY

Issuing Authority CDIAC Nbr Principal Amt California Statewide Communities Development Authority 2005-1373 \$10,645,000.00

2012 MARKS ROOS FISCAL STATUS REPORT

MISCELLANEOUS

Issue 2005-1373 will be removed from issue 2005-1372 on the 13/14 MKR Calendar after it's been published.

2012 MARKS ROOS FISCAL STATUS REPORT

E. PROFESSIONAL SERVICE FEE (Current Year Only)

<u>Date</u>	Amount(s)	Issuing Entity, County, Type of Debt, Purpose	Rating(s) Enhancmt	Type of Sale	Role Participant	Maturity Date/ <u>Type</u>	<u>Interest</u>
04-13-2006	\$20,135,000	California Statewide Communities Development Authority Multiple CDIAC Number: 2006-0241 Revenue bond Redevelopment, Multiple Purposes CRA/ERAF Loan Federally Taxable	S:AAA/A Ins	Neg	(BC) Jones Hall (EN) FSA (TR) Wells Fargo Bank NA (UW) Stone & Youngberg	08-01-16 Serial	TIC: 5.872 NIC:

YEARLY FISCAL STATUS REPORT INFORMATION

A. FUND BALANCES

B. ISSUANCE FEE

	Principal Amt	Minimum Bond	Capitalized	Bond Reserve	
<u>Year</u>	Outstanding	Reserve	Interest	<u>Fund</u>	Issuance Cost
11/12	\$11,555,000	\$1,363,143	\$0	\$1,363,143	\$0

C. TEETER PLAN

D. INVESTMENT CONTRACT (Current Year Only)

	Maturity	Commission	Interest		Service
Teeter Plan Participant	<u>Date</u>	Amount	Earn	Type of Service	<u>Amount</u>
N		\$0	\$0	Trustee	\$3,500
				Issuing Agency	\$1,648

			Purchase or	Loan Amount		Current Year	Delir	quency	
Type	<u>Issuer</u>	Date of Loan	Loan Amount	Outstanding	CDIAC Nbr	Admin Fees	Rate	Reported	Tax Type
Loan	Alameda Community Improvement	04-13-2006	\$670,342.00	\$330,000.00					
Loan	Santa Fe Springs Community Development	04-13-2006	\$1,843,413.00	\$895,000.00			2.58	06-01-2012	Property Tax Incremen
Loan	Fullerton Redevelopment Agency	04-13-2006	\$1,122,297.00	\$550,000.00			0	12-10-2012	Property tax increment
Loan	San Ramon Redevelopment Agency	04-13-2006	\$512,677.00	\$250,000.00			0		
Loan	Chula Vista Redevelopment Agency	04-13-2006	\$900,367.00	\$535,000.00			0	11-01-2011	Property Tax Incremen
Loan	San Jose Redevelopment Agency	04-13-2006	\$14,500,614.00	\$8,059,278.00				06-01-2012	Property Tax Incremen
		Total	\$19,549,710.00	\$10,619,278.00					

2012 MARKS ROOS FISCAL STATUS REPORT

Trustee

\$12,500

<u>Date</u>	Amount(s)	Issuing Entity, <u>County, Type of Debt, Purpose</u>	Rating(s) Enhancmt	Type of <u>Sale</u>	Role Participant	Maturity Date/ <u>Type</u>	Interest
06-15-2006	\$62,813,647	California Statewide Communities Development Authority Multiple CDIAC Number: 2006-0759 Pension obligation bonds Insurance and Pension Funds Ser A-1 & 2 Auburn, Benicia, Novato, Pacific Grove & Pinole Federally Taxable	S:AAA M:Aaa Ins	Neg	(BC) Orrick Herrington (EN) Ambac (TR) Wells Fargo Bank NA (UW) Morgan Stanley	06-01-36 Comb	TIC: 6.136 NIC:

YEARLY FISCAL STATUS REPORT INFORMATION

A TUND DAY ANGEG	B. ISSUANCE FEE
A. FUND BALANCES	D. ISSUANCE FEE

<u>Year</u> 11/12	Principal Amt Outstanding \$95,600,000	Minimum Bond <u>Reserve</u> \$0	Capitalized <u>Interest</u> \$0	Bond Reserve Fund \$0	<u>Issuance Cost</u> \$0	
C. TEETER PLAN		D. INVESTMENT C	D. INVESTMENT CONTRACT (Current Year Only)			ERVICE FEE (Current Year Only)
		Maturity	Commission	Interest		Service
Teeter Plan P	articipant	<u>Date</u>	<u>Amount</u>	<u>Earn</u>	Type of Service	<u>Amount</u>
N			NR	NR	Issuing Agency	\$9,753

			Purchase or	Loan Amount		Current Year	Delin	quency	
Type	<u>Issuer</u>	Date of Loan	Loan Amount	Outstanding	CDIAC Nbr	Admin Fees	Rate	Reported	Tax Type
Purchase	Auburn		\$4,965,000.00		2006-0918	\$667.50			
Purchase	Benicia		\$13,972,596.00		2006-0919	\$1,945.44			
Purchase	Novato		\$18,296,066.00		2006-0920	\$2,861.15			
Purchase	Pacific Grove		\$19,365,355.00		2006-0921	\$4,686.75			
Purchase	Pinole		\$6,214,630.00		2006-0922	\$1,138.51			
		Total	\$62,813,647.00	\$0.00					

2012 MARKS ROOS FISCAL STATUS REPORT

<u>Date</u>	Amount(s)	Issuing Entity, County, Type of Debt, Purpose	Rating(s) Enhancmt	Type of <u>Sale</u>	Role Participant	Maturity Date/ <u>Type</u>	<u>Interest</u>
06-15-2006	\$4,965,000	Auburn Placer CDIAC Number: 2006-0918 Other bond Insurance and Pension Funds	NR	Neg	(BC) Orrick Herrington (TR) Wells Fargo Bank NA (UW) CSCDA	06-01-28 Comb	TIC: 6.093 NIC:

Federally Taxable

LOCAL OBLIGOR INFORMATION

A. FUND BALANCES	B. DELINOUENCY	C. TEETER PLAN

Authority

Reserve Capitalized **Bond Reserve Principal Amt Minimum Bond** Outstanding Reserve Interest **Fund** Fund (%) Rate(%) **Teeter Plan Participant Year** \$4,450,000 11/12 \$0 \$0 \$0

Issuing Authority	CDIAC Nbr	Principal Amt
California Statewide Communities Development Authority	2006-0759	\$62,813,647.00

2012 MARKS ROOS FISCAL STATUS REPORT

<u>Date</u>	Amount(s)	Issuing Entity, County, Type of Debt, Purpose	Rating(s) Enhancmt	Type of <u>Sale</u>	Role Participant	Maturity Date/ <u>Type</u>	Interest
06-15-2006	\$13,972,596	Benicia Solano CDIAC Number: 2006-0919 Other bond Insurance and Pension Funds Federally Taxable	NR	Neg	(BC) Orrick Herrington (TR) Wells Fargo Bank NA (UW) CSCDA	06-01-36 Comb	TIC: 6.112 NIC:

LOCAL OBLIGOR INFORMATION

A. FUND BALANCES	B. DELINOUENCY	C. TEETER PLAN

Authority

Reserve Capitalized **Principal Amt Minimum Bond Bond Reserve** Outstanding Reserve Interest **Fund** Fund (%) Rate(%) **Teeter Plan Participant Year** 11/12 \$9,532,596 \$0 \$0 \$0 Y

Issuing Authority	CDIAC Nbr	Principal Amt
California Statewide Communities Development Authority	2006-0759	\$62,813,647.00

2012 MARKS ROOS FISCAL STATUS REPORT

<u>Date</u>	Amount(s)	Issuing Entity, <u>County, Type of Debt, Purpose</u>	Rating(s) Enhancmt	Type of <u>Sale</u>	Role Participant	Maturity Date/ <u>Type</u>	<u>Interest</u>
06-15-2006	\$18,296,066	Novato Marin CDIAC Number: 2006-0920 Pension obligation bonds Insurance and Pension Funds Federally Taxable	NR	Neg	(BC) Orrick Herrington (TR) Wells Fargo Bank NA (UW) CSCDA	06-01-35 Comb	TIC: 6.117 NIC:

LOCAL OBLIGOR INFORMATION

A. FUND BALANCES	B. DELINOUENCY	C. TEETER PLAN
A. FUND DALANCES	 D. DELINQUENCI	C. IEETEKI LAN

Authority

Reserve Capitalized **Principal Amt Minimum Bond Bond Reserve** Outstanding Year Reserve **Interest Fund** Fund (%) Rate(%) **Teeter Plan Participant** 11/12 \$17,896,066 \$0 \$0 \$0 N

D. AUTHORITY

Issuing AuthorityCDIAC NbrPrincipal AmtCalifornia Statewide Communities Development Authority2006-0759\$62,813,647.00

2012 MARKS ROOS FISCAL STATUS REPORT

<u>Date</u>	Amount(s)	Issuing Entity, County, Type of Debt, Purpose	Rating(s) Enhancmt	Type of Sale	Role Participant	Maturity Date/ <u>Type</u>	<u>Interest</u>
06-15-2006	\$19,365,355	Pacific Grove Monterey CDIAC Number: 2006-0921 Pension obligation bonds Insurance and Pension Funds Series A Federally Taxable	NR	Neg	(BC) Orrick Herrington (PU) CSCDA (TR) Wells Fargo Bank NA	06-01-29 Serial	TIC: 6.159 NIC:

LOCAL OBLIGOR INFORMATION

A. FUND BALANCES	B. DELINQUENCY	C. TEETER PLAN

Authority

Reserve Capitalized **Principal Amt Minimum Bond Bond Reserve** Outstanding Year Reserve **Interest Fund** Fund (%) Rate(%) **Teeter Plan Participant** 11/12 \$13,597,550 \$0 \$5,971,323 \$0 N

D. AUTHORITY

Issuing AuthorityCDIAC NbrPrincipal AmtCalifornia Statewide Communities Development Authority2006-0759\$62,813,647.00

2012 MARKS ROOS FISCAL STATUS REPORT

<u>Date</u>	Amount(s)	Issuing Entity, County, Type of Debt, Purpose	Rating(s) Enhancmt	Type of <u>Sale</u>	Role Participant	Maturity Date/ <u>Type</u>	<u>Interest</u>
06-15-2006	\$6,214,630	Pinole Contra Costa CDIAC Number: 2006-0922 Other bond Insurance and Pension Funds	NR	Neg	(BC) Orrick Herrington (TR) Wells Fargo Bank NA (UW) CSCDA	06-01-36 Serial	TIC: 6.194 NIC:

LOCAL OBLIGOR INFORMATION

A. FUND BALANCES		B. DELINQUENCY	C. TEETER PLAN
	Authority		

	Principal Amt	Minimum Bond	Capitalized	Bond Reserve	Reserve		
<u>Year</u>	Outstanding	Reserve	<u>Interest</u>	Fund	Fund (%)	Rate(%)	Teeter Plan Participant
11/12	\$5,047,180	\$0	\$0	\$0		0	Y

D. AUTHORITY

Issuing AuthorityCDIAC NbrPrincipal AmtCalifornia Statewide Communities Development Authority2006-0759\$62,813,647.00



<u>Date</u>	Amount(s)	Issuing Entity, <u>County, Type of Debt, Purpose</u>	Rating(s) Enhancmt	Type of <u>Sale</u>	f <u>Role Participant</u>	Maturity Date/ <u>Type</u>	<u>Interest</u>
10-19-2006	\$19,015,000	California Statewide Communities Development Authority Multiple CDIAC Number: 2006-1302 Special assessment bond Multiple Capital Improvements, Public Works Alameda, Contra Costa, Placer, Sacramento & San Mateo Counties (SCIP)	NR	Neg	(BC) Orrick Herrington (TR) Wells Fargo Bank NA (UW) RBC Capital Mkts LLC	09-02-36 Comb	TIC: NIC:5.188

YEARLY FISCAL STATUS REPORT INFORMATION

A. FUND BALANCES	B. ISSUANCE FEE

	Principal Amt	Minimum Bond	Capitalized	Bond Reserve		
<u>Year</u>	Outstanding	Reserve	<u>Interest</u>	<u>Fund</u>	<u>Issuance Cost</u>	
11/12	\$16,810,000	\$1,206,480	\$0	\$1,198,281	\$0	
C. TEETER I	PLAN	D. INVESTMENT	CONTRACT (Current	Year Only)	E. PROFESSIONAL S	ERVICE FEE (Current Year Only)
		Maturity	Commission	Interest		Service
Teeter Plan P	articipant	<u>Date</u>	<u>Amount</u>	<u>Earn</u>	Type of Service	<u>Amount</u>
N			NR	NR	County Government	\$1,342
					Disclosure	\$16,869
					Trustee	\$3,500
					Administration	\$35,846
					Consultant	\$3,316

F. LOCAL OBLIGORS

			Purchase or	Loan Amount		Current Year	Delin	quency	
Type	<u>Issuer</u>	Date of Loan	Loan Amount	Outstanding	CDIAC Nbr	Admin Fees	Rate	Reported	Tax Type
Purchase	California Statewide Communities		\$12,240,000.00		2006-1329	\$41,066.13			
Purchase	California Statewide Communities		\$912,411.00		2006-1330	\$3,045.13			
Purchase	California Statewide Communities		\$1,661,672.00		2006-1331	\$2,664.16			
Purchase	California Statewide Communities		\$1,682,733.00		2006-1332	\$5,616.04			
Purchase	California Statewide Communities		\$2,518,184.00		2006-1333	\$8,481.97			
		Total	\$19,015,000.00	\$0.00					



<u>Date</u>	Amount(s)	Issuing Entity, County, Type of Debt, Purpose	Rating(s) Enhancmt	Type of Sale	f <u>Role Participant</u>	Maturity Date/ <u>Type</u>	<u>Interest</u>
10-19-2006	\$12,240,000	California Statewide Communities Development Authority Multiple CDIAC Number: 2006-1329 Special assessment bond Multiple Capital Improvements, Public Works Oaks Business Pk, Alameda Co AD No 06-01	NR	Neg	(BC) Orrick Herrington (TR) Wells Fargo Bank NA (UW) CSCDA	09-02-36 Comb	TIC: NIC:5.188

LOCAL OBLIGOR INFORMATION

A. FUND BALANCES		B. DELINQUENCY	C. TEETER PLAN
	Authority	•	

	Principal Amt	Minimum Bond	Capitalized	Bond Reserve	Reserve		
<u>Year</u>	Outstanding	Reserve	Interest	Fund	Fund (%)	Rate(%)	Teeter Plan Participant
11/12	\$11,375,000	\$0	\$0	\$0		0	N

<u>Issuing Authority</u>	CDIAC Nbr	Principal Amt
California Statewide Communities Development Authority	2006-1302	\$19,015,000.00



<u>Date</u>	Amount(s)	Issuing Entity, County, Type of Debt, Purpose	Rating(s) Enhancmt	Type of <u>Sale</u>	f <u>Role Participant</u>	Maturity Date/ <u>Type</u>	<u>Interest</u>
10-19-2006	\$912,411	California Statewide Communities Development Authority Multiple CDIAC Number: 2006-1330 Special assessment bond Multiple Capital Improvements, Public Works Parkside Villas, Contra Costa Co AD No 06-01	NR	Neg	(BC) Orrick Herrington (TR) Wells Fargo Bank NA (UW) CSCDA	09-02-36 Comb	TIC: NIC:5.188

LOCAL OBLIGOR INFORMATION

A. FUND BALANCES		B. DELINQUENCY	C. TEETER PLAN
	Authority	•	

Principal AmtMinimum BondCapitalizedBond ReserveReserveYearOutstandingReserveInterestFund (%)Rate(%)Teeter Plan Participant11/12\$849,115\$0\$0\$0N

D. AUTHORITY

Issuing AuthorityCDIAC NbrPrincipal AmtCalifornia Statewide Communities Development Authority2006-1302\$19,015,000.00

2012 MARKS ROOS FISCAL STATUS REPORT

<u>Date</u>	Amount(s)	Issuing Entity, County, Type of Debt, Purpose	Rating(s) Enhancmt	Type of <u>Sale</u>	Role Participant	Maturity Date/ <u>Type</u>	Interest
10-19-2006	\$1,661,672	California Statewide Communities Development Authority Multiple CDIAC Number: 2006-1331 Special assessment bond Multiple Capital Improvements, Public Works Washington Lofts, Pleasant Grove Mktpl Phase II, Lonetree Prof Ctr, Placer Co AD No 06-01 Refunding	NR	Neg	(BC) Orrick Herrington (TR) Wells Fargo Bank NA (UW) CSCDA	09-02-36 Comb	TIC: NIC:5.188

LOCAL OBLIGOR INFORMATION

A. FUND BA	ALANCES					B. DELINQUENCY	C. TEETER PLAN
					Authority	•	
	Principal Amt	Minimum Bond	Capitalized	Bond Reserve	Reserve		
<u>Year</u>	Outstanding	Reserve	<u>Interest</u>	Fund	Fund (%)	<u>Rate(%)</u>	Teeter Plan Participant
11/12	\$746,398	\$0	\$0	\$0		0	N

Issuing Authority	CDIAC Nbr	Principal Amt
California Statewide Communities Development Authority	2006-1302	\$19,015,000.00

2012 MARKS ROOS FISCAL STATUS REPORT

<u>Date</u>	Amount(s)	Issuing Entity, County, Type of Debt, Purpose	Rating(s) Enhancmt	Type of <u>Sale</u>	Role Participant	Maturity Date/ <u>Type</u>	<u>Interest</u>
10-19-2006	\$1,682,733	California Statewide Communities Development Authority Multiple CDIAC Number: 2006-1332 Special assessment bond Multiple Capital Improvements, Public Works Sheldon Crossing & Oaks Shp Ctr, Harbour Pt, Hampton Inn & Stes, Sacramento Co AD No 06-01	NR	Neg	(BC) Orrick Herrington (TR) Wells Fargo Bank NA (UW) CSCDA	09-02-36 Comb	TIC: NIC:5.188

LOCAL OBLIGOR INFORMATION

Issuing Authority

A. FUND BAI	LANCES				Authority	B. DELINQUENCY	C. TEETER PLAN
<u>Year</u>	Principal Amt Outstanding	Minimum Bond Reserve	Capitalized <u>Interest</u>	Bond Reserve <u>Fund</u>	Reserve Fund (%)	Rate(%)	Teeter Plan Participant
11/12	\$1,565,997	\$0	\$0	\$0		0	N
D. AUTHOR	ITY						

California Statewide Communities Development Authority

 CDIAC Nbr
 Principal Amt

 2006-1302
 \$19,015,000.00



<u>Date</u>	Amount(s)	Issuing Entity, County, Type of Debt, Purpose	Rating(s) Enhancmt	Type of Sale	f <u>Role Participant</u>	Maturity Date/ <u>Type</u>	<u>Interest</u>
10-19-2006	\$2,518,184	California Statewide Communities Development Authority Multiple CDIAC Number: 2006-1333 Special assessment bond Multiple Capital Improvements, Public Works Cummings Pk-Lofts/Townhomes & Pk Broadway, San Mateo Co AD No 06-01	NR	Neg	(BC) Orrick Herrington (TR) Wells Fargo Bank NA (UW) CSCDA	09-02-36 Comb	TIC: NIC:5.188

LOCAL OBLIGOR INFORMATION

A. FUND BALANCES		B. DELINQUENCY	C. TEETER PLAN
	Authority		

	Principal Amt	Minimum Bond	Capitalized	Bond Reserve	Reserve		
<u>Year</u>	Outstanding	Reserve	<u>Interest</u>	Fund	Fund (%)	Rate(%)	Teeter Plan Participant
11/12	\$2,273,491	\$0	\$0	\$0		0.72	N

Issuing Authority	CDIAC Nbr	Principal Amt
California Statewide Communities Development Authority	2006-1302	\$19,015,000.00

2012 MARKS ROOS FISCAL STATUS REPORT

<u>Date</u>	Amount(s)	Issuing Entity, County, Type of Debt, Purpose	Rating(s) Enhancmt	Type of <u>Sale</u>	Role Participant	Maturity Date/ <u>Type</u>	<u>Interest</u>
04-04-2007	\$87,475,699	California Statewide Communities Development Authority Multiple CDIAC Number: 2007-0201 Pension obligation bonds Insurance and Pension Funds Baldwin Pk, Marina, Oroville, Palm Springs, Paradise, Port Hueneme, San Marino, Seaside & Yuba City Ser A-1 & 2 Federally Taxable	S:AAA M:Aaa Ins	Neg	(BC) Orrick Herrington (EN) Ambac (TR) Wells Fargo Bank NA (UW) RBC Capital Mkts LLC	06-01-35 Comb	TIC: 5.778 NIC:

YEARLY FISCAL STATUS REPORT INFORMATION

A. FUND BALANCES	B. ISSUANCE FEE

	<u>Year</u> 11/12	Principal Amt Outstanding \$99,365,000	Minimum Bond Reserve \$0	Capitalized Interest \$0	Bond Reserve Fund \$0	<u>Issuance Cost</u> \$0	
C. TEETER PLAN		LAN	D. INVESTMENT CONTRACT (Current Year Only)		Only)	E. PROFESSIONAL SI	ERVICE FEE (Current Year Only)
			Maturity	Commission	Interest		Service
	Teeter Plan Par	rticipant	<u>Date</u>	<u>Amount</u>	<u>Earn</u>	Type of Service	<u>Amount</u>
	N			NR	NR	Trustee	\$22,500
						Issuing Agency	\$13,952

F. LOCAL OBLIGORS

			Purchase or	Loan Amount		Current Year	Delin	quency	
Type	<u>Issuer</u>	Date of Loan	Loan Amount	Outstanding	CDIAC Nbr	Admin Fees	Rate	Reported	Tax Type
Purchase	Baldwin Park		\$12,810,000.00		2007-0670				
Purchase	Marina		\$4,315,000.00		2007-0671				
Purchase	Oroville		\$7,260,000.00		2007-0672	\$909.75			
Purchase	Palm Springs		\$19,832,588.00		2007-0673				
Purchase	Paradise		\$10,918,154.00		2007-0674				
Purchase	Port Hueneme		\$10,679,956.00		2007-0675				
Purchase	San Marino		\$7,095,000.00		2007-0676				
Purchase	Seaside		\$6,880,000.00		2007-0677				
Purchase	Yuba City		\$7,685,000.00		2007-0678				
		Total	\$87,475,698.00	\$0.00					

2012 MARKS ROOS FISCAL STATUS REPORT

<u>Date</u>	Amount(s)	Issuing Entity, County, Type of Debt, Purpose	Rating(s) Enhancmt	Type of <u>Sale</u>	Role Participant	Maturity Date/ <u>Type</u>	Interest
04-04-2007	\$12,810,000	Baldwin Park Los Angeles CDIAC Number: 2007-0670 Pension obligation bonds Insurance and Pension Funds Series A-1 Federally Taxable	NR	Neg	(BC) Orrick Herrington (TR) Wells Fargo Bank NA (UW) CSCDA	06-01-18 Serial	TIC: 5.526 NIC:

LOCAL OBLIGOR INFORMATION

A. FUND BALANCES	B. DELINOUENCY	C. TEETER PLAN
A. FUND DALANCES	D. DELINQUENCI	C. IEETEKILAN

Authority

Reserve **Principal Amt Minimum Bond** Capitalized **Bond Reserve** Outstanding Reserve Interest Year **Fund** Fund (%) Rate(%) **Teeter Plan Participant** 11/12 \$8,695,000 \$0 \$0 \$0 N

<u>Issuing Authority</u>	CDIAC Nbr	Principal Amt
California Statewide Communities Development Authority	2007-0201	\$87,475,699.00

2012 MARKS ROOS FISCAL STATUS REPORT

<u>Date</u>	Amount(s)	Issuing Entity, County, Type of Debt, Purpose	Rating(s) Enhancmt	Type of <u>Sale</u>	Role Participant	Maturity Date/ <u>Type</u>	<u>Interest</u>
04-04-2007	\$4,315,000	Marina Monterey CDIAC Number: 2007-0671 Pension obligation bonds Insurance and Pension Funds Series A-1 Federally Taxable	NR	Neg	(BC) Marina (TR) Wells Fargo Bank NA (UW) CSCDA	06-01-19 Serial	TIC: 5.512 NIC:

LOCAL OBLIGOR INFORMATION

A. FUND BALANCES B.	DELINQUENCY	C. TEETER PLAN
----------------------	-------------	----------------

Authority

Reserve **Principal Amt Minimum Bond** Capitalized **Bond Reserve** Outstanding Reserve Interest Year **Fund** Fund (%) Rate(%) **Teeter Plan Participant** 11/12 \$2,920,000 \$0 \$0 \$0 N

<u>Issuing Authority</u>	<u>CDIAC Nbr</u>	Principal Amt
California Statewide Communities Development Authority	2007-0201	\$87,475,699.00

2012 MARKS ROOS FISCAL STATUS REPORT

<u>Date</u>	Amount(s)	Issuing Entity, County, Type of Debt, Purpose	Rating(s) Enhancmt	Type of <u>Sale</u>	Role Participant	Maturity Date/ <u>Type</u>	<u>Interest</u>
04-04-2007	\$7,260,000	Oroville Butte CDIAC Number: 2007-0672 Pension obligation bonds Insurance and Pension Funds Series A-1 Federally Taxable	NR	Neg	(BC) Orrick Herrington (TR) Wells Fargo Bank NA (UW) CSCDA	06-01-24 Serial	TIC: 5.585 NIC:

LOCAL OBLIGOR INFORMATION

A. FUND BALANCES	B. DELINQUENCY	C. TEETER PLAN
II. I CILD BILLIII (CED	 D. DELINQUENCI	C. ILLIER ILLI

Authority Reserve

Capitalized **Principal Amt Minimum Bond Bond Reserve** Outstanding Year Reserve **Interest Fund** Fund (%) Rate(%) **Teeter Plan Participant** 11/12 \$6,355,000 \$0 \$0 \$0 N

D. AUTHORITY

Issuing AuthorityCDIAC NbrPrincipal AmtCalifornia Statewide Communities Development Authority2007-0201\$87,475,699.00

2012 MARKS ROOS FISCAL STATUS REPORT

<u>Date</u>	Amount(s)	Issuing Entity, County, Type of Debt, Purpose	Rating(s) Enhancmt	Type of <u>Sale</u>	Role Participant	Maturity Date/ <u>Type</u>	<u>Interest</u>
04-04-2007	\$19,832,588	Palm Springs Riverside CDIAC Number: 2007-0673 Pension obligation bonds Insurance and Pension Funds Series A-1 & A-2 Federally Taxable	NR	Neg	(BC) Orrick Herrington (TR) Wells Fargo Bank NA (UW) CSCDA	06-01-35 Comb	TIC: 5.669 NIC:

LOCAL OBLIGOR INFORMATION

A. FUND BALANCES	B. DELINOUENCY	C. TEETER PLAN
A. FUND DALANCES	D. DELINQUENCI	C. IEETEKILAN

Authority

Reserve Capitalized **Principal Amt Minimum Bond Bond Reserve** Outstanding **Year** Reserve **Interest Fund** Fund (%) Rate(%) **Teeter Plan Participant** 11/12 \$19,183,440 \$0 \$0 \$0 N

D. AUTHORITY

Issuing AuthorityCDIAC NbrPrincipal AmtCalifornia Statewide Communities Development Authority2007-0201\$87,475,699.00

2012 MARKS ROOS FISCAL STATUS REPORT

<u>Date</u>	Amount(s)	Issuing Entity, County, Type of Debt, Purpose	Rating(s) Enhancmt	Type of <u>Sale</u>	Role Participant	Maturity Date/ <u>Type</u>	<u>Interest</u>
04-04-2007	\$10,918,154	Paradise Butte CDIAC Number: 2007-0674 Pension obligation bonds Insurance and Pension Funds Series A-2 Federally Taxable	NR	Neg	(BC) Orrick Herrington (TR) Wells Fargo Bank NA (UW) CSCDA	06-01-31 Serial	TIC: 5.714 NIC:

LOCAL OBLIGOR INFORMATION

A. FUND BALANCES	B. DELINOUENCY	C. TEETER PLAN
INT CITE BILLINGED	Di Deen Que no 1	O. ILLIER I LIN

Authority

Reserve **Principal Amt Minimum Bond** Capitalized **Bond Reserve** Outstanding Reserve Interest Year **Fund** Fund (%) Rate(%) **Teeter Plan Participant** 11/12 \$9,009,980 \$0 \$0 \$0 N

<u>Issuing Authority</u>	<u>CDIAC Nbr</u>	Principal Amt
California Statewide Communities Development Authority	2007-0201	\$87,475,699.00

2012 MARKS ROOS FISCAL STATUS REPORT

<u>Date</u>	Amount(s)	Issuing Entity, County, Type of Debt, Purpose	Rating(s) Enhancmt	Type of Sale	Role Participant	Maturity Date/ <u>Type</u>	<u>Interest</u>
04-04-2007	\$10,679,956	Port Hueneme Ventura CDIAC Number: 2007-0675 Pension obligation bonds Insurance and Pension Funds Series A-1 & A-2 Federally Taxable	NR	Neg	(BC) Orrick Herrington (TR) Wells Fargo Bank NA (UW) CSCDA	06-01-35 Serial	TIC: 5.707 NIC:

LOCAL OBLIGOR INFORMATION

A. FUND BALANCES B.	DELINQUENCY	C. TEETER PLAN
----------------------	-------------	----------------

Authority

Reserve Principal Amt Outstanding **Minimum Bond** Capitalized **Bond Reserve** Reserve Interest Year **Fund** Fund (%) Rate(%) **Teeter Plan Participant** 11/12 \$8,094,067 \$0 \$0 \$0 N

<u>Issuing Authority</u>	CDIAC Nbr	Principal Amt
California Statewide Communities Development Authority	2007-0201	\$87,475,699.00

2012 MARKS ROOS FISCAL STATUS REPORT

<u>Date</u>	Amount(s)	Issuing Entity, County, Type of Debt, Purpose	Rating(s) Enhancmt	Type of Sale	Role Participant	Maturity Date/ <u>Type</u>	<u>Interest</u>
04-04-2007	\$7,095,000	San Marino Los Angeles CDIAC Number: 2007-0676 Pension obligation bonds Insurance and Pension Funds Series A-1 Federally Taxable	NR	Neg	(BC) Orrick Herrington (TR) Wells Fargo Bank NA (UW) CSCDA	06-01-24 Serial	TIC: 5.542 NIC:

LOCAL OBLIGOR INFORMATION

A. FUND BALANCES	B. DELINQUENCY	C. TEETER PLAN
THE CITE DITERRICED	D. DEBINQUENCE	C. ILLIER IL

Authority

Reserve **Principal Amt Minimum Bond** Capitalized **Bond Reserve** Outstanding Reserve Interest Year **Fund** Fund (%) Rate(%) **Teeter Plan Participant** 11/12 \$5,975,000 \$0 \$0 \$0

<u>Issuing Authority</u>	<u>CDIAC Nbr</u>	Principal Amt
California Statewide Communities Development Authority	2007-0201	\$87,475,699.00

2012 MARKS ROOS FISCAL STATUS REPORT

<u>Date</u>	Amount(s)	Issuing Entity, County, Type of Debt, Purpose	Rating(s) Enhancmt	Type of <u>Sale</u>	Role Participant	Maturity Date/ <u>Type</u>	<u>Interest</u>
04-04-2007	\$6,880,000	Seaside Monterey CDIAC Number: 2007-0677 Pension obligation bonds Insurance and Pension Funds Series A-1 Federally Taxable	NR	Neg	(BC) Orrick Herrington (TR) Wells Fargo Bank NA (UW) CSCDA	06-01-25 Serial	TIC: 5.574 NIC:

LOCAL OBLIGOR INFORMATION

A. FUND BALANCES	B. DELINOUENCY	C. TEETER PLAN
INT CITE BILLINGED	Di Deen Que no 1	O. ILLIER I LIN

Authority

Reserve **Principal Amt Minimum Bond** Capitalized **Bond Reserve** Outstanding Reserve Interest Year **Fund** Fund (%) Rate(%) **Teeter Plan Participant** 11/12 \$6,200,000 \$0 \$0 \$0 N

<u>Issuing Authority</u>	<u>CDIAC Nbr</u>	Principal Amt
California Statewide Communities Development Authority	2007-0201	\$87,475,699.00

2012 MARKS ROOS FISCAL STATUS REPORT

<u>Date</u>	Amount(s)	Issuing Entity, County, Type of Debt, Purpose	Rating(s) Enhancmt	Type of <u>Sale</u>	Role Participant	Maturity Date/ <u>Type</u>	<u>Interest</u>
04-04-2007	\$7,685,000	Yuba City Sutter CDIAC Number: 2007-0678 Pension obligation bonds Insurance and Pension Funds Series A-1 Federally Taxable	NR	Neg	(BC) Orrick Herrington (TR) Wells Fargo Bank NA (UW) CSCDA	06-01-17 Serial	TIC: 5.506 NIC:

LOCAL OBLIGOR INFORMATION

A. FUND BALANCES	B. DELINOUENCY	C. TEETER PLAN
THE CITE BILLINGES	D. DELLI, QUE, TO I	OT TEETER TEIT

Authority

Reserve **Principal Amt Minimum Bond** Capitalized **Bond Reserve** Outstanding Reserve Interest **Fund** Year Fund (%) Rate(%) **Teeter Plan Participant** 11/12 \$4,770,000 \$0 \$288,033 \$0 N

<u>Issuing Authority</u>	<u>CDIAC Nbr</u>	Principal Amt
California Statewide Communities Development Authority	2007-0201	\$87,475,699.00

2012 MARKS ROOS FISCAL STATUS REPORT

<u>Date</u>	Amount(s)	Issuing Entity, County, Type of Debt, Purpose	Rating(s) Enhancmt	Type of <u>Sale</u>	Role Participant	Maturity Date/ <u>Type</u>	<u>Interest</u>
05-17-2007	\$25,545,000	California Statewide Communities Development Authority Multiple CDIAC Number: 2007-0721 Revenue bond Multiple Capital Improvements, Public Works Sonoma, Sacramento, Contra Costa, Placer, El Dorado & Alameda Counties Refunding	NR	Neg	(BC) Orrick Herrington (TR) Wells Fargo Bank NA (UW) RBC Capital Mkts LLC	09-02-37 Comb	TIC: NIC:5.057

YEARLY FISCAL STATUS REPORT INFORMATION

	B. ISSUANCE FEE
A. FUND BALANCES	D. ISSUANCE FEE

<u>Year</u> 11/12	Principal Amt Outstanding \$23,130,000	Minimum Bond <u>Reserve</u> \$1,615,530	Capitalized Interest \$0	Bond Reserve <u>Fund</u> \$1,531,865	<u>Issuance Cost</u> \$0			
C. TEETER I	PLAN	D. INVESTMENT CONTRACT (Current Year Only)			E. PROFESSIONAL SERVICE FEE (Current Year Only)			
		Maturity	Commission	Interest		Service		
Teeter Plan Pa	articipant	<u>Date</u>	<u>Amount</u>	<u>Earn</u>	Type of Service	<u>Amount</u>		
N			NR	NR	County Government	\$7,035		
					Disclosure	\$23,208		
					Trustee	\$3,500		
					Administration	\$51,715		
					Consultant	\$3,696		

F. LOCAL OBLIGORS

		Purchase or Loan Amount			Current Year Delinquency		iquency	
<u>Type</u>	<u>Issuer</u> <u>Date o</u>	f Loan Amount	Outstanding	CDIAC Nbr	Admin Fees	Rate	Reported	Tax Type
Purchase	California Statewide Communities	\$6,193,404.00		2007-0715	\$22,122.93			
Purchase	California Statewide Communities	\$689,153.00		2007-0716				
Purchase	California Statewide Communities	\$1,250,830.00		2007-0717	\$4,467.98			
Purchase	California Statewide Communities	\$3,993,756.00		2007-0718	\$14,496.86			
Purchase	California Statewide Communities	\$12,281,426.00		2007-0719	\$43,869.43			
Purchase	California Statewide Communities	\$1,136,431.00		2007-0720	\$4,196.55			
	Total	\$25,545,000.00	\$0.00					
Purchase Purchase Purchase	California Statewide Communities	\$689,153.00 \$1,250,830.00 \$3,993,756.00 \$12,281,426.00 \$1,136,431.00	\$0.00	2007-0716 2007-0717 2007-0718 2007-0719	\$4,467.98 \$14,496.86 \$43,869.43			

A - 1368

2012 MARKS ROOS FISCAL STATUS REPORT

MISCELLANEOUS

The following Issue(s) have Retired 2007-0716 on 6-30-2008 on the 07/08 Calendar.



<u>Date</u>	Amount(s)	Issuing Entity, County, Type of Debt, Purpose	Rating(s) Enhancmt	Type of <u>Sale</u>	Role Participant	Maturity Date/ <u>Type</u>	<u>Interest</u>
05-17-2007	\$6,193,404	California Statewide Communities Development Authority Multiple CDIAC Number: 2007-0715 Special assessment bond Multiple Capital Improvements, Public Works Sonoma County AD No 07-01	NR	Neg	(BC) Orrick Herrington (TR) Wells Fargo Bank NA (UW) CSCDA	09-02-37 Comb	TIC: NIC:5.057

LOCAL OBLIGOR INFORMATION

A. FUND BALANCES		B. DELINQUENCY	C. TEETER PLAN
	Authority		

	Principal Amt	Minimum Bond	Capitalized	Bond Reserve	Reserve		
<u>Year</u>	Outstanding	Reserve	Interest	Fund	Fund (%)	Rate(%)	Teeter Plan Participant
11/12	\$5,772,752	\$0	\$0	\$0		0	N

Issuing Authority	CDIAC Nbr	Principal Amt
California Statewide Communities Development Authority	2007-0721	\$25,545,000.00

2012 MARKS ROOS FISCAL STATUS REPORT

<u>Date</u>	Amount(s)	Issuing Entity, <u>County, Type of Debt, Purpose</u>	Rating(s) Enhancmt	Type of <u>Sale</u>	Role Participant	Maturity Date/ <u>Type</u>	<u>Interest</u>
05-17-2007	\$1,250,830	California Statewide Communities Development Authority Multiple CDIAC Number: 2007-0717 Special assessment bond Multiple Capital Improvements, Public Works Contra Costa County AD No 07-01 Refunding	NR	Neg	(BC) Orrick Herrington (TR) Wells Fargo Bank NA (UW) CSCDA	09-02-37 Comb	TIC: NIC:5.057

LOCAL OBLIGOR INFORMATION

A. FUND BALANCES						B. DELINQUENCY	C. TEETER PLAN
	Principal Amt	Minimum Bond	Capitalized	Bond Reserve	Authority Reserve		
<u>Year</u>	Outstanding	Reserve	<u>Interest</u>	Fund	Fund (%)	Rate(%)	Teeter Plan Participant
11/12	\$1,145,874	\$0	\$0	\$0		0	N

Issuing Authority	CDIAC Nbr	Principal Amt
California Statewide Communities Development Authority	2007-0721	\$25,545,000.00



<u>Date</u>	Amount(s)	Issuing Entity, County, Type of Debt, Purpose	Rating(s) Enhancmt	Type of Sale	f <u>Role Participant</u>	Maturity Date/ <u>Type</u>	<u>Interest</u>
05-17-2007	\$3,993,756	California Statewide Communities Development Authority Multiple CDIAC Number: 2007-0718 Special assessment bond Multiple Capital Improvements, Public Works Placer County AD No 07-01	NR	Neg	(BC) Orrick Herrington (TR) Wells Fargo Bank NA (UW) CSCDA	09-02-27 Comb	TIC: NIC:5.057

LOCAL OBLIGOR INFORMATION

A. FUND BALANCES		B. DELINQUENCY	C. TEETER PLAN
	Authority		

	Principal Amt	Minimum Bond	Capitalized	Bond Reserve	Reserve		
<u>Year</u>	Outstanding	Reserve	Interest	Fund	Fund (%)	<u>Rate(%)</u>	Teeter Plan Participant
11/12	\$3,707,502	\$0	\$0	\$0		0	N

<u>Issuing Authority</u>	CDIAC Nbr	Principal Amt
California Statewide Communities Development Authority	2007-0721	\$25,545,000.00

2012 MARKS ROOS FISCAL STATUS REPORT

<u>Date</u>	Amount(s)	Issuing Entity, County, Type of Debt, Purpose	Rating(s) Enhancmt	Type of Sale	f <u>Role Participant</u>	Maturity Date/ <u>Type</u>	<u>Interest</u>
05-17-2007	\$12,281,426	California Statewide Communities Development Authority Multiple CDIAC Number: 2007-0719 Special assessment bond Multiple Capital Improvements, Public Works El Dorado County AD No 07-01	NR	Neg	(BC) Orrick Herrington (TR) Wells Fargo Bank NA (UW) CSCDA	09-02-37 Comb	TIC: NIC:5.057

LOCAL OBLIGOR INFORMATION

A. FUND BALANCES		B. DELINQUENCY	C. TEETER PLAN
	Authority		

	Principal Amt	Minimum Bond	Capitalized	Bond Reserve	Reserve		
<u>Year</u>	Outstanding	Reserve	<u>Interest</u>	Fund	Fund (%)	Rate(%)	Teeter Plan Participant
11/12	\$11,447,280	\$0	\$0	\$0		0	N

Issuing Authority	CDIAC Nbr	Principal Amt
California Statewide Communities Development Authority	2007-0721	\$25,545,000.00



		Issuing Entity,	Rating(s)	Type of		Maturity Date/	•
<u>Date</u>	Amount(s)	County, Type of Debt, Purpose	Enhancmt	<u>Sale</u>	Role Participant	<u>Type</u>	Interest
05-17-2007	\$1,136,431	California Statewide Communities Development Authority Multiple CDIAC Number: 2007-0720 Special assessment bond Multiple Capital Improvements, Public Works Alameda County AD No 07-01	NR	Neg	(BC) Orrick Herrington (TR) Wells Fargo Bank NA (UW) CSCDA	09-02-37 Comb	TIC: NIC:5.057

LOCAL OBLIGOR INFORMATION

A. FUND BALANCES		B. DELINQUENCY	C. TEETER PLAN
	Authority	•	

Capitalized Reserve **Bond Reserve Principal Amt** Minimum Bond <u>Year</u> 11/12 Outstanding Interest \$0 **Fund** \$0 Rate(%) **Teeter Plan Participant** Reserve Fund (%) \$1,059,245 N 1.54

D. AUTHORITY

Issuing AuthorityCDIAC NbrPrincipal AmtCalifornia Statewide Communities Development Authority2007-0721\$25,545,000.00



<u>Date</u>	Amount(s)	Issuing Entity, County, Type of Debt, Purpose	Rating(s) Enhancmt	Type of Sale	f <u>Role Participant</u>	Maturity Date/ <u>Type</u>	<u>Interest</u>
11-07-2007	\$10,460,000	California Statewide Communities Development Authority Multiple CDIAC Number: 2007-1554 Revenue bond Multiple Capital Improvements, Public Works El Dorado/Placer/Sacramento/San Diego & San Mateo Counties AD No 07-02	NR	Neg	(BC) Orrick Herrington (TR) Wells Fargo Bank NA (UW) RBC Capital Mkts LLC	09-02-37 Comb	TIC: NIC: 6.154

YEARLY FISCAL STATUS REPORT INFORMATION

A. FUND BALANCES	B. ISSUANCE FEE

<u>Year</u> 11/12	Principal Amt Outstanding \$7,035,000	Minimum Bond Reserve \$557,211	Capitalized <u>Interest</u> \$0	Bond Reserve Fund \$589,162	<u>Issuance Cost</u> \$0		
C. TEETER I	PLAN	D. INVESTMENT CONTRACT (Current Year Only)			E. PROFESSIONAL SERVICE FEE (Current Year Only)		
		Maturity	Commission	Interest		Service	
Teeter Plan Pa	articipant	<u>Date</u>	Amount	<u>Earn</u>	Type of Service	<u>Amount</u>	
N			NR	NR	County Government	\$2,068	
					Disclosure	\$7,463	
					Trustee	\$3,500	
					Administration	\$16,229	
					Consultant	\$3,180	

F. LOCAL OBLIGORS

			Purchase or	Loan Amount		Current Year	Delin	quency	
Type	<u>Issuer</u>	Date of Loan	Loan Amount	Outstanding	CDIAC Nbr	Admin Fees	Rate	Reported	Tax Type
Purchase	California Statewide Communities		\$390,487.00		2007-1549	\$1,064.86			
Purchase	California Statewide Communities		\$4,910,149.00		2007-1550	\$9,842.37			
Purchase	California Statewide Communities		\$1,447,538.00		2007-1551	\$6,062.16			
Purchase	California Statewide Communities		\$1,131,679.00		2007-1552	\$4,939.19			
Purchase	California Statewide Communities		\$2,580,146.00		2007-1553	\$10,531.80			
		Total	\$10,459,999.00	\$0.00					



<u>Date</u>	Amount(s)	Issuing Entity, County, Type of Debt, Purpose	Rating(s) Enhancmt	Type of <u>Sale</u>	Role Participant	Maturity Date/ <u>Type</u>	<u>Interest</u>
11-07-2007	\$390,487	California Statewide Communities Development Authority Multiple CDIAC Number: 2007-1549 Special assessment bond Multiple Capital Improvements, Public Works Estena El Dorado Co AD No 07-02	NR	Neg	(BC) Orrick Herrington (TR) Wells Fargo Bank NA (UW) CSCDA	09-02-37 Comb	TIC: NIC:6.154

LOCAL OBLIGOR INFORMATION

A. FUND BALANCES		B. DELINQUENCY	C. TEETER PLAN
	Authority	•	

	Principal Amt	Minimum Bond	Capitalized	Bond Reserve	Reserve		
<u>Year</u>	Outstanding	Reserve	<u>Interest</u>	Fund	Fund (%)	Rate(%)	Teeter Plan Participant
11/12	\$222,195	\$0	\$0	\$0		0	N

D. AUTHORITY

Issuing Authority	CDIAC Nbr	Principal Amt
California Statewide Communities Development Authority	2015-1192	\$29,195,000.00

LOCAL OBLIGOR INFORMATION

A. FUND BALANCES	Authority	B. DELINQUENCY	C. TEETER PLAN
	Authority		

				Author
Principal Amt	Minimum Bond	Capitalized	Bond Reserve	Reserve

	i i incipai Aint	Millimum Dona	Capitanzcu	Dona Reserve			
<u>Year</u>	Outstanding	Reserve	Interest	Fund	Fund (%)	Rate(%)	Teeter Plan Participant
11/12	\$222,195	\$0	\$0	\$0		0	N

D. AUTHORITY

<u>Issuing Authority</u>	CDIAC Nbr	Principal Amt
California Statewide Communities Development Authority	2007-1554	\$10,460,000.00

MISCELLANEOUS

Issue 2007-1554 will be removed from issue 2007-1549 on the 15/16 MKR Calendar after it's been published.

2012 MARKS ROOS FISCAL STATUS REPORT

<u>Date</u>	Amount(s)	Issuing Entity, County, Type of Debt, Purpose	Rating(s) Enhancmt	Type of <u>Sale</u>	Role Participant	Maturity Date/ <u>Type</u>	<u>Interest</u>
11-07-2007	\$4,910,149	California Statewide Communities Development Authority Multiple CDIAC Number: 2007-1550 Special assessment bond Multiple Capital Improvements, Public Works Citadel Dental, Vineyard Pointe & Coastal/KMS Commerce & Corp Ctr, Placer Co AD No 07-02	NR	Neg	(BC) Orrick Herrington (TR) Wells Fargo Bank NA (UW) CSCDA	09-02-37 Comb	TIC: NIC:6.154

LOCAL OPLICOD INFORMATION

LOCAL OBLI	GOR INFORMATION	1								
A. FUND BALANCES					Authority	B. DELINQUENCY	C. TEETER PLAN			
<u>Year</u> 11/12	Principal Amt Outstanding \$2,300,133	Minimum Bond Reserve \$0	Capitalized <u>Interest</u> \$0	Bond Reserve Fund \$0	Reserve Fund (%)	Rate(%) 22.05	<u>Teeter Plan Participant</u> N			
D. AUTHOR	D. AUTHORITY									
Issuing Autho	<u>ority</u>			CDIAC Nbr	Principa	<u>l Amt</u>				
California State	wide Communities Dev	elopment Authority		2015-1192	\$29,195,000.00					
LOCAL OBLI	GOR INFORMATION	1								
A. FUND BALANCES				Authority	B. DELINQUENCY	C. TEETER PLAN				
	Principal Amt	Minimum Bond	Capitalized	Bond Reserve	Reserve	D . (0()				
<u>Year</u>	Outstanding	Reserve	<u>Interest</u>	Fund	Fund (%)	Rate(%)	Teeter Plan Participant			
11/12	\$2,300,133	\$0	\$0	\$0		22.05	N			

D. AUTHORITY

Issuing Authority CDIAC Nbr Principal Amt California Statewide Communities Development Authority 2007-1554 \$10,460,000.00

2012 MARKS ROOS FISCAL STATUS REPORT

MISCELLANEOUS

Issue 2007-1554 will be removed from issue 2007-1550 on the 15/16 MKR Calendar after it's been published.

2012 MARKS ROOS FISCAL STATUS REPORT

<u>Date</u>	Amount(s)	Issuing Entity, County, Type of Debt, Purpose	Rating(s) Enhancmt	Type of <u>Sale</u>	Role Participant	Maturity Date/ <u>Type</u>	<u>Interest</u>
11-07-2007	\$1,447,538	California Statewide Communities Development Authority Multiple CDIAC Number: 2007-1551 Special assessment bond Multiple Capital Improvements, Public Works Parker Indus Ctr & Venture Commerce Ctr Elk Grove, Sacramento Co AD No 07-02	NR	Neg	(BC) Orrick Herrington (TR) Wells Fargo Bank NA (UW) CSCDA	09-02-37 Comb	TIC: NIC:6.154

LOCAL OBL	LOCAL OBLIGOR INFORMATION									
A. FUND BALANCES					Authority	B. DELINQUENCY	C. TEETER PLAN			
<u>Year</u> 11/12	Principal Amt Outstanding \$974,728	Minimum Bond Reserve \$0	Capitalized Interest \$0	Bond Reserve Fund \$0	Reserve Fund (%)	<u>Rate(%)</u>	<u>Teeter Plan Participant</u> N			
D. AUTHOI	D. AUTHORITY									
<u>Issuing Authority</u>				CDIAC Nbr	Principa	<u>l Amt</u>				
California State	ewide Communities Dev	elopment Authority		2015-1192	\$29,195,000.00					
LOCAL OBL	IGOR INFORMATION	N								
A. FUND BALANCES				Authority	B. DELINQUENCY	C. TEETER PLAN				
<u>Year</u>	Principal Amt Outstanding	Minimum Bond Reserve	Capitalized Interest	Bond Reserve <u>Fund</u>	Reserve Fund (%)	Rate(%)	Teeter Plan Participant			
11/12	\$974,728	\$0	\$0	\$0		0	N			

D. AUTHORITY

Issuing AuthorityCDIAC NbrPrincipal AmtCalifornia Statewide Communities Development Authority2007-1554\$10,460,000.00

2012 MARKS ROOS FISCAL STATUS REPORT

MISCELLANEOUS

Issue 2007-1554 will be removed from issue 2007-1551 on the 15/16 MKR Calendar after it's been published.

2012 MARKS ROOS FISCAL STATUS REPORT

<u>Date</u>	Amount(s)	Issuing Entity, County, Type of Debt, Purpose	Rating(s) Enhancmt	Type of <u>Sale</u>	Role Participant	Maturity Date/ <u>Type</u>	<u>Interest</u>
11-07-2007	\$1,131,679	California Statewide Communities Development Authority Multiple CDIAC Number: 2007-1552 Special assessment bond Multiple Capital Improvements, Public Works Otay Mesa, San Diego Co AD No 07-02 Refunding	NR	Neg	(BC) Orrick Herrington (TR) Wells Fargo Bank NA (UW) CSCDA	09-02-37 Comb	TIC: NIC:6.154

LOCAL OBLIGOR INFORMATION

California Statewide Communities Development Authority

	, , , , , , , , , , , , , , , , , , , ,									
A. FUND BALANCES					Authority	B. DELINQUENCY	C. TEETER PLAN			
<u>Year</u> 11/12	Principal Amt Outstanding \$1,078,666	Minimum Bond Reserve \$0	Capitalized <u>Interest</u> \$0	Bond Reserve Fund \$0	Reserve Fund (%)	<u>Rate(%)</u> 1.19	<u>Teeter Plan Participant</u> N			
D. AUTHORI	TY									
<u>Issuing Authority</u>				CDIAC Nbr	Principal	lAmt				
California Statewide Communities Development Authority				2015-1192	\$29,195,0	000.00	0.00			
LOCAL OBLIG	GOR INFORMATION									
A. FUND BAI	LANCES				Authority	B. DELINQUENCY	C. TEETER PLAN			
<u>Year</u> 11/12	Principal Amt Outstanding \$1,078,666	Minimum Bond <u>Reserve</u> \$0	Capitalized Interest \$0	Bond Reserve Fund \$0	Reserve Fund (%)	Rate(%) 1.19	<u>Teeter Plan Participant</u> N			
D. AUTHORI	TY									
Issuing Authority				CDIAC Nbr	<u>Principal</u>	l Amt				

2007-1554

\$10,460,000.00

2012 MARKS ROOS FISCAL STATUS REPORT

MISCELLANEOUS

Issue 2007-1554 will be removed from issue 2007-1552 on the 15/16 MKR Calendar after it's been published.



<u>Date</u>	Amount(s)	Issuing Entity, County, Type of Debt, Purpose	Rating(s) Enhancmt	Type of <u>Sale</u>	Role Participant	Maturity Date/ <u>Type</u>	Interest
11-07-2007	\$2,580,146	California Statewide Communities Development Authority Multiple CDIAC Number: 2007-1553 Special assessment bond Multiple Capital Improvements, Public Works Pulgas Ave, San Mateo Co AD No 07-02	NR	Neg	(BC) Orrick Herrington (TR) Wells Fargo Bank NA (UW) CSCDA	09-02-37 Comb	TIC: NIC:6.154

LOCAL OBLIGOR INFORMATION

A. FUND BALANCES		B. DELINQUENCY	C. TEETER PLAN
	Authority		

	Principal Amt	Minimum Bond	Capitalized	Bond Reserve	Reserve		
<u>Year</u>	Outstanding	Reserve	Interest	Fund	Fund (%)	Rate(%)	Teeter Plan Participant
11/12	\$2,459,279	\$0	\$0	\$0		0	N

D. AUTHORITY

 Issuing Authority
 CDIAC Nbr
 Principal Amt

 California Statewide Communities Development Authority
 2015-1192
 \$29,195,000.00

LOCAL OBLIGOR INFORMATION

A. FUND BALANCES	B. DELINQUENCY	C. TEETER PLAN

Authority
Reserve

Reserve **Principal Amt Minimum Bond** Capitalized **Bond Reserve** Outstanding <u>Interest</u> <u>Year</u> Reserve **Fund** Fund (%) Rate(%) **Teeter Plan Participant** 11/12 \$2,459,279 \$0 \$0 \$0 Ν

D. AUTHORITY

Issuing AuthorityCDIAC NbrPrincipal AmtCalifornia Statewide Communities Development Authority2007-1554\$10,460,000.00

MISCELLANEOUS

Issue 2007-1554 will be removed from issue 2007-1553 on the 15/16 MKR Calendar after it's been published.



<u>Date</u>	Amount(s)	Issuing Entity, County, Type of Debt, Purpose	Rating(s) Enhancmt	Type of Sale	f <u>Role Participant</u>	Maturity Date/ <u>Type</u>	<u>Interest</u>
06-19-2008	\$21,805,000	California Statewide Communities Development Authority Multiple CDIAC Number: 2008-0706 Revenue bond Multiple Capital Improvements, Public Works Alameda/Contra Costa/El Dorado/Napa/Placer/Sacramento & Yolo Counties	NR	Neg	(BC) Orrick Herrington (TR) Wells Fargo Bank NA (UW) RBC Capital Mkts LLC	09-02-38 Comb	TIC: NIC:6.613

YEARLY FISCAL STATUS REPORT INFORMATION

A. FUND BALANCES	B. ISSUANCE FEE

	Principal Amt	Minimum Bond	Capitalized	Bond Reserve			
<u>Year</u>	Outstanding	Reserve	<u>Interest</u>	<u>Fund</u>	Issuance Cost		
11/12	\$17,680,000	\$1,398,021	\$0	\$1,373,743	\$0		
C. TEETER PLAN		D. INVESTMENT (D. INVESTMENT CONTRACT (Current Year Only)		E. PROFESSIONAL SERVICE FEE (Current Year Only)		
		Maturity	Commission	Interest		Service	
Teeter Plan P	articipant	<u>Date</u>	<u>Amount</u>	<u>Earn</u>	Type of Service	<u>Amount</u>	
N			NR	NR	County Government	\$3,769	
					Disclosure	\$17,726	
					Trustee	\$3,500	
					Administration	\$46,294	
					Consultant	\$2,691	

F. LOCAL OBLIGORS

			Purchase or	Loan Amount		Current Year	Delin	quency	
Type	<u>Issuer</u>	Date of Loan	Loan Amount	Outstanding	CDIAC Nbr	Admin Fees	Rate	Reported	Tax Type
Purchase	California Statewide Communities		\$1,104,031.00		2008-0697	\$4,424.55			
Purchase	California Statewide Communities		\$6,519,038.00		2008-0698	\$26,125.87			
Purchase	California Statewide Communities		\$1,136,758.00		2008-0699	\$4,632.02			
Purchase	California Statewide Communities		\$465,856.00		2008-0700	\$1,866.97			
Purchase	California Statewide Communities		\$5,977,848.00		2008-0701	\$10,473.83			
Purchase	California Statewide Communities		\$2,349,262.00		2008-0702	\$9,414.96			
Purchase	California Statewide Communities		\$4,252,207.00		2008-0703	\$17,041.26			
		Total	\$21,805,000.00	\$0.00					



<u>Date</u>	Amount(s)	Issuing Entity, County, Type of Debt, Purpose	Rating(s) Enhancmt	Type of <u>Sale</u>	Role Participant	Maturity Date/ <u>Type</u>	<u>Interest</u>
06-19-2008	\$1,104,031	California Statewide Communities Development Authority Multiple CDIAC Number: 2008-0697 Special assessment bond Multiple Capital Improvements, Public Works Alameda Co AD No 08-01A	NR	Neg	(BC) Orrick Herrington (TR) Wells Fargo Bank NA (UW) CSCDA	09-02-38 Comb	TIC: NIC:6.613

LOCAL OBLIGOR INFORMATION

A. FUND BAL	ANCES					B. DELINQUENCY	C. TEETER PLAN
					Authority	_	
	Principal Amt	Minimum Bond	Capitalized	Bond Reserve	Reserve		

Year Outstanding Reserve <u>Interest</u> **Fund** Fund (%) Rate(%) **Teeter Plan Participant** 11/12 \$1,058,209

D. AUTHORITY

Issuing Authority CDIAC Nbr Principal Amt California Statewide Communities Development Authority 2015-1192 \$29,195,000.00

LOCAL OBLIGOR INFORMATION

A. FUND BAI	LANCES				Authority	B. DELINQUENCY	C. TEETER PLAN
<u>Year</u> 11/12	Principal Amt Outstanding \$1,058,209	Minimum Bond <u>Reserve</u> \$0	Capitalized <u>Interest</u> \$0	Bond Reserve Fund \$0	Reserve Fund (%)	<u>Rate(%)</u> 0	<u>Teeter Plan Participant</u> N

D. AUTHORITY

<u>Issuing Authority</u>	CDIAC Nbr	Principal Amt
California Statewide Communities Development Authority	2008-0706	\$21,805,000.00

MISCELLANEOUS

Issue 2008-0706 will be removed from issue 2008-0697 on the 15/16 MKR Calendar after it's been published.



<u>Date</u>	Amount(s)	Issuing Entity, County, Type of Debt, Purpose	Rating(s) Enhancmt	Type of Sale	f <u>Role Participant</u>	Maturity Date/ <u>Type</u>	Interest
06-19-2008	\$6,519,038	California Statewide Communities Development Authority Multiple CDIAC Number: 2008-0698 Special assessment bond Multiple Capital Improvements, Public Works Contra Costa Co AD No 08-01	NR	Neg	(BC) Orrick Herrington (TR) Wells Fargo Bank NA (UW) CSCDA	09-02-38 Comb	TIC: NIC:6.613

LOCAL OBLIGOR INFORMATION

A. FUND BALANCES		B. DELINOUENCY	C. TEETER PLAN
	Authority		
	T		

	Principal Amt	Minimum Bond	Capitalized	Bond Reserve	Reserve		
<u>Year</u>	Outstanding	Reserve	<u>Interest</u>	Fund	Fund (%)	Rate(%)	Teeter Plan Participant
11/12	\$6,248,471	\$0	\$0	\$0		0	N

D. AUTHORITY

Issuing Authority	CDIAC Nbr	Principal Amt
California Statewide Communities Development Authority	2015-1192	\$29,195,000.00

LOCAL OBLIGOR INFORMATION

A. FUND BALANCES						B. DELINQUENCY	C. TEETER PLAN
	Principal Amt	Minimum Bond	Capitalized	Bond Reserve	Reserve		
<u>Year</u>	Outstanding	Reserve	<u>Interest</u>	Fund	Fund (%)	<u>Rate(%)</u>	Teeter Plan Participant
11/12	\$6,248,471	\$0	\$0	\$0		0	N

D. AUTHORITY

<u>Issuing Authority</u>	CDIAC Nbr	Principal Amt
California Statewide Communities Development Authority	2008-0706	\$21,805,000.00

MISCELLANEOUS

Issue 2008-0706 will be removed from issue 2008-0698 on the 15/16 MKR Calendar after it's been published.



<u>Date</u>	Amount(s)	Issuing Entity, County, Type of Debt, Purpose	Rating(s) Enhancmt	Type of <u>Sale</u>	Role Participant	Maturity Date/ <u>Type</u>	<u>Interest</u>
06-19-2008	\$1,136,758	California Statewide Communities Development Authority Multiple CDIAC Number: 2008-0699 Special assessment bond Multiple Capital Improvements, Public Works El Dorado Co AD No 08-01	NR	Neg	(BC) Orrick Herrington (TR) Wells Fargo Bank NA (UW) CSCDA	09-02-38 Comb	TIC: NIC:6.613

LOCAL OBLIGOR INFORMATION

Outstanding

A. FUND BALANCES		B. DELINQUENCY	C. TEETER PLAN
	Authority	•	

Reserve **Principal Amt** Minimum Bond Capitalized **Bond Reserve**

Reserve

Rate(%) Fund (%) **Teeter Plan Participant** Ν

<u>Year</u> **Fund** \$0 \$0 11/12 \$1,089,578

D. AUTHORITY

Issuing Authority CDIAC Nbr **Principal Amt** California Statewide Communities Development Authority 2015-1192 \$29,195,000.00

Interest

LOCAL OBLIGOR INFORMATION

A. FUND BALANCES **B. DELINQUENCY** C. TEETER PLAN

Authority

Reserve **Principal Amt** Minimum Bond Capitalized **Bond Reserve** Year **Outstanding** Reserve **Interest Fund** Fund (%) Rate(%) **Teeter Plan Participant** 11/12 \$1,089,578 \$0 \$0 \$0 Ν

D. AUTHORITY

Issuing Authority CDIAC Nbr **Principal Amt** California Statewide Communities Development Authority 2008-0706 \$21,805,000.00

MISCELLANEOUS

Issue 2008-0706 will be removed from issue 2008-0699 on the 15/16 MKR Calendar after it's been published.



<u>Date</u>	Amount(s)	Issuing Entity, County, Type of Debt, Purpose	Rating(s) Enhancmt	Type of Sale	Role Participant	Maturity Date/ <u>Type</u>	<u>Interest</u>
06-19-2008	\$465,856	California Statewide Communities Development Authority Multiple CDIAC Number: 2008-0700 Special assessment bond Multiple Capital Improvements, Public Works Napa Co AD No 08-01	NR	Neg	(BC) Orrick Herrington (TR) Wells Fargo Bank NA (UW) CSCDA	09-02-38 Comb	TIC: NIC:6.613

LOCAL OBLIGOR INFORMATION

A. FUND BALANCES		B. DELINQUENCY	C. TEETER PLAN
	Authority		

	Principal Amt	Minimum Bond	Capitalized	Bond Reserve	Keserve		
<u>Year</u>	Outstanding	Reserve	Interest	Fund	Fund (%)	Rate(%)	Teeter Plan Participant
11/12	\$446,521	\$0	\$0	\$0		0	N

D. AUTHORITY

Issuing Authority	CDIAC Nbr	Principal Amt
California Statewide Communities Development Authority	2015-1192	\$29,195,000.00

LOCAL OBLIGOR INFORMATION

A. FUND BALANCES		B. DELINQUENCY	C. TEETER PLAN
	Authority		

	Principal Amt	Minimum Bond	Capitalized	Bond Reserve	Reserve		
<u>Year</u>	Outstanding	Reserve	Interest	<u>Fund</u>	Fund (%)	Rate(%)	Teeter Plan Participant
11/12	\$446,521	\$0	\$0	\$0		0	N

D. AUTHORITY

<u>Issuing Authority</u>	CDIAC Nbr	Principal Amt
California Statewide Communities Development Authority	2008-0706	\$21,805,000.00

MISCELLANEOUS

Issue 2008-0706 will be removed from issue 2008-0700 on the 15/16 MKR Calendar after it's been published.



<u>Date</u>	Amount(s)	Issuing Entity, County, Type of Debt, Purpose	Rating(s) Enhancmt	Type of <u>Sale</u>	Role Participant	Maturity Date/ <u>Type</u>	<u>Interest</u>
06-19-2008	\$5,977,848	California Statewide Communities Development Authority Multiple CDIAC Number: 2008-0701 Special assessment bond Multiple Capital Improvements, Public Works Placer Co AD No 08-01	NR	Neg	(BC) Orrick Herrington (TR) Wells Fargo Bank NA (UW) CSCDA	09-02-38 Comb	TIC: NIC:6.613

LOCAL OBLIGOR INFORMATION

A. FUND BALANCES		B. DELINOUENCY	C. TEETER PLAN
	Authority		

	Principal Amt	Minimum Bond	Capitalized	Bond Reserve	Keserve		
<u>Year</u>	Outstanding	Reserve	Interest	Fund	Fund (%)	Rate(%)	Teeter Plan Participant
11/12	\$2,509,742	\$0	\$0	\$0		0	N

D. AUTHORITY

Issuing Authority	CDIAC Nbr	Principal Amt
California Statewide Communities Development Authority	2015-1192	\$29,195,000.00

LOCAL OBLIGOR INFORMATION

A. FUND BA	LANCES					B. DELINOUENCY	C. TEETER PLAN
					Authority		
	Principal Amt	Minimum Bond	Capitalized	Bond Reserve	Reserve		
<u>Year</u>	Outstanding	Reserve	<u>Interest</u>	Fund	Fund (%)	Rate(%)	Teeter Plan Participant

	0 07 00 00000				CALLER (/ U /		
11/12	\$2,509,742	\$0	\$0	\$0		0	N

D. AUTHORITY

<u>Issuing Authority</u>	CDIAC Nbr	Principal Amt
California Statewide Communities Development Authority	2008-0706	\$21,805,000.00

MISCELLANEOUS

Issue 2008-0706 will be removed from issue 2008-0701 on the 15/16 MKR Calendar after it's been published.



<u>Date</u>	Amount(s)	Issuing Entity, County, Type of Debt, Purpose	Rating(s) Enhancmt	Type of Sale	Role Participant	Maturity Date/ <u>Type</u>	<u>Interest</u>
06-19-2008	\$2,349,262	California Statewide Communities Development Authority Multiple CDIAC Number: 2008-0702 Special assessment bond Multiple Capital Improvements, Public Works Sacramento Co AD No 08-01	NR	Neg	(BC) Orrick Herrington (TR) Wells Fargo Bank NA (UW) CSCDA	09-02-38 Comb	TIC: NIC:6.613

LOCAL OBLIGOR INFORMATION

A. FUND BALANCES		B. DELINQUENCY	C. TEETER PLAN
	Authority		

	Principal Amt	Minimum Bond	Capitalized	Bond Reserve	Reserve		
<u>Year</u>	Outstanding	Reserve	<u>Interest</u>	Fund	Fund (%)	Rate(%)	Teeter Plan Participant
11/12	\$2,251,758	\$0	\$0	\$0		0	N

D. AUTHORITY

Issuing Authority	CDIAC Nbr	Principal Amt
California Statewide Communities Development Authority	2015-1192	\$29,195,000.00

LOCAL OBLIGOR INFORMATION

A. FUND BALANC	ES									B. DELINOUENCY	C. TEETER PLAN
									Authority		
			_	_	~	 _	_		Doggamero		

	Principal Amt	Minimum Bond	Capitalized	Bond Reserve	Reserve		
Year	Outstanding	Reserve	<u>Interest</u>	Fund	Fund (%)	Rate(%)	Teeter Plan Participant
11/12	\$2,251,758	\$0	\$0	\$0		0	N

D. AUTHORITY

<u>Issuing Authority</u>	CDIAC Nbr	Principal Amt
California Statewide Communities Development Authority	2008-0706	\$21,805,000.00

MISCELLANEOUS

Issue 2008-0706 will be removed from issue 2008-0702 on the 15/16 MKR Calendar after it's been published.



.		Issuing Entity,	Rating(s)	Type of		Maturity Date/	T44
<u>Date</u>	Amount(s)	County, Type of Debt, Purpose	Enhanemt	<u>Sale</u>	Role Participant	Type	<u>Interest</u>
06-19-2008	\$4,252,207	California Statewide Communities Development Authority Multiple CDIAC Number: 2008-0703 Special assessment bond Multiple Capital Improvements, Public Works Yolo Co AD No 08-01	NR	Neg	(BC) Orrick Herrington (TR) Wells Fargo Bank NA (UW) CSCDA	09-02-38 Comb	TIC: NIC: 6.613

LOCAL OBLIGOR INFORMATION

A. FUND BALANCES		B. DELINQUENCY	C. TEETER PLAN
	Authority		

	Principal Amt	Minimum Bond	Capitalized	Bond Reserve	Reserve		
<u>Year</u>	Outstanding	Reserve	<u>Interest</u>	Fund	Fund (%)	Rate(%)	Teeter Plan Participant
11/12	\$4,075,722	\$0	\$0	\$0		0	N

D. AUTHORITY

Issuing Authority	CDIAC Nbr	Principal Amt
California Statewide Communities Development Authority	2015-1192	\$29,195,000.00

LOCAL OBLIGOR INFORMATION

A. FUND BALANCES		B. DELINQUENCY	C. TEETER PLAN
	Authority	•	

	Principal Amt	Minimum Bond	Capitalized	Bond Reserve	Reserve		
<u>Year</u>	Outstanding	Reserve	Interest	<u>Fund</u>	Fund (%)	<u>Rate(%)</u>	Teeter Plan Participant
11/12	\$4,075,722	\$0	\$0	\$0		0	N

D. AUTHORITY

<u>Issuing Authority</u>	CDIAC Nbr	Principal Amt
California Statewide Communities Development Authority	2008-0706	\$21.805.000.00

MISCELLANEOUS

Issue 2008-0706 will be removed from issue 2008-0703 on the 15/16 MKR Calendar after it's been published.

2012 MARKS ROOS FISCAL STATUS REPORT

]	<u>Date</u>	Amount(s)	Issuing Entity, County, Type of Debt, Purpose	Rating(s) Enhancmt	Type of <u>Sale</u>	Role Participant	Maturity Date/ <u>Type</u>	<u>Interest</u>
(01-06-2010	\$17,650,000	California Statewide Communities Development Authority Multiple CDIAC Number: 2009-1534 Pension obligation bonds Insurance and Pension Funds San Ramon Series A Federally Taxable	S:AA+	Neg	(BC) Orrick Herrington (FA) Urban Futures (TR) Wells Fargo Bank NA (UW) De La Rosa & Co	06-01-39 Comb	TIC: 6.563 NIC:

YEARLY FISCAL STATUS REPORT INFORMATION

A. FUND BALANCES	B. ISSUANCE FEE
A. HUND BALANCES	D. IBBUANCE FEE

<u>Year</u> 11/12	Principal Amt Outstanding \$17,315,000	Minimum Bond <u>Reserve</u> \$0	Capitalized <u>Interest</u> \$0	Bond Reserve <u>Fund</u> \$0	<u>Issuance Cost</u> \$0		
C. TEETER P	LAN	D. INVESTMENT	D. INVESTMENT CONTRACT (Current Year Only) E. PROFESSI		E. PROFESSIONAL	`	rent Year Only)
		Maturity	Commission	Interest		Service	
Teeter Plan Pa	rticipant	<u>Date</u>	Amount	<u>Earn</u>	Type of Service	<u>Amount</u>	
N			NR	NR	Issuing Agency	\$2,599	
					Trustee	\$2,500	

F. LOCAL OBLIGORS

			Purchase or	Loan Amount		Current Year	rent Year Delinquency		
Type	<u>Issuer</u>	Date of Loan	Loan Amount	Outstanding	CDIAC Nbr	Admin Fees	Rate	Reported	Tax Type
Purchase	San Ramon		\$17,650,000.00		2010-0004				
		Total	\$17,650,000.00	\$0.00					

2012 MARKS ROOS FISCAL STATUS REPORT

<u>Date</u>	Amount(s)	Issuing Entity, County, Type of Debt, Purpose	Rating(s) Enhancmt	Type of Sale	Role Participant	Maturity Date/ <u>Type</u>	<u>Interest</u>
01-06-2010	\$17,650,000	San Ramon Contra Costa CDIAC Number: 2010-0004 Pension obligation bonds Insurance and Pension Funds Series A Federally Taxable	NR	Neg	(BC) Orrick Herrington (FA) Urban Futures (PU) CSCDA (TR) Wells Fargo Bank NA	06-01-39 Comb	TIC: 6.563 NIC:

LOCAL OBLIGOR INFORMATION

A. FUND BALANCES	B. DELINOUENCY	C. TEETER PLAN
A. FUND DALANCES	 D. DELINQUENCI	C. IEETEKI LAN

Authority

Reserve Capitalized **Principal Amt Minimum Bond Bond Reserve** Outstanding Year Reserve **Interest Fund** Fund (%) Rate(%) **Teeter Plan Participant** 11/12 \$17,315,000 \$0 \$0 \$0

D. AUTHORITY

Issuing AuthorityCDIAC NbrPrincipal AmtCalifornia Statewide Communities Development Authority2009-1534\$17,650,000.00



<u>Date</u>	Amount(s)	Issuing Entity, County, Type of Debt, Purpose	Rating(s) Enhancmt	Type of <u>Sale</u>	f <u>Role Participant</u>	Maturity Date/ <u>Type</u>	<u>Interest</u>
06-10-2010	\$6,180,000	California Statewide Communities Development Authority Multiple CDIAC Number: 2010-0724 Revenue bond Multiple Capital Improvements, Public Works Placer/Sacramento/Solano/Stanislaus/Yolo Counties AD No 10-01	NR	Neg	(BC) Orrick Herrington (TR) Wells Fargo Bank NA (UW) RBC Capital Mkts LLC	09-02-40 Comb	TIC: NIC:6.566

YEARLY FISCAL STATUS REPORT INFORMATION

A. FUND BALANCES	B. ISSUANCE FEE
A. FUND BALANCES	B. ISSUANCE FE

	Principal Amt	Minimum Bond	Capitalized	Bond Reserve		
<u>Year</u>	Outstanding	Reserve	<u>Interest</u>	<u>Fund</u>	<u>Issuance Cost</u>	
11/12	\$6,100,000	\$475,715	\$0	\$426,564	\$0	
C. TEETER I	PLAN	D. INVESTMENT	CONTRACT (Current	Year Only)	E. PROFESSIONAL S	ERVICE FEE (Current Year Only)
		Maturity	Commission	Interest		Service
Teeter Plan P	articipant	<u>Date</u>	Amount	<u>Earn</u>	Type of Service	<u>Amount</u>
N			NR	NR	County Government	\$1,806
					Disclosure	\$6,114
					Trustee	\$3,500
					Administration	\$10,719
					Consultant	\$2,218

F. LOCAL OBLIGORS

			Purchase or	Loan Amount		Current Year	Delin	quency	
Type	<u>Issuer</u>	Date of Loan	Loan Amount	Outstanding	CDIAC Nbr	Admin Fees	Rate	Reported	Tax Type
Purchase	California Statewide Communities		\$2,058,889.00		2010-0725	\$8,059.07			
Purchase	California Statewide Communities		\$1,003,012.00		2010-0726	\$3,979.42			
Purchase	California Statewide Communities		\$1,924,018.00		2010-0727	\$7,516.71			
Purchase	California Statewide Communities		\$247,592.00		2010-0728	\$1,028.17			
Purchase	California Statewide Communities		\$946,489.00		2010-0729	\$3,774.04			
		Total	\$6,180,000.00	\$0.00					



<u>Date</u>	Amount(s)	Issuing Entity, County, Type of Debt, Purpose	Rating(s) Enhancmt	Type of <u>Sale</u>	Role Participant	Maturity Date/ <u>Type</u>	Interest
06-10-2010	\$2,058,889	California Statewide Communities Development Authority Multiple CDIAC Number: 2010-0725 Special assessment bond Industrial Development Rocklin Industrial Park, Placer Co AD No 10-01	NR	Neg	(BC) Orrick Herrington (TR) Wells Fargo Bank NA (UW) CSCDA	09-02-40 Comb	TIC: NIC:6.566

LOCAL OBLIGOR INFORMATION

A. FUND BALANCES		B. DELINQUENCY	C. TEETER PLAN
	Authority		

	Principal Amt	Minimum Bond	Capitalized	Bond Reserve	Reserve		
<u>Year</u>	Outstanding	Reserve	Interest	Fund	Fund (%)	Rate(%)	Teeter Plan Participant
11/12	\$2,032,236	\$0	\$0	\$0		0	N

D. AUTHORITY

Issuing Authority	CDIAC Nbr	Principal Amt
California Statewide Communities Development Authority	2015-1192	\$29,195,000.00

LOCAL OBLIGOR INFORMATION

A. FUND BALANCES		B. DELINQUENCY	C. TEETER PLAN
	Authority		
	_		

	Principal Amt	Minimum Bond	Capitalized	Bond Reserve	Reserve		
<u>Year</u>	Outstanding	Reserve	<u>Interest</u>	Fund	Fund (%)	Rate(%)	Teeter Plan Participant
11/12	\$2,032,236	\$0	\$0	\$0		0	N

D. AUTHORITY

Issuing Authority	CDIAC Nbr	Principal Amt
California Statewide Communities Development Authority	2010-0724	\$6.180,000,00

MISCELLANEOUS

Issue 2010-0724 will be removed from issue 2010-0725 on the 15/16 MKR Calendar after it's been published.



<u>Date</u>	Amount(s)	Issuing Entity, County, Type of Debt, Purpose	Rating(s) Enhancmt	Type of <u>Sale</u>	Role Participant	Maturity Date/ <u>Type</u>	<u>Interest</u>
06-10-2010	\$1,003,012	California Statewide Communities Development Authority Multiple CDIAC Number: 2010-0726 Special assessment bond Commercial Development Hampton Inn & Suites, Sacramento Co AD No 10-01	NR	Neg	(BC) Orrick Herrington (TR) Wells Fargo Bank NA (UW) CSCDA	09-02-40 Comb	TIC: NIC:6.566

LOCAL OBLIGOR INFORMATION

A. FUND BA	LANCES					B. DELINOUENCY	C. TEETER PLAN	
					Authority			
	Duinging Amt	Minimum Dand	Conitalized	Dand Daganya	Reserve			

	r i incipai Aint	Millillulli Dolla	Capitanzeu	Dona Reserve	210002 10		
<u>Year</u>	Outstanding	Reserve	<u>Interest</u>	Fund	Fund (%)	Rate(%)	Teeter Plan Participant
11/12	\$990,028	\$0	\$0	\$0		50	N

D. AUTHORITY

<u>Issuing Authority</u>	CDIAC Nbr	Principal Amt
California Statewide Communities Development Authority	2015-1192	\$29,195,000.00

LOCAL OBLIGOR INFORMATION

A. FUND BALANCES					Authority	B. DELINQUENCY	C. TEETER PLAN
	Principal Amt	Minimum Bond	Capitalized	Bond Reserve	Reserve		
<u>Year</u>	Outstanding	Reserve	<u>Interest</u>	Fund	Fund (%)	Rate(%)	Teeter Plan Participant
11/12	\$990,028	\$0	\$0	\$0		50	N

D. AUTHORITY

<u>Issuing Authority</u>	CDIAC Nbr	Principal Amt
California Statewide Communities Development Authority	2010-0724	\$6,180,000.00

MISCELLANEOUS

Issue 2010-0724 will be removed from issue 2010-0726 on the 15/16 MKR Calendar after it's been published.



<u>Date</u>	Amount(s)	Issuing Entity, County, Type of Debt, Purpose	Rating(s) Enhancmt	Type of <u>Sale</u>	Role Participant	Maturity Date/ <u>Type</u>	Interest
06-10-2010	\$1,924,018	California Statewide Communities Development Authority Multiple CDIAC Number: 2010-0727 Special assessment bond Commercial Development Frank-Lin Distillers & Fairfield, Solano Co AD No 10-01	NR	Neg	(BC) Orrick Herrington (TR) Wells Fargo Bank NA (UW) CSCDA	09-02-40 Comb	TIC: NIC:6.566

LOCAL OBLIGOR INFORMATION

A. FUND BALANCES		B. DELINQUENCY	C. TEETER PLAN
	Authority	•	

	Principal Amt	Minimum Bond	Capitalized	Bond Reserve	Keserve		
<u>Year</u>	Outstanding	Reserve	Interest	Fund	Fund (%)	Rate(%)	Teeter Plan Participant
11/12	\$1,899,111	\$0	\$0	\$0		0	N

D. AUTHORITY

Issuing Authority	CDIAC Nbr	Principal Amt
California Statewide Communities Development Authority	2015-1192	\$29,195,000.00

LOCAL OBLIGOR INFORMATION

A. FUND BALANCES	B. DELINQUENCY	C. TEETER PLAN

	Principal Amt	Minimum Bond	Capitalized	Bond Reserve	Reserve		
Year	Outstanding	Reserve	Interest	Fund	Fund (%)	Rate(%)	Teeter Plan Participant
11/12	\$1,899,111	\$0	\$0	\$0		0	N

D. AUTHORITY

Issuing Authority	CDIAC Nbr	Principal Amt
California Statewide Communities Development Authority	2010-0724	\$6,180,000.00

MISCELLANEOUS

Issue 2010-0724 will be removed from issue 2010-0727 on the 15/16 MKR Calendar after it's been published.



<u>Date</u>	Amount(s)	Issuing Entity, County, Type of Debt, Purpose	Rating(s) Enhancmt	Type of <u>Sale</u>	Role Participant	Maturity Date/ <u>Type</u>	<u>Interest</u>
06-10-2010	\$247,592	California Statewide Communities Development Authority Multiple CDIAC Number: 2010-0728 Special assessment bond Commercial Development Candlewood Suites, Stanislaus Co AD No 10-01	NR	Neg	(BC) Orrick Herrington (TR) Wells Fargo Bank NA (UW) CSCDA	09-02-40 Comb	TIC: NIC:6.566

LOCAL OBLIGOR INFORMATION

A. FUND BALA	ANCES					B. DELINOUENCY	C. TEETER PLAN
					Authority		
		3.50	 ~	 	Dogowyo		

	Principal Amt	Minimum Bond	Capitalized	Bond Reserve	Reserve		
<u>Year</u>	Outstanding	Reserve	<u>Interest</u>	Fund	Fund (%)	Rate(%)	Teeter Plan Participant
11/12	\$244,387	\$0	\$0	\$0		0	N

D. AUTHORITY

 Issuing Authority
 CDIAC Nbr
 Principal Amt

 California Statewide Communities Development Authority
 2015-1192
 \$29,195,000.00

LOCAL OBLIGOR INFORMATION

A. FUND BALANCES	B. DELINQUENCY	C. TEETER PLAN

Authority
Principal Amt Minimum Bond Capitalized Bond Reserve Reserve

Year Outstanding Reserve Interest Fund Fund (%) Rate(%) Teeter Plan Participant 11/12 \$244,387 \$0 \$0 \$0 \$0 N

D. AUTHORITY

Issuing AuthorityCDIAC NbrPrincipal AmtCalifornia Statewide Communities Development Authority2010-0724\$6,180,000.00

MISCELLANEOUS

Issue 2010-0724 will be removed from issue 2010-0728 on the 15/16 MKR Calendar after it's been published.



Dete	A4(-)	Issuing Entity,	Rating(s) Enhancmt	Type of		Maturity Date/	Interest
<u>Date</u>	Amount(s)	County, Type of Debt, Purpose	Emancini	Sale	Role Participant	Type	interest
06-10-2010	\$946,489	California Statewide Communities Development Authority Multiple CDIAC Number: 2010-0729 Special assessment bond Multiple Capital Improvements, Public Works Jefferson Plaza & Fitness System, Yolo Co AD No 10-01	NR	Neg	(BC) Orrick Herrington (TR) Wells Fargo Bank NA (UW) CSCDA	09-02-40 Comb	TIC: NIC:6.566

LOCAL OBLIGOR INFORMATION

A. FUND BALANCES		B. DELINQUENCY	C. TEETER PLAN
	Authority	•	

	Principal Amt	Minimum Bond	Capitalized	Bond Reserve	Reserve		
Year	Outstanding	Reserve	Interest	Fund	Fund (%)	Rate(%)	Teeter Plan Participant
11/12	\$934,237	\$0	\$0	\$0		50.52	N

D. AUTHORITY

 Issuing Authority
 CDIAC Nbr
 Principal Amt

 California Statewide Communities Development Authority
 2015-1192
 \$29,195,000.00

LOCAL OBLIGOR INFORMATION

A. FUND BALANCES	B. DELINQUENCY	C. TEETER PLAN

Authority

cipal Amt Minimum Bond Capitalized Bond Reserve Reserve

Principal Amt Minimum Bond Capitalized **Bond Reserve** Outstanding <u>Interest</u> <u>Year</u> Reserve **Fund** Fund (%) Rate(%) **Teeter Plan Participant** 11/12 \$934,237 \$0 \$0 \$0 Ν 50.52

D. AUTHORITY

Issuing AuthorityCDIAC NbrPrincipal AmtCalifornia Statewide Communities Development Authority2010-0724\$6,180,000.00

MISCELLANEOUS

Issue 2010-0724 will be removed from issue 2010-0729 on the 15/16 MKR Calendar after it's been published.



<u>Date</u>	Amount(s)	Issuing Entity, County, Type of Debt, Purpose	Rating(s) Enhancmt	Type of <u>Sale</u>	Role Participant	Maturity Date/ <u>Type</u>	<u>Interest</u>
09-15-2011	\$9,190,000	California Statewide Communities Development Authority Multiple CDIAC Number: 2011-1090 Revenue bond Multiple Capital Improvements, Public Works El Dorado, Sutter & San Joaquin Counties Series A	NR	Neg	(BC) Orrick Herrington (TR) Wells Fargo Bank NA (UW) RBC Capital Mkts LLC	09-02-41 Term	TIC: NIC:8.252

YEARLY FISCAL STATUS REPORT INFORMATION

A. FUND BALANCES

B. ISSUANCE FEE

Capitalized **Principal Amt** Minimum Bond **Bond Reserve Year Outstanding** Reserve Interest **Fund Issuance Cost** 11/12 \$9,190,000 \$826,200 \$682,102 \$826,200 \$343,687

NR

C. TEETER PLAN D. INVESTMENT CONTRACT (Current Year Only) E. PROFESSIONAL SERVICE FEE (Current Year Only)

NR

MaturityCommissionInterestService<u>Date</u><u>Amount</u><u>Earn</u><u>Type of Service</u><u>Amount</u>

N

F. LOCAL OBLIGORS

Teeter Plan Participant

			Purchase or	Loan Amount		Current Year	Delin	quency	
Type	<u>Issuer</u>	Date of Loan	Loan Amount	Outstanding	CDIAC Nbr	Admin Fees	Rate	Reported	Tax Type
Purchase	California Statewide Communities		\$384,762.00		2011-1091	\$0.00			
Purchase	California Statewide Communities		\$8,307,426.00		2011-1092	\$0.00			
Purchase	California Statewide Communities		\$497,812.00		2011-1093	\$0.00			
		Total	\$9,190,000.00	\$0.00					



<u>Date</u>	Amount(s)	Issuing Entity, County, Type of Debt, Purpose	Rating(s) Enhancmt	Type of <u>Sale</u>	Role Participant	Maturity Date/ <u>Type</u>	<u>Interest</u>
09-15-2011	\$384,762	California Statewide Communities Development Authority Multiple CDIAC Number: 2011-1091 Special assessment bond Multiple Capital Improvements, Public Works Sutter Co AD No 11-01	NR	Neg	(BC) Orrick Herrington (TR) Wells Fargo Bank NA (UW) CSCDA	09-02-41 Term	TIC: NIC:8.252

LOCAL OBLIGOR INFORMATION

A. FUND BALANCES	S					B. DELINOUENCY	C. TEETER PLAN
					Authority		
		 		 	D		

	Principai Amt	Minimum Bona	Capitalized	Bona Keserve	KCSCI VC		
<u>Year</u>	Outstanding	Reserve	Interest	Fund	Fund (%)	Rate(%)	Teeter Plan Participant
11/12	\$384,762	\$0	\$0	\$0		0	N

<u>Issuing Authority</u>	CDIAC Nbr	Principal Amt
California Statewide Communities Development Authority	2011-1090	\$9,190,000.00



<u>Date</u>	Amount(s)	Issuing Entity, County, Type of Debt, Purpose	Rating(s) Enhancmt	Type of <u>Sale</u>	Role Participant	Maturity Date/ <u>Type</u>	<u>Interest</u>
09-15-2011	\$8,307,426	California Statewide Communities Development Authority Multiple CDIAC Number: 2011-1092 Special assessment bond Multiple Capital Improvements, Public Works San Joaquin Co AD No 11-01	NR	Neg	(BC) Orrick Herrington (TR) Wells Fargo Bank NA (UW) CSCDA	09-02-41 Term	TIC: NIC:8.252

LOCAL OBLIGOR INFORMATION

A. FUND BALANCES		B. DELINQUENCY	C. TEETER PLAN
	Authority		

	Principal Amt	Minimum Bond	Capitalized	Bond Reserve	Reserve		
<u>Year</u>	Outstanding	Reserve	<u>Interest</u>	Fund	Fund (%)	Rate(%)	Teeter Plan Participant
11/12	\$8,307,426	\$0	\$0	\$0		0	N

<u>Issuing Authority</u>	CDIAC Nbr	Principal Amt
California Statewide Communities Development Authority	2011-1090	\$9,190,000.00

2012 MARKS ROOS FISCAL STATUS REPORT

<u>Date</u>	Amount(s)	Issuing Entity, County, Type of Debt, Purpose	Rating(s) Enhancmt	Type of Sale	f <u>Role Participant</u>	Maturity Date/ <u>Type</u>	<u>Interest</u>
09-15-2011	\$497,812	California Statewide Communities Development Authority Multiple CDIAC Number: 2011-1093 Special assessment bond Multiple Capital Improvements, Public Works El Dorado Co AD No 11-01	NR	Neg	(BC) Orrick Herrington (TR) Wells Fargo Bank NA (UW) CSCDA	09-02-41 Term	TIC: NIC:8.252

LOCAL OBLIGOR INFORMATION

A. FUND BALANCES		B. DELINQUENCY	C. TEETER PLAN
	Authority		

	Principal Amt	Minimum Bond	Capitalized	Bond Reserve	Reserve		
Year	Outstanding	Reserve	Interest	Fund	Fund (%)	Rate(%)	Teeter Plan Participant
11/12	\$497,812	\$0	\$0	\$0		0	N

<u>Issuing Authority</u>	CDIAC Nbr	Principal Amt
California Statewide Communities Development Authority	2011-1090	\$9,190,000.00



<u>Date</u>	Amount(s)	Issuing Entity, County, Type of Debt, Purpose	Rating(s) Enhancmt	Type of <u>Sale</u>	Role Participant	Maturity Date/ <u>Type</u>	<u>Interest</u>
01-11-2006	\$49,750,000	Fairfield-Suisun Unified School District Public Financing Authority Multiple CDIAC Number: 2005-1894 Revenue bond K-12 School Facility CFD Nos 1, 2, 4, 5 & 6	S:AAA/A- M:Aaa/A3	Neg	(BC) Stradling Yocca (FA) Northcross Hill Ach (EN) Ambac (TR) US Bank NA (UW) UBS Financial Services	08-15-25 Serial	TIC: NIC:4.103

YEARLY FISCAL STATUS REPORT INFORMATION

A. FUND BALANCES

B. ISSUANCE FEE

 Year
 Outstanding
 Reserve
 Interest
 Fund
 Issuance Cost

 11/12
 \$38,307,723
 \$3,967,219
 \$0
 \$9,074,042
 \$0

NR

C. TEETER PLAN D. INVESTMENT CONTRACT (Current Year Only) E. PROFESSIONAL SERVICE FEE (Current Year Only)

MaturityCommissionInterestService<u>Date</u><u>Amount</u><u>Earn</u><u>Type of Service</u><u>Amount</u>

NR

F. LOCAL OBLIGORS

Teeter Plan Participant

			Purchase or	Loan Amount		Current Year Delinquency			
Type	<u>Issuer</u>	Date of Loan	Loan Amount	Outstanding	CDIAC Nbr	Admin Fees	Rate	Reported	Tax Type
Purchase	Fairfield-Suisun Unified School District		\$3,335,000.00		2005-1895	\$0.00			
Purchase	Fairfield-Suisun Unified School District		\$2,475,000.00		2005-1896	\$0.00			
Purchase	Fairfield-Suisun Unified School District		\$1,455,000.00		2005-1897	\$0.00			
Purchase	Fairfield-Suisun Unified School District		\$39,495,000.00		2005-1898	\$0.00			
Purchase	Fairfield-Suisun Unified School District		\$2,990,000.00		2005-1899	\$0.00			
		Total	\$49,750,000.00	\$0.00					

2012 MARKS ROOS FISCAL STATUS REPORT

<u>Date</u>	Amount(s)	Issuing Entity, County, Type of Debt, Purpose	Rating(s) Enhancmt	Type of <u>Sale</u>	Role Participant	Maturity Date/ <u>Type</u>	<u>Interest</u>
01-11-2006	\$3,335,000	Fairfield-Suisun Unified School District CFD No 1 Solano CDIAC Number: 2005-1895 Limited tax obligation bond K-12 School Facility Suisun City Schools Refunding	NR	Neg	(BC) Stradling Yocca (PU) Fairfield-Suisun USD PFA (TR) US Bank NA	08-15-17 Term	TIC: NIC:4.752

LOCAL OBLIGOR INFORMATION

LOCAL OBL	IGOR INFORMATION									
A. FUND BALANCES					Authority	B. DELINQUENCY	C. TEETER PLAN			
<u>Year</u> 11/12	Principal Amt Outstanding \$1,844,832	Minimum Bond Reserve \$130,180	Capitalized <u>Interest</u> \$0	Bond Reserve <u>Fund</u> \$452,226	Reserve <u>Fund (%)</u> 3.28	Rate(%) 3.63	<u>Teeter Plan Participant</u> Y			
D. AUTHOI	D. AUTHORITY									
<u>Issuing Authority</u>				CDIAC Nbr	IAC Nbr Principal Amt					
Fairfield-Suisu	n Unified School Distric	Public Financing Author	ority	2015-2542	\$28,775,000.00					
LOCAL OBL	IGOR INFORMATION	ī								
A. FUND BALANCES				Authority	B. DELINQUENCY	C. TEETER PLAN				
<u>Year</u> 11/12	Principal Amt Outstanding \$1,844,832	Minimum Bond <u>Reserve</u> \$130,180	Capitalized <u>Interest</u> \$0	Bond Reserve <u>Fund</u> \$452,226	Reserve <u>Fund (%)</u> 3.28	Rate(%) 3.63	<u>Teeter Plan Participant</u> Y			

<u>Issuing Authority</u>	CDIAC Nbr	Principal Amt
Fairfield-Suisun Unified School District Public Financing Authority	2005-1894	\$49,750,000.00

2012 MARKS ROOS FISCAL STATUS REPORT

MISCELLANEOUS

Issue 2005-1894 will be removed from issue 2005-1895 on the 15/16 MKR Calendar after it's been published.

2012 MARKS ROOS FISCAL STATUS REPORT

<u>Date</u>	Amount(s)	Issuing Entity, County, Type of Debt, Purpose	Rating(s) Enhancmt	Type of Sale	Role Participant	Maturity Date/ <u>Type</u>	<u>Interest</u>
01-11-2006	\$2,475,000	Fairfield-Suisun Unified School District CFD No 2 Solano CDIAC Number: 2005-1896 Limited tax obligation bond K-12 School Facility Rancho Solano Refunding	NR	Neg	(BC) Stradling Yocca (PU) Fairfield-Suisun USD PFA (TR) US Bank NA	08-15-16 Term	TIC: NIC:4.98

LOCAL ORLIGOR INFORMATION

LOCAL OBLI	GOR INFORMATION									
A. FUND BALANCES					Authority	B. DELINQUENCY	C. TEETER PLAN			
<u>Year</u> 11/12	Principal Amt Outstanding \$1,299,567	Minimum Bond Reserve \$96,611	Capitalized <u>Interest</u> \$0	Bond Reserve Fund \$840,155	Reserve <u>Fund (%)</u> 2.44	Rate(%) 2.15	<u>Teeter Plan Participant</u> Y			
D. AUTHOR	D. AUTHORITY									
<u>Issuing Authority</u>				CDIAC Nbr	Principal Amt					
Fairfield-Suisur	Unified School Distric	Public Financing Auth	ority	2015-2542	\$28,775,	\$28,775,000.00				
LOCAL OBLI	GOR INFORMATION	ī								
A. FUND BALANCES				Authority	B. DELINQUENCY	C. TEETER PLAN				
<u>Year</u> 11/12	Principal Amt Outstanding \$1,299,567	Minimum Bond <u>Reserve</u> \$96,611	Capitalized <u>Interest</u> \$0	Bond Reserve Fund \$840,155	Reserve Fund (%) 2.44	Rate(%) 2.15	<u>Teeter Plan Participant</u> Y			

D. AUTHORITY

<u>Issuing Authority</u>	CDIAC Nbr	Principal Amt
Fairfield-Suisun Unified School District Public Financing Authority	2005-1894	\$49,750,000.00

2012 MARKS ROOS FISCAL STATUS REPORT

MISCELLANEOUS

Issue 2005-1894 will be removed from issue 2005-1896 on the 15/16 MKR Calendar after it's been published.

2012 MARKS ROOS FISCAL STATUS REPORT

<u>Date</u>	Amount(s)	Issuing Entity, County, Type of Debt, Purpose	Rating(s) Enhancmt	Type of <u>Sale</u>	Role Participant	Maturity Date/ <u>Type</u>	<u>Interest</u>
01-11-2006	\$1,455,000	Fairfield-Suisun Unified School District CFD No 4 Solano CDIAC Number: 2005-1897 Limited tax obligation bond K-12 School Facility Lawler Ranch Refunding	NR	Neg	(BC) Stradling Yocca (PU) Fairfield-Suisun USD PFA (TR) US Bank NA	08-15-15 Term	TIC: NIC:5.261

LOCAL OBLIGOR INFORMATION

Principal Amt

Outstanding

\$623,452

A. FUND BALANCES					Authority	B. DELINQUENCY	C. TEETER PLAN			
<u>Year</u> 11/12	Principal Amt Outstanding \$623,452	Minimum Bond Reserve \$56,795	Capitalized Interest \$0	Bond Reserve Fund \$291,747	Reserve Fund (%) 1.43	Rate(%) 2.52	<u>Teeter Plan Participant</u> Y			
D. AUTHORI	TY									
<u>Issuing Authority</u> <u>CDIAC</u>				CDIAC Nbr	Principal Amt					
Fairfield-Suisun	Unified School District	Public Financing Author	ority	2015-2542	\$28,775,0	\$28,775,000.00				
LOCAL OBLIG	LOCAL OBLIGOR INFORMATION									
A. FUND BAI	LANCES				Authority	B. DELINQUENCY	C. TEETER PLAN			

Bond Reserve

Fund

\$291,747

D. AUTHORITY

Year

11/12

Issuing AuthorityCDIAC NbrPrincipal AmtFairfield-Suisun Unified School District Public Financing Authority2005-1894\$49,750,000.00

Minimum Bond

Reserve

\$56,795

Capitalized

Interest

\$0

Reserve

Fund (%)

1.43

Rate(%)

2.52

Teeter Plan Participant

2012 MARKS ROOS FISCAL STATUS REPORT

MISCELLANEOUS

Issue 2005-1894 will be removed from issue 2005-1897 on the 15/16 MKR Calendar after it's been published.

2012 MARKS ROOS FISCAL STATUS REPORT

<u>Date</u>	Amount(s)	Issuing Entity, County, Type of Debt, Purpose	Rating(s) Enhancmt	Type of <u>Sale</u>	Role Participant	Maturity Date/ <u>Type</u>	<u>Interest</u>
01-11-2006	\$39,495,000	Fairfield-Suisun Unified School District CFD No 5 Solano CDIAC Number: 2005-1898 Limited tax obligation bond K-12 School Facility	NR	Neg	(BC) Stradling Yocca (PU) Fairfield-Suisun USD PFA (TR) US Bank NA	08-15-25 Comb	TIC: NIC:4.907

LOCAL OBLIGOR INFORMATION

LOCAL OBL	IGOR INFORMATION	\								
A. FUND BA	ALANCES				Authority	B. DELINQUENCY	C. TEETER PLAN			
<u>Year</u> 11/12	Principal Amt Outstanding \$32,223,896	Minimum Bond Reserve \$3,448,638	Capitalized <u>Interest</u> \$0	Bond Reserve Fund \$6,422,718	Reserve <u>Fund (%)</u> 86.93	Rate(%) 2.02	<u>Teeter Plan Participant</u> Y			
D. AUTHOI	RITY									
Issuing Auth	Issuing Authority			CDIAC Nbr	Principa	Principal Amt				
Fairfield-Suisu	n Unified School District	t Public Financing Auth	ority	2015-2542	\$28,775,	\$28,775,000.00				
LOCAL OBL	IGOR INFORMATION	N								
A. FUND BA	ALANCES				Authority	B. DELINQUENCY	C. TEETER PLAN			
	Dringing Amt	Minimum Pand	Capitalizad	Dand December	Reserve					

	<u>Year</u> 11/12	Principal Amt Outstanding \$32,223,896	Minimum Bond Reserve \$3,448,638	Capitalized <u>Interest</u> \$0	Bond Reserve Fund \$6,422,718	Authority Reserve Fund (%) 86.93	Rate(%) 2.02	Teeter Plan Participant
--	-------------------	--	--	---------------------------------------	---	---	--------------	-------------------------

D. AUTHORITY

Issuing AuthorityCDIAC NbrPrincipal AmtFairfield-Suisun Unified School District Public Financing Authority2005-1894\$49,750,000.00

2012 MARKS ROOS FISCAL STATUS REPORT

MISCELLANEOUS

Issue 2005-1894 will be removed from issue 2005-1898 on the 15/16 MKR Calendar after it's been published.



<u>Date</u>	Amount(s)	Issuing Entity, County, Type of Debt, Purpose	Rating(s) Enhancmt	Type of <u>Sale</u>	Role Participant	Maturity Date/ <u>Type</u>	<u>Interest</u>
01-11-2006	\$2,990,000	Fairfield-Suisun Unified School District CFD No 6 Solano CDIAC Number: 2005-1899 Limited tax obligation bond K-12 School Facility	NR	Neg	(BC) Stradling Yocca (PU) Fairfield-Suisun USD PFA (TR) US Bank NA	08-15-25 Term	TIC: 4.127 NIC:

LOCAL OBLIGOR INFORMATION

A. FUND BALANCES	B. DELINQUENCY	C. TEETER PLAN

Authority
Principal Amt Minimum Bond Capitalized Bond Reserve Reserve

 Year
 Outstanding
 Reserve
 Interest
 Fund (%)
 Rate(%)
 Teeter Plan Participant

 11/12
 \$2,315,977
 \$234,995
 \$0
 \$1,067,196
 5.92
 3.21
 Y

D. AUTHORITY

Issuing AuthorityCDIAC NbrPrincipal AmtFairfield-Suisun Unified School District Public Financing Authority2015-2542\$28,775,000.00

LOCAL OBLIGOR INFORMATION

A. FUND BALANCES

B. DELINQUENCY

C. TEETER PLAN

Authority
Rond Reserve Reserve

Principal Amt Minimum Bond Capitalized **Bond Reserve** Outstanding Reserve Interest Rate(%) **Year** Fund Fund (%) **Teeter Plan Participant** \$0 11/12 \$2,315,977 \$234,995 \$1,067,196 5.92 3.21

D. AUTHORITY

Issuing AuthorityCDIAC NbrPrincipal AmtFairfield-Suisun Unified School District Public Financing Authority2005-1894\$49,750,000.00

MISCELLANEOUS

Issue 2005-1894 will be removed from issue 2005-1899 on the 15/16 MKR Calendar after it's been published.

2012 MARKS ROOS FISCAL STATUS REPORT

<u>Date</u>	Amount(s)	Issuing Entity, County, Type of Debt, Purpose	Rating(s) Enhancmt	Type of <u>Sale</u>	f <u>Role Participant</u>	Maturity Date/ <u>Type</u>	<u>Interest</u>
06-20-1997	\$47,951,524	Golden West Schools Financing Authority Multiple CDIAC Number: 1997-1074 Revenue bond K-12 School Facility Simi Vly USD, Whisman SD, Fresno USD Refunding	S:AAA M:Aaa Ins	Neg	(BC) Jones Hall (FA) Dale Scott & Assoc (EN) MBIA Corp (TR) US Bank Corp Trust (UW) Kinsell O'Neal	08-01-21 Serial	TIC: NIC:6.626

YEARLY FISCAL STATUS REPORT INFORMATION

A. FUND BALANCES B. IS

	Principal Amt	Minimum Bond	Capitalized	Bond Reserve	
<u>Year</u>	Outstanding	Reserve	<u>Interest</u>	<u>Fund</u>	Issuance Cost
11/12	\$15,417,122	\$0	\$0	\$0	\$0
C. TEETER	PLAN	D. INVESTMENT	CONTRACT (Current	Year Only)	E. PROFESSIONAL SERVICE FEE (Current Year Only)

NR

MaturityCommissionInterestServiceTeeter Plan ParticipantDateAmountEarnType of ServiceAmount

Y

F. LOCAL OBLIGORS

			Purchase or	Loan Amount		Current Year	Delin	quency	
Type	Issuer	Date of Loan	Loan Amount	Outstanding	CDIAC Nbr	Admin Fees	Rate	Reported	Tax Type
Purchase	Simi Valley Unified School District		\$6,131,757.00		1997-0917				
Purchase	Whisman Elementary School District		\$14,821,025.00		1997-0918				
Purchase	Fresno Unified School District		\$26,998,742.00		1997-0919				
		Total	\$47,951,524.00	\$0.00					

NR

2012 MARKS ROOS FISCAL STATUS REPORT

<u>Date</u>	Amount(s)	Issuing Entity, County, Type of Debt, Purpose	Rating(s) Enhancmt	Type of <u>Sale</u>	f <u>Role Participant</u>	Maturity Date/ <u>Type</u>	<u>Interest</u>
06-20-1997	\$6,131,757	Simi Valley Unified School District Ventura CDIAC Number: 1997-0917 General obligation bond K-12 School Facility Refunding	S:A	Neg	(BC) Jones Hall (FA) Dale Scott & Assoc (TR) US Bank Corp Trust (UW) Golden W Schools FA	08-01-17 Serial	TIC: NIC:6.55

LOCAL OBLIGOR INFORMATION

A. FUND BALANCES		B. DELINQUENCY	C. TEETER PLAN
	Authority		

Principal Amt Minimum Bond Capitalized Bond Reserve Reserve

Year Outstanding Reserve Interest Fund Fund (%) Rate(%) Teeter Plan Participant
11/12 \$1,076,757 \$0 \$0 \$0 \$0 \$0 \$0 \$0 \$0

D. AUTHORITY

2012 MARKS ROOS FISCAL STATUS REPORT

<u>Date</u>	Amount(s)	Issuing Entity, <u>County, Type of Debt, Purpose</u>	Rating(s) Enhancmt	Type of <u>Sale</u>	Role Participant	Maturity Date/ <u>Type</u>	<u>Interest</u>
06-20-1997	\$14,821,025	Whisman Elementary School District Santa Clara CDIAC Number: 1997-0918 General obligation bond K-12 School Facility	S:A+	Neg	(BC) Jones Hall (FA) Dale Scott & Assoc (TR) US Bank Corp Trust (UW) Golden W Schools FA	08-01-21 Serial	TIC: NIC:6.679
		Refunding					

LOCAL OBLIGOR INFORMATION

A. FUND BALANCES		B. DELINQUENCY	C. TEETER PLAN
	Authority	•	

Principal Amt Minimum Bond Capitalized Bond Reserve Reserve

Year Outstanding Reserve Interest Fund Fund (%) Rate(%) Teeter Plan Participant
11/12 \$3,981,623 \$0 \$0 \$0 \$0 \$0 \$0 \$0 \$0

D. AUTHORITY

2012 MARKS ROOS FISCAL STATUS REPORT

<u>Date</u>	Amount(s)	Issuing Entity, County, Type of Debt, Purpose	Rating(s) Enhancmt	Type of Sale	Role Participant	Maturity Date/ <u>Type</u>	<u>Interest</u>
06-20-1997	\$26,998,742	Fresno Unified School District Fresno CDIAC Number: 1997-0919 General obligation bond K-12 School Facility Series B Refunding	S:A+	Neg	(BC) Jones Hall (FA) Dale Scott & Assoc (TR) US Bank Corp Trust (UW) Golden W Schools FA	08-01-21 Serial	TIC: NIC:6.608

LOCAL OBLIGOR INFORMATION

A. FUND BALANCES	Authority	B. DELINQUENCY	C. TEETER PLAN
	Authority		

Capitalized Reserve Principal Amt **Minimum Bond Bond Reserve** Interest \$0 Teeter Plan Participant **Year** Outstanding Reserve **Fund** Fund (%) Rate(%) \$0 11/12 \$10,358,742 0

D. AUTHORITY

2012 MARKS ROOS FISCAL STATUS REPORT

<u>Date</u>	Amount(s)	Issuing Entity, County, Type of Debt, Purpose	Rating(s) <u>Enhancmt</u>	Type of Sale	Role Participant	Maturity Date/ <u>Type</u>	<u>Interest</u>
01-29-1998	\$68,491,183	Golden West Schools Financing Authority Multiple CDIAC Number: 1998-0157 Revenue bond K-12 School Facility Downey USD, Greenfield UnESD, Oxnard Refunding	S:AAA M:Aaa Ins	Neg	(BC) Jones Hall (FA) Dale Scott & Assoc (EN) MBIA Corp (TR) First Trust of CA (UW) Kinsell O'Neal	08-01-27 Serial	TIC: NIC: 5.844

YEARLY FISCAL STATUS REPORT INFORMATION

B. ISSUANCE FEE A. FUND BALANCES

Principal Amt Minimum Bond Capitalized **Bond Reserve** Outstanding **Issuance Cost Interest Fund Year** Reserve 11/12 \$31,492,344 \$0 \$0 \$0

E. PROFESSIONAL SERVICE FEE (Current Year Only) C. TEETER PLAN D. INVESTMENT CONTRACT (Current Year Only)

> Service Commission Maturity Interest

Type of Service **Teeter Plan Participant Amount Date Amount Earn** NR NR

F. LOCAL OBLIGORS

			Purchase or	Loan Amount		Current Year	Delin	quency	
Type	<u>Issuer</u>	Date of Loan	Loan Amount	Outstanding	CDIAC Nbr	Admin Fees	Rate	Reported	Tax Type
Purchase	Victor Valley Union High School District		\$30,158,731.00		1997-1805	\$0.00			
Purchase	Downey Unified School District		\$9,680,256.00		1997-1806	\$0.00			
Purchase	Western Placer Unified School District		\$15,052,284.00		1998-0155	\$0.00			
Purchase	Oxnard Union High School District		\$10,199,913.00		1998-0156	\$0.00			
Purchase	Greenfield Union Elementary School		\$3,400,000.00		1998-0158	\$0.00			
		Total	\$68,491,184.00	\$0.00					

2012 MARKS ROOS FISCAL STATUS REPORT

<u>Date</u> <u>Ar</u>	amount(s)	Issuing Entity, County, Type of Debt, Purpose	Rating(s) Enhancmt	Type of Sale	Role Participant	Maturity Date/ <u>Type</u>	<u>Interest</u>
01-29-1998 \$3	30,158,731	Victor Valley Union High School District San Bernardino CDIAC Number: 1997-1805 General obligation bond K-12 School Facility Refunding	NR	Neg	(BC) Bowie Arneson Kadi (FA) Dale Scott & Assoc (TR) State Street Bank Corp (UW) Golden W Schools FA	08-01-20 Serial	TIC: 5.883 NIC:

LOCAL OBLIGOR INFORMATION

A. FUND BALANCES		B. DELINQUENCY	C. TEETER PLAN
	Authority	-	

Reserve Principal Amt **Minimum Bond** Capitalized **Bond Reserve** Interest \$0 **Year** Outstanding Reserve **Fund** Fund (%) Rate(%) **Teeter Plan Participant** 11/12 \$17,138,068 N

D. AUTHORITY

2012 MARKS ROOS FISCAL STATUS REPORT

<u>Date</u>	Amount(s)	Issuing Entity, County, Type of Debt, Purpose	Rating(s) Enhancmt	Type of	f <u>Role Participant</u>	Maturity Date/ <u>Type</u>	<u>Interest</u>
01-29-1998	\$9,680,256	Downey Unified School District Los Angeles CDIAC Number: 1997-1806 General obligation bond K-12 School Facility	NR	Neg	(BC) Bowie Arneson Kadi (FA) Dale Scott & Assoc (TR) State Street Bank Corp (UW) Golden W Schools FA	02-01-27 Serial	TIC: NIC:6.421

LOCAL OBLIGOR INFORMATION

Refunding

A. FUND BALANCES		B. DELINQUENCY	C. TEETER PLAN
	Authority	-	

Reserve Principal Amt **Minimum Bond** Capitalized **Bond Reserve** <u>Year</u> 11/12 Interest \$0 Outstanding Reserve **Fund** Fund (%) Rate(%) **Teeter Plan Participant** \$6,365,256 N 2.08

D. AUTHORITY

2012 MARKS ROOS FISCAL STATUS REPORT

<u>Date</u>	Amount(s)	Issuing Entity, County, Type of Debt, Purpose	Rating(s) Enhancmt	Type of Sale	Role Participant	Maturity Date/ <u>Type</u>	<u>Interest</u>
01-29-1998	\$15,052,284	Western Placer Unified School District Placer CDIAC Number: 1998-0155 General obligation bond K-12 School Facility Refunding	NR	Neg	(BC) Jones Hall (TR) State Street Bank Corp (UW) Golden W Schools FA	08-01-18 Serial	TIC: NIC:5.814

LOCAL OBLIGOR INFORMATION

A. FUND BALANCES		B. DELINQUENCY	C. TEETER PLAN
	Authority		

Principal AmtMinimum BondCapitalizedBond ReserveReserveYearOutstandingReserveInterestFundFund (%)Rate(%)Teeter Plan Participant11/12\$4,816,103\$0\$000Y

D. AUTHORITY

2012 MARKS ROOS FISCAL STATUS REPORT

<u>Date</u>	Amount(s)	Issuing Entity, County, Type of Debt, Purpose	Rating(s) Enhancmt	Type of Sale	Role Participant	Maturity Date/ <u>Type</u>	<u>Interest</u>
01-29-1998	\$10,199,913	Oxnard Union High School District Ventura CDIAC Number: 1998-0156 General obligation bond K-12 School Facility	NR	Neg	(BC) Jones Hall (FA) Dale Scott & Assoc (TR) State Street Bank Corp (UW) Golden W Schools FA	08-01-27 Serial	TIC: NIC:5.813

LOCAL OBLIGOR INFORMATION

Refunding

A. FUND BALANCES		B. DELINQUENCY	C. TEETER PLAN
	Authority	-	

Principal Amt Minimum Bond Capitalized Bond Reserve Reserve

Year Outstanding Reserve Interest Fund Fund (%) Rate(%) Teeter Plan Participant
11/12 \$6,759,913 \$0 \$0 \$0 \$0 \$0 \$0 \$0 \$0 \$0

D. AUTHORITY

2012 MARKS ROOS FISCAL STATUS REPORT

<u>Date</u>	Amount(s)	Issuing Entity, <u>County, Type of Debt, Purpose</u>	Rating(s) <u>Enhancmt</u>	Type of <u>Sale</u>	f <u>Role Participant</u>	Maturity Date/ <u>Type</u>	<u>Interest</u>
01-29-1998	\$3,400,000	Greenfield Union Elementary School District (Kern Co) Kern CDIAC Number: 1998-0158 General obligation bond K-12 School Facility Refunding	NR	Neg	(BC) Jones Hall (FA) Dale Scott & Assoc (TR) State Street Bank Corp (UW) Golden W Schools FA	08-01-16 Serial	TIC: NIC: 5.689

LOCAL OBLIGOR INFORMATION

A. FUND BALANCES		B. DELINQUENCY	C. TEETER PLAN
	Authority		

	Principal Amt	Minimum Bond	Capitalized	Bond Reserve	Reserve		
<u>Year</u>	Outstanding	Reserve	<u>Interest</u>	Fund	Fund (%)	Rate(%)	Teeter Plan Participant
11/12	\$1,125,000	\$0	\$0	\$0		0	N

D. AUTHORITY

Issuing Authority	CDIAC Nbr	Principal Amt
Golden West Schools Financing Authority	1998-0157	\$68,491,183.00

2012 MARKS ROOS FISCAL STATUS REPORT

<u>Date</u>	Amount(s)	Issuing Entity, County, Type of Debt, Purpose	Rating(s) <u>Enhancmt</u>	Type of Sale	f <u>Role Participant</u>	Maturity Date/ <u>Type</u>	Interest
06-09-2005	\$21,765,000	Golden West Schools Financing Authority Multiple CDIAC Number: 2005-1048 Revenue bond K-12 School Facility Rowland USD	S:AAA/A+ M:Aaa/A2	Neg	(BC) Jones Hall (EN) FGIC (TR) US Bank NA (UW) George K Baum	09-01-24 Serial	TIC: NIC:4.344

YEARLY FISCAL STATUS REPORT INFORMATION

B. ISSUANCE FEE A. FUND BALANCES

Bond Reserve Principal Amt Minimum Bond Capitalized **Year Outstanding** Reserve Interest **Fund**

Issuance Cost 11/12 \$19,535,000 \$0 \$0 \$0

NR

C. TEETER PLAN D. INVESTMENT CONTRACT (Current Year Only) E. PROFESSIONAL SERVICE FEE (Current Year Only)

> Service Commission Interest Maturity Type of Service **Amount Date Amount Earn**

NR

N

F. LOCAL OBLIGORS

Teeter Plan Participant

			Purchase or	Loan Amount		Current Year	Delir	quency	
Type	<u>Issuer</u>	Date of Loan	Loan Amount	Outstanding	CDIAC Nbr	Admin Fees	Rate	Reported	Tax Type
Purchase	Rowland Unified School District		\$21,641,739.00		2005-1049				
		Total	\$21,641,739.00	\$0.00					

2012 MARKS ROOS FISCAL STATUS REPORT

<u>Date</u>	Amount(s)	Issuing Entity, County, Type of Debt, Purpose	Rating(s) Enhancmt	Type of Sale	Role Participant	Maturity Date/ <u>Type</u>	<u>Interest</u>
06-09-2005	\$21,641,739	Rowland Unified School District Multiple CDIAC Number: 2005-1049 General obligation bond K-12 School Facility Refunding	NR	Neg	(BC) Jones Hall (TR) US Bank NA (UW) Golden W Schools FA	09-01-24 Serial	TIC: NIC:4.344

LOCAL OBLIGOR INFORMATION

A. FUND BALANCES		B. DELINQUENCY	C. TEETER PLAN
	Authority	-	

Reserve Principal Amt **Minimum Bond** Capitalized **Bond Reserve** Outstanding Interest \$0 **Year** Reserve **Fund** Fund (%) Rate(%) **Teeter Plan Participant** 11/12 \$13,852,686 N 1.37

D. AUTHORITY

Issuing AuthorityCDIAC NbrPrincipal AmtGolden West Schools Financing Authority2005-1048\$21,765,000.00

2012 MARKS ROOS FISCAL STATUS REPORT

Issuance Cost

<u>Date</u>	Amount(s)	Issuing Entity, County, Type of Debt, Purpose	Rating(s) Enhancmt	Type of <u>Sale</u>	Role Participant	Maturity Date/ <u>Type</u>	<u>Interest</u>
07-09-2005	\$11,915,000	Golden West Schools Financing Authority Multiple CDIAC Number: 2005-1194 Revenue bond K-12 School Facility Glendora USD	S:AAA/A+	Neg	(BC) Jones Hall (EN) MBIA Corp (TR) US Bank NA (UW) George K Baum	09-01-25 Serial	TIC: NIC:4.188

YEARLY FISCAL STATUS REPORT INFORMATION

B. ISSUANCE FEE A. FUND BALANCES

Bond Reserve Principal Amt Minimum Bond Capitalized **Year Outstanding** Reserve Interest **Fund** 11/12 \$11,290,000 \$0 \$0 \$0

C. TEETER PLAN D. INVESTMENT CONTRACT (Current Year Only) E. PROFESSIONAL SERVICE FEE (Current Year Only)

> Service Commission Interest Maturity Type of Service **Amount Earn**

Teeter Plan Participant Date Amount N NR NR

			Purcnase or	Loan Amount		Current Year	Denn	quency	
Type	<u>Issuer</u>	Date of Loan	Loan Amount	Outstanding	CDIAC Nbr	Admin Fees	Rate	Reported	Tax Type
Purchase	Glendora Unified School District		\$11,910,306.00		2005-1193				
		Total	\$11,910,306.00	\$0.00					

2012 MARKS ROOS FISCAL STATUS REPORT

<u>Date</u>	Amount(s)	Issuing Entity, <u>County, Type of Debt, Purpose</u>	Rating(s) Enhancmt	Type of <u>Sale</u>	Role Participant	Maturity Date/ <u>Type</u>	<u>Interest</u>
07-06-2005	\$11,910,306	Glendora Unified School District Los Angeles CDIAC Number: 2005-1193 General obligation bond K-12 School Facility	NR	Neg	(BC) Jones Hall (TR) US Bank NA (UW) Golden W Schools FA	09-01-25 Term	TIC: NIC: 5.29

LOCAL OBLIGOR INFORMATION

Refunding

A. FUND BALANCES		B. DELINQUENCY	C. TEETER PLAN
	Authority	•	

Reserve Principal Amt **Minimum Bond** Capitalized **Bond Reserve** Interest \$0 **Year** Outstanding Reserve **Fund** Fund (%) Rate(%) **Teeter Plan Participant** 11/12 \$8,010,939 N 1.86

D. AUTHORITY

Issuing AuthorityCDIAC NbrPrincipal AmtGolden West Schools Financing Authority2005-1194\$11,915,000.00

2012 MARKS ROOS FISCAL STATUS REPORT

<u>Date</u>	Amount(s)	Issuing Entity, County , Type of Debt, Purpose	Rating(s) <u>Enhanemt</u>	Type of <u>Sale</u>	f <u>Role Participant</u>	Maturity Date/ <u>Type</u>	<u>Interest</u>
07-21-2005	\$23,895,000	Golden West Schools Financing Authority Multiple CDIAC Number: 2005-1195 Revenue bond	S:AAA	Neg	(BC) Jones Hall (FA) Dale Scott & Co Inc (EN) MBIA Corp (TR) US Bank NA	08-01-29 Comb	TIC: NIC:4.388
		K-12 School Facility Goleta UnSD	Ins		(UW) Stone & Youngberg		

YEARLY FISCAL STATUS REPORT INFORMATION

A. FUND BALANCES	B. ISSUANCE FEE
------------------	-----------------

<u>Year</u> 11/12	Principal Amt Outstanding \$20,270,000	Minimum Bond <u>Reserve</u> \$0	Capitalized <u>Interest</u> \$0	Bond Reserve Fund \$0	<u>Issuance Cost</u> \$0
C. TEETER I	PLAN	D. INVESTMENT	CONTRACT (Current	Year Only)	E. PROFESSIONAL SERVICE FEE (Current Year Only)

Maturity Commission Interest Service

			Purchase or	Loan Amount		Current Year	Delin	quency	
Type	<u>Issuer</u>	Date of Loan	Loan Amount	Outstanding	CDIAC Nbr	Admin Fees	Rate	Reported	Tax Type
Purchase	Goleta Union School District		\$22,420,000.00		2005-1196				
		Total	\$22,420,000.00	\$0.00					

2012 MARKS ROOS FISCAL STATUS REPORT

<u>Date</u>	Amount(s)	Issuing Entity, County, Type of Debt, Purpose	Rating(s) Enhancmt	Type of <u>Sale</u>	f <u>Role Participant</u>	Maturity Date/ <u>Type</u>	<u>Interest</u>
07-21-2005	\$22,420,000	Goleta Union School District Santa Barbara CDIAC Number: 2005-1196 General obligation bond K-12 School Facility	NR	Neg	(BC) Jones Hall (FA) Dale Scott & Co Inc (TR) US Bank NA (UW) Golden W Schools FA	08-01-29 Serial	TIC: NIC:4.388

LOCAL OBLIGOR INFORMATION

Refunding

A. FUND BALANCES	Authority	B. DELINQUENCY	C. TEETER PLAN
------------------	-----------	----------------	----------------

Reserve Principal Amt **Minimum Bond** Capitalized **Bond Reserve** Outstanding Interest \$0 **Year** Reserve **Fund** Fund (%) Rate(%) **Teeter Plan Participant** 11/12 \$20,180,000 Y 0.9

D. AUTHORITY

Issuing AuthorityCDIAC NbrPrincipal AmtGolden West Schools Financing Authority2005-1195\$23,895,000.00

2012 MARKS ROOS FISCAL STATUS REPORT

<u>Date</u>	Amount(s)	Issuing Entity, County, Type of Debt, Purpose	Rating(s) Enhancmt	Type of <u>Sale</u>	Role Participant	Maturity Date/ <u>Type</u>	<u>Interest</u>
07-21-2005	\$1,580,000	Golden West Schools Financing Authority Multiple CDIAC Number: 2005-1197 Revenue bond K-12 School Facility Santa Paula UnHSD	S:AAA/A Ins	Comp	(BC) Jones Hall (FA) Dale Scott & Co Inc (EN) Ambac (TR) US Bank NA (UW) Stone & Youngberg	08-01-18 Serial	TIC: NIC:3.732

YEARLY FISCAL STATUS REPORT INFORMATION

A. FUND BALANCES

B. ISSUANCE FEE

NR

YearOutstanding
11/12Reserve
\$935,000Interest
\$0Fund
\$0Issuance Cost
\$0

C. TEETER PLAN D. INVESTMENT CONTRACT (Current Year Only) E. PROFESSIONAL SERVICE FEE (Current Year Only)

MaturityCommissionInterestService<u>Date</u><u>Amount</u><u>Earn</u><u>Type of Service</u><u>Amount</u>

NR

Y

F. LOCAL OBLIGORS

Teeter Plan Participant

			Purchase or	Loan Amount		Current Year	Delir	iquency	
Type	<u>Issuer</u>	Date of Loan	Loan Amount	Outstanding	CDIAC Nbr	Admin Fees	Rate	Reported	Tax Type
Purchase	Santa Paula Union High School District		\$1,500,000.00		2005-1198				
		Total	\$1,500,000.00	\$0.00					

2012 MARKS ROOS FISCAL STATUS REPORT

<u>Date</u>	Amount(s)	Issuing Entity, County, Type of Debt, Purpose	Rating(s) <u>Enhancmt</u>	Type of <u>Sale</u>	Role Participant	Maturity Date/ <u>Type</u>	<u>Interest</u>
07-21-2005	\$1,500,000	Santa Paula Union High School District Ventura CDIAC Number: 2005-1198 General obligation bond K-12 School Facility	NR	Comp	(BC) Jones Hall (FA) Dale Scott & Co Inc (TR) US Bank NA (UW) Golden W Schools FA	08-01-18 Serial	TIC: NIC: 3.732
		Federally Taxable Refunding					

LOCAL OBLIGOR INFORMATION

A. FUND BALANCES		B. DELINQUENCY	C. TEETER PLAN
	Authority		

	Principal Amt	Minimum Bond	Capitalized	Bond Reserve	Reserve		
<u>Year</u>	Outstanding	Reserve	Interest	Fund	Fund (%)	Rate(%)	Teeter Plan Participant
11/12	\$915,000	\$0	\$0	\$0		4.09	Y

D. AUTHORITY

Issuing Authority	CDIAC Nbr	Principal Amt
Golden West Schools Financing Authority	2005-1197	\$1,580,000.00

2012 MARKS ROOS FISCAL STATUS REPORT

Issuance Cost

Rating(s) <u>Enhancmt</u>	Type of Sale	Role Participant	Date/ <u>Type</u>	<u>Interest</u>
S:AAA M:Aaa Ins	Neg	(BC) Jones Hall (EN) FGIC (TR) US Bank NA (UW) George K Baum	08-01-26 Comb	TIC: NIC:4.367
	S:AAA M:Aaa	S:AAA Neg M:Aaa	S:AAA Neg (BC) Jones Hall M:Aaa (EN) FGIC (TR) US Bank NA (UW) George K Baum	S:AAA Neg (BC) Jones Hall 08-01-26 M:Aaa (EN) FGIC Comb (TR) US Bank NA (UW) George K Baum

YEARLY FISCAL STATUS REPORT INFORMATION

A. FUND BALANCES

B. ISSUANCE FEE

NR

C. TEETER PLAN D. INVESTMENT CONTRACT (Current Year Only) E. PROFESSIONAL SERVICE FEE (Current Year Only)

NR

MaturityCommissionInterestServiceTeeter Plan ParticipantDateAmountEarnType of ServiceAmount

N

			Purchase or	Loan Amount		Current Year	Delir	iquency	
Type	<u>Issuer</u>	Date of Loan	Loan Amount	Outstanding	CDIAC Nbr	Admin Fees	Rate	Reported	Tax Type
Purchase	Beverly Hills Unified School District		\$83,739,631.00		2005-1214				
		Total	\$83,739,631.00	\$0.00					

2012 MARKS ROOS FISCAL STATUS REPORT

<u>Date</u>	Amount(s)	Issuing Entity, <u>County, Type of Debt, Purpose</u>	Rating(s) Enhancmt	Type of <u>Sale</u>	Role Participant	Maturity Date/ <u>Type</u>	<u>Interest</u>
06-16-2005	\$83,739,631	Beverly Hills Unified School District Los Angeles CDIAC Number: 2005-1214 General obligation bond K-12 School Facility Consolidated Ser A & B Refunding	NR	Neg	(BC) Jones Hall (TR) US Bank NA (UW) Golden W Schools FA	08-01-26 Serial	TIC: 5.38 NIC:

LOCAL OBLIGOR INFORMATION

A. FUN	ID BALANCES					B. DELINOUENCY	C. TEETER PLAN
					Authority	_,	
	Principal Amt	Minimum Bond	Capitalized	Bond Reserve	Reserve		
Year	Outstanding	Reserve	Interest	Fund	Fund (%)	Rate(%)	Teeter Plan Particinant

 Year
 Outstanding
 Reserve
 Interest
 Fund
 Fund (%)
 Rate(%)
 Teeter Plan

 11/12
 \$55,295,616
 \$0
 \$0
 \$0
 1.21
 N

D. AUTHORITY

Issuing AuthorityCDIAC NbrPrincipal AmtGolden West Schools Financing Authority2005-1216\$82,616,832.00

2012 MARKS ROOS FISCAL STATUS REPORT

<u>Date</u>	Amount(s)	Issuing Entity, County, Type of Debt, Purpose	Rating(s) <u>Enhancmt</u>	Type of <u>Sale</u>	Role Participant	Maturity Date/ <u>Type</u>	<u>Interest</u>
08-16-2005	\$5,660,000	Golden West Schools Financing Authority Multiple CDIAC Number: 2005-1419 Revenue bond K-12 School Facility Jefferson UnHSD	S:AAA Ins	Neg	(BC) Jones Hall (FA) Dale Scott & Co Inc (EN) MBIA Corp (TR) US Bank NA (UW) Stone & Youngberg	08-01-30 Comb	TIC: 4.448 NIC:

YEARLY FISCAL STATUS REPORT INFORMATION

B. ISSUANCE FEE A. FUND BALANCES

Bond Reserve Principal Amt Minimum Bond Capitalized **Year Outstanding** Reserve Interest **Fund**

Issuance Cost 11/12 \$5,030,000 \$0 \$0 \$0

NR

C. TEETER PLAN D. INVESTMENT CONTRACT (Current Year Only) E. PROFESSIONAL SERVICE FEE (Current Year Only)

NR

Service Commission Interest Maturity **Teeter Plan Participant** Type of Service **Amount Date Amount Earn**

N

			Purchase or	Loan Amount		Current Year	Delin	quency	
Type	<u>Issuer</u>	Date of Loan	Loan Amount	Outstanding	CDIAC Nbr	Admin Fees	Rate	Reported	Tax Type
Purchase	Jefferson Union High School District		\$5,045,000.00		2005-1420				
		Total	\$5,045,000.00	\$0.00					

2012 MARKS ROOS FISCAL STATUS REPORT

<u>Date</u>	Amount(s)	Issuing Entity, <u>County, Type of Debt, Purpose</u>	Rating(s) <u>Enhancmt</u>	Type of Sale	Role Participant	Maturity Date/ <u>Type</u>	<u>Interest</u>
08-16-2005	\$5,045,000	Jefferson Union High School District San Mateo CDIAC Number: 2005-1420 General obligation bond K-12 School Facility	NR	Neg	(BC) Jones Hall (FA) Dale Scott & Co Inc (TR) US Bank NA (UW) Golden W Schools FA	08-01-30 Serial	TIC: NIC:4.41
		Refunding					

LOCAL OBLIGOR INFORMATION

A. FUND BALANCES		B. DELINQUENCY	C. TEETER PLAN
	Authority	-	

Reserve Principal Amt **Minimum Bond** Capitalized **Bond Reserve** Interest \$0 **Year** Outstanding Reserve **Fund** Fund (%) Rate(%) **Teeter Plan Participant** 11/12 \$4,670,000 N 2.04

D. AUTHORITY

Issuing AuthorityCDIAC NbrPrincipal AmtGolden West Schools Financing Authority2005-1419\$5,660,000.00

2012 MARKS ROOS FISCAL STATUS REPORT

<u>Date</u>	Amount(s)	Issuing Entity, <u>County, Type of Debt, Purpose</u>	Rating(s) <u>Enhancmt</u>	Type of <u>Sale</u>	Role Participant	Maturity Date/ <u>Type</u>	<u>Interest</u>
08-24-2005	\$17,305,000	Golden West Schools Financing Authority Multiple CDIAC Number: 2005-1459 Revenue bond K-12 School Facility Carpinteria USD	S:AAA/A Ins	Neg	(BC) Jones Hall (FA) Dale Scott & Co Inc (EN) Ambac (TR) US Bank NA (UW) Stone & Youngberg	08-01-28 Comb	TIC: 4.334 NIC:

YEARLY FISCAL STATUS REPORT INFORMATION

A. FUND BALANCES

B. ISSUANCE FEE

NR

C. TEETER PLAN D. INVESTMENT CONTRACT (Current Year Only) E. PROFESSIONAL SERVICE FEE (Current Year Only)

MaturityCommissionInterestServiceDateAmountEarnType of ServiceAmount

NR

Y

F. LOCAL OBLIGORS

Teeter Plan Participant

			Purchase or	Loan Amount		Current Year	Delir	iquency	
Type	<u>Issuer</u>	Date of Loan	Loan Amount	Outstanding	CDIAC Nbr	Admin Fees	Rate	Reported	Tax Type
Purchase	Carpinteria Unified School District		\$15,675,000.00		2005-1460				
		Total	\$15,675,000.00	\$0.00					

2012 MARKS ROOS FISCAL STATUS REPORT

<u>Date</u>	Amount(s)	Issuing Entity, <u>County, Type of Debt, Purpose</u>	Rating(s) Enhancmt	Type of <u>Sale</u>	f <u>Role Participant</u>	Maturity Date/ <u>Type</u>	<u>Interest</u>
08-24-2005	\$15,675,000	Carpinteria Unified School District Santa Barbara CDIAC Number: 2005-1460 General obligation bond K-12 School Facility	NR	Neg	(BC) Jones Hall (FA) Dale Scott & Co Inc (TR) US Bank NA (UW) Golden W Schools FA	08-01-28 Serial	TIC: NIC:5.439

LOCAL OBLIGOR INFORMATION

Refunding

A. FUND BALANCES		B. DELINQUENCY	C. TEETER PLAN
	Authority	•	

Reserve Principal Amt **Minimum Bond** Capitalized **Bond Reserve** Outstanding Interest \$0 **Year** Reserve **Fund** Fund (%) Rate(%) **Teeter Plan Participant** 11/12 \$13,140,000 Y

D. AUTHORITY

Issuing AuthorityCDIAC NbrPrincipal AmtGolden West Schools Financing Authority2005-1459\$17,305,000.00

2012 MARKS ROOS FISCAL STATUS REPORT

<u>Date</u>	Amount(s)	Issuing Entity, County, Type of Debt, Purpose	Rating(s) <u>Enhancmt</u>	Type of Sale	f <u>Role Participant</u>	Maturity Date/ <u>Type</u>	<u>Interest</u>
09-01-2005	\$33,985,000	Golden West Schools Financing Authority Multiple CDIAC Number: 2005-1487 Revenue bond College, University Facility Peralta CCD	S:AAA/AA- M:Aaa/Aa3	Neg	(BC) Jones Hall (FA) Dale Scott & Co Inc (EN) MBIA Corp (TR) US Bank NA (UW) Stone & Youngberg	08-01-25 Comb	TIC: 4.228 NIC:

YEARLY FISCAL STATUS REPORT INFORMATION

A. FUND BALANCES	B. ISSUANCE FEE
------------------	-----------------

C. TEETER PLAN

D. INVESTMENT CONTRACT (Current Year Only)

Maturity

Commission

Interest

E. PROFESSIONAL SERVICE FEE (Current Year Only)

Service

			Purchase or	Loan Amount		Current Year	Delir	quency	
Type	<u>Issuer</u>	Date of Loan	Loan Amount	Outstanding	CDIAC Nbr	Admin Fees	Rate	Reported	Tax Type
Purchase	Peralta Community College District		\$32,975,000.00		2005-1488				
		Total	\$32,975,000.00	\$0.00					

2012 MARKS ROOS FISCAL STATUS REPORT

<u>Date</u>	Amount(s)	Issuing Entity, County, Type of Debt, Purpose	Rating(s) Enhancmt	Type of Sale	f <u>Role Participant</u>	Maturity Date/ <u>Type</u>	<u>Interest</u>
09-01-2005	\$32,975,000	Peralta Community College District Alameda CDIAC Number: 2005-1488 General obligation bond College, University Facility	NR	Neg	(BC) Jones Hall (FA) Dale Scott & Co Inc (TR) US Bank NA (UW) Golden W Schools FA	08-01-25 Serial	TIC: 4.23 NIC:

LOCAL OBLIGOR INFORMATION

Refunding

A. FUND BALANCES		B. DELINQUENCY	C. TEETER PLAN
	Authority	-	

Reserve Principal Amt **Minimum Bond** Capitalized **Bond Reserve** Outstanding Interest \$0 **Year** Reserve **Fund** Fund (%) Rate(%) **Teeter Plan Participant** 11/12 \$29,975,000 Y 2.35

D. AUTHORITY

Issuing AuthorityCDIAC NbrPrincipal AmtGolden West Schools Financing Authority2005-1487\$33,985,000.00

2012 MARKS ROOS FISCAL STATUS REPORT

<u>Date</u>	Amount(s)	Issuing Entity, County, Type of Debt, Purpose	Rating(s) <u>Enhancmt</u>	Type of	f <u>Role Participant</u>	Maturity Date/ <u>Type</u>	<u>Interest</u>
08-25-2005	\$29,230,000	Golden West Schools Financing Authority Multiple CDIAC Number: 2005-1490 Revenue bond K-12 School Facility	S:AAA/A+	Neg	(BC) Jones Hall (FA) Dale Scott & Co Inc (EN) Ambac (TR) US Bank NA	08-01-24 Serial	TIC: 4.156 NIC:
		Chula Vista ESD	1113		(UW) Banc of America Sec		

YEARLY FISCAL STATUS REPORT INFORMATION

A. FUND BALANCES

B. ISSUANCE FEE

C. TEETER PLAN D. INVESTMENT CONTRACT (Current Year Only) E. PROFESSIONAL SERVICE FEE (Current Year Only)

Maturity Commission Interest Service

<u>Date Amount Earn Type of Service Amount</u>

Teeter Plan Participant

Amount Earn
NR NR

			Purcnase or	Loan Amount		Current Year	Denn	quency	
Type	<u>Issuer</u>	Date of Loan	Loan Amount	Outstanding	CDIAC Nbr	Admin Fees	Rate	Reported	Tax Type
Purchase	Chula Vista Elementary School District		\$28,160,000.00		2005-1489				
		Total	\$28,160,000.00	\$0.00					

2012 MARKS ROOS FISCAL STATUS REPORT

<u>Date</u>	Amount(s)	Issuing Entity, <u>County, Type of Debt, Purpose</u>	Rating(s) Enhancmt	Type of <u>Sale</u>	Role Participant	Maturity Date/ <u>Type</u>	<u>Interest</u>
08-25-2005	\$28,160,000	Chula Vista Elementary School District San Diego CDIAC Number: 2005-1489 General obligation bond K-12 School Facility	NR	Neg	(BC) Jones Hall (FA) Dale Scott & Co Inc (PU) Golden W Schools FA (TR) US Bank NA	08-01-24 Serial	TIC: 4.605 NIC:

LOCAL OBLIGOR INFORMATION

A. FUND BALANCES		B. DELINQUENCY	C. TEETER PLAN
	Authority	-	

Authorit Principal Amt Minimum Bond Capitalized Bond Reserve Reserve

Refunding

D. AUTHORITY

Issuing AuthorityCDIAC NbrPrincipal AmtGolden West Schools Financing Authority2005-1490\$29,230,000.00

2012 MARKS ROOS FISCAL STATUS REPORT

<u>Date</u>	Amount(s)	Issuing Entity, County, Type of Debt, Purpose	Rating(s) Enhancmt	Type of Sale	f <u>Role Participant</u>	Maturity Date/ <u>Type</u>	<u>Interest</u>
12-16-2005	\$3,065,000	Golden West Schools Financing Authority Multiple CDIAC Number: 2005-1756 Revenue bond K-12 School Facility Pacific Grove USD	S:AAA/AA Ins	Neg	(BC) Jones Hall (FA) Dale Scott & Co Inc (EN) Ambac (TR) US Bank NA (UW) Stone & Youngberg	08-01-29 Comb	TIC: NIC:4.514

YEARLY FISCAL STATUS REPORT INFORMATION

A. FUND BALANCES

B. ISSUANCE FEE

Principal Amt Minimum Bond Capitalized Bond Reserve
Year Outstanding Reserve Interest Fund

 Year
 Outstanding
 Reserve
 Interest
 Fund
 Issuance Cost

 11/12
 \$2,665,000
 \$0
 \$0
 \$0

C. TEETER PLAN D. INVESTMENT CONTRACT (Current Year Only) E. PROFESSIONAL SERVICE FEE (Current Year Only)

Maturity Commission Interest Service Amount

Teeter Plan Participant Date Amount NR NR Type of Service Amount NR

F. LOCAL OBLIGORS

Purchase or **Current Year** Delinquency Loan Amount Rate Reported **Date of Loan** Loan Amount **Outstanding** CDIAC Nbr Admin Fees Tax Type **Type** Issuer Purchase Pacific Grove Unified School District \$2,745,000.00 2005-1757 \$2,745,000.00 \$0.00 Total

2012 MARKS ROOS FISCAL STATUS REPORT

<u>Date</u>	Amount(s)	Issuing Entity, County, Type of Debt, Purpose	Rating(s) <u>Enhancmt</u>	Type of Sale	Role Participant	Maturity Date/ <u>Type</u>	<u>Interest</u>
12-16-2005	\$2,745,000	Pacific Grove Unified School District Monterey CDIAC Number: 2005-1757 General obligation bond K-12 School Facility	NR	Neg	(BC) Jones Hall (FA) Dale Scott & Co Inc (TR) US Bank NA (UW) Golden W Schools FA	08-01-29 Comb	TIC: NIC:4.514
		Refunding					

LOCAL OBLIGOR INFORMATION

A. FUND BALANCES		B. DELINQUENCY	C. TEETER PLAN
	Authority	-	

Reserve Principal Amt **Minimum Bond** Capitalized **Bond Reserve** Interest **Year** Outstanding Reserve **Fund** Fund (%) Rate(%) **Teeter Plan Participant** 11/12 \$134,517 \$2,445,000 \$3,936,614 N

D. AUTHORITY

Issuing AuthorityCDIAC NbrPrincipal AmtGolden West Schools Financing Authority2005-1756\$3,065,000.00

2012 MARKS ROOS FISCAL STATUS REPORT

Issuance Cost

<u>Date</u>	Amount(s)	Issuing Entity, County, Type of Debt, Purpose	Rating(s) Enhancmt	Type of <u>Sale</u>	Role Participant	Maturity Date/ <u>Type</u>	<u>Interest</u>
11-22-2005	\$5,205,000	Golden West Schools Financing Authority Multiple CDIAC Number: 2005-1854 Public lease revenue bond K-12 School Facility Hemet USD	S:AAA Ins	Comp	(BC) Jones Hall (FA) Dale Scott & Co Inc (EN) FSA (TR) The Bank of NY Trust Co (UW) Citigroup Global Markets	04-01-27 Serial	TIC: 4.407 NIC:

YEARLY FISCAL STATUS REPORT INFORMATION

B. ISSUANCE FEE A. FUND BALANCES

Principal Amt Minimum Bond Capitalized **Bond Reserve** Year Outstanding Reserve Interest **Fund** 11/12 \$3,980,000 \$0 \$0 \$0

C. TEETER PLAN E. PROFESSIONAL SERVICE FEE (Current Year Only) D. INVESTMENT CONTRACT (Current Year Only)

Maturity Commission Interest

Service **Teeter Plan Participant** Type of Service **Amount Date** Earn **Amount** Y NR NR

F. LOCAL OBLIGORS

Purchase or **Current Year** Delinquency Loan Amount Rate Reported **Date of Loan** Loan Amount **Outstanding** CDIAC Nbr Admin Fees Tax Type **Type** Issuer 2005-1855 Purchase Hemet Unified School District \$5,205,000.00 \$5,205,000.00 \$0.00 Total

2012 MARKS ROOS FISCAL STATUS REPORT

<u>Date</u>	Amount(s)	Issuing Entity, County, Type of Debt, Purpose	Rating(s) <u>Enhancmt</u>	Type of Sale	Role Participant	Maturity Date/ <u>Type</u>	<u>Interest</u>
11-22-2005	\$5,205,000	Hemet Unified School District Riverside CDIAC Number: 2005-1855 Public lease revenue bond K-12 School Facility	S:AAA Ins	Comp	(BC) Jones Hall (FA) Dale Scott & Co Inc (EN) FSA (TR) The Bank of NY Trust Co (UW) Golden W Schools FA	04-01-27 Serial	TIC: 4.407 NIC:

Refunding

LOCAL OBLIGOR INFORMATION

A. FUND BALANCES						B. DELINQUENCY	C. TEETER PLAN
	Principal Amt	Minimum Bond	Capitalized	Bond Reserve	Reserve		
<u>Year</u>	Outstanding	Reserve	Interest	Fund	Fund (%)	Rate(%)	Teeter Plan Participant
11/12	\$3,980,000	\$0	\$0	\$0		4.54	Y
D. AUTHOR	ITY						

Issuing AuthorityCDIAC NbrPrincipal AmtGolden West Schools Financing Authority2005-1854\$5,205,000.00

2012 MARKS ROOS FISCAL STATUS REPORT

Issuance Cost

<u>Date</u>	Amount(s)	Issuing Entity, County, Type of Debt, Purpose	Rating(s) Enhancmt	Type of <u>Sale</u>	Role Participant	Maturity Date/ <u>Type</u>	<u>Interest</u>
12-08-2005	\$37,325,000	Golden West Schools Financing Authority Multiple CDIAC Number: 2005-1951 Revenue bond K-12 School Facility Placentia-Yorba Linda USD	S:AAA/A+ M:Aaa/Aa3	Neg	(BC) Jones Hall (EN) Ambac (TR) The Bank of NY Trust Co (UW) George K Baum	08-01-24 Serial	TIC: NIC:4.59

YEARLY FISCAL STATUS REPORT INFORMATION

A. FUND BALANCES

B. ISSUANCE FEE

NR

YearOutstanding
11/12Reserve
\$33,655,000Minimum Bond
ReserveCapitalized
Interest
\$0Bond Reserve
Fund
\$0

C. TEETER PLAN D. INVESTMENT CONTRACT (Current Year Only) E. PROFESSIONAL SERVICE FEE (Current Year Only)

MaturityCommissionInterestService<u>Date</u><u>Amount</u><u>Earn</u><u>Type of Service</u><u>Amount</u>

NR

Y

F. LOCAL OBLIGORS

Teeter Plan Participant

			Purchase or	Loan Amount		Current Year	Delir	nquency	
Type	<u>Issuer</u>	Date of Loan	Loan Amount	Outstanding	CDIAC Nbr	Admin Fees	Rate	Reported	Tax Type
Purchase	Placentia-Yorba Linda Unified School		\$35,728,410.00		2005-1952				
		Total	\$35,728,410.00	\$0.00					

2012 MARKS ROOS FISCAL STATUS REPORT

<u>Date</u>	Amount(s)	Issuing Entity, County, Type of Debt, Purpose	Rating(s) Enhancmt	Type of Sale	Role Participant	Maturity Date/ <u>Type</u>	<u>Interest</u>
12-08-2005	\$35,728,410	Placentia-Yorba Linda Unified School District Orange CDIAC Number: 2005-1952 General obligation bond K-12 School Facility Series A Refunding	NR	Neg	(BC) Jones Hall (TR) The Bank of NY Trust Co (UW) Golden W Schools FA	08-01-24 Serial	TIC: 5.874 NIC:

LOCAL OBLIGOR INFORMATION

A. FUND B	ALANCES			B. DELINOUENCY	C. TEETER PLAN		
11,101,22					Authority	2,2221,4621,61	OV I EE I EI I EI I V
	Principal Amt	Minimum Bond	Capitalized	Bond Reserve	Reserve		
<u>Year</u>	Outstanding	Reserve	<u>Interest</u>	Fund	Fund (%)	Rate(%)	Teeter Plan Participant

 Year
 Outstanding
 Reserve
 Interest
 Fund
 Fund (%)
 Rate(%)
 Teeter Plant

 11/12
 \$24,858,421
 \$0
 \$0
 1.68
 Y

D. AUTHORITY

Issuing AuthorityCDIAC NbrPrincipal AmtGolden West Schools Financing Authority2005-1951\$37,325,000.00

2012 MARKS ROOS FISCAL STATUS REPORT

<u>Date</u>	Amount(s)	Issuing Entity, County, Type of Debt, Purpose	Rating(s) Enhancmt	Type of <u>Sale</u>	Role Participant	Maturity Date/ <u>Type</u>	<u>Interest</u>
11-01-2006	\$10,740,000	Merced Community College District School Facilities Financing Authority Multiple CDIAC Number: 2006-1127 Revenue bond College, University Facility ID No 2	S:AAA/A+ M:Aaa/A2	Neg	(BC) Orrick Herrington (EN) MBIA Corp (TR) The Bank of NY Trust Co (UW) Stone & Youngberg	08-01-25 Serial	TIC: NIC:4.271

YEARLY FISCAL STATUS REPORT INFORMATION

A. FUND BALANCES	B. ISSUANCE FEE

	Principal Amt	Minimum Bond	Capitalized	Bond Reserve	
<u>Year</u>	Outstanding	Reserve	Interest	<u>Fund</u>	Issuance Cost
11/12	\$10,185,000		\$0	\$0	

C. TEETER PLAN D. INVESTMENT CONTRACT (Current Year Only) E. PROFESSIONAL SERVICE FEE (Current Year Only)

MaturityCommissionInterestServiceTeeter Plan ParticipantDateAmountEarnType of ServiceAmountYNRNRTrustee\$1,800

			Purchase or	Loan Amount		Current Year	Delin	quency	
Type	<u>Issuer</u>	Date of Loan	Loan Amount	Outstanding	CDIAC Nbr	Admin Fees	Rate	Reported	Tax Type
Purchase	Merced Community College District		\$10,434,847.00		2006-1128				
		Total	\$10,434,847.00	\$0.00					

2012 MARKS ROOS FISCAL STATUS REPORT

<u>Date</u>	Amount(s)	Issuing Entity, County, Type of Debt, Purpose	Rating(s) Enhancmt	Type of Sale	Role Participant	Maturity Date/ <u>Type</u>	<u>Interest</u>
11-01-2006	\$10,434,847	Merced Community College District Multiple CDIAC Number: 2006-1128 General obligation bond College, University Facility Los Banos Campus Area ID No 2 Refunding	NR	Neg	(BC) Orrick Herrington (FA) Stone & Youngberg (TR) The Bank of NY Trust Co (UW) Merced CCD School FFA	08-01-25 Serial	TIC: NIC:5.019

LOCAL OBLIGOR INFORMATION

A. FUND B	ALANCES					B. DELINOUENCY	C. TEETER PLAN
					Authority		
	Principal Amt	Minimum Bond	Capitalized	Bond Reserve	Reserve		
<u>Year</u>	Outstanding	Reserve	Interest	Fund	Fund (%)	Rate(%)	Teeter Plan Participant
11/12	\$10,019,847	\$0	\$0	\$0		3 82	Y

D. AUTHORITY

<u>Issuing Authority</u>	CDIAC Nbr	Principal Amt
Merced Community College District School Facilities Financing Authority	2006-1127	\$10.740.000.00

2012 MARKS ROOS FISCAL STATUS REPORT

<u>Date</u>	Amount(s)	Issuing Entity, <u>County, Type of Debt, Purpose</u>	Rating(s) Enhancmt	Type of <u>Sale</u>	Role Participant	Maturity Date/ <u>Type</u>	Interest
02-28-2006	\$1,673,635	Luther Burbank School District Santa Clara CDIAC Number: 2006-0081 General obligation bond K-12 School Facility Series A Refunding	S:A-	Neg	(BC) Jones Hall (FA) Caldwell Flores (TR) US Bank NA (UW) Pacific Vlys Schools FA	08-01-15 Serial	TIC: 8.257 NIC:

LOCAL OBLIGOR INFORMATION

A. FUND BALANCES		B. DELINQUENCY	C. TEETER PLAN
	Authority	•	

	Principal Amt	Minimum Bond	Capitalized	Bond Reserve	Reserve		
Year	Outstanding	Reserve	<u>Interest</u>	Fund	Fund (%)	Rate(%)	Teeter Plan Participant
11/12	\$671,842	\$0	\$0	\$0		0	N

D. AUTHORITY

Issuing AuthorityCDIAC NbrPrincipal AmtPacific Valleys Schools Financing Authority2006-0199\$2,065,000.00



2012 MARKS ROOS FISCAL STATUS REPORT

<u>Date</u>	Amount(s)	Issuing Entity, <u>County, Type of Debt, Purpose</u>	Rating(s) <u>Enhancmt</u>	Type of <u>Sale</u>	Role Participant	Maturity Date/ <u>Type</u>	<u>Interest</u>
10-10-2002	\$17,841,417	San Jacinto Financing Authority Multiple CDIAC Number: 2002-1413 Revenue bond Multiple Capital Improvements, Public Works	NR	Neg	(BC) Best Best & Krieger (FA) Harrell & Co Advisors (TR) Union Bank of CA (UW) Elliott Associates	09-01-34 Comb	TIC: 6.611 NIC:

YEARLY FISCAL STATUS REPORT INFORMATION

A. FUND BALANCES

B. ISSUANCE FEE

 Year
 Outstanding 1/1/12
 Reserve (\$1,604,785\$)
 Interest (\$0
 Fund (\$24,177\$)
 Issuance Cost (\$0

 11/12
 \$20,059,817
 \$1,604,785
 \$0
 \$24,177
 \$0

C. TEETER PLAN D. INVESTMENT CONTRACT (Current Year Only) E. PROFESSIONAL SERVICE FEE (Current Year Only)

\$0

MaturityCommissionInterestServiceTeeter Plan ParticipantDateAmountEarnType of ServiceAmount

F. LOCAL OBLIGORS

Ν

			Purchase or	Loan Amount		Current Year	Delin	quency	
<u>Type</u>	<u>Issuer</u>	Date of Loan	Loan Amount	Outstanding	CDIAC Nbr	Admin Fees	Rate	Reported	Tax Type
Purchase	San Jacinto CFD No 2002-1		\$17,841,417.00		2002-1409				
Purchase	San Jacinto CFD No 2		\$18,267,763.00		2002-1410				
		Total	\$36,109,180.00	\$0.00					

MISCELLANEOUS

The following have previously refunded: 2002-1410 on 4-1-2009 were called by the City FY 08/09 Leaving 1 Local Obligor's and the Authority report outstanding.

2012 MARKS ROOS FISCAL STATUS REPORT

<u>Date</u>	Amount(s)	Issuing Entity, County, Type of Debt, Purpose	Rating(s) <u>Enhancmt</u>	Type of Sale	Role Participant	Maturity Date/ <u>Type</u>	<u>Interest</u>
05-28-2008	\$59,874,157	School Facilities Financing Authority Multiple CDIAC Number: 2008-0427 Revenue bond K-12 School Facility Grant Joint UnHSD	M:Aaa/A2 F:AAA/A Ins	Neg	(BC) Orrick Herrington (FA) CA Financial Service (EN) FSA (TR) US Bank NA (UW) UBS Securities	08-01-42 Comb	TIC: 5.219 NIC:

YEARLY FISCAL STATUS REPORT INFORMATION

A. FUND BALANCES

B. ISSUANCE FEE

YearOutstanding
11/12ReserveInterest
\$59,026,231Fund
\$0Issuance Cost

NR

C. TEETER PLAN D. INVESTMENT CONTRACT (Current Year Only) E. PROFESSIONAL SERVICE FEE (Current Year Only)

MaturityCommissionInterestService<u>Date</u><u>Amount</u><u>Earn</u><u>Type of Service</u><u>Amount</u>

NR

v

F. LOCAL OBLIGORS

Teeter Plan Participant

			Purchase or	Loan Amount		Current Year	Delin	quency	
Type	<u>Issuer</u>	Date of Loan	Loan Amount	Outstanding	CDIAC Nbr	Admin Fees	Rate	Reported	Tax Type
Purchase	Grant Joint Union High School District		\$51,404,756.00		2008-0428	\$0.00			
		Total	\$51,404,756.00	\$0.00					

2012 MARKS ROOS FISCAL STATUS REPORT

<u>Date</u>	Amount(s)	Issuing Entity, <u>County, Type of Debt, Purpose</u>	Rating(s) Enhancmt	Type of <u>Sale</u>	f <u>Role Participant</u>	Maturity Date/ <u>Type</u>	<u>Interest</u>
05-28-2008	\$51,404,756	Grant Joint Union High School District Multiple CDIAC Number: 2008-0428 General obligation bond K-12 School Facility	NR	Neg	(BC) Orrick Herrington (FA) CA Financial Service (PU) School Facilities FA (TR) US Bank NA	08-01-42 Serial	TIC: 6.086 NIC:

LOCAL OBLIGOR INFORMATION

Refunding

A. FUND BALANCES		B. DELINQUENCY	C. TEETER PLAN
	Authority	•	

Reserve **Principal Amt Minimum Bond** Capitalized **Bond Reserve** Outstanding **Fund** \$0 **Year** Reserve **Interest** Fund (%) Rate(%) **Teeter Plan Participant** 11/12 \$46,545,415 Y 2.92

D. AUTHORITY

Issuing AuthorityCDIAC NbrPrincipal AmtSchool Facilities Financing Authority2008-0427\$59,874,157.00

2012 MARKS ROOS FISCAL STATUS REPORT

<u>Date</u>	Amount(s)	Issuing Entity, County, Type of Debt, Purpose	Rating(s) <u>Enhancmt</u>	Type of Sale	f <u>Role Participant</u>	Maturity Date/ <u>Type</u>	Interest
05-01-2011	\$19,770,000	Tracy School Facilities Financing Authority Multiple CDIAC Number: 2011-0431 Revenue bond K-12 School Facility Series A, Qualified School Construction Bonds Federally Taxable	NR	Neg	(BC) Orrick Herrington (FA) KNN Public Finance (PU) JP Morgan Chase Bank (TR) The Bank of NY Mellon	05-01-26 Term	TIC: NIC:0.015

YEARLY FISCAL STATUS REPORT INFORMATION

A FUND RALANCES	B. ISSUANCE FEE

	Principal Amt	Minimum Bond	Capitalized	Bond Reserve	
<u>Year</u>	Outstanding	Reserve	<u>Interest</u>	<u>Fund</u>	Issuance Cost
11/12	\$19,770,000	\$0	\$0	\$0	\$0

C. TEETER PLAN

D. INVESTMENT CONTRACT (Current Year Only)

E. PROFESSIONAL SERVICE FEE (Current Year Only)

Service Maturity Commission Interest **Teeter Plan Participant** Date Type of Service **Amount** Amount **Earn** NR NR Audit \$2,500 Trustee \$3,200

			Purchase or	Loan Amount		Current Year	Delir	quency	
Type	<u>Issuer</u>	Date of Loan	Loan Amount	Outstanding	CDIAC Nbr	Admin Fees	Rate	Reported	Tax Type
Purchase	Tracy Unified School District		\$16,000,000.00		2011-0432				
		Total	\$16,000,000.00	\$0.00					

2012 MARKS ROOS FISCAL STATUS REPORT

<u>Date</u>	Amount(s)	Issuing Entity, County, Type of Debt, Purpose	Rating(s) Enhancmt	Type of <u>Sale</u>	Role Participant	Maturity Date/ <u>Type</u>	<u>Interest</u>
05-01-2011	\$16,000,000	Tracy Unified School District San Joaquin CDIAC Number: 2011-0432 General obligation bond K-12 School Facility ID No 3 Series A Federally Taxable	NR	Neg	(BC) Orrick Herrington (FA) KNN Public Finance (PU) Tracy Sch Facs FA (TR) The Bank of NY Mellon	05-01-26 Term	TIC: 3 NIC:

LOCAL OBLIGOR INFORMATION

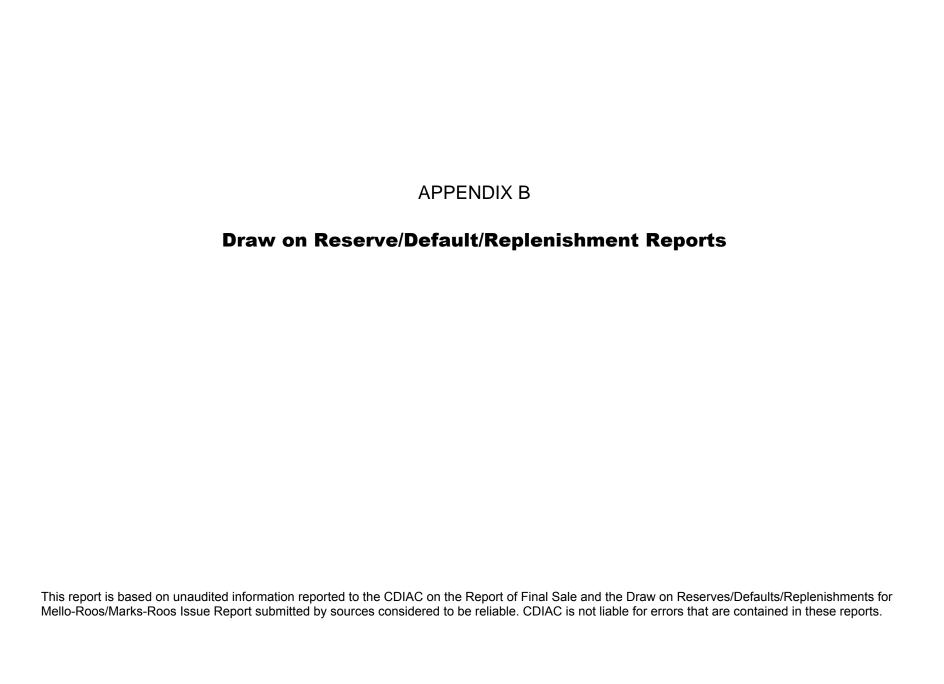
A. FUND BALANCES	B. DELINQUENCY	C. TEETER PLAN
THE CITE BILLINGED	Di DEBINQUENCI	C. ILLILICIA

Authority

Reserve **Principal Amt** Capitalized **Bond Reserve Minimum Bond** Outstanding Interest Year Reserve **Fund** Fund (%) Rate(%) **Teeter Plan Participant** 11/12 \$16,000,000 \$0 \$0 \$0 Y

D. AUTHORITY

Issuing AuthorityCDIAC NbrPrincipal AmtTracy School Facilities Financing Authority2011-0431\$19,770,000.00



2012 MARKS ROOS DRAW ON RESERVE/DEFAULT/REPLENISHMENT REPORT

		Issuing Entity,	Rating(s)	Type of		Maturity Date/	Interest Rate/
<u>Date</u>	Amount(s)	County, Type of Debt, Purpose	Enhancmt	Sale	Role / Paricipant	Type	Type
11-24-2004	\$3,590,000	California Statewide Communities Development Authority Multiple	NR	Neg	(BC) Orrick Herrington (TR) Wells Fargo Bank NA	09-02-34 Comb	NIC:5.557
		CDIAC Number: 2004-1837 Revenue bond Multiple Capital Improvements, Public Works			(UW) RBC Dain Rauscher		T(C).557
		Contra Costa/Napa/Placer & Sacramento Counties AD No 04-01					

B. CONTACT INFORMATION

A. DRAW ON RESERVE/DEFAULT/REPLENISHMENT REPORTED

Amount

Amount

Reported	Event	Type of Event	Withdrawn	Organization	Contact Person	Phone Number
9/13/2011	2/17/2011	Replenishment	\$6,788.87	Willdan Financial Services	Dave Onate	(951) 587-3500 ext:

C. MISCELLANEOUS

On September 9, 2010 \$6,788.87 was drawn on the reserve fund to reimburse the County of Contra Costa for delinquent installments in order to begin foreclosure process on certain parcels within the county.

On February 17, 2011, \$6,788.87 was deposited into the reserve fund to replenish the reserve requirement.

A. DRAW ON RESERVE/DEFAULT/REPLENISHMENT REPORTED

B. CONTACT INFORMATION

Reported	Event	Type of Event	Withdrawn	Organization	Contact Person	Phone Number
9/13/2011	5/5/2011	Replenishment	\$4.384.26	Willdan Financial Services	Dave Onate	(951) 587-3500 ext:

C. MISCELLANEOUS

On September 2, 2010 \$4,384.26 was drawn on the reserve fund relating to the County of Sacramento portion of the Obligations to make the September 2, 2010 debt service payment. Such draw was required due to delinquencies on the assessment installments securing the Obligations.

On May 5, 2011, \$4,384.26 was deposited into the reserve fund to replenish the reserve draw on September 2, 2010 for County of Sacramento.

2012 MARKS ROOS DRAW ON RESERVE/DEFAULT/REPLENISHMENT REPORT

		Issuing Entity,	Rating(s)	Type of		Maturity Date/	Interest Rate/
<u>Date</u>	Amount(s)	County, Type of Debt, Purpose	Enhancmt	Sale	Role / Paricipant	Type	Type

B. CONTACT INFORMATION

A. DRAW ON RESERVE/DEFAULT/REPLENISHMENT REPORTED

Amount

ReportedEventType of EventWithdrawnOrganizationContact PersonPhone Number9/13/20119/2/2011Draw on Reserve\$12,731.75Willdan Financial ServicesDave Onate(951) 587-3500 ext:

C. MISCELLANEOUS

On September 2, 2011, \$12,731.75 was drawn on the reserve fund relating to the County of Contra Costa (\$7,040.61), the County of Placer (\$4,134.10) and the County of Sacramento (\$1,557.04) portions of the Obligations to make the September 2, 2011 debt service payment. Such draw was required due to delinquencies on the assessment installments securing the Obligations.

Combined Reserve Fund Draw: AD 04-01 Contra Costa \$7,040.61, AD 04-01 Placer \$4,134.10 and AD 04-01 Sacramento \$1,557.04.

2012 MARKS ROOS DRAW ON RESERVE/DEFAULT/REPLENISHMENT REPORT

<u>Date</u>	Amount(s)	Issuing Entity, <u>County, Type of Debt, Purpose</u>	Rating(s) <u>Enhancmt</u>	Type of <u>Sale</u>	Role / Paricipant	Maturity Date/ <u>Type</u>	Interest Rate/ <u>Type</u>
07-21-2005	\$10,645,000	California Statewide Communities Development Authority Multiple CDIAC Number: 2005-1373 Revenue bond Multiple Capital Improvements, Public Works SCIP AD Development Impact Fees	NR	Neg	(BC) Orrick Herrington (TR) Wells Fargo Bank NA (UW) RBC Dain Rauscher	09-02-35 Comb	NIC:5.24

B. CONTACT INFORMATION

A. DRAW ON RESERVE/DEFAULT/REPLENISHMENT REPORTED

Amount

Reported	Event	Type of Event	Withdrawn	<u>Organization</u>	Contact Person	Phone Number
9/13/2011	9/2/2011	Draw on Reserve	\$907.74	Willdan Financial Services	Dave Onate	(951) 587-3500 ext:

C. MISCELLANEOUS

On September 2, 2011, \$907.74 was drawn on the reserve fund relating to the County of San Mateo portion of the Obligations to make the September 2, 2011 debt service payment. Such draw was required due to delinquencies on the assessment installments securing the Obligations.

2012 MARKS ROOS DRAW ON RESERVE/DEFAULT/REPLENISHMENT REPORT

<u>Date</u>	Amount(s)	Issuing Entity, <u>County, Type of Debt, Purpose</u>	Rating(s) <u>Enhancmt</u>	Type of <u>Sale</u>	Role / Paricipant	Maturity Date/ <u>Type</u>	Interest Rate/ <u>Type</u>
10-19-2006	\$19,015,000	California Statewide Communities Development Authority Multiple CDIAC Number: 2006-1302 Special assessment bond Multiple Capital Improvements, Public Works Alameda, Contra Costa, Placer, Sacramento & San Mateo Counties (SCIP)	NR	Neg	(BC) Orrick Herrington (TR) Wells Fargo Bank NA (UW) RBC Capital Mkts LLo	09-02-36 Comb	NIC:5.188

A. DRAW ON RESERVE/DEFAULT/REPLENISHMENT REPORTED

B. CONTACT INFORMATION

Amount

ReportedEventType of EventWithdrawnOrganizationContact PersonPhone Number9/13/20119/2/2011Draw on Reserve\$21,698.80Willdan Financial ServicesDave Onate(951) 587-3500 ext:

C. MISCELLANEOUS

On September 2, 2011, \$21,698.80 was drawn on the reserve fund relating to the County of Contra Costa portion of the Obligations to make the September 2, 2011 debt service payment. Such draw was required due to delinquencies on the assessment installments securing the Obligations.

2012 MARKS ROOS DRAW ON RESERVE/DEFAULT/REPLENISHMENT REPORT

<u>Date</u>	Amount(s)	Issuing Entity, County , Type of Debt, Purpose	Rating(s) <u>Enhanemt</u>	Type of Sale	Role / Paricipant	Maturity Date/ <u>Type</u>	Interest Rate/ <u>Type</u>
05-17-2007	\$25,545,000	California Statewide Communities Development Authority Multiple CDIAC Number: 2007-0721 Revenue bond Multiple Capital Improvements, Public Works Sonoma, Sacramento, Contra Costa, Placer, El Dorado & Alameda Counties	NR	Neg	(BC) Orrick Herrington (TR) Wells Fargo Bank NA (UW) RBC Capital Mkts LL		NIC:5.057

B. CONTACT INFORMATION

Refunding

A. DRAW ON RESERVE/DEFAULT/REPLENISHMENT REPORTED

Amount

Reported	Event	Type of Event	Withdrawn	Organization	Contact Person	Phone Number
9/13/2011	9/2/2011	Draw on Reserve	\$28,185.55	Willdan Financial Services	Dave Onate	(951) 587-3500 ext:

C. MISCELLANEOUS

On September 2, 2011, \$28,185.55 was drawn on the reserve fund relating to the County of Placer portion of the Obligations to make the September 2, 2011 debt service payment. Such draw was required due to delinquencies on the assessment installments securing the Obligations.

A. DRAW ON RESERVE/DEFAULT/REPLENISHMENT REPORTED

B. CONTACT INFORMATION

			Amou

Reported	Event	Type of Event	Withdrawn	<u>Organization</u>	Contact Person	Phone Number
9/19/2011	2/17/2011	Replenishment	\$23,756.94	Willdan Financial Services	Dave Onate	(951) 587-3500 ext:

C. MISCELLANEOUS

On September 2, 2010 \$23,756.94 was drawn on the reserve fund relating to the County of Placer portion of the Obligations to make the September 2, 2010 debt service payment. Such draw was required due to delinquencies on the assessment installments securing the Obligations.

On February 17, 2011, \$23,756.94 was deposited in the reserve fund to replenish the reserve requirement.

2012 MARKS ROOS DRAW ON RESERVE/DEFAULT/REPLENISHMENT REPORT

		Issuing Entity,	Rating(s)	Type of		Maturity Date/	Interest Rate/
<u>Date</u>	Amount(s)	County, Type of Debt, Purpose	Enhanemt	Sale	Role / Paricipant	Type	Type

B. CONTACT INFORMATION

A. DRAW ON RESERVE/DEFAULT/REPLENISHMENT REPORTED

Amount

ReportedEventType of EventWithdrawnOrganizationContact PersonPhone Number3/5/20123/2/2012Draw on Reserve\$85,666.15Willdan Financial ServicesSue Currier(800) 755-6864 ext:

C. MISCELLANEOUS

On March 2, 2012, \$85,666.15 was drawn on the reserve fund relating to the County of Sonoma's portion of the Obligations to make the March 2, 2012 debt service payment. The first installment taxes were paid late and did not make the County's appropriation cutoff date. Such late taxes will be included in the County's April 2012 apportionment and is anticipated that the reserve fund will be replenished in April 2012.

LOB 2007-0715 Project Name: Sonoma County AD No 07-01.

2012 MARKS ROOS DRAW ON RESERVE/DEFAULT/REPLENISHMENT REPORT

		Issuing Entity,	Rating(s)	Type of		Maturity Date/	Interest Rate/
<u>Date</u>	Amount(s)	County, Type of Debt, Purpose	Enhanemt	<u>Sale</u>	Role / Paricipant	Type	Type
11-07-2007	\$10,460,000	California Statewide Communities Development Authority	NR	Neg	(BC) Orrick Herrington	09-02-37	
		Multiple			(TR) Wells Fargo Bank NA	Comb	NIC:6.154
		CDIAC Number: 2007-1554			(UW) RBC Capital Mkts LL	C	
		Revenue bond					
		Multiple Capital Improvements, Public Works					
		El Dorado/Placer/Sacramento/San Diego & San Mateo Counties AD No					
		07-02					

A. DRAW ON RESERVE/DEFAULT/REPLENISHMENT REPORTED

B. CONTACT INFORMATION

Amount
Event Type of Event Withdra

Type of Event Withdrawn

Draw on Reserve \$16,692.21

Organization
Willdan Financial Services

Contact Person
Dave Onate

Phone Number (951) 587-3500 ext:

C. MISCELLANEOUS

9/2/2011

Reported

9/13/2011

On September 2, 2011, \$16,692.21 was drawn on the reserve fund relating to the County of El Dorado (\$11,664.79), the County Placer (\$1,507.16) & the County of San Mateo (\$3,520.26) portions of the Obligations to make the September 2, 2011 debt service payment. Such draw was required due to delinquencies on the assessment installments securing the Obligations.

A. DRAW ON RESERVE/DEFAULT/REPLENISHMENT REPORTED

B. CONTACT INFORMATION

Amount

ReportedEventType of EventWithdrawnOrganizationContact PersonPhone Number9/19/20112/17/2011Replenishment\$2,614.23Willdan Financial ServicesDave Onate(951) 587-3500 ext:

C. MISCELLANEOUS

On September 2, 2010, a total of \$66,606.35 was drawn on the reserve fund relating to the County of San Diego's (\$51,166.18), the County of El Dorado's (\$12,825.94) & the County of San Mateo's (\$2,614.23) portion of the Obligations to make the September 2, 2010 debt service payment. Such draw was required due to delinquencies on the assessment installments securing the Obligations.

On February 17, 2011, \$2,614.23 was deposited into the reserve fund to replenish its reserve requirement for the San Mateo County.

2012 MARKS ROOS DRAW ON RESERVE/DEFAULT/REPLENISHMENT REPORT

		Issuing Entity,	Rating(s)	Type of		Maturity Date/	Interest Rate/
Date	Amount(s)	County, Type of Debt, Purpose	Enhancmt	Sale	Role / Paricipant	Type	Type

B. CONTACT INFORMATION

A. DRAW ON RESERVE/DEFAULT/REPLENISHMENT REPORTED

Amount

ReportedEventType of EventWithdrawnOrganizationContact PersonPhone Number9/19/20116/14/2011Replenishment\$51,166.18Willdan Financial ServicesDave Onate(951) 587-3500 ext:

C. MISCELLANEOUS

On September 2, 2010, a total of \$66,606.35 was drawn on the reserve fund relating to the County of San Diego's (\$51,166.18), the County of El Dorado's (\$12,825.94) & the County of San Mateo's (\$2,614.23) portion of the Obligations to make the September 2, 2010 debt service payment. Such draw was required due to delinquencies on the assessment installments securing the Obligations.

On June 14, 2011, \$51,166.18 was deposited into the reserve fund to replenish its reserve requirement for San Diego County.

2012 MARKS ROOS DRAW ON RESERVE/DEFAULT/REPLENISHMENT REPORT

Contact Person

Dave Onate

Phone Number

(951) 587-3500 ext:

		Issuing Entity,	Rating(s)	Type of		Maturity Date/	Interest Rate/
<u>Date</u>	Amount(s)	County, Type of Debt, Purpose	Enhanemt	<u>Sale</u>	Role / Paricipant	Type	Type
06-19-2008	\$21,805,000	California Statewide Communities Development Authority Multiple CDIAC Number: 2008-0706 Revenue bond Multiple Capital Improvements, Public Works Alameda/Contra Costa/El Dorado/Napa/Placer/Sacramento & Yolo Counties	NR	Neg	(BC) Orrick Herrington (TR) Wells Fargo Bank NA (UW) RBC Capital Mkts LL	09-02-38 Comb	NIC:6.613
		Counter					

A. DRAW ON RESERVE/DEFAULT/REPLENISHMENT REPORTED

B. CONTACT INFORMATION

Amount

ReportedEventType of EventWithdrawnOrganization9/13/20119/2/2011Draw on Reserve\$965.38Willdan Financial Services

C. MISCELLANEOUS

On September 2, 2011, \$965.38 was drawn on the reserve fund relating to the County of Alameda portion of the Obligations to make the September 2, 2011 debt service payment. Such draw was required due to delinquencies on the assessment installments securing the Obligations.

A. DRAW ON RESERVE/DEFAULT/REPLENISHMENT REPORTED

B. CONTACT INFORMATION

Amount

ReportedEventType of EventWithdrawnOrganizationContact PersonPhone Number3/5/20123/2/2012Draw on Reserve\$33,669.57Willdan Financial ServicesSue Currier(800) 755-6864 ext:

C. MISCELLANEOUS

On March 2, 2012, \$33,669.57 was drawn on the reserve fund relating to the County of Alameda portion of the Obligations to make the March 2, 2012 debt service payment. The first installment taxes were paid late and did not make the County's appropriation cutoff date. Such late taxes will be included in the County's April 2012 apportionment and is anticipated that the reserve fund will be replenished in April 2012. LOB 2008-0697 Project Name: Alameda Co AD No 08-01A.

2012 MARKS ROOS DRAW ON RESERVE/DEFAULT/REPLENISHMENT REPORT

		Issuing Entity,	Rating(s)	Type of		Maturity Date/	Interest Rate/
<u>Date</u>	Amount(s)	County, Type of Debt, Purpose	Enhancmt	<u>Sale</u>	Role / Paricipant	Type	<u>Type</u>
06-10-2010	\$6,180,000	California Statewide Communities Development Authority	NR	Neg	(BC) Orrick Herrington	09-02-40	
		Multiple			(TR) Wells Fargo Bank NA	Comb	NIC:6.566
		CDIAC Number: 2010-0724			(UW) RBC Capital Mkts LL	C	
		Revenue bond					
		Multiple Capital Improvements, Public Works					
		Placer/Sacramento/Solano/Stanislaus/Yolo Counties AD No 10-01					

B. CONTACT INFORMATION

A. DRAW ON RESERVE/DEFAULT/REPLENISHMENT REPORTED

Amount

Reported	Event	Type of Event	Withdrawn	Organization	Contact Person	Phone Number
9/13/2011	5/11/2011	Replenishment	\$7.903.37	Willdan Financial Services	Dave Onate	(951) 587-3500 ext:

C. MISCELLANEOUS

On March 2, 2011, \$7,903.37 was drawn on the reserve fund to pay debt service on the Obligations relating to the County of Stanislaus due to delinquencies on the assessment installments securing the Obligations. Such draw was required due to delinquencies on the assessment Obligations.

On May 11, 2011, \$7,903.37 for County of Stanislaus was deposited into the reserve fund to replenish the reserve draw on March 2, 2011.

A. DRAW ON RESERVE/DEFAULT/REPLENISHMENT REPORTED

B. CONTACT INFORMATION

Amount

Reported	Event	Type of Event	Withdrawn	<u>Organization</u>	Contact Person	Phone Number
9/13/2011	6/14/2011	Replenishment	\$97,738.53	Willdan Financial Services	Dave Onate	(951) 587-3500 ext:

C. MISCELLANEOUS

On March 2, 2011 \$107,301.93 was drawn on the reserve fund to pay debt service on the Obligations relating to the County of Placer (\$67.381.55), the County of Sacramento (\$32,017.01) and the County of Stanislaus (\$7,903.37) due to delinquencies on the assessment installments securing the Obligations.

On June 14, 2011 County of Placer \$65,721.52 and County of Sacramento \$32,017.01 were deposited into the reserve fund to replenish the reserve draw on March 2, 2011.

2012 MARKS ROOS DRAW ON RESERVE/DEFAULT/REPLENISHMENT REPORT

		Issuing Entity,	Rating(s)	Type of		Maturity Date/	Interest Rate/
<u>Date</u>	Amount(s)	County, Type of Debt, Purpose	Enhancmt	Sale	Role / Paricipant	Type	Type

B. CONTACT INFORMATION

A. DRAW ON RESERVE/DEFAULT/REPLENISHMENT REPORTED

Amount

ReportedEventType of EventWithdrawnOrganizationContact PersonPhone Number9/13/20119/2/2011Draw on Reserve\$11,594.65Willdan Financial ServicesDave Onate(951) 587-3500 ext:

C. MISCELLANEOUS

On September 2, 2011, \$11,594.65 was drawn on the reserve fund relating to the County of Solano (\$1,545.18), the County Stanislaus (\$10,049.47) portions of the Obligations to make the September 2, 2011 debt service payment. Such draw was required due to delinquencies on the assessment Obligations.

B. CONTACT INFORMATION

A. DRAW ON RESERVE/DEFAULT/REPLENISHMENT REPORTED

Amount

ReportedEventType of EventWithdrawnOrganizationContact PersonPhone Number3/5/20123/2/2012Draw on Reserve\$31,732.55Willdan Financial ServicesSue Currier(800) 755-6864 ext:

C. MISCELLANEOUS

On March 2, 2012, \$39,572.01 was drawn on the reserve fund relating to the County of Sacramento (\$31,732.55) and the County of Stanislaus (\$7,839.46) portions of the Obligations to make the March 2, 2012 debt service payment. Such draw was required due to delinquencies on the assessment installments securing the Obligations.

LOB 2010-0726, Project Name: Hampton Inn & Suites, Sacramento Co AD No 10-01.

B. CONTACT INFORMATION

A. DRAW ON RESERVE/DEFAULT/REPLENISHMENT REPORTED

Amount

ReportedEventType of EventWithdrawnOrganizationContact PersonPhone Number3/5/20123/2/2012Draw on Reserve\$7,839.46Willdan Financial ServicesSue Currier(800) 755-6864 ext:

C. MISCELLANEOUS

On March 2, 2012, \$39,572.01 was drawn on the reserve fund relating to the County of Sacramento (\$31,732.55) and the County of Stanislaus (\$7,839.46) portions of the Obligations to make the March 2, 2012 debt service payment. Such draw was required due to delinquencies on the assessment installments securing the Obligations.

LOB 2010-0728 Project Name: Candlewood Suites, Stanislaus Co AD No 10-01.

2012 MARKS ROOS DRAW ON RESERVE/DEFAULT/REPLENISHMENT REPORT

		Issuing Entity,	Rating(s)	Type of		Maturity Date/	Interest Rate/
<u>Date</u>	Amount(s)	County, Type of Debt, Purpose	Enhancmt	<u>Sale</u>	Role / Paricipant	Type	Type
06-10-2010	\$1,003,012	California Statewide Communities Development Authority	NR	Neg	(BC) Orrick Herrington	09-02-40	
		Multiple			(TR) Wells Fargo Bank NA	Comb	NIC:6.566
		CDIAC Number: 2010-0726			(UW) CSCDA		
		Special assessment bond					
		Commercial Development					
		Hampton Inn & Suites, Sacramento Co AD No 10-01					

B. CONTACT INFORMATION

B. CONTACT INFORMATION

A. DRAW ON RESERVE/DEFAULT/REPLENISHMENT REPORTED

Amount

ReportedEventType of EventWithdrawnOrganizationContact PersonPhone Number3/5/20123/2/2012Draw on Reserve\$31,732.55Willdan Financial ServicesSue Currier(800) 755-6864 ext:

C. MISCELLANEOUS

A. DRAW ON RESERVE/DEFAULT/REPLENISHMENT REPORTED

Amount

ReportedEventType of EventWithdrawnOrganizationContact PersonPhone Number3/5/20123/2/2012Draw on Reserve\$31,732.55Willdan Financial ServicesSue Currier(800) 755-6864 ext:

C. MISCELLANEOUS

This report is based on unaudited information reported to the California Debt and Investment Advisory Commission pursuant to Government Code Section 6599.1(c) and on the Report of Final Sale from sources considered to be reliable. The Commission is not liable for inadvertent errors or omissions that are reported as part of these reports.

APPENDIX C

Abbreviations

ABBREVIATIONS

Α	Appraisal for Property	CDA	Community Development Agency	Dept	Departments
ABAG	Association of Bay Area Governments	CDB	California Development Bank	Dev	Development
AD	Assessment District	CDCR	California Department of Corrections Rehabilitation	Dist	District
Admin	Administration	CDVA	California Department of Veterans Affairs	Dr	Drive
Agr	Agricultural	CFD	Community Facilities District	Е	East
Agy	Agency	СН	Courthouse	E	Equalized Tax Roll (Appraisal /Tax Roll)
AMR	Automated Meter Reading	CHFFA	California Health Financing Facilities Authority	EIP	Energy Independence Program
Aprt	Airport	CIBs	Current Interest Bonds	ES/ESD	Elementary School/District
Apts	Apartments	CIP/CIFP	Capital Improvement Program/Capital Improvement Financing Program	Econ	Economic
Assoc	Association/Associates	CMFA	California Municipal Finance Authority	Ed	Education
Asst	Assistant	Cntrl	Control	Enhancmt	Enhancement
Ave	Avenue	Co	Company/County	Equip	Equipment
BAB	Build America Bonds (ARRA 2009)	Comm	Community	FA	Financing Authority/Financial Advisor
ВС	Bond Counsel	Comp	Competitive	Fac	Facilities
BCOE	Butte County Office of Education	Cons	Conservation	FGIC	Financial Guaranty Insurance Company
Bch	Beach	Const	Construction	Fin	Finance
Bd	Board	COPs	Certificates of Participation	Fld	Flood
Bldg	Building	Corp	Corporation	FNMA	Federal National Mortgage Association
Blvd	Boulevard	CRA/ERAF	Educational Revenue Augmentation Fund	FSA	Financial Security Assurance
Bus	Business	CREBs	Clean Renewable Energy Bonds	GNMA	Government National Mortgage Association
CA	California	CSA	Community Service Area	GOB	General Obligation Bond
CABs	Capital Appreciation Bonds	CSBA	California School Boards Association	Govt	Government
CAEATFA	CA Alternative Energy and Advanced Transportation FA	CSCDA	California Statewide Community Development Authority	Gwy	Gateway
CAL FIRE	California Department of Forestry and Fire Protection	CSD	Community Services District	Grp	Group
CAP	Capital	CSU	California State University	HA	Housing Authority
CCC	California Conservations Corps	Ct/Ctr	Court/Center	HCD	HealthCare District
CCCFA	California Community College Financing Authority	Cty	City	Headqtrs	Head Quarters
CCD	Community College District	DCMWTP	David C McCollom Water Treatment Plant	HFA	Housing Finance Agencies Initiative
CCLC	Community College League of California	DGS	Department of General Services	Hght	Heights
		DMH	Department of Mental Health		

LIC/LICD	High Cabaal/District	Ohlim	Obligation	CEL	Constation Facility Improvements
HS/HSD	High School/District	Oblig	Obligation	SFI 0-	Sanitation Facility Improvements
Hsg	Housing	OPEB	Other Post-Employment Benefit	So	South
Hwy	Highway	PFA	Public Financing Authority	Spec	Special
IA	Improvement Area	PFFA	Public Facilities Financing Authority	SPTRB	Special Tax Revenue Bond
ID/Imp	Improvement District/Improvement	Pk/Pkwy	Park/Parkway	SPURR	School Project for Utility Rate Reduction
Inc	Incorporated	Pres	President	Sq	Square
Indus/ID	Industrial Development	Protec	Protection	Sr	Senior
Ins	Insurance	Pt	Point	St	Street/Saint
Intl	International	PU	Purchaser	STB	Special Tax Bond
Inv	Investment	Pub	Public	Sub	Subordinate
IRD	Irrigation District	PUD	Public Utility District	SV	Saddleback
JPA/Jt	Joint Powers Authority/Joint	RBs	Revenue Bonds	Svcs	Services
Jr	Junior	RCOSFA	Riverside County Schools Financing Authority	TD	Transit District
JS/JSD	Joint School/Joint School District	RDA	Redevelopment Agency	TIC	True Interest Cost
LA	Los Angeles	Rd	Road	TR	Trustee
LAC-CAL	Los Angeles County Capital Asset Leasing Corporation	ReAD	ReAssessment District	TRAN	Tax and Revenue Anticipation Notes
LID	Local Improvement District	Rec	Recreation	UC/Univ	University of California/University
LOC	Letter of Credit	Redev/RD	Redevelopment	UCI	University of California, Irvine
Ltd	Limited	Reduc	Reduction	UCLA	University of California, Los Angeles
M	Moody	Reg	Regional	UCSD	University of California, San Diego
MBIA	Municipal Bond Investors Assurance Corporation	Rehab	Rehabilitation	UD	Utility District
Mfg	Manufacture/Manufacturing	Renov	Renovation	USD	Unified School District
MFH	Multifamily Housing	S	South/Standard & Poors	USDA	United States Department of Agriculture
Mkt	Market	San/SD/San Dist	Sanitary/Sanitation District	UnESD	Union Elementary School
Mt	Mount	SBC	San Bernardino County	UnHSD	Union High School District
Mtg	Mortgage	SBSFA	Santa Barbara Schools Financing Authority	Util	Utility/Utilities
Mtn	Mountain	SCCE	Santa Cruz County Office of Education	UW	Underwriter
MWD	Municipal Water District	Sch	School	Vly	Valley
MWWD	Metropolitan Wastewater Department	SCIP	Statewide Community Infrastructure Program	VRD	Variable Rate Demand
MS	Middle School	SCLE	South Coast Local Education Agencies	W	West
N	North/No	SD/UnSD	School District/Union School District	WA	Washington
Natl	National	SDALG	San Diego Area Local Government	WD/WA	Water District/Agency
Neg	Negotiated	Sec	Securities	WSIP	Water System Improvement Program
NEQ	Northeast Quadrant	Ser	Series	Wtr	Water
NIC	Net Interest Cost	SF	San Francisco	Y	Yes
	Number/Numbers	SFA		1	
No/Nos	Number/numbers	SFA	School Financing Authority		

Single Family Housing

NR

Not Rated

SFH



915 Capitol Mall, Room 400, Sacramento, CA 95814 p 916.653.3269 • f 916.654.7440 cdiac@treasurer.ca.gov www.treasurer.ca.gov/cdiac