

Annual Report 1988

Summary of California Public Debt

Thomas W. Hayes California State Treasurer and Chairman

ANNUAL REPORT 1988

SUMMARY OF CALIFORNIA PUBLIC DEBT

February 15, 1989

CALIFORNIA DEBT ADVISORY COMMISSION

915 Capitol Mall, Room 400 P.O. Box 942809 Sacramento, CA 94209-0001 (916)324-2585



February 15, 1989

As State Treasurer and Chairman of the California Debt Advisory Commission, I am pleased to release the Annual Report 1988: Summary of California Public Debt and Calendar of Issues.

The State of California and its local agencies continue to be major players in the municipal debt market. California public agencies issued almost \$22.5 billion in debt in 1988—representing a 29 percent increase in volume from 1987 activity. In fact, 1988 was the first year since the enactment of the federal Tax Reform Act of 1986 that California public debt volume did not decline. This increase reflects the growing pressure on state and local governments to respond to demands for improved or expanded services.

The issuance of public debt is a means to provide much needed improvements, but we must exercise a measure of discrimination when considering the amount and the purposes for which we incur public debt. State and local governments must closely monitor their borrowing and prudently plan the financing for new or expanded public services.

Policymakers are encouraged to use this report as a resource when making debt management decisions relative to what other debt has been incurred in their respective regions.

Sincerely,

THOMAS W. HAYES

California State Treasurer

Chairman, California Debt Advisory Commission

Homorw Hayls

915 CAPITOL MALL, ROOM 400 P O BOX 942809 SACRAMENTO, CALIFORNIA 94209-0001 TELEPHONE: (916) 324-2585

February 15, 1989

Honorable Thomas W. Hayes State Treasurer and Chairman California Debt Advisory Commission

Dear Mr. Chairman:

I am pleased to submit to you the two volume publication, Annual Report 1988: Summary of California Public Debt and Calendar of Issues.

The reports are based on information provided by state, local, and student loan corporation issuers under the provisions of Section 8855(g) of the California Government Code. The information is not subject to audit by the Commission.

These publications provide aggregate information on types and purposes of financings, as well as listing each debt issuance. The volumes provide a complete resource organized for use by public agencies or private entities. This report, in conjunction with reports from prior years, provide a unique history of debt issuance in California. It represents the culmination of a year's debt activity and is only possible through the continued cooperation of the public issuer, their private financial partners, and the Commission staff.

Sincerely,

Executive Secretary

California Debt Advisory Commission

MEMBERS

Thomas W Haves
State Freasurer

George Deukmejian

Gray Davis
Sinte Controller

Robert G. Beverly
State Senator

Newton R. Russell State Senator

Jim Costs State Assemblyman

Patrick J. Notan
State Assemblyman

Thomas C, Rupert
Treasurer, City of Turrance

Richard B. Dixon

Chief Administrative Officer

County of Lus Angeles

The California Debt Advisory Commission is the state's clearinghouse for public debt issuance information. The Commission was created by the California Legislature in 1981 to assist state and local government agencies with the monitoring, issuance, and management of public debt.

The California Debt Advisory Commission members include:

Thomas W. Hayes
California State Treasurer
and Chairman

George Deukmejian Governor

Gray Davis
State Controller

Richard B. Dixon
Chief Administrative Officer
Los Angeles County

Thomas C. Rupert
Treasurer
City of Torrance

Robert G. Beverly State Senator

Newton R. Russell State Senator

Jim Costa State Assemblyman

Patrick J. Nolan State Assemblyman

Additional information concerning this report or the program of the California Debt Advisory Commission may be obtained by contacting:

Harriet Kiyan
Executive Secretary
California Debt Advisory Commission
(916)324-2585

ACKNOWLEDGMENT

The California Debt Advisory Commission gathers, compiles, and disseminates information on California public debt.

The California Debt Advisory Commission wishes to thank those public agencies which make the timely publication of information possible by promptly filing their reports pursuant to Section 8855(g) of the California Government Code.

So that public debt information may continue to be provided in a useful manner, the Commission would be pleased to receive any comments or reactions to this report.

The principal authors of the text of this report were Virginia Bergman and Berma Williams. Virginia Bergman had primary responsibility for compilation of the data presented herein. Other staff members who contributed to the report include Eileen Park, Paula Alger, and Martha Riley.

CONTENTS

I.	Intro	oduction	· I
II.	Exec	cutive Summary	2
HI.	Ove	rview of California Public Debt Issuance	4
	A.	Total Issuance By State Agencies, Local Agencies, and Student Loan Corporations	4
	B.	Long- and Short-Term Debt Issuance	5
	C.	Competitive and Negotiated Debt Financings	6
	D.	Types of Debt Instruments	7
	E.	Purpose of Financings	8
V.	Sum	mary of 1988 State Debt Issuance	11
	Α.	1988 Types of Debt By State Issuers	12
	В.	1988 Purpose of Financings By State Issuers	13
V.	Sum	mary of 1988 Local Debt Issuance	15
	Α.	1988 Types of Debt By Local Issuers	16
	B.	1988 Purpose of Financings by Local Issuers	17
VI.	Sum	mary of 1988 Student Loan Corporation Issuance	21
	Арр	endix Tables	22
	Note	es	232
	Abb	reviations	233

TABLES AND CHARTS

Table 1:	California Public Debt Issuance By State Issuers, Local Issuers and Student Loan Corporations, 1987 and 1988	4
Table 2:	California Public Debt Issuance Refundings By State Issuers, Local Issuers, and Student Loan Corporations, 1988	5
Table 3:	California Public Debt Issuance, Long- and Short-Term Financings, 1987 and 1988	5
Chart 1:	Competitive Versus Negotiated Debt Issuance, 1985 Through 1988	6
Chart 2:	California Public Debt Issuance By Type, 1988	. 7
Chart 3:	California Public Debt Issuance By Purpose, 1988	,
Table 4:	State Public Debt Issuance By Type of Debt Instrument, 1987 and 1988	12
Table 5:	State Public Debt Issuance By Purpose of the Financing, 1987 and 1988	14
Table 6:	Local Public Debt Issuance By Type of Debt Instrument, 1987 and 1988	16
Table 7:	Local Public Debt Issuance By Purpose of the Financing, 1987 and 1988	18
Table A-1:	Overview of 1988 Public Debt Financing by Type of Issuer	22
Table A-2:	Summary of 1988 Public Debt Financings by Type of Issuer and Type of Debt Instrument	23
Table A-3:	Summary of 1988 Public Debt Financings by Type of Issuer and Purpose of Financing	25
Table A-4:	Summary of Federally Taxable 1988 Public Debt Financings	27
Table A-5:	Summary of 1988 Public Debt Financings Which Refund Existing Indebtedness	29
Table A-6:	Overview of 1988 Debt Financings by State Issuers	39

Table A-7:	Ten Largest 1988 State Debt Financings	4(
Table A-8:	Ten Smallest 1988 State Debt Financings	41
Table A-9:	Summary of 1988 State Debt Financings by Type of Debt Instrument	42
Table A-10:	Summary of 1988 State Debt Financings by Purpose of the Financing	44
Table A-11:	Overview of 1988 Debt Financings by Local Issuers	46
Table A-12:	Ten Largest 1988 Local Debt Financings	74
Table A-13:	Ten Smallest 1988 Local Debt Financings	75
Table A-14:	Summary of 1988 Local Debt Financings by Type of Debt Instrument	76
Table A-15:	Summary of 1988 Local Debt Financings by Purpose of the Financing	136
Table A-16:	Summary of 1988 Local Debt Financings for Capital Improvements and Public Works	196
Table A-17:	Summary of 1988 Student Loan Corporation Debt Financings by Type and Purpose of Debt	228
Table A-18:	California Public Debt Issuance by Type, 1988	229
Table A-19:	California Public Debt Issuance by Purpose, 1988	230

ANNUAL REPORT 1988

SUMMARY OF CALIFORNIA PUBLIC DEBT

I. INTRODUCTION

Catifornia public agencies issued almost \$22.5 billion in long- and short-term debt during 1988. This total includes federally taxable and tax-exempt debt as well as debt issued for the purpose of refunding existing indebtedness.

This report is a summary of information furnished to the California Debt Advisory Commission under the provisions of Section 8855(g) of the California Government Code regarding debt issued by state and local agencies and nonprofit student loan corporations. Data received as of February 15, 1989 are included in this report. The most recent, updated figures for 1987 are used in the yearly comparisons. The data is not audited by the Commission.

Section II presents an executive summary of the main points discussed further in this report. Section III provides a more detailed comparison of public debt issuance in 1987 and 1988. State debt financings are highlighted in Section IV and local agency financings are presented in Section V. Lastly, Section VI briefly reports on debt financing activities of student loan corporations.

Appendix tables which support the text begin on page 22. Summary tables, California Public Debt Issuance by Type, 1988 and California Public Debt Issuance by Purpose, 1988, are included in the appendix on pages 229 and 230,

respectively. Tables in this format are published regularly in the California Debt Advisory Commission's monthly newsletter DEBT LINE.

Public debt issuance is summarized by type of debt instrument (e.g., general obligation bonds), and use of proceeds (e.g., single-family housing). In addition, federally taxable financings, financings for the purpose of refunding existing indebtedness, and types of issuing agencies (e.g., cities, counties) are discussed in each section of the report. As a clarifying note, all percentage comparisons in the report are based on the actual figures, not the rounded version thereof.

An Annual Report 1988: Calendar of Issues is also published by the Commission as a companion volume to this report. The Calendar is a compilation of each debt issue reported to the Commission in 1988. It is organized by issuer and as such presents the year's history of each agency's debt issuance activity.

11. EXECUTIVE SUMMARY

Volume

The 1988 statewide volume of long- and short-term debt financings totalled \$22.5 billion, registering a 29 percent increase over the \$17.4 billion sold in 1987.

State

State agencies accounted for \$8.0 billion (35 percent) of the statewide total. In direct contrast to 1987, the State of California and its agencies had the largest increase in volume in 1988, up 91 percent from the \$4.2 billion sold in 1987. This significant increase was due primarily to the reentry of the State in the marketing of general obligation bonds and the larger revenue anticipation note issue in 1988.

Local

Local agencies sold 906 issues totalling \$14.3 billion in 1988 and accounted for 64 percent of the statewide volume. This represented a 15 percent increase in volume from the \$12.4 billion sold in 1987.

Student Loan Corporations

Student loan corporations (SLC) registered a 72 percent decrease in activity, \$220 million sold in 1988 compared to \$800 million in 1987.

Types of Debt

Bonds (including general obligation, conduit revenue, enterprise revenue, public lease revenue, limited tax obligation, special assessment, tax allocation and other bonds) accounted for nearly 58 percent of all debt sold in 1988.

General obligation bonds sold at all levels of government registered a sixfold increase from 1987, totalling \$1.3 billion in 1988 compared to \$224 million in 1987. Accounting for the significant increase, general obligation bonds were not issued by the State of California in 1987 while almost \$861 million was sold at the state level in 1988.

Statewide note issuance totalled \$6.9 billion in 1988, followed by \$2.3 billion in certificates of participation and financing leases, and \$206 million in commercial paper.

Purposes of Financing

Capital improvements and public works projects ranked first when reviewing the purpose of financing categories, and accounted for 38 percent of the statewide total in 1988. Issuance in this category totalled \$8.6 billion, a 24 percent increase over the \$6.9 billion sold in 1987.

Cash-flow, interim financing was the second largest purpose category with 29 percent of the statewide total. Interim financings totalled \$6.4 billion in 1988, up 27 percent from the \$5.1 billion sold in 1987.

State and local housing debt-accounted for 12 percent of the total \$22.5 billion sold in 1988. In 1988, \$2.7

billion was sold for housing purposes (which included single-family, multifamily and college and university housing) while \$947 million was sold for this purpose in 1987--reflecting almost a threefold increase.

Debt issuance in commercial and industrial development totalled \$1.1 billion in 1988 (up 58 percent from the previous year), hospital and health care financings totalled \$1.4 billion (up 24 percent) and other purposes totalled \$325 million (up 264 percent). Other purposes included pension fund and self-insurance financings.

Redevelopment and education debt were the only purpose categories to experience declines in 1988. Redevelopment debt issues totalled \$892 million in 1988 compared to \$1.2 billion in 1987, a 28 percent drop. Education dropped 20 percent in volume (\$1.0 billion) from the \$1.3 billion sold in 1987.

Long- and Short-Term Debt Issuance

Both long- and short-term debt had marked increases in 1988. However, the share of short-term debt relative to long-term debt remained stable. About 29 percent of the statewide volume was sold as short-term debt and long-term debt accounted for 71 percent. Short-term debt totalled \$6.4 billion in 1988--a 26 percent increase over 1987. Long-term debt totalled \$16.1 billion--marking a 30 percent increase from 1987.

Competitive Versus Negotiated

Fifteen percent (\$3.4 billion) of the total statewide debt was sold on a competitively-bid basis in 1988. Negotiated and privately-placed issues amounted to \$19.0 billion or 85 percent of the total. In comparison, 1987 competitively-bid issues were 10 percent (\$1.8)

billion) of the total issuance, and negotiated financings were 90 percent (\$15.6 billion). The large increase in 1988 competitively-bid issuance was due primarily to the sale of \$861 million in State of California various purpose general obligation bonds.

Types of Issuers

A total of 652 California public agencies issued debt in 1988. These issuers were comprised of 12 State issuers, 638 local issuers, and two student loan corporations. Counties and the State of California, as types of issuers, each accounted for about 18 percent of the statewide volume--issuing \$4.2 billion and \$4.1 billion, respectively.

Refunding

Refunding debt issuance accounted for 20 percent of the 1988 statewide volume. Statewide refunding debt totalled \$4.6 billion in 1988 compared to \$5.4 billion in 1987.

Federally Taxable Issuance

Seventeen of the 982 debt issues sold in 1988 were reported as federally taxable. Federally taxable issues totalling \$1.2 billion accounted for five percent of the total issued in 1988--down 38 percent from 1987.

Alternative Minimum Tax Issuance

About \$3.0 billion of 1988 public debt was reported as subject to the alternative minimum tax--debt issues in which the interest income may be treated as a preference item and is included as taxable income when calculating tax liability.

III. OVERVIEW OF CALIFORNIA PUBLIC DEBT ISSUANCE

California public debt issuance in 1988 was the first year since the deliberations and enactment of the Federal Tax Reform Act of 1986 that statewide volume did not decrease from the previous year. Also reflected throughout this report is the increased debt issuance activity at the state level in 1988.

The total volume of debt financings increased 29.4 percent in 1988. The increase was reflected in the dollar volume as well as number of issues--\$17,382,644,702 (839 issues) in 1987 compared to \$22,486,290,201 (982 issues) in 1988.

A. TOTAL ISSUANCE BY STATE AGENCIES, LOCAL AGENCIES, AND STUDENT LOAN CORPORATIONS

State agencies were responsible for the completion of 73 issues for a total of \$7,950,675,000, a significant increase of 91.3 percent above the 1987 figures. Debt sold by the State of California and its agencies accounted for 35.4 percent of the total sold in 1988.

Local agency issuance also increased during 1988 and accounted for 63.7 percent of the statewide total. The total volume exceeded 1987 totals by 15.2 percent-\$14,315,615,201 in 1988 compared to \$12,427,284,702 in 1987. The number of issues increased to 906 in 1988 from 786 in 1987.

Student loan corporations showed a 72.5 percent decrease in activity in 1988, issuing \$220,000,000 (three issues). These debt issues accounted for only one percent of the 1988 total.

Table I below details debt issuance by state issuers, local issuers, and student loan corporations and makes yearly comparisons.

Table 1

California Public Debt Issuance By State Issuers,
Local Issuers, and Student Loan Corporations
1987 and 1988

(Millions \$)

	1987 <u>Issuance</u>	1988 <u>Issuance</u>	% Change from 1987		
State Issuers	4,155	7,951	+91.3		
Local Issuers	12,427	14,316	+15.2		
SLC	800	220	-72.5		
Total	17,383	22,486	+29.4		

Of the 652 public agencies involved in 1988 debt financings, 638 were local issuers, 12 were state issuers, and two were student loan corporations. Counties and the State of California, as types of issuers, each accounted for the largest percent of the total volume--issuing \$4,155,361,240 (18.5 percent) and \$4,060,800,000 (18.1 percent), respectively. Other active issuers (each representing more than ten percent of the total 1988 debt) included joint powers agencies (\$2,923,330,000--13.0 percent) and cities (\$2,853,826,475--12.7 percent).

Table 2

California Public Debt Issuance Refundings
By State Issuers, Local Issuers, and
Student Loan Corporations, 1988

(Millions \$)

	Refunding Amount	New Money Amount	Total <u>Volume</u>
State Issuers Local Issuers	1,836 2,626	6,115 11,690	7,951 14,316
SLC	95	125	220
Total	4,557	17,929	22,486

Detailed 1988 debt issuance information by type of issuer is presented in Tables A-1, A-2, and A-3 on pages 22 through 26.

Seventeen of the 982 debt issues sold in 1988 were federally taxable, totalling \$1,155,048,901 compared to \$1,869,684,626 (34 issues) in 1987. Federally taxable issues represented 5.1 percent of the 1988 total, while these issues comprised 10.8 percent of the 1987 volume. Table A-4 (page 27) summarizes 1988 federally taxable issues.

The total for issues subject to the alternative minimum tax rose from \$1,659,343,600 (57 issues) in 1987 to \$2,980,838,631 (71 issues) in 1988. Under the federal Tax Reform Act of 1986, the interest income from certain debt issues—generally private activity bonds as defined in the tax code—may be treated as a preference item under

alternative minimum tax and is included as taxable income when calculating tax liability.

Of the 1988 total debt financings, 20.3 percent was for the purpose of refunding existing debt. Statewide refunding debt totalled \$4,556,953,408 in 1988, a decrease of 16.1 percent from the \$5,430,835,409 sold in 1987. Table 2 presents refunding information at the state, local, and student loan corporation levels for 1988. Table A-5 (pages 29 through 38) also lists the 1988 public debt issues which refunded existing debt.

Table 3

California Public Debt Issuance
Long- and Short-Term Financings,
1987 and 1988

(Millions \$)

	1987 <u>Issuance</u>	1988 <u>Issuance</u>	% Change from 1987
Long-Term Short-Term	12,307 5,076	16,064 6,422	+30.5 +26.5
Total	17,383	22,486	+29.4

B. LONG- AND SHORT-TERM DEBT ISSUANCE

Both long-term and short-term debt issuance showed increases in volume in 1988 while their proportion of the total remained relatively stable. Interim (short-term) financings totalled \$6,422,015,000 and accounted for 28.6 percent of the total 1988 public debt. Long-term debt

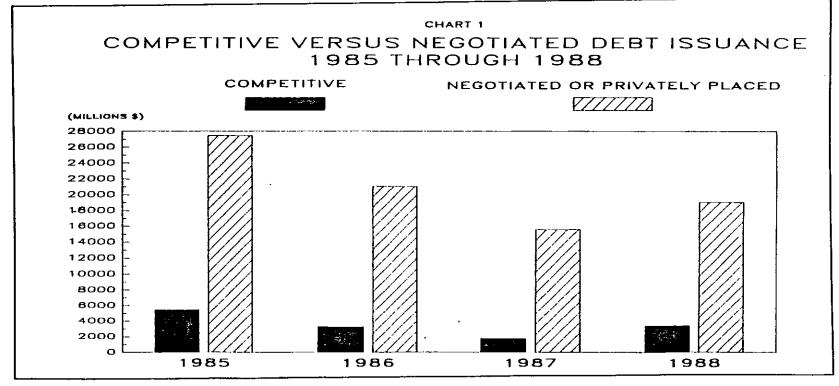
totalled \$16,064,275,201 and comprised the remaining 71.4 percent. This may be compared to very similar 1987 percentages--29.2 percent short-term and 70.8 percent long-term.

Table 3 compares long- and short-term financings for 1987 and 1988. Increased debt issuance at the state level accounted for much of the increase represented by the figures in Table 3.

Short-term debt sold in 1988 increased 26.5 percent over 1987, due primarily to the larger cash-flow financing sold by the State. A 30.5 percent increase was evident in long-term financings-from \$12,306,554,702 sold in 1987. Again, the marketing of general obligation debt after a year's absence from the market and the increased issuance of conduit revenue bonds at the state level accounted for much of this increase.

C. COMPETITIVE AND NEGOTIATED DEBT FINANCINGS

Debt sold at competitive sale accounted for 15.2 percent (\$3,418,237,307) of the total debt issued in 1988. Included in this total was \$860,800,000 (16 issues) in general obligation bonds offered by the State of California. These accounted, in large part, for the 92.0 percent increase over the \$1,780,135,746 in 1987 competitive sales. Negotiated sales, including private placements, accounted for 84.8 percent (\$19,068,052,894) of the 1988 total. Chart 1 presents information on competitive and negotiated financings which covers the time period prior to the enactment of the federal Tax Reform Act of 1986 through 1988.



D. TYPES OF DEBT INSTRUMENTS

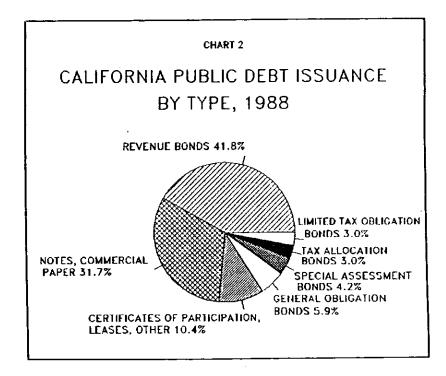
Bonds issued in 1988 accounted for 57.9 percent (\$13,015,186,063) of the total volume—an increase of 38.1 percent above 1987.

Chart 2 provides a presentation of types of debt instruments sold statewide in 1988.

Revenue bonds totalled \$9,390,076,731 and accounted for 41.8 percent of the total 1988 volume. Revenue bonds, for the purpose of Chart 2, include conduit revenue, enterprise revenue, public lease revenue bonds, and other bonds (a new type of debt category for 1988).

- o Conduit revenue bonds, which are secured by private nongovernmental borrowers, issued statewide totalled \$4,553,968,203 in 1988. This was a 48.3 percent increase from the \$3,070,386,592 sold in this category in 1987. Accounting for a large part of the increased activity was the amount of conduit revenue bonds sold at the state level. The state's financing authorities together with state departments and agencies sold 72.8 percent of the total of this type category.
- o Enterprise revenue bonds, which are generally issued to finance facilities for a revenue-producing enterprise, totalled \$2,955,788,100 in 1988. This category was down 12.2 percent from the \$3,365,175,411 sold in 1987. Local joint powers agencies and cities issued over half of all enterprise revenue bonds sold in 1988-completing \$1,154,655,000 (4 issues) and \$748,400,400 (14 issues), respectively.
- o Public lease revenue bonds sold in 1988 totalled \$666,975,431 and resulted in a 39.6 percent increase from 1987. This type of debt is generally used to finance capital improvements which will be leased to another public agency.

o Finally, other bonds was a new debt category in 1988 and totalled \$1,213,345,000. This type of debt was issued primarily by joint powers agencies under the provisions of the Marks-Roos Local Bond Pooling Act of 1985.



Statewide issuance of general obligation bonds totalled \$1,326,125,000 in 1988. This sixfold increase over 1987 was due primarily to the state's issuance of \$860,800,000 (16 issues). The State of California did not issue any general obligation bonds in 1987.

Special assessment bonds sold in 1988 totalled \$935,129,804. These bonds, which were sold exclusively at the local level, represented an increase of 48.8 percent from the \$628,437,850 sold in 1987. Cities completed 65.1 percent (\$608,892,773--119 issues) of this type of debt.

Tax allocation bonds, issued primarily by redevelopment agencies at the local level, totalled \$684,395,396 in 1988. This type of debt, generally secured by tax increment revenues, was one of two type categories that experienced a decline in volume in 1988--39.8 percent decrease from the \$1,136,890,000 sold in 1987.

Limited tax obligation bonds accounted for \$679,459,129 of all debt sold in 1988. This represented a 29.8 percent increase over the \$523,291,899 sold in 1987. Primary issuers were community facilities districts, which were created under the provisions of the Mello-Roos Community Facilities Act of 1982. These districts completed 45 issues totalling \$567,185,000, about double the volume from 1987.

Certificates of participation and financing leases in 1988 totalled \$2,339,466,063 and resulted in an 18.6 percent increase from 1987. Included is a single \$100,000,000 pension obligation bond categorized as other types of debt. Certificates of participation and financing leases were issued entirely at the local level with cities issuing \$779,531,586 and counties, \$673,635,096.

Statewide issuance of notes and commercial paper totalled \$7,131,638,075 in 1988 and accounted for 10.4 percent of the total volume.

- o The \$6,925,638,075 in notes sold in 1988 represent 30.8 percent of the year's volume. Note issues included those generally used for cash-flow financings such as tax anticipation, revenue anticipation, and tax and revenue anticipation notes as well as bond anticipation, grant anticipation, tax allocation, and other notes. The State of California and counties sold 83.0 percent of all notes sold--completing \$3,200,000,000 (one issue) and \$2,547,000,000 (31 issues), respectively.
- o Commercial paper totalling \$206,000,000 dropped 82.0 percent from the \$1,146,000,000 sold in 1987. In 1987, Los Angeles County issued \$750,000,000 in commercial paper while most of this year's debt was sold by two municipal utility districts.

E. PURPOSE OF FINANCINGS

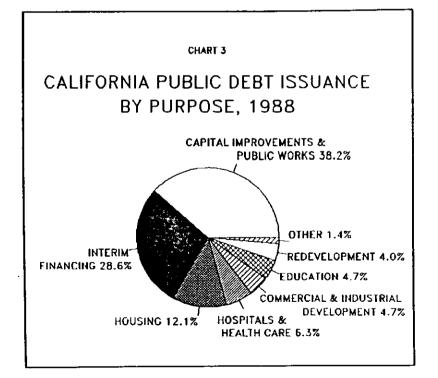
Chart 3 on the following page presents each purpose category share of the 1988 total volume.

All purpose (use of proceeds) categories experienced increases in 1988 except financings for redevelopment and education. Redevelopment accounted for four percent of the total statewide volume in 1988. Debt financings for redevelopment purposes totalled \$891,810,396 in 1988 and resulted in a 27.8 percent decrease from 1987. This decrease in purpose coincided with the decrease in tax allocation bonds discussed in the previous section.

Statewide debt for education accounted for 4.7 percent of the 1988 volume. Education purposes, which included financings for K-12 school facilities, college and university facilities, student loans, and multiple/other educational purposes, totalled \$1,047,299,766. This registered a 20.1 percent decrease from 1987. While the State of California issued \$177,020,000 for higher educational purposes, no debt was sold at the state level

for K-12 school facilities. At the local level, primary issuers of debt for educational purposes were school districts and boards of education (\$367,585,300) and community facilities districts (\$120,130,000).

As in past years, statewide financings for capital improvements and public works projects garnered the largest volume—\$8,598,236,836, 38.2 percent of the 1988 total. This was a 24.4 percent increase over the \$6,911,605,638 sold in 1987 in this category. A breakdown of the specific purposes at the state and local level in this category is discussed later in this report.



Statewide issuance for cash-flow, interim financing totalled \$6,422,015,000 and accounted for 28.6 percent of all debt sold in 1988. Besides the State of California, which sold the single largest interim financing issue (\$3,200,000,000) in 1988, counties issued \$2,547,000,000 (31 issues). These two types of issuing agencies combined issued 89.5 percent of all debt issues sold for this purpose.

In anticipation of the federal sunset for private activity authorization for single-family housing, statewide debt issuance for housing surpassed the previous year's total volume by 188.2 percent. Housing debt climbed from \$946,696,592 (52 issues) in 1987 to \$2,728,678,203 (65 issues) in 1988. The dollar volume for single-family housing (\$1,922,412,080) was up 248.2 percent, while multifamily housing volume (\$583,051,123) rose 56.4 percent. The California Housing Finance Agency and the Department of Veterans' Affairs, state agencies, were the primary issuers of debt for single-family housing-\$1,190,080,000 (seven issues). Local housing authorities were responsible for the largest portion of the issuances for multifamily housing-\$295,560,000 (14 issues).

Total debt financings for hospitals and health care purposes totalled \$1,415,915,000 (42 issues) and garnered 6.3 percent of total in 1988. This represents a 23.7 percent increase compared to \$1,144,990,000 (39 issues) in 1987. The California Health Facilities Financing Authority, a state financing authority, issued the most debt in this category, \$855,165,000 (21 issues). Issuing the second largest volume were cities which completed \$222,260,000 (12 issues).

Commercial and industrial development volume accounted for 4.7 percent of the 1988 total. This category totalled \$1,057,445,000 in 1988 compared to \$667,615,000 in 1987 and registered a 58.4 percent increase. A significant portion (88.5 percent) of the debt in this category was

sold by the California Pollution Control Financing Authority to refund existing debt.

Lastly, debt sold for other purposes totalled \$324,890,000 and was 1.4 percent of the 1988 total. Debt sold in this purpose category increased threefold when compared to \$89,130,000 sold in 1987. These financings, all at the local level, included a refunding of a pension fund, a foreign-currency denominated pension fund issue, and a self-funding liability issuance program.

IV. SUMMARY OF 1988 STATE DEBT ISSUANCE

State debt financings totalled \$7,950,675,000 in 1988-resulting in a 91.3 percent increase over 1987. Seventy-three issues were completed by twelve issuers.

As discussed earlier in the report, increased debt issuance activity at the state level in 1988 greatly affected the numbers in several categories summarized in this report. State officials worked throughout 1987 to provide for the issuance of general obligation debt within the strict requirements of the federal Tax Reform Act of 1986. Details of these 1988 state financings are shown in Tables A-6 through A-10 (pages 39 through 45).

The 1988 state issuers are categorized into four separate type of issuer categories:

- --State of California: includes debt secured by full faith and credit of the State;
- --State departments and agencies: includes the Department of Veterans Affairs, the Department of Water Resources, the California Housing Finance Agency, the California State Public Works Board, the Regents of the University of California, and the Trustees of California State Universities;
- --State financing authorities: includes the California Alternative Energy Source Financing Authority, the California Educational Facilities Authority, the California Health Facilities Financing Authority, and the California Pollution Control Financing Authority; and

--State joint powers agencies: includes the Los Angeles State Building Authority.

The State of California sold \$4,060,800,000 (17 issues) accounting for 51.1 percent of the 1988 state total. One single short-term financing for \$3,200,000,000 represented a major portion of the total state amount. The balance was attributed to the state's issuance of \$860,800,000 in general obligation bonds (16 issues) in 1988 following a year when no general obligation debt was sold.

State departments and agencies issued \$1,586,440,000 (19.9 percent of the total 1988 state issuance). In this category the Department of Veterans Affairs was responsible for the largest single issue--\$450,000,000; while the California Housing Finance Agency sold the largest volume--\$756,205,000 (seven issues).

State financing authorities were responsible for 26.6 percent of the state issuance total with \$2,116,305,000. The largest issuer was the California Pollution Control Financing Authority with \$1,236,775,000 (16 issues). The most frequent issuer at the state level was the California Health Facilities Financing Authority—completing 21 issues totalling \$855,165,000.

Finally, the Los Angeles State Building Authority sold a single issue for \$187,130,000. This issuer, a joint powers agency comprised of the State of California and the Community Redevelopment Agency of the City of Los Angeles, was created to finance a state office building.

Reported information indicated that 24 of the 73 state issues were sold to refund existing debt. The total amount of the debt financings for the purpose of refunding was \$1,836,121,264, 23.1 percent of the 1988 state total. Table A-5 (pages 29 through 38) summarizes public debt issued to refund existing debt.

Only one 1988 state issue was federally taxable. A \$9,000,000 enterprise revenue bond issued by the California Department of Water Resources was reported as federally taxable. This is included in Table A-4 on page 27 which lists federally taxable debt in 1988.

A. 1988 TYPES OF DEBT BY STATE ISSUERS

All type of debt categories at the state level increased in volume in 1988 over 1987 levels except for public lease revenue bonds, which experienced a 30.3 percent decline. No certificates of participation or financing leases were sold at the state level in 1988.

Forty-six conduit revenue bonds were issued by state issuers, totalling \$3,317,145,000--41.7 percent of the total state debt sold in 1988. This represented an increase of 131.0 percent over the \$1,436,205,000 sold in conduit revenue bonds in 1987. Accounting for much of the increase was the increased activity by the California Pollution Control Financing Authority--\$1,236,775,000 (16 issues). A major portion (75.7 percent) of the debt issued by the Authority was sold to refund existing debt for pollution control purposes. Other state issuers of conduit revenue bonds included:

- -- California Health Facilities Financing Authority (\$855,165,000, 21 issues);
- --California Housing Finance Agency (\$756,205,000, seven issues);
- --California Department of Veterans Affairs (\$450,000,000, one issue); and
- --California Educational Facilities Authority (\$19,000,000, one issue).

Table 4

State Public Debt Issuance
By Type of Debt Instrument
1987 and 1988

(Millions \$)

	1987 <u>Issuance</u>	1988 Issuance	% Change from 1987
Bonds			
General Obligation	0	861	
Public Lease Revenue	337	235	-30.3
Enterprise Revenue	239	338	+41.0
Conduit Revenue	1,436	3,317	+131.0
Certificates of Participation			
includes Financing Leases	42	0	
Notes	2,100	3,200	+52.4
Total	4,155	7,951	+91.3

The \$3,200,000,000 revenue anticipation note sold by the State of California was the largest single issue sold statewide in 1988. These notes accounted for 40.2 percent of the total debt sold at the state level.

General obligation bonds, after last year's absence, were once again issued by the State of California at competitive sale in 1988--16 issues totaling \$860,800,000.

Enterprise revenue bonds totalled \$337,580,000--up 41.0 percent, accounting for 4.2 percent of the state total. Bonds in this type of debt category were issued by the Regents of the University of California (\$207,215,000-four issues); the California Department of Water Resources (\$109,000,000--two issues); the Trustees of California State University (\$16,000,000--one issue); and the California Alternative Energy Source Financing Authority (\$5,365,000--one issue).

Lastly, public lease revenue bonds issued at the state level totalled \$235,150,000 in 1988 and accounted for 3.0 percent of the state total. The Los Angeles State Building Authority was the primary issuer in this category and completed \$187,130,000 (one issue). The California Public Works Board sold \$48,020,000 (one issue).

State debt financings by type of debt instrument are detailed in Table A-9 on pages 42 and 43.

B. 1988 PURPOSE OF FINANCINGS BY STATE ISSUERS

The greatest dollar amount for any one purpose was for interim financing in 1988.

Bonds issued for state housing programs totalled \$1,769,420,000 and were comprised of single-family housing (\$1,530,080,000), college and university housing (\$223,215,000), and multifamily housing (\$16,125,000).

- o Single-family housing was financed by the California Housing Finance Agency (\$740,080,000), the California Department of Veterans Affairs (\$450,000,000), and the State of California (\$340,000,000).
- o College and university housing was funded for various campuses by the Regents of the University of

California and by the Trustees of California State University.

o Multifamily housing was financed by the California Housing Finance Agency.

State pollution control financings totalled \$936,350,000 in 1988. While the federal Tax Reform Act of 1986 no longer allowed the issuance of tax-exempt debt for air and water pollution control facilities, these issues were permitted under the Act's refunding provisions.

Hospital and health care financings at the state level were completed entirely by the California Health Facilities Financing Authority in 1988. Totalling \$855,165,000, these issues accounted for 10.7 percent of the state total. State hospital and health care financings increased 82.9 percent in 1988 over the \$467,550,000 sold for this purpose in 1987.

Prisons and jails were financed by the State of California through the issuance of general obligation bonds (\$375,000,000) in 1988. Since the State did not issue general obligation bonds in 1987, prisons and jails were funded that year through public lease revenue bonds sold by the California State Public Works Board.

Capital improvements and public works projects financed at the state level totalled \$367,295,000 in 1988. Half of the volume in this purpose category was used to finance a state office building by the Los Angeles State Building Authority. The remaining volume in this category of capital improvements and public works included:

 --water supply, storage and distribution (\$109,000,000, two issues) funded by the California Department of Water Resources for the Central Valley Water Project;

- --wastewater collection and treatment (\$50,000,000, two issues) financed by the California Pollution Control Financing Authority, (\$30,000,000) and the State of California (\$20,000,000);
- --parks and open space (\$15,000,000, one issue) funded through the issuance of general obligation bonds by the State of California;
- --power generation and transmission (\$5,365,000, one issue) sold by the California Alternative Energy Source Financing Authority for the Veterans' Home in Yountville; and,
- --multiple capital improvements and public works (\$800,000, one issue) for a water conservation and quality program.

Solid waste recovery facilities equalled \$270,425,000 (seven issues) at the state level in 1988. All issuances were completed by the California Pollution Control Financing Authority. Two issues totalling \$103,300,000 were issued to refund existing debt.

College and university facilities totalled \$177,020,000 (four issues) at the state level. This purpose at the state level is down 15.5 percent from 1987. In 1987, the California Educational Facilities Authority issued the majority of the debt in this category for private, nonprofit colleges and universities. However in 1988, the Authority completed only one issue for \$19,000,000. The primary issuer for higher educational facilities in 1988 was the State of California, which completed two general obligation bond issues totalling \$110,000,000. The California State Public Works Board issued the remaining \$48,020,000 for University of California at Berkeley.

A detailed summary of state issuers and the purposes of debt financings may be found on pages 44 and 45 in Table A-10.

Table 5

State Public Debt Issuance
By Purpose of the Financing
1987 and 1988

(Millions \$)

•	1987 <u>Issuance</u>	1988 Issuance	% Change from 1987
Capital Improvements and Public Works	704	1,013	+43.8
Commercial and Industrial Development	4611	936	+103.0
Education	210	177	-15.5
Hospital and Health Care	468	855	+82.9
Housing	212	1,769	+732.9
Interim Financing	2,100	3,200	+52.4
Total	4,155	7,951	+91.3

^{*}Includes prisons/jails, solid waste recovery facilities

V. SUMMARY OF 1988 LOCAL DEBT ISSUANCE

Locally-issued debt in 1988 totalled \$14,315,615,201. Nine hundred and six issues were completed by 638 different local issuers. Tables A-1, A-2, and A-3 (pages 22 through 26) highlight the types of issuing agencies which issued debt in California in 1988. Tables A-11, A-12, and A-13 (pages 46 through 75) provide an overview of 1988 local issues and a listing of the ten largest and ten smallest local debt financings in 1988.

Lancaster Redevelopment Agency was the most active local issuer in 1988 coming to market with ten issues totalling \$68,255,000. Los Angeles County completed the largest issue sold at the local level—an \$835,000,000 tax anticipation note for cash—flow financing. The smallest single local issuance in 1988 was a \$12,967 special assessment bond issue sold by San Diego for street construction and improvements.

Approximately 49.0 percent of locally-issued debt in 1988 was sold by counties (\$4,155,361,240) and cities (\$2,853,826,475). County debt issued in 1988 was mainly comprised of notes and commercial paper (\$2,547,000,000), and certificates of participation and financing leases (\$673,635,096). Cities issued primarily certificates of participation and financing leases (\$779,531,586), enterprise revenue bonds (\$748,400,400), and special assessment bonds (\$608,892,773).

Local joint powers agencies issued \$2,923,330,000 (20.4 percent) of the local debt sold in 1988. These local joint powers agencies issued 88.3 percent of their debt in the form of public lease revenue bonds and other bonds

(\$1,427,235,000), and enterprise revenue bonds (\$1,154,655,000).

Public agencies in five counties--Alpine, Colusa, Inyo, Mariposa, and Modoc--did not report any debt issuance in 1988.

Debt classified by multiple counties (which is comprised of debt issued by entities whose boundaries overlap county lines) accounted for \$2,236,960,021. Multiple counties debt represented 15.6 percent of local issuance in 1988. Primary issuers in this category included:

- -- California Public Capital Improvements Financing Authority, \$700,000,000 (five issues);
- --Sacramento Municipal Utility District, \$406,905,000 (four issues);
- --Southern California Public Power Authority, \$239,320,000 (one issue); and
- -- CCFC California Cities Financing Authority, \$200,000,000 (one issue).

Local agencies reported that \$2,625,832,144 of the total local debt sold in 1988 was issued to refund existing debt. Refunding accounted for 18.3 percent of the total amount of locally-issued debt in 1988. Table A-5 (pages 29 through 38) lists 1988 public debt issues for refunding existing debt.

Sixteen of the 906 local issues (totalling \$1,146,048,901) were reported as federally taxable. The largest federally taxable short-term issue sold at the local level was the \$600,000,000 tax and revenue anticipation note issue sold by Los Angeles County for cash-flow financing. Los Angeles County also sold the largest federally taxable

long-term issue--\$100,000,000 pension obligation bonds. Table A-4 (pages 27 and 28) summarizes the federally taxable public debt issuance in California in 1988.

Tables A-1, A-2, and A-3 (pages 22 through 26) summarize public debt financings by type of issuer, type of debt instrument used, and purpose of the financing.

A. 1988 TYPES OF DEBT BY LOCAL ISSUERS

In the aggregate, locally-issued bonds in 1988 equalled \$8,139,511,063 (480 issues) compared to \$7,088,259,752 (407 issues) sold in 1987. This represented a 14.8 percent increase in the volume of bonds sold from the previous year.

- o Enterprise revenue bonds issued at the local level equalled \$2,618,208,100 (36 issues) in 1988. This was a 16.2 percent decrease from \$3,125,760,411 (39 issues) sold in 1987. Enterprise revenue bonds were issued at the local level primarily by joint powers agencies (\$1,154,655,000), cities (\$748,400,400), municipal utilities districts (\$331,905,000), and counties (\$145,207,600).
- o Conduit revenue bonds issued at the local level totalled \$1,111,823,203 (84 issues) in 1988. This is a 15.1 percent decrease in volume from the \$1,309,181,592 (78 issues) sold in 1987. Local conduit revenue bonds were used primarily by cities (\$358,585,916), counties (\$335,642,287), and housing authorities (\$195,710,000).
- o Special assessment bonds equalled \$935,129,804 (164 issues). This total is comprised mainly of \$608,892,773 sold by cities and \$277,876,257 sold by counties. Cities and counties issued 94.8 percent of the total local special assessment bonds sold in 1988.

o Tax allocation bonds sold in 1988 totalled \$684,395,396 (54 issues). Redevelopment agencies were the primary issuers of tax allocation bonds, completing 89.5 percent of those issued.

Table 6
Local Public Debt Issuance
By Type of Debt Instrument
1987 and 1988

(Millions \$)

	1987	1988	% Change
	<u>Issuançe</u>	<u>Issuance</u>	from 1987
Bonds			
General Obligation	224	465	+107.5
Limited Tax Obligation	523	679	+29.8
Special Assessment	628	935	+48.8
Public Lease Revenue	140	432	+208.6
Enterprise Revenue	3,126	2,618	-16.2
Conduit Revenue	1,309	1,112	-15.1
Tax Allocation	1,137	684	-39.8
Other Bonds	0	1,213	
Certificates of Participation includes Others and			
Financing Leases	1,930	2,339	+21.2
Commercial Paper	1,046	206	-80.3
Notes	2,363	3,631	+53.7
Total	12,427	14,316	+15.2
			

- o Limited tax obligation bonds, which are secured by special taxes such as sales tax revenues or revenues from the Mello-Roos special tax, totalled \$679,459,129 (46 issues) in 1988. This was a 29.8 percent increase from 1987. About 83.5 percent of the debt in this type category was issued by community facilities districts, under the provisions of the Mello-Roos Community Facilities Act of 1982 for capital improvements and public works projects and educational purposes. The remaining issue was sold by the Los Angeles County Transportation Commission (\$112,274,129) to refund existing debt. This limited tax obligation issue is secured by sales tax revenues.
- o General obligation bonds totalled \$465,325,000 (64 issues) compared to \$224,298,000 (28 issues) sold in 1987. This was a 107.5 percent increase in the volume of debt from 1987. School districts and county boards of education issued most of the local general obligation debt totalling \$199,295,000, followed by water districts which sold \$113,705,000.
- o Public lease revenue bonds and other bonds sold at the local level totalled \$1,645,170,431 (32 issues). Joint powers agencies issued 86.8 percent (\$1,427,235,000) of this type of debt at the local level.

In the aggregate, local notes and commercial paper in 1988 accounted for 26.8 percent of the total local debt issuance. Locally-issued short-term, cash-flow financing instruments--which include tax anticipation notes, revenue anticipation notes, and tax and revenue anticipation notes--equalled \$3,224,340,000 (196 issues). These debt instruments accounted for 22.5 percent of the total local debt sold in 1988. Sixty-six percent (130 issues) of the total number of cash-flow financings was sold by school districts, county boards of education, and community college districts.

Other local note issues included bond anticipation notes (\$237,610,800), tax allocation notes (\$101,180,000), grant anticipation notes (\$2,565,000), and other notes (\$64.942.275).

Five issues of commercial paper (totalling \$206,000,000) were sold by local agencies. This was an 80.3 percent decrease in volume from the 1987. This type of debt provided \$185,000,000 for multiple capital improvements projects and \$21,000,000 to finance power generation and transmission.

Certificates of participation, financing leases, and other types of debt issued by local agencies totalled \$2,339,466,063 (178 issues). As in 1987, this category generated the third highest volume after enterprise revenue bonds and notes. These debt instruments represented 16.3 percent of the total debt sold at the local Cities and counties, issuing \$779,531,586 and \$673,635,096, respectively, accounted for 64.9 percent of the local certificates of participation and financing lease activity in 1988. Other types of debt was comprised entirely of a \$100,000,000 federally taxable pension obligation bond issue sold by Los Angeles County. This issue was reported to be marketed in Japanese ven--which marks it as the first California public debt issue sold in foreign currency.

Table A-14 (pages 76 through 135) summarizes local debt financings in 1988 by the type of debt instruments.

B. 1988 PURPOSE OF FINANCINGS BY LOCAL ISSUERS

Local agencies issued the most debt in 1988 for capital improvement and public works projects--\$7,585,516,836 (441 issues). These types of projects accounted for 53.0

percent of all debt sold at the local level. This category included:

- o multiple capital improvements and public works (164 issues totalling \$3,874,729,770);
- o power generation and transmission (ten issues totalling \$806,545,000)--with the Sacramento Municipal Utility District responsible for 50.5 percent for this purpose;
- o wastewater collection and treatment (56 issues totalling \$583,930,489)--with cities issuing 53.1 percent of the debt for this purpose;
- o water supply, storage and distribution (64 issues totalling \$394,988,869)—the majority was sold by water districts and cities issuing \$122,811,745 and \$112,269,870 respectively;
- o equipment (13 issues totalling \$283,624,000)—funded primarily through the issuance of certificates of participation (\$261,875,000);
- o convention centers (three issues totalling \$240,261,131);
- o ports and marinas (six issues totalling \$229,905,000)—five financed by cities and one by the Sacramento-Yolo Port District;
- o public buildings (25 issues totalling \$212,500,000)-comprised of financings for buildings such as city and
 county administrative and service buildings, libraries,
 fire stations, and museums;
- o public transit (four issues totalling \$186,994,129)—funded primarily by limited tax obligation bonds sold by the Los Angeles County Transportation Commission;

Table 7

Local Public Debt Issuance
By Purpose of the Financing
1987 and 1988

(Millions \$)

	1987 <u>Issuance</u>		% Change from 1987
Capital Improvements and Public Works	6,207	7,586	+22.2
Commercial and Industrial Development	206	121	-41.2
Education	301	650	+116.0
Hospital and Health Care	677	561	-17.2
Housing	734	959	+30.6
Interim Financing	2,976	3,222	+8.3
Redevelopment	1,236	892	-27.8
Other	89	325	+264.5
Total	12,427	14,316	+15.2

- o street construction and improvements (51 issues totalling \$169,152,462)--primarily financed through the issuance of special assessment bonds by city and county assessment districts;
- o parking (ten issues totalling \$137,527,956);
- o jails and correctional facilities (three issues totalling \$126,160,343)--financed by the counties of Riverside, San Bernardino, and Shasta;
- o airports (three issues totalling \$107,106,451)--financed by San Jose and by Regional Airports Improvement Corporation;
- o solid waste recovery facilities (one issue totalling \$88,435,000)--funded through the issuance of certificates of participation by Orange County;
- o parks and open space (ten issues totalling \$62,218,500) with cities issuing 51.7 percent of the debt in this category;
- o flood control and storm drainage (nine issues totalling \$47,467,983);
- o recreation and sports facilities (four issues totalling \$25,285,000)--included a federally taxable general obligation bond issue sold by Fairfield Municipal Park Improvement District No. 1 for \$7,320,000;
- o bridges and highways (three issues totalling \$6.012,989); and
- o other capital improvements and public works (two issues totalling \$2,671,764).

Table A-16 (pages 196 through 227) provides a detailed summary of 1988 local debt financings completed for capital improvements and public works purposes.

Interim financings were the second largest purpose category at the local level with 197 issues totalling \$3,222,015,000 representing a 8.3 percent increase in 1988. Debt for this purpose was sold primarily by counties (\$2,547,000,000), school districts and county boards of education (\$346,050,000), and cities (\$163,975,000).

Local financings for single-family and multifamily housing increased from \$734,261,592 in 1987 to \$959,258,203 in 1988. Housing accounted for 6.7 percent of the total locally-issued debt in 1988. Of the local housing debt sold in 1988, \$566,926,123 was used for multifamily housing and \$392,332,080 was used for single-family housing.

Debt to finance single-family housing was issued primarily by counties (\$244,992,287) and cities (\$85,254,793). Multifamily housing was mainly financed by housing authorities (\$295,560,000), cities (\$147,466,123), and counties (\$90,650,000).

Issuances reported for the purpose of redevelopment accounted for \$891,810,396 (77 issues) in 1988. Redevelopment agencies sold 78.2 percent of the debt for this purpose.

Local hospital and health care financings totalled \$560,750,000 (21 issues) in 1988 compared to \$677,440,000 (27 issues) in 1987. This represented a 17.2 percent decrease in activity. Primary issuers of debt for this purpose were cities (\$222,260,000), counties (\$134,480,000), and joint powers agencies (\$116,315,000).

Local debt issuance for education accounted for \$650,279,766 (87 issues) and registered a 116.0 percent

increase over 1987. The majority of debt for this purpose was sold by school districts (\$367,585,300) and community facilities districts (\$120,130,000).

Debt issued for commercial and industrial development purposes at the local level decreased to \$121,095,000 (29 issues) in 1988 from \$206,115,000 (28 issues) in 1987. This represented a 41.2 percent decrease in volume. Local industrial development equalled \$96,845,000, while commercial development totalled \$24,250,000.

The other purpose category increased from \$89,130,000 (four issues) in 1987 to \$324,890,000 (three issues) in 1988. This represents an increase of 264.5 percent in volume. Included in this category was a refunding pension financing (\$209,835,000), a foreign-currency denominated pension obligation refunding (\$100,000,000), and a self-insurance pool (\$15,055,000).

Table A-15 (pages 136 through 195) summarizes 1988 local debt financings by the purpose of the financing.

VI. SUMMARY OF 1987 STUDENT LOAN CORPORATIONS ISSUANCE

Three issues totalling \$220,000,000 were sold in 1988 by two student loan corporations to fund student loans. One of these issues totalling \$95,000,000 was sold to refund existing indebtedness and two issues totalling \$125,000,000 were reported as state taxable and subject to alternative minimum tax. Debt was issued in the form of conduit revenue bonds and other notes.

Table A-17 (page 228) lists the 1988 debt financings of student loan corporations.

TABLE A-1 OVERVIEW OF 1988 PUBLIC DEBT FINANCINGS BY TYPE OF ISSUER

	# OF	AMOUNT	PERCENT
TYPE OF ISSUER 5	<u>ISSUES</u>	ISSUED(\$)	OF TOTAL 6
CITIES ⁷	280	2,853,826,475	12.69%
	33	146,419,466	0.65%
COMMUNITY COLLEGE DISTRICTS COMMUNITY FACILITIES DISTRICTS	46	570,320,000	2.54%
	8	11,837,103	0.05%
COMMUNITY SERVICES DISTRICTS	95	4,155,361,240	18.48%
COUNTIES	1	200,000	0.00%
COUNTY SERVICE AREA FIRE PROTECTION DISTRICTS	7	10,525,000	0.05%
	5	13,355,000	0.06%
HARBOR AND PORT DISTRICTS	5	87,695,000	0.39%
HOSPITAL DISTRICTS	14	295,560,000	1.31%
HOUSING AUTHORITIES	20	71,480,000	0.32%
INDUSTRIAL DEVELOPMENT AUTHORITIES	11	52,925,555	0.24%
IRRIGATION DISTRICTS	38	2,923,330,000	13.00%
JOINT POWERS AGENCIES	38 8	540,570,000	2.40%
MUNICIPAL UTILITY DISTRICTS	17	158,935,000	0.71%
NONPROFIT CORPORATIONS	17	10,065,000	0.04%
PARKING AUTHORITIES		37,496,500	0.17%
PARK AND RECREATION DISTRICTS	5	14,510,000	0.06%
PUBLIC UTILITIES DISTRICTS	6	• •	4.09%
REDEVELOPMENT AGENCIES	82	918,595,527	0.12%
SANITARY, SANITATION AND SEWER DISTRICTS	4	26,644,602	3.17%
SCHOOL DISTRICTS AND COUNTY BOARDS OF EDUCATION	160	713,635,300	=
STATE DEPARTMENTS AND AGENCIES	16	1,586,440,000	7.06%
STATE FINANCING AUTHORITIES	39	2,116,305,000	9.41%
STATE JOINT POWERS AGENCIES 13	1	187,130,000	0.83%
STATE OF CALIFORNIA	17	4,060,800,000	18.06%
STUDENT LOAN CORPORATIONS	3	220,000,000	0.98%
TRANSIT AND TRANSPORTATION DISTRICTS/COMMISSIONS	7	266,139,129	1.18%
WATER DISTRICTS	56	436,189,304	1.94%
TOTAL	982	22,486,290,201	100.00%

TABLE A-2 SUMMARY OF 1988 PUBLIC DEBT FINANCINGS BY TYPE OF ISSUER AND TYPE OF DEBT INSTRUMENT (AGGREGATE \$ AMOUNT ISSUED AND NUMBER OF ISSUES1)

TYPE OF ISSUER ⁵	NOTES AND COMMERCIAL PAPER		GENERAL OBLIGATION BONDS		LIMITED TAX OBLIGATION BONDS		ENTERPRISE REVENUE BONDS		CONDUIT REVENUE BONDS	
CITIES ⁷	299,905,800	39	58,510,000	5	~		748,400,400	14	358,585,916	30
COMMUNITY COLLEGE DISTRICTS	75,875,000	24	2,500,000	1	-		-		-	
COMMUNITY FACILITIES DISTRICTS ⁸	3,135,000	1	-		567,185,000	45	-		-	
COMMUNITY SERVICES DISTRICTS	60,000	1	500,000	1	•		5,400,000	2	•	
COUNTIES	2,547,000,000	31	76,000,000	2	-		145,207,600	4	335,642,287	11
COUNTY SERVICE AREA	•		200,000	1	-		-		-	
FIRE PROTECTION DISTRICTS	5,700,000	4	495,000	1	-		-		•	
HARBOR AND PORT DISTRICTS	400,000	1	•	٠	-		12,955,000	1	-	
HOSPITAL DISTRICTS			-		-		66,695,000	4	-	
HOUSING AUTHORITIES	350,000	1	-		•		99,500,000	1	195,710,000	12
INDUSTRIAL DEVELOPMENT AUTHORITIES	-		-		•		•		71,480,000	20
IRRIGATION DISTRICTS	-		1,050,000	1	-		14,955,000	1	-	
JOINT POWERS AGENCIES	71,585,000	1	-		•		1,154,655,000	4	70,360,000	4
MUNICIPAL UTILITY DISTRICTS	185,440,000	5	-		•		331,905,000	2	•	•
NONPROFIT CORPORATIONS	-		-		-		•		36,500,000	1
PARKING AUTHORITIES	•		-		-		-		-	
PARK AND RECREATION DISTRICTS	29,986,500	3	7,320,000	1	-		-		-	
PUBLIC UTILITIES DISTRICTS	50,000	1	5,750,000	2	•		3,430,000	1	•	
REDEVELOPMENT AGENCIES	101,180,000	20	-		•		-		43,545,000	6
SANITARY, SANITATION AND SEWER DISTRICTS	-		-		•		•		-	
SCHOOL DISTRICTS AND COUNTY BOARDS OF EDUCATION	348,400,000	106	199,295,000	33	-		•		-	
STATE DEPARTMENTS AND AGENCIES	•		•		-		332,215,000	7	1,206,205,000	8
STATE FINANCING AUTHORITIES	•		-		-		5,365,000	1	2,110,940,000	38
STATE JOINT POWERS AGENCIES 13	•		-		-		-			
STATE OF CALIFORNIA	3,200,000,000	1	860,800,000	16	-		-		-	
STUDENT LOAN CORPORATIONS	95,000,000	1	-		•		-		125,000,000	2
TRANSIT AND TRANSPORTATION DISTRICTS/COMMISSIONS	135,295,000	5	-		112,274,129	1	-		-	
WATER DISTRICTS	32,275,775	5	113,705,000	16	•		35,105,100	2	÷	
TOTAL	7,131,638,075	250	1,326,125,000	80	679,459,129	46	2,955,788,100	44	4,553,968,203	132

TABLE A-2 SUMMARY OF 1988 PUBLIC DEBT FINANCINGS BY TYPE OF ISSUER AND TYPE OF DEBT INSTRUMENT (AGGREGATE \$ AMOUNT ISSUED AND NUMBER OF ISSUES1)

TYPE OF ISSUER ⁵	SPECIAL ASSESSMENT BONDS		TAX ALLOCATION BONDS		PUBLIC LEASE REVENUE AND OTHER BONDS		CERTIFICATES OF PARTICIPATION AND LEASES	:	OTHER	
CITIES ⁷	608,892,773	119					779,531,586	73		
COMMUNITY COLLEGE DISTRICTS	-		-		-		68,044,466	8	•	
COMMUNITY FACILITIES DISTRICTS	•		-		-		•		-	
COMMUNITY SERVICES DISTRICTS	5,877,103	4	•		-		-		-	
COUNTIES	277,876,257	25	-		-		673,635,096	21	100,000,000	1
COUNTY SERVICE AREA	-		•		-		•		-	
FIRE PROTECTION DISTRICTS	-		-		-		4,330,000	2		
HARBORS AND PORTS	-		-		-				-	
HOSPITAL DISTRICTS	-		•		•		21,000,000	1	-	
HOUSING AUTHORITIES	-		-		-		-		-	
INDUSTRIAL DEVELOPMENT AUTHORITIES	•		-		-		•		-	
IRRIGATION DISTRICTS	10,945,555	3	•		•		25,975,000	6	•	
JOINT POWERS AGENCIES	-		71,835,000	5	1,427,235,000	22	127,660,000	2	-	
MUNICIPAL UTILITY DISTRICTS	-		-		-		23,225,000	1	-	-
NONPROFIT CORPORATIONS	-		•		55,065,000	4	67,370,000	12	•	
PARKING AUTHORITIES	-		•		10,065,000	1	-		-	
PARK AND RECREATION DISTRICTS	•		-		-		190,000	1	-	
PUBLIC UTILITIES DISTRICTS	-		-		-		5,280,000	2	•	
REDEVELOPMENT AGENCIES	-		612,560,396	49	150,135,131	4	11,175,000	3	•	
SANITARY, SANITATION AND SEWER DISTRICTS	809,602	1	•		-		25,835,000	3	•	
SCHOOL DISTRICTS AND COUNTY BOARDS OF EDUCATION	-		-		2,670,300	1	163,270,000	20	-	
STATE DEPARTMENTS AND AGENCIES	-		-		48,020,000	1	-		-	
STATE FINANCING AUTHORITIES	-		•		•		-		-	
STATE JOINT POWERS AGENCIES 13	-		-		187,130,000	1	-		-	
STATE OF CALIFORNIA	-		-		-		•		•	
STUDENT LOAN CORPORATIONS	-		-		-		-		•	
TRANSIT AND TRANSPORTATION DISTRICTS/COMMISSIONS	-		-		-		18,570,000	1	•	
WATER DISTRICTS	30,728,514	12	-		•		224,374,915	21	-	
TOTAL	935,129,804	164	684,395,396	54	1,880,320,431	34	2,239,466,063	177	100,000,000	1

TABLE A-3 SUMMARY OF 1988 PUBLIC DEBT FINANCINGS BY TYPE OF ISSUER AND PURPOSE OF FINANCING (AGGREGATE \$ AMOUNT ISSUED AND NUMBER OF ISSUES1)

TYPE OF ISSUER ⁵	INTERIM <u>Finance</u>	SINGLE- FAMILY HOUSING		MULTIFAMILY HOUSING		COLLEGE/ UNIVERSITY HOUSING		HOSPITALS/	
CITIES ⁷	163,975,000 27	85,254,793	4	147,466,123	17	-		222,260,000	12
COMMUNITY COLLEGE DISTRICTS	75,875,000 24	•		-		•		-	
COMMUNITY FACILITIES DISTRICTS ⁸	•	-		•		-		-	
COMMUNITY SERVICES DISTRICTS	-	-		-		-		-	
COUNTIES	2,547,000,000 31	244,992,287	6	90,650,000	5	-		134,480,000	3
COUNTY SERVICE AREA	-	-		•		•		-	
FIRE PROTECTION DISTRICTS	5,700,000 4	-		-		-		+	
HARBOR AND PORT DISTRICTS	400,000 1	•		•		-		-	
HOSPTIAL DISTRICTS	-	-		-		•		87,695,000	5
HOUSING AUTHORITIES	-	-		295,560,000	14	•		- '	
INDUSTRIAL DEVELOPMENT AUTHORITIES	•	•		-		-		-	
IRRIGATION DISTRICTS	•	-		-		-		•	
JOINT POWERS AGENCIES	-	62,085,000	1	-		•		116,315,000	1
MUNICIPAL UTILITY DISTRICTS	440,000 1	-		-		-		-	٠
NONPROFIT CORPORATIONS	-	•		-		-		•	
PARKING AUTHORITIES	-	-		-		•		+	
PARK AND RECREATION DISTRICTS	-	-		-		-		-	
PUBLIC UTILITY DISTRICTS	-	-		-		-		-	
REDEVELOPMENT AGENCIES	•	•		33,250,000	4	-		-	
SANITARY, SANITATION AND SEWER DISTRICTS	•	•		-		-	,	. •	
SCHOOL DISTRICTS AND COUNTY BOARDS OF EDUCATION	346,050,000 105	•		-		-		-	
STATE DEPARTMENTS AND AGENCIES	•	1,190,080,000	7	16,125,000	1	223,215,000	5	-	
STATE FINANCING AUTHORITIES	-	-		-		•		855,165,000	21
STATE JOINT POWERS AGENCIES 13	-	-		-		•		•	
STATE OF CALIFORNIA	3,200,000,000 1	340,000,000	1	•		-		•	
STUDENT LOAN CORPORATIONS	-	-		•		-		-	
TRANSIT AND TRANSPORTATION DISTRICTS/COMMISSIONS	60,575,000 2	-		•		-		-	
WATER DISTRICTS	22,000,000 2	-		-		•		-	
TOTAL	6,422,015,000 198	1,922,412,080	19	583;051,123	41	223,215,bou	5	1,415,915,000	42

TABLE A-3 SUMMARY OF 1988 PUBLIC DEBT FINANCINGS BY TYPE OF ISSUER AND PURPOSE OF FINANCING (AGGREGATE \$ AMOUNT ISSUED AND NUMBER OF ISSUES1)

TYPE OF ISSUER ⁵	CAPITAL IMPROVEMENTS/ PUBLIC WORKS		<u>EDUCATION</u>		REDEVELOPMENT		COMMERCIAL/ INDUSTRIAL DEVELOPMENT		OTHER	
CITIES ⁷	1,992,575,559	215	22,890,000	2	•		9,570,000	2	209,835,000	1
COMMUNITY COLLEGE DISTRICTS	25,915,000	2	44,629,466	7	-		-		-	
COMMUNITY FACILITIES DISTRICTS ⁸	444,790,000	33	120,130,000	12	5,400,000	1	•		-	
COMMUNITY SERVICES DISTRICTS	11,837,103	8	-		•		-		-	
COUNTIES	1,003,238,953	48	35,000,000	1	-		-		100,000,000	1
COUNTY SERVICE AREA	200,000	1	-		-		-		-	
FIRE PROTECTION DISTRICTS	4,825,000	3	•		•		-		-	
HARBOR AND PORT DISTRICTS	12,955,000	1	-		-		-		•	
HOSPTIAL DISTRICTS	-		-		- ,		-		-	
HOUSING AUTHORITIES	-		•		-		-		•	
INDUSTRIAL DEVELOPMENT AUTHORITIES	-		•		-		71,480,000	20	-	
IRRIGATION DISTRICTS	52,925,555	11	-		-		•		-	
JOINT POWERS AGENCIES	2,532,400,000	23	•		189,200,000	9	8,275,000	3	15,055,000	1
MUNICIPAL UTILITY DISTRICTS	540,130,000	7	-		-		-		-	•
NONPROFIT CORPORATIONS	98,890,000	7	60,045,000	10	-		-		-	
PARKING AUTHORITIES	10,065,600	1	-		-		-		-	
PARK AND RECREATION DISTRICTS	37,496,500	5	-		-		-		•	
PUBLIC UTILITY DISTRICTS	14,510,000	6	•		-		-		-	
REDEVELOPMENT AGENCIES	156,365,131	7	•		697,210,396	67	31,770,000	4	-	
SANITARY, SANITATION AND SEWER DISTRICTS	26,644,602	4	-		-		-		-	
SCHOOL DISTRICTS AND COUNTY BOARDS OF EDUCATION	-		367,585,300	55	-		-		-	
STATE DEPARTMENTS AND AGENCIES	109,000,000	2	48,020,000	1	-		•		•	
STATE FINANCING AUTHORITIES	305,790,000	9	19,000,000	1	-		936,350,000	8	-	
STATE JOINT POWERS AGENCIES 13	187,130,000	1	-		-		-		-	
STATE OF CALIFORNIA	410,800,000	13	110,000,000	2	-		-		-	
STUDENT LOAN CORPORATIONS	-		220,000,000	3	-		<u>.</u>			
TRANSIT AND TRANSPORTATION DISTRICTS/COMMISSIONS	205,564,129	5	•		-		•		-	
WATER DISTRICTS	414,189,304	54	•		-		•		-	
TOTAL	8,598,236,836	466	1,047,299,766	94	891,810,396	77	1,057,445,000	37	324,890,000	3



TABLE A-4 SUMMARY OF FEDERALLY-TAXABLE 1988 PUBLIC DEBT FINANCINGS

	AMOUNT	SALE		
ISSUER .	ISSUED(\$)	DATE	TYPE OF DEBT	PURPOSE OF DEBT
STATE CALIFORNIA DEPARTMENT OF WATER RESOURCES	9,000,000	11/29/1988	ENTERPRISE REVENUE BONDS	WATER SUPPLY/DISTRIBUTION
IMPERIAL COUNTY CALEXICO REDEVELOPMENT AGENCY	1,500,000	03/09/1988	TAX ALLOCATION NOTES	REDEVEL OPMENT
KERN COUNTY BAKERSFIELD	2,470,000	03/09/1988	SPECIAL ASSESSMENT BONDS	MULTIPLE CAPITAL IMPROVEMENTS
LASSEN COUNTY LASSEN MUNICIPAL UTILITY DISTRICT	440,000	06/21/1988	REVENUE ANTICIPATION NOTES	CASH FLOW/INTERIM FINANCING
LOS ANGELES COUNTY	,			
LOS ANGELES COUNTY	100,000,000	12/22/1988	OTHER	OTHER (PENSION OBLIGATION)
LOS ANGELES COUNTY	400,000,000	11/18/1988	TAX AND REVENUE	CASH FLOW
			ANTICIPATION NOTES	
LOS ANGELES COUNTY	600,000,000	11/09/1988	TAX AND REVENUE	CASH FLOW
			ANTICIPATION NOTES	
LOS ANGELES COUNTY HOUSING AUTHORITY	1,475,000	07/11/1988	CONDUIT REVENUE BONDS	MULTIFAMILY HOUSING
ORANGE COUNTY				
ORANGE REDEVELOPMENT AGENCY	10,000,000	09/30/1988	TAX ALLOCATION NOTES	REDEVELOPMENT
ORANGE REDEVELOPMENT AGENCY	5,000,000	09/30/1988	TAX ALLOCATION NOTES	REDEVELOPMENT
WESTMINSTER REDEVELOPMENT AGENCY	4,250,000	08/09/1988	TAX ALLOCATION NOTES	REDEVELOPMENT



TABLE A-4 SUMMARY OF FEDERALLY-TAXABLE 1988 PUBLIC DEBT FINANCINGS

<u>ISSUER</u>	AMOUNT . <u>issued(\$)</u> 1	SALE DATE	TYPE OF DEBT	PURPOSE OF DEBT
RIVERSIDE COUNTY RANCHO MIRAGE REDEVELOPMENT AGENCY	5,120,000	06/02/1988	TAX ALLOCATION NOTES	REDEVELOPMENT
SAN DIEGO COUNTY IMPERIAL BEACH	2,720,000	07/01/1988	CERTIFICATES OF PARTICIPATION	PORTS AND MARINAS
SAN JOAQUIN COUNTY MANTECA REDEVELOPMENT AGENCY	1,500,000	05/16/1988	TAX ALLOCATION NOTES	REDEVELOPMENT
SOLANO COUNTY FAIRFIELD MUNICIPAL PARK IMPROVEMENT DISTRICT NO 1	7,320,000	01/13/1988	GENERAL OBLIGATION BONDS	RECREATION AND SPORTS
SONOMA COUNTY PETALUMA COMMUNITY DEVELOPMENT AGENCY	4,195,000	11/01/1988	TAX ALLOCATION NOTES	REDEVELOPMENT
MULTIPLE COUNTIES TURLOCK IRRIGATION DISTRICT	58,901	09/06/1988	SPECIAL ASSESSMENT BONDS	WATER SUPPLY/DISTRIBUTION
TOTAL	1,155,048,901			

<u>ISSUER</u>	AMOUNT 1ssued(\$)	REFUNDING AMOUNT(\$)	TYPE OF DEBT	PURPOSE OF DEBT
STATE				
CALIFORNIA ALTERNATIVE ENERGY SOURCE FINANCING	5,365,000	5,365,000	CONDUIT REVENUE BONDS	POWER GENERATION/TRANSMISSION
AUTHORITY				·
CALIFORNIA HEALTH FACILITIES FINANCING AUTHORITY	15,940,000	15,940,000	CONDUIT REVENUE BONDS	HOSP1TAL/HEALTHCARE
CALIFORNIA HEALTH FACILITIES FINANCING AUTHORITY	120,000,000	66,387,000	CONDUIT REVENUE BONDS	HOSP1TAL/HEALTHCARE
CALIFORNIA HEALTH FACILITIES FINANCING AUTHORITY	25,000,000	8,518,923	CONDUIT REVENUE BONDS	HOSPITAL/HEALTHCARE
CALIFORNIA HEALTH FACILITIES FINANCING AUTHORITY	40,005,000	31,000,000	CONDUIT REVENUE BONDS	HOSPITAL/HEALTHCARE
CALIFORNIA HEALTH FACILITIES FINANCING AUTHORITY	200,000,000	154,836,891	CONDUIT REVENUE BONDS	HOSPITAL/HEALTHCARE
CALIFORNIA HEALTH FACILITIES FINANCING AUTHORITY	195,000,000	195,000,000	CONDUIT REVENUE BONDS	HOSPITAL/HEALTHCARE
CALIFORNIA HEALTH FACILITIES FINANCING AUTHORITY	20,000,000	13,323,600	CONDUIT REVENUE BONDS	HOSPITAL/HEALTHCARE
CALIFORNIA HOUSING FINANCE AUTHORITY	36,700,000	36,700,000	CONDUIT REVENUE BONDS	SINGLE-FAMILY HOUSING
CALIFORNIA HOUSING FINANCE AUTHORITY	200,000,000	56,414,850	CONDUIT REVENUE BONDS	SINGLE-FAMILY HOUSING
CALIFORNIA HOUSING FINANCE AUTHORITY	74,400,000	74,400,000	CONDUIT REVENUE BONDS	SINGLE-FAMILY HOUSING
CALIFORNIA POLLUTION CONTROL FINANCING AUTHORITY	51,000,000	51,000,000	CONDUIT REVENUE BONDS	SOLID WASTE RECOVERY
CALIFORNIA POLLUTION CONTROL FINANCING AUTHORITY	165,000,000	165,000,000	CONDUIT REVENUE BONDS	POLLUTION CONTROL
CALIFORNIA POLLUTION CONTROL FINANCING AUTHORITY	100,000,000	100,000,000	CONDUIT REVENUE BONDS	POLLUTION CONTROL
CALIFORNIA POLLUTION CONTROL FINANCING AUTHORITY	750,000	750,000	CONDUIT REVENUE BONDS	POLLUTION CONTROL
CALIFORNIA POLLUTION CONTROL FINANCING AUTHORITY	10,600,000	10,600,000	CONDUIT REVENUE BONDS	POLLUTION CONTROL
CALIFORNIA POLLUTION CONTROL FINANCING AUTHORITY	200,000,000	200,000,000	CONDUIT REVENUE BONDS	POLLUTION CONTROL
CALIFORNIA POLLUTION CONTROL FINANCING AUTHORITY	100,000,000	100,000,000	CONDUIT REVENUE BONDS	POLLUTION CONTROL
CALIFORNIA POLLUTION CONTROL FINANCING AUTHORITY	160,000,000	160,000,000	CONDUIT REVENUE BONDS	POLLUTION CONTROL
CALIFORNIA POLLUTION CONTROL FINANCING AUTHORITY	200,000,000	200,000,000	CONDUIT REVENUE BONDS	POLLUTION CONTROL
CALIFORNIA POLLUTION CONTROL FINANCING AUTHORITY	52,300,000	52,300,000	CONDUIT REVENUE BONDS	SOLID WASTE RECOVERY
CALIFORNIA STATE PUBLIC WORKS BOARD	48,020,000	48,020,000	ENTERPRISE REVENUE BONDS	COLLEGE/UNIVERSITY FACILITY
THE REGENTS OF THE UNIVERSITY OF CALIFORNIA	47,010,000	47,010,000	CONDUIT REVENUE BONDS	COLLEGE/UNIVERSITY HOUSING
THE REGENTS OF THE UNIVERSITY OF CALIFORNIA	43,555,000	43,555,000	CONDUIT REVENUE BONDS	COLLEGE/UNIVERSITY HOUSING
TOTAL, STATE ISSUERS	2,110,645,000	1,836,121,264		

ISSUER	AMOUNT 1ssued(\$)	REFUNDING AMOUNT(\$)	TYPE OF DEBI	PURPOSE OF DEBT
ALAMEDA COUNTY				
ALAMEDA COUNTY INDUSTRIAL DEVELOPMENT AUTHORITY	1,750,000	1,750,000	ENTERPRISE REVENUE BONDS	INDUSTRIAL DEVELOPMENT
DUBLIN	17,230,000	10,100,610	CERTIFICATES OF PARTICIPATION	PUBLIC BUILDING
FREMONT	2,840,000	2,840,000	SPECIAL ASSESSMENT BONDS	MULTIPLE CAPITAL IMPROVEMENTS
FREMONT	570,000	570,000	SPECIAL ASSESSMENT BONDS	MULTIPLE CAPITAL IMPROVEMENTS
LIVERMORE	7,790,000	7,790,000	SPECIAL ASSESSMENT BONDS	MULTIPLE CAPITAL IMPROVEMENTS
LIVERMORE	10,000,000	10,000,000	CONDUIT REVENUE BONDS	MULTIFAMILY HOUSING
NEWARK	5,320,000	5,320,000	SPECIAL ASSESSMENT BONDS	STREET CONSTRUCTION
OAKLAND	209,835,000	201,808,015	ENTERPRISE REVENUE BONDS	OTHER (PENSION OBLIGATIONS)
OAKLAND REDEVELOPMENT AGENCY	3,375,000	3,375,000	TAX ALLOCATION BONDS	REDEVELOPMENT
OAKLAND REDEVELOPMENT AGENCY	3,960,000	3,960,000	PUBLIC LEASE REVENUE BONDS	PUBLIC BUILDING
PLEASANTON	12,780,000	1,278,462	CERTIFICATES OF PARTICIPATION	MULTIPLE CAPITAL IMPROVEMENTS
CONTRA COSTA COUNTY				
ANTIOCH	9,660,000	1,135,000	CERTIFICATES OF PARTICIPATION	WATER SUPPLY/DISTRIBUTION
CONCORD	8,800,000	8,800,000	CONDUIT REVENUE BONDS	MULTIFAMILY HOUSING
CONCORD	6,600,000	6,600,000	CONDUIT REVENUE BONDS	MULTIFAMILY HOUSING
CONCORD REDEVELOPMENT AGENCY	91,422,663	82,482,663	TAX ALLOCATION BONDS	REDEVELOPMENT
CONTRA COSTA COUNTY	61,690,000	61,690,000	CERTIFICATES OF PARTICIPATION	EQUIPMENT
PITTSBURG	8,800,000	8,800,000	CONDUIT REVENUE BONDS	MULTIFAMILY HOUSING
PLEASANT HILL	5,700,000	5,700,000	CONDUIT REVENUE BONDS	MULTIFAMILY HOUSING
EL DORADO COUNTY				
GEORGETOWN DIVIDE PUBLIC UTILITY DISTRICT	1,250,000	1,250,000	GENERAL OBLIGATION BONDS	WATER SUPPLY/DISTRIBUTION
FRESNO_COUNTY				
CLOVIS	1,815,000	1,815,000	SPECIAL ASSESSMENT BONDS	STREET CONSTRUCTION
FRESNO	7,780,000	7,780,000	CONDUIT REVENUE BONDS	COMMERCIAL DEVELOPMENT
ORANGE COVE REDEVELOPMENT AGENCY	1,230,000	1,230,000	TAX ALLOCATION BONDS	REDEVELOPMENT

· · · · · · · · · · · · · · · · · · ·	AMOUNT	REFUNDING)	
<u>ISSUER</u>	ISSUED(\$)	AMOUNT(\$)	TYPE OF DEBT	PURPOSE OF DEBT
HUMBOLDT COUNTY				
EUREKA	5,225,000	4,839,243	ENTERPRISE REVENUE BONDS	WASTEWATER
EUREKA PUBLIC FINANCE AUTHORITY	14,185,000	2,174,336	TAX ALLOCATION BONDS	REDEVELOPMENT
KERN COUNTY				
BAKERSFIELD	23,265,000	17,025,327	CERTIFICATES OF PARTICIPATION	WASTEWATER
TEHACHAPI-CUMMINGS COUNTY WATER DISTRICT	2,172,769	2,172,769	FINANCING LEASE	WATER SUPPLY/DISTRIBUTION
WASCO PUBLIC UTILITY DISTRICT	3,430,000	3,258,500	PUBLIC LEASE REVENUE BONDS	WASTEWATER
LASSEN COUNTY				
SUSANVILLE	2,990,000	2,555,987	CERTIFICATES OF PARTICIPATION	WATER SUPPLY/DISTRIBUTION
LOS ANGELES COUNTY				
ANAHEIM	58,500,000	58,500,000	CERTIFICATES OF PARTICIPATION	PARKING
BEVERLY HILLS	53,845,000	23,978,893	CERTIFICATES OF PARTICIPATION	MULTIPLE CAPITAL IMPROVEMENTS
COMMERCE REDEVELOPMENT AGENCY	44,640,000	30,245,412	TAX ALLOCATION BONDS	REDEVELOPMENT
DUARTE REDEVELOPMENT AGENCY	4,295,000	2,406,522	TAX ALLOCATION BONDS	REDEVELOPMENT
DUARTE REDEVELOPMENT AGENCY	1,635,000	1,009,600	TAX ALLOCATION BONDS	REDEVELOPMENT
DUARTE REDEVELOPMENT AGENCY	5,785,000	3,267,620	TAX ALLOCATION BONDS	REDEVELOPMENT
GARDENA	11,140,000	11,140,000	CERTIFICATES OF PARTICIPATION	PARK!NG
HAWAIIAN GARDENS REDEVELOPMENT AGENCY	15,890,000	15,453,527	TAX ALLOCATION BONDS	REDEVELOPMENT
LANCASTER REDEVELOPMENT AGENCY	11,375,000	11,375,000	CONDUIT REVENUE BONDS	MULTIFAMILY HOUSING
LANCASTER REDEVELOPMENT AGENCY	5,300,000	5,300,000	TAX ALLOCATION NOTES	REDEVELOPMENT
LANCASTER REDEVELOPMENT AGENCY	1,600,000	1,600,000	TAR ALLOCATION NOTES	REDEVELOPMENT
LANCASTER REDEVELOPMENT AGENCY	1,900,000	1,900,000	TAX ALLOCATION NOTES	REDEVELOPMENT
LANCASTER REDEVELOPMENT AGENCY	4,850,000	4,850,000	TAX ALLOCATION NOTES	REDEVELOPMENT
LANCASTER REDEVELOPMENT AGENCY	11,000,000	11,000,000	TAX ALLOCATION NOTES	REDEVELOPMENT
LANCASTER REDEVELOPMENT AGENCY	10,600,000	10,600,000	CONDUIT REVENUE BONDS	MULTIFAMILY HOUSING
LANCASTER REDEVELOPMENT AGENCY	6,190,000	6,190,000	TAX ALLOCATION BONDS	REDEVELOPMENT
LANCASTER REDEVELOPMENT AGENCY	8,275,000	8,275,000	CONDUIT REVENUE BONDS	MULTIFAMILY HOUSING
LANCASTER REDEVELOPMENT AGENCY	7,165,000	7,165,000	TAX ALLOCATION BONDS	REDEVELOPMENT

ISSUER	AMOUNT Issued(\$)	REFUNDING AMOUNT(\$)	TYPE OF DEBT	PURPOSE OF DEBT
				
LONG BEACH REDEVELOPMENT	47,572,733	41,230,194	TAX ALLOCATION BONDS	REDEVELOPMENT
LONG BEACH REDEVELOPMENT	16,060,000	16,960,000	TAX ALLOCATION BONDS	REDEVELOPMENT
LOS ANGELES COUNTY	116,315,000	104,698,800	PUBLIC LEASE REVENUE BONDS	HOSPITAL
LOS ANGELES COUNTY	100,000,000	100,000,000	OTHER BONDS	OTHER (PENSION OBLIGATION)
LOS ANGELES COUNTY INDUSTRIAL DEVELOPMENT				
AUTHORITY	6,200,000	6,200,000	CONDUIT REVENUE BONDS	INDUSTRIAL DEVELOPMENT
LOS ANGELES COUNTY TRANSPORTATION COMMISSION	112,274,129	112,274,129	LIMITED TAX OBLIGATION BONDS	PUBLIC TRANSIT
LOS ANGELES HARBOR DEPARTMENT	138,830,000	138,830,000	ENTERPRISE REVENUE BONDS	PORTS/MARINAS
PALMDALE	25,554,900	25,554,900	CONDUIT REVENUE BONDS	SINGLE-FAMILY HOUSING
POMONA	10,400,000	10,400,000	SPECIAL ASSESSMENT BONDS	STREET CONSTRUCTION
POMONA	24,700,000	24,700,000	CONDUIT REVENUE BONDS	SINGLE-FAMILY HOUSING
POMONA PUBLIC FINANCING AUTHORITY	71,585,000	71,585,000	BOND ANTICIPATION NOTE	REDEVELOPMENT
SAN DIMAS	5,670,000	5,670,000	ENTERPRISE REVENUE BONDS	MULTIFAMILY HOUSING
SAN DIMAS REDEVELOPMENT AGENCY	6,175,000	6,175,000	CERTIFICATES OF PARTICIPATION	COMMERCIAL DEVELOPMENT
SANTA MONICA REDEVELOPMENT AGENCY	6,400,000	6,400,000	TAX ALLOCATION BONDS	REDEVELOPMENT
SANTA MONICA REDEVELOPMENT AGENCY	2,375,000	2,375,000	TAX ALLOCATION BONDS	REDEVELOPMENT
SIERRA MADRE FINANCING AUTHORITY	8,410,000	1,453,099	ENTERPRISE REVENUE BONDS	MULTIPLE CAPITAL IMPROVEMENTS
WALNUT IMPROVEMENT AGENCY	25,500,000	15,511,050	TAX ALLOCATION BONDS	REDEVELOPMENT
WALNUT VALLEY WATER DISTRICT	4,450,000	4,450,000	CERTIFICATES OF PARTICIPATION	WATER SUPPLY/DISTRIBUTION
WEST COVINA REDEVELOPMENT	7,750,000	7,750,000	PUBLIC LEASE REVENUE BONDS	PARKING
MARIN COUNTY				
NOVATO	1,440,000	1,440,000	SPECIAL ASSESSMENT BONDS	STREET CONSTRUCTION
MENDOCINO COUNTY				
UKIAH UNIFIED SCHOOL DISTRICT	4,920,000	4,920,000	CERTIFICATES OF PARTICIPATION	EDUCATION
MENDOCING COUNTY	5,000,000	3,086,340	CERTIFICATES OF PARTICIPATION	PUBLIC BUILDING
NEVADA COUNTY	1 0/0 000	1 0/2 222	CUCCIAL ACCCCCUCUT DOUGC	MULTIPLE CAPITAL IMPROVEMENTS
GRASS VALLEY	1,060,000	1,060,000	SPECIAL ASSESSMENT BONDS	MULTIPLE CAPITAL IMPROVEMENTS

<u>I SSUER</u>	AMOUNT ISSUED(\$)	REFUNDING AMOUNT(\$)	TYPE OF DEBT	PURPOSE OF DEBT
ORANGE COUNTY				
ANAHEIM	28,000,000	19,505,653	CERTIFICATES OF PARTICIPATION	HOSPITAL/HEALTHCARE
ANAHEIM	3,700,000	3,700,000	REVENUE ANTICIPATION NOTES	WATER SUPPLY/DISTRIBUTION
BREA PUBLIC FINANCE AUTHORITY	14,500,000	5,567,895	OTHER BONDS	MULTIPLE CAPITAL IMPROVEMENTS
BUENA PARK COMMUNITY REDEVELOPMENT AGENCY	5,135,000	5,135,000	CONDUIT REVENUE BONDS	MULTIFAMILY HOUSING
IRVINE	1,790,000	1,790,000	CONDUIT RÉVENUE BONDS	INDUSTRIAL DEVELOPMENT
LA PALMA COMMUNITY DEVELOPMENT COMMISSION	4,950,000	2,200,000	TAX ALLOCATION BONDS	REDEVELOPMENT
LOCAL GOVERNMENT FINANCING AUTHORITY (FULLERTON) 12	11,000,000	11,000,000	PUBLIC LEASE REVENUE BONDS	MULTIPLE CAPITAL IMPROVEMENTS
MESA CONSOLIDATED WATER DISTRICT	16,855,000	4,258,367	CERTIFICATES OF PARTICIPATION	WATER SUPPLY/DISTRIBUTION
ORANGE COUNTY	88,435,000	16,640,000	CERTIFICATES OF PARTICIPATION	SOLID WASTE RECOVERY
PLACER COUNTY				•
PLACER COUNTY WATER AGENCY	14,385,000	1,264,206	CERTIFICATES OF PARTICIPATION	WATER SUPPLY/DISTRIBUTION
ROSEVILLE	3,605,000	3,605,000	SPECIAL ASSESSMENT BONDS	STREET CONSTRUCTION
ROSEVILLE	1,295,000	1,295,000	SPECIAL ASSESSMENT BONDS	STREET CONSTRUCTION
ROSEVILLE	2,725,000	2,725,000	SPECIAL ASSESSMENT BONDS	WASTEWATER
RIVERSIDE COUNTY				
COACHELLA REDEVELOPMENT AGENCY	1,500,000	1,500,000	TAX ALLOCATION BONDS	REDEVELOPMENT
COACHELLA VALLEY WATER DISTRICT	1,000,000	1,000,000	OTHER NOTES	MULTIPLE CAPITAL IMPROVEMENTS
CORONA	33,795,000	33,795,000	SPECIAL ASSESSMENT BONDS	MULTIPLE CAPITAL IMPROVÉMENTS
CORONA	35,000,000	21,814,435	CERTIFICATES OF PARTICIPATION	HOSP1TAL/HEALTHCARE
REMET	8,500,000	8,500,000	CONDUIT REVENUE BONDS	MULTIFAMILY HOUSING
INDIO	8,500,000	8,500,000	CONDUIT REVENUE BONDS	MULTIFAMILY HOUSING
PALM DESERT	8,275,000	8,275,000	SPECIAL ASSESSMENT BONDS	MULTIPLE CAPITAL IMPROVEMENTS
PALM SPRINGS	37,995,000	37,410,711	CERTIFICATES OF PARTICIPATION	CONVENTION CENTER
PERRIS REDEVELOPMENT AGENCY	11,385,000	4,175,000	TAX ALLOCATION BONDS	REDEVELOPMENT
RIVERSIDE COUNTY	12,485,000	6,209,887	CERTIFICATES OF PARTICIPATION	PRISONS/JAILS
RIVERSIDE COUNTY CFD NO 84-2	8,000,000	8,000,000	LIMITED TAX OBLIGATION BONDS	MULTIPLE CAPITAL IMPROVEMENTS
RIVERSIDE COUNTY CFD NO 85-1	4,895,000	4,895,000	LIMITED TAX OBLIGATION BONDS	MULTIPLE CAPITAL IMPROVEMENTS
RIVERSIDE COUNTY CFD NO 85-1	1,185,000	1,185,000	LIMITED TAX OBLIGATION BONDS	MULTIPLE CAPITAL IMPROVEMENTS

CALIFORNIA DEBT COMMISSION

ISSUER	AMOUNT 1SSUED(\$)	REFUNDING AMOUNT(\$)) TYPE OF DEBT	PURPOSE OF DEBT
1330EK			<u></u>	
RIVERSIDE COUNTY HOUSING AUTHORITY	3,850,000	3,850,000	CONDUIT REVENUE BONDS	MULTIFAMILY HOUSING
RIVERSIDE PUBLIC FINANCE AUTHORITY	15,640,000	5,848,418	TAX ALLOCATION BONDS	REDEVELOPMENT
RIVERSIDE REDEVELOPMENT AGENCY	11,175,000	11,175,000	TAX ALLOCATION BONDS	REDEVELOPMENT
SACRAMENTO COUNTY				
FOLSOM	17,079,876	15,090,250	SPECIAL ASSESSMENT BONDS	MULTIPLE CAPITAL IMPROVEMENTS
SACRAMENTO	2,077,461	37,166	SPECIAL ASSESSMENT BONDS	MULTIPLE CAPITAL IMPROVEMENTS
SACRAMENTO COUNTY	15,000,000	15,000,000	CONDUIT REVENUE BONDS	MULTIFAMILY HOUSING
SACRAMENTO COUNTY HOUSING AUTHORITY	8,500,000	8,500,000	CONDUIT REVENUE BONDS	MULTIFAMILY HOUSING
SAN BENITO COUNTY				
SAN BENITO COUNTY WATER CONSERVATION & FLOOD				
CONTROL DISTRICT	5,900,000	5,001,392	CERTIFICATES OF PARTICIPATION	WATER SUPPLY/DISTRIBUTION
SAN BERNARDINO COUNTY				
BIG BEAR LAKE	1,020,000	859,844	SPECIAL ASSESSMENT BONDS	WASTEWATER
CARLSBAD	8,690,000	7,855,000	CERTIFICATES OF PARTICIPATION	PARKS/OPEN SPACE
CHINO UNIFIED SCHOOL DISTRICT	28,500,000	28,500,000	FINANCING LEASE	EDUCATION
CHINO UNIFIED SCHOOL DISTRICT	15,355,000	15,355,000	FINANCING LEASE	EDUCATION
FONTANA CFD NO 2	65,000,000	34,000,000	LIMITED TAX OBLIGATION BONDS	MULTIPLE CAPITAL IMPROVEMENTS
FONTANA REDEVELOPMENT AGENCY	28,700,000	28,700,000	TAX ALLOCATION BONDS	REDEVELOPMENT
ONTARIO	1,830,000	1,830,000	CONDUIT REVENUE BONDS	MULTIFAMILY HOUSING
ONTARIO	6,700,000	6,700,000	CONDUIT REVENUE BONDS	MULTIFAMILY ROUSING
RAINBOW MUNICIPAL WATER DISTRICT	5,900,000	5,068,859	CERTIFICATES OF PARTICIPATION	WATER SUPPLY/DISTRIBUTION
RANCHO CALIFORNIA WATER DISTRICT	9,250,000	9,250,000	OTHER NOTES	WATER SUPPLY/DISTRIBUTION
SAN BERNARDINO COUNTY	33,170,000	33,170,000	SPECIAL ASSESSMENT BONDS	MULTIPLE CAPITAL IMPROVEMENTS
SAN BERNARDINO COUNTY	43,970,000	19,716,553	CERTIFICATES OF PARTICIPATION	EQUIPMENT
SAN BERNARDING COUNTY HOUSING AUTHORITY	3,500,000	3,500,000	ENTERPRISE REVENUE BONDS	MULTIFAMILY HOUSING
SAN BERNARDINO COUNTY WATERWORKS DISTRICT NO 8	20,120,000	8,470,223	CERTIFICATES OF PARTICIPATION	WATER SUPPLY/DISTRIBUTION
SAN BERNARDINO REDEVELOPMENT AGENCY	12,215,000	12,215,000	TAX ALLOCATION BONDS	REDEVELOPMENT
SAN BERNARDING REDEVELOPMENT AGENCY	6,870,000	6,870,000	TAX ALLOCATION BONDS	REDEVELOPMENT

	AMOUNT 1	REFUNDING)	
<u>ISSUER</u>	ISSÜED(\$)	AMOUNT(\$)	TYPE OF DEBT	PURPOSE OF DEBT
UPLAND PUBLIC FINANCING AUTHORITY	18,265,000	9,442,716	OTHER BONDS	MULTIPLE CAPITAL IMPROVEMENTS
VICTORVILLE	12,150,000	12,150,000	CONDUIT REVENUE BONDS	MULTIFAMILY HOUSING
VICTORVILLE	8,400,000	8,000,000	CONDUIT REVENUE BONDS	MULTIFAMILY HOUSING
WEST SAN BERNARDING COUNTY WATER DISTRICT	1,525,000	1,372,500	GENERAL OBLIGATION BONDS	WATER SUPPLY/DISTRIBUTION
SAN DIEGO COUNTY				
COSTA REAL MUNICIPAL WATER DISTRICT	14,370,000	10,155,000	CERTIFICATES OF PARTICIPATION	WATER SUPPLY/DISTRIBUTION
DE LUZ HEIGHTS MUNICIPAL WATER DISTRICT	2,292,161	2,292,161	FINANCING LEASE	WATER SUPPLY/DISTRIBUTION
FALLBROOK PUBLIC UTILITY DISTRICT	4,500,000	4,500,000	GENERAL OBLIGATION BONDS	MULTIPLE CAPITAL IMPROVEMENTS
RAMONA MUNICIPAL WATER DISTRICT	13,280,000	13,280,000	CERTIFICATES OF PARTICIPATION	WATER SUPPLY/DISTRIBUTION
SAN DIEGO COUNTY HOUSING AUTHORITY	2,260,000	2,260,000	CONDUIT REVENUE BONDS	MULTIFAMILY HOUSING
SAN DIEGO REDEVELOPMENT AGENCY	11,635,000	11,635,000	TAX ALLOCATION BONDS	REDEVELOPMENT
SANTEE REDEVELOPMENT AGENCY	6,775,000	5,770,723	TAX ALLOCATION BONDS	REDEVELOPMENT
VALLEY CENTER MUNICIPAL WATER DISTRICT	2,058,041	2,058,041	FINANCING LEASE	WATER SUPPLY/DISTRIBUTION
SAN FRANCISCO COUNTY				
SAN FRANCISCO CITY & COUNTY PARKING AUTHORITY	10,065,000	10,065,000	PUBLIC LEASE REVENUE BONDS	PARKING
SAN JOAQUIN COUNTY				
L001	485,000	485,000	SPECIAL ASSESSMENT BONDS	MULTIPLE CAPITAL IMPROVEMENTS
STOCKTON	20,125,000	20,125,000	CONDUIT REVENUE BONDS	HOSPITAL/HEALTHCARE
STOCKTON	7,595,000	2,938,230	SPECIAL ASSESSMENT BONDS	MULTIPLE CAPITAL IMPROVEMENTS
SAN MATEO COUNTY				
FOSTER CITY	9,395,000	9,395,000	SPECIAL ASSESSMENT BONDS	STREET CONSTRUCTION
SOUTH SAN FRANCISCO REDEVELOPMENT AGENCY	7,250,000	5,927,101	TAX ALLOCATION BONDS	REDEVELOPMENT
SANTA BARBARA COUNTY				
SANTA YNEZ RIVER WATER CONSERVATION				
DISTRICT ID NO 1	925,000	. 883,026	GENERAL OBLIGATION BONDS	WATER SUPPLY/DISTRIBUTION

ISSUER	AMOUNT 1ssued(\$)	REFUNDING AMOUNT(\$)	TYPE OF DEBT	PURPOSE OF DEBI
SANTA CLARA COUNTY				
GILROY	4,603,292	4,603,292	SPECIAL ASSESSMENT BONDS	MULTIPLE CAPITAL IMPROVEMENTS
SAN JOSE	1,495,000	1,495,000	SPECIAL ASSESSMENT BONDS	STREET CONSTRUCTION
SANTA CLARA REDEVELOPMENT AGENCY	35,800,000	35,800,000	CERTIFICATES OF PARTICIPATION	REDEVELOPMENT
SANTA CRUZ COUNTY				
WATSONVILLE	19,440,000	19,440,000	ENTERPRISE REVENUE BONDS	HOSPITAL/HEALTHCARE
WATSONVILLE	1,520,000	1,520,000	SPECIAL ASSESSMENT BONDS	MULTIPLE CAPITAL IMPROVEMENTS
SHASTA COUNTY				
SHASTA COUNTY	8,795,000	8,345,000	CERTIFICATES OF PARTICIPATION	PRISONS/JAILS
SOLANO COUNTY				
SUISUN CITY HOUSING AUTHORITY	9,600,000	9,600,000	CONDUIT REVENUE BONDS	MULTIFAMILY HOUSING
VACAVILLE	10,500,000	10,500,000	CONDUIT REVENUE BONDS	MULTIFAMILY HOUSING
VACAVILLE INDUSTRIAL DEVELOPMENT AUTHORITY	1,600,000	1,600,000	CONDUIT REVENUE BONDS	INDUSTRIAL DEVELOPMENT
VALLEJO	6,840,000	6,840,000	SPECIAL ASSESSMENT BONDS	MULTIPLE CAPITAL IMPROVEMENTS
VALLEJO CFD NO 88-1	23,840,000	10,186,100	LIMITED TAX OBLIGATION BONDS	MULTIPLE CAPITAL IMPROVEMENTS
SONOMA COUNTY				
SANTA ROSA	3,000,000	3,000,000	SPECIAL ASSESSMENT BONDS	MULTIPLE CAPITAL IMPROVEMENTS
SANTA ROSA	6,435,000	6,435,000	SPECIAL ASSESSMENT BONDS	MULTIPLE CAPITAL IMPROVEMENTS
STANISLAUS COUNTY				
MODESTO CITY SCHOOL DISTRICT	28,640,000	3,840,264	GENERAL OBLIGATION BONDS	EDUCATION
TRINITY COUNTY				
HAYFORK VALLEY PUBLIC UTILITY DISTRICT	1,140,000	1,140,000	CERTIFICATES OF PARTICIPATION	POWER GENERATION/TRANSMISSION

CALIFORNIA DEBT COMMISSION

ISSUER	AMOUNT 1SSUED(\$)	REFUNDING AMOUNT(\$)	TYPE OF DEBT	PURPOSE OF DEBT
VENTURA COUNTY				
CAMROSA WATER DISTRICT	1,835,000	1,732,138	CERTIFICATES OF PARTICIPATION	WATER SUPPLY/DISTRIBUTION
SIMI VALLEY COMMUNITY DEVEVELOPMENT AGENCY	8,555,000	8,555,000	CONDUIT REVENUE BONDS	COMMERCIAL DEVELOPMENT
VENTURA COUNTY AREA HOUSING AUTHORITY	9,900,000	9,900,000	CONDUIT REVENUE BONDS	MULTIFAMILY HOUSING
YUBA COUNTY				
MARYSVILLE COMMUNITY DEVELOPMENT COMMISSION	1,740,000	1,740,000	CONDUIT REVENUE BONDS	COMMERCIAL DEVELOPMENT
BROWNS VALLEY IRRIGATION DISTRICT	1,050,000	1,050,000	GENERAL OBLIGATION BONDS	WATER SUPPLY/DISTRIBUTION
MULTIPLE COUNTIES				
CALIFORNIA LOAN PURCHASE FINANCE AUTHORITY	15,335,000	15,335,000	ENTERPRISE REVENUE BONDS	WATER SUPPLY/DISTRIBUTION
CALIFORNIA SCHOOL BOARDS ASSOC FINANCE CORP (CUCAMONG	iA			
SD, GILROY USD, KINGSBURG JOINT UNION SD) 12	12,660,000	195,810	CERTIFICATES OF PARTICIPATION	EDUCATION
CALIFORNIA SCHOOL BOARDS ASSOC FINANCE CORP (DINUBA				
ELEMENTARY SD, DOS PALOS JOINT UHSD, DOS PALOS				
JOINT UNION SD, FRUITVALE SD, HANFORD JOINT UHSD,				
KONOCTI USD, NAPA CO BOARD OF EDUCATION,				
RED BLUFF UHSD, SOULSBYVILLE SD, TAMALPAIS UHSD,				
WESTMORLAND UNION SD) 12	4,620,000	125,000	CERTIFICATES OF PARTICIPATION	EDUCAT I ON
CALIFORNIA SPECIAL DISTRICTS ASSOC FINANCE				
CORP (AMADOR CO WATER AGENCY, ARROWBEAR PARK CO				
WATER DISTRICT, HAYWARD AREA RECREATION AND				
PARK DISTRICT, TRINITY CO PUBLIC UTILITIES DISTRICT,				
VALLEY-WIDE RECREATION AND PARK DISTRICT) 12	3,770,000	297,000	CERTIFICATES OF PARTICIPATION	MULTIPLE CAPITAL IMPROVEMENTS
EL DORADO IRRIGATION DISTRICT	10,845,781	10,845,781	SPECIAL ASSESSMENT BONDS	MULTIPLE CAPITAL IMPROVEMENTS
GLENN-COLUSA IRRIGATION DISTRICT	5,810,000	5,810,000	CERTIFICATES OF PARTICIPATION	WATER SUPPLY/DISTRIBUTION
OAKDALE IRRIGATION DISTRICT	8,855,000	8,855,000	CERTIFICATES OF PARTICIPATION	WATER SUPPLY/DISTRIBUTION

ISSUER	AMOUNT ISSUED(\$)	REFUNDING AMOUNT(\$)	TYPE OF DEBT	PURPOSE OF DEBT
SACRAMENTO-YOLO PORT DISTRICT	12,955,000	12,955,000	ENTERPRISE REVENUE BONDS	PORTS/MARINAS
SACRAMENTO MUNICIPAL UTILITY DISTRICT	161,905,000	147,347,404	CONDUIT REVENUE BONDS	POWER GENERATION/TRANSMISSION
SOUTHERN CALIFORNIA PUBLIC POWER AUTHORITY	239,320,000	239,320,000	ENTERPRISE REVENUE BONDS	POWER GENERATION/TRANSMISSION
TOTAL, LOCAL ISSUERS	3,098,748,806	2,625,832,144		٠
STUDENT LOAN CORPORATION CALIFORNIA STUDENT LOAN FINANCE CORPORATION	95,000,000	95,000,000	OTHER NOTES	STUDENT LOANS
TOTAL	5,304,393,806	4,556,953,408		

<u>ISSUER</u>	# OF 155UES	AMOUNT ISSUED(\$)	PERCENT OF TOTAL
CALIFORNIA ALTERNATIVE ENERGY SOURCE FINANCING AUTHORITY	1	5,365,000	0.02%
CALIFORNIA DEPARTMENT OF VETERANS AFFAIRS	1	450,000,000	2.00%
CALIFORNIA DEPARTMENT OF WATER RESOURCES	2	109,000,000	0.48%
CALIFORNIA EDUCATIONAL FACILITIES AUTHORITY	1	19,000,000	0.08%
CALIFORNIA HEALTH FACILITIES FINANCING AUTHORITY	21	855,165,000	3.80%
CALIFORNIA HOUSING FINANCE AGENCY	7	756,205,000	3.36%
CALIFORNIA POLLUTION CONTROL FINANCING AUTHORITY	16	1,236,775,000	5.50%
CALIFORNIA STATE PUBLIC WORKS BOARD	1	48,020,000	0.21%
LOS ANGELES STATE BUILDING AUTHORITY 13	1	187,130,000	0.83%
STATE OF CALIFORNIA	17	4,060,800,000	18.06%
THE REGENTS OF THE UNIVERSITY OF CALIFORNIA	4	207,215,000	0.92%
TRUSIEES OF THE CALIFORNIA STATE UNIVERSITY	1	16,000,000	0.07%
TOTAL	73	7,950,675,000	35.36%



TABLE A-7 TEN LARGEST 1988 STATE DEBT FINANCINGS

ISSUER	AMOUNT 1ssued(\$)	TYPE OF DEBI	PURPOSE OF DEBT	TYPE OF SALE
STATE OF CALIFORNIA	3,200,000,000	REVENUE	CASH FLOW	NEGOTIATED
CALIFORNIA DEPARTMENT OF VETERANS AFFAIRS	450,000,000	ANTICIPATION NOTES CONDUIT REVENUE BONDS	SINGLE-FAMILY HOUSING	NEGOT LATED
STATE OF CALIFORNIA	340,000,000	GENERAL OBLIGATION BONDS	SINGLE-FAMILY HOUSING	COMPETITIVE
CALIFORNIA HOUSING FINANCE AGENCY	200,000,000	CONDUIT REVENUE BONDS	SINGLE-FAMILY HOUSING	NEGOTIATED
CALIFORNIA HEALTH FACILITIES FINANCING AUTHORITY	200,000,000	CONDUIT REVENUE BONDS	OTHER/MULTIPLE HEALTH CARE	NEGOTIATED
CALIFORNIA POLLUTION CONTROL FINANCING AUTHORITY	200,000,000	CONDUIT REVENUE BONDS	POLLUTION CONTROL	NEGOT1ATED
CALIFORNIA POLLUTION CONTROL FINANCING AUTHORITY	200,000,000	CONDUIT REVENUE BONDS	POLLUTION CONTROL	NEGOTIATED
CALIFORNIA HEALTH FACILITIES FINANCING AUTHORITY	195,000,000	CONDUIT REVENUE BONDS	HEALTH CARE FACILITIES	NEGOTIATED
LOS ANGELES STATE BUILDING AUTHORITY 13	187,130,000	PUBLIC LEASE REVENUE BONDS	PUBLIC BUILDING	NEGOTIATED
CALIFORNIA HOUSING FINANCE AGENCY	175,000,000	CONDUIT REVENUE BONDS	SINGLE-FAMILY HOUSING	NEGOTIATED

TABLE A-8 TEN SMALLEST 1988 STATE DEBT FINANCINGS

<u>ISSUER</u>	AMOUNT ISSUED(\$)	TYPE OF DEBT	PURPOSE OF DEBT	TYPE OF SALE
CALIFORNIA HEALTH FACILITIES FINANCING AUTHORITY (SEQUOIA COMMUNITY HEALTH FOUNDATION) ¹²	380,000	CONDUIT REVENUE BONDS	HEALTH CARE FACILITIES	NEGOTIATED
CALIFORNIA HEALTH FACILITIES FINANCING AUTHORITY (ISLA VISTA HEALTH)	450,000	CONDUIT REVENUE BONDS	HEALTH CARE FACILITIES	NEGOT LATED
CALIFORNIA HEALTH FACILITIES FINANCING AUTHORITY (NORTHCOUNTRY CLINIC) 12	585,000	CONDUIT REVENUE BONDS	HEALTH CARE FACILITIES	NEGOTIATED .
CALIFORNIA HEALTH FACILITIES FINANCING AUTHORITY (MADERA FAMILY HEALTH CENTERS) 12	590,000	CONDUIT REVENUE BONDS	HEALTH CARE FACILITIES	NEGOTIATED
CALIFORNIA POLLUTION CONTROL FINANCING AUTHORITY	750,000	CONDUIT REVENUE BONDS	POLLUTION CONTROL	NEGOTIATED
STATE OF CALIFORNIA	800,000	GENERAL OBLIGATION BONDS	MULTIPLE CAPITAL IMPROVEMENTS	NEGOT 1 ATED
CALIFORNIA HEALTH FACILITIES FINANCING AUTHORITY (SACRAMENTO MEDICAL FOUNDATION BLOOD CENTER)	1,195,000	CONDUIT REVENUE BONDS	HEALTH CARE FACILITIES	NEGOTIATED
STATE OF CALIFORNIA	5,000,000	GENERAL OBLIGATION BONDS	PRISONS/JAILS	COMPETITIVE
CALIFORNIA ALTERNATIVE ENERGY SOURCE FINANCING AUTHORITY	5,365,000	ENTERPRISE REVENUE BONDS	POWER GENERATION/TRANSMISSION	. NEGOTIATED
CALIFORNIA HEALTH FACILITIES FINANCING AUTHORITY	6,000,000	CONDUIT REVENUE BONDS	HEALTH CARE FACILITIES	NEGOT I ATED

TABLE A-9 SUMMARY OF 1988 STATE DEBT FINANCINGS BY TYPE OF DEBT INSTRUMENT (AGGREGATE \$ AMOUNT ISSUED AND NUMBER OF ISSUES¹)

ISSUER	REVENUE ANTICIPATION NOTES	GENERAL OBLIGATION BONDS	ENTERPRISE <u>Revenue Bonds</u>	
CALIFORNIA ALTERNATIVE ENERGY SOURCE FINANCING AUTHORITY	-	-	5,365,000	1
CALIFORNIA DEPARTMENT OF VETERANS AFFAIRS	-	• •	-	
CALIFORNIA DEPARTMENT OF WATER RESOURCES		-	109,000,000	2 .
CALIFORNIA EDUCATIONAL FACILITIES AUTHORITY	-	-	-	
CALIFORNIA HEALTH FACILITIES FINANCING AUTHORITY	-	•	•	
CALIFORNIA HOUSING FINANCE AGENCY	•	-	•	
CALIFORNIA POLLUTION CONTROL FINANCING AUTHORITY	-	-	-	
CALIFORNIA STATE PUBLIC WORKS BOARD	-	-	•	
LOS ANGELES STATE BUILDING AUTHORITY 13	-	-	•	
STATE OF CALIFORNIA	3,200,000,000	1 860,800,000	16 -	
THE REGENTS OF THE UNIVERSITY OF CALIFORNIA	-	-	207,215,000	4
TRUSTEES OF THE CALIFORNIA STATE UNIVERSITY	-	•	16,000,000	1
TOTAL	3,200,000,000	1 860,800,000	16 337,580,000	8

TABLE A-9 SUMMARY OF 1988 STATE DEBT FINANCINGS BY TYPE OF DEBT INSTRUMENT (AGGREGATE \$ AMOUNT ISSUED AND NUMBER OF ISSUES1)

	CONDUIT		PUBLIC LEASE	
ISSUER	REVENUE BONDS		REVENUE BONDS	
CALIFORNIA ALTERNATIVE ENERGY SOURCE FINANCING AUTHORITY	-		-	
CALIFORNIA DEPARTMENT OF VETERANS AFFAIRS	450,000,000	1	-	
CALIFORNIA DEPARTMENT OF WATER RESOURCES	-		-	
CALIFORNIA EDUCATIONAL FACILITIES AUTHORITY	19,000,000	1	-	
CALIFORNIA HEALTH FACILITIES FINANCING AUTHORITY	855,165,000	21	-	
CALIFORNIA HOUSING FINANCE AGENCY	756,205,000	7	-	
CALIFORNIA POLLUTION CONTROL FINANCING AUTHORITY	1,236,775,000	16	-	
CALIFORNIA STATE PUBLIC WORKS BOARD	-		48,020,000	1
LOS ANGELES STATE BUILDING AUTHORITY 13	-		187,130,000	1
STATE OF CALIFORNIA	-			
THE REGENTS OF THE UNIVERSITY OF CALIFORNIA	-		-	
TRUSTEES OF THE CALIFORNIA STATE UNIVERSITY	-			
TOTAL	3,317,145,000	46	235,150,000	2

TABLE A-10 SUMMARY OF 1988 STATE DEBT FINANCINGS BY PURPOSE OF THE FINANCING (AGGREGATE \$ AMOUNT ISSUED AND NUMBER OF ISSUES1)

ISSUER	INTERIM FINANCE	SINGLE- FAMILY HOUSING		COLLEGE/ UNIVERSITY HOUSING		MULTIFAMILY HOUSING		HOSPITAL/ HEALTHCARE	
CALIFORNIA ALTERNATIVE ENERGY SOURCE FINANCING AUTHORITY	-	-				-			
CALIFORNIA DEPARTMENT OF VETERANS AFFAIRS	-	450,000,000	1	-		-		-	
CALIFORNIA DEPARTMENT OF WATER RESOURCES	-			-		•		-	
CALIFORNIA EDUCATIONAL FACILITIES AUTHORITY	-	-		-		-		-	
CALIFORNIA HEALTH FACILITIES FINANCING AUTHORITY	-	•		-		-		855,165,000	21
CALIFORNIA HOUSING FINANCE AGENCY	-	740,080,000	6	-		16,125,000	1	-	
CALIFORNIA POLLUTION CONTROL FINANCING AUTHORITY	-	-		-		•		-	
CALIFORNIA STATE PUBLIC WORKS BOARD	-	•		-		-		-	
LOS ANGELES STATE BUILDING AUTHORITY 13	-	-		-		•		•	
STATE OF CALIFORNIA	3,200,000,000	1 340,000,000	1	-		•		-	
THE REGENTS OF THE UNIVERSITY OF CALIFORNIA	-	-		207,215,000	4	-		-	
TRUSTEES OF THE CALIFORNIA STATE UNIVERSITY	-	•		16,000,000	1	-		-	
TOTAL	3,200,000,000	1 1,530,080,000	8	223,215,000	5	16,125,000	1	855,165,000	21

TABLE A-10 SUMMARY OF 1988 STATE DEBT FINANCINGS BY PURPOSE OF THE FINANCING (AGGREGATE \$ AMOUNT ISSUED AND NUMBER OF ISSUES¹)

<u>I SSUER</u>	PRISONS/JAILS	SOLID WASTE RECOVERY FACILITIES	CAPITAL IMPROVEMENTS/ PUBLIC WORKS		COLLEGE/ UNIVERSITY FACILITIES		POLEUTION CONTROL	
CALIFORNIA ALTERNATIVE ENERGY SOURCE FINANCING AUTHORITY	-	-	5,365,000	1	-		-	
CALIFORNIA DEPARTMENT OF VETERANS AFFAIRS	-	-	•		•		•	
CALIFORNIA DEPARTMENT OF WATER RESOURCES		• •	109,000,000	2	-		•	
CALIFORNIA EDUCATIONAL FACILITIES AUTHORITY	•	-	-		19,000,000	1	•	
CALIFORNIA HEALTH FACILITIES FINANCING AUTHORITY	•	-	-		-		-	
CALIFORNIA HOUSING FINANCE AGENCY	•	-			•		-	
CALIFORNIA POLLUTION CONTROL FINANCING AUTHORITY		270,425,000	7 30,000,000	1	•		936,350,000	8
CALIFORNIA STATE PUBLIC WORKS BOARD	-	-	-		48,020,000	1	•	
LOS ANGELES STATE BUILDING AUTHORITY 13		-	187,130,000	1	-		-	
STATE OF CALIFORNIA	375,000,000 10		35,800,000	3	110,000,000	2	•	
THE REGENTS OF THE UNIVERSITY OF CALIFORNIA	-	•	-		-		-	
TRUSTEES OF THE CALIFORNIA STATE UNIVERSITY	•	-	-		-		-	
TOTAL	375,000,000 10	270,425,000	7 367,295,000	8	177,020,000	4	936,350,000	8

ISSUER	# OF ISSUES	AMOUNT ISSUED(\$)	PERCENT OF TOTAL 6
ALAMEDA COUNTY			
ALAMEDA	2	8,275,000	0.04%
ALAMEDA COUNTY INDUSTRIAL DEVELOPMENT AUTHORITY	5	17,750,000	0.08%
ALAMEDA COUNTY TRANSPORTATION AUTHORITY	1	50,500,000	0.22%
ALAMEDA UNIFIED SCHOOL DISTRICT	1	1,685,000	0.01%
ALBANY	1	1,500,000	0.01%
BERKELEY	1	12,000,000	0.05%
DUBLIN	1	17,230,000	0.08%
EDEN TOWNSHIP HOSPITAL DISTRICT	1	21,000,000	0.09%
EMERYVILLE PUBLIC FINANCING AUTHORITY	1	20,245,000	0.09%
FREMONT	3	12,410,000	0.06%
HAYWARD UNIFIED SCHOOL DISTRICT	2	3,675,000	0.02%
LIVERMORE	4	24,505,000	0.11%
NEW HAVEN UNIFIED SCHOOL DISTRICT	2	11,000,000	0.05%
NEWARK	1	5,320,000	0.02%
NEWARK UNIFIED SCHOOL DISTRICT	1	2,150,000	0.01%
OAKLAND	3	269,835,000	1.20%
OAKLAND REDEVELOPMENT AGENCY	2	7,335,000	0.03%
PIEDMONT UNIFIED SCHOOL DISTRICT	1	1,000,000	0.00%
PLEASANTON	4	46,247,929	0.21%
PLEASANTON UNIFIED SCHOOL DISTRICT	2	8,000,000	0.04%
PORT OF OAKLAND	2	75,000,000	0.33%
SAN LEANDRO	1	1,803,529	0.01%
SAN LEANDRO UNIFIED SCHOOL DISTRICT	1	3,000,000	0.01%
SAN LORENZO UNIFIED SCHOOL DISTRICT	1	3,900,080	0.02%
UNION CITY	2	3,850, 00 0	0.02%
TOTAL, ALAMEDA COUNTY	46	629,216,458	2.80%
AMADOR COUNTY			
AMADOR COUNTY	1	236,706	0.00%
PLYMOUTH	2	405,000	0.00%
TOTAL, AMADOR COUNTY	3	641,706	0.00%

CALIFORNIA DEBT COMMISSION

ISSUER	# OF ISSUES	AMOUNT ISSUED(\$)	PERCENT OF TOTAL
BUTTE COUNTY			
BUTTE COUNTY	1	3,150,000	0.01%
CHICO UNIFIED SCHOOL DISTRICT	1	3,800,000	0.02%
TOTAL, BUTTE COUNTY	2	6,950,000	0.03%
CALAVERAS COUNTY			
CALAVERAS COUNTY WATER DISTRICT	1	314,053	0.00%
TOTAL, CALAVERAS COUNTY	1	314,053	0.00%
CONTRA COSTA COUNTY			
ACALANES UNION HIGH SCHOOL DISTRICT	1	2,700,000	0.01%
ANTIOCH	3	35,910,749	0.16%
ANTIOCH UNIFIED SCHOOL DISTRICT	1	4,200,000	0.02%
BRENTWOOD	2	11,170,800	0.05%
CLAYTON	1	31,655,000	0.14%
CONCORD	4	15,647,330	0.07%
CONCORD REDEVELOPMENT AGENCY	1	91,422,663	0.41%
CONTRA COSTA COMMUNITY COLLEGE DISTRICT	1	5,000,080	0.02%
CONTRA COSTA COUNTY	5	181,707,750	0.81%
CONTRA COSTA DELTA HIGHWAY JOINT POWERS FINANCING AUTHORITY	1	4,045,000	0.02%
CONTRA COSTA SANITATION DISTRICT NO 7-A	1	17,210,000	0.08%
CONTRA COSTA WATER DISTRICT	1	35,000,000	0.16%
DANVILLE	1	15,620,000	0.07%
EL CERRITO	1	1,400,000	0.01%
HERCULES	1	3,000,000	0.01%
LIBERTY UNION HIGH SCHOOL DISTRICT	1	5,000,000	0.02%
MART I NEZ	1	055,000, د	0.03%
MARTINEZ UNIFIED SCHOOL DISTRICT	2	6,400,000	0.03%
MT VIEW SANITARY DISTRICT	1	3,625,000	0.02%
PITTSBURG	2	11,240,000	0.05%
PITTSBURG REDEVELOPMENT AGENCY	1	35,000,000	0.16%



	# OF	AMOUNT	PERCENT
<u>ISSUER</u>	1SSUES	ISSUED(\$)	OF TOTAL
PITTSBURG UNIFIED SCHOOL DISTRICT	1	3,000,000	0.01%
PLEASANT HILL	2	8,200,000	0.04%
RICHMOND UNIFIED SCHOOL DISTRICT	1	9,800,000	0.04%
SAN PABLO	1	4,675,000	0.02%
SAN RAMON	1	5,800,000	0.03%
SAN RAMON PUBLIC FINANCING AUTHORITY	1	49,235,000	0.22%
TOTAL, CONTRA COSTA COUNTY	40	603,719,292	2.68%
DEL NORTE COUNTY			-
CRESCENT CITY	1	400,000	0.80%
DEL NORTE COUNTY	1	2,100,000	0.01%
TOTAL, DEL NORTE COUNTY	2	2,580,000	0.01%
EL DORADO COUNTY			
EL DORADO COUNTY	1	1,467,300	0.01%
GEORGETOWN DIVIDE PUBLIC UTILITY DISTRICT	1	1,250,000	0.01%
LAKE TAHOE COMMUNITY COLLEGE DISTRICT	1	1,360,000	0.01%
TOTAL, EL DORADO COUNTY	3	4,077,300	0.02%
FRESHO COUNTY			
CLOVIS	2	9,489,220	0.04%
CLOVIS UNIFIED SCHOOL DISTRICT	2	30,120,000	0.13%
COALINGA	1	187,719	0.00%
COALINGA REDEVELOPMENT AGENCY	1	5,000,000	0.02%
FIREBAUGH-LAS DELTAS UNIFIED SCHOOL DISTRICT	1	850,000	0.00%
FOWLER REDEVELOPMENT AGENCY	1	794,000	0.00%
FRESNO	3	23,211,000	0.10%
FRESNO COUNTY	1	50,000,000	0.22%
FRESHO JOINT POWERS FINANCING AUTHORITY	1	3,615,000	0.02%

CALIFORNIA DEBT COMMISSION

LSSUER	# OF	AMOUNT ISSUED(\$)	PERCENT OF TOTAL
1330EK	133023	1000000	<u> </u>
FRESNO UNIFIED SCHOOL DISTRICT	2	20,245,000 .	0.09%
KINGSBURG REDEVELOPMENT AGENCY	1	470,000	0.00%
ORANGE COVE REDEVELOPMENT AGENCY	1	1,230,000	0.01%
PARLIER	1	1,140,400	0.01%
TOTAL, FRESNO COUNTY	18	146,352,339	0.65%
GLENN COUNTY	_		
GLENN COUNTY (COUNTY SUPERVISORS ASSOCIATION OF CALIFORNIA)	2 1	1,750,000	0.01%
TOTAL, GLENN COUNTY	1	1,750,000	0.01%
HUMBOLDT COUNTY			
ARCATA COMMUNITY DEVELOPMENT AGENCY	1	3,820,000	0.02%
EUREKA	1	5,225,000	0.02%
EUREKA PUBLIC FINANCING AUTHORITY	1	14,185,000	0.06%
EUREKA SCHOOL DISTRICT	1	4,525,000	0.02%
HUMBOLDT COUNTY	1	4,100,000	0.02%
TOTAL, HUMBOLDT COUNTY	5	31,855,000	0.14%
IMPERIAL COUNTY			
CALEXICO	1	8,160,000	0.04%
CALEXICO REDEVELOPMENT AGENCY	1	1,500,000	0.01%
EL CENTRO (SAN DIEGO AREA LOCAL GOVERNMENTS) ¹²	1	1,450,000	0.01%
IMPERIAL COMMUNITY COLLEGE DISTRICT	1	2,500,000	0.01%
IMPERIAL COUNTY	1	5,500,000	0.02%
PALO VERDE COUNTY WATER DISTRICT	1	105,100	0.00%
WESTMORLAND UNION ELEMENTARY SCHOOL DISTRICT	1	350,000	0.00%
TOTAL, IMPERIAL COUNTY	7	19,565,100	0.09%
KERN COUNTY			
ARVIN	1	7,890,000	0.04%
BAKERSFIELD	6	52,989,537	0.24%
BAKERSFIELD CITY SCHOOL DISTRICT	1	5,000,000	0.02%

CALIFORNIA DEBT COMMISSION

	# OF	AMOUNT	PERCENT
ISSUER	1SSUES .	ISSUED(\$)	OF TOTAL
KERN COUNTY	1	351,000	0.00%
KERN COUNTY BOARD OF EDUCATION	1	3,800,000	0.02%
KERN UNION HIGH SCHOOL DISTRICT	1	5,000,000	0.02%
NORRIS SCHOOL DISTRICT	1	2,000,000	0.01%
OLCESE WATER DISTRICT	1	1,200,000	0.01%
PANAMA UNION SCHOOL DISTRICT	1	9,500,000	0.04%
RIDGECREST	4	16,428,449	0.07%
RIDGECREST REDEVELOPMENT AGENCY	1	3,000,000	0.01%
ROSEDALE UNION SCHOOL DISTRICT	1	3,175,000	0.01%
TEHACHAPI-CUMMINGS COUNTY WATER DISTRICT	1	2,172,769	0.01%
TEHACHAP I	2	4,100,000	0.02%
TEHACHAPI UNIFIED SCHOOL DISTRICT (CALIFORNIA SCHOOL			
BOARDS ASSOC FINANCE CORP) 12	1	1,395,000	0.01%
WASCO PUBLIC UTILITY DISTRICT	1	3,430,000	0.02%
WEST KERN COMMUNITY COLLEGE DISTRICT	1	1,000,000	0.00%
TOTAL, KERN COUNTY	26	122,431,755	0.54%
KINGS COUNTY			
CORCORAN JOINT POWERS FINANCE AUTHORITY	1	3,285,000	0.01%
HANFORD	1	1,760,000	0.01%
KINGS COUNTY	1	9,545,000	0.04%
REEF-SUNSET UNIFIED SCHOOL DISTRICT	1	4,680,000	0.02%
STRATFORD PUBLIC UTILITY DISTRICT	1	50,000	0.00%
TOTAL, KINGS COUNTY	5	19,320,000	0.09%
LAKE COUNTY			
CLEARLAKE	1	800,000	0.00%
SPRING VALLEY LAKES COUNTY SERVICE AREA NO 2	1	200,000	0.00%
TOTAL, LAKE COUNTY	2	1,600,600	0.00%

	# OF	AMOUNT	PERCENT
<u>ISSUER</u>	ISSUES	ISSUED(\$)	OF TOTAL
LASSEN COUNTY			
LASSEN COUNTY	1	2,100,000	0.01%
LASSEN MUNICIPAL UTILITY DISTRICT	2	23,665,000	0.11%
SUSANVILLE	2	9,990,000	0.04%
TOTAL, LASSEN COUNTY	5	35,755,000	0.16%
LOS ANGELES COUNTY			
ALHAMBRA	1	3,000,000	0.01%
ANTELOPE VALLEY UNION HIGH SCHOOL DISTRICT (LOS ANGELES			
COUNTY SCHOOL AND COMMUNITY COLLEGE DISTRICTS) 12	1	2,000,000	0.01%
ANTELOPE VALLEY UNION HIGH SCHOOL DISTRICT (LOS ANGELES			
COUNTY SCHOOL AND COMMUNITY COLLEGE DISTRICTS) 12	1	3,000,000	0.01%
AZUSA UNIFIED SCHOOL DISTRICT	2	6,000,000	0.03%
BALDWIN PARK REDEVELOPMENT AGENCY	1	5,000,000	0.02%
BASSETT UNIFIED SCHOOL DISTRICT (LOS ANGELES COUNTY SCHOOL			
AND COMMUNITY COLLEGE DISTRICTS) 12	1	2,000,000	0.01%
BASSETT UNIFIED SCHOOL DISTRICT (LOS ANGELES COUNTY SCHOOL			
AND COMMUNITY COLLEGE DISTRICTS) 12	1	2,000,000	0.01%
BELL GARDENS REDEVELOPMENT AGENCY	1	2,740,000	0.01%
BEVERLY HILLS	1	53,845,000	0.24%
BURBANK UNIFIED SCHOOL DISTRICT (LOS ANGELES COUNTY SCHOOL			
AND COMMUNITY COLLEGE DISTRICTS) 12	1	5,000,000	0.02%
CHARTER OAK UNIFIED SCHOOL DISTRICT (LOS_ANGELES COUNTY			
SCHOOL AND COMMUNITY COLLEGE DISTRICTS) 12	1	2,000,000	0.01%
CHARTER OAK UNIFIED SCHOOL DISTRICT (LOS ANGELES COUNTY			
SCHOOL AND COMMUNITY COLLEGE DISTRICTS) 12	1	2,100,000	0.01%
CITRUS COMMUNITY COLLEGE DISTRICT (LOS ANGELES COUNTY			
SCHOOL AND COMMUNITY COLLEGE DISTRICTS) 12	1	2,000,000	0.01%
COMMERCE REDEVELOPMENT AGENCY	1	44,640,000	0.20%
COVINA-VALLEY UNIFIED SCHOOL DISTRICT (LOS ANGELES COUNTY			
SCHOOL AND COMMUNITY COLLEGE DISTRICTS) 12	1	5,000,000	0.02%

	# OF	AMOUNT	PERCENT
<u>ISSUER</u>	ISSUES	ISSUED(\$)	OF TOTAL 6
CULVER CITY UNIFIED SCHOOL DISTRICT (LOS ANGELES COUNTY	ā	3 000 000	0.018
SCHOOL AND COMMUNITY COLLEGE DISTRICTS) 12	1	2,000,000	0.01%
CULVER CITY UNIFIED SCHOOL DISTRICT (LOS ANGELES COUNTY			
SCHOOL AND COMMUNITY COLLEGE DISTRICTS)	1	2,000,000	0.01%
DUARTE REDEVELOPMENT AGENCY	4	12,925,000	0.06%
EL SEGUNDO	2	4,740,000	0.02%
GARDENA	2	15,140,000	0.07%
GLENDALE .	1	12,255,000	0.05%
GLENDALE COMMUNITY COLLEGE DISTRICT (LOS ANGELES COUNTY			
SCHOOL AND COMMUNITY COLLEGE DISTRICTS) 12	1	2,500,000	0.01%
GLENDALE COMMUNITY COLLEGE DISTRICT (LOS ANGELES COUNTY			
SCHOOL AND COMMUNITY COLLEGE DISTRICTS) 12	1	2,400,000	0.01%
HAWAIIAN GARDENS PUBLIC FINANCING AUTHORITY	1	11,035,000	0.05%
HAWAIIAN GARDENS REDEVELOPMENT AGENCY	1	15,890,000	0.07%
HAWTHORNE ELEMENTARY SCHOOL DISTRICT (LOS ANGELES COUNTY			
SCHOOL AND COMMUNITY COLLEGE DISTRICTS) 12	1	2,000,000	0.01%
HUNTINGTON PARK	1	1,600,000	0.01%
INDUSTRY	1	40,000,000	0.18%
INGLEWOOD UNIFIED SCHOOL DISTRICT	1	2,000,000	0.01%
LA VERNE	1	5,000,000	0.02%
LANCASTER REDEVELOPMENT AGENCY	10	68,255,000	0.30%
LANCASTER SCHOOL DISTRICT (LOS ANGELES COUNTY SCHOOL		, ,	
AND COMMUNITY COLLEGE DISTRICTS) 12	1	3,300,000	0.01%
LANCASTER SCHOOL DISTRICT (LOS ANGELES COUNTY SCHOOL	•	_,,	
AND COMMUNITY COLLEGE DISTRICTS) 12	1	1,700,000	0.01%
LONG BEACH	2	27,705,000	0.12%
LONG BEACH REDEVELOPMENT AGENCY	2	63,632,733	0.28%
	5	228,680,000	1.02%
LOS ANGELES	,	228,880,000	1.02%
LOS ANGELES CO SCHOOLS REGIONALIZED BUS SERVICES CORP	•	3 /35 000	0.01%
(CERRITOS COMMUNITY COLLEGE DISTRICT) 12	1	2,425,000	0.01%
LOS ANGELES CO SCHOOLS REGIONALIZED BUS SERVICES CORP	_	4 300 000	0.01#
(COMPTON COMMUNITY COLLEGE DISTRICT) 12	1	1,200,000	0.01%

	# OF	THUOMA	PERCENT
ISSUER	1SSUES	ISSUED(\$)	OF TOTAL
<u></u>			
LOS ANGELES CO SCHOOLS REGIONALIZED BUS SERVICES CORP			
(GLENDALE UNIFIED SCHOOL DISTRICT) 12	1	5,000,000	0.02%
LOS ANGELES CO SCHOOLS REGIONALIZED BUS SERVICES CORP			
(LONG BEACH UNIFIED SCHOOL DISTRICT) 12	1	5,000,000	0.02%
LOS ANGELES COUNTY	6	2,036,118,888	9.05%
LOS ANGELES COUNTY CAPITAL ASSET LEASING CORP	1	16,970,000	0.08%
LOS ANGELES COUNTY CFD NO 1	1	8,155,000	0.04%
LOS ANGELES COUNTY CFD NO 2	1	14,235,000	0.06%
LOS ANGELES COUNTY HEALTH FACILITIES AUTHORITY	1	116,315,000	0.52%
LOS ANGELES COUNTY HOUSING AUTHORITY	3	95,100,000	0.42%
LOS ANGELES COUNTY INDUSTRIAL DEVELOPMENT AUTHORITY	1	6,200,000	0.03%
LOS ANGELES COUNTY TRANSPORTATION COMMISSION	1	112,274,129	0.50%
LOS ANGELES DEPARTMENT OF WATER AND POWER	2	150,000,000	0.67%
LOS ANGELES HARBOR DEPARTMENT	1	138,830,000	0.62%
LOS ANGELES INDUSTRIAL DEVELOPMENT AUTHORITY	1	3,500,000	0.02%
LOS ANGELES UNIFIED SCHOOL DISTRICT	1	43,830,000	0.19%
MANHATTAN BEACH CITY SCHOOL DISTRICT (LOS ANGELES COUNTY			
SCHOOL AND COMMUNITY COLLEGE DISTRICTS) 12	1	1,500,000	0.01%
MAYMOOD	1	250,000	0.00%
MONTEBELLO	1	4,200,000	0.02%
PALMDALE	1	25,554,900	0.11%
PALMDALE SCHOOL DISTRICT	1	1,925,000	0.01%
PALOS VERDES PENINSULA UNIFIED SCHOOL DISTRICT	. 1	4,800,000	0.02%
PARAMOUNT HOUSING AUTHORITY	1	28,500,000	0.13%
PASADENA	3	31,960,000	0.14%
POMONA	2	35,100,000	0.16%
PONONA PUBLIC FINANCE AUTHORITY	1	71,585,000	0.32%
QUARTZ HILL WATER DISTRICT CFD NO 1	1	3,500,000	0.02%
REDONDO BEACH CITY SCHOOL DISTRICT (LOS ANGELES COUNTY			
SCHOOL AND COMMUNITY COLLEGE DISTRICTS)	1	2,000,000	0.01%
REGIONAL AIRPORTS IMPROVEMENT CORPORATION	1.	36,500,000	0.16%
The second secon			

	# OF	AMOUNT	PERCENT
ISSUER	ISSUES	1SSUED(\$)	OF TOTAL
ROWLAND UNIFIED SCHOOL DISTRICT (LOS ANGELES COUNTY			
SCHOOL AND COMMUNITY COLLEGE DISTRICTS) 12	1	5,000,000	0.02%
SAN DIMAS	1	5,670,000	0.03%
SAN DIMAS REDEVELOPMENT AGENCY	1	6,175,000	0.03%
SAN FERNANDO	1	2,506,957	0.01%
SANTA MONICA COMMUNITY COLLEGE DISTRICT	1	12,815,000	0.06%
SANTA MONICA REDEVELOPMENT AGENCY	2	8,775,000	0.04%
SANTA MONICA-MALIBU UNIFIED SCHOOL DISTRICT (LOS ANGELES			
COUNTY SCHOOL AND COMMUNITY COLLEGE DISTRICTS) 12	1	4,000,000	0.02%
SIERRA MADRE FINANCING AUTHORITY	1	8,410,000	0.04%
SOUTH BAY UNION HIGH SCHOOL DISTRICT (LOS ANGELES COUNTY			
SCHOOL AND COMMUNITY COLLEGE DISTRICTS) 12	1	3,000,000	0.01%
SOUTH BAY UNION HIGH SCHOOL DISTRICT (LOS ANGELES COUNTY			
SCHOOL AND COMMUNITY COLLEGE DISTRICTS) 12	1	2,000,000	0.01%
SOUTH PASADENA UNIFIED SCHOOL DISTRICT (LOS ANGELES COUNTY			
SCHOOL AND COMMUNITY COLLEGE DISTRICTS) 12	1	1,400,000	0.01%
SOUTH PASADENA UNIFIED SCHOOL DISTRICT (LOS ANGELES COUNTY			
SCHOOL AND COMMUNITY COLLEGE DISTRICTS) 12	1	1,400,000	0.01%
SOUTHERN CALIFORNIA RAPID TRANSIT DISTRICT	1	58,000,000	0.26%
WALNUT IMPROVEMENT AGENCY	1	25,500,000	0.11%
WALNUT IMPROVEMENT AGENCY INDUSTRIAL DEVELOPMENT AUTHORITY	1	1,200,000	0.01%
WALNUT VALLEY WATER DISTRICT	1	4,450,000	0.02%
WEST COVINA REDEVELOPMENT AGENCY	1	7,750,000	0.03%
WEST COVINA UNIFIED SCHOOL DISTRICT	1	3,500,000	0.02%
WESTLAKE VILLAGE	1	1,117,989	0.00%
WHITTIER UNION HIGH SCHOOL DISTRICT (LOS ANGELES COUNTY			
SCHOOL AND COMMUNITY COLLEGE DISTRICTS) 12	1	5,000,000	0.02%
WILLIAM S HART UNION HIGH SCHOOL DISTRICT CFD NO 87-1	1	4,450,000	0.02%
TOTAL, LOS ANGELES COUNTY	119	3,839,730,596	17.08%
TOTAL, LOS ARGELES COURT	* **	- • • • •	

			
	# OF	AMOUNT	PERCENT
ISSUER	<u>I SSUES</u>	ISSUED(\$)	<u>of total⁶</u>
			
MADERA COUNTY			
CHOWCHILLA UNION HIGH SCHOOL DISTRICT	1	1,300,000	0.01%
COARSEGOLD UNION SCHOOL DISTRICT	1	1,000,000	0.00%
MADERA COUNTY	2	207,600	0.00%
MADERA COUNTY BOARD OF EDUCATION	2	5,000,000	0.02%
TOTAL, MADERA COUNTY	6	7,507,600	0.03%
MARIN COUNTY			
NOVATO	1	1,440,000	0.01%
TOTAL, MARIN COUNTY	1	1,440,000	0.01%
MENDOCINO COUNTY			
MENDOCINO COUNTY	2	10,000,000	0.04%
UKIAH UNIFIED SCHOOL DISTRICT	1	4,920,000	0.02%
WILLITS INDUSTRIAL DEVELOPMENT AUTHORITY	1	8,300,000	0.04%
TOTAL, MENDOCINO COUNTY	4	23,220,000	0.10%
MERCED COUNTY			
MERCED COUNTY (COUNTY SUPERVISORS ASSOCIATION OF CALIFORNIA)	¹² 1	1,500,000	0.01%
MERCED	1	1,900,600	0.01%
TOTAL, MERCED COUNTY	2	3,400,000	0.02%
MONO COUNTY			
MAMMOTH COUNTY WATER DISTRICT	1	3,396,944	0.02%
MAMMOTH LAKES	1	468,000	0.00%
MAMMOTH UNIFIED SCHOOL DISTRICT	1	3,000,000	0.01%
YOTAL, MONO COUNTY	3	6,864,944	0.03%
MONTEREY COUNTY			
CARMEL UNIFIED SCHOOL DISTRICT	1	1,600,000	8.01%
CARMEL-BY-THE-SEA	2	2,992,000	0.01%
MARINA REDEVELOPMENT AGENCY	5	5,000,000	0.02%

TABLE A-11 OVERVIEW OF 1988 DEBT FINANCINGS BY LOCAL ISSUERS

3

	# OF	AMOUNT	PERCENT
<u>ISSUER</u>	<u>ISSUES</u>	ISSUED(\$)	OF TOTAL
MID CARMEL VALLEY FIRE PROTECTION DISTRICT	1	600,000	0.00%
MONTEREY COUNTY	1	2,505,065	0.01%
MONTEREY PENINSULA UNIFIED SCHOOL DISTRICT	1	5,000,000	0.02%
SALINAS	3	16,479,747	0.07%
SALINAS UNION HIGH SCHOOL DISTRICT	1	2,350,000	0.01%
SEASIDE REDEVELOPMENT AGENCY	1	3,300,000	0.01%
TOTAL, MONTEREY COUNTY	13	39,826,812	0.18%
NAPA COUNTY			
NAPA COUNTY	1	2,605,714	0.01%
TOTAL, NAPA COUNTY	1	2,605,714	0.01%
NEVADA COUNTY		•	
GRASS VALLEY	2	3,040,000	0.01%
NEVADA COUNTY	1	76,130	0.00%
TOTAL, NEVADA COUNTY	3	3,116,130	0.01%
ORANGE_COUNTY			
ANAHEIM	6	126,200,000	0.56%
ANAHEIM HOUSING AUTHORITY	1	26,000,000	0.12%
BREA CFD NO 1988-1	1	3,000,000	0.01%
BREA PUBLIC FINANCING AUTHORITY	1	14,500,000	0.06%
BREA-OLINDA UNIFIED SCHOOL DISTRICT	1	2,100,000	0.01%
BUENA PARK COMMUNITY REDEVELOPMENT AGENCY	2	7,305,000	0.03%
COAST COMMUNITY COLLEGE DISTRICT	- 1	7,000,000	0.03%
COMMUNITY CENTER AUTHORITY	1	64,635,000	0.29%
COSTA MESA CITY HALL AND PUBLIC SAFETY FACILITIES INC	1	17,000,000	0.08%
FULLERYON SCHOOL DISTRICT	1	3,000,000	0.01%
HUNTINGTON BEACH	1	5,000,000	0.02%
HUNTINGTON BEACH CITY SCHOOL DISTRICT			
(ORANGE CO SCHOOL DISTRICTS)	1	2,000,000	0.01%
HUNTINGTON BEACH PUBLIC FINANCING AUTHORITY	1	26,775,000	0.12%

	# OF	AMOUNT	PERCENT
ISSUER .	ISSUES	ISSUED(\$)	OF TOTAL
HUNTINGTON BEACH UNION HIGH SCHOOL DISTRICT	1	5,600,000	0.02%
IRVINE	1	1,790,000	0.01%
IRVINE RANCH WATER DISTRICT	4	26,000,000	0.12%
IRVINE RANCH WATER DISTRICT JOINT POWERS AGENCY 12	2	900,000,000	4.00%
IRVINE UNIFIED SCHOOL DISTRICT	1	6,500,600	0.03%
IRVINE UNIFIED SCHOOL DISTRICT CFD NO 85-1	1	3,135,000	0.01%
IRVINE UNIFIED SCHOOL DISTRICT CFD NO 86-1	1	26,850,000	0.12%
LA HABRA	1	3,400,000	0.02%
LA HABRA CITY SCHOOL DISTRICT	1	1,200,000	0.01%
LA PALMA COMMUNITY DEVELOPMENT COMMISSION	1	4,950,000	0.02%
LAGUNA BEACH UNIFIED SCHOOL DISTRICT	1	1,100,000	0.00%
LOCAL GOVERNMENT FINANCE AUTHORITY (FULLERTON) 12	1	11,000,000	0.05%
MESA CONSOLIDATED WATER DISTRICT	1	16,855,000	0.07%
MOULTON NIGUEL WATER DISTRICT	3	30,350,000	0.13%
NEWPORT BEACH	1	700,000	0.00%
NEWPORY-MESA UNIFIED SCHOOL DISTRICT	1	10,000,000	0.04%
OCEAN VIEW SCHOOL DISTRICT (ORANGE CO SCHOOL DISTRICTS)	1	2,000,000	0.01%
ORANGE COUNTY	5	324,977,745	1.45%
ORANGE COUNTY BOARD OF EDUCATION	1	5,000,009	0.02%
ORANGE COUNTY CFD NO 86-1	1	17,255,000	0.08%
ORANGE COUNTY CFD NO 87-1	1	7,085,000	0.03%
ORANGE COUNTY CFD NO 87-2	1	15,585,000	0.07%
ORANGE COUNTY CFD NO 87-3	1	15,840,600	0.07%
ORANGE COUNTY CFD NO 87-4	1	8,785,000	0.04%
ORANGE COUNTY CFD NO 87-5A	1	8,250,000	0.04%
ORANGE COUNTY CFD NO 88-1	1	93,685,000	0.42%
ORANGE REDEVELOPMENT AGENCY	4	33,000,000	0.15%
ORANGE UNIFIED SCHOOL DISTRICT	1	4,300,000	0.02%
RANCHO SANTIAGO COMMUNITY COLLEGE DISTRICT	1	3,600,000	0.02%
SADDLEBACK COMMUNITY COLLEGE DISTRICT	1	4,600,000	0.02%
SADDLEBACK VALLEY UNIFIED SCHOOL DISTRICT	1	5,000,000	0.02%
SAN CLEMENTE	1	32,411,317	0.14%
orm operation		, ,	

	# OF	AMOUNT	PERCENT
ISSUER	ISSUES	ISSUED(\$)	OF TOTAL
		4 500 000	0.07#
SANTA ANA INDUSTRIAL DEVELOPMENT AUTHORITY	1	6,500,000	0.03%
SANTA ANA MOUNTAINS COUNTY WATER DISTRICT	2	11,030,000	0.05%
SANTA ANA MOUNTAINS COUNTY WATER DISTRICT CFD NO 8	1	4,370,000	0.02%
SANTA ANA MOUNTAINS COUNTY WATER DISTRICT CFD NO 7	1	17,300,000	0.08%
SANTA MARGARITA WATER DISTRICT	6	75,350,000	0.34%
SEAL BEACH	1	2,200,000	0.01%
TUSTIN	1	81,400,000	0.36%
TUSTIN UNIFIED SCHOOL DISTRICT	1	4,500,000	0.02%
WESTMINSTER REDEVELOPMENT AGENCY	1	4,250,000	0.02%
WESTMINSTER SCHOOL DISTRICT	1	3,200,000	0.01%
TOTAL, ORANGE COUNTY	80	2,144,819,062	9.54%
PLACER COUNTY			
AUBURN INDUSTRIAL DEVELOPMENT AUTHORITY	1	3,500,000	0.02%
NEWCASTLE SCHOOL DISTRICT	1	700,000	0.00%
NORTH TAHOE PUBLIC UTILITY DISTRICT	1	4,140,000	0.02%
PLACER COUNTY	3	2,921,446	0.01%
PLACER COUNTY WATER AGENCY	1	14,385,000	0.06%
PLACER UNION HIGH SCHOOL DISTRICT	1	2,000,000	0.01%
ROCKLIN	1	7,125,206	0.03%
ROSEVILLE	4	7,710,581	0.03%
ROSEVILLE NORTHEAST CFD NO 1	1'	27,3 <i>7</i> 5,000	0.12%
TOTAL, PLACER COUNTY	14	69,857,233	0.31%
PLUMAS COUNTY			
PLUMAS UNIFIED SCHOOL DISTRICT	1	1,350,000	0.01%
TOTAL, PLUMAS COUNTY	1	1,350,000	0.01%
1		• •	
RIVERSIDE COUNTY			
BLYTHE	1	215,135	0.00%
CATHEDRAL CITY	2	14,494,260	0.06%
COACHELLA REDEVELOPMENT AGENCY	4	4,915,000	0.02%

	# OF	AMOUNT	PERCENT
1SSUER	1SSUES	ISSUED(\$)	OF TOTAL
COACHELLA VALLEY UNIFIED SCHOOL DISTRICT	1	2,000,000	0.01%
CORONA	5	93,897,630	0.42%
DESERT SANDS UNIFIED SCHOOL DISTRICT	2	8,620,000	0.04%
EASTERN MUNICIPAL WATER DISTRICT	2	45,718,799	0.20%
HEMET HOUSING AUTHORITY	1	8,500,000	0.04%
HEMET UNIFIED SCHOOL DISTRICT	1	4,400,000	0.02%
HEMET VALLEY HOSPITAL DISTRICT	1	37,695,000	0.17%
INDIO	1	8,500,000	0.04%
JURUPA COMMUNITY SERVICES DISTRICT	1	500,000	0.00%
LAKE ELSINORE	1	1,543,149	0.01%
LAKE ELSINORE SCHOOL DISTRICT	1	2,400,000	0.01%
MENIFEE UNION SCHOOL DISTRICT	1	2,575,000	0.01%
MORENO VALLEY	1	6,858,539	0.03%
MORENO VALLEY CFD NO 87-1	1	9,000,000	0.04%
MORENO VALLEY UNIFIED SCHOOL DISTRICT	1	3,105,000	0.01%
MURRIETA COUNTY WATER DISTRICT CFD NO 88-1	1	1,975,000	0.01%
MURRIETA FIRE PROTECTION DISTRICT	1	3,730,000	0.02%
PALM DESERT	2	12,410,123	0.06%
PALM DESERT REDEVELOPMENT AGENCY	1	7,800,000	0.03%
PALM SPRINGS	1	37,995,000	0.17%
PALM SPRINGS UNIFIED SCHOOL DISTRICT	1	4,400,000	0.02%
PALO VERDE UNIFIED SCHOOL DISTRICT	1	2,000,000	0.01%
PERRIS	2	34,999,893	0.16%
PERRIS CFD NO 88-1	1	6,420,000	0.03%
PERRIS CFD NO 88-2	1	11,150,000	0.05%
PERRIS REDEVELOPMENT AGENCY	1	11,385,000	0.05%
PERRIS UNION HIGH SCHOOL DISTRICT CFD NO 87-1	1	17,000,000	0.08%
PINE COVE COUNTY WATER DISTRICT	1	4,950,000	0.02%
PINYON PINES COUNTY WATER DISTRICT	1	25,775	0.00%
RANCHO CALIFORNIA WATER DISTRICT	3	9,359,472	0.04%
RANCHO MIRAGE	- 1	613,704	0.00%
RANCHO MIRAGE REDEVELOPMENT AGENCY	2	12,940,000	0.06%
		• •	

	# OF	AMOUNT	PERCENT
ISSUER	ISSUES	ISSUED(\$)	<u>of total</u> 6
RIVERSIDE	1	7,275,000	0.03%
RIVERSIDE COUNTY	7	253,085,696	1.13%
RIVERSIDE COUNTY CFD NO 84-2	1	8,000,000	0.04%
RIVERSIDE COUNTY CFD NO 85-1	2	6,080,000	0.03%
RIVERSIDE COUNTY CFD NO 85-2	1	20,000,000	0.09%
RIVERSIDE COUNTY FLOOD CONTROL AND WATER CONSERVATION DISTRICT	2	4,565,326	0.02%
RIVERSIDE COUNTY HOUSING AUTHORITY	2	103,350,000	0.46%
RIVERSIDE COUNTY INDUSTRIAL DEVELOPMENT AUTHORITY	4	7,730,000	0.03%
RIVERSIDE PUBLIC FINANCING AUTHORITY	1	15,640,000	0.07%
RIVERSIDE REDEVELOPMENT AGENCY	2	15,175,000	0.07%
RIVERSIDE UNIFIED SCHOOL DISTRICT	1	600,000	0.00%
RIVERSIDE UNIFIED SCHOOL DISTRICT CFD NO 1	1	4,000,000	0.02%
SAN JACINTO	1	5,000,000	0.02%
VAL VERDE SCHOOL DISTRICT CFD NO 87-1	1	19,000,000	0.08%
TOTAL, RIVERSIDE COUNTY	77	903,592,501	4.02%
•			
SACRAMENTO COUNTY			
FOLSON	1	17,079,876	0.08%
FOLSOM PUBLIC FINANCING AUTHORITY	1	40,000,000	0.18%
GALT	1	1,385,000	0.01%
SACRAMENTO	3	12,476,484	0.06%
SACRAMENTO CITY UNIFIED SCHOOL DISTRICT CFD NO 1	1	4,890,000	0.02%
SACRAMENTO COUNTY	7	188,093,248	0.84%
SACRAMENTO COUNTY HOUSING AUTHORITY	1	8,500,000	0.04%
SAN JUAN UNIFIED SCHOOL DISTRICT	1	5,000,000	0.02%
SOUTHGATE RECREATION AND PARK DISTRICT	1	1,486,500	0.01%
TOTAL, SACRAMENTO COUNTY	17	278,911,108	1.24%

	# OF	AMOUNT	PERCENT OF TOTAL 6
<u>1SSUER</u>	23USS	1220En(*)	OF TOTAL
CAN SCHITC COUNTY			
SAN BENITO COUNTY HOLLISTER REDEVELOPMENT AGENCY	1	5,000,000	0.02%
SAN BENITO COUNTY WATER CONSERVATION AND FLOOD CONTROL DISTRICT		5,900,000	0.03%
SAN BENITO COUNTY WATER CONSERVATION AND TEXAS CONTROL DISTRICT	1	4,000,000	0.02%
	3	14,900,000	0.07%
TOTAL, SAN BENITO COUNTY	•	11,700,000	•••
SAN BERNARDINO COUNTY			
APPLE VALLEY WATER DISTRICT	1	2,828,000	0.01%
BAKER VALLEY UNIFIED SCHOOL DISTRICT	1	845,000	0.00%
BARSTOW	1	5,100,000	0.02%
BARSTOW HEIGHTS COMMUNITY SERVICES DISTRICT	1	2,587,001	0.01%
BIG BEAR LAKE	2	3,858,256	0.02%
BIG BEAR MUNICIPAL WATER DISTRICT	1	4,112,788	0.02%
CALIFORNIA CITIES FINANCING CORPORATION (RANCHO CUCAMONGA)	1	6,390,000	0.03%
CHINO	1	6,335,000	0.03%
CHINO REDEVELOPMENT AGENCY	1	5,620,000	0.02%
CHINO UNIFIED SCHOOL DISTRICT	2	43,855,000	0.20%
CHINO UNIFIED SCHOOL DISTRICT CFD NO 2	1	1,025,000	0.00%
COLTON	1	2,445,000	0.01%
COLTON CFD NO 87-1	1	1,500,000	0.01%
CUCAMONGA COUNTY WATER DISTRICT	1	19,680,000	0.09%
CUCAMONGA ELEMENTARY SCHOOL DISTRICT	1	6,265,000	0.03%
FONTANA CFD NO 2	1	65,000,000	0.29%
FONTANA REDEVELOPMENT AGENCY	. 3	79,000,000	0.35%
HESPERIA WATER DISTRICT	1	4,017,441	0.02%
HI-DESERT MEMORIAL HOSPITAL DISTRICT	1	5,000,000	0.02%
NEEDLES REDEVELOPMENT AGENCY	1	1,000,000	0.00%
ONTARIO	4	13,280,000	0.06%
ONTARIO INDUSTRIAL DEVELOPMENT AUTHORITY	2	7,200,000	0.03%
RANCHO CUCAMONGA	2	12,375,000	0.06%
REDLANDS	2	15,620,000	0.07%
KEVERRUS	_	• •	

	# OF	AMOUNT	PERCENT
	1SSUES	ISSUED(\$)	OF TOTAL
ISSUER	122052	133020(#)	OL TOTAL
RIALTO	2	16,283,265	0.07%
RIALTO CFD NO 87-1	1	8,750,000	0.04%
RIALTO REDEVELOPMENT AGENCY	1	7,000,000	0.03%
RIALTO UNIFIED SCHOOL DISTRICT	1	4,700,000	0.02%
SAN BERNARDINO COUNTY	8	358,749,854	1.60%
SAN BERNARDINO COUNTY CFD NO 1	1	4,990,000	0.02%
SAN BERNARDINO COUNTY CFD NO 4	1	2,795,000	0.01%
SAN BERNARDINO COUNTY CFD NO 5	1	2,030,000	0.01%
SAN BERNARDINO COUNTY CFD NO 8	1	2,880,000	0.01%
SAN BERNARDING COUNTY HOUSING AUTHORITY	1	3,500,000	0.02%
SAN BERNARDING COUNTY INDUSTRIAL DEVELOPMENT AUTHORITY	1	4,500,000	0.02%
SAN BERNARDING COUNTY WATERWORKS DISTRICT NO 8	1	20,120,000	0.09%
SAN BERNARDINO REDEVELOPMENT AGENCY	4	24,335,000	0.11%
SOUTH SAN BERNARDING WATER DISTRICT	1	150,000	0.00%
TWENTYNINE PALMS WATER DISTRICT	1	7,904,104	0.04%
UPLAND COMMUNITY-REDEVELOPMENT AGENCY	1	30,000,000	0,13%
UPLAND PUBLIC FINANCING AUTHORITY	1	18,265,000	0.08%
VICTORVILLE	2	20,550,000	0.09%
WEST SAN BERNARDING COUNTY WATER DISTRICT	1	1,525,000	0.01%
TOTAL SAN BERNARDING COUNTY	65	853,965,709	3.80%
TOTAL, SAN BENNANDING COOKIT		• •	
SAN DIEGO COUNTY			
CAJON VALLEY UNION SCHOOL DISTRICT	1	4,900,000	0.02%
CARLSBAD	3	14,005,796	0.06%
CARLSBAD REDEVELOPMENT AGENCY	1	12,000,000	0.05%
CHULA VISTA	1	58,867	0.00%
COSTA REAL MUNICIPAL WATER DISTRICT	1	14,370,000	0.06%
DE LUZ HEIGHTS MUNICIPAL WATER DISTRICT	1	2,292,161	0.01%
EL CAJON	5	943,905	0.00%
ENCINITAS FIRE PROTECTION DISTRICT (SAN DIEGO AREA			
LOCAL GOVERNMENTS) 12	1	1,500,000	0.01%
ESCONDIDO	1	5,116,126	0.02%

	# OF	AMOUNT	PERCENT
ISSUER	1SSUES	ISSUED(S)	OF TOTAL 6
ESCONDIDO UNION HIGH SCHOOL DISTRICT (SAN DIEGO AREA			
LOCAL GOVERNMENTS) 12	1	3,000,000	0.01%
FALLBROOK PUBLIC UTILITY DISTRICT	1	4,500,000	0.02%
FOOTHILL FIRE PROTECTION DISTRICT (SAN DIEGO AREA			
LOCAL GOVERNMENTS) 12	1	1,500,000	0.01%
GROSSMONT-CUYAMACA COMMUNITY COLLEGE DISTRICT	1 -	5,000,000	0.02%
IMPERIAL BEACH	3	3,827,436	0.02%
LA MESA	1	1,805,412	0.01%
LA MESA (SAN DIEGO AREA LOCAL GOVERNMENTS) 12	1	2,400,000	0.01%
MIRACOSTA COMMUNITY COLLEGE DISTRICT	2	5,000,000	0.02%
NORTH COUNTY FIRE PROTECTION DISTRICT (SAN DIEGO AREA			
LOCAL GOVERNMENTS) 12	1	1,600,000	0.01%
OCEANSIDE	1 i	3,020,000	0.01%
POWAY	1	10,650,000	0.05%
RAINBOW MUNICIPAL WATER DISTRICT	1	5,900,000	0.03%
RAMONA MUNICIPAL WATER DISTRICT	1	13,280,000	0.06%
RINCON DEL DIABLO MUNICIPAL WATER DISTRICT	1	5,000,000	0.02%
SAN DIEGO	8	35,235,569	0.16%
SAN DIEGO COUNTY .	1	157,000,000	0.70%
SAN DIEGO COUNTY HOUSING AUTHORITY	1	2,260,000	0.01%
SAN DIEGO REDEVELOPMENT AGENCY	1	11,635,000	0.05%
SAN DIEGO REGIONAL TRANSPORTATION COMMISSION	2	24,220,000	0.11%
SAN DIEGO UNIFIED SCHOOL DISTRICT	1	7,800,000	0.03%
SAN MARCOS	1	3,087,330	0.01%
SAN MARCOS CFD NO 88-1	1	13,300,000	0.06%
SAN MARCOS UNIFIED SCHOOL DISTRICT	1	6,400,000	0.03%
SAN MARCOS (SAN DIEGO AREA LOCAL GOVERNMENTS) 12	1	2,000,000	0.01%
SAN MIGUEL CONSOLIDATED FIRE PROTECTION DISTRICT (SAN DIEGO			
AREA LOCAL GOVERNMENTS) 12	1	1,100,000	0.00%
SANTEE REDEVELOPMENT AGENCY	1	6,775,000	0.03%
TRI-CITY HOSPITAL DISTRICT	1	20,000,000	0.09%
THE WALL VIEW STITE PERSONS		•	

	# OF	AMOUNT	PERCENT
<u>I SSUER</u>	<u>I SSUES</u>	ISSUED(\$)	OF TOTAL
VALLEY CENTER MUNICIPAL WATER DISTRICT	1	2,058,041	0.01%
VISTA (SAN DIEGO AREA LOCAL GOVERNMENTS) 12	1	1,300,000	0.01%
TOTAL, SAN DIEGO COUNTY	55	415,840,643	1.85%
SAN FRANCISCO COUNTY			
SAN FRANCISCO CITY AND COUNTY	6	260,500,000	1.16%
SAN FRANCISCO CITY AND COUNTY PARKING AUTHORITY	1	10,065,000	0.04%
SAN FRANCISCO CITY AND COUNTY REDEVELOPMENT AGENCY	1	137,631,131	0.61%
SAN FRANCISCO CITY AND COUNTY REDEVELOPMENT AGENCY CFD NO 1	1	5,400,000	0.02%
SAN FRANCISCO UNIFIED SCHOOL DISTRICT	1	6,700,000	0.03%
TOTAL, SAN FRANCISCO COUNTY	10	420,296,131	1.87%
SAN JOAQUIN COUNTY			
F001	2	9,900,000	0.04%
MANTECA REDEVELOPMENT AGENCY	1	1,500,000	0.01%
SAN JOAQUIN COUNTY INDUSTRIAL DEVELOPMENT AUTHORITY	1	3,500,000	0.02%
STOCKTON	4	47,250,000	0.21%
STOCKTON PORT DISTRICT	1	400,000	0.00%
TRACY .	1	3,050,000	0.01%
TRACY AREA PUBLIC FACILITIES FINANCING AGENCY CFD NO 19	1	11,625,000	0.05%
TOTAL, SAN JOAQUIN COUNTY	11	77,225,000	0.34%
SAN LUIS OBISPO COUNTY			
ATASCADERO	1	166,515	0.00%
NIPOMO COMMUNITY SERVICES DISTRICT	1	1,298,143	0.01%
PISMO BEACH	1	1,877,365	0.01%
SAN LUIS COASTAL UNIFIED SCHOOL DISTRICT	1	3,900,000	0.02%
SAN LUIS OBISPO	1	5,000,000	0.02%
TEMPLETON COMMUNITY SERVICES DISTRICT	1	60,000	0.00%
TOTAL, SAN LUIS OBISPO COUNTY	6	12,302,023	0.05%

	# OF	AMOUNT	PERCENT
<u>ISSUER</u>	ISSUES	1SSUED(\$)	OF_TOTAL ⁶
SAN MATEO COUNTY			
BRISBANE	1	4,500,000	0.02%
BURLINGAME ELEMENTARY SCHOOL DISTRICT	1	1,200,000	0.01%
FOSTER CITY	1	9,395,000	0.04%
HIGHLANDS RECREATION DISTRICT CFD NO 88-1	1	500,000	0.00%
MENLO PARK COMMUNITY DEVELOPMENT AGENCY	1	4,720,000	0.02%
MILLBRAE ELEMENTARY SCHOOL DISTRICT	1	2,300,000	0.01%
REDWOOD CITY SCHOOL DISTRICT	1	3,650,000	0.02%
SAN MATEO CITY SCHOOL DISTRICT	1	5,000,000	0.02%
SAN MATEO COUNTY COMMUNITY COLLEGE DISTRICT	1	4,200,000	0.02%
SEQUOIA UNION HIGH SCHOOL DISTRICT	1	5,000,000	0.02%
SOUTH SAN FRANCISCO REDEVELOPMENT AGENCY	1	7,250,000	0.03%
TOTAL, SAN MATEO COUNTY	11	47,715,000	0.21%
SANTA BARBARA COUNT <u>Y</u>			
CARPINTERIA	1	2,010,000	0.01%
CARPINTERIA SANITARY DISTRICT	1 .	809,602	0.00%
GOLETA UNION SCHOOL DISTRICT	1 '	3,500,000	0.02%
ISLA VISTA RECREATION AND PARK DISTRICT	1 .	190,000	0.00%
LOMPOC UNIFIED SCHOOL DISTRICT	1	2,500,000	0.01%
SANTA BARBARA	1	19,030,000	0.08%
SANTA BARBARA COUNTY	2	27,570,000	0.12%
SANTA BARBARA HOUSING AUTHORITY	1	350,000	0.00%
SANTA BARBARA SCHOOL DISTRICT	1	3,000,000	0.01%
SANTA BARBARA SCHOOL HIGH SCHOOL DISTRICT	1	4,200,000	0.02%
SANTA MARIA-BONITA SCHOOL DISTRICT	1	3,000,000	0.01%
SANTA YNEZ RIVER WATER CONSERVATION DISTRICT ID NO 1	1	925,000	0.00%
VANDENBERG VILLAGE COMMUNITY SERVICES DISTRICT	2	5,400,000	0.02%
TOTAL, SANTA BARBARA COUNTY	15	72,484,602	0.32%

	# OF	AMOUNT	PERCENT
ISSUER	1SSUES	ISSUED(\$)	OF TOTAL
			
SANTA CLARA COUNTY			
CUPERTINO UNION SCHOOL DISTRICT	1	3,100,000	0.01%
FOOTHILL-DE ANZA COMMUNITY COLLEGE DISTRICT	2	20,000,000	0.09%
FREMONT UNION HIGH SCHOOL DISTRICT	1	4,500,000	0.02%
GILROY	1	4,603,292	0.02%
LOS ALTOS	1	171,764	0.00%
LOS ALTOS HILLS	1	448,438	0.00%
LOS ALTOS SCHOOL DISTRICT	1	1,250,000	0.01%
LOS GATOS	1	1,587,956	0.01%
MORGAN HILL	1	5,000,000	0.02%
MOUNTAIN VIEW	1	27,850,000	0.12%
MOUNTAIN VIEW-LOS ALTOS UNION HIGH SCHOOL DISTRICT	1	2,000,000	0.01%
OAK GROVE SCHOOL DISTRICT	1	5,000,000	0.02%
SAN JOSE	5	103,181,018	0.46%
SANTA CLARA COUNTY	4	111,030,000	0.49%
SANTA CLARA REDEVELOPMENT AGENCY	1	35,800,000	0.16%
SANTA CLARA VALLEY WATER DISTRICT	1	21,550,000	0.10%
SARATOGA	1	1,866,666	0.01%
WHISHAN SCHOOL DISTRICT	1	4,200,000	0.02%
TOTAL, SANTA CLARA COUNTY	26	353, 139, 134	1.57%
•			
SANTA CRUZ COUNTY			
CAPITOLA .	1	1,426,737	0.01%
SANTA CRUZ	1	1,316,123	0.01%
SANTA CRUZ COUNTY	3	32,306,910	0.14%
SANTA CRUZ COUNTY REDEVELOPMENT AGENCY	1	24,780,000	0.11%
SANTA CRUZ METROPOLITAN TRANSIT DISTRICT	1	2,575,000	0.01%
SCOTTS VALLEY	2	2,096,214	0.01%
WATSONVILLE	2	20,960,000	0.09%
ZAYANTE FIRE PROTECTION DISTRICT	1	495,000	0.00%
TOTAL, SANTA CRUZ COUNTY	12	85,955,984	0.38%
•		• •	

ISSUER	# OF ISSUES	AMOUNT ISSUED(\$) ¹	PERCENT OF TOTAL
1330LK	133013	133020(4)	OI TOTAL
SHASTA COUNTY			
ANDERSON UNION HIGH SCHOOL DISTRICT EDUCATIONAL			
FACILITIES CORPORATION	1	4,420,000	0.02%
BELLA VISTA WATER DISTRICT	2	808,531	0.00%
REDDING	4	3,458,589	0.02%
SHASTA COUNTY	2	8,905,922	0.04%
SHASTA COUNTY (COUNTY SUPERVISORS ASSOCIATION OF CALIFORNIA)		4,000,000	0.02%
TOTAL, SHASTA COUNTY	10	21,593,042	0.10%
SIERRA COUNTY			
SIERRA COUNTY (COUNTY SUPERVISORS ASSOCIATION OF CALIFORNIA)) ¹² 1	1,500,000	0.01%
TOTAL, SIERRA COUNTY	1	1,500,000	0.01%
		.,,	
SISKIYOU COUNTY			
SISKIYOU COUNTY (COUNTY SUPERVISORS ASSOCIATION OF CALIFORNI	(A) ¹² · 1	3,500,000	0.02%
TOTAL, SISKIYOU COUNTY	1	3,500,000	0.02%
rome, brakijos souri	·	2,350,000	******
SOLANO COUNTY		•	
BENICIA	3	2,583,968	0.01%
DIXON	1	9,634,664	0.04%
FAIRFIELD	1	6,773,000	0.03%
FAIRFIELD MUNICIPAL PARK IMPROVEMENT DISTRICT NO 1	1	7,320,000	0.03%
FAIRFIELD-SUISUN UNIFIED SCHOOL DISTRICT CFD NO 2	1	4,000,000	0.02%
SOLAND COUNTY	1	10,000,000	0.04%
SUISUN CITY HOUSING AUTHORITY	1	9,600,000	0.04%
	4	19,476,638	0.09%
VACAVILLE THOUGTOLAL DOVELORMENT AUTHORITY	1	1,600,000	0.01%
VACAVILLE INDUSTRIAL DEVELOPMENT AUTHORITY		· ·	0.39%
VACAVILLE PUBLIC FINANCING AUTHORITY	2	87,830,000	
VALLEJO	2	10,387,000	0.05%
VALLEJO CFD NO 1988-1	1	23,840,000	0.11%
VALLEJO SANITATION AND FLOOD CONTROL DISTRICT	1	14,600,000	0.06%
TOTAL, SOLANO COUNTY	20	207,045,270	0.92%

	# OF	TRUOMA	PERCENT
ISSUER	1 SSUES	ISSUED(\$)	OF TOTAL 6
SONOMA COUNTY		4 000 000	0.048
COTATI-ROHNERT PARK UNIFIED SCHOOL DISTRICT	1	1,950,000	0.01%
OCCIDENTAL COMMUNITY SERVICES DISTRICT	1	169,000	0.00%
PETALUMA COMMUNITY DEVELOPMENT AGENCY	1.	4,195,000	0.02%
ROHNERT PARK	1	3,585,814	0.02%
ROHNERT PARK COMMUNITY DEVELOPMENT AGENCY	1	12,000,000	0.05%
SANTA ROSA	4	49,835,000	0.22%
SANTA ROSA HIGH SCHOOL AND SANTA ROSA SCHOOL DISTRICTS	1	5,000,000	0.02%
SONOMA COUNTY	5	22,313,779	0.10%
SONOMA VALLEY UNIFIED SCHOOL DISTRICT	1	1,375,000	0.01%
TOTAL, SONOMA COUNTY	16	100,423,593	0.45%
STANISLAUS COUNTY			
CALIFORNIA CITIES FINANCING CORPORATION (NEWMAN) 12	1	450,000	0.00%
EMPIRE UNION SCHOOL DISTRICT CFD NO 1987-1	1	6,900,000	0.03%
HUGHSON UNION HIGH SCHOOL DISTRICT	1	2,000,000	0.01%
MODESTO	1	15,500,000	0.07%
MODESTO CITY SCHOOL DISTRICT	1	28,640,000	0.13%
MODESTO HIGH SCHOOL DISTRICT	1	43,155,000	0.19%
OAKDALE	1	1,140,170	0.01%
SALIDA UNION SCHOOL DISTRICT	1	1,500,000	0.01%
STANISLAUS COUNTY	1	710,000	0.00%
STANISLAUS UNION SCHOOL DISTRICT	1	1,500,000	0.01%
SYLVAN UNION SCHOOL DISTRICT	1	4,250,000	0.02%
TOTAL, STANISLAUS COUNTY	11	105,745,170	0.47%
TOTAL, STARTSLASS COSITI	• • • • • • • • • • • • • • • • • • • •	103,113,110	0.478
SUTTER COUNTY			
LIVE DAK	2	2,425,000	0.01%
YUBA CITY	1	1,658,090	0.01%
TOTAL, SUTTER COUNTY	3	4,083,090	0.02%

ISSUER	# OF ISSUES	AMOUNT Issued(\$)	PERCENT OF TOTAL
1330EK	153023	133020(#)	OF TOTAL
TEHAMA COUNTY	•		
CORNING	1	600,000	0.00%
TOTAL, TEHAMA COUNTY	1	600,000	0.00%
TRINITY COUNTY			
HAYFORK VALLEY PUBLIC UTILITY DISTRICT	1	1,140,000	0.01%
TOTAL, TRINITY COUNTY	1	1,140,000	0.01%
TULARE COUNTY			
EARLIMART YOUTH FOUNDATION INC	1	2,670,300	0.01%
LINDSAY UNIFIED SCHOOL DISTRICT (CALIFORNIA SCHOOL			
BOARDS ASSOC FINANCE CORP) 12	1	875,000	0.00%
PORTERVILLE	3	20,630,000	0.09%
TULARE	1	8,000,000	0.04%
TULARE COUNTY	1	6,200,000	0.03%
TOTAL, TULARE COUNTY	7	38,375,300	0.17%
TUOLUMNE COUNTY			
BIG OAK FLAT-GROVELAND UNION SCHOOL DISTRICT	1	495,000	0.00%
TUOLUMNE COUNTY (COUNTY SUPERVISORS ASSOCIATION OF CALIFORNIA) 12 1	3,000,000	0.01%
TOTAL, TUOLUMNE COUNTY	2	3,495,000	0.02%
VENTURA COUNTY			
CAMARILLO	2	12,830,000	0.06%
CAMROSA WATER DISTRICT	1	1,835,000	0.01%
CHANNEL ISLANDS BEACH COMMUNITY SERVICES DISTRICT	1	1,822,959	0.01%
CONEJO VALLEY UNIFIED SCHOOL DISTRICT	1	5,000,000	0.02%
FILLMORE UNIFIED SCHOOL DISTRICT	1	4,000,000	0.02%
MOORPARK UNIFIED SCHOOL DISTRICT	1	1,400,000	0.01%
OAK PARK UNIFIED SCHOOL DISTRICT	1	4,100,000	0.02%

	# OF	AMOUNT	PERCENT
<u>ISSUER</u>	<u>ISSUES</u>	ISSUED(\$)	OF TOTAL 6
		4 250 200	0.019
OJAI UNIFIED SCHOOL DISTRICT	1	1,250,000	0.01%
OXNARD	2	15,962,500	0.07%
OXNARD CFD NO 88-1	i	14,770,000	0.07%
OXNARD SCHOOL DISTRICT	1	14,500,000	0.06%
OXNARD UNION HIGH SCHOOL DISTRICT	1	4,300,000	0.02%
PLEASANT VALLEY COUNTY WATER DISTRICT	1	1,705, 000	0.01%
PLEASANT VALLEY SCHOOL DISTRICT	1	1,725,000	0.01%
PORT HUENEME	1 .	5,000,000	0.02%
SANTA PAULA SCHOOL DISTRICT	1 '	1,150,000	0.01%
SIMI VALLEY	1 .	13,071,508	0.06%
SINI VALLEY COMMUNITY DEVELOPMENT AGENCY	2	15,740,000	0.07%
SIMI VALLEY UNIFIED SCHOOL DISTRICT	1	5,000,000	0.02%
THOUSAND OAKS	1	15,955,000	0.07%
THOUSAND OAKS CFD NO 1988-1	1	14,645,000	0.07%
TRIUNFO COUNTY SANITATION DISTRICT	1	5,000,000	0.02%
VENTURA COUNTY	3	54,675,487	0.24%
VENTURA COUNTY AREA HOUSING AUTHORITY	1	9,900,000	0.04%
VENTURA COUNTY COMMUNITY COLLEGE DISTRICT	1	4,000,000	0.02%
VENTURA UNIFIED SCHOOL DISTRICT	1	5,850,000	0.03%
TOTAL, VENTURA COUNTY	31	235,187,454	1.05%
YOLO COUNTY		•	
DAVIS	2	4,618,132	0.02%
WEST SACRAMENTO	1	12,095,200	0.05%
WOODLAND	2	21,650,000	0.10%
YOLO COUNTY	1	5,000,000	0.02%
TOTAL, YOLO COUNTY	6	43,363,332	0.19%
TOTAL, TOLO COUNTT	<u> </u>	,,	

	# OF	AMOUNT	PERCENT
ISSUER	1SSUES	ISSUED(\$)	OF TOTAL 6
YUBA COUNTY			
BROWNS VALLEY IRRIGATION DISTRICT	1	1,050,000	0.00%
MARYSVILLE COMMUNITY DEVELOPMENT AGENCY	1	1,740,800	0.01%
YUBA COUNTY	1	4,300,000	0.02%
TOTAL, YUBA COUNTY	3	7,090,000	0.03%
MULTIPLE COUNTIES		•	
ABAG FINANCE CORPORATION (EL PASO DE ROBLES, NEWARK,			
AMERICAN CANYON CO WATER DISTRICT) 12	1	7,145,000	0.03%
ALAMEDA-CONTRA COSTA TRANSIT DISTRICT	1	18,570,000	0.08%
ALLAN HANCOCK JOINT COMMUNITY COLLEGE DISTRICT	2	4,900,000	0.02%
ASSOCIATION OF BAY AREA GOVERNMENTS 12	1	40,000,000	0.18%
ASSOCIATION OF BAY AREA GOVERNMENTS (AMERICAN CANYON CO			
WATER DISTRICT, SANTA CRUZ CO HOUSING AUTHORITY, SANTA			
CLARA CO CENTRAL FIRE PROTECTION DISTRICT) 12	1	2,660,000	0.01%
BIG INDEPENDENT CITIES EXCESS POOL JOINT POWERS AUTHORITY 12	1	15,055,000	0.07%
BUTTE COMMUNITY COLLEGE DISTRICT	1	3,000,000	0.01%
CALIFORNIA CITIES FINANCING CORPORATION (CLOVIS, OAKDALE) 12	1	830,000	0.00%
CALIFORNIA COUNTIES INDUSTRIAL DEVELOPMENT AUTHORITY	3	8,275,000	0.04%
CALIFORNIA LOAN PURCHASE FINANCING AUTHORITY	1	15,335,000	0.07%
CALIFORNIA PUBLIC CAPITAL IMPROVEMENTS FINANCING AUTHORITY 12	5	700,000,000	3.11%
CALIFORNIA SCHOOL BOARDS ASSOC FINANCE CORP (CUCAMONGA SD,			
GILROY USD, KINGSBURG JOINT UNION SD) 12	1	12,660,000	0.06%
CALIFORNIA SCHOOL BOARDS ASSOC FINANCE CORP (BELMONT ELEMENTAR	R Y		
SD, CURTIS CREEK SD, EASTERN SIERRA USD, ESCALON USD,			
NATIONAL SD, ROSEVILLE CITY SD, SILVER VALLEY USD, SUMMERVILLE	•		
UHSD, TWAIN HARTE-LONG BARN UNION SD, WASHINGTON COLONY SD,			
WILLITS USD) 12	1	7,435,000	0.03%

ISSUER	# OF ISSUES	AMOUNT 1SSUED(\$) ¹	PERCENT OF TOTAL ⁶
, , , , , , , , , , , , , , , , , , ,		10000	<u>=</u>
CALIFORNIA SCHOOL BOARDS ASSOC FINANCE CORP (DINUBA ELEMENTARY			
SD. DOS PALOS JOINT UHSD. DOS PALOS JOINT UNION SD, FRUITVALE SE	o		
HANFORD JOINT UHSD, KONOCTI USD, NAPA CO BOARD OF EDUCATION,			
RED BLUFF UHSD, SOULSBYVILLE SD, TAMALPAIS UHSD, WESTMORLAND			
UNION SD) 12	1	4,620,000	0.02%
CALIFORNIA SCHOOL BOARDS ASSOC FINANCE CORP (SALINAS UNION HSD)	1	1,065,0u0	0.00%
CALIFORNIA SPECIAL DISTRICTS ASSOC FINANCE CORP (AMADOR CO			
WATER AGENCY, ARROWBEAR PARK CO WATER DISTRICT, HAYWARD AREA			
RECREATION AND PARK DISTRICT, TRINITY CO PUBLIC UTILITIES		•	
DISTRICT, VALLEY-WIDE RECREATION AND PARK DISTRICT) 12	1	3,770,000	0.02%
CALIFORNIA SPECIAL DISTRICTS FINANCE AUTHORITY	1	125,000,000	0.56%
CCFC FINANCING AUTHORITY 12	1	200,000,000	0.89%
CENTRAL VALLEY SCHOOL DISTRICTS FINANCING CORP (CLOVIS USD,			
FRESNO USD) 12	1	16,220,000	0.07%
COACHELLA VALLEY COMMUNITY COLLEGE DISTRICT	1	3,000,000	0.01%
COACHELLA VALLEY WATER DISTRICT	1	1,000,000	0.00%
EAST BAY MUNICIPAL UTILITY DISTRICT	2	110,000,000	0.49%
EAST BAY REGIONAL PARK DISTRICT	1	16,000,000	0.07%
EL DORADO IRRIGATION DISTRICT	4	20,575,781	0.09%
FEATHER RIVER COMMUNITY COLLEGE DISTRICT (CALIFORNIA SCHOOL			
BOARDS ASSOC FINANCE CORP) 12	1	800,000	0.00%
FULLERTON UNION HIGH SCHOOL DISTRICT	1	4,800,000	0.02%
GLENN-COLUSA IRRIGATION DISTRICT	1	5,810,000	0.03%
HARTNELL COMMUNITY COLLEGE DISTRICT	1	3,000,000	0.01%
INDEPENDENT CITIES LEASE FINANCE AUTHORITY 12	1	35,000,000	0.16%
JURUPA UNIFIED SCHOOL DISTRICT	1	4,300,000	0.02%
KERN COMMUNITY COLLEGE DISTRICT	2	32,100,000	0.14%
LIVERMORE VALLEY JOINT UNIFIED SCHOOL DISTRICT	1	3,500,000	0.02%
MIDPENINSULA REGIONAL OPEN SPACE DISTRICT	1	12,500,000	0.06%
NAPA VALLEY COMMUNITY COLLEGE DISTRICT	1	1,500,000	0.01%

	# OF	AMOUNT	PERCENT
ISSUER	1 SSUES	ISSUED(\$)	OF TOTAL 6
ALEMANA ARRIGATION DISTRICT	1	1,580,000	0.01%
NEVADA IRRIGATION DISTRICT	•	• •	
OAKDALE IRRIGATION DISTRICT	1	8,855,000	0.04%
PAJARO VALLEY UNIFIED SCHOOL DISTRICT	1	5,000,000	0.02%
PIERCE JOINT UNIFIED SCHOOL DISTRICT (CALIFORNIA SCHOOL			
BOARDS ASSOC FINANCE CORP) 12	1	495,000	0.00%
REDWOODS COMMUNITY COLLEGE DISTRICT	1	3,000,000	0.01%
SACRAMENTO MUNICIPAL UTILITY DISTRICT	4	406,905,000	1.81%
SACRAMENTO-YOLO PORT DISTRICT	1	12,955,000	0.06%
SAN LUIS OBISPO COUNTY COMMUNITY COLLEGE DISTRICT	1	3,400,000	0.02%
SANTA MARIA JOINT UNION HIGH SCHOOL DISTRICT	2	4,900,000	0.02%
SIERRA JOINT COMMUNITY COLLEGE DISTRICT	1	2,375,000	0.01%
SIERRA SANDS UNIFIED SCHOOL DISTRICT (CALIFORNIA SCHOOL			
BOARDS ASSOC FINANCE CORP) 12	1	2,170,000	0.01%
SOUTH COAST AIR QUALITY MANAGEMENT DISTRICT BUILDING CORP	1	16,675,000	0.07%
SOUTHERN CALIFORNIA HOME FINANCING AUTHORITY	1	62,085,000	0.28%
SOUTHERN CALIFORNIA PUBLIC POWER AUTHORITY	1	239,320,000	1.06%
TAHOE-TRUCKEE UNIFIED SCHOOL DISTRICT	1	1,500,000	0.01%
TURLOCK IRRIGATION DISTRICT	3	15,054,774	0.07%
WOODLAND JOINT UNIFIED SCHOOL DISTRICT (CALIFORNIA SCHOOL			
BOARDS ASSOC FINANCE CORP) 12	1	3,895,000	0.02%
YOSEMITE COMMUNITY COLLEGE DISTRICT	1	2,500,000	0.01%
YUBA COMMUNITY COLLEGE DISTRICT	2	3,869,466	0.02%
TOTAL, MULTIPLE COUNTIES	72	2,236,960,021	9.95%
tottle, the title doubles		7,333,	
TOTAL	906	14,315,615,201	63',66%
Series and the series of the s	,	20.27	**
To the ter Pay of their is better to transfer to a the Pf	•	the All the thirt	



TABLE A-12 TEN LARGEST 1988 LOCAL DEBT FINANCINGS

ISSUER	AMOUNT 1ssued(\$)	TYPE OF DEBT	PURPOSE OF DEBT	TYPE OF SALE
LOS ANGELES COUNTY	835,000,000	TAX ANTICIPATION . NOTES	CASH FLOW	NEGOTIATED
LOS ANGELES COUNTY	600,000,000	TAX AND REVENUE ANTICIPATION NOTES	CASH FLOW	NEGOTIATED
IRVINE RANCH WATER DISTRICT JOINT POWERS AGENCY 12	500,000,000	ENTERPRISE REVENUE BONDS	MULTIPLE CAPITAL IMPROVEMENTS	NEGOTIATED
LOS ANGELES COUNTY	400,000,000	TAX AND REVENUE ANTICIPATION NOTES	CASH FLOW	NEGOTIATED
IRVINE RANCH WATER DISTRICT JOINT POWERS AGENCY 12	400,000,000	ENTERPRISE REVENUE BONDS	MULTIPLE CAPITAL IMPROVEMENTS	NEGOTIATED
SOUTHERN CALIFORNIA PUBLIC POWER AUTHORITY	239,320,000	ENTERPRISE REVENUE BONDS	POWER GENERATION/TRANSMISSION	NEGOTIATED
OAKLAND	209,835,000	ENTERPRISE REVENUE BONDS	OTHER	NEGOTIATED
CALIFORNIA BUBLIC CAPITAL IMPROVEMENTS FINANCING AUTHORITY 12	200,000,000	OTHER NOTES	MULTIPLE CAPITAL IMPROVEMENTS	NEGOTIATED
CALIFORNIA PUBLIC CAPITAL IMPROVEMENTS FINANCING AUTHORITY 12	200,000,000	OTHER NOTES	MULTIPLE CAPITAL IMPROVEMENTS	NEGOTIATED
CCFC FINANCING AUTHORITY 12	200,000,000	OTHER NOTES	MULTIPLE CAPITAL IMPROVEMENTS	NEGOTIATED

TABLE A-13 TEN SMALLEST 1988 LOCAL DEBT FINANCINGS

ISSUER	AMOUNT ISSUED(\$)	TYPE OF DEBT	PURPOSE OF DEBT	TYPE OF SALE ⁴
SAN DIEGO	12,967	SPECIAL ASSESSMENT BONDS	STREET CONSTRUCTION/IMPROVEMENTS	COMPETITIVE
SAN DIEGO	13,148	SPECIAL ASSESSMENT BONDS	STREET CONSTRUCTION/IMPROVEMENTS	COMPETITIVE
PLACER COUNTY	22,152	SPECIAL ASSESSMENT BONDS	MULTIPLE CAPITAL IMPROVEMENTS	NEGOTIATED
PINYON PINES COUNTY WATER DISTRICT	25,775	OTHER NOTES	WATER SUPPLY/STORAGE/DISTRIBUTION	NEGOTIATED
RANCHO CALIFORNIA WATER DISTRICT	28,930	SPECIAL ASSESSMENT BONDS	STREET CONSTRUCTION/IMPROVEMENTS	NEGOTIATED
TURLOCK IRRIGATION DISTRICT	40,873	SPECIAL ASSESSMENT BONDS	WATER SUPPLY/STORAGE/DISTRIBUTION	NEGOTIATED
SACRAMENTO	41,278	SPECIAL ASSESSMENT BONDS	MULTIPLE CAPITAL IMPROVEMENTS	NEGOTIATED
STRATFORD PUBLIC UTILITY DISTRICT	50,000	OTHER NOTES	WASTEWATER COLLECTION/TREATMENT	NEGOTIATED
EL CAJON	54,244	SPECIAL ASSESSMENT BONDS	STREET CONSTRUCTION/IMPROVEMENTS	COMPETITIVE
CHULA VISTA	58,867	SPECIAL ASSESSMENT BONDS	STREET CONSTRUCTION/IMPROVEMENTS	NEGOTIATED

ISSUER	NOTES AND COMMERCIAL PAPER		GENERAL OBLIGATION BONDS		LIMITED TAX OBLIGATION BONDS	ENTERPRISE REVENUE BONDS	CONDUIT REVENUE BONDS
ALAMEDA COUNTY							
ALAMEDA	-		-		-	-	-
ALAMEDA COUNTY INDUSTRIAL DEVELOPMENT AUTHORITY	-		-		-	-	17,750,000 5
ALAMEDA COUNTY TRANSPORTATION AUTHORITY	50,500,000	1	-		•	•	-
ALAMEDA UNIFIED SCHOOL DISTRICT	-		-		-	-	-
ALBANY	1,500,000	1	-		•	-	•
BERKELEY	12,000,000	1	-		•	•	-
DUBLIN	•		-		-	-	•
EDEN TOWNSHIP HOSPITAL DISTRICT	-		-		-	-	-
EMERYVILLE PUBLIC FINANCING AUTHORITY	•		-		-	•	-
FREMONT	9,000,000	1	-		-	-	-
HAYWARD UNIFIED SCHOOL DISTRICT			-		-	-	
LIVERMORE	3,000,000	1	-		•	•	10,000,000 1
NEW HAVEN UNIFIED SCHOOL DISTRICT	-		11,000,000	2	-	-	
NEWARK	-		-		-	-	•
NEWARK UNIFIED SCHOOL DISTRICT	2,150,000	1	-		-	•	-
OAKLAND	30,000,000	1	-		-	209,835,000 1	30,000,000 1
OAKLAND REDEVELOPMENT AGENCY	-		-		-	-	-
PIEDMONT UNIFIED SCHOOL DISTRICT	1,000,000	1	-		-	-	•
PLEASANTON	-		•		•	-	-
PLEASANTON UNIFIED SCHOOL DISTRICT	3,000,000	1	5,000,000	1	•	-	-
PORT OF CAKLAND	75,000,000	2	-		-	•	-
SAN LEANDRO	•		-		-	•	-
SAN LEANDRO UNIFIED SCHOOL DISTRICT	3,000,000	1	-		-	-	•
SAN LORENZO UNIFIED SCHOOL DISTRICT	3,900,000	1	-		•	-	•
UNION CITY	3,000,000	1	-		-		-

ALAMEDA COUNTY ALAMEDA COUNTY INDUSTRIAL DEVELOPMENT AUTHORITY ALAMEDA COUNTY TRANSPORTATION AUTHORITY ALAMEDA COUNTY TRANSPORTATION AUTHORITY ALAMEDA UNIFIED SCHOOL DISTRICT ALAMEDA UNIFIED SCHOOL DISTRICT BERKELEY DUBLIN CONTROL COUNTY TRANSPORTATION AUTHORITY BERKELEY DUBLIN CONTROL COUNTY TRANSPORTATION AUTHORITY CONTROL COUNTY CONTROL COU	ISSUER	SPECIAL ASSESSMENT BONDS		TAX ALLOCATION BONDS	PUBLIC LEASE REVENUE/ OTHER BONDS		RTIFICATES OF ARTICIPATION/ LEASES		<u>other</u>
ALAMEDA COUNTY INDUSTRIAL DEVELOPMENT AUTHORITY ALAMEDA COUNTY TRANSPORTATION AUTHORITY ALAMEDA UNIFIED SCHOOL DISTRICT ALAMEDA UNIFIED SCHOOL DISTRICT ALAMEDA UNIFIED SCHOOL DISTRICT BERKELEY DUBLIN EDEN IOMNSHIP HOSPITAL DISTRICT EMERYVILLE PUBLIC FINANCING AUTHORITY FREMONT HAYWARD UNIFIED SCHOOL DISTRICT LIVERNORE NEW HAVEN UNIFIED SCHOOL DISTRICT NEWARK UNIFIED SCHOOL DISTRICT OAKLAND OAKLAND OAKLAND OAKLAND OAKLAND OAKLAND REDEVELOPMENT AGENCY PIEDMONT UNIFIED SCHOOL DISTRICT PLEASANTON UNIFIED SCHOOL DISTRICT PLEASANTON PLEASANTON 1,803,529 1,80	ALAMEDA COUNTY								•
ALAMEDA COUNTY TRANSPORTATION AUTHORITY ALAMEDA UNIFIED SCHOOL DISTRICT	ALAMEDA	3,200,000	1	•	-		5,075,000	1	. •
ALAMEDA UNIFIED SCHOOL DISTRICT ALBANY BERKELEY DUBLIN EDEN TOWNSHIP HOSPITAL DISTRICT EMERYVILLE PUBLIC FINANCING AUTHORITY FREMONT HAYWARD UNIFIED SCHOOL DISTRICT LIVERMORE NEW HAVEN UNIFIED SCHOOL DISTRICT NEWARK DAKLAND OAKLAND OAKL	ALAMEDA COUNTY INDUSTRIAL DEVELOPMENT AUTHORITY	•		-	•		-		-
ALBANY BERKELEY DUBLIN EDEN TOWNSHIP HOSPITAL DISTRICT EMERYVILLE PUBLIC FINANCING AUTHORITY FREMONT HAYWARD UNIFIED SCHOOL DISTRICT LIVERMORE NEW HAVEN UNIFIED SCHOOL DISTRICT NEWARK UNIFIED SCHOOL DISTRICT OAKLAND OAKLA	ALAMEDA COUNTY TRANSPORTATION AUTHORITY	•		•	•		-		-
BERKELEY DUBLIN	ALAMEDA UNIFIED SCHOOL DISTRICT	-		-	-		1,685,000	1	•
DUBLIN EDEN TOWNSHIP HOSPITAL DISTRICT EMERYVILLE PUBLIC FINANCING AUTHORITY FREMONT ANALYMARD UNIFIED SCHOOL DISTRICT ILIVERMORE NEW HAVEN UNIFIED SCHOOL DISTRICT NEWARK NEWARK UNIFIED SCHOOL DISTRICT OAKLAND	ALBANY	-		-	•		-		-
EDEN TOWNSHIP HOSPITAL DISTRICT EMERYVILLE PUBLIC FINANCING AUTHORITY 20,245,000 1	BERKELEY	• -		•	-		-		-
EMERYVILLE PUBLIC FINANCING AUTHORITY - 20,245,000 1 FREMONT 3,410,000 2 3,675,000 2 LIVERNORE 11,505,000 2	DUBLIN	-		-	-		17,230,000	1	-
FREMONT HAYMARD UNIFIED SCHOOL DISTRICT LIVERHORE 11,505,000 2 - 3,675,000 2 NEW HAVEN UNIFIED SCHOOL DISTRICT NEWARK NEWARK UNIFIED SCHOOL DISTRICT OAKLAND OAKLAND CALLAND OAKLAND REDEVELOPMENT AGENCY PIEDMONT UNIFIED SCHOOL DISTRICT PLEASANTON PLEASANTON PLEASANTON UNIFIED SCHOOL DISTRICT PORT OF OAKLAND SAN LEANDRO SAN LEANDRO UNIFIED SCHOOL DISTRICT PORT OF OAKLAND SAN LEANDRO UNIFIED SCHOOL DISTRICT SAN LEANDRO UNIFIED SCHOOL DISTRICT SAN LEANDRO UNIFIED SCHOOL DISTRICT	EDEN TOWNSHIP HOSPITAL DISTRICT	-		•	-		21,000,000	1	-
HAYWARD UNIFIED SCHOOL DISTRICT LIVERHORE NEW HAVEN UNIFIED SCHOOL DISTRICT NEWARK NEWARK UNIFIED SCHOOL DISTRICT OAKLAND OAKLAND OAKLAND REDEVELOPMENT AGENCY PIEDMONT UNIFIED SCHOOL DISTRICT PLEASANTON PLEASANTON PLEASANTON UNIFIED SCHOOL DISTRICT PORT OF OAKLAND SAN LEANDRO SAN LEANDRO SAN LEANDRO UNIFIED SCHOOL DISTRICT	EMERYVILLE PUBLIC FINANCING AUTHORITY	-		-	20,245,000	1	-		-
LIVERMORE NEW HAVEN UNIFIED SCHOOL DISTRICT NEWARK NEWARK UNIFIED SCHOOL DISTRICT OAKLAND OAKLAND REDEVELOPMENT AGENCY PIEDMONT UNIFIED SCHOOL DISTRICT PLEASANTON PLEASANTON PLEASANTON UNIFIED SCHOOL DISTRICT PORT OF OAKLAND SAN LEANDRO SAN LEANDRO UNIFIED SCHOOL DISTRICT	FREMONT	3,410,000	2	-	•		-		•
NEW HAVEN UNIFIED SCHOOL DISTRICT 5,320,000 1	HAYWARD UNIFIED SCHOOL DISTRICT				•		3,675,000	2	-
NEWARK 5,320,000 1 -	LIVERMORE	11,505,000	2	-	-		-		-
NEWARK UNIFIED SCHOOL DISTRICT OAKLAND OAKLAND REDEVELOPMENT AGENCY PIEDMONT UNIFIED SCHOOL DISTRICT PLEASANTON PORT OF OAKLAND SAN LEANDRO 1,803,529 1	NEW HAVEN UNIFIED SCHOOL DISTRICT				•		-		•
OAKLAND OAKLAND REDEVELOPMENT AGENCY OAKLAND REDEVELOPMENT AGENCY PIEDMONT UNIFIED SCHOOL DISTRICT PLEASANTON PLEASANTON UNIFIED SCHOOL DISTRICT PORT OF OAKLAND SAN LEANDRO 1,803,529 1	NEWARK	5,320,000	1	-	•		-		-
OAKLAND REDEVELOPMENT AGENCY - 3,375,000 1 3,960,000 1	NEWARK UNIFIED SCHOOL DISTRICT	-		-	-		-		-
PIEDMONT UNIFIED SCHOOL DISTRICT - - 12,780,000 1 PLEASANTON UNIFIED SCHOOL DISTRICT - - - PORT OF OAKLAND - - - SAN LEANDRO 1,803,529 1 - - - SAN LEANDRO UNIFIED SCHOOL DISTRICT - - - -	OAKLAND	-		•	•		-		•
PIEDMONT UNIFIED SCHOOL DISTRICT PLEASANTON SAN LEANDRO SAN LEANDRO UNIFIED SCHOOL DISTRICT	OAKLAND REDEVELOPMENT AGENCY	-		3,375,000	1 3,960,000	1	. •		-
PLEASANTON UNIFIED SCHOOL DISTRICT PORT OF OAKLAND SAN LEANDRO 1,803,529 1		-		-	-		-		-
PORT OF OAKLAND SAN LEANDRO 1,803,529 1	PLEASANTON	33,467,929	3	-	-		12,780,000	1	•
SAN LEANDRO 1,803,529 1	PLEASANTON UNIFIED SCHOOL DISTRICT	-		-	•		-		•
SAN LEANDRO 1,803,529 1	PORT OF OAKLAND	-		-	•		-		•
SAN LEANDRO UNIFIED SCHOOL DISTRICT		1,803,529	1	-	•		-		-
		-			•		-		-
	SAN LORENZO UNIFIED SCHOOL DISTRICT	-		-	-		-		•
UNION CITY - 850,000 1 -		•		-	•		850,000	1	•

<u>1ssuer</u>	NOTES AND COMMERCIAL PAPER		GENERAL OBLIGATION BONDS	LIMITED TAX OBLIGATION BONDS	ENTERPRISE <u>REVENUE BONDŞ</u>	CONDUIT REVENUE BONDS
AMADOR COUNTY						
AMADOR COUNTY	-		•	-	-	-
PLYMOUTH	165,000	1	-	-	240,000 1	•
BUTTE COUNTY	7 450 000					
BUTTE COUNTY	3,150,000	1	7 000 000 4	-	•	•
CHICO UNIFIED SCHOOL DISTRICT	•		3,800,000 1	•	-	=
CALAVERAS COUNTY						
CALAVERAS COUNTY WATER DISTRICT	-		-	-	-	-
CALATERAS COORTI WATER DISTRICT						
CONTRA COSTA COUNTY						
ACALANES UNION HIGH SCHOOL DISTRICT	2,700,000	1	-	•	-	-
ANTIOCH	-		•	-	-	•
ANTIOCH UNIFIED SCHOOL DISTRICT	4,200,000	1	-	-	•	•
8RENTWOOD	5,240,800	1	-	-	•	-
CLAYTON	•		-	•	-	-
CONCORD	-		-	-	-	15,400,000 2
CONCORD REDEVELOPMENT AGENCY	-		•	-	•	•
CONTRA COSTA COMMUNITY COLLEGE DISTRICT	5,000,000	1	•	-	•	-
CONTRA COSTA COUNTY	45,000,000	1	-	•	•	72,000,000 1
CONTRA COSTA DELTA HIGHWAY JOINT POWERS FINANCING						
AUTHORITY	•		-	•	-	-
CONTRA COSTA SANITATION DISTRICT NO 7-A	-		=	-	-	•
CONTRA COSTA WATER DISTRICT	-		-	-	35,000,000 1	-
DANVILLE	-		-	•		-
EL CEPRITO	1,400,000	1	•	-	•	-
EE 007 2 1 10	1,400,000	•				

ISSUER	SPECIAL ASSESSMENT BONDS		TAX ALLOCATION BONDS	PUBLIC LEASE REVENUE/ OTHER BONDS	PARTICIPATION/	OTHER
ANADOR COUNTY						•
AMADOR COUNTY	236,706	1	-	•	-	-
PLYMOUTH	•		•	•	·	•
BUTTE COUNTY						
BUTTE COUNTY	-		-	•	=	-
CHICO UNIFIED SCHOOL DISTRICT	-		-	-	•	•
CALAVERAS COUNTY					•	
CALAVERAS COUNTY WATER DISTRICT	314,053	1	-	-	-	•
				•		
CONTRA COSTA COUNTY	_			-	_	-
ACALANES UNION HIGH SCHOOL DISTRICT	26,250,749	2	_	-	9,660,000 1	-
. ANTIOCH	20,230,149	٤	_	_	-	-
ANTIOCH UNIFIED SCHOOL DISTRICT	-		_		5,930,000 1	_
BRENTWOOD	74 (EE 000		-	_	5,750,000	
CLAYTON		1	•	_	_	-
CONCORD	247,330	2	01 (22 (47	•	_	
CONCORD REDEVELOPMENT AGENCY	-		91,422,663	1 -	_	_
CONTRA COSTA COMMUNITY COLLEGE DISTRICT	•	_	-	•	44 400 000 4	_
CONTRA COSTA COUNTY	. 3,017,750	2	-	•	61,690,000 1	•
CONTRA COSTA DELTA HIGHWAY JOINT POWERS FINANCING						
AUTHORITY	-		-	4,045,000		-
CONTRA COSTA SANITATION DISTRICT NO 7-A	-		•	-	17,210,000 1	•
CONTRA COSTA WATER DISTRICT	=		-	-	•	-
DANVILLE	15,620,000	1	-	•	-	-
EL CERRITO	•		-	•	-	-

ISSUER	NOTES AND COMMERCIAL PAPER		GENERAL OBLIGATION BONDS		LIMITED TAX OBLIGATION BONDS	ENTERPRISE REVENUE BONDS	CONDUIT REVENUE BONDS
HERCULES	-		3,000,000	1		-	•
LIBERTY UNION HIGH SCHOOL DISTRICT	-		5,000,000	1	-	-	•
MARTINEZ	•		-		-	-	-
MARTINEZ UNIFIED SCHOOL DISTRICT	1,400,000	1	5,000,000	1	•	-	-
MT VIEW SANITARY DISTRICT	-		•		-	-	•
PITTSBURG	-		-		-	-	8,800,000 1
PITTSBURG REDEVELOPMENT AGENCY	-		-		•	-	-
PITTSBURG UNIFIED SCHOOL DISTRICT	3,000,000	1	•		-	-	•
PLEASANT HILL	2,500,000	1	-		•	•	5,700,000 1
RICHMOND UNIFIED SCHOOL DISTRICT	-		-		-	-	-
SAN PABLO	-		•		-	-	•
SAN RAMON	•		-		-	-	-
SAN RAMON PUBLIC FINANCING AUTHORITY	-		-		-	-	-
DEL NORTE COUNTY							
CRESCENT CITY	•		-		-	-	-
DEL NORTE COUNTY	2,100,000	1	-		-	-	•
EL DORADO COUNTY							
EL DORADO COUNTY	•		-		•	-	-
GEORGETOWN DIVIDE PUBLIC UTILITY DISTRICT			1,250,000	1	•	•	•
LAKE TAHOE COMMUNITY COLLEGE DISTRICT	-		-		-	-	-
FRESNO COUNTY							
CLOVIS			•		•	-	-
CLOVIS UNIFIED SCHOOL DISTRICT	6,120,000	1	24,000,000	1	•	-	-

ISSUER	SPECIAL ASSESSMENT BONDS		TAX ALLOCATION BONDS	PUBLIC LEASE REVENUE/ OTHER BONDS	PARTICIPATIO	N/	OTHER
HERCULES	•		-	-	-		
LIBERTY UNION HIGH SCHOOL DISTRICT	-		-	•	-		-
MARTINEZ	-		-	-	6,055,00	0 1	•
MARTINEZ UNIFIED SCHOOL DISTRICT	-		•	•	-		-
MT VIEW SANITARY DISTRICT	-		-	•	3,625,00	D 1	-
PITTSBURG	2,440,000	1	-	-	•		-
PITISBURG REDEVELOPMENT AGENCY	-		35,000,000	1 .	-		
PITTSBURG UNIFIED SCHOOL DISTRICT	-		-	-	-		-
PLEASANT HILL	-			-	-		-
RICHMOND UNIFIED SCHOOL DISTRICT	-		-	•	9,800,00	0 1	•
SAN PABLO	4,675,000	1	-	-	•		-
SAN RAMON	•		-	-	5,800,00	0 1	-
SAN RAMON PUBLIC FINANCING AUTHORITY	-		-	49,235,000	1 -		-
DEL NORTE COUNTY							
CRESCENT CITY	-		-	•	400,00	0 1	•
DEL NORTE COUNTY	-		-	-	-		-
EL DORADO COUNTY							
EL DORADO COUNTY	1,467,300	1	-	•	-		•
GEORGETOWN DIVIDE PUBLIC UTILITY DISTRICT	-		-	•	-		•
LAKE TAHOE COMMUNITY COLLEGE DISTRICT	-		-	-	1,360,00	0 1	-
FRESNO COUNTY							
CLOVIS	9,489,220	2	-		-		•
CLOVIS UNIFIED SCHOOL DISTRICT	-		-	•	-		-

ISSUER	NOTES AND COMMERCIAL PAPER	GENERAL OBLIGATION BONDS	LIMITED TAX OBLIGATION BONDS	ENTERPRISE REVENUE BONDS	CONDUIT REVENUE BONDS
COALINGA	-	-	-	-	-
COALINGA REDEVELOPMENT AGENCY	-	•	•	•	-
FIREBAUGH-LAS DELTAS UNIFIED SCHOOL DISTRICT	-	850,000	1 -	•	-
FOWLER REDEVELOPMENT AGENCY	-	-	-	-	•
FRESNO	12,000,000	1 .	•	•	7,780,000 1
FRESNO COUNTY	50,000,000	1 -	•	-	•
FRESNO JOINT POWERS FINANCING AUTHORITY	-	-	-	-	-
FRESNO UNIFIED SCHOOL DISTRICT	11,900,000	1 -	•	-	-
KINGSBURG REDEVELOPMENT AGENCY	-	-	-	-	-
ORÂNGE COVE REDEVELOPMENT AGENCY	•	-	-	-	-
PARLIER	-	•	•	1,140,400 1	-
GLENN COUNTY GLENN COUNTY (COUNTY SUPERVISORS ASSOCIATION OF CALIFORNIA) ¹²	1,750,000	1 -	•	-	-
HUMBOLDT COUNTY				_	
ARCATA COMMUNITY DEVELOPMENT AGENCY	-	•	•	5.225.000 1	-
EUREKA	-	•	-	5,225,000 1	
EUREKA PUBLIC FINANCING AUTHORITY	-	•	-	<u>-</u>	_
EUREKA SCHOOL DISTRICT	-	-	-		_
HUMBOLDT COUNTY	4,100,000	1 -	•	-	-
IMPERIAL COUNTY					
CALEXICO	•	•	•	-	•
CALEXICO REDEVELOPMENT AGENCY	1,500,000	1 -	-	-	-
EL CENTRO (SAN DIEGO AREA LOCAL GOVERNMENTS) 12	1,450,000	1 -	-	-	=

ISSUER	SPECIAL ASSESSMENT BONDS		TAX ALLOCATION BONDS		PUBLIC LEASE REVENUE/ OTHER BONDS		CERTIFICATES OF PARTICIPATION/ LEASES		OTHER
COALINGA	187,719	1	-		-		-		•
COALINGA REDEVELOPMENT AGENCY	-		5,000,000	1	-		-		-
FIREBAUGH-LAS DELTAS UNIFIED SCHOOL DISTRICT	•		-		-		•		•
FOWLER REDEVELOPMENT AGENCY	-		-		794,000	1	-		-
FRESNO	3,431,000	1	-				-		•
FRESNO COUNTY	-		-		-		•	•	-
FRESNO JOINT POWERS FINANCING AUTHORITY	-		-		3,615,000	1	-		-
FRESNO UNIFIED SCHOOL DISTRICT	•		-		-		8,345,000	1	•
KINGSBURG REDEVELOPMENT AGENCY	-		470,000	1	-		-		-
ORANGE COVE REDEVELOPMENT AGENCY	•		1,230,000	1	-		-		-
PARLIER	-		-		•		-		-
GLENN COUNTY GLENN COUNTY (COUNTY SUPERVISORS ASSOCIATION OF CALIFORNIA) 12					-		<u>-</u>		-
HUMBOLDT COUNTY									
ARCATA COMMUNITY DEVELOPMENT AGENCY	•		3,820,000	1	-		-		•
EUREKA	•		•		-		-		-
EUREKA PUBLIC FINANCING AUTHORITY	•		14,185,000	1	-		<u>-</u>		•
EUREKA SCHOOL DISTRICT	•		-		-		4,525,000	1	-
HUMBOLDT COUNTY	-		-		•		•		
IMPERIAL COUNTY									
CALEXICO	•		-		-		8,160,000	1	-
CALEXICO REDEVELOPMENT AGENCY	•		•		-		-		=
EL CENTRO (SAN DIEGO AREA LOCAL GOVERNMENTS) 12	-		-		-		-		-

ISSUER	NOTES AND COMMERCIAL PAPER		GENERAL OBLIGATION BONDS		LIMITED TAX OBLIGATION BONDS	ENTERPRISE REVENUE BONDS	CONDUIT
IMPERIAL COMMUNITY COLLEGE DISTRICT	•		2,500,000	1	•	-	-
IMPERIAL COUNTY	5,500,000	1	-		-	•	-
PALO VERDE COUNTY WATER DISTRICT	-		-		-	105,100 1	-
WESTMOREAND UNION ELEMENTARY SCHOOL DISTRICT	•		350,000	1	-	-	•
KERN COUNTY							
ARVIN	-		-		•	-	-
BAKERSFIELD	-		•		-	•	18,500,000 1
BAKERSFIELD CITY SCHOOL DISTRICT	5,000,000	1	•		-	-	•
KERN COUNTY	-		-		•	•	-
KERN COUNTY BOARD OF EDUCATION	3,800,000	1	•		-	•	-
KERN UNION HIGH SCHOOL DISTRICT	5,000,000	1	-		•	-	-
NORRIS SCHOOL DISTRICT	-		2,000,000	1	•	-	-
OLCESE WATER DISTRICT	-		1,200,000	1	-	•	÷
PANAMA UNION SCHOOL DISTRICT	-		9,500,000	1	-	-	•
RIDGECREST	-		-		•	-	-
RIDGECREST REDEVELOPMENT AGENCY	-		-		•	-	3,000,000 1
ROSEDALE UNION SCHOOL DISTRICT	-		3,175,000	1	-	•	-
TEHACHAPI-CUMMINGS COUNTY WATER DISTRICT	-		-		-	-	•
TEHACHAPI	-		•		•	-	-
TEHACHAPI UNIFIED SCHOOL DISTRICT (CALIFORNIA SCHOOL							
BOARDS ASSOC FINANCE CORP) 12	1,395,000	1	-		•	•	-
WASCO PUBLIC UTILITY DISTRICT	•		-		-	3,430,000 1	-
WEST KERN COMMUNITY COLLEGE DISTRICT	1,000,000	1	-		-	•	•
KINGS COUNTY							
CORCORAN JOINT POWERS FINANCE AUTHORITY	-		•		•	•	-
HANFORD	•		-		-	*	-

I SSUER	SPECIAL ASSESSMENT BONDS		TAX ALLOCATION BONDS	PUBLIC LEASE REVENUE/ OTHER BONDS	CERTIFICATES OF PARTICIPATION/ LEASES		OTHER
							
IMPERIAL COMMUNITY COLLEGE DISTRICT	•		•	•	-		-
IMPERIAL COUNTY	-		-	-	•		•
PALO VERDE COUNTY WATER DISTRICT	-		-	•	•		-
WESTMORLAND UNION ELEMENTARY SCHOOL DISTRICT	-		•	-	-		•
KERN COUNTY							
ARVIN	-		-	=	7,890,000 1		-
BAKERSFIELD	11,224,537	4		•	23,265,000 1	i .	-
BAKERSFIELD CITY SCHOOL DISTRICT	-		-	-	-		-
KERN COUNTY	351,000	1	-	•	•		-
KERN COUNTY BOARD OF EDUCATION	-		-	-	-		•
KERN UNION HIGH SCHOOL DISTRICT			-	-	•		-
NORRIS SCHOOL DISTRICT	-		-	-	-		-
OLCESE WATER DISTRICT	-		•	-	-		•
PANAMA UNION SCHOOL DISTRICT	-		•	-	•		-
RIDGECREST	3,583,449	3	-	•	12,845,000 1	i	-
RIDGECREST REDEVELOPMENT AGENCY	-		•	-	-		-
ROSEDALE UNION SCHOOL DISTRICT	-		-	-	-		-
TEHACHAPI-CUMMINGS COUNTY WATER DISTRICT	-		-	- .	2,172,769 1		•
TEHACHAPI	-		-	•	4,100,000 2	? .	-
TEHACHAPI UNIFIED SCHOOL DISTRICT (CALIFORNIA SCHOOL							
BOARDS ASSOC FINANCE CORP) 12	• -		•	•	-		-
WASCO PUBLIC UTILITY DISTRICT	-		-	-	-		-
WEST KERN COMMUNITY COLLEGE DISTRICT	-		-	-	-		•
TINGS COUNTY							
CORCORAN JOINT POWERS FINANCE AUTHORITY	-		3,285,000 1	•	-		-
HANFORD	-		-	-	1,760,000 1		

ISSUER	NOTES AND COMMERCIAL PAPER		GENERAL OBLIGATION BONDS		LIMITED TAX OBLIGATION BONDS	ENTERPRISE <u>Revenue Bonds</u>	CONDUIT REVENUE BONDS
KINGS COUNTY	_		-		•	<u>-</u>	-
REEF-SUNSET UNIFIED SCHOOL DISTRICT	_		4,680,000	1	-	-	•
STRATFORD PUBLIC UTILITY DISTRICT	50,000	1	-	·	-	•	-
LAKE COUNTY							•
CLEARLAKE	800,000	1	-		-	•	-
SPRING VALLEY LAKES COUNTY SERVICE AREA NO 2	-		200,000	1	•	-	-
LASSEN COUNTY							
LASSEN COUNTY	2,100,000	1	-			-	-
LASSEN MUNICIPAL UTILITY DISTRICT	440,000	1	-		· <u>-</u>	•	•
SUSANVILLE		•	_		-	•	-
JOJANTIELE							
LOS ANGELES COUNTY							
ALHAMBRA	3,000,000	1	-		•	•	-
ANTELOPE VALLEY UNION HIGH SCHOOL DISTRICT (LOS							
ANGELES CO SCHOOL AND COMMUNITY COLLEGE DISTRICTS) 12	2,080,000	1	-		-	•	•
ANTELOPE VALLEY UNION HIGH SCHOOL DISTRICT (LOS	•						
ANGELES CO SCHOOL AND COMMUNITY COLLEGE DISTRICTS) 12	3,000,000	1	-		-	•	•
AZUSA UNIFED SCHOOL DISTRICT	-		6,000,000	2	•	•	-
BALDWIN PARK REDEVELOPMENT AGENCY	-		-		•	•	-
BASSETT UNIFIED SCHOOL DISTRICT (LOS ANGELES CO							
SCHOOL AND COMMUNITY COLLEGE DISTRICTS) 12	2,000,000	1	•		-	=	•
BASSETT UNIFIED SCHOOL DISTRICT (LOS ANGELES CO							
SCHOOL AND COMMUNITY COLLEGE DISTRICTS) 12	2,000,000	1	-		•	-	-
BELL GARDENS REDEVELOPMENT AGENCY	-		-		•	-	-
BEVERLY HILLS	-		-		-	-	-

•	SPECIAL ASSESSMENT	TAX ALLOCATION	PUBLIC LEASE REVENUE/	CERTIFICATES OF PARTICIPATION/	
<u>1SSUER</u>	BONDS	BONDS	OTHER BONDS	LEASES	OTHER
KINGS COUNTY	_	_		9,545,000 1	
REEF-SUNSET UNIFIED SCHOOL DISTRICT		_	_	-	
STRATFORD PUBLIC UTILITY DISTRICT	_	<u>-</u>	-	-	_
SIRRITORD FORLIG OFFEITH DISTRICT					
LAKE COUNTY					
CLEARLAKE	-	-	-	-	•
SPRING VALLEY LAKES COUNTY SERVICE AREA NO 2	•	-	-	-	•
LASSEN COUNTY					
LASSEN COUNTY	-	•	-	•	-
LASSEN MUNICIPAL UTILITY DISTRICT	-	-	•	23,225,000 1	•
SUSANVILLE	-	•	-	9,990,000 2	-
LOS ANGELES COUNTY					
AL HAMBRA	-	-	-	•	-
ANTELOPE VALLEY UNION HIGH SCHOOL DISTRICT (LOS					
ANGELES CO SCHOOL AND COMMUNITY COLLEGE DISTRICTS) 12	· -	•	•	-	-
ANTELOPE VALLEY UNION HIGH SCHOOL DISTRICT (LOS	•				
ANGELES CO SCHOOL AND COMMUNITY COLLEGE DISTRICTS) 12	-	•	-	•	•
AZUSA UNIFED SCHOOL DISTRICT	-	-	-	•	•
BALDWIN PARK REDEVELOPMENT AGENCY	-	5,000,000 1	•	•	-
BASSETT UNIFIED SCHOOL DISTRICT (LOS ANGELES CO					
SCHOOL AND COMMUNITY COLLEGE DISTRICTS) 12	-	-	•	-	-
BASSETT UNIFIED SCHOOL DISTRICT (LOS ANGELES CO					
SCHOOL AND COMMUNITY COLLEGE DISTRICTS) 12	•	-	•	-	-
BELL GARDENS REDEVELOPMENT AGENCY	-	2,740,000 1	=		-
BEVERLY HILLS	-	•	-	53,845,000 1	•

ISSUER	NOTES AND	GENERAL OBLIGATION BONDS	LIMITED TAX OBLIGATION BONDS	REVENUE BONDS PUBLIC ENTERPRISE	CONDUIT REVENUE BONDS PRIVATE OBLIGOR
·					
BURBANK UNIFIED SCHOOL DISTRICT (LOS ANGELES CO					
SCHOOL AND COMMUNITY COLLEGE DISTRICTS) 12	5,000,000	1 -	•	-	•
CHARTER OAK UNIFIED SCHOOL DISTRICT (LOS ANGELES (co				
SCHOOL AND COMMUNITY COLLEGE DISTRICTS) 12	2,000,000	1 -	-	-	•
CHARTER OAK UNIFIED SCHOOL DISTRICT (LOS ANGELES O	co				
SCHOOL AND COMMUNITY COLLEGE DISTRICTS) 12	2,100,000	1 -	-	-	-
CITRUS COMMUNITY COLLEGE DISTRICT (LOS ANGELES CO					
SCHOOL AND COMMUNITY COLLEGE DISTRICTS) 12	2,000,000	1 -	-	-	•
COMMERCE REDEVELOPMENT AGENCY	-	-	-	-	-
COVINA-VALLEY UNIFIED SCHOOL DISTRICT (LOS ANGELES	S				
CO SCHOOL AND COMMUNITY COLLEGE DISTRICTS) 12	5,000,000	1 -	-	-	-
CULVER CITY UNIFIED SCHOOL DISTRICT (LOS ANGELES (CO			ė	
SCHOOL AND COMMUNITY COLLEGE DISTRICTS) 12	2,000,000	1 -	•	-	•
CULVER CITY UNIFIED SCHOOL DISTRICT (LOS ANGELES (CO				
SCHOOL AND COMMUNITY COLLEGE DISTRICTS) 12	2,000,000	1 -	-	-	•
DUARTE REDEVELOPMENT AGENCY	-	-	-	•	-
EL SEGUNDO	3,000,000	1 -	•	•	•
GARDENA	4,000,000	1 -	-	-	•
GLENDALE	-	-	-	-	-
GLENDALE COMMUNITY COLLEGE DISTRICT (LOS ANGELES	co				
SCHOOL AND COMMUNITY COLLEGE DISTRICTS) 12	2,500,000	1 -	•	-	• .
GLENDALE COMMUNITY COLLEGE DISTRICT (LOS ANGELES	CO				
SCHOOL AND COMMUNITY COLLEGE DISTRICTS) 12	2,400,000	1 - '	-	-	•
HAWAIIAN GARDENS PUBLIC FINANCING AUTHORITY	-	!	-	•	•
HAWAIIAN GARDENS REDEVELOPMENT AGENCY	٠	-	-	-	•
HAWTHORNE ELEMENTARY SCHOOL DISTRICT (LOS ANGELES	со				
SCHOOL AND COMMUNITY COLLEGE DISTRICTS) 12	2,000,000	1 -	•	-	-
HUNTINGTON PARK	1,600,000	1 -	-	•	•

	SPECIAL ASSESSMENT		TAX ALLOCATION		PUBLIC LEASE REVENUE/	•	CERTIFICATES OF PARTICIPATION/		OTHER
ISSUER	BONDS		BONDS		OTHER BONDS	•	LEASES		OTHER
BURBANK UNIFIED SCHOOL DISTRICT (LOS ANGELES CO								•	
SCHOOL AND COMMUNITY COLLEGE DISTRICTS)	•		•		-		-		-
CHARTER OAK UNIFIED SCHOOL DISTRICT (LOS ANGELES CO									
SCHOOL AND COMMUNITY COLLEGE DISTRICTS) 12	-		-		-		-		-
CHARTER OAK UNIFIED SCHOOL DISTRICT (LOS ANGELES CO									
SCHOOL AND COMMUNITY COLLEGE DISTRICTS)	-		-		•		-		•
CITRUS COMMUNITY COLLEGE DISTRICT (LOS ANGELES CO									
SCHOOL AND COMMUNITY COLLEGE DISTRICTS) 12	-		-	_	•		-		
COMMERCE REDEVELOPMENT AGENCY	-		44,640,000	1	-		-		-
COVINA-VALLEY UNIFIED SCHOOL DISTRICT (LOS ANGELES	•								
CO SCHOOL AND COMMUNITY COLLEGE DISTRICTS) 12	=		-		-		•		-
CULVER CITY UNIFIED SCHOOL DISTRICT (LOS ANGELES CO									
SCHOOL AND COMMUNITY COLLEGE DISTRICTS) 12	-		•		•		-		•
CULVER CITY UNIFIED SCHOOL DISTRICT (LOS ANGELES CO									• _
SCHOOL AND COMMUNITY COLLEGE DISTRICTS) 12	-		-		-		-		_
DUARTE REDEVELOPMENT AGENCY	-		12,925,000	4	•		- 1 7/0 000 1		
EL SEGUNDO	•		-		•		1,740,000 1		-
GARDENA	-		-		-		11,140,000 1		•
GLENDALE	12,255,000	1	-		-		•		•
GLENDALE COMMUNITY COLLEGE DISTRICT (LOS ANGELES CO									
SCHOOL AND COMMUNITY COLLEGE DISTRICTS) 12	-		•		•		-		-
GLENDALE COMMUNITY COLLEGE DISTRICT (LOS ANGELES CO									
SCHOOL AND COMMUNITY COLLEGE DISTRICTS) 12	-		-		-		•		-
HAWAIIAN GARDENS PUBLIC FINANCING AUTHORITY	-		-	_	11,035,000	1	•		•
HAWAIIAN GARDENS REDEVELOPMENT AGENCY	-		15,890,000	1	-		•		•
HAWTHORNE ELEMENTARY SCHOOL DISTRICT (LOS ANGELES CO)								_
SCHOOL AND COMMUNITY COLLEGE DISTRICTS) 12	•		•		-		-		-
HUNTINGTON PARK	-		-		-		•		•

<u>ISSUER</u>	NOTES AND COMMERCIAL PAPER		GENERAL OBLIGATION BONDS		CONTRACTOR		REVENUE BONDS PUBLIC ENTERPRISE		DINDUIT REVENUE BONDS IVATE OBLIGOR	
INDUSTRY	-		40,000,000	1	•		-		•	
INGLEWOOD UNIFIED SCHOOL DISTRICT	2,000,000	1	-		-		-		-	
LA VERNE	•		•		-		-		-	
LANCASTER REDEVELOPMENT AGENCY	24,650,000	5	-		-		-		30,250,000	3
LANCASTER SCHOOL DISTRICT (LOS ANGELES CO SCHOOL										
AND COMMUNITY COLLEGE DISTRICTS) 12	3,300,000	1	•		-		-		-	
LANCASTER SCHOOL DISTRICT (LOS ANGELES CO SCHOOL									•	
AND COMMUNITY COLLEGE DISTRICTS) 12	1,700,000	1	- ,		-		-		-	
LONG BEACH	18,500,000	1	-		-		-		-	
LONG BEACH REDEVELOPMENT AGENCY	-	•	-		-		-		•	
LOS ANGELES	-		- 1		-		130,000,000	1	34,000,000	1
LOS ANGELES CO SCHOOLS REGIONALIZED BUS SERVICES										
CORP (CERRITOS COMMUNITY COLLEGE DISTRICT) 12	-		-		-		•		-	
LOS ANGELES CO SCHOOLS REGIONALIZED BUS SERVICES										
CORP (COMPTON COMMUNITY COLLEGE DISTRICT) 12	•		•		<u>-</u>		•		-	
LOS ANGELES CO SCHOOLS REGIONALIZED BUS SERVICES										
CORP (GLENDALE UNIFIED SCHOOL DISTRICT) 12	=		-		-		•		-	
LOS ANGELES CO SCHOOLS REGIONALIZED BUS SERVICES										
CORP (LONG BEACH UNIFIED SCHOOL DISTRICT) 12	•		•		-		-		-	
LOS ANGELES COUNTY	1,835,000,000	3	-		•				-	
LOS ANGELES COUNTY CAPITAL ASSET LEASING CORP	-		-		•		•		•	
LOS ANGELES COUNTY CFD NO 1	-		-		8,155,000	1			-	•
LOS ANGELES COUNTY CFD NO 2	•		-		14,235,000	1	-		-	•
LOS ANGELES COUNTY HEALTH FACILITIES AUTHORITY	•		•		-		=			_
LOS ANGELES COUNTY HOUSING AUTHORITY	•		•		•		-		,,,,,,,,,,,,,,,,,,,,,,,,,,,,,,,,,,,,,,,	3
LOS ANGELES COUNTY INDUSTRIAL DEVELOPMENT AUTHOR	ITY -		-		-		•		6,200,000	1
LOS ANGELES COUNTY TRANSPORTATION COMMISSION	-		-		112,274,129	1	•		-	
LOS ANGELES DEPARTMENT OF WATER AND POWER	-		-		-		150,000,000	2	-	

CALIFORNIA DEBT COMMISSION

ISSUER	SPECIAL ASSESSMENT BONDS	TAX ALLOCATION BONDS	PUBLIC LEASE REVENUE/ OTHER BONDS	CERTIFICATES OF PARTICIPATION/ LEASES		OTHER	
INDUSTRY	-	-	-	-		, -	
INGLEWOOD UNIFIED SCHOOL DISTRICT	-	-	•	-		-	
LA VERNE	-	<i>-</i>	-	5,000,000	1	-	
LANCASTER REDEVELOPMENT AGENCY	-	13,355,000	2 -	-		-	
LANCASTER SCHOOL DISTRICT (LOS ANGELES CO SCHOOL							
AND COMMUNITY COLLEGE DISTRICTS) 12	-	•	•	-		-	
LANCASTER SCHOOL DISTRICT (LOS ANGELES CO SCHOOL							
AND COMMUNITY COLLEGE DISTRICTS) 12	•	-	-	•		-	
LONG BEACH	=	-	•	9,205,000	1	-	
LONG BEACH REDEVELOPMENT AGENCY	•	63,632,733	2 -	•		- ,	
LOS ANGELES	-	-	•	64,680,080	3	-	
LOS ANGELES CO SCHOOLS REGIONALIZED BUS SERVICES							
CORP (CERRITOS COMMUNITY COLLEGE DISTRICT) 12	-	-	-	2,425,000	1	-	
LOS ANGELES CO SCHOOLS REGIONALIZED BUS SERVICES							
CORP (COMPTON COMMUNITY COLLEGE DISTRICT) 12	•	-	-	1,200,000	1	-	
LOS ANGELES CO SCHOOLS REGIONALIZED BUS SERVICES							
CORP (GLENDALE UNIFIED SCHOOL DISTRICT) 12	-	-	-	5,000,000	1	•	
LOS ANGELES CO SCHOOLS REGIONALIZED BUS SERVICES							
CORP (LONG BEACH UNIFIED SCHOOL DISTRICT) 12	-	-	•	5,000,000	1	-	
LOS ANGELES COUNTY	•	• -		101,118,888	2	100,000,000	1
LOS ANGELES COUNTY CAPITAL ASSET LEASING CORP	-	•	16,970,000	1 -		•	
LOS ANGELES COUNTY CFD NO 1	-	•	-	•		•	
LOS ANGELES COUNTY CFD NO 2	-	-	-	•		-	
LOS ANGELES COUNTY HEALTH FACILITIES AUTHORITY	-	-	116,315,000	1 -		-	
LOS ANGELES COUNTY HOUSING AUTHORITY	•	-	-	-		-	
LOS ANGELES COUNTY INDUSTRIAL DEVELOPMENT AUTHORITY	-	-	-	-		-	
LOS ANGELES COUNTY TRANSPORTATION COMMISSION	-	-	-	•		-	
LOS ANGELES DEPARTMENT OF WATER AND POWER	-	•	•	-		-	
						•	

<u>ISSUER</u> <u>C</u>	NOTES AND OMMERCIAL PAPER		GENERAL OBLIGATION BONDS	LIMITED TAX OBLIGATION BONDS	REVENUE BONDS PUBLIC ENTERPRISE	CONDUIT REVENUE BONDS PRIVATE OBLIGOR
LOS ANGELES HARBOR DEPARTMENT	-		-	•	138,830,000	1 -
LOS ANGELES INDUSTRIAL DEVELOPMENT AUTHORITY	-		•	-	±	3,500,000 1
LOS ANGELES UNIFIED SCHOOL DISTRICT	-		-	-	•	-
MANHATTAN BEACH CITY SCHOOL DISTRICT (LOS ANGELES	со					
SCHOOL AND COMMUNITY COLLEGE DISTRICTS) 12	1,500,000	1	•	-	-	•
MAYWOOD	250,000	1	-	-	•	-
MONTEBELLO	4,200,000	1	-	•	-	<u>-</u>
PALMDALE	-		•	-	'-	25,554,900 1
PALMDALE SCHOOL DISTRICT	-		=	•	7.	-
PALOS VERDES PENINSULA UNIFIED SCHOOL DISTRICT	4,800,000	1	-	-	-	•
PARAMOUNT HOUSING AUTHORITY	-		-	-	•	28,500,000 1
PASADENA	-		=	-	•	5,455,000 1
POMONA	-		-	-	-	24,700,000 1
POMONA PUBLIC FINANCE AUTHORITY	71,585,000	1	-	-	•	•
QUARTZ HILL WATER DISTRICT CFD NO 1	-		-	3,500,000	1 -	-
REDONDO BEACH CITY SCHOOL DISTRICT (LOS ANGELES CO						
SCHOOL AND COMMUNITY COLLEGE DISTRICTS) 12	2,000,000	1	•	-	-	-
REGIONAL AIRPORTS IMPROVEMENT CORPORATION	-		-	-	•	36,500,000 1
ROWLAND UNIFIED SCHOOL DISTRICT (LOS ANGELES CO						
SCHOOL AND COMMUNITY COLLEGE DISTRICTS) 12	5,000,000	1	-	•	•	-
SAN DIMAS	-		-	-	-	5,670,000 1
SAN DIMAS REDEVELOPMENT AGENCY	-		-	-	-	=
SAN FERNANDO	-		•	-	-	-
SANTA MONICA COMMUNITY COLLEGE DISTRICT	-		-	-	-	-
SANTA MONICA REDEVELOPMENT AGENCY	•		-	•	•	-
SANTA MONICA-MALIBU UNIFIED SCHOOL DISTRICT (LOS					,	
ANGELES CO SCHOOL AND COMMUNITY COLLEGE DISTRICTS)	4,000,000	1	-	-	-	-
SIERRA MADRE FINANCING AUTHORITY	-		-	•	•	-

<u>ISSUER</u>	SPECIAL ASSESSMENT BONDS		TAX ALLOCATION BONDS		BLIC LEASE REVENUE/ OTHER BONDS	CERTIFICATES OF PARTICIPATION/ LEASES		OTHER
LOS ANGELES HARBOR DEPARTMENT	-		-		-	-		. •
LOS ANGELES INDUSTRIAL DEVELOPMENT AUTHORITY	•		-		-	-		-
LOS ANGELES UNIFIED SCHOOL DISTRICT	-		•		-	43,830,000	1	-
MANHATTAN BEACH CITY SCHOOL DISTRICT (LOS ANGELES CO								
SCHOOL AND COMMUNITY COLLEGE DISTRICTS) 12	-		-		-	-		-
MAYWOOD	-		-		-	•		-
MONTEBELLO	-		-		-	-		-
PALMDALE	-		-		-	-		-
PALMDALE SCHOOL DISTRICT	-		-		•	1,925,000	1	-
PALOS VERDES PENINSULA UNIFIED SCHOOL DISTRICT	-		-		-	-		-
PARAMOUNT HOUSING AUTHORITY			-		-	•		-
PASADENA	-		•		-	26,505,000	2	-
POHONA	10,400,000	1	-		-	•		-
POMONA PUBLIC FINANCE AUTHORITY	-		-		-	-		-
QUARTZ HILL WATER DISTRICT CFD NO 1	-		•		-	-		-
REDONDO BEACH CITY SCHOOL DISTRICT (LOS ANGELES CO								
SCHOOL AND COMMUNITY COLLEGE DISTRICTS) 12	-		-		-	-		-
REGIONAL AIRPORTS IMPROVEMENT CORPORATION	-		-		-	•		-
ROWLAND UNIFIED SCHOOL DISTRICT (LOS ANGELES CO								
SCHOOL AND COMMUNITY COLLEGE DISTRICTS) 12	-		-		•	-		-
SAN DIMAS	-		•		-	-		-
SAN DIMAS REDEVELOPMENT AGENCY	-		-		-	6,175,000	1	-
SAN FERNANDO	2,506,957	1	-		-	•		•
SANTA MONICA COMMUNITY COLLEGE DISTRICT	-		-		-	12,815,000	1	-
SANTA MONICA REDEVELOPMENT AGENCY	-		8,775,000	2	•	-		•
SANTA MONICA-MALIBU UNIFIED SCHOOL DISTRICT (LOS								
ANGELES CO SCHOOL AND COMMUNITY COLLEGE DISTRICTS) 12	-		•		-	-		-
SIERRA MADRE FINANCING AUTHORITY	•		•		8,410,000	1 -		-

ISSUER COMM	NOTES AND ERCIAL PAPER		GENERAL OBLIGATION BONDS	LIMITED TAX OBLIGATION BONDS	REVENUE BONDS PUBLIC ENTERPRISE	CONDUIT REVENUE BONDS PRIVATE OBLIGOR
SOUTH BAY UNION HIGH SCHOOL DISTRICT (LOS ANGELES CO SCHOOL AND COMMUNITY COLLEGE DISTRICTS) 12 SOUTH BAY UNION HIGH SCHOOL DISTRICT (LOS ANGELES	3,000,000	1	-	-		
CO SCHOOL AND COMMUNITY COLLEGE DISTRICTS 12 SOUTH PASADENA UNIFIED SCHOOL DISTRICT (LOS ANGELES	2,000,000	1	•	•	•	-
CO SCHOOL AND COMMUNITY COLLEGE DISTRICTS) 12 SOUTH PASADENA UNIFIED SCHOOL DISTRICT (LOS ANGELES	1,400,000	1	•	•	-	-
CO SCHOOL AND COMMUNITY COLLEGE DISTRICTS) 12	1,400,000	1	-	-	-	•
SOUTHERN CALIFORNIA RAPID TRANSIT DISTRICT	58,000,000	1	•	•	-	-
WALNUT IMPROVEMENT AGENCY	_		-	-	•	•
WALNUT IMPROVEMENT AGENCY INDUSTRIAL DEVELOPMENT						
AUTHORITY	-		-	•	-	1,200,000 1
WALNUT VALLEY WATER DISTRICT	-		-	•	-	•
WEST COVINA REDEVELOPMENT AGENCY	-		•	-	-	- ,
WEST COVINA UNIFIED SCHOOL DISTRICT	3,500,000	1	•	-	-	-
WESTLAKE VILLAGE	-		-	•	-	•
WHITTIER UNION HIGH SCHOOL DISTRICT (LOS ANGELES CO						
SCHOOL AND COMMUNITY COLLEGE DISTRICTS) 12	5,000,000	1	-	`-	-	-
WILLIAM S HART UNION HIGH SCHOOL DISTRICT CFD NO 87-1	-		-	4,450,000 1	-	-
MADERA COUNTY						
MADERA COUNTY CHOWCHILLA UNION HIGH SCHOOL DISTRICT	_		-	-	•	•
COARSEGULD UNION SCHOOL DISTRICT	_		1,000,000	1 -	•	-
MADERA COUNTY			,,	•	207,600	2 -
MADERA COUNTY BOARD OF EDUCATION	5,000,000	2	-	•	-	

ISSUER	SPECIAL ASSESSMENT BONDS	TAX ALLOCATION BONDS	PUBLIC LEASE REVENUE/ OTHER BONDS	CERTIFICATES OF PARTICIPATION/ LEASES	OTHER
SOUTH BAY UNION HIGH SCHOOL DISTRICT (LOS ANGELES					
CO SCHOOL AND COMMUNITY COLLEGE DISTRICTS) 12	-	-	-	•	• •
SOUTH BAY UNION HIGH SCHOOL DISTRICT (LOS ANGELES					
CO SCHOOL AND COMMUNITY COLLEGE DISTRICTS) 12	-	-	-	•	•
SOUTH PASADENA UNIFIED SCHOOL DISTRICT (LOS ANGELES					
CO SCHOOL AND COMMUNITY COLLEGE DISTRICTS) 12	-	•	-	•	•
SOUTH PASADENA UNIFIED SCHOOL DISTRICT (LOS ANGELES					
CO SCHOOL AND COMMUNITY COLLEGE DISTRICTS) 12	-	•	•	-	•
SOUTHERN CALIFORNIA RAPID TRANSIT DISTRICT	=	•	-	•	-
WALNUT IMPROVEMENT AGENCY	-	25,500,000	1 -	-	•
WALNUT IMPROVEMENT AGENCY INDUSTRIAL DEVELOPMENT					
AUTHORITY	-	-	•	•	-
WALNUT VALLEY WATER DISTRICT	•	-	-	4,450,000 1	-
WEST COVINA REDEVELOPMENT AGENCY	-	•	7,750,000	1 -	-
WEST COVINA UNIFIED SCHOOL DISTRICT	-	-	-`	•	-
WESTLAKE VILLAGE	1,117,989	1 -	-	-	•
WHITTIER UNION HIGH SCHOOL DISTRICT (LOS ANGELES CO					
SCHOOL AND COMMUNITY COLLEGE DISTRICTS) 12	•	-	•	-	-
WILLIAM S HART UNION HIGH SCHOOL DISTRICT CFD NO 87-	1 -	•	•	-	-
MADERA COUNTY					
CHOWCHILLA UNION HIGH SCHOOL DISTRICT	-	•	-	1,300,000 1	-
COARSEGOLD UNION SCHOOL DISTRICT	•	-	•	•	•
MADERA COUNTY	-	•	•	•	•
MADERA COUNTY BOARD OF EDUCATION			-	•	-

<u>1ssuer</u>	NOTES AND		GENERAL OBLIGATION BONDS		CBLIGATION BONDS	REVENUE BONDS PUBLICENTERPRISE	CONDUIT REVENUE BONDS PRIVATE OBLIGOR
MARIN COUNTY							
NOVATO	-		-		•	•	•
MENDOCINO COUNTY							
MENDOCINO COUNTY	5,000,000	1	-		-	•	-
UKIAH UNIFIED SCHOOL DISTRICT	-		-		-	•	-
WILLITS INDUSTRIAL DEVELOPMENT AUTHORITY	•		•		-	-	8,300,000 1
MERCED COUNTY							
MERCED COUNTY (COUNTY SUPERVISORS ASSOCIATION	1,500,000	1	-		-	-	-
OF CALIFORNIA) ¹²	•		-		-	•	•
MONO COUNTY		•					
MAMMOTH COUNTY WATER DISTRICT	-		-		-		-
MAMMOTH LAKES -	•		-		-	•	-
MAMMOTH UNIFIED SCHOOL DISTRICT	-		3,000,000	1	*	-	
MONTEREY COUNTY							
CARMEL UNIFIED SCHOOL DISTRICT	1,600,000	1	-		-	•	-
CARMEL-BY-THE-SEA	-		-		-	-	
MARINA REDEVELOPMENT AGENCY	-		•		-	-	-
MID CARMEL VALLEY FIRE PROTECTION DISTRICT	-		•		i .	-	•
MONTEREY COUNTY	-		-		-	-	•
MONTEREY PENINSULA UNIFIED SCHOOL DISTRICT	5,000,000	1	-		-	•	-
SALINAS	15,900,000	1	-		•	•	-
SALINAS UNION HIGH SCHOOL DISTRICT	2,350,000	1	-		-	•	. •
SEASIDE REDEVELOPMENT AGENCY	-		-		-	-	•

<u>1ssuer</u>	SPECIAL ASSESSMENT BONDS		TAX ALLOCATION BONDS		IC LEASE REVENUE/ HER BONDS	CERTIFICATES OF PARTICIPATION/ LEASES		OTHER
MARIN COUNTY								
NOVATO	1,440,000	1	•		-	-		-
MENDOCINO COUNTY								
MENDOCINO COUNTY	-		-		-	5,000,000	1	-
UKIAH UNIFIED SCHOOL DISTRICT			-		-	4,920,000	1	-
WILLITS INDUSTRIAL DEVELOPMENT AUTHORITY	-		•		•	-		-
MERCED COUNTY								
MERCED	_		-		_	1,900,000	1	•
MERCED COUNTY (COUNTY SUPERVISORS ASSOCIATION						• •		
OF CALIFORNIA) 12	-		-		•	-		-
MONO COUNTY								
MAMMOTH COUNTY WATER DISTRICT	-		<u>-</u> '		-	3,396,944	1	-
MAMMOTH LAKES	•		-		•	468,000	1	-
MAMMOTH UNIFIED SCHOOL DISTRICT	-		-		-	-		- '
MONTEREY COUNTY								
CARMEL UNIFIED SCHOOL DISTRICT	-		-		_	-		-
CARMEL-BY-THE-SEA	-		-		-	2,992,000	2	-
MARINA REDEVELOPMENT AGENCY	-		-		-	5,000,000	2	-
MID CARMEL VALLEY FIRE PROTECTION DISTRICT	-		•		-	600,000	1	-
MONTEREY COUNTY	2,505,065	1	-		-	•		•
MONTEREY PENINSULA UNIFIED SCHOOL DISTRICT	•		-		-	•		-
SALINAS	579,747	2	-		-	-		-
SALINAS UNION HIGH SCHOOL DISTRICT	-		-		-	-		-
SEASIDE REDEVELOPMENT AGENCY	-		3,300,000	1	-	-		•

ISSUER	NOTES AND	•	GENERAL OBLIGATION BONDS		UMITED TAX OBLIGATION BONDS	REVENUE BONDS PUBLIC ENTERPRISE	CONDUIT REVENUE BONDS PRIVATE OBLIGOR
NAPA COUNTY							
NAPA COUNTY	•		-		•	-	-
NEVADA COUNTY							
GRASS VALLEY	-		-		•	-	
NEVADA COUNTY	•		-		-	-	•
					- ,		
ORANGE COUNTY							
ANAHEIM	34,700,000	3	-			5,800,000	1
ANAHEIM HOUSING AUTHORITY	-		-		-	•	26,000,000 1
BREA CFD NO 1988-1	-		-		3,000,000	1 -	•
BREA PUBLIC FINANCING AUTHORITY	•		-		-	•	•
BREA-OLINDA UNIFIED SCHOOL DISTRICT	2,100,000	1	•		-	-	=
BUENA PARK COMMUNITY REDEVELOPMENT AGENCY	• .		-		-	-	•
COAST COMMUNITY COLLEGE DISTRICT	7,000,000	1	-		-	-	•
COMMUNITY CENTER AUTHORITY	•		-		-	-	-
COSTA MESA CITY HALL AND PUBLIC SAFETY							
FACILITIES INC	•		-		•	-	•
FULLERTON SCHOOL DISTRICT	3,000,000	1	-		•	-	•
HUNTINGTON BEACH	5,000,000	1	-		-	•	-
HUNTINGTON BEACH CITY SCHOOL DISTRICT (ORANGE CO							
SCHOOL DISTRICTS) 12	2,000,000	1	-		•	•	•
HUNTINGTON BEACH PUBLIC FINANCING AUTHORITY	-		•		-	-	•
HUNTINGTON BEACH UNION HIGH SCHOOL DISTRICT	5,000,000	1	-		-	-	•
IRVINE	-		-		•	-	1,790,000 1
IRVINE RANCH WATER DISTRICT	6,000,000	1	20,000,000	3	-	•	-
IRVINE RANCH WATER DISTRICT JOINT POWERS AGENCY	2 .		-		-	900,000,000	2 -
IRVINE UNIFIED SCHOOL DISTRICT	6,500,000	1	•		•	-	•

<u>I SSUER</u>	SPECIAL ASSESSMENT BONDS		TAX ALLOCATION BONDS	PUBLIC LEASE REVENUE/ OTHER BONDS		PARTICIPATION/ LEASES		OTHER
<u>Napa county</u>							٠	
NAPA COUNTY .	2,605,714	1	•	•		-		-
NEVADA COUNTY								
GRASS VALLEY	3,040,000	2	-	-		-		-
NEVADA COUNTY	76,130	1	-	-		-		-
ORANGE_COUNTY								
ANAHEIM	•		•	-		86,500,000	2	
ANAHEIM HOUSING AUTHORITY	-		-	-		-		-
BREA CFD NO 1988-1	-		2	-		•		-
BREA PUBLIC FINANCING AUTHORITY	-		-	14,500,000	1	-		-
BREA-OLINDA UNIFIED SCHOOL DISTRICT	-		-	-		•		-
BUENA PARK COMMUNITY REDEVELOPMENT AGENCY	-		7,305,000	2 -		•		-
COAST COMMUNITY COLLEGE DISTRICT	-		-	-		-		-
COMMUNITY CENTER AUTHORITY	-		-	64,635,000	1	-		-
COSTA MESA CITY HALL AND PUBLIC SAFETY								
FACILITIES INC	-		•	17,000,000	1	-		•
FULLERTON SCHOOL DISTRICT	-		•	-		-		•
HUNTINGTON BEACH	-		-	•		-		-
HUNTINGTON BEACH CITY SCHOOL DISTRICT (ORANGE CO								
SCHOOL DISTRICTS) 12	-		-	-		•		-
HUNTINGTON BEACH PUBLIC FINANCING AUTHORITY	-		26,775,000	1 -		-		-
HUNTINGTON BEACH UNION HIGH SCHOOL DISTRICT	-		•	-		-		-
IRVINE	•		•	-		-		•
IRVINE RANCH WATER DISTRICT	-		-	•		-		-
IRVINE RANCH WATER DISTRICT JOINT POWERS AGENCY 12	-		-	-		-		-
IRVINE UNIFIED SCHOOL DISTRICT	•		-	-		•		-

ISSUER	NOTES AND COMMERCIAL PAPER		GENERAL OBLIGATION BONDS	LIMITED TAX OBLIGATION BONDS	İ	REVENUE BONDS PUBLIC ENTERPRISE	CONDUIT REVENUE BONDS PRIVATE OBLIGOR
IRVINE UNIFIED SCHOOL DISTRICT CFD NO 85-1	3,135,000	1	_	<u>-</u>		_	•
IRVINE UNIFIED SCHOOL DISTRICT CFD NO 86-1	-	•	_	26,850,000	1	•	•
	3,400,000	1	-	20,050,000	•	_	-
LA HABRA LA HABRA CITY SCHOOL DISTRICT	1,200,000	1	_	-		_	-
LA PALMA COMMUNITY DEVELOPMENT COMMISSION	-	•	-	-		-	•
LAGUNA BEACH UNIFIED SCHOOL DISTRICT	1,100,000	1	-			_	-
LOCAL GOVERNMENT FINANCE AUTHORITY (FULLERTON)		•	_	-		_	•
MESA CONSOLIDATED WATER DISTRICT	_		<u>-</u>	•		•	-
MOULTON NIGUEL WATER DISTRICT			30,350,000	3 -		_	-
NEWPORT BEACH	-		-			-	-
NEWPORT-MESA UNIFIED SCHOOL DISTRICT	10,000,000	1	_	•		-	-
OCEAN VIEW SCHOOL DISTRICT (ORANGE CO SCHOOL	10,000,000	·					
DISTRICTS) 12	2,000,000	1	-	-		-	•
ORANGE COUNTY	22,000,000	1	_			=	48,837,745 2
ORANGE COUNTY BOARD OF EDUCATION	5,000,000	1	-			-	-
ORANGE COUNTY CFD NO 86-1		•	_	17,255,000	1	-	•
ORANGE COUNTY CFD NO 87-1	-		-	7,085,000		-	-
ORANGE COUNTY CFD NO 87-2	_		•	15,585,000		-	<u>-</u> '
ORANGE COUNTY CFD NO 87-3	-		•	15,840,000		-	
ORANGE COUNTY CFD NO 87-4	•		-	8,785,000		-	•
ORANGE COUNTY CFD NO 87-5A	•		-	8,250,000		-	-
ORANGE COUNTY CFD NO 88-1	-		_	93,685,000	1	-	-
ORANGE REDEVELOPMENT AGENCY	33,000,000	4	-	•		-	_
ORANGE UNIFIED SCHOOL DISTRICT	4,300,000	1	•			-	•
RANCHO SANTIAGO COMMUNITY COLLEGE DISTRICT	3,600,000	1		-		-	•
SADDLEBACK COMMUNITY COLLEGE DISTRICT	4,600,000	1	-	=		-	•
SADDLEBACK VALLEY UNIFIED SCHOOL DISTRICT	5,000,000	1	_			-	
SAN CLEMENTE	-	-	-	-		-	•

ISSUER	SPECIAL ASSESSMENT BONDS	TAX ALLOCATION BONDS	PUBLIC LEASE REVENUE/ OTHER BONDS	CERTIFICATES OF PARTICIPATION/ LEASES	OTHER
TOURISE ABUSES COURSE DISTRICT FOR UP OF 1					
IRVINE UNIFIED SCHOOL DISTRICT CFD NO 85-1	•	-	•	-	•
IRVINE UNIFIED SCHOOL DISTRICT CFD NO 86-1	-	•	•	•	-
LA HABRA	-	-	-	-	-
LA HABRA CITY SCHOOL DISTRICT	-	-	•	•	•
LA PALMA COMMUNITY DEVELOPMENT COMMISSION	-	4,950,000	1 -	-	-
LAGUNA BEACH UNIFIED SCHOOL DISTRICT	-	•	-	-	•
LOCAL GOVERNMENT FINANCE AUTHORITY (FULLERTON) 12	-	-	11,000,000	1 .	-
MESA CONSOLIDATED WATER DISTRICT	-	•	-	16,855,000 1	-
MOULTON NIGUEL WATER DISTRICT	-	-	•	•	-
NEWPORT BEACH	-	•	-	700,000 1	-
NEWPORT-MESA UNIFIED SCHOOL DISTRICT	-	-	•	•	•
OCEAN VIEW SCHOOL DISTRICT (ORANGE CO SCHOOL					
DISTRICTS) ¹²	-	•	-	-	•
ORANGE COUNTY	165,705,000	1 -	•	88,435,000 1	-
ORANGE COUNTY BOARD OF EDUCATION	-	•	•	•	-
ORANGE COUNTY CFD NO 86-1	•	•	-	-	-
ORANGE COUNTY CFD NO 87-1	•	-	-	•	-
ORANGE COUNTY CFD NO 87-2	-	-	•	-	-
ORANGE COUNTY CFD NO 87-3	-	-	•		-
ORANGE COUNTY CFD NO 87-4	-	•	-	-	•
ORANGE COUNTY CFD NO 87-5A	-	•	-	-	-
ORANGE COUNTY CFD NO 88-1	-	-	-	-	-
ORANGE REDEVELOPMENT AGENCY	-	-	•	•	-
ORANGE UNIFIED SCHOOL DISTRICT	-	•	•	-	-
RANCHO SANTIAGO COMMUNITY COLLEGE DISTRICT	-	•	-	-	-
SADDLEBACK COMMUNITY COLLEGE DISTRICT	•	••	-	-	•
SADDLEBACK VALLEY UNIFIED SCHOOL DISTRICT	-	-	-	•	-
SAN CLEMENTE	32,411,317	1 -	-	-	-

_										
	ISSUER	NOTES AND COMMERCIAL PAPER		GENERAL OBLIGATION BONDS		LIMITED TAX OBLIGATION BONDS		REVENUE BONDS PUBLIC ENTERPRISE	CONDUIT REVENUE BONDS PRIVATE OBLIGOR	
	SANTA ANA INDUSTRIAL DEVELOPMENT AUTHORITY	•				-		-	6,500,000	1
	SANTA ANA MOUNTAINS COUNTY WATER DISTRICT	•		205,000	1			-	-	
	SANTA ANA MOUNTAINS COUNTY WATER DISTRICT CFD NO	8 -		-		4,370,000	1	•	-	
	SANTA ANA MOUNTAINS COUNTY WATER DISTRICT CFD NO	7 -		•		17,300,000	1	•	•	
	SANTA MARGARITA WATER DISTRICT	16,000,000	1	59,350,000	5	-		-	• -	
	SEAL BEACH	2,200,000	1	•		•		•	-	
	TUSTIN	-		•		-		•	•	
	TUSTIN UNIFIED SCHOOL DISTRICT	4,500,000	1	-		-		-	-	
	WESTMINSTER REDEVELOPMENT AGENCY	4,250,000	1	•		•		-	•	
	WESTMINSTER SCHOOL DISTRICT	3,200,000	1	•		-		•	-	
	PLACER COUNTY									
	AUBURN INDUSTRIAL DEVELOR HENT AUTHORITY	.		-		-		-	3,500,000	1
	NEWCASTLE SCHOOL DISTRICT	-		700,000	1	-		-	-	
	NORTH TAHOE PUBLIC UTILITY DISTRICT	•		-		-		-	•	
	PLACER COUNTY	2,800,000	1	•		-		-	-	
	PLACER COUNTY WATER AGENCY	-		-		-		-	-	
	PLACER UNION HIGH SCHOOL DISTRICT	2,000,000	1	-		-		-	-	
	ROCKLIN	-		-		-		-	-	
	ROSEVILLE	•		-		-		-	-	
	ROSEVILLE NORTHEAST CFD NO 1	-		•		27,375,000	1	-	-	
	PLUMAS COUNTY									
	PLUMAS UNIFIED SCHOOL DISTRICT	-		1,350,000	1	•		-	-	
	RIVERSIDE COUNTY									
	BLYTHE	•		•		-		-	. •	
	CATHEDRAL CITY	-		-		-		-	-	

	SPECIAL ASSESSMENT		TAX ALLOCATION	PUBLIC LEASE REVENUE/	CERTIFICATES OF PARTICIPATION/		
					LEASES		OTHER
ISSUER	BONDS		BONDS	OTHER BONDS	LEAGES		UIREK
SANTA ANA INDUSTRIAL DEVELOPMENT AUTHORITY	-		-	-	-		-
SANTA ANA MOUNTAINS COUNTY WATER DISTRICT	-		-	•	10,825,000	1	-
SANTA ANA MOUNTAINS COUNTY WATER DISTRICT CFD NO 8	-		-	•	-		-
SANTA ANA MOUNTAINS COUNTY WATER DISTRICT CFD NO 7	-		-	-	•		-
SANTA MARGARITA WATER DISTRICT	-		-	-	-		•
SEAL BEACH	-		-	-	•		-
TUSTIN	81,400,000	1	-	•	-		•
TUSTIN UNIFIED SCHOOL DISTRICT	-		•	-	•		-
WESTMINSTER REDEVELOPMENT AGENCY	-		-	-	•		-
WESTMINSTER SCHOOL DISTRICT	-		-	•	-		-
PLACER COUNTY							
AUBURN INDUSTRIAL DEVELOPMENT AUTHORITY	-		-	-	-		-
NEWCASTLE SCHOOL DISTRICT	-		-	-	•		-
NORTH TAHOE PUBLIC UTILITY DISTRICT	-		-	-	4,140,000	1	-
PLACER COUNTY	121,446	2	-	-	-		-
PLACER COUNTY WATER AGENCY	•		-	-	14,385,000	1	-
PLACER UNION HIGH SCHOOL DISTRICT	-		-	-	•		-
ROCKLIN	7,125,206	1	-	•	-		-
ROSEVILLE	7,710,581	4	-	-	-		-
ROSEVILLE NORTHEAST CFD NO 1	•		•	-	-		-
PLUMAS COUNTY							
PLUMAS UNIFIED SCHOOL DISTRICT	-		-	-	-		-
RIVERSIDE COUNTY							
BLYTHE	-		•	-	215,135	1	-
CATHEDRAL CITY	14,494,260	2		-	-		-

				GENERAL		LIMITED TAX	ı	REVENUE BONDS	CO	NDUIT REVENUE	
		NOTES AND		OBLIGATION		OBLIGATION		PUBLIC		BONDS	
	ISSUER	COMMERCIAL PAPER		BONDS		BONDS	-	ENTERPRISE	PR	IVATE OBLIGOR	
	COACHELLA REDEVELOPMENT AGENCY	3,415,000	3	•		•		•		-	
	COACHELLA VALLEY UNIFIED SCHOOL DISTRICT	2,000,000	1	-		-		-		-	
	CORONA	-		7,390,000	1	-		-		-	
	DESERT SANDS UNIFIED SCHOOL DISTRICT	2,700,000	1	•		•		٠		-	
	EASTERN MUNICIPAL WATER DISTRICT	-		•		•		-		-	
	HEMET HOUSING AUTHORITY	-		-		-		-		8,500,000	1
	HEMET UNIFIED SCHOOL DISTRICT	4,400,000	1	•		*		•		-	
	HEMET VALLEY HOSPITAL DISTRICT	-		-		-		37,695,000	1	•	
	INDIO	-		-		-		-		8,500,000	1
	JURUPA COMMUNITY SERVICES DISTRICT	-		500,000	1	•		•		•	
٠	LAKE ELSINORE	-		-		-		-		-	
	LAKE ELSINORE SCHOOL DISTRICT	2,400,000	1	-		-		-		<u>-</u>	
	MENIFEE UNION SCHOOL DISTRICT	-		-		-		-		-	
	MORENO VALLEY	-		-		•		-		-	
	MORENO VALLEY CFD NO 87-1	-		-		9,000,000	1	-		-	
	MORENO VALLEY UNIFIED SCHOOL DISTRICT	-		3,105,000	1	-		-		-	
	MURRIETA COUNTY WATER DISTRICT CFD NO 88-1	-		-		1,975,000	1	•		•	
	MURRIETA FIRE PROTECTION DISTRICT	-		-		-		-		-	
	PALM DESERT	-		-		-		-		-	
	PALM DESERT REDEVELOPMENT AGENCY	-		-		•		-		-	
	PALM SPRINGS	•		•		•		•		•	
	PALM SPRINGS UNIFIED SCHOOL DISTRICT	4,400,000	1	•		-		•		-	
	PALO VERDE UNIFIED SCHOOL DISTRICT	2,000,000	1	-		-		•		-	
	PERRIS	-		•		-		-		34,999,893	2
	PERRIS CFD NO 88-1	-		-		6,420,000	1	-		•	
	PERRIS CFD NO 88-2	-		-		11,150,000	1	-		•	
	PERRIS REDEVELOPMENT AGENCY	-		•		-		•		-	
	PERRIS UNION HIGH SCHOOL DISTRICT CFD NO 87-1	-		-		17,000,000	1	-		-	

ISSUER	SPECIAL ASSESSMENT BONDS		TAX ALLOCATION BONDS		PUBLIC LEASE REVENUE/ OTHER BONDS	CERTIFICATES OF PARTICIPATION/ LEASES		<u>other</u>
COACHELLA REDEVELOPMENT AGENCY	-		1,500,000	1	•	-		
COACHELLA VALLEY UNIFIED SCHOOL DISTRICT	- ,				-	-		-
CORONA	51,507,630	3	-			35,000,000	1	-
DESERT SANDS UNIFIED SCHOOL DISTRICT	-		-		-	5,920,000	1	-
EASTERN MUNICIPAL WATER DISTRICT	6,068,799	1	-		•	39,650,000	1	-
HEMET HOUSING AUTHORITY	-		-		•	-		-
HEMET UNIFIED SCHOOL DISTRICT	-		-		-	•		-
HEMET VALLEY HOSPITAL DISTRICT	-		-		-	-		-
INDIO	-		-		-	•		•
JURUPA COMMUNITY SERVICES DISTRICT	-		-			-		-
LAKE ELSINORE	1,543,149	1	-		-	-		-
LAKE ELSINORE SCHOOL DISTRICT	-		-		•	•		-
MENIFEE UNION SCHOOL DISTRICT	-		-		-	2,575,000	1	-
MORENO VALLEY	6,858,539	1	-		-	-		-
MORENO VALLEY CFD NO 87-1	-		-		•	•		-
MORENO VALLEY UNIFIED SCHOOL DISTRICT	-		-		•	-		-
MURRIETA COUNTY WATER DISTRICT CFD NO 88-1	.		-		•	•		-
MURRIETA FIRE PROTECTION DISTRICT	-		-		•	3,730,000	1	•
PALM DESERT	12,410,123	2	-		-	•		•
PALM DESERT REDEVELOPMENT AGENCY	٠		7,800,000	1	-	-		-
PALM SPRINGS	•		-		-	37,995,000	1.	•
PALM SPRINGS UNIFIED SCHOOL DISTRICT	-		-		-	•		•
PALO VERDE UNIFIED SCHOOL DISTRICT	-		-		•	•		•
PERRIS	-		-		-	•		-
PERRIS CFD NO 88-1	-		-		•	-		-
PERRIS CFD NO 88-2	-		-		-	-		-
PERRIS REDEVELOPMENT AGENCY	-		11,385,000	1	-	-		-
PERRIS UNION HIGH SCHOOL DISTRICT CFD NO 87-1	-		-		•	•		-

RIVERSIDE COUNTY CFD NO 84-2 RIVERSIDE COUNTY CFD NO 85-2 RIVERSIDE COUNTY CFD NO 85-1	ISSUER	NOTES AND		GENERAL OBLIGATION BONDS	LIMITED TAX OBLIGATION BONDS		REVENUE BONDS PUBLIC ENTERPRISE		NDUIT REVENUE BONDS IVATE OBLIGOR	
RANCHO CALIFORNIA WATER DISTRICT RANCHO MIRAGE RANCHO MIRAGE REDEVELOPMENT AGENCY 5,120,000 1	PINE COVE COUNTY WATER DISTRICT	-		-	-		-		•	
RANCHO MIRAGE RANCHO MIRAGE REDEVELOPMENT AGENCY \$ 5,120,000 1	PINYON PINES COUNTY WATER DISTRICT	25,775	1	•	-		•		-	
RANCHO MIRAGE REDEVELOPMENT AGENCY RIVERSIDE	RANCHO CALIFORNIA WATER DISTRICT	9,250,000	1		•		-		-	
RIVERSIDE COUNTY CFD NO 84-2 RIVERSIDE COUNTY CFD NO 84-2 RIVERSIDE COUNTY CFD NO 85-1 RIVERSIDE COUNTY FLOOD CONTROL AND WATER CONSERVATION DISTRICT RIVERSIDE COUNTY HOUSING AUTHORITY RIVERSIDE COUNTY HOUSING AUTHORITY RIVERSIDE COUNTY HOUSING AUTHORITY RIVERSIDE COUNTY HOUSING AUTHORITY RIVERSIDE PUBLIC FINANCING AUTHORITY RIVERSIDE UNIFIED SCHOOL DISTRICT RIVERSIDE UNIFIED SCHOOL DISTRICT CFD NO 1 RIVERSIDE UNIFIED SCHOOL DISTRICT CFD NO 87-1 SACRAMENTO COUNTY FOLSOM FOLSOM PUBLIC FINANCING AUTHORITY FOLSOM FOLSOM PUBLIC FINANCING AUTHORITY RIVERSIDE UNIFIED SCHOOL DISTRICT CFD NO 1 RIVERSIDE UNIFIED SCHOOL DISTRICT CFD NO 1 RIVERSIDE UNIFIED SCHOOL DISTRICT CFD NO 87-1 RIVERSIDE UNIFIED SCHOOL DISTRICT CFD NO 1 RIVERSIDE UNIFIED SCHOOL DISTRICT CFD NO 1 RIVERSIDE UNIFIED SCHOOL DISTRICT CFD NO 87-1 RIVERSIDE UNIFIED SCHOOL DISTRICT CFD NO 1 RIVERSIDE COUNTY HOUSING AUTHORITY RIVERSIDE COUNTY HOUSING AUTHORITY RIVERSIDE COUNTY HOUS	RANCHO MIRAGE	-		•	-		-		-	
RIVERSIDE COUNTY CFD NO 84-2 RIVERSIDE COUNTY CFD NO 85-1 RIVERSIDE COUNTY CFD NO 85-2 RIVERSIDE COUNTY CFD NO 85-2 RIVERSIDE COUNTY FLOOD CONTROL AND WATER CONSERVATION DISTRICT RIVERSIDE COUNTY HOUSING AUTHORITY RIVERSIDE REDEVELOPMENT AGENCY RIVERSIDE UNIFIED SCHOOL DISTRICT RIVERSIDE UNIFIED SCHOOL DISTRICT RIVERSIDE WINFIED SCHOOL DISTRICT RIVERSIDE WINFIED SCHOOL DISTRICT RIVERSIDE WINFIED SCHOOL DISTRICT CFD NO 1 RIVERSIDE WINFIED SCHOOL DI	RANCHO MIRAGE REDEVELOPMENT AGENCY	5,120,000	1	•	-		•		-	
RIVERSIDE COUNTY CFD NO 84-2 RIVERSIDE COUNTY CFD NO 85-1 RIVERSIDE COUNTY CFD NO 85-2 RIVERSIDE COUNTY CFD NO 85-2 RIVERSIDE COUNTY CFD NO 85-2 RIVERSIDE COUNTY FLOOD CONTROL AND WATER CONSERVATION DISTRICT RIVERSIDE COUNTY HOUSING AUTHORITY RIVERSIDE COUNTY HOUSING AUTHORITY RIVERSIDE COUNTY INDUSTRIAL DEVELOPMENT AUTHORITY RIVERSIDE PUBLIC FINANCING AUTHORITY RIVERSIDE UNIFIED SCHOOL DISTRICT RIVERSIDE UNIFIED SCHOOL DISTRICT RIVERSIDE UNIFIED SCHOOL DISTRICT RIVERSIDE UNIFIED SCHOOL DISTRICT CFD NO 1 SAN JACINTO VAL VERDE SCHOOL DISTRICT CFD NO 87-1 SACRAMENTO COUNTY FOLSON FOLSON PUBLIC FINANCING AUTHORITY FOLSON SACRAMENTO COUNTY SACRAMENTO CITY UNIFIED SCHOOL DISTRICT CFD NO 1 CONTRACTOR COUNTY FOLSON SACRAMENTO CITY UNIFIED SCHOOL DISTRICT CFD NO 1 CONTRACTOR COUNTY FOLSON SACRAMENTO CITY UNIFIED SCHOOL DISTRICT CFD NO 1 CONTRACTOR COUNTY FOLSON SACRAMENTO CITY UNIFIED SCHOOL DISTRICT CFD NO 1 CONTRACTOR COUNTY FOLSON SACRAMENTO CITY UNIFIED SCHOOL DISTRICT CFD NO 1 CONTRACTOR COUNTY FOLSON SACRAMENTO CITY UNIFIED SCHOOL DISTRICT CFD NO 1 CONTRACTOR COUNTY FOLSON A RIVERSIDE COUNTY FOLSON SACRAMENTO CITY UNIFIED SCHOOL DISTRICT CFD NO 1 CONTRACTOR COUNTY FOLSON RIVERSIDE COUNTY FOLSON FOLSON SACRAMENTO CONTRACTOR COUNTY FOLSON A RIVERSIDE COUNTY FOLSON FOLSON SACRAMENTO CONTRACTOR COUNTY FOLSON CONTRACTOR COUNTY	RIVERSIDE	•		-	-		-		7,275,000	1
RIVERSIDE COUNTY CFD NO 85-1 6,080,000 2	RIVERSIDE COUNTY	73,000,000	1	•	-		-		48,499,542	2
RIVERSIDE COUNTY FLOOD CONTROL AND WATER CONSERVATION DISTRICT RIVERSIDE COUNTY HOUSING AUTHORITY RIVERSIDE COUNTY HOUSING AUTHORITY RIVERSIDE COUNTY HOUSING AUTHORITY RIVERSIDE PUBLIC FINANCING AUTHORITY RIVERSIDE PUBLIC FINANCING AUTHORITY RIVERSIDE WHIFIED SCHOOL DISTRICT RIVERSIDE UNIFIED SCHOOL DISTRICT RIVERSIDE WHIFIED SCHOOL DISTRICT RIVERSIDE WHIFIED SCHOOL DISTRICT CFD NO 1 RIVERSIDE WHIFIED SCHOOL DISTRICT CFD NO 87-1 SACRAMENTO COUNTY FOLSOM PUBLIC FINANCING AUTHORITY SACRAMENTO SACRAMENTO SACRAMENTO SACRAMENTO SACRAMENTO SACRAMENTO SACRAMENTO SACRAMENTO CITY UNIFIED SCHOOL DISTRICT CFD NO 1	RIVERSIDE COUNTY CFD NO 84-2	•		-	8,000,000	1	•		-	
RIVERSIDE COUNTY FLOOD CONTROL AND WATER CONSERVATION DISTRICT RIVERSIDE COUNTY HOUSING AUTHORITY RIVERSIDE COUNTY HOUSING AUTHORITY RIVERSIDE COUNTY INDUSTRIAL DEVELOPMENT AUTHORITY RIVERSIDE PUBLIC FINANCING AUTHORITY RIVERSIDE REDEVELOPMENT AGENCY RIVERSIDE UNIFIED SCHOOL DISTRICT RIVERSIDE UNIFIED SCHOOL DISTRICT RIVERSIDE UNIFIED SCHOOL DISTRICT CFD NO 1 SAN JACINTO VAL VERDE SCHOOL DISTRICT CFD NO 87-1 SACRAMENTO COUNTY FOLSOM FOLSOM PUBLIC FINANCING AUTHORITY GALT SACRAMENTO SACRAM	RIVERSIDE COUNTY CFD NO 85-1	•		-	6,080,000	2	-		•	
CONSERVATION DISTRICT RIVERSIDE COUNTY HOUSING AUTHORITY RIVERSIDE COUNTY INDUSTRIAL DEVELOPMENT AUTHORITY RIVERSIDE PUBLIC FINANCING AUTHORITY RIVERSIDE REDEVELOPMENT AGENCY RIVERSIDE UNIFIED SCHOOL DISTRICT RIVERSIDE UNIFIED SCHOOL DISTRICT CFD NO 1 RIVERSIDE UNIFIED SCHOOL DISTRICT CFD NO 1 SACRAMENTO COUNTY FOLSOM FOLSOM PUBLIC FINANCING AUTHORITY SACRAMENTO S	RIVERSIDE COUNTY CFD NO 85-2	-		•	20,000,000	1	-		-	
RIVERSIDE COUNTY HOUSING AUTHORITY 99,500,000 1 3,850,000 1 RIVERSIDE COUNTY INDUSTRIAL DEVELOPMENT AUTHORITY 7,730,000 4 RIVERSIDE PUBLIC FINANCING AUTHORITY	RIVERSIDE COUNTY FLOOD CONTROL AND WATER									
RIVERSIDE COUNTY INDUSTRIAL DEVELOPMENT AUTHORITY	CONSERVATION DISTRICT	•		-	-		-		-	
RIVERSIDE PUBLIC FINANCING AUTHORITY	RIVERSIDE COUNTY HOUSING AUTHORITY	-		٠	-		99,500,000	1	3,850,000	1
RIVERSIDE REDEVELOPMENT AGENCY	RIVERSIDE COUNTY INDUSTRIAL DEVELOPMENT AUTHORITY	1 -		-			-		7,730,000	4.
RIVERSIDE UNIFIED SCHOOL DISTRICT - 600,000 1	RIVERSIDE PUBLIC FINANCING AUTHORITY	•		-	•		-		-	
RIVERSIDE UNIFIED SCHOOL DISTRICT CFD NO 1 - 4,000,000 1	RIVERSIDE REDEVELOPMENT AGENCY	-		•	-		-		~	
SAN JACINTO VAL VERDE SCHOOL DISTRICT CFD NO 87-1 - 19,000,000 1	RIVERSIDE UNIFIED SCHOOL DISTRICT	-		600,000 1	-		•		-	
VAL VERDE SCHOOL DISTRICT CFD NO 87-1 - 19,000,000 1 - - SACRAMENTO COUNTY - <	RIVERSIDE UNIFIED SCHOOL DISTRICT CFD NO 1	-		-	4,000,000	1	-		-	
SACRAMENTO COUNTY FOLSOM -	SAN JACINTO	-		-	-		-		•	
FOLSOM	VAL VERDE SCHOOL DISTRICT CFD NO 87-1	-		-	19,000,000	1	-		-	
FOLSOM PUBLIC FINANCING AUTHORITY	SACRAMENTO COUNTY									
GALT	FOLSOM	•		-	-		-		•	
SACRAMENTO	FOLSOM PUBLIC FINANCING AUTHORITY	~		-	-		-		•	
SACRAMENTO CITY UNIFIED SCHOOL DISTRICT CFD NO 1 - 4,890,000 1	GALT	-		-	-		•		-	
• • • • • • • • • • • • • • • • • • • •	SACRAMENTO	-		•	-		•		-	
SACRAMENTO COUNTY 80,000,000 1 61,205,000 2	SACRAMENTO CITY UNIFIED SCHOOL DISTRICT CFD NO 1	-		•	4,890,000	1	• .		•	
	SACRAMENTO COUNTY	80,000,000	1	-	-	-	-		61,205,000	2

<u>I SSUER</u>	SPECIAL ASSESSMENT BONDS		TAX ALLOCATION BONDS		PUBLIC LEASE REVENUE/ OTHER BONDS	CERTIFICATES OF PARTICIPATION/ LEASES		OTHER
PINE COVE COUNTY WATER DISTRICT	•		-		-	4,950,000	1	-
PINYON PINES COUNTY WATER DISTRICT	-		-		-	-		•
RANCHO CALIFORNIA WATER DISTRICT	109,472	2	-		-	-		-
RANCHO MIRAGE	613,704	1	-		-	-		•
RANCHO MIRAGE REDEVELOPMENT AGENCY	-		7,820,000	1	•	-		-
RIVERSIDE	-		-		-	•		•
RIVERSIDE COUNTY	6,196,154	1	-		-	125,390,000	3	-
RIVERSIDE COUNTY CFD NO 84-2	-		•		-	-		-
RIVERSIDE COUNTY CFD NO 85-1	=		-		-	-		-
RIVERSIDE COUNTY CFD NO 85-2	-		-		•	-		•
RIVERSIDE COUNTY FLOOD CONTROL AND WATER								
CONSERVATION DISTRICT	4,565,326	2	-		-	-		-
RIVERSIDE COUNTY HOUSING AUTHORITY	-		•		-	•		-
RIVERSIDE COUNTY INDUSTRIAL DEVELOPMENT AUTHORITY	-		-		•	-		-
RIVERSIDE PUBLIC FINANCING AUTHORITY	-		15,640,000	1	-	-		•
RIVERSIDE REDEVELOPMENT AGENCY	-		15,175,000	2	-	•		-
RIVERSIDE UNIFIED SCHOOL DISTRICT	-		-		-	•		-
RIVERSIDE UNIFIED SCHOOL DISTRICT CFD NO 1	-		-		-	· -		-
SAN JACINTO	-		-		-	5,000,000	1	-
VAL VERDE SCHOOL DISTRICT CFD NO 87-1	-		-		-	-		-
SACRAMENTO COUNTY								
FOLSOM	17,079,876	1	-		•	-		•
FOLSON PUBLIC FINANCING AUTHORITY	-		-		40,000,000	1 -	•	-
GALT	-		•		•	1,385,000	1	-
SACRAMENTO	12,476,484	3	٠		•	•		•
SACRAMENTO CITY UNIFIED SCHOOL DISTRICT CFD NO 1	-		•		-	•		-
SACRAMENTO COUNTY	37,313,248	3	-			9,575,000	1	=

<u>I SSUER</u>	NOTES AND COMMERCIAL PAPER	GENERAL OBLIGATION BONDS	LIMITED TAX OBLIGATION BONDS	REVENUE BONDS PUBLIC ENTERPRISE	CONDUIT REVENUE BONDS PRIVATE OBLIGOR
SACRAMENTO COUNTY HOUSING AUTHORITY	_	-	-		8,500,000 1
SAN JUAN UNIFIED SCHOOL DISTRICT	5,000,000	1 -	-	-	-
SOUTHGATE RECREATION AND PARK DISTRICT	1,486,500	1 -	•	•	•
SAN BENITO COUNTY					
HOLLISTER REDEVELOPMENT AGENCY	-	•	•	•	•
SAN BENITO COUNTY WATER CONSERVATION AND FLOOD					
CONTROL DISTRICT	•	•	-	-	-
SAN BENITO HOSPITAL DISTRICT	-	-	-	4,000,000	1 -
SAN BERNARDING COUNTY					
APPLE VALLEY WATER DISTRICT	-	•	•	•	-
BAKER VALLEY UNIFIED SCHOOL DISTRICT	•	845,000 1	-	- '	-
BARSTON	-	•	•	•	5,100,000 1
BARSTOW HEIGHTS COMMUNITY SERVICES DISTRICT	-	•	-	•	-
BIG BEAR LAKE	-	-	-	•	•
BIG BEAR MUNICIPAL WATER DISTRICT	-	-	-	-	-
CALIFORNIA CITIES FINANCING CORP (RANCHO CUCAMONGA) 12.	-	-	•	•	-
CHINO	-	-	-	•	-
CHINO REDEVELOPMENT AGENCY	-	-	-	-	-
CHINO UNIFIED SCHOOL DISTRICT	•	•	-	-	•
CHINO UNIFIED SCHOOL DISTRICT CFD NO 2	-	•	1,025,000	1 -	
COLTON	•	•	-	*	-
COLTON CFD NO 87-1	-	•	1,500,000	1 -	-
CUCAMONGA COUNTY WATER DISTRICT	-	-	-	-	•
CUCAMONGA ELEMENTARY SCHOOL DISTRICT	-	-	-	=	•
FONTANA CFD NO 2	•	-	65,000,000	1 -	-

ISSUER	SPECIAL Assessment Bonds		TAX ALLOCATION BONDS		PUBLIC LEASE REVENUE/ OTHER BONDS	CERTIFICATES OF PARTICIPATION/ LEASES		OTHER
SACRAMENTO COUNTY HOUSING AUTHORITY	-		•		-	-		
SAN JUAN UNIFIED SCHOOL DISTRICT	•		-		-	-		
SOUTHGATE RECREATION AND PARK DISTRICT	-		•		•	-		-
SAN BENITO COUNTY								
HOLLISTER REDEVELOPMENT AGENCY	-		5,000,000	1	-	-		-
SAN BENITO COUNTY WATER CONSERVATION AND FLOOD								
CONTROL DISTRICT	-		-		•	5,900,000	1	-
SAN BENITO HOSPITAL DISTRICT	•		-		-	-		-
SAN BERNARDINO COUNTY								
APPLE VALLEY WATER DISTRICT	2,828,000	1	•		-	-		-
BAKER VALLEY UNIFIED SCHOOL DISTRICT	-		-		-	-		-
BARSTON	-		-		-	-		•
BARSTOW HEIGHTS COMMUNITY SERVICES DISTRICT	2,587,001	1	-		-	-		-
BIG BEAR LAKE	3,858,256	2	-		-	•		-
BIG BEAR MUNICIPAL WATER DISTRICT	4,112,788	1	-		-			-
CALIFORNIA CITIES FINANCING CORP (RANCHO								
CUCAHONGA) 12			-		•	6,390,000	1	-
CHINO	-		-		-	6,335,000	1	-
CHINO REDEVELOPMENT AGENCY	-		5,620,000	1	-	-		•
CHINO UNIFIED SCHOOL DISTRICT	-		-			43,855,000	2	-
CHINO UNIFIED SCHOOL DISTRICT CFD NO 2	-		-		•	-		-
COLTON	-		•		-	2,445,000	1	-
COLTON CFD NO 87-1	-		-		-	-		-
CUCAMONGA COUNTY WATER DISTRICT	•		-		-	19,680,000	1	•
CUCAMONGA ELEMENTARY SCHOOL DISTRICT	-		-		-	6,265,000	1	-
FONTANA CFD NO 2	-		-		-	-		•

<u>i ssuer</u>	NOTES AND COMMERCIAL PAPER		GENERAL OBLIGATION BONDS		LIMITED TAX OBLIGATION BONDS		REVENUE BONDS PUBLIC ENTERPRISE		ONDUIT REVENUE BONDS RIVATE OBLIGOR	
FONTANA REDEVELOPMENT AGENCY	15,300,000	1	_		_		-		-	
HESPERIA WATER DISTRICT	15,500,000	•							_	
HI-DESERT MEMORIAL HOSPITAL DISTRICT	_		-		-		5,000,000	1	•	
NEEDLES REDEVELOPMENT AGENCY	1,000,000	1	<u>-</u>		-		-		<u>-</u>	
ONTARIO	4,750,000	2	_				-		8,530,000	2
ONTARIO ONTARIO INDUSTRIAL DEVELOPMENT AUTHORITY	-	-	•		-		-			2
RANCHO CUCAMONGA			_		-		-		· ·	
REDLANDS	•		7,620,000	1	•		-		8,000,000	1
RIALTO	-		. ,525,555	·	-		-		•	
RIALTO CFD NO 87-1	•		-		8,750,000	1	•		-	
RIALTO REDEVELOPMENT AGENCY			•		-		-		-	
RIALTO UNIFIED SCHOOL DISTRICT	-		•		-		-		-	
SAN BERNARDINO COUNTY	95,000,000	1	-		-		-		65,600,000	2
SAN BERNARDING COUNTY CFD NO 1		•			4,990,000	1	-			
SAN BERNARDING COUNTY CFD NO 4	_		•		2,795,000	1	-		-	
SAN BERNARDING COUNTY CFD NO 5	•		-		2,030,000	1	-			
SAN BERNARDING COUNTY CFD NO 8			-		2,880,000	1	-		-	
SAN BERNARDING COUNTY HOUSING AUTHORITY	-		-		-		_		3,500,000	1
SAN BERNARDING COUNTY INDUSTRIAL DEVELOPMENT									•	
AUTHORITY	•		-				-		4,500,000	1
SAN BERNARDING COUNTY WATERWORKS DISTRICT NO 8	-		-				_		-	
SAN BERNARDINO REDEVELOPMENT AGENCY	•				-		-		•	
SOUTH SAN BERNARDING WATER DISTRICT	•		150,000	1	-		-		-	
TWENTYNINE PALMS WATER DISTRICT	_				_				-	
UPLAND COMMUNITY REDEVELOPMENT AGENCY	-		-		•				-	
UPLAND PUBLIC FINANCING AUTHORITY	•		-		-				•	
	<u>-</u>		•		-		-		20,550,000	2
VICTORVILLE WEST SAN BERNARDINO COUNTY WATER DISTRICT	_		1,525,000	1	•		-		• • • •	
MEDI DAM BEKNAKNING FOOMIS MASEK DIDIKICI			.,,,,,,,,,,,	•						

ISSUER	SPECIAL ASSESSMENT BONDS		TAX ALLOCATION BONDS		PUBLIC LEASE REVENUE/ OTHER BONDS	CERTIFICATES OF PARTICIPATION/ LEASES		<u>other</u>
FONTANA REDEVELOPMENT AGENCY	-		63,700,000	2	-	-		•
HESPERIA WATER DISTRICT	4,017,441	1	-		-	-		-
HI-DESERT MEMORIAL HOSPITAL DISTRICT	-		-		-	•		-
NEEDLES REDEVELOPMENT AGENCY	•		-		-	- '		-
ONTARIO	-		-		-	-		-
ONTARIO INDUSTRIAL DEVELOPMENT AUTHORITY	-		-		-	•		-
RANCHO CUCAMONGA	-		-		-	12,375,000	2	-
REDLANDS	-		-		•	•		-
RIALTO	193,265	1	•		-	16,090,000	1	-
RIALTO CFD NO 87-1	•		-		•	-		-
RIALTO REDEVELOPMENT AGENCY	-		7,000,000	1	-	•		-
RIALTO UNIFIED SCHOOL DISTRICT	-		-		-	4,700,000	1	-
SAN BERNARDINO COUNTY	49,299,511	3	-		-	148,850,343	2	-
SAN BERNARDINO COUNTY CFD NO 1	-		•		.	=		-
SAN BERNARDINO COUNTY CFD NO 4	-		-		•	•		-
SAN BERNARDINO COUNTY CFD NO 5	-		-		-	•		-
SAN BERNARDING COUNTY CFD NO 8	-		-		•	-		-
SAN BERNARDING COUNTY HOUSING AUTHORITY	•		-		-	-		-
SAN BERNARDINO COUNTY INDUSTRIAL DEVELOPMENT								
AUTHORITY	-		-		-	•		-
SAN BERNARDINO COUNTY WATERWORKS DISTRICT NO 8	-		•		-	20,120,000	1	-
SAN BERNARDINO REDEVELOPMENT AGENCY	•		24,335,000	4	-	-		-
SOUTH SAN BERNARDING WATER DISTRICT	-		-		-	-		•
TWENTYNINE PALMS WATER DISTRICT	7,904,104	1	-		-	-		-
UPLAND COMMUNITY REDEVELOPMENT AGENCY	-		-		•	30,000,000	1	-
UPLAND PUBLIC FINANCING AUTHORITY	-		-		18,265,000	1 -		-
VICTORVILLE	-		-		-	-		-
WEST SAN BERNARDING COUNTY WATER DISTRICT	•		•		-	-		-

<u>ISSUER</u>	NOTES AND	GENERAL OBLIGATION BONDS	LIMITED TAX OBLIGATION BONDS	REVENUE BONDS PUBLIC ENTERPRISE	CONDUIT REVENUE BONDS PRIVATE OBLIGOR
SAN DIEGO COUNTY					
CAJON VALLEY UNION SCHOOL DISTRICT	-	•	-	-	•
CARLSBAD	-	•	-	-	-
CARLSBAD REDEVELOPMENT AGENCY	•	-	-	-	-
CHULA VISTA '	-	•	-	-	-
COSTA REAL MUNICIPAL WATER DISTRICT	•	•	-	•	-
DE LUZ HEIGHTS MUNICIPAL WATER DISTRICT	•	-	-	-	-
EL CAJON	-	•	-	-	•
ENCINITAS FIRE PROTECTION DISTRICT (SAN DIEGO AR LOCAL GOVERNMENTS) 12		1 -	•	-	•
ESCONDIDO	- -	•	-	-	-
ESCONDIDO UNION HIGH SCHOOL DISTRICT (SAN DIEGO	AREA				
LOCAL GOVERNMENTS) 12		1 -	-	-	-
FALLBROOK PUBLIC UTILITY DISTRICT	· ·	4,500,000 1		-	-
FOOTHILL FIRE PROTECTION DISTRICT (SAN DIEGO ARE	A				
LOCAL GOVERNMENTS) 12	1,500,000	1 -	-	-	-
GROSSMONT-CUYAMACA COMMUNITY COLLEGE DISTRICT	5,000,000	1 -	-		-
IMPERIAL BEACH	975,000	1 •	-	•	-
LA MESA	-	•	-	•	-
LA MESA (SAN DIEGO AREA LOCAL GOVERNMENTS) ¹²	2,400,000	1 -	-	•	-
MIRACOSTA COMMUNITY COLLEGE DISTRICT	2,000,000	1 -	-	-	•
NORTH COUNTY FIRE PROTECTION DISTRICT (SAN DIEGO	1				
AREA LOCAL GOVERNMENTS) 12	1,600,000	1 •	-	-	-
OCEANSIDE	•	•	=	-	-
POWAY	-	•	-	-	-
RAINBOW MUNICIPAL WATER DISTRICT	-	•	-	•	•
RAMONA MUNICIPAL WATER DISTRICT	•	=	•	-	-
RINCON DEL DIABLO MUNICIPAL WATER DISTRICT	-	-	-	-	-

ISSUER	SPECIAL ASSESSMENT BONDS	<u>-</u> -	TAX ALLOCATION BONDS		PUBLIC LEASE REVENUE/ OTHER BONDS	CERTIFICATES OF PARTICIPATION/		<u>other</u>
SAN DIEGO_COUNTY								
CAJON VALLEY UNION SCHOOL DISTRICT	-		-		-	4,900,000	1	-
CARLSBAD	5,315,796	2	-		-	8,690,000	1	•
CARLSBAD REDEVELOPMENT AGENCY	-		12,000,000	1	-	•		•
CHULA VISTA	58,867	11	-		-	•		-
COSTA REAL MUNICIPAL WATER DISTRICT	-		- *		-	14,370,000	1	-
DE LUZ HEIGHTS MUNICIPAL WATER DISTRICT	-		-		•	2,292,161	1	-
EL CAJON	943,905	5	-		-	-		•
ENCINITAS FIRE PROTECTION DISTRICT (SAN DIEGO AREA								
LOCAL GOVERNMENTS) 12	-		-		-	•		
ESCONDIDO	5,116,126	1	-		-	-		-
ESCONDIDO UNION HIGH SCHOOL DISTRICT (SAN DIEGO AREA	A							
LOCAL GOVERNMENTS) 12	-		•		-	-		-
FALLBROOK PUBLIC UTILITY DISTRICT	-		-		-	-		-
FOOTHILL FIRE PROTECTION DISTRICT (SAN DIEGO AREA								
LOCAL GOVERNMENTS) 12	-		-		-	•		-
GROSSMONT-CUYAMACA COMMUNITY COLLEGE DISTRICT	-		•		•	-		-
IMPERIAL BEACH	132,436	1	-		•	2,720,000	1	-
LA MESA	1,805,412	1	-		-	•		-
LA MESA (SAN DIEGO AREA LOCAL GOVERNMENTS) 12	-		•		-	-		•
MIRACOSTA COMMUNITY COLLEGE DISTRICT	-		•		-	3,000,000	1	-
NORTH COUNTY FIRE PROTECTION DISTRICT (SAN DIEGO								
AREA LOCAL GOVERNMENTS) 12	-		-		-	-		-
OCEANSIDE	-		-		-	3,020,000	1	• •
POWAY			-		-	10,650,000	1	-
RAINBOW MUNICIPAL WATER DISTRICT	-		-		-	5,900,000	1	-
RAMONA MUNICIPAL WATER DISTRICT	-		-		•	13,280,000	1	-
RINCON DEL DIABLO MUNICIPAL WATER DISTRICT	-		•		-	5,000,000	1	•

<u>I SSUER</u>	NOTES AND		GENERAL OBLIGATION BONDS		LIMITED TAX OBLIGATION BONDS		REVENUE BONDS PUBLIC ENTERPRISE		ONDUIT REVENUE BONDS RIVATE OBLIGOR	
SAN DIEGO	28,000,000	2	-		-		-		-	
SAN DIEGO COUNTY	157,000,000	1	•		-		-		-	
SAN DIEGO COUNTY HOUSING AUTHORITY	•		•		-		-		2,260,000	1
SAN DIEGO REDEVELOPMENT AGENCY	-		-		-		-		-	
SAN DIEGO REGIONAL TRANSPORTATION COMMISSION	24,220,000	2	-		-		•		-	
SAN DIEGO UNIFIED SCHOOL DISTRICT	7,800,000	1	`-		-				-	
SAN MARCOS	-		-		-		-		-	
SAN MARCOS CFD NO 88-1	-		-		13,300,000	1			-	
SAN MARCOS UNIFIED SCHOOL DISTRICT	-		-		-		-		-	
SAN MARCOS (SAN DIEGO AREA LOCAL GOVERNMENTS)	2,600,000	1	-		-		•		-	
SAN MIGUEL CONSOLIDATED FIRE PROTECTION DISTRICT										
(SAN DIEGO AREA LOCAL GOVERNMENTS) 12	1,100,000	1	-		-		-		-	
SANTEE REDEVELOPMENT AGENCY	-		-		-		-		-	
TRI-CITY HOSPITAL DISTRICT	_		•		-		20,000,000	1	-	
VALLEY CENTER MUNICIPAL WATER DISTRICT	-		-		-		-		-	
VISTA (SAN DIEGO AREA LOCAL GOVERNMENTS) 12	1,300,000	1	•		-		•		-	•
SAN FRANCISCO COUNTY										
SAN FRANCISCO CITY AND COUNTY	•		76,000,000	2	•		145,000,000	2	39,500,000	2
SAN FRANCISCO CITY AND COUNTY PARKING AUTHORITY	-		•		•		-		-	
SAN FRANCISCO CITY AND COUNTY REDEVELOPMENT AGE	icy -		-		-		-		-	
SAN FRANCISCO CITY AND COUNTY REDEVELOPMENT										
AGENCY CFD NO 1	-		-		5,400,000	1	•		-	
SAN FRANCISCO UNIFIED SCHOOL DISTRICT	6,700,000	1	-		•		•		-	
SAN JOAQUIN COUNTY										
1.001	-		•		-		-		•	-
MANTECA REDEVELOPMENT AGENCY	1,500,000	1	-		•		•		-	

1SSU <u>er</u>	SPECIAL ASSESSMENT BONDS		TAX ALLOCATION BONDS		PUBLIC LEASE REVENUE/ OTHER BONDS		TIFICATES OF RTICIPATION/ LEASES		OTHER
SAN DIEGO	7,235,569	6	•		•		-		•
SAN DIEGO COUNTY	-		-		-		-		-
SAN DIEGO COUNTY HOUSING AUTHORITY	•		-		•		-		•
SAN DIEGO REDEVELOPMENT AGENCY	-		11,635,000	1	-		•		-
SAN DIEGO REGIONAL TRANSPORTATION COMMISSION	-		-		•		-		-
SAN DIEGO UNIFIED SCHOOL DISTRICT	-		•		-		-		- ·
SAN MARCOS	3,087,330	1	-		-		•		-
SAN MARCOS CFD NO 88-1	-		-		•		-		-
SAN MARCOS UNIFIED SCHOOL DISTRICT	-		•		-		6,400,000	1	-
SAN MARCOS (SAN DIEGO AREA LOCAL GOVERNMENTS) 12	-		_		•		-		•
SAN MIGUEL CONSOLIDATED FIRE PROTECTION DISTRICT									
(SAN DIEGO AREA LOCAL GOVERNMENTS) 12	-		-		-		-		-
SANTEE REDEVELOPMENT AGENCY	-		6,775,000	1	•		-		-
TRI-CITY HOSPITAL DISTRICT	-		-		-		•		-
VALLEY CENTER MUNICIPAL WATER DISTRICT	-		-		•		2,058,041	1	•
VISTA (SAN DIEGO AREA LOCAL GOVERNMENTS) 12	-		•		•		-		-
SAN FRANCISCO COUNTY									
SAN FRANCISCO CITY AND COUNTY	-		-		•		-		-
SAN FRANCISCO CITY AND COUNTY PARKING AUTHORITY	•				,	1	-		-
SAN FRANCISCO CITY AND COUNTY REDEVELOPMENT AGENCY	-		•		137,631,131	1	•		•
SAN FRANCISCO CITY AND COUNTY REDEVELOPMENT									
AGENCY CFD NO 1	-		-		•		-		-
SAN FRANCISCO UNIFIED SCHOOL DISTRICT	-		•		•		-		-
SAN JOAQUIN COUNTY							- /45 4		
F001	485,000	1	-		-		9,415,000	1	-
MANTECA REDEVELOPMENT AGENCY	-		-		•		-		-

ISSUER	NOTES AND	GENERAL OBLIGATION BONDS	LIMITED TAX OBLIGATION BONDS	REVENUE BONDS PUBLIC ENTERPRISE	CONDUIT REVENUE BONDS PRIVATE OBLIGOR
SAN JOAQUIN COUNTY INDUSTRIAL DEVELOPMENT AUTHO	RITY -	-	-	-	3,500,000 1.
STOCKTON	•	-	-	•	20,125,000 1
STOCKTON PORT DISTRICT	400,000 1	-	•	•	•
TRACY	-	-	-	-	•
TRACY AREA PUBLIC FACILITIES FINANCING					
AGENCY CFD NO 19	-	-	11,625,000 1	-	•
SAN LUIS OBISPO COUNTY				_	_
ATASCADERO	•	-	-	<u>-</u>	-
NIPOMO COMMUNITY SERVICES DISTRICT	-	-	•	-	<u>.</u>
PISMO BEACH		•	•	•	•
SAN LUIS COASTAL UNIFIED SCHOOL DISTRICT	3,900,000 1	•	•	-	•
SAN LUIS OBISPO	-	-	-	-	-
TEMPLETON COMMUNITY SERVICES DISTRICT	60,000 1	- -	•	•	• •
SAN MATEO COUNTY					
BRISBANE	-	-	-	-	-
BURLINGAME ELEMENTARY SCHOOL DISTRICT	1,200,000 1	•	•	•	•
FOSTER CITY		-	-	•	•
HIGHLANDS RECREATION DISTRICT CFD NO 88-1		•	500,000 1	•	-
MENLO PARK COMMUNITY DEVELOPMENT AGENCY		-	-	-	-
MILLBRAE ELEMENTARY SCHOOL DISTRICT	2,300,000 1	-	-	-	•
REDWOOD CITY SCHOOL DISTRICT	- -	-	-	•	•
SAN MATEO CITY SCHOOL DISTRICT	5,000,000 1	-	-	•	÷
SAN MATEO COUNTY COMMUNITY COLLEGE DISTRICT	4,200,000 1	-	-	-	-
SEQUOIA UNION HIGH SCHOOL DISTRICT	5,000,000 1	•	-	-	-
SOUTH SAN FRANCISCO REDEVELOPMENT AGENCY	7,250,000 1	-	-	-	-

<u>I SSUER</u>	SPECIAL ASSESSMENT BONDS		TAX ALLOCATION BONDS	PUBLIC LEASE REVENUE/ OTHER BONDS	CERTIFICATES OF PARTICIPATION/		OTHER
SAN JOAQUIN COUNTY INDUSTRIAL DEVELOPMENT AUTHORITY	-		-	-	-	-	-
STOCKTON	19,365,000	2		•	7,760,000	1	•
STOCKTON PORT DISTRICT	-		-	-	:		-
TRACY	-		+	-	3,050,000	1	-
TRACY AREA PUBLIC FACILITIES FINANCING							
AGENCY CFD NO 19	-		-	-	-		-
SAN LUIS OBISPO COUNTY							
ATASCADERO	166,515	1	-	-	•		•
NIPOMO COMMUNITY SERVICES DISTRICT	1,298,143	1	-	-	-		-
PISMO BEACH	1,877,365	1	-	=	-		•
SAN LUIS COASTAL UNIFIED SCHOOL DISTRICT	-		-	-	•		-
SAN LUIS OBISPO	-		•	-	5,000,000	1	-
TEMPLETON COMMUNITY SERVICES DISTRICT	-		-	-	-		•
SAN MATEO COUNTY							
BRISBANE	-		-	-	4,500,000	1	•
BURLINGAME ELEMENTARY SCHOOL DISTRICT	-		-	-	-		-
FOSTER CITY	9,395,000	1	-	-	•		-
HIGHLANDS RECREATION DISTRICT CFD NO 88-1	-		-	+	-		•
MENLO PARK COMMUNITY DEVELOPMENT AGENCY	-		4,720,000	1 -	-		•
MILLBRAE ELEMENTARY SCHOOL DISTRICT	-		-	-	•		-
REDWOOD CITY SCHOOL DISTRICT	-		-	=	3,650,000	1	-
SAN MATEO CITY SCHOOL DISTRICT	-		-	•	•		-
SAN MATEO COUNTY COMMUNITY COLLEGE DISTRICT	-		•	•	•		•
SEQUOIA UNION HIGH SCHOOL DISTRICT	-		-	-	-		-
SOUTH SAN FRANCISCO REDEVELOPMENT AGENCY	-		•	-	•		-

<u>I SSUER</u>	NOTES AND COMMERCIAL PAPER		GENERAL OBLIGATION BONDS	LIMITED TAX OBLIGATION BONDS	REVENUE BONDS PUBLIC ENTERPRISE	CONDUIT REVENUE BONDS PRIVATE OBLIGOR
SANTA BARBARA COUNTY						
CARPINTERIA	•		-	-	-	-
CARPINTERIA SANITARY DISTRICT	-		-	-	-	-
GOLETA UNION SCHOOL DISTRICT	3,500,000	1	•	-	•	•
ISLA VISTA RECREATION AND PARK DISTRICT	•		-	-	-	•
LOMPOC UNIFIED SCHOOL DISTRICT	2,500,000	1	-	-	-	-
SANTA BARBARA	=		•	•	•	•
SANTA BARBARA COUNTY	-		•	-	-	-
SANTA BARBARA HOUSING AUTHORITY	350,000	1	-	-	•	-
SANTA BARBARA SCHOOL DISTRICT	3,000,000	1	•	-	•	•
SANTA BARBARA SCHOOL HIGH SCHOOL DISTRICT	4,200,000	1	-	-	-	-
SANTA MARIA-BONITA SCHOOL DISTRICT	3,000,000	1	-	-	-	•
SANTA YNEZ RIVER WATER CONSERVATION DISTRICT ID	10 1 -		925,000 1	-	-	-
VANDENBERG VILLAGE COMMUNITY SERVICES DISTRICT	-		•	-	5,400,000	2 -
SANTA CLARA COUNTY						
CUPERTINO UNION SCHOOL DISTRICT	3,100,000	1	-	•	•	-
FOOTHILL-DE ANZA COMMUNITY COLLEGE DISTRICT	•		-		-	-
FREMONT UNION HIGH SCHOOL DISTRICT	4,500,000	1	-	-	-	-
GILROY	-		-	•	•	•
LOS ALTOS	-		•	•	•	-
LOS ALTOS HILLS	-		-	-	•	-
LOS ALTOS SCHOOL DISTRICT	1,250,000	1	-	-	•	-
LOS GATOS	•		-	-	-	-
MORGAN HILL	-		-	-	-	-
MOUNTAIN VIEW	-		-	-	-	-
MOUNTAIN VIEW-LOS ALTOS UNION HIGH SCHOOL DISTRIC	T 2,000,000	1	-	•	•	-
OAK GROVE SCHOOL DISTRICT	•		•	-	•	-

ISSUER	SPECIAL ASSESSMENT BONDS		TAX ALLOCATION BONDS	PUBLIC LEASE REVENUE/ OTHER BONDS	CERTIFICATES OF PARTICIPATION/ LEASES		OTHER
SANTA BARBARA COUNTY							•
CARPINTERIA	•		-	-	2,010,080	1	•
CARPINTERIA SANITARY DISTRICT	809,602	1	-	•	-		-
GOLETA UNION SCHOOL DISTRICT	•		-	•	-		-
ISLA VISTA RECREATION AND PARK DISTRICT	-		•	-	190,000	1	-
LOMPOC UNIFIED SCHOOL DISTRICT	-		-	-	-		-
SANTA BARBARA	-		•	•	19,030,000	1	-
SANTA BARBARA COUNTY	-		-	-	27,570,000	2	•
SANTA BARBARA HOUSING AUTHORITY	-		-	•	-		-
SANTA BARBARA SCHOOL DISTRICT	-		-	-	-		-
SANTA BARBARA SCHOOL HIGH SCHOOL DISTRICT	•		-	-	-		-
SANTA MARIA-BONITA SCHOOL DISTRICT	-		-	-	-		-
SANTA YNEZ RIVER WATER CONSERVATION DISTRICT ID NO 1			-	-	-		-
VANDENBERG VILLAGE COMMUNITY SERVICES DISTRICT	-		-	•	-		-
SANTA CLARA COUNTY							•
CUPERTINO UNION SCHOOL DISTRICT	-		-	•			-
FOOTHILL-DE ANZA COMMUNITY COLLEGE DISTRICT	-		-	•	20,000,000	2	-
FREMONT UNION HIGH SCHOOL DISTRICT	-		•	-	-		-
GILROY	4,603,292	1	-	-	-		-
LOS ALTOS	171,764	1	-	-	•		•
LOS ALTOS HILLS	448,438	1	-	-	•		•
LOS ALTOS SCHOOL DISTRICT	-		-	-	-		-
LOS GATOS	1,587,956	1	•	•	-		-
MORGAN HILL	-		-	-	5,000,000	1	-
MOUNTAIN VIEW	-		-	-	27,850,000	1	-
MOUNTAIN VIEW-LOS ALTOS UNION HIGH SCHOOL DISTRICT	-		-	•	•		-
OAK GROVE SCHOOL DISTRICT	-		-	-	5,000,000	1	•

<u>I SSUER</u>	NOTES AND COMMERCIAL PAPER	GENERAL OBLIGATION BONDS	CIMITED TAX OBLIGATION BONDS	ENTERPRISE REVENUE BONDS	CONDUIT REVENUE BONDS
SAN JOSE	-	-	-	63,530,000 1	-
SANTA CLARA COUNTY	30,000,000 1	-	•	-	-
SANTA CLARA REDEVELOPMENT AGENCY	-	•	•	-	-
SANTA CLARA VALLEY WATER DISTRICT	-	•	-	-	•
SARATOGA	•	=	-	-	-
WHISMAN SCHOOL DISTRICT		4,200,000 1	•	•	-
SANTA CRUZ COUNTY					
CAPITOLA	-	-	-	-	-
SANTA CRUZ	•	-	-	•	1,316,123 1
SANTA CRUZ COUNTY	27,500,000 1	-	•	-	-
SANTA CRUZ COUNTY REDEVELOPMENT AGENCY	-	-	-	•	-
SANTA CRUZ METROPOLITAN TRANSIT DISTRICT	2,575,000 1	•	-	-	-
SCOTTS VALLEY	-	-	-	. -	•
WATSONVILLE	-	-	•	•	19,440,000 1
ZAYANTE FIRE PROTECTION DISTRICT	-	495,000 1	-	-	-
SHASTA COUNTY .					
ANDERSON UNION HIGH SCHOOL DISTRICT EDUCATIONAL					
FACILITIES CORP	-	-	-	•	•
BELLA VISTA WATER DISTRICT	-	-	-	•	-
REDDING	•	•	-	-	-
SHASTA COUNTY	-	-	-	-	•
SHASTA COUNTY (COUNTY SUPERVISORS ASSOCIATION	•				
OF CALIFORNIA) 12	4,000,000 1	-	-	-	-

CALIFORNIA DEBT COMMISSION

ISSUER	SPECIAL ASSESSMENT BONDS		TAX ALLOCATION BONDS		PUBLIC LEASE REVENUE/ OTHER BONDS		RTIFICATES OF ARTICIPATION/ LEASES		OTHER
SAN JOSE	2,574,567	2	-		-		37,076,451	2	
SANTA CLARA COUNTY	-		-		-		81,030,000	3	-
SANTA CLARA REDEVELOPMENT AGENCY	-		35,800,000	1	-		-		-
SANTA CLARA VALLEY WATER DISTRICT	-		-		-		21,550,000	1	-
SARATOGA	1,866,666	1	-		-		-		-
WHISMAN SCHOOL DISTRICT	•		-		· -		-		-
SANTA CRUZ COUNTY									
CAPITOLA	1,426,737	1	•		-		-		•
SANTA CRUZ	-		; -		•		-		-
SANTA CRUZ COUNTY	361, 910	1			•		4,445,000	1	-
SANTA CRUZ COUNTY REDEVELOPMENT AGENCY	-		24,780,000	1	-		-		•
SANTA CRUZ METROPOLITAN TRANSIT DISTRICT	-		-		-		-		-
SCOTTS VALLEY	2,096,214	2	-		-		-		-
WATSONVILLE	1,520,000	1	-		-		-		•
ZAYANTE FIRE PROTECTION DISTRICT	-		•		•		-		-
SHASTA COUNTY									
ANDERSON UNION HIGH SCHOOL DISTRICT EDUCATIONAL									
FACILITIES CORP	-		-		4,420,000	1	-		-
BELLA VISTA WATER DISTRICT	808,531	2	•		-		-		-
REDDING	658,589	3	-		-		2,800,000	1	-
SHASTA COUNTY	110,922	1	-				8,795,000	1	•
SHASTA COUNTY (COUNTY SUPERVISORS ASSOCIATION	-				•				
OF CALIFORNIA) 12	-		-		•		-		-

ISSUER	NOTES AND COMMERCIAL PAPER		GENERAL OBLIGATION BONDS	LIMITED TAX OBLIGATION BONDS	ENTERPRISE REVENUE BONDS	CONDUIT REVENUE BONDS
SIERRA COUNTY SIERRA COUNTY (COUNTY SUPERVISORS ASSOCIATION						
OF CALIFORNIA) 12	1,500,000	1	-	-	-	-
SISKLYOU COUNTY						
SISKIYOU COUNTY (COUNTY SUPERVISORS ASSOCIATION OF CALIFORNIA) 12	3,500,000	1	-	-	-	•
SOLANO COUNTY						
BENICIA	-		500,000 1	-	•	-
DIXON	-		-	-	•	=
FAIRFIELD	-		-	•	-	•
FAIRFIELD MUNICIPAL PARK IMPROVEMENT DISTRICT NO 1	-		7,320,000 1	-	-	•
FAIRFIELD-SUISUN UNIFIED SCHOOL DISTRICT CFD NO 2	-		-	4,000,000	1	-
SOLANO COUNTY	10,000,000	1	-	-	-	•
SUISUN CITY HOUSING AUTHORITY	-		•	-	•	9,600,000 1
VACAVILLE	-		-	-	-	10,500,000 1
VACAVILLE INDUSTRIAL DEVELOPMENT AUTHORITY	-		-	•	, -	1,600,000 1
VACAVILLE PUBLIC FINANCING AUTHORITY	-		-	-	-	•
VALLEJO	•		-	-		-
VALLEJO CFD NO 1988-1	-		•	23,840,000	1 -	-
VALLEJO SANITATION AND FLOOD CONTROL DISTRICT	-		•	-	-	-
SONOMA COUNTY						
COTATI-ROHNERT PARK UNIFIED SCHOOL DISTRICT	1,950,000	1	-	-	-	•
OCCIDENTAL COMMUNITY SERVICES DISTRICT	-		-	-	-	-
PETALUMA COMMUNITY DEVELOPMENT AGENCY	4,195,000	1	-	-	•	-

<u>I SSUER</u>	SPECIAL ASSESSMENT BONDS		TAX ALLOCATION BONDS	PUBLIC LEASE REVENUE/ OTHER BONDS	CERTIFICATES OF PARTICIPATION/ LEASES	OTHER
SIERRA COUNTY SIERRA COUNTY (COUNTY SUPERVISORS ASSOCIATION OF CALIFORNIA) 12	÷		-		-	-
SISKIYOU COUNTY SISKIYOU COUNTY (COUNTY SUPERVISORS ASSOCIATION OF CALIFORNIA) 12	-		-		•	-
SOLANO COUNTY						
BENICIA	2,083,968	2	-	•	-	-
DIXON	9,634,664	1	•	-	•	-
FAIRFIELD	6,773,000	1	-	•	•	-
FAIRFIELD MUNICIPAL PARK IMPROVEMENT DISTRICT NO 1	-		•	-	-	-
FAIRFIELD-SUISUN UNIFIED SCHOOL DISTRICT CFD NO 2	•		-	•	•	•
SOLANO COUNTY	-		-	-	•	-
SUISUN CITY HOUSING AUTHORITY	-		•	•	-	-
VACAVILLE	8,976,638	3		-	•	•
VACAVILLE INDUSTRIAL DEVELOPMENT AUTHORITY	-		=	•	•	-
VACAVILLE PUBLIC FINANCING AUTHORITY	-		11,950,000	1 75,880,000	1 -	-
VALLEJO	10,387,000	2	•	-	-	-
VALLEJO CFD NO 1988-1	-		-	•	-	•
VALLEJO SANITATION AND FLOOD CONTROL DISTRICT	-		-	-	14,000,000 1	-
SONOMA COUNTY			;			
COTATI-ROHNERT PARK UNIFIED SCHOOL DISTRICT	-		• -	•	-	_
OCCIDENTAL COMMUNITY SERVICES DISTRICT	169,000	1	• •	•	-	-
PETALUMA COMMUNITY DEVELOPMENT AGENCY	-		-	-	-	-

1SSUER	NOTES AND COMMERCIAL PAPER		GENERAL OBLIGATION BONDS		LIMITED TAX OBLIGATION BONDS		ENTERPRISE REVENUE BONDS		CONDUIT REVENUE BONDS	
ROHNERT PARK	•		-		-		-		-	
ROHNERT PARK COMMUNITY DEVELOPMENT AGENCY	-		-		-		-		•	
SANTA ROSA	-		-		-		35,000,000	1	5,400,000 1	ı
SANTA ROSA HIGH SCHOOL AND SANTA ROSA SCHOOL							•		•	
DISTRICTS	5,000,000	1	-		-		-		-	
SONOMA COUNTY	17,000,000	1			•		-		•	
SONOMA VALLEY UNIFIED SCHOOL DISTRICT	1,375,000	1	٠		-		-		-	
STANISLAUS COUNTY										
CALIFORNIA CITIES FINANCING CORPORATION (NEWMAN) 12	-		•		-		-		-	
EMPIRE UNION SCHOOL DISTRICT CFD NO 1987-1	-		-		6,900,000	1	-		•	
HUGHSON UNION HIGH SCHOOL DISTRICT			2,000,000	1	•		-		•	
MODESTO	-		•		-		-		15,500,000 1	1
MODESTO CITY SCHOOL DISTRICT	-		28,640,000	1	-		-		-	
MODESTO HIGH SCHOOL DISTRICT	•		43,155,000	1	-		-		•	
OAKDALE	-		-		-		-		-	
SALIDA UNION SCHOOL DISTRICT			1,500,000	1	-		-		•	
STANISLAUS COUNTY	•		-		-		•		•	
STANISLAUS UNION SCHOOL DISTRICT	•		1,500,000	1	•		-		-	
SYLVAN UNION SCHOOL DISTRICT	-		4,250,000	1	-		•		-	
SUTTER COUNTY										
LIVE OAK	1,425,000	1	•		-		1,000,000	1	•	
YUBA CITY	-		-		•		-		-	
TEHAMA COUNTY										
CORNING	-		-		-		600,000	1	•	

ISSUER	SPECIAL ASSESSMENT BONDS		TAX ALLOCATION BONDS		PUBLIC LEASE REVENUE/ OTHER BONDS	CERTIFICATES OF PARTICIPATION/ LEASES		<u>other</u>
<u></u>								
ROHNERT PARK	3,585,814	1	i		-	•		•
ROHNERT PARK COMMUNITY DEVELOPMENT AGENCY	-		12,000,000	1	-	*		-
SANTA ROSA	9,435,000	2	-		-	•		•
SANTÀ ROSA HIGH SCHOOL AND SANTA ROSA SCHOOL								
DISTRICTS	•		•		-	-	_	-
SONOMA COUNTY	3,122,914	2	-		-	2,190,865	2	-
SONOMA VALLEY UNIFIED SCHOOL DISTRICT	-		•		-			-
STANISLAUS COUNTY								
CALIFORNIA CITIES FINANCING CORPORATION (NEWMAN) 12	-		•		-	450,000	1	•
EMPIRE UNION SCHOOL DISTRICT CFD NO 1987-1	-		•		•	•		•
HUGHSON UNION HIGH SCHOOL DISTRICT	-		-		-	-		-
MODESTO	-		-		-	•		•
MODESTO CITY SCHOOL DISTRICT	-		-		•	•		-
MODESTO HIGH SCHOOL DISTRICT	-		•		· -	-		•
OAKDALE	1,140,170	1	-		-	•		•
SALIDA UNION SCHOOL DISTRICT	-		-		-	-		-
STANISLAUS COUNTY	710,000	1	-		-	-		-
STANISLAUS UNION SCHOOL DISTRICT	-		-		-	-		•
SYLVAN UNION SCHOOL DISTRICT	•		-		-	-		•
SUTTER COUNTY								
LIVE OAK	-		•		•	•		•
YUBA CITY	1,658,090	1	•		-	₹		-
TEHAMA COUNTY								
CORNING	-		-		-	•		-

ISSUER	NOTES AND COMMERCIAL PAPER		GENERAL OBLIGATION BONDS		LIMITED TAX OBLIGATION BONDS	ENTERPRISE REVENUE BONDS	CONDUIT REVENUE BONDS
TRINITY COUNTY							
HAYFORK VALLEY PUBLIC UTILITY DISTRICT	•		-		-	-	•
TULARE COUNTY							
EARLIMART YOUTH FOUNDATION INC	-		-		-	•	•
LINDSAY UNIFIED SCHOOL DISTRICT (CALIFORNIA SCHOOL							
BOARDS ASSOC FINANCE CORP) 12	875,000	1	-		•	•	-
PORTERVILLE	-		-			-	•
TULARE	-		-		-	8,000,000 1	-
TULARE COUNTY	6,200,000	1	-		•	-	-
TUOLUMNE COUNTY							
BIG OAK FLAT-GROVELAND UNION SCHOOL DISTRICT	-		495,000	1	•	-	•
TUOLUMNE COUNTY (COUNTY SUPERVISORS ASSOCIATION							
OF CALIFORNIA) 12	3,000,000	1	-		-	-	-
VENTURA COUNTY							
CAMARILLO	6,250,000	1	-		-	-	-
CAMROSA WATER DISTRICT	-		-		-	-	-
CHANNEL ISLANDS BEACH COMMUNITY SERVICES DISTRICT	-		-		-	-	•
CONEJO VALLEY UNIFIED SCHOOL DISTRICT	5,000,000	1	-		•	•	•
FILLMORE UNIFIED SCHOOL DISTRICT	-		4,000,000	1	-	•	-
MOORPARK UNIFIED SCHOOL DISTRICT	1,400,000	1			-	• •	-
OAK PARK UNIFIED SCHOOL DISTRICT	-		4,100,000	1	-	-	-
OJAI UNIFIED SCHOOL DISTRICT	1,250,000	1	-		-	=	-
OXNARD	-		-		•	-	•
OXNARD CFD NO 88-1	•		-		14,770,000	1	-
OXNARD SCHOOL DISTRICT	-		14,500,000	1	-	-	-

ISSUER	SPECIAL ASSESSMENT BONDS	TAX ALLOCATION BONDS	PUBLIC LEASE REVENUE/ OTHER BONDS	CERTIFICATES OF PARTICIPATION/ LEASES	OTHER
TRINITY COUNTY					
HAYFORK VALLEY PUBLIC UTILITY DISTRICT	-	-	-	1,140,000 1	-
TULARE COUNTY					
EARLIMART YOUTH FOUNDATION INC	-	•	2,670,300	1 -	-
LINDSAY UNIFIED SCHOOL DISTRICT (CALIFORNIA SCHOOL					
BOARDS ASSOC FINANCE CORP) 12	-	•	•	-	-
PORTERVILLE	-	•	•	20,630,000 3	•
TULARE	-	-	-	-	-
TULARE COUNTY	-	-	-	•	-
TUOLUMNE COUNTY					
BIG OAK FLAT-GROVELAND UNION SCHOOL DISTRICT	-	•	•	•	•
TWOLUMNE COUNTY (COUNTY SUPERVISORS ASSOCIATION					
OF CALIFORNIA) 12	-	-	•	-	-
		i	-		
VENTURA COUNTY					
CAMARILLO	-	•	-	6,580,000 1	-
CAMROSA WATER DISTRICT	•	-	. •	1,835,000 1	•
CHANNEL ISLANDS BEACH COMMUNITY SERVICES DISTRICT	1,822,959	1 -	•	-	•
CONEJO VALLEY UNIFIED SCHOOL DISTRICT	•	=	÷	•	-
FILLMORE UNIFIED SCHOOL DISTRICT	-	-	-	. •	-
MOORPARK UNIFIED SCHOOL DISTRICT	-	-	-	-	•
OAK PARK UNIFIED SCHOOL DISTRICT	-	•	-	-	-
OJAI UNIFIED SCHOOL DISTRICT	•	•	•	-	-
OXNARD	4,962,500	1 -	•	11,000,000 1	-
OXNARD CFD NO 88-1	-	-	-	•	-
OXNARD SCHOOL DISTRICT	-	-	-	-	•

<u>I SSUER</u>	NOTES AND COMMERCIAL PAPER		GENERAL OBLIGATION BONDS	LIMITED TAX OBLIGATION BONDS	ENTERPRISE REVENUE BONDS	CONDUIT REVENUE BONDS
OXNARD UNION HIGH SCHOOL DISTRICT	4,300,000	1	-	•	•	-
PLEASANT VALLEY COUNTY WATER DISTRICT	-		-	•	•	-
PLEASANT VALLEY SCHOOL DISTRICT	1,725,000	1	-		-	•
PORT HUENEME	-		•	-	-	-
SANTA PAULA SCHOOL DISTRICT	1,150,000	1	-	•	•	-
SIMI VALLEY	-		-	-	-	•
SIMI VALLEY COMMUNITY DEVELOPMENT AGENCY	•		•	-	-	8,555,000 1
SIMI VALLEY UNIFIED SCHOOL DISTRICT	5,000,000	1	=	÷	• .	•
THOUSAND OAKS	-		-	-	-	-
THOUSAND OAKS CFD NO 1988-1	-		-	14,645,000 1	-	-
TRIUNFO COUNTY SANITATION DISTRICT	-		=	-	-	•
VENTURA, COUNTY	50,000,000	1	-	-	-	<u>, -</u>
VENTURA COUNTY AREA HOUSING AUTHORITY	-		•	•		9,900,000 1
VENTURA COUNTY COMMUNITY COLLEGE DISTRICT	4,000,000	1	-	•		•
VENTURA UNIFIED SCHOOL DISTRICT	5,850,000	1	-	-	-	-
YOLO COUNTY						
DAVIS	•		-	-	-	•
WEST SACRAMENTO	•		-	-	-	•
WOODLAND	•		-	-	-	
YOLO COUNTY	5,000,000	1	-	-	-	-
YUBA COUNTY						
BROWNS VALLEY IRRIGATION DISTRICT	•		1,050,000 1	-	•	•
MARYSVILLE COMMUNITY DEVELOPMENT AGENCY	*		-	-	•	1,740,000 1
YUBA COUNTY	4,300,000	1	-	-	-	-

<u>ISSUER</u>	SPECIAL ASSESSMENT BONDS		TAX ALLOCATION BONDS		BLIC LEASE REVENUE/ OTHER BONDS	CERTIFIC PARTIC	CATES OF IPATION/ LEASES		OTHER
OXNARD UNION HIGH SCHOOL DISTRICT	-		-		-			,	-
PLEASANT VALLEY COUNTY WATER DISTRICT			-		-	1,7	705,000	1	-
PLEASANT VALLEY SCHOOL DISTRICT			-		•		-		-
PORT HUENEME	=		-		•	5,6	000,000	1	•
SANTA PAULA SCHOOL DISTRICT	•		-		-		•		=
SIMI VALLEY	13,071,508	1	-		-		-		•
SIMI VALLEY COMMUNITY DEVELOPMENT AGENCY			7,185,000	1	-	,	-		-
SIMI VALLEY UNIFIED SCHOOL DISTRICT	-		-		-		-		-
THOUSAND OAKS	-		-		-	15,9	955,000	1	•
THOUSAND OAKS CFD NO 1988-1	•		-		-		-		-
TRIUNFO COUNTY SANITATION DISTRICT	=		-		-	5,6	000,000	1	-
VENTURA COUNTY	4,675,487	2	-		-		-		-
VENTURA COUNTY AREA HOUSING AUTHORITY	•	_	-		-		-		-
VENTURA COUNTY COMMUNITY COLLEGE DISTRICT	-		-		-		-		•
VENTURA UNIFIED SCHOOL DISTRICT	•		-		-		•		-
. YOLO COUNTY									
DAVIS	4,618,132	2			-				-
WEST SACRAMENTO	12,095,200	1	-		-		•		-
WOODLAND	-		-		-	21,	650,000	2	•
YOLO COUNTY	-		-		-		-		-
YUBA COUNTY									
BROWNS VALLEY IRRIGATION DISTRICT	•		=		-		-		•
MARYSVILLE COMMUNITY DEVELOPMENT AGENCY	-		-		•		•		•
YUBA COUNTY	-		•		-		-		-

1SSUER .	NOTES AND COMMERCIAL PAPER		GENERAL OBLIGATION BONDS	LIMITED TAX OBLIGATION BONDS	ENTERPRISE <u>REVENUE BONDS</u>	CONDUIT REVENUE BONDS
MULTIPLE COUNTIES						
ABAG FINANCE CORPORATION (EL PASO DE ROBLES, NEWARK,						
AMERICAN CANYON CO WATER DISTRICT) 12	-		-	~	-	•
ALAMEDA-CONTRA COSTA TRANSIT DISTRICT	-		-	-	-	•
ALLAN HANCOCK JOINT COMMUNITY COLLEGE DISTRICT	4,900,000	2	-	•	•	-
ASSOCIATION OF BAY AREA GOVERNMENTS 12	-		-	•	-	•
ASSOCIATION OF BAY AREA GOVERNMENTS (AMERICAN CANYON						
CO WATER DISTRICT, SANTA CRUZ CO HOUSING AUTHORITY,						
SANTA CLARA CO CENTRAL FIRE PROTECTION DISTRICT) 12	-		-	-	-	-
BIG INDEPENDENT CITIES EXCESS POOL JOINT POWERS						
AUTHORITY 12	-		•	•	•	-
BUTTE COMMUNITY COLLEGE DISTRICT	3,000,000	1	•	-	-	•
CALIFORNIA CITIES FINANCING CORPORATION (CLOVIS,						
OAKDALE) ¹²	-		-	•	•	
CALIFORNIA COUNTIES INDUSTRIAL DEVELOPMENT AUTHORITY	-		•	•	-	8,275,000 3
CALIFORNIA LOAN PURCHASE FINANCING AUTHORITY	-		•	-	15,335,000 1	•
CALIFORNIA PUBLIC CAPITAL IMPROVEMENTS FINANCING						
AUTHORITY 12	-		-	-	•	-
CALIFORNIA SCHOOL BOARDS ASSOC FINANCE CORP (CUCAMONG)	1					
SD, GILROY USD, KINGSBURG JOINT UNION SD) 12	-		•	~	-	-
CALIFORNIA SCHOOL BOARDS ASSOC FINANCE CORP (BELMONT						
ELEMENTARY SD, CURTIS CREEK SD, EASTERN SIERRA USD,						
ESCALON USD, NATIONAL SD, ROSEVILLE CITY SD, SILVER						
VALLEY USD, SUMMERVILLE UHSD, TWAIN HARTE-LONG BARN						
UNION SD, WASHINGTON COLONY SD, WILLITS USD) 12	-		-	-		•

ISSUER	SPECIAL ASSESSMENT BONDS	TAX ALLOCATION BONDS	PUBLIC LEASE REVENUE/ OTHER BONDS	CERTIFICATES OF PARTICIPATION/ LEASES		OTHER
MULTIPLE COUNTIES						
ABAG FINANCE CORPORATION (EL PASO DE ROBLES, NEWARK,						
AMERICAN CANYON CO WATER DISTRICT) 12	-	•	-	7,145,000	1	-
ALAMEDA-CONTRA COSTA TRANSIT DISTRICT	. •	•	•	18,570,000	1	-
ALLAN HANCOCK JOINT COMMUNITY COLLEGE DISTRICT	-	-	-	-		-
ASSOCIATION OF BAY AREA GOVERNMENTS 12	-	•	40,000,000	1 -		-
ASSOCIATION OF BAY AREA GOVERNMENTS (AMERICAN CANYON						
CO WATER DISTRICT, SANTA CRUZ CO HOUSING AUTHORITY,						
SANTA CLARA CO CENTRAL FIRE PROTECTION DISTRICT) 12	-	•	-	2,660,000	1	-
BIG INDEPENDENT CITIES EXCESS POOL JOINT POWERS						
AUTHOR I TY 12	-	-	15,055,000	1 -		-
BUTTE COMMUNITY COLLEGE DISTRICT	-	-	-	-		•
CALIFORNIA CITIES FINANCING CORPORATION (CLOVIS,			•			
OAKDALE) 12	•	-	-	830,000	1	•
CALIFORNIA COUNTIES INDUSTRIAL DEVELOPMENT AUTHORITY	-	-				•
CALIFORNIA LOAN PURCHASE FINANCING AUTHORITY	•	•	-	-		-
CALIFORNIA PUBLIC CAPITAL IMPROVEMENTS FINANCING						
AUTHORITY ¹²	-	=	700,000,000	5		-
CALIFORNIA SCHOOL BOARDS ASSOC FINANCE CORP (CUCAMON	GA					
SD, GILROY USD, KINGSBURG JOINT UNION SD) 12	•	-	-	12,660,000	1	-
CALIFORNIA SCHOOL BOARDS ASSOC FINANCE CORP (BELMONT						
ELEMENTARY SD, CURTIS CREEK SD, EASTERN SIERRA USD,						
ESCALON USD, NATIONAL SD, ROSEVILLE CITY SD, SILVER						
VALLEY USD, SUMMERVILLE UHSD, TWAIN HARTE-LONG BARN						
UNION SD, WASHINGTON COLONY SD, WILLITS USD) 12	-	-	-	7,435,000	1	-
•						

ISSUER	NOTES AND COMMERCIAL PAPER		GENERAL OBLIGATION BONDS	LIMITED TAX OBLIGATION BONDS	ENTERPRISE <u>Revenue Bonds</u>	CONDUIT REVENUE BONDS
CALIFORNIA SCHOOL BOARDS ASSOC FINANCE CORP (DINUB	A					
ELEMENTARY SD, DOS PALOS JOINT UHSD, DOS PALOS JOI	NT					
UNION SD, FRUITVALE SD, HANFORD JOINT UHSD, KONGCT	I USD,					
NAPA CO BOARD OF EDUCATION, RED BLUFF UHSD, SOULSB	YVILLE					
SD, TAMALPAIS UHSD, WESTMORLAND UNION SD) 12	-		-	-	-	•
CALIFORNIA SCHOOL BOARDS ASSOC FINANCE CORP						
(SALINAS UNION HSD) ¹²	-		-	-	-	-
CALIFORNIA SPECIAL DISTRICTS ASSOC FINANCE CORP						
(AMADOR CO-WATER AGENCY, ARROWBEAR PARK CO WATER						
DISTRICT, HAYWARD AREA RECREATION AND PARK DISTRIC	Τ,					
TRINITY CO PUBLIC UTILITIES DISTRICT, VALLEY-WIDE						
RECREATION AND PARK DISTRICT) 12	-		-	•	•	=
CALIFORNIA SPECIAL DISTRICTS FINANCE AUTHORITY	•		-	,	-	•
CCFC FINANCING AUTHORITY 12	-		-	-	•	-
CENTRAL VALLEY SCHOOL DISTRICTS FINANCING CORP						
(CLOVIS USD, FRESNO USD) ¹²	-		•	•	•	•
COACHELLA VALLEY COMMUNITY COLLEGE DISTRICT	3,000,000	1	-	-	-	•
COACHELLA VALLEY WATER DISTRICT	`1,000,000	1	-	-	•	-
EAST BAY MUNICIPAL UTILITY DISTRICT	110,000,000	2	-	•	•	-
EAST BAY REGIONAL PARK DISTRICT	16,000,000	1	-	•	•	-
EL DORADO IRRIGATION DISTRICT	-		•	-	•	•
FEATHER RIVER COMMUNITY COLLEGE DISTRICT (CALIFORN						
SCHOOL BOARDS ASSOC FINANCE CORP) 12	800,000	1	-	-	-	-
FULLERTON UNION HIGH SCHOOL DISTRICT	4,800,000	1	-	•	-	-
GLENN-COLUSA IRRIGATION DISTRICT	-		-	•	•	-
HARTNELL COMMUNITY COLLEGE DISTRICT	3,000,000	1	-	•	-	-
INDEPENDENT CITIES LEASE FINANCE AUTHORITY 12	-		•	-	-	•
JURUPA UNIFIED SCHOOL DISTRICT	4,300,000	1	•	-	-	-

ISSUER	SPECIAL ASSESSMENT BONDS	TAX ALLOCATION BONDS	PUBLIC LEASE REVENUE/ OTHER BONDS	CERTIFICATES OF PARTICIPATION/		OTHER
CALIFORNIA SCHOOL BOARDS ASSOC FINANCE CORP (DINUBA						•
ELEMENTARY SD, DOS PALOS JOINT UHSD, DOS PALOS JOIN	Ţ					
UNION SD, FRUITVALE SD, HANFORD JOINT UHSD, KONOCTI						
NAPA CO BOARD OF EDUCATION, RED BLUFF UHSD, SOULSBY						
SD, TAMALPAIS UHSD, WESTMORLAND UNION SD) 12	-	•	•	4,620,000	1	-
CALIFORNIA SCHOOL BOARDS ASSOC FINANCE CORP (SALINA	s					
UNION HSD) 12	-	-	-	1,065,000	1	-
CALIFORNIA SPECIAL DISTRICTS ASSOC FINANCE CORP						
(AMADOR CO WATER AGENCY, ARROWBEAR PARK CO WATER						
DISTRICT, HAYWARD AREA RECREATION AND PARK DISTRICT	•					
TRINITY CO PUBLIC UTILITIES DISTRICT, VALLEY-WIDE					_	
RECREATION AND PARK DISTRICT) 12	-		-	3,770,000	1	-
CALIFORNIA SPECIAL DISTRICTS FINANCING AUTHORITY	-		•	125,000,000	1	•
CCFC FINANCING AUTHORITY 12	-	•	200,000,000	1 -		-
CENTRAL VALLEY SCHOOL DISTRICTS FINANCING CORP					_	
CLOVIS USD, FRESNO USD) 12	-	-	-	16,220,000	1	-
COACHELLA VALLEY COMMUNITY COLLEGE DISTRICT	-	-	-	•		-
COACHELLA VALLEY WATER DISTRICT	•	•	=	•		-
EAST BAY MUNICIPAL UTILITY DISTRICT	. •	•	-	•		-
EAST BAY REGIONAL PARK DISTRICT	-	-	•	-	_	-
EL DORADO IRRIGATION DISTRICT	10,845,781	-	•	9,730,000	3	-
FEATHER RIVER COMMUNITY COLLEGE DISTRICT (CALIFORNI	A					
SCHOOL BOARDS ASSOC FINANCE CORP)12	•	•	-	•		-
FULLERTON UNION HIGH SCHOOL DISTRICT	-	•	-		_	-
GLENN-COLUSA IRRIGATION DISTRICT	•	-	•	5,810,000	1	-
HARTNELL COMMUNITY COLLEGE DISTRICT	-	-	•			-
INDEPENDENT CITIES LEASE FINANCE AUTHORITY 12	-	-	35,000,000	1 •		-
JURUPA UNIFIED SCHOOL DISTRICT	•	•	-	-		-

			GENERAL	LIMITED TAX	REVENUE BONDS	CONDUIT REVENUE
	NOTES AND		OBLIGATION	OBLIGATION	PUBLIC	BONDS
ISSUER	COMMERCIAL PAPER		BONDS	BONDS	ENTERPRISE	PRIVATE OBLIGOR
KERN COMMUNITY COLLEGE DISTRICT	4,600,000	1	-	•	-	-
LIVERMORE VALLEY JOINT UNIFIED SCHOOL DISTRICT	3,500,000	1	-	-	•	-
MIDPENINSULA REGIONAL OPEN SPACE DISTRICT	12,500,000	1	-	-	•	•
NAPA VALLEY COMMUNITY COLLEGE DISTRICT	1,500,000	1	-	•	-	•
NEVADA IRRIGATION DISTRICT	•		•	-	-	-
OAKDALE IRRIGATION DISTRICT	•		-	-	•	•
PAJARO VALLEY UNIFIED SCHOOL DISTRICT	5,000,000	1	-	•	-	-
PIERCE JOINT UNIFIED SCHOOL DISTRICT (CALIFORNIA						
SCHOOL BOARDS ASSOC FINANCE CORP)	495,000	1	-	-	-	•
REDWOODS COMMUNITY COLLEGE DISTRICT	-		-	-	•	-
SACRAMENTO MUNICIPAL UTILITY DISTRICT	75,000,000	2	-	-	331,905,000	2 -
SACRAMENTO-YOLO PORT DISTRICT	•		=	-	12,955,000	1 -
SAN LUIS OBISPO COUNTY COMMUNITY COLLEGE DISTRICT	3,400,000	1	-	•	-	-
SANTA MARIA JOINT UNION HIGH SCHOOL DISTRICT	4,900,000	2	-	-	-	•
SIERRA JOINT COMMUNITY COLLEGE DISTRICT	2,375,000	1	-	-	-	•
SIERRA SANDS UNIFIED SCHOOL DISTRICT (CALIFORNIA						
SCHOOL BOARDS ASSOC FINANCE CORP) 12	2,170,000	1	•	-	-	•
SOUTH COAST AIR QUALITY MANAGEMENT DISTRICT BUILD	ING					
CORP	•		•	•	-	-
SOUTHERN CALIFORNIA HOME FINANCING AUTHORITY	•		-	-	-	62,085,000 1
SOUTHERN CALIFORNIA PUBLIC POWER AUTHORITY	-		-	-	239,320,000	1 -
TAHOE-TRUCKEE UNIFIED SCHOOL DISTRICT	1,500,000	1	•	-	-	•
TURLOCK IRRIGATION DISTRICT	-		•	•	14,955,000	1 -
WOODLAND JOINT UNIFIED SCHOOL DISTRICT (CALIFORNI	A					
SCHOOL BOARDS ASSOC FINANCE CORP)12	3,895,000	1	-	-	•	-
YOSEMITE COMMUNITY COLLEGE DISTRICT	2,500,000	1	-	-	-	•
YUBA COMMUNITY COLLEGE DISTRICT	3,500,000	1	-	-	-	-
TOTAL	3,836,638,075 2	248	465,325,000 64	679,459,129	6 2,618,208,100	36 1,111,823,203 84

ISSUER	SPECIAL ASSESSMENT BONDS	TAX ALLOCATION BONDS	PUBLIC LEASE REVENUE/ OTHER BONDS	CERTIFICATES OF PARTICIPATION/ LEASES	OTHER
KERN COMMUNITY COLLEGE DISTRICT	-	-	<u>-</u>	27,500,000 1	• -
LIVERMORE VALLEY JOINT UNIFIED SCHOOL DISTRICT	-	-	-	•	•
MIDPENINSULA REGIONAL OPEN SPACE DISTRICT	•	-	•	•	-
NAPA VALLEY COMMUNITY COLLEGE DISTRICT	-	-	•	-	-
NEVADA IRRIGATION DISTRICT	-	-	-	1,580,000 1	•
OAKDALE IRRIGATION DISTRICT	-	-	•	8,855,000 1	-
PAJARO VALLEY UNIFIED SCHOOL DISTRICT	•	-	-	•	-
PIERCE JOINT UNIFIED SCHOOL DISTRICT (CALIFORNIA					
SCHOOL BOARDS ASSOC FINANCE CORP) 12	•	-	-	•	-
REDWOODS COMMUNITY COLLEGE DISTRICT	•	-	-	3,000,000 1	=
SACRAMENTO MUNICIPAL UTILITY DISTRICT	-	-	•	-	-
SACRAMENTO-YOLO PORT DISTRICT	-	-	-	•	-
SAN LUIS OBISPO COUNTY COMMUNITY COLLEGE DISTRICT	•	-	-	-	-
SANTA MARIA JOINT UNION HIGH SCHOOL DISTRICT	•	-	•		•
SIERRA JOINT COMMUNITY COLLEGE DISTRICT	•	-	-	•	-
SIERRA SANDS UNIFIED SCHOOL DISTRICT (CALIFORNIA					
SCHOOL BOARDS ASSOC FINANCE CORP)	-	-	-	=	•
SOUTH COAST AIR QUALITY MANAGEMENT DISTRICT BUILDIN	G				
CORP	•	-	16,675,000	1 -	-
SOUTHERN CALIFORNIA HOME FINANCING AUTHORITY	•	-	-	=	-
SOUTHERN CALIFORNIA PUBLIC POWER AUTHORITY	•	-	-	-	•
TAHOE-TRUCKEE UNIFIED SCHOOL DISTRICT	-	-	•	•	-
TURLOCK IRRIGATION DISTRICT	99,774 2	-	-	•	•
WOODLAND JOINT UNIFIED SCHOOL DISTRICT (CALIFORNIA					
SCHOOL BOARDS ASSOC FINANCE CORP) 12	•	-	•	-	-
YOSEMITE COMMUNITY COLLEGE DISTRICT	-	-	•	•	•
YUBA COMMUNITY COLLEGE DISTRICT	-		-	369,466` 1	•
TOTAL	935,129,804 164	684,395,396 5	4 1,645,170,431 3	32 2,239,466,063 177	100,000,000 1

ISSUER	INTERIM <u>Finance</u>		SINGLE- FAMILY Housing	MULTIFAMILY HOUSING	HOSPITAL/ HEALTH CARE	CAPITAL IMPROVEMENTS/ PUBLIC WORKS	
ALAMEDA COUNTY							
ALAMEDA	•		-	-	•	8,275,000	2
ALAMEDA COUNTY INDUSTRIAL DEVELOPMENT AUTHORITY	-		•	-	-	-	
ALAMEDA COUNTY TRANSPORTATION AUTHORITY	-		•	•	-	50,500,000	1
ALAMEDA UNIFIED SCHOOL DISTRICT	-		-	-	,•	-	
ALBANY	1,500,000	1	•	-	-	-	
BERKELEY	12,000,000	1	-	•	-	•	
DUBLIN	-		-	-	-	17,230,000	1
EDEN TOWNSHIP HOSPITAL DISTRICT	-		•	-	21,000,000	1 •	
EMERYVILLE PUBLIC FINANCING AUTHORITY	-		-	-	-	-	
FREMONT	9,000,000	1	-	-	-	3,410,000	2
HAYWARD UNIFIED SCHOOL DISTRICT	-		•	•	-	•	
LIVERMORE	3,000,000	1	-	10,000,000	1 -	11,505,000	2
NEW HAVEN UNIFIED SCHOOL DISTRICT	-		-	-	-	-	
NEWARK	-		•	-	-	5,320,000	1
NEWARK UNIFIED SCHOOL DISTRICT	2,150,000	1	-	-	-	-	
OAKLAND	30,000,000	1	-	-	30,000,000	1 -	
OAKLAND REDEVELOPMENT AGENCY			-	-	•	3,960,000	1
PLEDMONT UNIFIED SCHOOL DISTRICT	1,000,000	1	=	-	-	•	
PLEASANTON	-		-	-	-	46,247,929	4
PLEASANTON UNIFIED SCHOOL DISTRICT	3,000,000	1	•	-	-	-	
PORT OF OAKLAND	-		•	-	•	75,000,000	2
SAN LEANDRO	•		•	-	•	1,803,529	1
SAN LEANDRO UNIFIED SCHOOL DISTRICT	3,000,000	1	-	-	•	•	
SAN LORENZO UNIFIED SCHOOL DISTRICT	3,900,000	1	-	-	-	•	
UNION CITY	3,000,000	1	-	•	-	850,000	1

					COMMERCIAL/			
					INDUSTRIAL		•	
ISSUER	EDUCATION		REDEVELOPMENT		DEVELOPMENT		OTHER	
ALAMEDA COUNTY								
ALAMEDA	-		-		-		-	
ALAMEDA COUNTY INDUSTRIAL DEVELOPMENT AUTHORITY	•		-		17,750,000	5	-	
ALAMEDA COUNTY TRANSPORTATION AUTHORITY	-		-		-		•	
ALAMEDA UNIFIED SCHOOL DISTRICT	1,685,000	1	-		-		•	
ALBANY	-		-		-		-	
BERKELEY	=		-		-		•	
DUBLIN	-		-		•		-	
EDEN TOWNSHIP HOSPITAL DISTRICT	-		-		-		-	
EMERYVILLE PUBLIC FINANCING AUTHORITY	-		20,245,000	1	-		•	
FREMONT	-		-		-		-	
HAYWARD UNIFIED SCHOOL DISTRICT	3,675,800	2	-		-		-	
LIVERMORE	-		-		-		-	
NEW HAVEN UNIFIED SCHOOL DISTRICT	11,000,000	2	-		-		-	
NEWARK	-		-		-		•	
NEWARK UNIFIED SCHOOL DISTRICT	-		•		-		•	
OAKLAND	-		-		-		209,835,000	1
OAKLAND REDEVELOPMENT AGENCY	•		3,375,000	1	-		-	
PIEDMONT UNIFIED SCHOOL DISTRICT	•		-		-		-	
PLEASANTON	-		-		-		-	
PLEASANTON UNIFIED SCHOOL DISTRICT	5,000,000	1	•		-		•	
PORT OF CAKLAND	•		-		•		-	
SAN LEANDRO	•		-		•		-	
SAN LEANDRO UNIFIED SCHOOL DISTRICT	•		•		-		-	
SAN LORENZO UNIFIED SCHOOL DISTRICT	-		-		-		-	
UNION CITY	-		-		-		•	

ISSUER	INTERIM <u>Finance</u>		SINGLE- FAMILY HOUSING	MULTIFAMILY HOUSING	HOSPITAL/ HEALTH CARE	CAPITAL IMPROVEMENTS/ PUBLIC WORKS	
AMADOR COUNTY							
AMADOR COUNTY	-		-	-	-	236,706	1
PLYMOUTH	-		•	•	-	405,000	2
BUTTE_COUNTY							
BUTTE COUNTY	3,150,000	1	-	•	-	•	
CHICO UNIFIED SCHOOL DISTRICT	-		-	•	-	•	
CALAVERAS COUNTY							
CALAVERAS COUNTY WATER DISTRICT	-		-	-	-	314,053	1
CONTRA COSTA COUNTY	•						
ACALANES UNION HIGH SCHOOL DISTRICT	2,700,000	1	•	-	-	-	
ANTIOCH	-		-	-	-	35,910,749	3
ANTIOCH UNIFIED SCHOOL DISTRICT	4,200,000	1	•	-	•	-	
BRENTWOOD	-		•	-	-	11,170,800	2
CLAYTON	•		-	-	-	31,655,000	1
CONCORD	-		-	15,400,000	2 -	247,330	2
CONCORD REDEVELOPMENT AGENCY	-		-	•	•	-	
CONTRA COSTA COMMUNITY COLLEGE DISTRICT	5,000,000	1	-	-	•	-	
CONTRA COSTA COUNTY	45,000,000	1	72,000,000 1	-	-	64,707,750	3
CONTRA COSTA DELTA HIGHWAY JOINT POWERS FINANCING							
AUTHORITY	•		-	-	-	4,045,000	1
CONTRA COSTA SANITATION DISTRICT NO 7-A	•		=	-	-	17,210,000	1
CONTRA COSTA WATER DISTRICT	-		-	•	•	35,000,000	1
DANVILLE	-		-	-	•	15,620,000	1
EL CERRITO	1,400,000	1	-	-	-	•	

						COMMERCIAL/ INDUSTRIAL	
	<u>ISSUER</u>	EDUCATION .		REDEVELOPMENT		DEVELOPMENT	OTHER
	ANADOR COUNTY						
	ANADOR COUNTY	-		-		•	•
	PLYMOUTH	-		-		-	-
	BUTTE COUNTY						
	BUTTE COUNTY	•		•		-	-
	CHICO UNIFIED SCHOOL DISTRICT	3,800,000	1	-		-	_
	ON AMERICA COMMEN						
	CALAVERAS COUNTY	_				•	-
	CALAVERAS COUNTY WATER DISTRICT	-					
	CONTRA COSTA COUNTY						•
	ACALANES UNION HIGH SCHOOL DISTRICT	-		-		-	-
	ANTIOCH	_		-		-	-
	ANTIOCH UNIFIED SCHOOL DISTRICT	•		-		-	-
	BRENTWOOD	-		•		-	-
	CLAYTON	-		_		-	-
-	CONCORD	•		-		-	-
	CONCORD REDEVELOPMENT AGENCY	•		91,422,663	1	•	-
	CONTRA COSTA COMMUNITY COLLEGE DISTRICT	-		•		•	-
	CONTRA COSTA COUNTY	-		-		•	-
	CONTRA COSTA DELTA HIGHWAY JOINT POWERS FINANCING						
	AUTHORITY	•		•		-	-
	CONTRA COSTA SANITATION DISTRICT NO 7-A	-		•		•	-
	CONTRA COSTA WATER DISTRICT			-		-	-
	DANVILLE	_		-		•	-
	EL CERRITO			-		-	-
	FF CEUVITA						

	INTERIM	SINGLE- Family	MULTIFAMILY	HOSPITAL/	CAPITAL IMPROVEMENTS/	
<u>I SSUER</u>	FINANCE	HOUSING	HOUSING	HEALTH CARE	PUBLIC WORKS	
<u></u>						
HERCULES	•	-	•	-	3,000,000	1
LIBERTY UNION HIGH SCHOOL DISTRICT	•	-	-	-	-	
MARTINEZ	-	-	-	-	6,055,000	1
MARTINEZ UNIFIED SCHOOL DISTRICT	1,400,000 1	-	•	-	•	
MT VIEW SANITARY DISTRICT	-	-	-	-	3,625,000	1
PITTSBURG	-	•	8,800,000 1	-	2,440,000	1
PITTSBURG REDEVELOPMENT AGENCY	•	-	•	-	-	
PITTSBURG UNIFIED SCHOOL DISTRICT	3,000,000 1	-	-	-	•	
PLEASANT HILL	-	•	5,700,000 1	-	2,500,000	1
RICHMOND UNIFIED SCHOOL DISTRICT	•	-	•	-	-	
SAN PABLO	-	-	-	-	4,675,000	1
SAN RAMON	-	-	•	-	5,800,000	1
SAN RAMON PUBLIC FINANCING AUTHORITY	-	-	-	-	49,235,000	1
DEL NORTE COUNTY						
CRESCENT CITY	•	-	•	-	400,000	1
DEL NORTE COUNTY	2,100,000 1	-	-	-	•	
EL DORADO COUNTY						
EL DORADO COUNTY	-	•	•	•	1,467,300	1
GEORGETOWN DIVIDE PUBLIC UTILITY DISTRICT	-	-	•	-	1,250,000	1
LAKE TAHOE COMMUNITY COLLEGE DISTRICT	-	-	-	-	•	
FRESNO COUNTY						
CLOVIS	-	•	•	•	9,489,220	2
CLOVIS UNIFIED SCHOOL DISTRICT	6,120,000 1	•	-	=	=	

<u>I S SUE R</u>	EDUCATION		REDEVELOPMENT	COMMERCIAL/ Industrial D <u>evelopment</u>	<u>other</u>
					
HERCULES	•		-	-	-
LIBERTY UNION HIGH SCHOOL DISTRICT	5,000,000	1	-	-	-
MARTINEZ	•		-	-	-
MARTINEZ UNIFIED SCHOOL DISTRICT	5,000,000	1	-	-	-
MT VIEW SANITARY DISTRICT	-		-	-	-
PITTSBURG	-		-	-	-
PITTSBURG REDEVELOPMENT AGENCY	-		35,000,000	1 -	-
PITTSBURG UNIFIED SCHOOL DISTRICT	•		-	-	-
PLEASANT HILL	-		•	-	-
RICHMOND UNIFIED SCHOOL DISTRICT	9,800,000	1	•	-	-
SAN PABLO	-		-	-	•
SAN RAMON	-		•	-	-
SAN RAMON PUBLIC FINANCING AUTHORITY	-		-	-	•
DEL NORTE COUNTY					
CRESCENT CITY	-		-	-	-
DEL NORTE COUNTY	-		-	-	•
EL DORADO COUNTY					
EL DORADO COUNTY	•		•	-	-
GEORGETOWN DIVIDE PUBLIC UTILITY DISTRICT	-		-	-	-
LAKE TAHOE COMMUNITY COLLEGE DISTRICT	1,360,000	1	-	-	-
FRESNO COUNTY					
CLOVIS	•		•	-	
CLOVIS UNIFIED SCHOOL DISTRICT	24,000,000	1	•	-	-

ISSUER	INTERIM <u>Finance</u>		SINGLE- FAMILY HOUSING	MULTIFAMILY HOUSING	HOSPITAL/ HEALTH CARE	CAPITAL IMPROVEMENTS/ PUBLIC WORKS	
COALINGA	-		-	•	-	187,719	1
COALINGA REDEVELOPMENT AGENCY	•			-	-	-	
FIREBAUGH-LAS DELTAS UNIFIED SCHOOL DISTRICT	•		•	-	-	•	
FOWLER REDEVELOPMENT AGENCY	-		-	•	-	794,000	1
FRESNO	12,000,000	1	-	-	-	3,431,000	1
FRESNO COUNTY	50,000,000	1	-	-	-	•	
FRESHO JOINT POWERS FINANCING AUTHORITY	-		-	•	-	3,615,000	1
FRESNO UNIFIED SCHOOL DISTRICT	11,900,000	1	-	-	-	•	
KINGSBURG REDEVELOPMENT AGENCY	-		-	-	-	-	
ORANGE COVE REDEVELOPMENT AGENCY	-		-	-	•	1,230,000	1
PARLIER	-		-	-	-	1,140,400	1
GLENN COUNTY							
GLENN COUNTY (COUNTY SUPERVISORS ASSOCIATION							
OF CALIFORNIA) 12	1,750,000	1	-	•	-	-	
HUMBOLDT COUNTY							
ARCATA COMMUNITY DEVELOPMENT AGENCY	-		-	-	-	•	
EUREKA	-		-	=	-	5,225,000	1
EUREKA PUBLIC FINANCING AUTHORITY	-		-	•	-	-	
EUREKA SCHOOL DISTRICT	-		•	•	-	-	
HUMBOLDT COUNTY	4,100,000	1	•	-	-	-	
EMPEDIA: CONSTV							
IMPERIAL COUNTY			_	=	_	8,160,000	1
CALEXICO PEDEUELORMENT ACENCY	_		_		_	-	•
CALEXICO REDEVELOPMENT AGENCY EL CENTRO (SAN DIEGO AREA LOCAL GOVERNMENTS) 12	1,450,000	1	-	-	-	•	

					COMMERCIAL/ INDUSTRIAL		
ISSUER	<u>EDUCATION</u>		REDEVELOPMENT		DEVELOPMENT		OTHER
COALINGA	•		-		-		•
COALINGA REDEVELOPMENT AGENCY			5,000,000	1	-		-
FIREBAUGH-LAS DELTAS UNIFIED SCHOOL DISTRICT	850,000	1	-		-		-
FOWLER REDEVELOPMENT AGENCY	-		-		-		-
FRESNO .	-		-		7,780,000	1	-
FRESNO COUNTY	•		-		-		•
FRESHO JOINT POWERS FINANCING AUTHORITY	-		-		-		-
FRESNO UNIFIED SCHOOL DISTRICT	8,345,000	1	-		-		-
KINGSBURG REDEVELOPMENT AGENCY	-		470,000	1			-
ORANGE COVE REDEVELOPMENT AGENCY	· <u>-</u>		-		-		-
PARLIER	•		-		-		-
GLENN COUNTY							
GLENN COUNTY (COUNTY SUPERVISORS ASSOCIATION							
OF CALIFORNIA) ¹²	-		-		-		-
HUMBOLDT COUNTY							
ARCATA COMMUNITY DEVELOPMENT AGENCY	-		3,820,000	1	-		-
EUREKA	•		-		•		-
EUREKA PUBLIC FINANCING AUTHORITY	•		14,185,000	1	-		-
EUREKA SCHOOL DISTRICT	4,525,000	1	-		•		-
HUMBOLDT COUNTY	-		-		-		•
IMPERIAL COUNTY							
CALEXICO	-		-		•		-
CALEXICO REDEVELOPMENT AGENCY	•		1,500,000	1	٠		-
EL CENTRO (SAN DIEGO AREA LOCAL GOVERNMENTS) 12	-		-		-		•

ISSUER	INTERIM FINANCE		SINGLE- FAMILY <u>Housing</u>	MULTIFAMILY HOUSING	HOSPITAL/ HEALTH CARE	CAPITAL IMPROVEMENTS/ PUBLIC WORKS	
				_	_	-	
IMPERIAL COMMUNITY COLLEGE DISTRICT	-		-	-	_		
IMPERIAL COUNTY	5,500,000	1	-	-	_	105,100	1
PALO VERDE COUNTY WATER DISTRICT	-		•	•	-	105,100	•
WESTMORLAND UNION ELEMENTARY SCHOOL DISTRICT	-		•	•	-	_	
KERN COUNTY						7 000 000	•
ARVIN	-		•	-	-	7,890,000	1
BAKERSFIELD	-		-	-	18,500,000	1 34,489,537	5
BAKERSFIELD CITY SCHOOL DISTRICT	5,000,000	1	-	•	-	-	_
KERN COUNTY	-		-	-	-	351,000	1
KERN COUNTY BOARD OF EDUCATION	3,800,000	1	-	•	•	•	
KERN UNION HIGH SCHOOL DISTRICT	5,000,000	1	•	•	-	-	
NORRIS SCHOOL DISTRICT	-		•	-	-	•	_
OLCESE WATER DISTRICT	•		-	•	-	1,200,000	1
PANAMA UNION SCHOOL DISTRICT	-		-	-	•	•	
RIDGECREST	-		•	-	-	16,428,449	4
RIDGECREST REDEVELOPMENT AGENCY	•		-	3,000,000 1	•	•	
ROSEDALE UNION SCHOOL DISTRICT	-		-	-	•	-	
TEHACHAPI-CUMMINGS COUNTY WATER DISTRICT	_		-	-	=	2,172,769	1
TEHACHAPI	-		-	-	-	4,100,000	2
TEHACHAPI UNIFIED SCHOOL DISTRICT (CALIFORNIA SCHOOL				•			
BOARDS ASSOC FINANCE CORP) 12	1,395,000	1	•	•	-	•	
WASCO PUBLIC UTILITY DISTRICT	-		-	-	-	3,430,000	1
WEST KERN COMMUNITY COLLEGE DISTRICT	1,000,000	1	-	-	-	-	
KINGS COUNTY							
CORCORAN JOINT POWERS FINANCE AUTHORITY	-		•	-	•	-	
HANFORD	-		-	-	-	1,760,000	1

				COMMERCIAL/ INDUSTRIAL	
ISSUER	EDUCATION	<u> </u>	REDEVELOPMENT	DEVELOPMENT	OTHER
IMPERIAL COMMUNITY COLLEGE DISTRICT	2,500,000	1	•	-	•
IMPERIAL COUNTY	-		-	-	-
PALO VERDE COUNTY WATER DISTRICT	-		-	-	•
WESTMORLAND UNION ELEMENTARY SCHOOL DISTRICT	350,000	1	-	•	•
KERN COUNTY					
ARVIN	-		-	-	-
BAKERSFIELD	-		-	•	•
BAKERSFIELD CITY SCHOOL DISTRICT	-		-	•	-
KERN COUNTY	-		-	-	-
KERN COUNTY BOARD OF EDUCATION	-		•	-	-
KERN UNION HIGH SCHOOL DISTRICT	-		.	-	-
NORRIS SCHOOL DISTRICT	2,000,000	1	-	•	•
OLCESE WATER DISTRICT	-		-	•	-
PANAMA UNION SCHOOL DISTRICT	9,500,000	1	-	=	•
RIDGECREST	-		-		•
RIDGECREST REDEVELOPMENT AGENCY	-		-	-	-
ROSEDALE UNION SCHOOL DISTRICT	3,175,000	1	-	÷	-
TEHACHAPI-CUMMINGS COUNTY WATER DISTRICT	-		-	-	•
TEHACHAPI	-		-	-	-
TEHACHAPI UNIFIED SCHOOL DISTRICT (CALIFORNIA SCHOOL	-				
BOARDS ASSOC FINANCE CORP) 12	•		•	•	-
WASCO PUBLIC UTILITY DISTRICT	-		-	-	-
WEST KERN COMMUNITY COLLEGE DISTRICT	-		-	<u>-</u>	•
KINGS COUNTY					
CORCORAN JOINT POWERS FINANCE AUTHORITY	-		3,285,000	1 -	-
HANFORD	-		-	-	•

KINGS COUNTY REEF-SUNSET UNIFIED SCHOOL DISTRICT STRATFORD PUBLIC UTILITY DISTRICT LAKE COUNTY CLEARLAKE SPRING VALLEY LAKES COUNTY SERVICE AREA NO? LASSEN COUNTY LASSEN COUNTY LASSEN COUNTY LASSEN MUNICIPAL UTILITY DISTRICT LAGANGELES COUNTY LASSEN MUNICIPAL UTILITY DISTRICT LOS ANGELES COUNTY ALHAMBRA ANTELOPE VALLEY UNION HIGH SCHOOL DISTRICT (LOS ANGELES CO SCHOOL AND COMMUNITY COLLEGE DISTRICTS) ANGELES CO SCHOOL AND COMMUNITY COLLEGE DISTRICTS) BADSHIT PARK REDEVELOPMENT AGENCY BASSETT UNIFIED SCHOOL DISTRICT (LOS ANGELES CO SCHOOL AND COMMUNITY COLLEGE DISTRICTS) BASSETT UNIFIED SCHOOL DISTRICT (LOS ANGELES CO SCHOOL AND COMMUNITY COLLEGE DISTRICTS) BASSETT UNIFIED SCHOOL DISTRICT (LOS ANGELES CO SCHOOL AND COMMUNITY COLLEGE DISTRICTS) BASSETT UNIFIED SCHOOL DISTRICT (LOS ANGELES CO SCHOOL AND COMMUNITY COLLEGE DISTRICTS) BASSETT UNIFIED SCHOOL DISTRICT (LOS ANGELES CO SCHOOL AND COMMUNITY COLLEGE DISTRICTS) BASSETT UNIFIED SCHOOL DISTRICT (LOS ANGELES CO SCHOOL AND COMMUNITY COLLEGE DISTRICTS) 2,000,000 1 53,845,000 1	ISSUER	INTERIM FINANCE		SINGLE- Family Housing	MULTIFAMILY HOUSING	HOSPITAL/ HEALTH CARE	CAPITAL IMPROVEMENTS/ _PUBLIC_WORKS	_
Name Stratford Public Utility District						_	0.5/5.000	1
LAKE COUNTY CLEARLAKE		-		•	<u>-</u>	_	7,543,000	•
LAKE COUNTY CLEARLAXE		•		-	•	•	50.000	
CLEARLAKE 800,000 1	STRATFORD PUBLIC UTILITY DISTRICT			•	•	-	30,000	'
CLEARLAKE 800,000 1	LAKE COUNTY							
LASSEN COUNTY LASSEN COUNTY SERVICE AREA NO ?		800,000	1	-	•	-	-	
LASSEN COUNTY LASSEN MUNICIPAL UTILITY DISTRICT 440,000 1 23,225,000 1 SUSANVILLE 7,000,000 1 2,990,000 1 LOS ANGELES COUNTY ALHAMBRA ANTELOPE VALLEY UNION HIGH SCHOOL DISTRICT (LOS ANGELES CO SCHOOL AND COMMUNITY COLLEGE DISTRICTS) ANTELOPE VALLEY UNION HIGH SCHOOL DISTRICT (LOS ANGELES CO SCHOOL AND COMMUNITY COLLEGE DISTRICTS) ANTELOPE VALLEY UNION HIGH SCHOOL DISTRICT AUSUA UNIFIED SCHOOL DISTRICT BASSETT UNIFIED SCHOOL DISTRICT (LOS ANGELES CO SCHOOL AND COMMUNITY COLLEGE DISTRICTS) BASSETT UNIFIED SCHOOL DISTRICT (LOS ANGELES CO SCHOOL AND COMMUNITY COLLEGE DISTRICTS) BASSETT UNIFIED SCHOOL DISTRICT (LOS ANGELES CO SCHOOL AND COMMUNITY COLLEGE DISTRICTS) BASSETT UNIFIED SCHOOL DISTRICT (LOS ANGELES CO SCHOOL AND COMMUNITY COLLEGE DISTRICTS) BELL GARDENS REDEVELOPMENT AGENCY BELL GARDENS REDEVELOPMENT AGENCY SERVE OROO. 1		-		-	-	-	200,000	1
LASSEN COUNTY LASSEN MUNICIPAL UTILITY DISTRICT 440,000 1 23,225,000 1 SUSANVILLE 7,000,000 1 2,990,000 1 LOS ANGELES COUNTY ALHAMBRA ANTELOPE VALLEY UNION HIGH SCHOOL DISTRICT (LOS ANGELES CO SCHOOL AND COMMUNITY COLLEGE DISTRICTS) ANTELOPE VALLEY UNION HIGH SCHOOL DISTRICT (LOS ANGELES CO SCHOOL AND COMMUNITY COLLEGE DISTRICTS) ANTELOPE VALLEY UNION HIGH SCHOOL DISTRICT AUSUA UNIFIED SCHOOL DISTRICT BASSETT UNIFIED SCHOOL DISTRICT (LOS ANGELES CO SCHOOL AND COMMUNITY COLLEGE DISTRICTS) BASSETT UNIFIED SCHOOL DISTRICT (LOS ANGELES CO SCHOOL AND COMMUNITY COLLEGE DISTRICTS) BASSETT UNIFIED SCHOOL DISTRICT (LOS ANGELES CO SCHOOL AND COMMUNITY COLLEGE DISTRICTS) BASSETT UNIFIED SCHOOL DISTRICT (LOS ANGELES CO SCHOOL AND COMMUNITY COLLEGE DISTRICTS) BELL GARDENS REDEVELOPMENT AGENCY BELL GARDENS REDEVELOPMENT AGENCY SERVE OROO. 1								
LASSEM MUNICIPAL UTILITY DISTRICT SUSANVILLE		2 400 000	•				_	
SUSANVILLE - 7,000,000 1 2,990,000 1 LOS ANGELES COUNTY ALHAMBRA ANTELOPE VALLEY UNION HIGH SCHOOL DISTRICT (LOS ANGELES CO SCHOOL AND COMMUNITY COLLEGE DISTRICTS) ANTELOPE VALLEY UNION HIGH SCHOOL DISTRICT (LOS ANGELES CO SCHOOL AND COMMUNITY COLLEGE DISTRICTS) ANTELOPE VALLEY UNION HIGH SCHOOL DISTRICT (LOS ANGELES CO SCHOOL AND COMMUNITY COLLEGE DISTRICTS) 3,000,000 1	•			-	-	_	27 225 000	1
LOS ANGELES COUNTY ALHAMBRA ANTELOPE VALLEY UNION HIGH SCHOOL DISTRICT (LOS ANGELES CO SCHOOL AND COMMUNITY COLLEGE DISTRICTS) ANTELOPE VALLEY UNION HIGH SCHOOL DISTRICT (LOS ANGELES CO SCHOOL AND COMMUNITY COLLEGE DISTRICTS) ANGELES CO SCHOOL AND COMMUNITY COLLEGE DISTRICTS) AZUSA UNIFIED SCHOOL DISTRICT BALDWIN PARK REDEVELOPMENT AGENCY BASSETT UNIFIED SCHOOL DISTRICT (LOS ANGELES CO SCHOOL AND COMMUNITY COLLEGE DISTRICTS) BASSETT UNIFIED SCHOOL DISTRICT (LOS ANGELES CO SCHOOL AND COMMUNITY COLLEGE DISTRICTS) BASSETT UNIFIED SCHOOL DISTRICT (LOS ANGELES CO SCHOOL AND COMMUNITY COLLEGE DISTRICTS) BASSETT UNIFIED SCHOOL DISTRICT (LOS ANGELES CO SCHOOL AND COMMUNITY COLLEGE DISTRICTS) BELL GARDENS REDEVELOPMENT AGENCY		440,000	•	-	•	7 000 000	• •	•
ALHAMBRA ANTELOPE VALLEY UNION HIGH SCHOOL DISTRICT (LOS ANGELES CO SCHOOL AND COMMUNITY COLLEGE DISTRICTS) ANTELOPE VALLEY UNION HIGH SCHOOL DISTRICT (LOS ANGELES CO SCHOOL AND COMMUNITY COLLEGE DISTRICTS) ANGELES CO SCHOOL AND COMMUNITY COLLEGE DISTRICTS) AZUSA UNIFIED SCHOOL DISTRICT BALDWIN PARK REDEVELOPMENT AGENCY BASSETT UNIFIED SCHOOL DISTRICT (LOS ANGELES CO SCHOOL AND COMMUNITY COLLEGE DISTRICTS) BASSETT UNIFIED SCHOOL DISTRICT (LOS ANGELES CO SCHOOL AND COMMUNITY COLLEGE DISTRICTS) AZUSA BELL GARDENS REDEVELOPMENT AGENCY ANGELES CO SCHOOL AND COMMUNITY COLLEGE DISTRICTS) SUSANVILLE	-		-	•	7,000,000	1 2,990,000	•	
ANTELOPE VALLEY UNION HIGH SCHOOL DISTRICT (LOS ANGELES CO SCHOOL AND COMMUNITY COLLEGE DISTRICTS) ¹² ANTELOPE VALLEY UNION HIGH SCHOOL DISTRICT (LOS ANGELES CO SCHOOL AND COMMUNITY COLLEGE DISTRICTS) ¹² AZUSA UNIFIED SCHOOL DISTRICT BALDWIN PARK REDEVELOPMENT AGENCY BASSETT UNIFIED SCHOOL DISTRICT (LOS ANGELES CO SCHOOL AND COMMUNITY COLLEGE DISTRICTS) ¹² 2,000,000 1 BASSETT UNIFIED SCHOOL DISTRICT (LOS ANGELES CO SCHOOL AND COMMUNITY COLLEGE DISTRICTS) ¹² 2,000,000 1 BELL GARDENS REDEVELOPMENT AGENCY FY 8/5 000 1	LOS ANGELES COUNTY							
ANGELES CO SCHOOL AND COMMUNITY COLLEGE DISTRICTS) 2,000,000 1	ALHAMBRA	3,000,000	1	-	-	-	-	
ANTELOPE VALLEY UNION HIGH SCHOOL DISTRICT (LOS ANGELES CO SCHOOL AND COMMUNITY COLLEGE DISTRICTS) AZUSA UNIFIED SCHOOL DISTRICT BALDWIN PARK REDEVELOPMENT AGENCY BASSETT UNIFIED SCHOOL DISTRICT (LOS ANGELES CO SCHOOL AND COMMUNITY COLLEGE DISTRICTS) BASSETT UNIFIED SCHOOL DISTRICT (LOS ANGELES CO SCHOOL AND COMMUNITY COLLEGE DISTRICTS) CONSCHOOL AND COMMUNITY COLLEGE DISTRICTS) A,000,000 1	ANTELOPE VALLEY UNION HIGH SCHOOL DISTRICT (LOS							
ANTELOPE VALLEY UNION HIGH SCHOOL DISTRICT (LOS ANGELES CO SCHOOL AND COMMUNITY COLLEGE DISTRICTS) AZUSA UNIFIED SCHOOL DISTRICT BALDWIN PARK REDEVELOPMENT AGENCY BASSETT UNIFIED SCHOOL DISTRICT (LOS ANGELES CO SCHOOL AND COMMUNITY COLLEGE DISTRICTS) BASSETT UNIFIED SCHOOL DISTRICT (LOS ANGELES CO SCHOOL AND COMMUNITY COLLEGE DISTRICTS) CONSCHOOL AND COMMUNITY COLLEGE DISTRICTS) A,000,000 1	ANGELES CO SCHOOL AND COMMUNITY COLLEGE DISTRICTS) 12	2,000,000	1	-	•	-	-	
AZUSA UNIFIED SCHOOL DISTRICT BALDWIN PARK REDEVELOPMENT AGENCY BASSETT UNIFIED SCHOOL DISTRICT (LOS ANGELES CO SCHOOL AND COMMUNITY COLLEGE DISTRICTS) 2 2,000,000 1	ANTELOPE VALLEY UNION HIGH SCHOOL DISTRICT (LOS							
AZUSA UNIFIED SCHOOL DISTRICT BALDWIN PARK REDEVELOPMENT AGENCY BASSETT UNIFIED SCHOOL DISTRICT (LOS ANGELES CO SCHOOL AND COMMUNITY COLLEGE DISTRICTS) 2 2,000,000 1	ANGELES CO SCHOOL AND COMMUNITY COLLEGE DISTRICTS) 12	3,000,000	1	•	-	-	•	
BALDWIN PARK REDEVELOPMENT AGENCY BASSETT UNIFIED SCHOOL DISTRICT (LOS ANGELES CO SCHOOL AND COMMUNITY COLLEGE DISTRICTS) BASSETT UNIFIED SCHOOL DISTRICT (LOS ANGELES CO SCHOOL AND COMMUNITY COLLEGE DISTRICTS) 2,000,000 1		-		•	-	•	-	
BASSETT UNIFIED SCHOOL DISTRICT (LOS ANGELES CO SCHOOL AND COMMUNITY COLLEGE DISTRICTS) 12 2,000,000 1		_		-	-	-	-	
SCHOOL AND COMMUNITY COLLEGE DISTRICTS) 2,000,000 1	-					•		
BASSETT UNIFIED SCHOOL DISTRICT (LOS ANGELES CO SCHOOL AND COMMUNITY COLLEGE DISTRICTS) 12 2,000,000 1		2,000,000	1	-	-	-	•	
SCHOOL AND COMMUNITY COLLEGE DISTRICTS) 2,000,000 1		_,						
BELL GARDENS REDEVELOPMENT AGENCY		2,000,000	1	÷	-	-	-	
E7 0/E 000 1		-		-	•	•	-	
	BEVERLY HILLS	-			•	-	53,845,000	1

<u>I SSUER</u>	EDUCATION		REDEVELOPMENT		COMMERCIAL/ INDUSTRIAL DEVELOPMENT	OTHER
KINGS COUNTY	_		-		•	-
REEF-SUNSET UNIFIED SCHOOL DISTRICT	4,680,000	1	-		-	-
STRATFORD PUBLIC UTILITY DISTRICT	-		-		•	-
LAKE COUNTY						
CLEARLAKE	_		-		•	-
SPRING VALLEY LAKES COUNTY SERVICE AREA NO 2	-		•		-	-
LASSEN COUNTY						
LASSEN COUNTY	=		•		-	-
LASSEN MUNICIPAL UTILITY DISTRICT	-		-		-	-
SUSANVILLE	-		•		-	-
LOS ANGELES COUNTY						
ALHAMBRA	-		-		•	-
ANTELOPE VALLEY UNION HIGH SCHOOL DISTRICT (LOS						
ANGELES CO SCHOOL AND COMMUNITY COLLEGE DISTRICTS)	-		-		•	•
ANTELOPE VALLEY UNION HIGH SCHOOL DISTRICT (LOS						
ANGELES CO SCHOOL AND COMMUNITY COLLEGE DISTRICTS)	-		-		-	•
AZUSA UNIFIED SCHOOL DISTRICT	6,000,000	2	•		•	=
BALDWIN PARK REDEVELOPMENT AGENCY	-		5,000,000	1	•	-
BASSETT UNIFIED SCHOOL DISTRICT (LOS ANGELES CO						
SCHOOL AND COMMUNITY COLLEGE DISTRICTS) 12	-		=		-	•
BASSETT UNIFIED SCHOOL DISTRICT (LOS ANGELES CO						
SCHOOL AND COMMUNITY COLLEGE DISTRICTS) 12	-		-		-	-
BELL GARDENS REDEVELOPMENT AGENCY	-		2,740,000	1	•	-
BEVERLY HILLS	-		•		•	•

ISSUER	INTERIM FINANCE		SINGLE- FAMILY HOUSING	MULTIFAMILY HOUSING	HOSPITAL/ HEALTH CARE	CAPITAL IMPROVEMENTS/ PUBLIC WORKS	
BURBANK UNIFIED SCHOOL DISTRICT (LOS ANGELES CO							
SCHOOL AND COMMUNITY COLLEGE DISTRICTS) 12	5,000,000	1	•	•	-	•	
CHARTER OAK UNIFIED SCHOOL DISTRICT (LOS ANGELES CO							
SCHOOL AND COMMUNITY COLLEGE DISTRICTS) 12	2,000,000	1	-	-	-	-	
CHARTER OAK UNIFIED SCHOOL DISTRICT (LOS ANGELES CO							
SCHOOL AND COMMUNITY COLLEGE DISTRICTS) 12	2,100,000	1	-	-	•	-	
CITRUS COMMUNITY COLLEGE DISTRICT (LOS ANGELES CO							
SCHOOL AND COMMUNITY COLLEGE DISTRICTS) 12	2,000,000	1	-	-	•	-	
COMMERCE REDEVELOPMENT AGENCY	•		-	-	•	-	
COVINA-VALLEY UNIFIED SCHOOL DISTRICT (LOS ANGELES							
CO SCHOOL AND COMMUNITY COLLEGE DISTRICTS) 12	5,000,000	1	-	•	-	-	
CULVER CITY UNIFIED SCHOOL DISTRICT (LOS ANGELES CO							
SCHOOL AND COMMUNITY COLLEGE DISTRICTS) 12	2,000,000	1	-	-	-	•	
CULVER CITY UNIFIED SCHOOL DISTRICT (LOS ANGELES CO							
SCHOOL AND COMMUNITY COLLEGE DISTRICTS) 12	2,000,000	1	-	•	-	-	
DUARTE REDEVELOPMENT AGENCY	-		-	-	-	- .	
EL SEGUNDO	3,000,000	1,	•	-	-	1,740,000	1
GARDENA	4,000,000	1,	•	•	•	11,140,000	1
GLENDALE .	-	•	•	•	•	12,255,000	1
GLENDALE COMMUNITY COLLEGE DISTRICT (LOS ANGELES CO							
SCHOOL AND COMMUNITY COLLEGE DISTRICTS) 12	2,500,000	1	-	-	-	•	
GLENDALE COMMUNITY COLLEGE DISTRICT (LOS ANGELES CO							
SCHOOL AND COMMUNITY COLLEGE DISTRICTS) 12	2,400,000	1	-	•	=	•	
HAWAIIAN GARDENS PUBLIC FINANCING AUTHORITY	-		-	-	•	-	
HAWAITAN GARDENS REDEVELOPMENT AGENCY	-		•	<u>-</u> `	•	-	
HAWTHORNE ELEMENTARY SCHOOL DISTRICT (LOS ANGELES CO					•		
SCHOOL AND COMMUNITY COLLEGE DISTRICTS) 12	2,000,000	1	-	-	-	-	
HUNTINGTON PARK	1,600,000	1	-	-	-	-	

<u>I SSUER</u>	EDUCATION	REDEVELOPMENT	COMMERCIAL/ INDUSTRIAL DEVELOPMENT	<u>other</u>
BURBANK UNIFIED SCHOOL DISTRICT (LOS ANGELES CO				
SCHOOL AND COMMUNITY COLLEGE DISTRICTS) 12	-	-	-	-
CHARTER OAK UNIFIED SCHOOL DISTRICT (LOS ANGELES CO				
SCHOOL AND COMMUNITY COLLEGE DISTRICTS) 12	-	-	•	-
CHARTER OAK UNIFIED SCHOOL DISTRICT (LOS ANGELES CO				
SCHOOL AND COMMUNITY COLLEGE DISTRICTS) 12	-	•	•	-
CITRUS COMMUNITY COLLEGE DISTRICT (LOS ANGELES CO				
SCHOOL AND COMMUNITY COLLEGE DISTRICTS) 12	-	•	•	-
COMMERCE REDEVELOPMENT AGENCY	•	44,640,000	1 -	-
COVINA-VALLEY UNIFIED SCHOOL DISTRICT (LOS ANGELES				
CO SCHOOL AND COMMUNITY COLLEGE DISTRICTS) 12	•		-	-
CULVER CITY UNIFIED SCHOOL DISTRICT (LOS ANGELES CO				
SCHOOL AND COMMUNITY COLLEGE DISTRICTS)	-	•	•	-
CULVER CITY UNIFIED SCHOOL DISTRICT (LOS ANGELES CO				
SCHOOL AND COMMUNITY COLLEGE DISTRICTS)	•	-	•	•
DUARTE REDEVELOPMENT AGENCY	-	12,925,000	4 -	-
EL SEGUNDO	-	-	-	-
GARDENA	•	-	•	-
GLENDALE	-	•	•	•
GLENDALE COMMUNITY COLLEGE DISTRICT (LOS ANGELES CO				
SCHOOL AND COMMUNITY COLLEGE DISTRICTS) 12	-	-	-	-
GLENDALE COMMUNITY COLLEGE DISTRICT (LOS ANGELES CO				
SCHOOL AND COMMUNITY COLLEGE DISTRICTS) 12	-	-	-	-
HAWAIIAN GARDENS PUBLIC FINANCING AUTHORITY	-	11,035,000	1 -	•
HAWAIIAN GARDENS REDEVELOPMENT AGENCY	-	15,890,000	1 -	-
HAWTHORNE ELEMENTARY SCHOOL DISTRICT (LOS ANGELES CO				
SCHOOL AND COMMUNITY COLLEGE DISTRICTS) 12	-		-	•
HUNTINGTON PARK	•	-	•	•

<u>ISSUER</u>	INTERIM <u>FINANCE</u>		SINGLE- FAMILY Housing	MULTEFAMELY Housing		HOSPITAL/ HEALTH CARE	CAPITAL [MPROVEMENTS/ _PUBLIC_WORKS	
INDUSTRY	-		•	-		-	40,000,000	1
INGLEWOOD UNIFIED SCHOOL DISTRICT	2,000,000	1	•	•		-	-	
LA VERNE	-		- '	•		•	5,000,000	1
LANCASTER REDEVELOPMENT AGENCY	-	'	-	30,250,000	3	-	-	
LANCASTER SCHOOL DISTRICT (LOS ANGELES CO SCHOOL								
AND COMMUNITY COLLEGE DISTRICTS) 12	3,300,000	1	-	-		-	•	
LANCASTER SCHOOL DISTRICT (LOS ANGELES CO SCHOOL								
AND COMMUNITY COLLEGE DISTRICTS) 12	1,700,000	1	•	•		•	•	
LONG BEACH	18,500,000	1	-	-		-	9,205,000	1
LONG BEACH REDEVELOPMENT AGENCY	•		-	-		-	•	
LOS ANGELES	-		•	34,000,000	1	-	183,890,000	3
LOS ANGELES CO SCHOOLS REGIONALIZED BUS SERVICES								
CORP (CERRITOS COMMUNITY COLLEGE DISTRICT) 12	-		•	-		-	-	
LOS ANGELES CO SCHOOLS REGIONALIZED BUS SERVICES						_		
CORP (COMPTON COMMUNITY COLLEGE DISTRICT) 12	-		-	-		-	-	
LOS ANGELES CO SCHOOLS REGIONALIZED BUS SERVICES								
CORP (GLENDALE UNIFIED SCHOOL DISTRICT) 12	-		-	-		· •	•	•
LOS ANGELES CO SCHOOLS REGIONALIZED BUS SERVICES								
CORP (LONG BEACH UNIFIED SCHOOL DISTRICT) 12	-		-	•		-	-	
LOS ANGELES COUNTY	1,835,000,000	3	-	-		-	101,118,888	2
LOS ANGELES COUNTY CAPITAL ASSET LEASING CORP	-		-	-		•	16,970,000	
LOS ANGELES COUNTY CFD NO 1	-		•	-		•	8,155,000	
LOS ANGELES COUNTY CFD NO 2	-		•	•		-	14,235,000	1
LOS ANGELES COUNTY HEALTH FACILITIES AUTHORITY	-		•	•		116,315,000	1 -	
LOS ANGELES COUNTY HOUSING AUTHORITY	-		-	95,100,000	3	-	•	
LOS ANGELES COUNTY INDUSTRIAL DEVELOPMENT AUTHORI	TY -		-	-		•	•	
LOS ANGELES COUNTY TRANSPORTATION COMMISSION	-		-	-		•	112,274,129	
LOS ANGELES DEPARTMENT OF WATER AND POWER	•		•	•		-	150,000,000	2

<u>ISSUER</u>	EDUCATION		REDEVELOPMENT		COMMERCIAL/ INDUSTRIAL DEVELOPMENT		OTHER	
	_		_		_		_	
INDUSTRY	-				_		-	
INGLEWOOD UNIFIED SCHOOL DISTRICT	-		_		_		-	
LA VERNE	-		38,005,000	7	_			
LANCASTER REDEVELOPMENT AGENCY	•		38,003,000	•				
LANCASTER SCHOOL DISTRICT (LOS ANGELES CO SCHOOL					_		_	
AND COMMUNITY COLLEGE DISTRICTS)	•		-		_			
LANCASTER SCHOOL DISTRICT (LOS ANGELES CO SCHOOL					_		_	
AND COMMUNITY COLLEGE DISTRICTS) 12	•		-		•		_	
LONG BEACH	-		47 473 777	2	_		_	
LONG BEACH REDEVELOPMENT AGENCY	-		63,632,733	2	_		_	
LOS ANGELES	10,790,000	1	-		•		-	
LOS ANGELES CO SCHOOLS REGIONALIZED BUS SERVICES	5 /05 000						_	
CORP (CERRITOS COMMUNITY COLLEGE DISTRICT)	2,425,000	1	-		-		-	
LOS ANGELES CO SCHOOLS REGIONALIZED BUS SERVICES								
CORP (COMPTON COMMUNITY COLLEGE DISTRICT) 12	1,200,000	1	-		-		•	
LOS ANGELES CO SCHOOLS REGIONALIZED BUS SERVICES								
CORP (GLENDALE UNIFIED SCHOOL DISTRICT) 12	5,000,000	1	-		-		•	
LOS ANGELES CO SCHOOLS REGIONALIZED BUS SERVICES								
CORP (LONG BEACH UNIFIED SCHOOL DISTRICT) 12	5,000,000	1	•		-		-	
LOS ANGELES COUNTY	-		-		-		100,000,000	1
LOS ANGELES COUNTY CAPITAL ASSET LEASING CORP	-		-		-		-	
LOS ANGELES COUNTY CFD NO 1	•		-		-		•	
LOS ANGELES COUNTY CFD NO 2	-		•		-		•	
LOS ANGELES COUNTY HEALTH FACILITIES AUTHORITY	-		₹		-		•	
LOS ANGELES COUNTY HOUSING AUTHORITY	-		-		•		-	
LOS ANGELES COUNTY INDUSTRIAL DEVELOPMENT AUTHORITY	-		• -		6,200,000	1	-	
LOS ANGELES COUNTY TRANSPORTATION COMMISSION	•		-		•		-	
LOS ANGELES DEPARTMENT OF WATER AND POWER	-		•		-		•	

ISSUER	INTERIM FINANCE		SINGLE- FAMILY HOUSING		MULTIFAMILY housing		HOSPITAL/		CAPITAL IMPROVEMENTS/ PUBLIC WORKS	
LOS ANGELES HARBOR DEPARTMENT	-				-		-		138,830,000	1
LOS ANGELES INDUSTRIAL DEVELOPMENT AUTHORITY	-		-		-		- -		-	•
LOS ANGELES UNIFIED SCHOOL DISTRICT	•		-		-		₹.		-	
MANHATTAN BEACH CITY SCHOOL DISTRICT (LOS ANGELES CO										
SCHOOL AND COMMUNITY COLLEGE DISTRICTS) 12	1,500,000	1	-		•		-		•	
MAYWOOD	250,000	1	•		-		-		-	
MONTEBELLO	4,200,000	1	•		-		-		-	
PALMDALE	-		25,554,900	1	-		-		•	
PALMDALE SCHOOL DISTRICT	•		-		-		•		-	
PALOS VERDES PENINSULA UNIFIED SCHOOL DISTRICT	4,800,000	1	-		-		-		-	
PARAMOUNT HOUSING AUTHORITY	-		-		28,500,000	1	-		-	
PASADENA	•		-		-		5,455,000	1	14,405,000	1
POMONA	-		24,700,000	1	-		-		10,400,000	1
POMONA PUBLIC FINANCE AUTHORITY	-		-		-		-		-	
QUARTZ HILL WATER DISTRICT CFD NO 1	•		-		-		-		3,500,000	1
REDONDO BEACH CITY SCHOOL DISTRICT (LOS ANGELES CO										
SCHOOL AND COMMUNITY COLLEGE DISTRICTS) 12	2,000,000	1	•		-		-		-	
REGIONAL AIRPORTS IMPROVEMENT CORPORATION	-		-		•		•		36,500,000	1
ROWLAND UNIFIED SCHOOL DISTRICT (LOS ANGELES CO										
SCHOOL AND COMMUNITY COLLEGE DISTRICTS) 12	5,000,000	1	-		-		-		-	
SAN DIMAS	•		-		5,670,000	1	-		•	
SAN DIMAS REDEVELOPMENT AGENCY	-		-		-		-		-	
SAN FERNANDO	-		-		•		-		2,300,75	1
SANTA MONICA COMMUNITY COLLEGE DISTRICT	-		-		-		-		12,815,000	1
SANTA MONICA REDEVELOPMENT AGENCY	•		•		-		•		-	
SANTA MONICA-MALIBU UNIFIED SCHOOL DISTRICT (LOS										
ANGELES CO SCHOOL AND COMMUNITY COLLEGE DISTRICTS) 12	4,000,000	1	-		•		-		-	
SIERRA MADRE FINANCING AUTHORITY	-		•		-		-		8,410,000	1

					COMMERCIAL/		
ISSUER	EDUCATION .		REDEVELOPMENT		INDUSTRIAL DEVELOPMENT		OTHER
ISSUER	EDDERTION		REDEVELOPPIENT				
LOS ANGELES HARBOR DEPARTMENT	-		-		-		-
LOS ANGELES INDUSTRIAL DEVELOPMENT AUTHORITY	-		-		3,500,000	1	-
LOS ANGELES UNIFIED SCHOOL DISTRICT	43,830,000	1	-		-		-
MANHATTAN BEACH CITY SCHOOL DISTRICT (LOS ANGELES (00						
SCHOOL AND COMMUNITY COLLEGE DISTRICTS) 12	•		-		-		-
MAYWOOD	-		•		•		•
MONTEBELLO	•		-		-		-
PALMDALE	-		-		-		-
PALMDALE SCHOOL DISTRICT	1,925,000	1	-		.		-
PALOS VERDES PENINSULA UNIFIED SCHOOL DISTRICT	-		-		-		-
PARAMOUNT HOUSING AUTHORITY	-		-		•		-
PASADENA	12,100,000	1	-		=		-
POMONA	-		-		•		-
POMONA PUBLIC FINANCE AUTHORITY	-		71,585,000	1	-		-
QUARTZ HILL WATER DISTRICT CFD NO 1	-		-		-		-
REDONDO BEACH CITY SCHOOL DISTRICT (LOS ANGELES CO							
SCHOOL AND COMMUNITY COLLEGE DISTRICTS) 12	-		-		-		-
REGIONAL AIRPORTS IMPROVEMENT CORPORATION	-		-		-		-
ROWLAND UNIFIED SCHOOL DISTRICT (LOS ANGELES CO							
SCHOOL AND COMMUNITY COLLEGE DISTRICTS) 12	-		-		•		-
SAN DIMAS	-		-		-		•
SAN DIMAS REDEVELOPMENT AGENCY	-		-		6,175,000	1	-
SAN FERNANDO	-		-		-		-
SANTA MONICA COMMUNITY COLLEGE DISTRICT	-		-		-		-
SANTA MONICA REDEVELOPMENT AGENCY	-		8,775,000	2	-		-
SANTA MONICA-MALIBU UNIFIED SCHOOL DISTRICT (LOS	43						
ANGELES CO SCHOOL AND COMMUNITY COLLEGE DISTRICTS)			•		-		-
SIERRA MADRE FINANCING AUTHORITY	-		-		-		•

ISSUER	INTERIM <u>Finance</u>		SINGLE- FAMILY HOUSING	MULTIFAMILY <u>Housing</u>	HOSPITAL/ HEALTH CARE	CAPITAL IMPROVEMENTS/ PUBLIC WORKS	_
CONTRACT DAY INTON BICH COURSE DICTRICT (LOC ANCELES							
SOUTH BAY UNION HIGH SCHOOL DISTRICT (LOS ANGELES CO SCHOOL AND COMMUNITY COLLEGE DISTRICTS) 12	3,000,000	1	_	_	_	_	
	3,000,000	Ī	_				
SOUTH BAY UNION HIGH SCHOOL DISTRICT (LOS ANGELES CO SCHOOL AND COMMUNITY COLLEGE DISTRICTS) 12	2,000,000	1	_	_	_		
	2,000,000	•	-				
SOUTH PASADENA UNIFIED SCHOOL DISTRICT (LOS ANGELES	1,400,000	1	_	_	•	-	
CO SCHOOL AND COMMUNITY COLLEGE DISTRICTS) 12	1,400,000	'	_				
SOUTH PASADENA UNIFIED SCHOOL DISTRICT (LOS ANGELES CO SCHOOL AND COMMUNITY COLLEGE DISTRICTS) 12	1,400,000	1	_		_	-	
•	58,000,000	1	_	_			
SOUTHERN CALIFORNIA RAPID TRANSIT DISTRICT	38,000,000	•	_		_		
WALNUT IMPROVEMENT AGENCY	-		-	_			
WALNUT IMPROVEMENT AGENCY INDUSTRIAL DEVELOPMENT			_	_	_		
AUTHORITY	-		-	_	_	4,450,000	1
WALNUT VALLEY WATER DISTRICT	-		-	<u>-</u>	_	7,750,000	,
WEST COVINA REDEVELOPMENT AGENCY	7 500 000		•	•	_	7,130,000	,
WEST COVINA UNIFIED SCHOOL DISTRICT	3,500,000	1	-	-	-	1,117,989 1	1
WESTLAKE VILLAGE	-		-	•	-	1,117,707	1
WHITTIER UNION HIGH SCHOOL DISTRICT (LOS ANGELES CO	F 000 000					_	
SCHOOL AND COMMUNITY COLLEGE DISTRICTS) 12	5,000,000	1	•	-	•	-	
WILLIAM S HART UNION HIGH SCHOOL DISTRICT CFD NO 87-1	-		-	-	•	•	
		•					
MADERA COUNTY	•					_	
CHOWCHILLA UNION HIGH SCHOOL DISTRICT	•		•	•	-	•	
COARSEGOLD UNION SCHOOL DISTRICT	•		•	-	-	207 400 2	,
MADERA COUNTY	-	_	-	-	-	207,600 2	-
MADERA COUNTY BOARD OF EDUCATION	5,000,000	2	-	•	-	-	

				CO	MMERCIAL/	
				i	NDUSTRIAL	
<u>I SSUER</u>	EDUCATION		REDEVELOPMENT	<u>DE</u>	VELOPMENT	OTHER
SOUTH BAY UNION HIGH SCHOOL DISTRICT (LOS ANGELES						
CO SCHOOL AND COMMUNITY COLLEGE DISTRICTS) 12	-		-		•	-
SOUTH BAY UNION HIGH SCHOOL DISTRICT (LOS ANGELES						
CO SCHOOL AND COMMUNITY COLLEGE DISTRICTS) 12	-		-		-	-
SOUTH PASADENA UNIFIED SCHOOL DISTRICT (LOS ANGELES	5					
CO SCHOOL AND COMMUNITY COLLEGE DISTRICTS) 12	-		-		•	-
SOUTH PASADENA UNIFIED SCHOOL DISTRICT (LOS ANGELES	5					
CO SCHOOL AND COMMUNITY COLLEGE DISTRICTS) 12	-		-		-	-
SOUTHERN CALIFORNIA RAPID TRANSIT DISTRICT	-		•		•	-
WALNUT IMPROVEMENT AGENCY	-		25,500,000	1	•	-
WALNUT IMPROVEMENT AGENCY INDUSTRIAL DEVELOPMENT						
AUTHORITY	1,200,000	1	-			
WALNUT VALLEY WATER DISTRICT	-		-		-	-
WEST COVINA REDEVELOPMENT AGENCY	-		-		-	-
WEST COVINA UNIFIED SCHOOL DISTRICT	-		-		-	-
WESTLAKE VILLAGE	-		-		-	•
WHITTIER UNION HIGH SCHOOL DISTRICT (LOS ANGELES CO)					
SCHOOL AND COMMUNITY COLLEGE DISTRICTS) 12	.		•		-	-
WILLIAM S HART UNION HIGH SCHOOL DISTRICT CFD NO 87	7-1 4,450,000	1	-		•	-
MADERA COUNTY						
CHOWCHILLA UNION HIGH SCHOOL DISTRICT	1,300,000	1	-		•	-
COARSEGOLD UNION SCHOOL DISTRICT	1,000,000	1	-		-	-
MADERA COUNTY	-		-		-	•
MADERA COUNTY BOARD OF EDUCATION	•		-		-	•

ISSUER	INTERIM <u>Finance</u>		SINGLE- FAMILY HOUSING	MULTIFAMILY HOUSING	HOSPITAL/ HEALTH CARE	CAPITAL IMPROVEMENTS/ PUBLIC WORKS	
MARIN COUNTY			•				
NOVATO	-		-	-	-	1,440,000	1
MENDOCINO COUNTY							
MENDOCINO COUNTY	5,000,000	1	-	-	-	5,000,000	1
UKIAH UNIFIED SCHOOL DISTRICT	-		-	-	•	-	
WILLITS INDUSTRIAL DEVELOPMENT AUTHORITY	•		•	•	-	-	
MERCED COUNTY							
MERCED	-		-	•	-	1,900,000	1
MERCED COUNTY (COUNTY SUPERVISORS ASSOCIATION							
OF CALIFORNIA) 12	1,500,000	1	-	•	-	•	
HONO COUNTY						•	
MANNOTH COUNTY WATER DISTRICT	-		-	·* .	•	• •	1
MANMOTH LAKES	-		•	-	-	468,000	1
MAMMOTH UNIFIED SCHOOL DISTRICT	-		-	-	-	-	-
MONTEREY COUNTY							
CARMEL UNIFIED SCHOOL DISTRICT	1,600,000	1	•	•	•	•	•
CARMEL-BY-THE-SEA	-		•	•	-	2,992,000	2
MARINA REDEVELOPMENT AGENCY	•		-	-	-	• •	2
MID CARMEL VALLEY FIRE PROTECTION DISTRICT	•		-	-	-	600,000	1
MONTEREY COUNTY	-		-	-	•	2,505,065	1
MONTEREY PENINSULA UNIFIED SCHOOL DISTRICT	5,000,000	1	-	•	•	-	
SALINAS			-	•	-	16,479,747	3
SALINAS UNION HIGH SCHOOL DISTRICT	-		•	-	-	-	
SEASIDE REDEVELOPMENT AGENCY	-		-		•	•	

			COMMERCIAL/ INDUSTRIAL	
	EDUCATION	REDEVELOP <u>MENT</u>	DEVELOPMENT	OTHER
ISSUER	EDUCATION	KEDEVELOPMENT	DEVELOPMENT	OTALK
MARIN COUNTY				
NOVATO	•	•	-	-
		•		
MENDOCINO COUNTY				•
MENDOCINO COUNTY	-	-	-	-
UKIAH UNIFIED SCHOOL DISTRICT	4,920,000	1 -	•	-
WILLITS INDUSTRIAL DEVELOPMENT AUTHORITY	•	-	8,300,000 1	-
•				
MERCED COUNTY				
MERCED	-	-	•	-
MERCED COUNTY (COUNTY SUPERVISORS ASSOCIATION				
OF CALIFORNIA) 12	-	-	-	-
MONG COUNTY				
MAMMOTH COUNTY WATER DISTRICT	-	-	•	-
MAMMOTH LAKES	-	-	•	-
MANNOTH UNIFIED SCHOOL DISTRICT	3,000,000	1 -	•	-
MONTEREY COUNTY				
CARMEL UNIFIED SCHOOL DISTRICT	-	•	-	-
CARMEL-BY-THE-SEA	-	- ,	•	-
MARINA REDEVELOPMENT AGENCY	-	-	•	-
MID CARMEL VALLEY FIRE PROTECTION DISTRICT	-	-	-	-
MONTEREY COUNTY	-	-	-	-
MONTEREY PENINSULA UNIFIED SCHOOL DISTRICT	-	-	-	-
SALINAS	-	•	•	-
SALINAS UNION HIGH SCHOOL DISTRICT	2,350,000	1 -	•	-
SEASIDE REDEVELOPMENT AGENCY	-	3,300,000	1 -	-

ISSUER	INTERIM FINANCE		SINGLE- FAMILY HOUSING	MULTIFAMILY HOUSING	HOSPITAL/ HEALTH CARE	CAPITAL IMPROVEMENTS/ PUBLIC WORKS	
NAPA COUNTY				· .			
NAPA COUNTY	-		-	•	-	2,605,714	1
NEVADA COUNTY						. 7 0/0 000	_
GRASS VALLEY	-		-	•	-	-,	2
NEVADA COUNTY	-		-	-	•	76,130	1
,							
ORANGE COUNTY	10,000,000	1		_	- 28,000,000	1 88,200,000	4
ANAHEIM	10,000,000	•	-	26,000,000		-	
ANAHEIM HOUSING AUTHORITY	_		_	-	•	3,000,000	1
BREA CFD NO 1988-1 BREA PUBLIC FINANCING AUTHORITY	_		•	_	-	•	
	2,100,000	1	•	-	-	-	
BREA-OLINDA UNIFIED SCHOOL DISTRICT	-	•	-	•	-	-	
BUENA PARK COMMUNITY REDEVELOPMENT AGENCY	7,000,000	1	_	•		•	
COAST COMMUNITY COLLEGE DISTRICT	1,000,000	•	_		-	64,635,000	1
COMMUNITY CENTER AUTHORITY	-					0.,000,000	
COSTA MESA CITY HALL AND PUBLIC SAFETY				_	_	17,000,000	1
FACILITIES INC	7 000 000		•	_	_	.,,,,,,,,,,,,,,,,,,,,,,,,,,,,,,,,,,,,,,	•
FULLERTON SCHOOL DISTRICT	3,000,000	1	-	<u>-</u>	_	_	
HUNTINGTON BEACH	5,000,000	1	-	-	•		
HUNTINGTON BEACH CITY SCHOOL DISTRICT (ORANGE CO							
SCHOOL DISTRICTS) 12	2,000,000	1	•	•	-	-	
HUNTINGTON BEACH PUBLIC FINANCING AUTHORITY	-		-	•	-	-	
HUNTINGTON BEACH UNION HIGH SCHOOL DISTRICT	5,000,000	1	-	-	-	-	
IRVINE	-		-	-	•		
IRVINE RANCH WATER DISTRICT	6,000,000	1	-	•	•	20,000,000	3
IRVINE RANCH WATER DISTRICT JOINT POWERS AGENCY 12	-		-	•	=	. 900,000,000	2
IRVINE UNIFIED SCHOOL DISTRICT	6,500,000	1	•	-	-	•	

			COMMERCIAL/	
			INDUSTRIAL	
<u>ISSUER</u>	EDUCATION	<u>REDEVELOPMENT</u>	DEVELOPMENT	<u>OTHER</u>
NADA COUNTY				
NAPA COUNTY		_	_	_
NAPA COUNTY	-	_		
NEVADA COUNTY				
GRASS VALLEY	-	-	-	-
NEVADA COUNTY	-	•	•	-
•				
ORANGE COUNTY				
ANAHETH	-	-	*	-
ANAHEIM HOUSING AUTHORITY	-	•	•	-
BREA CFD NO 1988-1	-	•	•	-
BREA PUBLIC FINANCING AUTHORITY	•	14,500,000	1 -	-
BREA-OLINDA UNIFIED SCHOOL DISTRICT	•	•	•	-
BUENA PARK COMMUNITY REDEVELOPMENT AGENCY	-	7,305,000	2 -	-
COAST COMMUNITY COLLEGE DISTRICT	-	-	-	-
COMMUNITY CENTER AUTHORITY	-	•	-	-
COSTA MESA CITY HALL AND PUBLIC SAFETY				
FACILITIES INC	-	<i>-</i>	-	-
FULLERTON SCHOOL DISTRICT	-	•	-	- `
HUNTINGTON BEACH	•	•	•	-
HUNTINGTON BEACH CITY SCHOOL DISTRICT (ORANGE CO				
SCHOOL DISTRICTS) 12	-	-	•	-
HUNTINGTON BEACH PUBLIC FINANCING AUTHORITY	•	26,775,000	1 -	-
HUNTINGTON BEACH UNION HIGH SCHOOL DISTRICT	•	•	-	-
IRVINE	-	•	1,790,000 1	-
IRVINE RANCH WATER DISTRICT	-	•	•	-
IRVINE RANCH WATER DISTRICT JOINT POWERS AGENCY 12	-	•	•	-
IRVINE UNIFIED SCHOOL DISTRICT	-	-	-	-

ISSUER	INTERIM <u>Finance</u>		SINGLE- FAMILY <u>Housing</u>	MULTIFAMILY HOUSING	HOSPITAL/ HEALTH CARE	CAPITAL IMPROVEMENTS/ PUBLIC WORKS	
IRVINE UNIFIED SCHOOL DISTRICT CFD NO 85-1	•		-	-	-	-	
IRVINE UNIFIED SCHOOL DISTRICT CFD NO 86-1	-		-	-	•		
LA HABRA	3,400,000	1	•	-	-	•	
LA HABRA CITY SCHOOL DISTRICT	1,200,000	1	-	-	-	-	
LA PALMA COMMUNITY DEVELOPMENT COMMISSION	•		-	-	•	-	
LAGUNA BEACH UNIFIED SCHOOL DISTRICT	1,100,000	1	-	•	-	-	
LOCAL GOVERNMENT FINANCE AUTHORITY (FULLERTON) 12	-		-	-	-	11,000,000	1
MESA CONSOLIDATED WATER DISTRICT	-		-	-	-	16,855,000	1
MOULTON NIGUEL WATER DISTRICT	=		-	•	-	30,350,000	3
NEWPORT BEACH	-		-	-	•	700,000	1
NEWPORT-MESA UNIFIED SCHOOL DISTRICT	10,000,000	1	-	-	•	-	
OCEAN VIEW SCHOOL DISTRICT (ORANGE CO SCHOOL							
DISTRICTS) ¹²	2,000,000	1	-	•	•	-	
ORANGE COUNTY	22,000,000	1	27,687,745	1 21,150,000	1 -	254,140,000	2
ORANGE COUNTY BOARD OF EDUCATION	5,000,600	1	-	•	-	-	
ORANGE COUNTY CFD NO 86-1	-		-	•	-	-	•
ORANGE COUNTY CFD NO 87-1	-		-	-	•	7,085,000	1
ORANGE COUNTY CFD NO 87-2	-		•	-	•	15,585,000	1
ORANGE COUNTY CFD NO 87-3	-		•	-	•	15,840,000	1
ORANGE COUNTY CFD NO 87-4	•		-	-	-	8,785,000	1
ORANGE COUNTY CFD NO 87-5A	-		•	•	-	8,250,000	1
ORANGE COUNTY CFD NO 88-1	-		-	•		93,685,000	1
ORANGE REDEVELOPMENT AGENCY	-		-	-	•	-	
ORANGE UNIFIED SCHOOL DISTRICT	4,300,000	1	-	-	•	-	
RANCHO SANTIAGO COMMUNITY COLLEGE DISTRICT	3,600,000	1	-	•	-	-	
SADDLEBACK COMMUNITY COLLEGE DISTRICT	4,600,000	1	-	•	-	•	
SADDLEBACK VALLEY UNIFIED SCHOOL DISTRICT	5,000,000	1	-	-	-	-	
SAN CLEMENTE	-		-	-	-	32,411,317	1

					COMMERCIAL/	
					INDUSTRIAL	
1SSUER	<u>EDUCATION</u>		REDEVELOPMENT		DEVELOPMENT	OTHER
IRVINE UNIFIED SCHOOL DISTRICT CFD NO 85-1	3,135,000	1	-		_	-
IRVINE UNIFIED SCHOOL DISTRICT CFD NO 86-1	26,850,000	1			_	_
LA HABRA	20,030,000	'	_		_	
LA HABRA CITY SCHOOL DISTRICT	_				_	_
LA PALMA COMMUNITY DEVELOPMENT COMMISSION	_		4,950,000	1	-	_
LAGUNA BEACH UNIFIED SCHOOL DISTRICT	_		-	•		-
LOCAL GOVERNMENT FINANCE AUTHORITY (FULLERTON) 12	_		_		_	
MESA CONSOLIDATED WATER DISTRICT	_		_		_	_
MOULTON NIGUEL WATER DISTRICT	_				_	_
					_	_
NEWPORT BEACH	-		•		_	_
NEWPORT-MESA UNIFIED SCHOOL DISTRICT	-		-		-	
OCEAN VIEW SCHOOL DISTRICT (ORANGE CO SCHOOL						
DISTRICTS) 12	-		•		-	-
ORANGE COUNTY	-		•		•	-
ORANGE COUNTY BOARD OF EDUCATION	-		•		-	•
ORANGE COUNTY CFD NO 86-1	17,255,000	1	-		-	-
ORANGE COUNTY CFD NO 87-1	-		•		•	•
ORANGE COUNTY CFD NO 87-2	•		•		-	•
ORANGE COUNTY CFD NO 87-3	-		-		-	=
ORANGE COUNTY CFD NO 87-4	-		-		•	-
ORANGE COUNTY CFD NO 87-5A	-		-		-	-
ORANGE COUNTY CFD NO 88-1	-		•		-	•
ORANGE REDEVELOPMENT AGENCY	-		33,000,000	4	-	-
ORANGE UNIFIED SCHOOL DISTRICT	-		-		•	-
RANCHO SANTIAGO COMMUNITY COLLEGE DISTRICT	-		•		-	-
SADDLEBACK COMMUNITY COLLEGE DISTRICT	-		•		-	•
SADDLEBACK VALLEY UNIFIED SCHOOL DISTRICT	•		-		-	-
SAN CLEMENTE	-		-		•	•

ISSUER	INTERIM FINANCE	•	SINGLE- FAMILY Housing	MULTEFAMILY HOUSING	HOSPITAL/	CAPITAL IMPROVEMENTS/ _PUBLIC WORKS	
SANTA ANA INDUSTRIAL DEVELOPMENT AUTHORITY	-		-	-	-	•	
SANTA ANA MOUNTAINS COUNTY WATER DISTRICT	-		-	-	-	11,030,000	2
SANTA ANA MOUNTAINS COUNTY WATER DISTRICT CFD NO 8	-		-	•	-	4,370,000	1
SANTA ANA MOUNTAINS COUNTY WATER DISTRICT CFD NO 7	-		-	-	•	17,300,000	1
SANTA MARGARITA WATER DISTRICT	16,000,000	1	-	=	-	59,350,000	5
SEAL BEACH	2,200,000	1	-	•	•	-	
TUSTIN	•		-	-	-	-81,400,000	1
TUSTIN UNIFIED SCHOOL DISTRICT	4,500,000	1	-	•	-	-	
WESTMINSTER REDEVELOPMENT AGENCY	-		-	• - •	•	•	
WESTMINSTER SCHOOL DISTRICT	3,200,000	1	-	-	-	•	
PLACER COUNTY							
AUBURN INDUSTRIAL DEVELOPMENT AUTHORITY	-		-	-	-		
NEWCASTLE SCHOOL DISTRICT	-		•	-	•	-	
NORTH TANGE PUBLIC UTILITY DISTRICT	•		-	=	•	4,140,000	1
PLACER COUNTY	2,800,000	1	-	•	-	121,446	2
PLACER COUNTY WATER AGENCY	-		-	-	-	14,385,000	1
PLACER UNION HIGH SCHOOL DISTRICT	2,000,000	1	-	-	-	•	
ROCKLIN	-		-	-	•	7,125,206	1
ROSEVILLE	-		-	-	-	7,710,581	4
ROSEVILLE NORTHEAST CFD NO 1	-		•	-	-	27,375,000	1
PLUMAS COUNTY PLUMAS UNIFIED SCHOOL DISTRICT	-		-	-	-	-	
RIVERSIDE COUNTY				·		245 175	
BLYTHE	-		•	-	•	215,135	1
CATHEDRAL CITY	-		-	-	•	14,494,260	2

<u>ISSUER</u>	EDUCATION	REDEVELOPMENT	COMMERCIAL/ INDUSTRIAL DEVELOPMENT	OTHER
SANTA ANA INDUSTRIAL DEVELOPMENT AUTHORITY	-	-	6,500,000 1	-
SANTA ANA MOUNTAINS COUNTY WATER DISTRICT	-	•	-	-
SANTA ANA MOUNTAINS COUNTY WATER DISTRICT CFD NO 8	-	•	-	•
SANTA ANA MOUNTAINS COUNTY WATER DISTRICT CFD NO 7	-	•	-	-
SANTA MARGARITA WATER DISTRICT	-	-	•	•
SEAL BEACH	-	•	-	-
TUSTIN	-	-	-	-
TUSTIN UNIFIED SCHOOL DISTRICT	-	•	-	-
WESTMINSTER REDEVELOPMENT AGENCY	-	4,250,000	1 -	-
WESTMINSTER SCHOOL DISTRICT	-	-	•	
PLACER COUNTY				
AUBURN INDUSTRIAL DEVELOPMENT AUTHORITY	-	•	3,500,000 1	-
NEWCASTLE SCHOOL DISTRICT	700,000	1 -	-	•
NORTH TAHOE PUBLIC UTILITY DISTRICT	-	-	-	-
PLACER COUNTY	-	•	=	•
PLACER COUNTY WATER AGENCY	-	•	-	-
PLACER UNION HIGH SCHOOL DISTRICT	-	-	•	-
ROCKLIN	-	•	-	-
ROSEVILLE	-	-	-	•
ROSEVILLE NORTHEAST CFD NO 1	-	-	•	•
PLUMAS COUNTY				
PLUMAS UNIFIED SCHOOL DISTRICT	1,350,000	1 .	-	-
RIVERSIDE COUNTY				
BLYTHE	-		-	-
CATHEDRAL CITY	-	-	-	-

ISSUER	INTERIM <u>Finance</u>		SINGLE- FAMILY Housing	MULTIFAMILY HOUSING		HOSPITAL/		CAPITAL IMPROVEMENTS/ PUBLIC WORKS	
COACHELLA REDEVELOPMENT AGENCY	-		-	-		-		-	
COACHELLA VALLEY UNIFIED SCHOOL DISTRICT	2,000,000	1	-	•		-		-	
CORONA	•		-	-		35,000,000	1	58,897,630	4
DESERT SANDS UNIFIED SCHOOL DISTRICT	2,700,000	1	-	-		-		•	
EASTERN MUNICIPAL WATER DISTRICT	•		-	-		-		45,718,799	2
HEMET HOUSING AUTHORITY	-		•	8,500,000	1	-		-	
HEMET UNIFIED SCHOOL DISTRICT	4,400,000	1	-	-		-		-	
HEMET VALLEY HOSPITAL DISTRICT	-		•	•		37,695,000	1	-	
INDIO	-		-	8,500,000	1	-		-	
JURUPA COMMUNITY SERVICES DISTRICT	•		-	-		-		500,000	1
LAKE ELSINORE			-	·•		-		1,543,149	1
LAKE ELSINORE SCHOOL DISTRICT	2,400,000	1	-	- '		-		-	
MENIFEE UNION SCHOOL DISTRICT	-		-	-		-		-	
MORENO VALLEY	-		-	•		-		6,858,539	1
MORENO VALLEY CFD NO 87-1	-		-	-		-		9,000,000	1
MORENO VALLEY UNIFIED SCHOOL DISTRICT	-		-	•		-		-	
MURRIETA COUNTY WATER DISTRICT CFD NO 88-1	-		-			-		1,975,000	1
MURRIETA FIRE PROTECTION DISTRICT	-		-	· •		-		3,730,000	1
PALM DESERT	-		-	=		-		12,410,123	2
PALM DESERT REDEVELOPMENT AGENCY	-		-	-		-		-	
PALM SPRINGS	-		-	-		-		37,995,000	1
PALM SPRINGS UNIFIED SCHOOL DISTRICT	4,400,000	1	-	•		•		-	
PALO VERDE UNIFIED SCHOOL DISTRICT	2,000,000	1	•	-		-		-	
PERRIS	-	3	4,999,893	2 -		-		-	
PERRIS CFD NO 88-1	-		-	•		-		6,420,000	1
PERRIS CFD NO 88-2	•		-	•		-		11,150,000	1
PERRIS REDEVELOPMENT AGENCY	-		•	-		-		-	
PERRIS UNION HIGH SCHOOL DISTRICT CFD NO 87-1	•		-	-		-		-	

					COMMERCIAL/	
					INDUSTRIAL	
<u>I SSUER</u>	EDUCATION		REDEVELOPMENT		DEVELOPMENT	OTHER
COACHELLA REDEVELOPMENT AGENCY	-	_	4,915,000	4	_	-
COACHELLA VALLEY UNIFIED SCHOOL DISTRICT	_	-			-	-
CORONA		_	-			
DESERT SANDS UNIFIED SCHOOL DISTRICT	5,920,000	1	-		-	
EASTERN MUNICIPAL WATER DISTRICT	-		_		-	-
HEMET HOUSING AUTHORITY	-		-		-	
HEMET UNIFIED SCHOOL DISTRICT			-		-	-
HEMET VALLEY HOSPITAL DISTRICT	-		-		•	•
INDIO	•		· <u>-</u>		•	-
JURUPA COMMUNITY SERVICES DISTRICT	-		•		-	•
LAKE ELSINORE	-		-		-	-
LAKE ELSINORE SCHOOL DISTRICT	•		-		-	•
MENIFEE UNION SCHOOL DISTRICT	2,575,000	1	-		-	•
MORENO VALLEY	•		-		•	*
MORENO VALLEY CFD NO 87-1	-		-		-	•
MORENO VALLEY UNIFIED SCHOOL DISTRICT	3,105,000	1	-		•	•
MURRIETA COUNTY WATER DISTRICT CFD NO 88-1	-		-		-	-
MURRIETA FIRE PROTECTION DISTRICT	-		•		•	•
PALM DESERT	-		-		•	•
PALM DESERT REDEVELOPMENT AGENCY	-		7,800,000	1	•	-
PALM SPRINGS	-		-		•	-
PALM SPRINGS UNIFIED SCHOOL DISTRICT	-		•		-	•
PALO VERDE UNIFIED SCHOOL DISTRICT	-		•		-	•
PERRIS	•				•	•
PERRIS CFD NO 88-1	-		-		•	-
PERRIS CFD NO 88-2	-		-		-	-
PERRIS REDEVELOPMENT AGENCY	-		11,385,000	1	-	•
PERRIS UNION HIGH SCHOOL DISTRICT CFD NO 87-1	17,000,000	1	-		•	•

ISSUER	INTERIM FINANCE		SINGLE- FAMILY HOUSING		MULTIFAMILY HOUSING		HOSPITAL/		CAPITAL IMPROVEMENTS/ PUBLIC WORKS	
PINE COVE COUNTY WATER DISTRICT	-		•		-		-		4,950,000	1
PINYON PINES COUNTY WATER DISTRICT	-		-		-		· -		25,775	1
RANCHO CALIFORNIA WATER DISTRICT	-		-	•	•		-		9,359,472	3
RANCHO MIRAGE	-		-		-	•	-		613,704	1
RANCHO MIRAGE REDEVELOPMENT AGENCY	-		-		-		-		-	
RIVERSIDE	-		-		-		7,275,000	1		
RIVERSIDE COUNTY	73,000,000	1	48,499,542	2	-		61,650,000	1	69,936,154	3
RIVERSIDE COUNTY CFD NO 84-2	-		-		-		-		8,000,000	1
RIVERSIDE COUNTY CFD NO 85-1	-		-		-		-		6,080,000	2
RIVERSIDE COUNTY CFD NO 85-2	-		-		-		-		20,000,000	1
RIVERSIDE COUNTY FLOOD CONTROL AND WATER										
CONSERVATION DISTRICT	-		-		-		-		4,565,326	2
RIVERSIDE COUNTY HOUSING AUTHORITY	-		-		103,350,000	2	-		-	
RIVERSIDE COUNTY INDUSTRIAL DEVELOPMENT AUTHORITY	-		-		-		-		-	
RIVERSIDE PUBLIC FINANCING AUTHORITY	-		-		-		-		-	
RIVERSIDE REDEVELOPMENT AGENCY	-		-		-		-		-	
RIVERSIDE UNIFIED SCHOOL DISTRICT	-		-		-		-		•	
RIVERSIDE UNIFIED SCHOOL DISTRICT CFD NO 1	-		_		-		-		-	
SAN JACINTO	-		-		-		-		5,000,000	1
VAL VERDE SCHOOL DISTRICT CFD NO 87-1	-		•		-		•		-	
SACRAMENTO COUNTY										
FOLSOM	•		-		-		-		17,079,876	1
FOLSOM PUBLIC FINANCING AUTHORITY	-		•		-		-		40,000,000	1
GALT	-		-		-		-		1,385,000	1
SACRAMENTO	-		-		-		•		12,476,484	3
SACRAMENTO CITY UNIFIED SCHOOL DISTRICT CFD NO 1	-		-		-		-		-	
SACRAMENTO COUNTY	80,000,000	1	46,205,000	1	15,000,000	1	-		46,888,248	4

ISSUER .	EDUCATION		REDEVELOPMENT		COMMERCIAL/ INDUSTRIAL DEVELOPMENT	OTHER
PINE COVE COUNTY WATER DISTRICT	-		•		-	-
PINYON PINES COUNTY WATER DISTRICT	-		-		-	•
RANCHO CALIFORNIA WATER DISTRICT	-		-		•	•
RANCHO MIRAGE	-		-		-	-
RANCHO MIRAGE REDEVELOPMENT AGENCY	-		12,940,000	2	-	-
RIVERSIDE	-		-		-	-
RIVERSIDE COUNTY	-		-		-	-
RIVERSIDE COUNTY CFD NO 84-2	-		-		-	-
RIVERSIDE COUNTY CFD NO 85-1	-		-		-	-
RIVERSIDE COUNTY CFD NO 85-2	-		-		•	-
RIVERSIDE COUNTY FLOOD CONTROL AND WATER						
CONSERVATION DISTRICT	-		-		-	-
RIVERSIDE COUNTY HOUSING AUTHORITY	-		-		-	-
RIVERSIDE COUNTY INDUSTRIAL DEVELOPMENT AUTHORITY	-		-		7,730,000 4	-
RIVERSIDE PUBLIC FINANCING AUTHORITY	•		15,640,000	1	-	-
RIVERSIDE REDEVELOPMENT AGENCY	-		15,175,000	2	•	-
RIVERSIDE UNIFIED SCHOOL DISTRICT	600,000	1	-		-	•
RIVERSIDE UNIFIED SCHOOL DISTRICT CFD NO 1	4,000,000	1	-		-	-
SAN JACINTO	-		-		-	-
VAL VERDE SCHOOL DISTRICT CFD NO 87-1	19,000,000	1	-		-	-
SACRAMENTO COUNTY						
FOLSOM	-		•		•	-
FOLSOM PUBLIC FINANCING AUTHORITY	-		-		-	-
GALT	-		-		-	-
SACRAMENTO	-		•		•	•
SACRAMENTO CITY UNIFIED SCHOOL DISTRICT CFD NO 1	4,890,000	1	•		•	-
SACRAMENTO COUNTY	-		-		-	-

<u>ISSUER</u>	INTERIM <u>Finance</u>	SINGLE- FAMILY HOUSING	MULTIFAMILY HOUSING	HOSPITAL/ HEALTH CARE	CAPITAL IMPROVEMENTS/ PUBLIC WORKS	
SACRAMENTO COUNTY HOUSING AUTHORITY	-	-	8,500,000 1	-	-	
SAN JUAN UNIFIED SCHOOL DISTRICT	5,000,000 1	•	•	-	•	
SOUTHGATE RECREATION AND PARK DISTRICT	•	-	-	•	1,486,500	1
SAN BENITO COUNTY						
HOLLISTER REDEVELOPMENT AGENCY	•	-	•	•	-	
SAN BENITO COUNTY WATER CONSERVATION AND FLOOD						
CONTROL DISTRICT	-	-	-	•	5,900,000	1
SAN BENITO HOSPITAL DISTRICT	•	-	-	4,000,080	1 -	
SAN BERNARDINO COUNTY						
APPLE VALLEY WATER DISTRICT	-	-	•	-	2,828,000	1
BAKER VALLEY UNIFIED SCHOOL DISTRICT	-	-	•	•	•	
BARSTOW	-	•	5,100,000 1	•	· -	
BARSTON HEIGHTS COMMUNITY SERVICES DISTRICT	•	-	•	* -	2,587,001	1
BIG BEAR LAKE	•	-	•	-	3,858,256	2
BIG BEAR MUNICIPAL WATER DISTRICT	-	-	-	•	4,112,788	1
CALIFORNIA CITIES FINANCING CORP (RANCHO	•					
CUCAMONGA) 12	•	-	•	-	6,390,000	1
CHINO	•	-	-	-	6,335,000	1
CHINO REDEVELOPMENT AGENCY	-	-	•	-	-	
CHINO UNIFIED SCHOOL DISTRICT	-	-	-	•	•	
CHINO UNIFIED SCHOOL DISTRICT CFD NO 2	•	-	•	-	• •	
COLTON	•	•	•	-	2,445,000	1
COLTON CFD NO 87-1	•	-	•	-	1,500,000	1
CUCAMONGA COUNTY WATER DISTRICT	-	-	-	-	19,680,000	1
CUCAMONGA ELEMENTARY SCHOOL DISTRICT	-	-	•	•	•	
FONTANA CFD NO 2	•	-	•	-	65,000,000	1

			COMMERCIAL/ INDUSTRIAL	
ISSUER	EDUCATION	REDEVELOPMENT	DEVELOPMENT	OTHER
SACRAMENTO COUNTY HOUSING AUTHORITY	-	-	-	-
SAN JUAN UNIFIED SCHOOL DISTRICT	-	-	-	•
SOUTHGATE RECREATION AND PARK DISTRICT	-	-	•	-
SAN BENITO COUNTY				
HOLLISTER REDEVELOPMENT AGENCY	-	5,000,000	1 -	-
SAN BENITO COUNTY WATER CONSERVATION AND FLOOD				
CONTROL DISTRICT	-	-	-	-
SAN BENITO HOSPITAL DISTRICT	-	-	-	-
SAN BERNARDINO COUNTY				
APPLE VALLEY WATER DISTRICT	_		-	-
BAKER VALLEY UNIFIED SCHOOL DISTRICT	845,000	1 -	_	•
BARSTOW .	-	•	•	-
BARSTOW HEIGHTS COMMUNITY SERVICES DISTRICT	-	-	-	-
BIG BEAR LAKE	-	•		•
BIG BEAR MUNICIPAL WATER DISTRICT	_	-	•	_
CALIFORNIA CITIES FINANCING CORP (RANCHO				
CUCAMONGA) 12	-	•	-	•
CHINO	-	-	•	_
CHINO REDEVELOPMENT AGENCY	_	5,620,000	1 -	_
CHINO UNIFIED SCHOOL DISTRICT	43,855,000	2 -	· -	•
CHINO UNIFIED SCHOOL DISTRICT CFD NO 2	1,025,000	1 -	-	
COLTON	-	•	-	_
COLTON CFD NO 87-1	_			•
CUCAMONGA COUNTY WATER DISTRICT	_	_	_	
	6,265,000	1 -	_	-
CUCAMONGA ELEMENTARY SCHOOL DISTRICT	0,200,000	-		-
FONTANA CFD NO 2	-	-	-	_

ISSUER	INTERIM <u>Finance</u>	SINGLE- FAMILY HOUSING	MULTIFAMILY HOUSING	HOSPITAL/ HEALTH CARE	CAPITAL IMPROVEMENTS/ PUBLIC WORKS	
FONTANA REDEVELOPMENT AGENCY	-	-	•	-	-	
HESPERIA WATER DISTRICT	-	•	•	•	4,017,441	1
HI-DESERT MEMORIAL HOSPITAL DISTRICT	•	-	-	5,000,000 1	-	
NEEDLES REDEVELOPMENT AGENCY	-	•	•	-	-	
ONTARIO	-	-	8,530,000	2 -	4,750,000	2
ONTARIO INDUSTRIAL DEVELOPMENT AUTHORITY	-	-	-	-	-	
RANCHO CUCAMONGA	-	•	-	•	12,375,000	2
REDLANDS	-	-	8,000,000	1 -	7,620,000	1
RIALTO	•	•	-	-	16,283,265	2
RIALTO CFD NO 87-1	-	•	-	•	8,750,000	1
RIALTO REDEVELOPMENT AGENCY	-	-	•	-	-	
RIALTO UNIFIED SCHOOL DISTRICT	-	-	-	•	•	
SAN BERNARDINO COUNTY	95,000,000 1	50,600,000	1 15,000,000	1 .	198,149,854	5
SAN BERNARDINO COUNTY CFD NO 1	-	-	-	<u> </u>	4,990,000	1
SAN BERNARDINO COUNTY CFD NO 4	-			-	2,795,000	1
SAN BERNARDINO COUNTY CFD NO 5	-	•	-	-	2,030,000	1
SAN BERNARDING COUNTY CFD NO 8	•	-	-	-	2,880,000	1
SAN BERNARDING COUNTY HOUSING AUTHORITY	•	=	3,500,009	1 -	•	
SAN BERNARDINO COUNTY INDUSTRIAL DEVELOPMENT						
AUTHORETY	-	•	-	-	-	
SAN BERNARDINO COUNTY WATERWORKS DISTRICT NO 8	÷	*	=	•	20,120,000	1
SAN BERNARDINO REDEVELOPMENT AGENCY	•	-	-	-	•	
SOUTH SAN BERNARDING WATER DISTRICT	•	-	-	•	150,000	1
TWENTYNINE PALMS WATER DISTRICT	-	-	-	•	7,904,104	1
UPLAND COMMUNITY REDEVELOPMENT AGENCY	-	•	-	30,000,000 1	, -	
UPLAND PUBLIC FINANCING AUTHORITY	-	•	•	-	18,265,000	1
VICTORVILLE	•	-	20,550,000	2 -	-	
WEST SAN BERNARDING COUNTY WATER DISTRICT	-	-	-	- .	1,525,000	1

1SSUER	EDUCATION	<u>redevelopment</u>		COMMERCIAL/ INDUSTRIAL DEVELOPMENT		OTHER ,
FONTANA REDEVELOPMENT AGENCY	-	63,700,000	2	15,300,000	1	•
HESPERIA WATER DISTRICT	-	•		-		-
HI-DESERT MEMORIAL HOSPITAL DISTRICT	-	-		-		-
NEEDLES REDEVELOPMENT AGENCY	-	1,000,000	1	-		-
ONTARIO	-	•		, •		-
ONTARIO INDUSTRIAL DEVELOPMENT AUTHORITY	-	-		7,200,000	2	-
RANCHO CUCAMONGA	-	•		•		-
REDLANDS	-	-		-		-
RIALTO	-	-		-		-
RIALTO CFD NO 87-1	-	-		-		-
RIALTO REDEVELOPMENT AGENCY	-	7,000,800	1	-		-
RIALTO UNIFIED SCHOOL DISTRICT	4,700,000	1		-		-
SAN BERNARDINO COUNTY	-	-		-		-
SAN BERNARDINO COUNTY CFD NO 1	-	•		-		-
SAN BERNARDING COUNTY CFD NO 4	-	-		-		-
SAN BERNARDING COUNTY CFD NO 5	-	•		-		-
SAN BERNARDING COUNTY CFD NO 8	-	-		-		-
SAN BERNARDING COUNTY HOUSING AUTHORITY	-	-		-		•
SAN BERNARDING COUNTY INDUSTRIAL DEVELOPMENT						
AUTHORITY	-	•		4,500,000	1	-
SAN BERNARDINO COUNTY WATERWORKS DISTRICT NO 8	-	-		-		-
SAN BERNARDINO REDEVELOPMENT AGENCY	-	24,335,000	4	-		-
SOUTH SAN BERNARDING WATER DISTRICT	-	-		-		-
TWENTYNINE PALMS WATER DISTRICT	•	•		-		-
UPLAND COMMUNITY REDEVELOPMENT AGENCY	-	•		-		-
UPLAND PUBLIC FINANCING AUTHORITY	-	-		-		-
VICTORVILLE	-	-		-		-
WEST SAN BERNARDING COUNTY WATER DISTRICT	•	-		-		-

1SSUER	INTERIM <u>FINANCE</u>		SINGLE- FAMILY HOUSING	MULTIFAMILY HOUSING	HOSPITAL/ HEALTH CARE	CAPITAL IMPROVEMENTS/ PUBLIC WORKS	
SAN DIEGO COUNTY				•			
CAJON VALLEY UNION SCHOOL DISTRICT	-		-	-	-	-	
CARLSBAD	-		-	•	-	14,005,796	3
CARLSBAD REDEVELOPMENT AGENCY	•		-	-	-	-	
CHULA VISTA	-		•	•	-	58,867	1
COSTA REAL MUNICIPAL WATER DISTRICT	-		-	•	-	14,370,000	1
DE LUZ HEIGHTS MUNICIPAL WATER DISTRICT	-		-	-	-	2,292,161	1
EL CAJON	-		•	•	-	943,905	5
ENCINITAS FIRE PROTECTION DISTRICT (SAN DIEGO AREA							
LOCAL GOVERNMENTS) 12	1,500,000	1	- ,	-	-	-	
ESCONDIDO	•		•	•	-	5,116,126	1
ESCONDIDO UNION HIGH SCHOOL DISTRICT (SAN DIEGO AREA							
LOCAL GOVERNMENTS) 12	3,000,000	1	-	-	<u>-</u>	-	
FALLBROOK PUBLIC UTILITY DISTRICT	-		•	•	-	4,500,000	1
FOOTHILL FIRE PROTECTION DISTRICT (SAN DIEGO AREA			•				
LOCAL GOVERNMENTS) 12	1,500,000	1	-	•	-	-	
GROSSMONT-CUYAMACA COMMUNITY COLLEGE DISTRICT	5,000,000	1	•	-	•	•	
IMPERIAL BEACH	975,000	1	-	•	-	2,852,436	2
LA MESA .	-		-	-	-	1,805,412	1
LA MESA (SAN DIEGO AREA LOCAL GOVERNMENTS) 12	2,400,000	1	-	=	=	-	
MIRACOSTA COMMUNITY COLLEGE DISTRICT	2,000,000	1	•	•	-	•	
NORTH COUNTY FIRE PROTECTION DISTRICT (SAN DIEGO							
AREA LOCAL GOVERNMENTS) 12	1,600,000	1	•	-	•	-	
OCEANSIDE	-		•	-	-	3,020,000	1
POWAY	-		-	-	-	10,650,000	1
RAINBOW MUNICIPAL WATER DISTRICT	-		-		-	5,900,000	1
RAMONA MUNICIPAL WATER DISTRICT	•		•	-	-	13,280,000	1
RINCON DEL DIABLO MUNICIPAL WATER DISTRICT	•		•	-	•	5,000,000	1

					COMMERCIAL/ INDUSTRIAL		07.150
ISSUER	EDUCATION		REDEVELOPMENT		DEVELOPMENT		OTHER
SAN DIEGO COUNTY							
CAJON VALLEY UNION SCHOOL DISTRICT	4,900,000	1	-		-		
CARLSBAD	•		-		-		
CARLSBAD REDEVELOPMENT AGENCY	-		12,000,000	1	-	-	
CHULA VISTA	-		=		-	•	
COSTA REAL MUNICIPAL WATER DISTRICT	-		-		-		
DE LUZ HEIGHTS MUNICIPAL WATER DISTRICT	-		-		-		
EL CAJON	•		•		•	-	-
ENCINITAS FIRE PROTECTION DISTRICT (SAN DIEGO AREA							
LOCAL GOVERNMENTS) 12	-		-		-		
ESCOND1D0	-		-		-		
ESCONDIDO UNION HIGH SCHOOL DISTRICT (SAN DIEGO AREA							
LOCAL GOVERNMENTS) 12	-		-		-		
FALLBROOK PUBLIC UTILITY DISTRICT	-		-		-	•	•
FOOTHILL FIRE PROTECTION DISTRICT (SAN DIEGO AREA							
LOCAL GOVERNMENTS) 12	-		-		-		•
GROSSMONT-CUYAMACA COMMUNITY COLLEGE DISTRICT	-		-		-	•	•
IMPERIAL BEACH	-		-		-	-	-
LA MESA	-		•		-		•
LA MESA (SAN DIEGO AREA LOCAL GOVERNMENTS) 12	-		-		•		•
MIRACOSTA COMMUNITY COLLEGE DISTRICT	3,000,000	1	-		-	•	-
NORTH COUNTY FIRE PROTECTION DISTRICT (SAN DIEGO							
AREA LOCAL GOVERNMENTS) 12	-		-		•	•	3
OCEANSIDE	-		-		•	•	
POWAY	-		-		-		
RAINBOW MUNICIPAL WATER DISTRICT	-		-		-	-	-
RAMONA MUNICIPAL WATER DISTRICT	-		•		-	-	-
RINCON DEL DIABLO MUNICIPAL WATER DISTRICT	-		-		-		-

<u>ISSUER</u>	INTERIM FINANCE		SINGLE- FAMILY <u>Housing</u>	MULTIFAMILY HOUSING		HOSPITAL/ HEALTH CARE	CAPITAL IMPROVEMENTS/ PUBLIC WORKS	
SAN DIEGO	28,000,000	2	•	-		-	7,235,569	6
SAN DIEGO COUNTY	157,000,000	1	-	-		•	-	
SAN DIEGO COUNTY HOUSING AUTHORITY	•		-	2,260,000	1	-	-	
SAN DIEGO REDEVELOPMENT AGENCY	-		-	•		•	-	
SAN DIEGO REGIONAL TRANSPORTATION COMMISSION	-		-	-		-	24,220,000	2
SAN DIEGO UNIFIED SCHOOL DISTRICT	7,800,000	1	-	-		•	•	
SAN MARCOS	-		-	-		-	3,087,330	1
SAN MARCOS CFD NO 88-1	-		-	•		-	13,300,000	1
SAN MARCOS UNIFIED SCHOOL DISTRICT	-		-	-		•	•	
SAN MARCOS (SAN DIEGO AREA LOCAL GOVERNMENTS) 12	2,000,000	1	-	-		-	-	
SAN MIGUEL CONSOLIDATED FIRE PROTECTION DISTRICT								
(SAN DIEGO AREA LOCAL GOVERNMENTS) ¹²	1,100,000	1	_	-		•	-	
SANTEE REDEVELOPMENT AGENCY	•		-	-		-	-	
TRI-CITY HOSPITAL DISTRICT	-		-	-		20,000,000	1	
VALLEY CENTER MUNICIPAL WATER DISTRICT	-		-	-		•	2,058,041	1
VISTA (SAN DIEGO AREA LOCAL GOVERNMENTS) 12	1,300,000	1	-	•		-	•	
SAN FRANCISCO COUNTY								
SAN FRANCISCO CITY AND COUNTY	•		-	39,500,000	2	•	186,000,000	3
SAN FRANCISCO CITY AND COUNTY PARKING AUTHORITY	-		•	•		-	10,065,000	1
SAN FRANCISCO CITY AND COUNTY REDEVELOPMENT AGENCY	-		•	•		-	137,631,131	1
SAN FRANCISCO CITY AND COUNTY REDEVELOPMENT								
AGENCY CFD NO 1	•		-	•		-	-	
SAN FRANCISCO UNIFIED SCHOOL DISTRICT	6,700,000	1	-	-		- 1	•	
SAN JOAQUIN COUNTY								
L001	-		-	-		•	9,900,000	2
MANTECA REDEVELOPMENT AGENCY	-		-	-		-	-	

ISSUER	EDUCATION	<u>redevelopment</u>		COMMERCIAL/ INDUSTRIAL DEVELOPMENT	OTHER	<u>t</u>
		 .		_		
SAN DIEGO	-	-		-	•	
SAN DIEGO COUNTY	-	-		-	-	
SAN DIEGO COUNTY HOUSING AUTHORITY	-	•		-	-	
SAN DIEGO REDEVELOPMENT AGENCY	-	11,635,000	1	-	-	
SAN DIEGO REGIONAL TRANSPORTATION COMMISSION	-	-		-	-	
SAN DIEGO UNIFIED SCHOOL DISTRICT	-	-		-	-	
SAN MARCOS	-	-		-	-	
SAN MARCOS CFD NO 88-1	-	-		-	-	
SAN MARCOS UNIFIED SCHOOL DISTRICT	6,400,000	1 -		-	-	
SAN MARCOS (SAN DIEGO AREA LOCAL GOVERNMENTS) ¹²	-	-		-	-	
SAN MIGUEL CONSOLIDATED FIRE PROTECTION DISTRICT						
(SAN DIEGO AREA LOCAL GOVERNMENTS) ¹²	-	-		-	-	
SANTEE REDEVELOPMENT AGENCY	-	6,775,000	1	-	-	
TRI-CITY HOSPITAL DISTRICT	-	-		-	-	
VALLEY CENTER MUNICIPAL WATER DISTRICT	-	-		-	-	
VISTA (SAN DIEGO AREA LOCAL GOVERNMENTS) 12	•	-		•	-	
SAN FRANCISCO COUNTY						
SAN FRANCISCO CITY AND COUNTY	35,000,000	1 -		-	-	
SAN FRANCISCO CITY AND COUNTY PARKING AUTHORITY	-	-		-	-	
SAN FRANCISCO CITY AND COUNTY REDEVELOPMENT AGENCY	-	-		-	•	
SAN FRANCISCO CITY AND COUNTY REDEVELOPMENT						
AGENCY CFD NO 1	-	5,400,000	1	-	-	
SAN FRANCISCO UNIFIED SCHOOL DISTRICT	•	-		•	-	
SAN JOAQUIN COUNTY						
LODI	-	-		-	-	
MANTECA REDEVELOPMENT AGENCY	•	1,500,000	1	•	-	

<u>ISSUER</u>	INTERIM <u>FINANCE</u>		SINGLE- FAMILY HOUSING	MULTIFAMILY HOUSING	HOSPITAL/ HEALTH CARE	CAPITAL IMPROVEMENTS/ PUBLIC WORKS	
SAN JOAQUIN COUNTY INDUSTRIAL DEVELOPMENT AUTHORITY	-		-	-	-	-	
STOCKTON	-		-	-	20,125,000 1	27,125,000	3
STOCKTON PORT DISTRICT	400,000	1	-	-	-	-	
TRACY	-		-	•		3,050,000	1
TRACY AREA PUBLIC FACILITIES FINANCING							
AGENCY CFD NO 19	-		-	-	=	-	
SAN LUIS OBISPO COUNTY							
ATASCADERO	-		-	•	-	166,515	1
NIPOMO COMMUNITY SERVICES DISTRICT	-		-	-	-	1,298,143	1
PISMO BEACH	-		-	-	-	1,877,365	1
SAN LUIS COASTAL UNIFIED SCHOOL DISTRICT	3,900,000	1	-	-	-	-	
SAN LUIS OBISPO	-		-	-	•	5,000,000	1
TEMPLETON COMMUNITY SERVICES DISTRICT	-		•		-	60,000	1
SAN MATEO COUNTY		•					
BRISBANE	-		-	-	-	4,500,000	1
BURLINGAME ELEMENTARY SCHOOL DISTRICT	1,200,000	1	-	-	-	-	
FOSTER CITY	-		-	•	•	9,395,000	1
HIGHLANDS RECREATION DISTRICT CFD NO 88-1	-		-	-	•	500,000	1
MENLO PARK COMMUNITY DEVELOPMENT AGENCY	-		•	-	-	-	
MILLBRAE ELEMENTARY SCHOOL DISTRICT	2,300,000	1	•	-	-	-	
REDWOOD CITY SCHOOL DISTRICT	-		-	•	-	•	
SAN MATEO CITY SCHOOL DISTRICT	5,000,000	1	-	•	•	•	
SAN MATEO COUNTY COMMUNITY COLLEGE DISTRICT	4,200,000	1	-	-	-	-	
SEQUOIA UNION HIGH SCHOOL DISTRICT	5,000,000	1	-	-	-	-	
SOUTH SAN FRANCISCO REDEVELOPMENT AGENCY	•		•	•	•	-	

1SSUER	EDUCATION	REDEVELOPMENT	COMMERCIAL/ INDUSTRIAL DEVELOPMENT	<u>other</u>
SAN JOAQUIN COUNTY INDUSTRIAL DEVELOPMENT AUTHORITY	_	-	3,500,000 1	
STOCKTON	-	-	•	-
STOCKTON PORT DISTRICT	-	-	•	-
TRACY		•		-
TRACY AREA PUBLIC FACILITIES FINANCING				
AGENCY CFD NO 19	11,625,000	1 -	•	-
SAN LUIS OBISPO COUNTY				
ATASCADERO	-	•	•	-
NIPOMO COMMUNITY SERVICES DISTRICT	•	•	•	-
PISMO BEACH	-	-	•	-
SAN LUIS COASTAL UNIFIED SCHOOL DISTRICT	-	-	-	-
SAN LUIS OBISPO	-	-	•	-
TEMPLETON COMMUNITY SERVICES DISTRICT	-	-	-	-
SAN MATEO COUNTY				
BRISBANE	-	-	-	-
BURLINGAME ELEMENTARY SCHOOL DISTRICT	-	-		
FOSTER CITY	-	•	•	-
HIGHLANDS RECREATION DISTRICT CFD NO 88-1	-	•	-	-
MENLO PARK COMMUNITY DEVELOPMENT AGENCY	-	4,720,000	1 -	-
MILLBRAE ELEMENTARY SCHOOL DISTRICT	-	•	-	-
REDWOOD CITY SCHOOL DISTRICT	3,650,000	1 •	-	-
SAN MATEO CITY SCHOOL DISTRICT	-	-	•	-
SAN MATEO COUNTY COMMUNITY COLLEGE DISTRICT	-	-	-	-
SEQUOIA UNION HIGH SCHOOL DISTRICT	-	-	-	-
SOUTH SAN FRANCISCO REDEVELOPMENT AGENCY	-	7,250,000	1 -	•

<u>I S SUER</u>	INTERIM <u>Finance</u>		SINGLE- Family Housing	MULTIFAMILY HOUSING	HOSPITAL/ HEALIH CARE	CAPITAL IMPROVEMENTS/ PUBLIC WORKS	
SANTA BARBARA COUNTY			•				
CARPINTERIA	-		-	-	-	2,010,000	1
CARPINTERIA SANITARY DISTRICT	-		•	-	-	809,602	1
GOLETA UNION SCHOOL DISTRICT	3,500,000	1	-	•	-	-	
ISLA VISTA RECREATION AND PARK DISTRICT	-		-	-	•	190,000	1
LOMPOC UNIFIED SCHOOL DISTRICT	2,500,000	1	•	•	-	-	
SANTA BARBARA	•		-	•	-	19,030,000	1
SANTA BARBARA COUNTY	-		•	-	14,950,000	1 12,620,000	1
SANTA BARBARA HOUSING AUTHORITY	-		-	350,000	1 -	-	
SANTA BARBARA SCHOOL DISTRICT	3,000,000	1	-	-	-	•	
SANTA BARBARA SCHOOL HIGH SCHOOL DISTRICT	4,200,000	1	-	•	•	-	
SANTA MARIA-BONITA SCHOOL DISTRICT	3,000,000	1	-	-	-	-	
SANTA YNEZ RIVER WATER CONSERVATION DISTRICT ID NO 1	-		•	-	-	925,000	1
VANDENBERG VILLAGE COMMUNITY SERVICES DISTRICT	-		-	-	-	5,400,000	2
SANTA CLARA COUNTY							
CUPERTINO UNION SCHOOL DISTRICT	3,100,000	1	-	-	-	•	
FOOTHILL-DE ANZA COMMUNITY COLLEGE DISTRICT	-		-	-	-	13,100,000	1
FREMONT UNION HIGH SCHOOL DISTRICT	4,500,000	1	-	-	-	-	
GILROY	-		-	-	-	4,603,292	1
LOS ALTOS	-		•	-	-	171,764	1
LOS ALTOS HILLS	-		-	•	-	448,438	1
LOS ALTOS SCHOOL DISTRICT	1,250,000	1	-	-	•	-	
LOS GATOS	-		-	-	-	1,587,956	1
MORGAN HILL			•	-	-	5,000,000	1
MOUNTAIN VIEW	•		•	•	-	27,850,000	1
MOUNTAIN VIEW-LOS ALTOS UNION HIGH SCHOOL DISTRICT	2,000,000	1	-	-	•	-	
GAK GROVE SCHOOL DISTRICT	•		-	-	-	-	

ISSUER .	<u>EDUCATION</u>	<u>redevelopment</u>	COMMERCIAL/ INDUSTRIAL DEVELOPMENT	<u>other</u>
SANTA BARBARA COUNTY				
CARPINTERIA	-	•	-	-
CARPINTERIA SANITARY DISTRICT	•	-	•	•
GOLETA UNION SCHOOL DISTRICT	-	=	•	-
ISLA VISTA RECREATION AND PARK DISTRICT	•	•	-	-
LOMPOC UNIFIED SCHOOL DISTRICT	-	•	-	-
SANTA BARBARA	-	=	-	-
SANTA BARBARA COUNTY	-	•	•	•
SANTA BARBARA HOUSING AUTHORITY	-	-	-	-
SANTA BARBARA SCHOOL DISTRICT	-	•	-	-
SANTA BARBARA SCHOOL HIGH SCHOOL DISTRICT	-	-	-	-
SANTA MARIA-BONITA SCHOOL DISTRICT	•	•	•	-
SANTA YNEZ RIVER WATER CONSERVATION DISTRICT ID NO 1	-	-	-	-
VANDENBERG VILLAGE COMMUNITY SERVICES DISTRICT	•	-	•	-
SANTA CLARA COUNTY				
CUPERTINO UNION SCHOOL DISTRICT	-	-	•	-
FOOTHILL-DE ANZA COMMUNITY COLLEGE DISTRICT	6,900,000	1 -	-	•
FREMONT UNION HIGH SCHOOL DISTRICT	•	-	-	•
GILROY	•	•	-	-
LOS ALTOS	-	•	•	-
LOS ALTOS HILLS	-	-	-	•
LOS ALTOS SCHOOL DISTRICT	•	-	-	•
LOS GATOS	-	•	-	•
MORGAN HILL	-	-	•	· -
MOUNTAIN VIEW	-	-	-	•
MOUNTAIN VIEW-LOS ALTOS UNION HIGH SCHOOL DISTRICT	-	-	-	-
OAK GROVE SCHOOL DISTRICT	5,000,000	1 -	-	-

ISSUER	INTERIM FINANCE		SINGLE- FAMILY HOUSING	MULTIFAMILY HOUSING	HOSPITAL/	CAPITAL IMPROVEMENTS/ PUBLIC WORKS	
1220EK	THANCE		<u>11003THQ</u>		MENETH SHILE	TOOCTO WORKS	
SAN JOSE	-		-	•	•	103,181,018	5 ·
SANTA CLARA COUNTY	30,000,000	1	-	•	57,880,000	1 23,150,000	2
SANTA CLARA REDEVELOPMENT AGENCY	-		-	-	=	-	
SANTA CLARA VALLEY WATER DISTRICT	-		-	-	•	21,550,000	1
SARATOGA	•		-	-	•	1,866,666	1
WHISMAN SCHOOL DISTRICT	-		-	-		-	
SANTA CRUZ COUNTY							
CAPITOLA	=		-	-	•	1,426,737	1
SANTA CRUZ	•		-	1,316,123	-	•	
SANTA CRUZ COUNTY	27,500,000	1	-	-	-	4,806,910	2
SANTA CRUZ COUNTY REDEVELOPMENT AGENCY	=		-	-	-	-	
SANTA CRUZ METROPOLITAN TRANSIT DISTRICT	2,575,000	1	-	-	•	-	
SCOTTS VALLEY	-		-	-	- ,	2,096,214	2
WATSONVILLE	=		-	•	19,440,000	1 1,520,000	1
ZAYANTE FIRE PROTECTION DISTRICT	-		-	-	-	495,000	1
SHASTA COUNTY							
ANDERSON UNION HIGH SCHOOL DISTRICT EDUCATIONAL							
FACILITIES CORP	-		-	-	-	•	
BELLA VISTA WATER DISTRICT	-		-		•	808,531	2
REDDING	-		-	-	-	3,458,589	4
SHASTA COUNTY	-		-	•	-	8,905,922	2
SHASTA COUNTY (COUNTY SUPERVISORS ASSOCIATION				•			
OF CALIFORNIA) 12	4,000,000	1	-	-	•	•	

			COMMERCIAL/ INDUSTRIAL	
ISSUER	EDUCATION	REDEVELOPMENT	DEVELOPMENT	OTHER
SAN JOSE	-	-	•	-
SANTA CLARA COUNTY	-	•	•	=
SANTA CLARA REDEVELOPMENT AGENCY	-	35,800,000	1 -	•
SANTA CLARA VALLEY WATER DISTRICT	-	-	•	- '
SARATOGA	-	•	•	•
WHISMAN SCHOOL DISTRICT	4,200,000	1 -	•	-
SANTA CRUZ COUNTY				
CAPITOLA	-	-	•	•
SANTA CRUZ	-	•	-	-
SANTA CRUZ COUNTY	-	•	•	-
SANTA CRUZ COUNTY REDEVELOPMENT AGENCY	-	24,780,000	1 -	-
SANTA CRUZ METROPOLITAN TRANSIT DISTRICT	-	•	•	-
SCOTTS VALLEY	-	-	•	•
WATSONVILLE		•	-	-
ZAYANTE FIRE PROTECTION DISTRICT	-	•	•	-
SHASTA COUNTY				
ANDERSON UNION HIGH SCHOOL DISTRICT EDUCATIONAL				
FACILITIES CORP	4,420,000	1 -	•	-
BELLA VISTA WATER DISTRICT	-	•	•	-
REDDING	-	-	•	•
SHASTA COUNTY	-	•	•	-
SHASTA COUNTY (COUNTY SUPERVISORS ASSOCIATION				
OF CALIFORNIA) ¹²	-	•	•	-

ISSUER	INTERIM FINANCE		SINGLE- FAMILY HOUSING	MULTIFAMILY HOUSING	HOSPITAL/ HEALTH CARE	CAPITAL IMPROVEMENTS/ PUBLIC WORKS	
SIERRA COUNTY SIERRA COUNTY (COUNTY SUPERVISORS ASSOCIATION OF CALIFORNIA) ¹²	1,500,000	1	-	-		-	
SISKIYOU COUNTY SISKIYOU COUNTY (COUNTY SUPERVISORS ASSOCIATION OF CALIFORNIA) 12	3,500,000	1	-	-	-		
SOLANO COUNTY						2,583,968	3
BENICIA	•		-	•	-	• •	1
DIXON	-		•	-	•	9,634,664	1
FAIRFIELD	-		-	-	-	-,,	
FAIRFIELD MUNICIPAL PARK IMPROVEMENT DISTRICT NO 1	•		-	•	•	7,320,000	1
FAIRFIELD-SUISUN UNIFIED SCHOOL DISTRICT CFD NO 2	-		•	-	•	-	
SOLANO COUNTY	10,000,000	1	-	-	-	•	
SUISUN CITY HOUSING AUTHORITY	-		-	9,600,000 1	-	- 	_
VACAVILLE	-		•	10,500,000 1	-	8,976,638	3
VACAVILLE INDUSTRIAL DEVELOPMENT AUTHORITY	-		•	•	-	•	
VACAVILLE PUBLIC FINANCING AUTHORITY	-		-	-	-	75,880,000	1
VALLEJO			-	-	-	10,387,000	2
VALLEJO CFD NO 1988-1	-		-	-	•	23,840,000	1
VALLEJO SANITATION AND FLOOD CONTROL DISTRICT	-		-	-	•	14,000,000	1
SONOMA COUNTY							
COTATI-ROHNERT PARK UNIFIED SCHOOL DISTRICT	1,950,000	1	-	-	-	=	
OCCIDENTAL COMMUNITY SERVICES DISTRICT	-		-	-	-	169,000	1
PETALUMA COMMUNITY DEVELOPMENT AGENCY	-		-	-	-	•	

	•	•	COMMERCIAL/ INDUSTRIAL	
ISSUER	EDUCATION	REDEVELOPMENT	<u>DEVELOPMENT</u>	OTHER
SIERRA COUNTY				
SIERRA COUNTY (COUNTY SUPERVISORS ASSOCIATION OF CALIFORNIA) 12	-	-	-	-
SISKIYOU COUNTY				
SISKIYOU COUNTY (COUNTY SUPERVISORS ASSOCIATION		•		_
OF CALIFORNIA) 12	-	-	-	-
SOLANO COUNTY			•	
BENICIA	-	*	-	-
DIXON	-	•	-	•
FAIRFIELD	-	•	•	•
FAIRFIELD MUNICIPAL PARK IMPROVEMENT DISTRICT NO 1	-	-	•	-
FAIRFIELD-SUISUN UNIFIED SCHOOL DISTRICT CFD NO 2	4,000,000	1 -	•	-
SOLANO COUNTY	-	•	•	-
SUISUN CITY HOUSING AUTHORITY	•	-	•	-
VACAVILLE	•	-	•	-
VACAVILLE INDUSTRIAL DEVELOPMENT AUTHORITY	-	•	1,600,000 1	-
VACAVILLE PUBLIC FINANCING AUTHORITY	-	11,950,000	1 -	-
VALLEJO	•	-	•	-
VALLEJO CFD NO 1988-1	-	-	•	-
VALLEJO SANITATION AND FLOOD CONTROL DISTRICT	-	•	•	-
SONOMA COUNTY				
COTATI-ROHNERT PARK UNIFIED SCHOOL DISTRICT	-	-	-	•
OCCIDENTAL COMMUNITY SERVICES DISTRICT	-	-	٠	-
PETALUMA COMMUNITY DEVELOPMENT AGENCY	-	4,195,000	1 •	-

ISSUER	INTERIM <u>Finance</u>		SINGLE- FAMILY HOUSING	MULTIFAMILY HOUSING	HOSPITAL/ HEALTH CARE		
ROHNERT PARK	-			•	-	3,585,814	1
ROHNERT PARK COMMUNITY DEVELOPMENT AGENCY	-		-	-	-	•	
SANTA ROSA	•		-	5,400,000	1 -	44,435,000	3
SANTA ROSA HIGH SCHOOL AND SANTA ROSA SCHOOL							
DISTRICTS	5,000,000	1	-	-	-	•	
SONOMA COUNTY	17,000,000	1	-	•	-	5,313,779	4
SONOMA VALLEY UNIFIED SCHOOL DISTRICT	1,375,000	1	•	-	-	-	
STANISLAUS COUNTY							
CALIFORNIA CITIES FINANCING CORP (NEWMAN) 12	-		-	-	-	450,000	1
EMPIRE UNION SCHOOL DISTRICT CFD NO 1987-1	-		-	-	•	-	
HUGHSON UNION HIGH SCHOOL DISTRICT	-		-	-	•	•	
MODESTO	-		•	-	15,500,000	1 -	
MODESTO CITY SCHOOL DISTRICT	-		-	-	-	-	
MODESTO HIGH SCHOOL DISTRICT	-		•	-	-	-	
OAKDALE	-		•	-	-	1,140,170	1
SALIDA UNION SCHOOL DISTRICT	-		-	•	-	-	
STANISLAUS COUNTY	-		· -	-	-	710,000	1
STANISLAUS UNION SCHOOL DISTRICT	-		-	-	-	•	
SYLVAN UNION SCHOOL DISTRICT	-		•	-	-	-	
SUTTER COUNTY							
LIVE OAK	• .		-	-	-	2,425,000	2
YUBA CITY	•		•	-	-	1,658,090	1
TEHAMA COUNTY							
CORNING	•		-	-	-	600,000	1

ISSUER	EDUCATION .	REDEVEL OPMENT		COMMERCIAL/ INDUSTRIAL DEVELOPMENT	OTHER
133ULK	EDUCATION	REDEVECTION		DEVELOT TIERT	<u>gracu</u>
ROHNERT PARK	-	-		-	•
ROHNERT PARK COMMUNITY DEVELOPMENT AGENCY	-	12,000,000	1	-	-
SANTA ROSA	-	•		-	-
SANTA ROSA HIGH SCHOOL AND SANTA ROSA SCHOOL					
DISTRICTS	-	-		-	-
SONOMA COUNTY	-	-		-	•
SONOMA VALLEY UNIFIED SCHOOL DISTRICT	-	-		-	•
STANISLAUS COUNTY					
CALIFORNIA CITIES FINANCING CORP (NEWMAN) 12	-	; -		-	•
EMPIRE UNION SCHOOL DISTRICT CFD NO 1987-1	6,900,000	1		-	•
HUGHSON UNION HIGH SCHOOL DISTRICT	2,000,000	1 -		-	•
MODESTO	-	•		-	•
MODESTO CITY SCHOOL DISTRICT	28,640,000	1 -		-	•
MODESTO HIGH SCHOOL DISTRICT	43,155,000	1 -		•	•
OAKDALE	-	-		-	•
SALIDA UNION SCHOOL DISTRICT	1,500,000	1 -		-	•
STANISLAUS COUNTY	-	•		•	-
STANISLAUS UNION SCHOOL DISTRICT	1,500,000	1 -		-	•
SYLVAN UNION SCHOOL DISTRICT	4,250,000	1 -		-	•
CHITTED COUNTY					
SUTTER COUNTY					_
LIVE OAK	-	-		- •	•
YUBA CITY	-	•		-	-
TEHAMA COUNTY					
CORNING	-	•		-	•

					. · · · · · · · · · · · · · · · · · · ·		
			SINGLE-			CAPITAL	
	INTERIM		FAMILY	MULTIFAMILY	HOSPITAL/	IMPROVEMENTS/	
ISSUER	<u>FINANCE</u>		HOUSING	HOUSING	HEALTH CARE	PUBLIC WORKS	
TOTALLY COUNTY							
TRINITY COUNTY	_			_	_	1,140,000	1
HAYFORK VALLEY PUBLIC UTILITY DISTRICT	_					1,140,000	•
TULARE COUNTY							
EARLIMART YOUTH FOUNDATION INC	•		•	-	-	-	
LINDSAY UNIFIED SCHOOL DISTRICT (CALIFORNIA SCHOOL							
BOARDS ASSOC FINANCE CORP) 12	875,000	1	-	-	<u>-</u>	-	
PORTERVILLE	-		-	•	•	20,630,000	3
TULARE	_		-	-	-	8,000,000	1
TULARE COUNTY	6,200,000	1	-	•	-	-	•
THOUSAND CONTY							
TUDLUMNE COUNTY	_					-	
BIG OAK FLAT-GROVELAND UNION SCHOOL DISTRICT	_						
TUOLUMNE COUNTY (COUNTY SUPERVISORS ASSOCIATION OF CALIFORNIA) 12	3,000,000	1		•	-	-	
OF CALIFORNIA)	3,000,000	•					
VENTURA COUNTY					•		
CAMARILLO	-		•	•	•	12,830,000	2
CAMROSA WATER DISTRICT	-		•	•		1,835,000	1
CHANNEL ISLANDS BEACH COMMUNITY SERVICES DISTRICT	-		•	-	-	1,822,959	1
CONEJO VALLEY UNIFIED SCHOOL DISTRICT	5,000,000	1	-	-	-	•	
FILLMORE UNIFIED SCHOOL DISTRICT	-			•	•	-	
MOORPARK UNIFIED SCHOOL DISTRICT	1,400,000	1	-	•	-	-	
OAK PARK UNIFIED SCHOOL DISTRICT	-		-	-	-	•	
OJAI UNIFIED SCHOOL DISTRICT	1,250,000	1	-	-	-	•	
OXNARD	-		-	•	•	15,962,500	2
OXNARD CFD NO 88-1	•		•	-	-	14,770,000	1
OXNARD SCHOOL DISTRICT	-		•	-	-	-	

				COMMERCIAL/	
				INDUSTRIAL	
ISSUER	EDUCATION		REDEVELOPMENT	DEVELOPMENT	OTHER
TRINITY COUNTY					
HAYFORK VALLEY PUBLIC UTILITY DISTRICT	-		-	-	-
TULARE COUNTY					
EARLIMART YOUTH FOUNDATION INC	2,670,300	1	-	-	-
LINDSAY UNIFIED SCHOOL DISTRICT (CALIFORNIA SCHOOL					
BOARDS ASSOC FINANCE CORP) 12	-		-	-	-
PORTERVILLE	-		-	•	•
TULARE	-		•	-	-
TULARE COUNTY	•		-	-	-
TUOLUMNE COUNTY					
BIG OAK FLAT-GROVELAND UNION SCHOOL DISTRICT	495,000	1	•	-	-
TUOLUMNE COUNTY (COUNTY SUPERVISORS ASSOCIATION	·				
OF CALIFORNIA) 12	-		-	-	•
VENTURA COUNTY					
CAMARILLO			-	_	-
CAMROSA WATER DISTRICT	-		_	-	-
CHANNEL ISLANDS BEACH COMMUNITY SERVICES DISTRICT	•		•	•	-
CONEJO VALLEY UNIFIED SCHOOL DISTRICT	-			-	-
FILLMORE UNIFIED SCHOOL DISTRICT	4,000,000	1	•	=	-
MOORPARK UNIFIED SCHOOL DISTRICT	-		-	<u>.</u>	•
OAK PARK UNIFIED SCHOOL DISTRICT	4,100,000	1	-		-
OJAI UNIFIED SCHOOL DISTRICT	•		, -	•	-
OXNARD	-		-	-	
OXNARD CFD NO 88-1	-		•	-	
OXNARD SCHOOL DISTRICT	14,500,000	1	-	•	-

	INTERIM		SINGLE- FAMILY	MULTIFAMILY	HOSPITAL/	CAPITAL IMPROVEMENTS/	
<u>ISSUER</u>	<u>FINANCE</u>		HOUSING	<u> </u>	HEALTH CARE	PUBLIC WORKS	
OXNARD UNION HIGH SCHOOL DISTRICT	4,300,000	1	•	•	-	-	
PLEASANT VALLEY COUNTY WATER DISTRICT	•		-	-		1,705,000	1
PLEASANT VALLEY SCHOOL DISTRICT	1,725,000	1	-	-	• -	-	
PORT HUENEME	-		-	•		5,000,000	1
SANTA PAULA SCHOOL DISTRICT	1,150,000	1	-	-	•	-	
SIMI VALLEY	•			-	-	13,071,508	1
SIMI VALLEY COMMUNITY DEVELOPMENT AGENCY	-		-	•	•	•	
SIMI VALLEY UNIFIED SCHOOL DISTRICT	5,000,000	1	-	-	•	-	
THOUSAND OAKS			-	•	-	15,955,000	1
THOUSAND OAKS CFD NO 1988-1	-		•	-	-	14,645,000	1
TRIUNFO COUNTY SANITATION DISTRICT	-		-	-	-	5,000,000	1
VENTURA COUNTY	50,000,000	1	-	•	-	4,675,487	2
VENTURA COUNTY AREA HOUSING AUTHORITY	-		-	9,900,000	1 -	-	
VENTURA COUNTY COMMUNITY COLLEGE DISTRICT	4,000,000	1	-	•	<u>.</u>	•	
VENTURA UNIFIED SCHOOL DISTRICT	5,850,000	1	•	-	-	•	
YOLO COUNTY							
DAVIS	•		-	-	-	4,618,132	2
WEST SACRAMENTO	•		-	•	-	12,095,200	1
WOODLAND	•		-	-	5,965,000 · 1	15,685,000	1
YOLO COUNTY	5,000,000	1	-	-	-	-	
YUBA COUNTY							
BROWNS VALLEY IRRIGATION DISTRICT	•		-	-	-	1,050,000	1
MARYSVILLE COMMUNITY DEVELOPMENT AGENCY	•		-	•	-	-	
YUBA COUNTY	4,300,000	1	-	-	-	-	

<u>I SSUER</u>	EDUCATION	REDEVELOPMENT	COMMERCIAL/ INDUSTRIAL DEVELOPMENT	<u>other</u>
GXNARD UNION HIGH SCHOOL DISTRICT	-	-	-	-
PLEASANT VALLEY COUNTY WATER DISTRICT	-	•	•	-
PLEASANT VALLEY SCHOOL DISTRICT	_	•	-	-
PORT HUENEME	•	-	-	_
SANTA PAULA SCHOOL DISTRICT	-	•	•	-
SIMI VALLEY	•	-	-	-
SIMI VALLEY COMMUNITY DEVELOPMENT AGENCY	_	7,185,000 1	8,555,000 1	-
SIMI VALLEY UNIFIED SCHOOL DISTRICT	••	-	-	-
THOUSAND OAKS	-	-	-	-
THOUSAND OAKS CFD NO 1988-1	•	•	-	-
TRIUNFO COUNTY SANITATION DISTRICT	_		-	-
VENTURA COUNTY	•	•	•	-
VENTURA COUNTY AREA HOUSING AUTHORITY	•	-	•	-
VENTURA COUNTY COMMUNITY COLLEGE DISTRICT	-	-	•	-
VENTURA UNIFIED SCHOOL DISTRICT	-	-	•	-
YOLO COUNTY				
DAVIS	•	•	-	•
WEST SACRAMENTO	•	-	-	-
WOODLAND	•	•	•	-
YOLO COUNTY	-	•	-	•
YUBA_COUNTY				
BROWNS VALLEY IRRIGATION DISTRICT	-	-	•	-
MARYSVILLE COMMUNITY DEVELOPMENT AGENCY	-	-	1,740,000 1	-
YUBA COUNTY	-	-	•	-

ISSUER	INTERIM <u>Finance</u>		SINGLE- FAMILY HOUSING	MULTIFAMILY HOUSING	HOSPITAL/ HEALTH CARE	CAPITAL IMPROVEMENTS/ PUBLIC WORKS	
MULTIPLE COUNTIES							
ABAG FINANCE CORPORATION (EL PASO DE ROBLES, NEWARK,							
AMERICAN CANYON CO WATER DISTRICT) 12	-		-	-	-	7,145,000	1
ALAMEDA-CONTRA COSTA TRANSIT DISTRICT	=		-	-	•	18,570,000	1
ALLAN HANCOCK JOINT COMMUNITY COLLEGE DISTRICT	4,900,000	2	•	-	-	•	
ASSOCIATION OF BAY AREA GOVERNMENTS 12	-		-	-	•	40,000,000	1
ASSOCIATION OF BAY AREA GOVERNMENTS (AMERICAN CANYON							
CO WATER DISTRICT, SANTA CRUZ CO HOUSING AUTHORITY,							
SANTA CLARA CO CENTRAL FIRE PROTECTION DISTRICT) 12	-		-	•	•	2,660,000	1
BIG INDEPENDENT CITIES EXCESS POOL JOINT POWERS							
AUTHORITY 12	-		•	•	-	-	
BUTTE COMMUNITY COLLEGE DISTRICT	3,000,000	1	-	-	•	•	
CALIFORNIA CITIES FINANCING CORPORATION (CLOVIS,							
GAKDALE) 12	-		-	-	-	830,000	1
CALIFORNIA COUNTIES INDUSTRIAL DEVELOPMENT AUTHORITY	-		-	-	• .	-	
CALIFORNIA LOAN PURCHASE FINANCING AUTHORITY	•		-	•	-	15,335,000	1
CALIFORNIA PUBLIC CAPITAL IMPROVEMENTS FINANCING							
AUTHORITY 12	-		-	• -	-	700,000,000	5
CALIFORNIA SCHOOL BOARDS ASSOC FINANCE CORP (CUCAMONG)	4						
SD, GILROY USD, KINGSBURG JOINT UNION SD) 12	•		•	-	-	-	
CALIFORNIA SCHOOL BOARDS ASSOC FINANCE CORP (BELMONT							
ELEMENTARY SD, CURTIS CREEK SD, EASTERN SIERRA USD,							
ESCALON USD, NATIONAL SD, ROSEVILLE CITY SD, SILVER							
VALLEY USD, SUMMERVILLE UHSD, TWAIN HARTE-LONG BARN							
UNION SD, WASHINGTON COLONY SD, WILLITS USD) 12	-		-	-	-	-	

			COMMERCIAL/ INDUSTRIAL	
ISSUER	EDUCATION	REDEVELOPMENT	DEVELOPMENT	OTHER
MULTIPLE COUNTIES				
ABAG FINANCE CORPORATION (EL PASO DE ROBLES, NEWARK,				
AMERICAN CANYON CO WATER DISTRICT) 12	-	•	•	•
ALAMEDA-CONTRA COSTA TRANSIT DISTRICT	•	-	-	-
ALLAN HANCOCK JOINT COMMUNITY COLLEGE DISTRICT	-	•	•	-
ASSOCIATION OF BAY AREA GOVERNMENTS 12	•	•	=	=
ASSOCIATION OF BAY AREA GOVERNMENTS (AMERICAN CANYON				
CO WATER DISTRICT, SANTA CRUZ CO HOUSING AUTHORITY,		•		
SANTA CLARA CO CENTRAL FIRE PROTECTION DISTRICT) 12	-	• -	-	-
BIG INDEPENDENT CITIES EXCESS POOL JOINT POWERS				
AUTHORITY ¹²	-	-	-	15,055,000 1
BUTTE COMMUNITY COLLEGE DISTRICT	-	•	-	-
CALIFORNIA CITIES FINANCING CORPORATION (CLOVIS,				
OAKDALE) ¹²	-	-	•	•
CALIFORNIA COUNTIES INDUSTRIAL DEVELOPMENT AUTHORITY	-	•	8,275,000 3	-
CALIFORNIA LOAN PURCHASE FINANCING AUTHORITY	-	-	-	-
CALIFORNIA PUBLIC CAPITAL IMPROVEMENTS FINANCING				
AUTHORITY ¹²	-	-	•	-
CALIFORNIA SCHOOL BOARDS ASSOC FINANCE CORP (CUCAMONO	5A			
SD, GILROY USD, KINGSBURG JOINT UNION SD) 12	12,660,000	1 -	-	-
CALIFORNIA SCHOOL BOARDS ASSOC FINANCE CORP (BELMONT				
ELEMENTARY SD, CURTIS CREEK SD, EASTERN SIERRA USD,				
ESCALON USD, NATIONAL SD, ROSEVILLE CITY SD, SILVER				
VALLEY USD, SUMMERVILLE UHSD, TWAIN HARTE-LONG BARN				
UNION SD, WASHINGTON COLONY SD, WILLITS USD) 12	7,435,000	1 -	-	•

ISSUER	INTERIM FINANCE	·	SINGLE- FAMILY Housing	MULTIFAMILY HOUSING	HOSPITAL/ HEALTH CARE	CAPITAL IMPROVEMENTS/ PUBLIC WORKS	
CALIFORNIA SCHOOL BOARDS ASSOC FINANCE CORP (DINUBA					•		
ELEMENTARY SD, DOS PALOS JOINT UHSD, DOS PALOS JOINT							
UNION SD, FRUITVALE SD, HANFORD JOINT UHSD, KONOCTI US	D,						
NAPA CO BOARD OF EDUCATION, RED BLUFF UHSD, SOULSBYVIL	•						
SD, TAMALPAIS UHSD, WESTMORLAND UNION SD) 12	-		-	-	•	-	
CALIFORNIA SCHOOL BOARDS ASSOC FINANCE CORP (SALINAS							
UNION HSD) 12	-		-	-	-	•	
CALIFORNIA SPECIAL DISTRICTS ASSOC FINANCE CORP							
(AMADOR CO WATER AGENCY, ARROWBEAR PARK CO WATER							
DISTRICT, HAYWARD AREA RECREATION AND PARK DISTRICT,							
TRINITY CO PUBLIC UTILITIES DISTRICT, VALLEY-WIDE							
RECREATION AND PARK DISTRICT) 12	-		-	-	-	3,770,000	1
CALIFORNIA SPECIAL DISTRICTS FINANCE AUTHORITY	-		-	-	-	125,000,000	1
CCFC FINANCING AUTHORITY ¹²	-		-	•	-	200,000,000	1
CENTRAL VALLEY SCHOOL DISTRICTS FINANCING CORP							
(CLOVIS USD, FRESNO USD) ¹²	-		-	-	-	-	
COACHELLA VALLEY COMMUNITY COLLEGE DISTRICT	3,000,000	1	-	-	-	•	
COACHELLA VALLEY WATER DISTRICT	-		-	•	-	1,000,000	1
EAST BAY MUNICIPAL UTILITY DISTRICT	-		•	-	•	110,000,000	2
EAST BAY REGIONAL PARK DISTRICT	-		-	-	•	16,000,000	1
EL DORADO IRRIGATION DISTRICT	-		•	-	-	20,575,781	4
FEATHER RIVER COMMUNITY COLLEGE DISTRICT (CALIFORNIA							
SCHOOL BOARDS ASSOC FINANCE CORP)	800,000	1	-	•	-	-	
FULLERTON UNION HIGH SCHOOL DISTRICT	4,800,000	1	•	-	-	-	
GLENN-COLUSA IRRIGATION DISTRICT	-		•	-	-	5,810,000	1
HARTNELL COMMUNITY COLLEGE DISTRICT	3,000,000	1	•	-	•	-	
INDEPENDENT CITIES LEASE FINANCE AUTHORITY 12	=		-	•	•	35,000,000	1
JURUPA UNIFIED SCHOOL DISTRICT	4,300,000	1	-	-	-		

<u>ISSUER</u>	EDUCATION		REDEVELOPMENT	COMMERCIAL/ INDUSTRIAL DEVELOPMENT	OTHER
CALIFORNIA SCHOOL BOARDS ASSOC FINANCE CORP (DINUBA					
ELEMENARY SD, DOS PALOS JOINT UHSD, DOS PALOS JOINT					
UNION SD, FRUITVALE SD, HANFORD JOINT UHSD, KONOCTI	USD,				
NAPA CO BOARD OF EDUCATION, RED BLUFF UHSD, SOULSBYN	/ILLE				
SD, TAMALPAIS UHSD, WESTMORLAND UNION SD) 12	4,620,000	1	=	-	-
CALIFORNIA SCHOOL BOARDS ASSOC FINANCE CORP (SALINAS	;				
UNION HSD) 12	1,065,000	1	-	-	
CALIFORNIA SPECIAL DISTRICTS ASSOC FINANCE CORP					
(AMADOR CO WATER AGENCY, ARROWBEAR PARK CO WATER					
DISTRICT, HAYWARD AREA RECREATION AND PARK DISTRICT,					
TRINITY CO PUBLIC UTILITIES DISTRICT, VALLEY-WIDE					
RECREATION AND PARK DISTRICT) 12	-		-	•	-
CALIFORNIA SPECIAL DISTRICTS FINANCE AUTHORITY	-		-	-	-
CCFC FINANCING AUTHORITY 12	-		-	•	-
CENTRAL VALLEY SCHOOL DISTRICTS FINANCING CORP					
(CLOVIS USD, FRESNO USD) 12	16,220,000	1	-	-	•
COACHELLA VALLEY COMMUNITY COLLEGE DISTRICT	-		-	-	•
COACHELLA VALLEY WATER DISTRICT	-		-	•	-
EAST BAY MUNICIPAL UTILITY DISTRICT	-		-	-	-
EAST BAY REGIONAL PARK DISTRICT	-		•	-	. •
EL DORADO IRRIGATION DISTRICT	-		•	-	-
FEATHER RIVER COMMUNITY COLLEGE DISTRICT (CALIFORNIA	1				
SCHOOL BOARDS ASSOC FINANCE CORP) 12	-		• '	•	-
FULLERTON UNION HIGH SCHOOL DISTRICT	-		• -	-	•
GLENN-COLUSA IRRIGATION DISTRICT	-		-	-	-
HARTNELL COMMUNITY COLLEGE DISTRICT	-		-	- `	-
INDEPENDENT CITIES LEASE FINANCE AUTHORITY 12	-		-	-	-
JURUPA UNIFIED SCHOOL DISTRICT	-		-	-	•

						_
ISSUER	INTERIM FINANCE	SINGLE- Family Housing	MULTIFAMILY HOUSING	HOSPITAL/ HEALTH CARE	CAPITAL IMPROVEMENTS/ PUBLIC WORKS	
KERN COMMUNITY COLLEGE DISTRICT	4,600,000 1		_	-		
LIVERMORE VALLEY JOINT UNIFIED SCHOOL DISTRICT	3,500,000 1	-	•	-	-	
MIDPENINSULA REGIONAL OPEN SPACE DISTRICT	•	_	•	-	12,500,000	1
NAPA VALLEY COMMUNITY COLLEGE DISTRICT	1,500,000 1	•	-	-	•	
NEVADA IRRIGATION DISTRICT	-	-	-	-	1,580,000	1
OAKDALE IRRIGATION DISTRICT	-	-	-	-	8,855,000	1
PAJARO VALLEY UNIFIED SCHOOL DISTRICT	5,000,000 1	-	-	-	•	
PIERCE JOINT UNIFIED SCHOOL DISTRICT (CALIFORNIA						
SCHOOL BOARDS ASSOC FINANCE CORP) 12	495,000 1	-	_	-	-	
REDWOODS COMMUNITY COLLEGE DISTRICT	-	-	-	-	-	
SACRAMENTO MUNICIPAL UTILITY DISTRICT	-	-	-	-	406,905,000	4
SACRAMENTO-YOLO PORT DISTRICT	-	-	-	-	12,955,000	1
SAN LUIS OBISPO COUNTY COMMUNITY COLLEGE DISTRICT	3,400,000 1	-	-	-		
SANTA MARIA JOINT UNION HIGH SCHOOL DISTRICT	4,900,000 2	-	-	-	-	
SIERRA JOINT COMMUNITY COLLEGE DISTRICT	2,375,000 1	•	-	-	•	
SIERRA SANDS UNIFIED SCHOOL DISTRICT (CALIFORNIA						
SCHOOL BOARDS ASSOC FINANCE CORP) 12	2,170,000 1	-	•	-	-	
SOUTH COAST AIR QUALITY MANAGEMENT DISTRICT BUILD	ING					
CORP	-	-	-	•	16,675,000	1
SOUTHERN CALIFORNIA HOME FINANCING AUTHORITY		62,085,000	1 -	•	-	
SOUTHERN CALIFORNIA PUBLIC POWER AUTHORITY	-	-	-	•	239,320,000	1
TAHOE-TRUCKEE UNIFIED SCHOOL DISTRICT	1,500,000 1	-	•	-	-	
TURLOCK IRRIGATION DISTRICT	•	-	-	-	15,054,774	3
WOODLAND JOINT UNIFIED SCHOOL DISTRICT (CALIFORNIA	1					
SCHOOL BOARDS ASSOC FINANCE CORP) 12	3,895,000 1	•	-	-	-	
YOSEMITE COMMUNITY COLLEGE DISTRICT	2,500,000 1	-	•	•	-	
YUBA COMMUNITY COLLEGE DISTRICT	3,500,000 1	•	•	•	-	
TOTAL	3,222,015,000 197	392,332,080	11 566,926,123 40	560,750,000 2	1 7,585,516,836 44	41

		1				COMMERCIAL/			
					INDUSTRIAL				
1SSUER /	EDUCATION		REDEVELOPMENT		DEVELOPMENT		OTHER		
KERN COMMUNITY COLLEGE DISTRICT	27,500,000	1	-		-		-		
LIVERMORE VALLEY JOINT UNIFIED SCHOOL DISTRICT	•		-		-		-		
MIDPENINSULA REGIONAL OPEN SPACE DISTRICT	-		-		•		•		
NAPA VALLEY COMMUNITY COLLEGE DISTRICT	-		=		-		-		
NEVADA IRRIGATION DISTRICT	• •		-		•		-		
OAKDALE IRRIGATION DISTRICT	~		-		-		-		
PAJARO VALLEY UNIFIED SCHOOL DISTRICT	•		-		•		=		
PIERCE JOINT UNIFIED SCHOOL DISTRICT (CALIFORNIA	A								
SCHOOL BOARDS ASSOC FINANCE CORP) 12	•		-		•		•		
REDWOODS COMMUNITY COLLEGE DISTRICT	3,000,000	1	-		-		•		
SACRAMENTO MUNICIPAL UTILITY DISTRICT	•		-		•		-		
SACRAMENTO-YOLO PORT DISTRICT	-		-		-		-		
SAN LUIS OBISPO COUNTY COMMUNITY COLLEGE DISTRI	CT -		=		•		-		
SANTA MARIA JOINT UNION HIGH SCHOOL DISTRICT	•		-		-		-		
SIERRA JOINT COMMUNITY COLLEGE DISTRICT	-		-		-		-		
SIERRA SANDS UNIFIED SCHOOL DISTRICT (CALIFORNIA	A								
SCHOOL BOARDS ASSOC FINANCE CORP) 12	-		-		•		-		
SOUTH COAST AIR QUALITY MANAGEMENT DISTRICT BUT	LDING								
CORP	-		-		•		•		
SOUTHERN CALIFORNIA HOME FINANCING AUTHORITY	-		-		-		-		
SOUTHERN CALIFORNIA PUBLIC POWER AUTHORITY	•		-		-		-		
TAHOE-TRUCKEE UNIFIED SCHOOL DISTRICT	-		-		-		· .		
TURLOCK IRRIGATION DISTRICT	-		-		-		-		
WOODLAND JOINT UNIFIED SCHOOL DISTRICT (CALIFOR	NIA								
SCHOOL BOARDS ASSOC FINANCE CORP) 12	•		=		-		-		
YOSEMITE COMMUNITY COLLEGE DISTRICT	•		-		•		-		
YUBA COMMUNITY COLLEGE DISTRICT	369,466	1	•		-		•		
TOTAL	650,279,766	87	891,810,396	77	121,095,000	29	324,890,000	3	

ISSUER	AIRPORTS, PORTS AND MARINAS	POWER GENERATION/ TRANSMISSION	BRIDGES AND HIGHWAYS, STREET CONSTRUCTION, PUBLIC TRANSIT		PRISONS, JAILS AND CORRECTIONAL FACILITIES	CONVENTION CENTERS, PUBLIC BUILDINGS, EQUIPMENT
ALAMEDA COUNTY						
ALAMEDA	-	-	-		-	-
ALAMEDA COUNTY TRANSPORTATION AUTHORITY	-	•	50,500,000	1	-	-
DUBLIN	-	-	-		•	17,230,000 1
FREMONT	-	-	-		-	-
LIVERMORE	-	•	11,505,000	2	•	•
NEWARK	-	-	5,320,000	1	-	•
OAKLAND REDEVELOPMENT AGENCY	-	-	•		-	3,960,000 1
PLEASANTON	-	-	3,336,200	1	-	•
PORT OF OAKLAND	75,000,000 2	-	-		-	-
SAN LEANDRO	-	-	1,803,529	1	•	•
UNION CITY	-	•	850,000	1	-	-
AMADOR COUNTY						
AMADOR COUNTY	-	-	-		•	•
PLYMOUTH	-	-	-		•	-
CALAVERAS COUNTY						
CALAVERAS COUNTY WATER DISTRICT	-	-	•		•	•
ANTIOCH	-	•	•		-	-
BRENTWOOD	-	•	-		-	-
CONTRA COSTA COUNTY						
CLAYTON	•	-	•		•	-
CONCORD	•	-	-		~	-
CONTRA COSTA COUNTY	-	•	845,072	1	-	61,690,000 1

<u>ISSUER</u>	MULTIPLE CAPITAL IMPROVEMENTS AND PUBLIC WORKS		WASTEWATER COLLECTION/ TREATMENT		WATER SUPPLY STORAGE/ DISTRIBUTION		RECREATION AND SPORTS FACILITIES	ALL OTHER CAPITAL IMRPOVEMENTS AND PUBLIC WORKS
ALAMEDA COUNTY								
ALAMEDA	3,200,000	1	5,075,000	1	-		-	•
ALAMEDA COUNTY TRANSPORTATION AUTHORITY	-		-		-		-	-
DUBLIN	-		-		-		-	=
FREMONT	3,410,000	2	-		-		-	÷
LIVERMORE	•		-		-		-	-
NEWARK	•		-		-		• .	-
OAKLAND REDEVELOPMENT AGENCY	-		-		-		-	•
PLEASANTON	42,911,729	3	-		-		-	-
PORT OF OAKLAND	-		-		-		-	-
SAN LEANDRO	•		-		-		-	÷
UNION CITY	-		•		•		-	-
AMADOR COUNTY								
AMADOR COUNTY	-		236,706	1	•		-	. •
PLYMOUTH .	-		405,000	2	-		•	-
CALAVERAS COUNTY								
CALAVERAS COUNTY WATER DISTRICT	=		•		314,053	1	-	•
ANTIOCH	26,250,749	2	-		9,660,000	1	-	-
BRENTWOOD	5,930,000	1	5,240,800	1	-		•	-
CONTRA COSTA COUNTY								
CLAYTON	31,655,000	1	•		-		-	-
CONCORD	•		247,330	2	-		•	-
CONTRA COSTA COUNTY	•		2,172,678	1	-		-	-

ISSUER	AIRPORTS, PORTS AND MARINAS	POWER GENERATION/ TRANSMISSION	BRIDGES AND HIGHWAYS, STREET CONSTRUCTION, PUBLIC TRANSIT	PRISONS, JAILS AND CORRECTIONAL FACILITIES	CONVENTION CENTERS, PUBLIC BUILDINGS, EQUIPMENT
CONTRA COSTA DELTA HIGHWAY JOINT POWERS FINANCING					
AUTHORITY	•	-	4,045,000 1	•	-
CONTRA COSTA SANITATION DISTRICT NO 7-A	-		-	-	•
CONTRA COSTA WATER DISTRICT	•	-	-	-	•
DANVILLE	•	•	•	-	-
HERCULES	•	•	•	-	•
MARTINEZ	•	-	-	-	-
MT VIEW SANITARY DISTRICT	-	•	-	-	•
PITTSBURG	-	•	•	-	•
PLEASANT HILL	•	-	•	-	-
SAN PABLO	•	•	-	-	•
SAN RAMON	•	•	•	•	•
SAN RAMON PUBLIC FINANCING AUTHORITY	-	-	-	-	•
DEL NORTE COUNTY					
CRESCENT CITY	409,000 1	-	•	. •	-
EL DORADO COUNTY					
EL DORADO COUNTY	-	•	•	-	•
GEORGETOWN DIVIDE PUBLIC UTILITY DISTRICT	-	•	•	-	•
FRESNO COUNTY					
CLOVI\$	-	-	1,815,000 1	-	•
COALINGA	-	-	187,719 1	-	•
FOWLER REDEVELOPMENT AGENCY	•	-	•	-	-
FRESNO	- '	•	•	-	
FRESNO JOINT POWERS FINANCING AUTHORITY	•	•	-	-	3,615,000 1

ISSUER	MULTIPLE CAPITAL IMPROVEMENTS AND PUBLIC WORKS		WASTEWATER COLLECTION/ TREATMENT		NATER SUPPLY STORAGE/ DISTRIBUTION		RECREATION AND SPORTS FACILITIES	ALL OTHER CAPITAL IMRPOVEMENTS AND PUBLIC WORKS
CONTRA COSTA DELTA HIGHWAY JOINT POWERS FINANCING								
AUTHORITY	-		-		-		-	-
CONTRA COSTA SANITATION DISTRICT NO 7-A	-		17,210,000	1	•		-	•
CONTRA COSTA WATER DISTRICT	-		-		35,000,000	1	-	-
DANVILLE	15,620,000	1	-		-		•	•
HERCULES	3,000,000	1	•		-		-	• -
MARTINEZ	-		-		6,055,000	1	-	•
MT VIEW SANITARY DISTRICT	•		3,625,000	1	-		-	-
PITTSBURG	2,440,000	1	-		-		-	-
PLEASANT HILL	•		•		•		-	2,500,000 1
SAN PABLO	4,675,000	1	-		-		-	-
SAN RAMON	5,800,000	1	•		-		-	•
SAN RAMON PUBLIC FINANCING AUTHORITY	49,235,000	1	-		•		•	-
DEL NORTE COUNTY								•
CRESCENT CITY	-		-		•		•	• .
EL DORADO COUNTY								
EL DORADO COUNTY	1,467,300	1	-		•		-	-
GEORGETOWN DIVIDE PUBLIC UTILITY DISTRICT	-		•		1,250,000	1	•	-
FRESNO COUNTY								
CLOVIS	7,674,220	1	-		-		-	-
COALINGA	•		•		•		-	•
FOWLER REDEVELOPMENT AGENCY	-		•		794,000	1	•	•
FRESNO	3,431,000	1	-		-		-	-
FRESHO JOINT POWERS FINANCING AUTHORITY	•		-		•		-	*

ISSUER	AIRPORTS, PORTSAND_MARINAS	POWER GENERATION/ TRANSMISSION	BRIDGES AND HIGHWAYS, STREET CONSTRUCTION, PUBLIC TRANSIT	PRISONS, JAILS AND CORRECTIONAL FACILITIES	CONVENTION CENTERS, PUBLIC BUILDINGS, EQUIPMENT	
1330EK						
ORANGE COVE REDEVELOPMENT AGENCY	-	-	-	-	1,230,000	1
PARLIER	•	-	-	-	-	
HUMBOLDT_COUNTY						
EUREKA	•	-	-	-	-	
IMPERIAL COUNTY						
CALEXICO	-	•	•	_	_	
PALO VERDE COUNTY WATER DISTRICT	-	-	-	-		
MEUNI COMMITY						
KERN COUNTY ARVIN	-	-	_	•	-	
BAKERSFIELD						
KERN COUNTY	-		•	-	-	
OLCESE WATER DISTRICT	-	-	_	-	-	
RIDGECREST			184,677 1		12,845,000	1
TEHACHAPI-CUMMINGS COUNTY WATER DISTRICT	-	_	•	-	. ,	
TEHACHAPI						
WASCO PUBLIC UTILITY DISTRICT	•	•	-	-	-	
WAGOO VOLLIO OVILLIO DICENTO						
KINGS_COUNTY						
HANFORD	-	-	-	-	1,760,000	1
KINGS COUNTY	•	•	-	-	9,545,000	1
STRATFORD PUBLIC UTILITY DISTRICT	-	-	-	•	•	
LAKE COUNTY						
SPRING VALLEY LAKES COUNTY SERVICE AREA NO 2	•	-	-	-	•	

ISSUER	MULTIPLE CAPITAL IMPROVEMENTS AND PUBLIC WORKS	WASTEWATER COLLECTION/ TREATMENT		WATER SUPPLY STORAGE/ DISTRIBUTION		RECREATION AND SPORTS FACILITIES	ALL OTHER CAPITAL IMRPOVEMENTS AND PUBLIC WORKS
ORANGE COVE REDEVELOPMENT AGENCY	-	-		-		-	•
PARLIER	-	1,140,400	1	•		-	-
HUMBOLDT COUNTY							
EUREKA	• .	5,225,000	1	•		•	•
IMPERIAL COUNTY							
CALEXICO	8,160,000 1	-		-		-	-
PALO VERDE COUNTY WATER DISTRICT	-	•		105,100	1	-	•
KERN COUNTY							
ARVIN	-	-		•		7,890,000	1 -
BAKERSFIELD	11,224,537	4 23,265,000	1	-		-	•
KERN COUNTY	351,000	1 -		•		-	-
OLCESE WATER DISTRICT	•	-		1,200,000	1	-	-
RIDGECREST	3,398,772	2 -		-		-	•
TEHACHAPI-CUMMINGS COUNTY WATER DISTRICT	-	-		2,172,769	1	-	-
TEHACHAPI	•	1,800,000	1	2,300,000	1	-	-
WASCO PUBLIC UTILITY DISTRICT	•	3,430,000	1	-		-	-
KINGS COUNTY							-
HANFORD	•	-		-		•	-
KINGS COUNTY	-	-		-		-	•
STRATFORD PUBLIC UTILITY DISTRICT	-	50,000	1	-		-	-
LAKE COUNTY							
SPRING VALLEY LAKES COUNTY SERVICE AREA NO 2	-	-		200,000	1	-	•

ISSUER	AIRPORTS, PORTS AND MARINAS	POWER GENERATION/ TRANSMISSION	BRIDGES AND HIGHWAYS, STREET CONSTRUCTION, PUBLIC TRANSIT	PRISONS, JAILS AND CORRECTIONAL FACILITIES	CONVENTION CENTERS, PUBLIC BUILDINGS, EQUIPMENT
LASSEN COUNTY					
LASSEN MUNICIPAL UTILITY DISTRICT	•	23,225,000	1 -	-	-
SUSANVILLE	-	-	•	-	-
LOS ANGELES COUNTY					
BEVERLY HILLS	-	-	-	•	•
EL SEGUNDO	•	-	-	=	1,740,000 1
GARDENA	-	-	•	•	•
GLENDALE	-	-	-	-	•
INDUSTRY	•	-	-	•	-
LA VERNE	•	-	•	•	•
LONG BEACH	•	-	-	-	9,205,080 1
LOS ANGELES	•	-	•	•	53,890,000 2
LOS ANGELES COUNTY	•	-	•	•	34,915,000 1
LOS ANGELES COUNTY CAPITAL ASSET LEASING CORP	-	-	-	•	16,970,000 1
LOS ANGELES COUNTY CFD NO 1	•	•	-	-	
LOS ANGELES COUNTY CFD NO 2	•	•	•	•	•
LOS ANGELES COUNTY TRANSPORTATION COMMISSION	-	-	112,274,129	1 •	-
LOS ANGELES DEPARTMENT OF WATER AND POWER	-	100,000,000	1 -	•	-
LOS ANGELES HARBOR DEPARTMENT	138,830,000 1	-	-	-	-
PASADENA	•	•	-	=	14,405,000 1
POMONA	•	•	10,400,000	1 -	•
QUARTZ HILL WATER DISTRICT CFD NO 1	-	-	•	-	•
REGIONAL AIRPORTS IMPROVEMENT CORPORATION	36,500,000 1	-	-	•	-
SAN FERNANDO	•	-	-	-	-
SANTA MONICA COMMUNITY COLLEGE DISTRICT	•	-	-	-	•
SIERRA MADRE FINANCING AUTHORITY	-	•	-	•	-

ISSUER	MULTIPLE CAPITAL IMPROVEMENTS AND PUBLIC WORKS		WASTEWATER COLLECTION/ TREATMENT	WATER SUPPLY STORAGE/ DISTRIBUTION		RECREATION AND SPORTS FACILITIES	ALL OTHER CAPITAL IMRPOVEMENTS AND PUBLIC WORKS
LASSEN COUNTY							
LASSEN MUNICIPAL UTILITY DISTRICT	-		•	-		-	•
SUSANVILLE	-		-	2,990,000	1	•	-
LOS ANGELES COUNTY							
BEVERLY HILLS	53,845,000	1	-	•		-	•
EL SEGUNDO	-		-	-		-	-
GARDENA .	•		-	•		-	11,140,000 1
GLENDALE	12,255,000	1	-	•		-	-
INDUSTRY	40,000,000	1	-	•		-	-
LA VERNE	5,000,000	1	-	•		•	=
LONG BEACH	-		-	-		-	•
LOS ANGELES	•		130,000,000	1 -		-	•
LOS ANGELES COUNTY	66,203,888	1	-	-		-	-
LOS ANGELES COUNTY CAPITAL ASSET LEASING CORP	-		-	-		-	•
LOS ANGELES COUNTY CFD NO 1	•		-	8,155,000	1	-	-
LOS ANGELES COUNTY CFD NO 2	14,235,000	1	-	•		-	-
LOS ANGELES COUNTY TRANSPORTATION COMMISSION	-		•	•		-	-
LOS ANGELES DEPARTMENT OF WATER AND POWER	-		•	50,000,000	1	-	-
LOS ANGELES HARBOR DEPARTMENT	-		-	-		-	•
PASADENA	•		-	•		•	
POMONA			-	•		-	-
QUARTZ HILL WATER DISTRICT CFD NO 1	-		-	3,500,000	1	-	-
REGIONAL AIRPORTS IMPROVEMENT CORPORATION	-			-		-	-
SAN FERNANDO	2,506,957	1	-	-		•	-
SANTA MONICA COMMUNITY COLLEGE DISTRICT	•		-	•		-	12,815,000 1
SIERRA MADRE FINANCING AUTHORITY	8,410,000	1	-	•		-	•

1SSUER	AIRPORTS, PORTS AND MARINAS	POWER GENERATION/ TRANSMISSION	BRIDGES AND HIGHWAYS, STREET CONSTRUCTION, PUBLIC TRANSIT	PRISONS, JAILS AND CORRECTIONAL FACILITIES	CONVENTION CENTERS, PUBLIC BUILDINGS, EQUIPMENT
HALMIT WALLEY HATED DISTOLCT	_	-	_	-	- ,
WALNUT VALLEY WATER DISTRICT WEST COVINA REDEVELOPMENT AGENCY	-	_	_	-	-
	-	_	1,117,989 1	-	-
WESTLAKE VILLAGE			.,,		
MADERA COUNTY					
MADERA COUNTY	-	-	•	-	•
,,,,,,,,,,,,,,,,,,,,,,,,,,,,,,,,,,,,,,,					
MARIN COUNTY			•		
NOVATO	-	-	1,440,000	-	-
MENDOCINO COUNTY					
MENDOCINO COUNTY	-	-	-	•	5,000,000 1
MERCED COUNTY					
MERCED	•	-	•	-	-
·					
MONO COUNTY					
MAMMOTH COUNTY WATER DISTRICT	•	•	-	-	•
MAMMOTH LAKES	-	-	-	-	•
MONTEREY COUNTY			_		_
CARMEL-BY-THE-SEA	· -	-	_	-	•
MARINA REDEVELOPMENT AGENCY	-	-	-	_	600,000 1
MID CARMEL VALLEY FIRE PROTECTION DISTRICT	•	-	-	_	-
MONTEREY COUNTY	•	•	70/ 3/7	-	_
SALINAS	-	-	384,243	, -	

ISSUER .	MULTIPLE CAPITAL IMPROVEMENTS AND PUBLIC WORKS		WASTEWATER COLLECTION/ TREATMENT		WATER SUPPLY STORAGE/ DISTRIBUTION		RECREATION AND SPORTS FACILITIES	ALL OTHER CAPITAL IMRPOVEMENTS AND PUBLIC WORKS
WALNUT VALLEY WATER DISTRICT	-				4,450,000	1	-	• -
WEST COVINA REDEVELOPMENT AGENCY	-		-				-	7,750,000 1
WESTLAKE VILLAGE	-		-		-		•	-
MADERA COUNTY MADERA COUNTY	-		207,600	2	-		-	•
MARIN COUNTY NOVATO			-					-
MENDOCINO COUNTY MENDOCINO COUNTY	-		-		-			-
MERCED COUNTY MERCED	•		1,900,000	1	-			-
MONO COUNTY								
MAMMOTH COUNTY WATER DISTRICT	•		-		3,396,944	1	•	-
MAMMOTH LAKES	468,000	1	-		-		•	-
MONTEREY COUNTY								
CARMEL-BY-THE-SEA	2,992,000	2	-		•		•	-
MARINA REDEVELOPMENT AGENCY	5,000,000	2	-		-			-
MID CARMEL VALLEY FIRE PROTECTION DISTRICT	-		-		-		•	-
MONTEREY COUNTY	-		2,505,065	1	-		-	-
SALINAS	16,095,504	2	•		-		-	-

ISSUER	AIRPORTS, PORTS AND MARINAS	POWER GENERATION/ TRANSMISSION	BRIDGES AND HIGHWAYS, STREET CONSTRUCTION, PUBLIC TRANSIT	PRISONS, JAILS AND CORRECTIONALFACILITIES	CONVENTION CENTERS, PUBLIC BUILDINGS, EQUIPMENT
1330LK	Add Initiation	11011110111			
NAPA_COUNTY					•
NAPA COUNTY	•	-	-	•	-
NEVADA COUNTY					
GRASS VALLEY	•	-	-	-	•
NEVADA COUNTY	•	-	•	•	•
ORANGE COUNTY					
ANAHEIM	-	21,000,000	1 .	•	-
BREA CFD NO 1988-1	-	-	3,000,000	1 -	-
COMMUNITY CENTER AUTHORITY	•	•	-	-	64,635,000 1
COSTA MESA CITY HALL AND PUBLIC SAFETY					
FACILITIES CORP	-	-	17,000,000	1.	-
IRVINE RANCH WATER DISTRICT	•	-	•		
IRVINE RANCH WATER DISTRICT JOINT POWERS AGENCY	•	-	•	•	-
LOCAL GOVERNMENT FINANCE AUTHORITY (FULLERTON) 12	-	-	•	-	-
MESA CONSOLIDATED WATER DISTRICT	-	=	-	-	•
MOULTON NIGUEL WATER DISTRICT	•	-	•	-	, -
NEWPORT BEACH	• .	٠,	-	•	-
ORANGE COUNTY	- (•	•	•	-
ORANGE COUNTY CFD NO 87-1	- '	•	-	•	•
ORANGE COUNTY CFD NO 87-2	-	-	-	-	-
ORANGE COUNTY CFD NO 87-3	•	-	15,840,000	1 -	-
ORANGE COUNTY CFD NO 87-4	•	-	•	•	-
ORANGE COUNTY CFD NO 87-5A	•	-	8,250,000	1 -	•
ORANGE COUNTY CFD NO 88-1	-	•	-	-	*
SAN CLEMENTE	•	-	· .	-	-

<u>ISSUER</u>	MULTIPLE CAPITAL IMPROVEMENTS AND PUBLIC WORKS		WASTEWATER COLLECTION/ TREATMENT		WATER SUPPLY STORAGE/ DISTRIBUTION		RECREATION AND SPORTS FACILITIES	ALL OTHER CAPITAL IMRPOVEMENTS AND PUBLIC WORKS	
NAPA COUNTY									
NAPA COUNTY	2,605,714	1	-		-		•	-	
NEVADA COUNTY									
GRASS VALLEY	3,040,000	2	•		-		-	-	
NEVADA COUNTY	-		76,130	1	-		-	•	
		•							
ORANGE COUNTY									
ANAHEIM	-		-		8,700,000	2	-	58,500,000 1	
BREA CFD NO 1988-1	•		+		•		÷	•	
COMMUNITY CENTER AUTHORITY	-		-		-		-	-	
COSTA MESA CITY HALL AND PUBLIC SAFETY									
FACILITIES CORP ,	-		•		-		=	•	
IRVINE RANCH WATER DISTRICT	•		12,650,000	2	7,350,000	1	-	-	
IRVINE RANCH WATER DISTRICT JOINT POWERS AGENCY	900,000,000	2	-		-		-		
LOCAL GOVERNMENT FINANCE AUTHORITY (FULLERTON) 12	11,000,000	1	-		•		-	• -	
MESA CONSOLIDATED WATER DISTRICT	-		-		16,855,000	1	-	-	
MOULTON NIGUEL WATER DISTRICT	30,350,000	3	-		-		-	-	
NEWPORT BEACH	•		-		-		•	700,000 1	
ORANGE COUNTY	165,705,000	1	•		-		-	88,435,000 1	
ORANGE COUNTY CFD NO 87-1	7,085,000	1	-		•		-	-	
ORANGE COUNTY CFD NO 87-2	15,585,000	1	-		-		-	-	
ORANGE COUNTY CFD NO 87-3	•		-		-		•	-	
ORANGE COUNTY CFD NO 87-4	8,785,000	1	-		-		-	•	
ORANGE COUNTY CFD NO 87-5A	•		-		•		-	=	
ORANGE COUNTY CFD NO 88-1	93,685,000	1	-		-		-	-	
SAN CLEMENTE	-		32,411,317	1	-		-	-	

<u>I SSUER</u>	AIRPORTS, PORTS AND MARINAS	POWER GENERATION/ TRANSMISSION	BRIDGES AND HIGHWAYS, STREET CONSTRUCTION, PUBLIC TRANSIT	PRISONS, JAILS AND CORRECTIONAL FACILITIES	CONVENTION CENTERS, PUBLIC BUILDINGS, EQUIPMENT
SANTA ANA MOUNTAINS COUNTY WATER DISTRICT	-	•	•	-	-
SANTA ANA MOUNTAINS COUNTY WATER DISTRICT CFD NO 8	•	-	-	-	•
SANTA ANA MOUNTAINS COUNTY WATER DISTRICT CFD NO 7	-	-	-	-	<u>-</u> '
SANTA MARGARITA WATER DISTRICT	- ,	. .	•	-	-
TUSTIN	- :	-	-	-	-
PLACER COUNTY					
NORTH TAHOE PUBLIC UTILITY DISTRICT	•	-	-	-	•
PLACER COUNTY	-	•	•	•	-
PLACER COUNTY WATER AGENCY	-	•	•	-	•
ROCKLIN	•	-	-	-	-
ROSEVILLE	•	•	4,900,000 2	•	•
ROSEVILLE NORTHEAST CFD NO 1	-	-	•	` -	-
RIVERSIDE COUNTY					
BLYTHE	₹	-	•	-	215,135 1
CATHEDRAL CITY	•	-	-	-	•
CORONA	•	-	-	, -	7,390,000 . 1
EASTERN MUNICIPAL WATER DISTRICT	-	=	-	-	-
JURUPA COMMUNITY SERVICES DISTRICT	•	-	•	·-	•
LAKE ELSINORE	•	•	•	•	•
MORENO VALLEY	=	-	•	-	-
MORENO VALLEY CFD NO 87-1	•	-	-	-	-
MURRIETA COUNTY WATER DISTRICT CFD NO 88-1	•	-	-	-	<u>.</u>
MURRIETA FIRE PROTECTION DISTRICT	•	-	•	-	3,730,000 1
PALM DESERT	-	-	•	-	-
PALM SPRINGS	-	•	-	-	37,995,000 1

<u>ISSUER</u>	MULTIPLE CAPITAL IMPROVEMENTS AND PUBLIC WORKS		WASTEWATER COLLECTION/ TREATMENT		WATER SUPPLY STORAGE/ DISTRIBUTION		RECREATION AND SPORTS FACILITIES	ALL OTHER CAPITAL IMRPOVEMENTS AND PUBLIC WORKS
SANTA ANA MOUNTAINS COUNTY WATER DISTRICT	-		-		11,030,000	2	-	-
SANTA ANA MOUNTAINS COUNTY WATER DISTRICT CFD NO 8	4,370,000	1	-		-		•	-
SANTA ANA MOUNTAINS COUNTY WATER DISTRICT CFD NO 7	17,300,000	1	•		-		-	-
SANTA MARGARITA WATER DISTRICT	-		59,350,000	5	•		-	-
TUSTIN	81,400,000	1	•		-		-	•
PLACER COUNTY								
NORTH TAHOE PUBLIC UTILITY DISTRICT	-		-		4,140,000	1	-	-
PLACER COUNTY	121,446	2	-		•		- '	-
PLACER COUNTY WATER AGENCY	-		•		14,385,000	1	•	-
ROCKLIN	7,125,206	1	-		•		-	-
ROSEVILLE	•		2,810,581	2	-		•	-
ROSEVILLE NORTHEAST CFD NO 1	27,375,000	1	-		-		•	-
RIVERSIDE COUNTY								
BLYTHE	-		-		-		-	•
CATHEDRAL CITY	•	2	-		•		-	•
CORONA	51,507,630	3	•		-		•	•
EASTERN MUNICIPAL WATER DISTRICT	45,718,799	2	•		•		•	-
JURUPA COMMUNITY SERVICES DISTRICT	-		•		500,000	1	•	-
LAKE ELSINORE	1,543,149	1	-		-		*	•
MORENO VALLEY	6,858,539	1	-		-		<u>-</u>	•
MORENO VALLEY CFD NO 87-1	9,000,000	1	-		•		•	-
MURRIETA COUNTY WATER DISTRICT CFD NO 88-1	1,975,000	1	•		-		•	-
MURRIETA FIRE PROTECTION DISTRICT	-		•		-		•	-
PALM DESERT	12,410,123	2	-		•		-	•
PALM SPRINGS	-		-		•		-	-

ISSUER	AIRPORTS, PORTS AND MARINAS	POWER GENERATION/ TRANSMISSION	BRIDGES AND HIGHWAYS, STREET CONSTRUCTION, PUBLIC TRANSIT	PRISONS, JAILS AND CORRECTIONAL FACILITIES	CONVENTION CENTERS, PUBLIC BUILDINGS, EQUIPMENT
PERRIS CFD NO 88-1		-	-	<u>-</u>	-
PERRIS CFD NO 88-2	-			-	
PINE COVE COUNTY WATER DISTRICT	-	•	-	-	
PINYON PINES COUNTY WATER DISTRICT	_	-	-	· <u>-</u>	· ·
RANCHO CALIFORNIA WATER DISTRICT			109,472	2 <i>-</i>	-
RANCHO MIRAGE	•	-	613,704		•
RIVERSIDE COUNTY	_	-		12,485,000	1 51,255,000 1
RIVERSIDE COUNTY CFD NO 84-2					-
RIVERSIDE COUNTY CFD NO 85-1	-	-	-	-	-
RIVERSIDE COUNTY CFD NO 85-2	_	-	•	•	-
RIVERSIDE COUNTY FLOOD CONTROL AND WATER					
CONSERVATION DISTRICT	•	-	•	-	-
SAN JACINTO	-	-	-	-	5,000,000 1
SACRAMENTO COUNTY					
FOLSOM	-	-	•	•	•
FOLSOM PUBLIC FINANCING AUTHORITY	-	•	•	•	•
GALT	•	-	-	-	-
SACRAMENTO	-	•	-	-	-
SACRAMENTO COUNTY	•	•	37,186,447	2 -	-
SOUTHGATE RECREATION AND PARK DISTRICT	-	-	•	-	•
SAN BENITO COUNTY					
SAN BENITO COUNTY WATER CONSERVATION AND FLOOD					
CONTROL DISTRICT	•	•	•	-	•

ISSUER	MULTIPLE CAPITAL IMPROVEMENTS AND PUBLIC WORKS		WASTEWATER COLLECTION/ TREATMENT	WATER SUPPLY STORAGE/ DISTRIBUTION	RECREATION AND SPORTS FACILITIES	ALL OTHE CAPITA IMRPOVEMENTS A PUBLIC WOR	AL AND
PERRIS CFD NO 88-1	6,420,000	1	-	<u>-</u>	-	-	
PERRIS CFD NO 88-2		1	-	•	-	-	
PINE COVE COUNTY WATER DISTRICT		1	-	_		-	
PINYON PINES COUNTY WATER DISTRICT		•	•	25,775 1	-	-	
RANCHO CALIFORNIA WATER DISTRICT			•	9,250,000 1		-	
RANCHO MIRAGE	-		-		-	-	
RIVERSIDE COUNTY	6, 196, 154	1	•	-	-	-	
RIVERSIDE COUNTY CFD NO 84-2	8,000,000	1		-	-	-	
RIVERSIDE COUNTY CFD NO 85-1	• •	2	-	-	-	-	
RIVERSIDE COUNTY CFD NO 85-2	20,000,000	1	-	-	-	-	
RIVERSIDE COUNTY FLOOD CONTROL AND WATER	,						
CONSERVATION DISTRICT	-		-	• •	-	4,565,32	26 2
SAN JACINTO	-		-	-	-	•	
SACRAMENTO COUNTY							
FOLSOM	17,079,876	1	-	-	-	•	
FOLSOM PUBLIC FINANCING AUTHORITY	40,000,000	1	-	-	-	-	
GALT	1,385,000	1	-	-	-	-	
SACRAMENTO	12,476,484	3	-	-	•	-	
SACRAMENTO COUNTY	126,801	1	-	-	9,575,000	1 -	
SOUTHGATE RECREATION AND PARK DISTRICT	-		•	-	-	1,486,50	00 1
SAN BENITO COUNTY							
SAN BENITO COUNTY WATER CONSERVATION AND FLOOD							
CONTROL DISTRICT	-		•	5,900,000 1	-	-	

	AIRPORTS, PORTS	POWER GENERATION/	BRIDGES AND HIGHWAYS, STREET CONSTRUCTION,		PRISONS, JAILS AND CORRECTIONAL	С	CONVENTION ENTERS, PUBLIC BUILDINGS,	
ISSUER	AND MARINAS	TRANSMISSION	PUBLIC TRANSIT		FACILITIES	-	EQUIPMENT	
SAN BERNARDINO COUNTY								
APPLE VALLEY WATER DISTRICT	-	-	•		-		-	
BARSTOW HEIGHTS COMMUNITY SERVICES DISTRICT	-	•	2,587,001	1	•		•	
BIG BEAR LAKE	•	-	•		-		-	
BIG BEAR MUNICIPAL WATER DISTRICT		•	•		-		•	
CALIFORNIA CITIES FINANCING CORP (RANCHO CUCAMONGA)	-	•	-		•		-	
CHINO	•	-	•		-		-	
COLTON	•	•	-		-		•	
COLTON CFD NO 87-1	-	•	•		-		-	
CUCAMONGA COUNTY WATER DISTRICT	•	-	-		-		•	
FONTANA CFD NO 2	•	-	-		-		-	
HESPERIA WATER DISTRICT	•	•	•		-		-	
ONTARIO	•	-	4,750,000	2	-		-	
RANCHO CUCAMONGA	•	-	-		•		9,500,000	1
REDLANDS	-	•	-		•		-	
RIALTO	-	-			-		•	
RIALTO CFD NO 87-1	-	-	•		-		•	
SAN BERNARDING COUNTY	•	•	-		104,880,343	1	43,970,000	1
SAN BERNARDING COUNTY CFD NO 1	•	•	•		-		-	
SAN BERNARDING COUNTY CFD NO 4	-	•	-		-		•	
SAN BERNARDINO COUNTY CFD NO 5	•	-	•		-		•	
SAN BERNARDING COUNTY CFD NO 8	-	•	2,880,000	1	-		•	
SAN BERNARDING COUNTY WATERWORKS DISTRICT NO 8	- •	-	•		-		-	
SOUTH SAN BERNARDING WATER DISTRICT	•	-	-		-		-	
TWENTYNINE PALMS WATER DISTRICT	•	•	-		•		•	
UPLAND PUBLIC FINANCING AUTHORITY	-	•	-		-		-	
WEST SAN BERNARDING COUNTY WATER DISTRICT	-	-	•		-		-	

ISSUER	MULTIPLE CAPITAL IMPROVEMENTS AND PUBLIC WORKS		WASTEWATER COLLECTION/ TREATMENT		WATER SUPPLY STORAGE/ DISTRIBUTION		RECREATION AND SPORTS FACILITIES	ALL OTHER CAPITAL IMRPOVEMENTS AND PUBLIC WORKS	
SAN BERNARDINO COUNTY									
APPLE VALLEY WATER DISTRICT	•		-		2,828,000	1	-	-	
BARSTOW HEIGHTS COMMUNITY SERVICES DISTRICT	-		•		-		-	•	
BIG BEAR LAKE	2,838,256	1	1,020,000	1	•		•	•	
BIG BEAR MUNICIPAL WATER DISTRICT	.		•		4,112,788	1	-	-	
CALIFORNIA CITIES FINANCING CORP (RANCHO CUCAMONGA)			-		-		-	6,390,000	1
CHINO	-		-		-		-	6,335,000	1
COLTON	2,445,000	1	-		-		-	•	
COLTON CFD NO 87-1	•		-		-		-	1,500,000	1
CUCAMONGA COUNTY WATER DISTRICT	-		•		19,680,000	1	-	•	
FONTANA CFD NO 2	65,000,000	1	-		-		-	-	
HESPERIA WATER DISTRICT	=		4,017,441	1	-		-	•	
ONTARIO	-		•		-		-	•	
RANCHO CUCAMONGA	•		-		-		-	2,875,000	1
REDLANDS	-		•		-		-	7,620,000	1
RIALTO	-		16,283,265	2	-		-	-	
RIALTO CFD NO 87-1	8,750,000	1	-		•		•	-	
SAN BERNARDINO COUNTY	49,299,511	3	-		•		-	•	
SAN BERNARDINO COUNTY CFD NO 1	4,990,000	1	•		•		-	=	
SAN BERNARDINO COUNTY CFD NO 4	2,795,000	1	-		-		-	-	
SAN BERNARDING COUNTY CFD NO 5	2,030,000	1	-		-		-	-	
SAN BERNARDINO COUNTY CFD NO 8	•		-		•		-	•	
SAN BERNARDIND COUNTY WATERWORKS DISTRICT NO 8			-		20,120,000	1	-	-	
SOUTH SAN BERNARDING WATER DISTRICT	•		-		150,000	1	-	-	
TWENTYNINE PALMS WATER DISTRICT	-		•		7,904,104	1	-	-	
UPLAND PUBLIC FINANCING AUTHORITY	18,265,000	1	-		-		-	•	
WEST SAN BERNARDING COUNTY WATER DISTRICT	•		-		1,525,000	1	-	-	

<u>I SSUER</u>	AIRPORTS, PORTS AND MARINAS	POWER GENERATION/ TRANSMISSION	BRIDGES AND HIGHWAYS, STREET CONSTRUCTION, PUBLIC TRANSIT		PRISONS, JAILS AND CORRECTIONAL FACILITIES	CONVENTION CENTERS, PUBLIC BUILDINGS, EQUIPMENT
SAN DIEGO COUNTY						
CARLSBAD			181,856	1		
CHULA VISTA	-	-	58,867	1	-	-
COSTA REAL MUNICIPAL WATER DISTRICT	-	•	-		-	•
DE LUZ HEIGHTS MUNICIPAL WATER DISTRICT	-	-	•		-	-
EL CAJON	•	-	943,905	5	•	-
ESCOND I DO		•	•		-	-
FALLBROOK PUBLIC UTILITY DISTRICT	- '	-	•		•	-
IMPERIAL BEACH	2,720,000 1	-	132,436	1	-	•
LA MESA	•	-	-		-	-
OCEANSIDE	-	-	-		-	•
POWAY	•	-	-		-	•
RAINBOW MUNICIPAL WATER DISTRICT	•	-	-		-	₹
RAMONA MUNICIPAL WATER DISTRICT	-	-	•		-	•
RINCON DEL DIABLO MUNICIPAL WATER DISTRICT	•	-	-		-	• •
SAN DIEGO	•	•	85,003	3	-	=
SAN DIEGO REGIONAL TRANSPORTATION COMMISSION	•	-	24,220,000	2	•	•
SAN MARCOS	-	-	3,087,330	1	•	•
SAN MARCOS CFD NO 88-1	-	-	-		•	\ -
VALLEY CENTER MUNICIPAL WATER DISTRICT	•	-	-		-	<u>-</u>
SAN FRANCISCO COUNTY						
SAN FRANCISCO CITY AND COUNTY	-	-	•		-	•
SAN FRANCISCO CITY AND COUNTY PARKING AUTHORITY	-	-	-		•	-
SAN FRANCISCO CITY AND COUNTY REDEVELOPMENT AGENCY	-	-	•		-	137,631,131 1

<u> ISSUER</u>	MULTIPLE CAPITAL IMPROVEMENTS AND PUBLIC WORKS		WASTEWATER COLLECTION/ TREATMENT		WATER SUPPLY STORAGE/ DISTRIBUTION		RECREATION AND SPORTS FACILITIES	ALL OTHER CAPITAL IMRPOVEMENTS AND PUBLIC WORKS	
SAN DIEGO COUNTY									
CARLSBAD	5,133,940	1			-		-	8,690,000 1	1
CHULA VISTA	•		•		<u>.</u>		-	-	
COSTA REAL MUNICIPAL WATER DISTRICT	-		-		14,370,000	1	-	•	
DE LUZ HEIGHTS MUNICIPAL WATER DISTRICT	•		-		2,292,161	1	-	•	
EL CAJON	-		-		-		-	-	
ESCOND I DO	5,116,126	1	-		-		-	•	
FALLBROOK PUBLIC UTILITY DISTRICT	4,500,000	1	-		-		-	-	
IMPERIAL BEACH	-		-		-		-	•	
LA MESA	1,805,412	1	•		•		-	=	
OCEANSIDE	-		-		-		-	3,020,000 1	i
POWAY	10,650,000	1	-		-		-	-	
RAINBOW MUNICIPAL WATER DISTRICT	-		•		5,900,000	1	-	•	
RAMONA MUNICIPAL WATER DISTRICT	-		-		13,280,000	1	-	-	
RINCON DEL DIABLO MUNICIPAL WATER DISTRICT	-		-		5,000,000	1	•	•	
SAN DIEGO	7,150,566	3	•		•		•	•	
SAN DIEGO REGIONAL TRANSPORTATION COMMISSION	-		-		-		-	-	
SAN MARCOS	-		-		-		-	•	
SAN MARCOS CFD NO 88-1	13,300,000	1	<u> </u>		•		-	.	
VALLEY CENTER MUNICIPAL WATER DISTRICT	-		•		2,058,041	1	-	-	
SAN FRANCISCO COUNTY									
SAN FRANCISCO CITY AND COUNTY	41,000,000	1	145,000,000	2	-		•	-	
SAN FRANCISCO CITY AND COUNTY PARKING AUTHORITY	-		-		•		-	10,065,000 1	l
SAN FRANCISCO CITY AND COUNTY REDEVELOPMENT AGENCY	-		-		•		-	-	

ISSUER	AIRPORTS, PORTSAND_MARINAS	POWER GENERATION/ TRANSMISSION	BRIDGES AND HIGHWAYS, STREET CONSTRUCTION, PUBLIC TRANSIT	PRISONS, JAILS AND CORRECTIONAL FACILITIES	CONVENTION CENTERS, PUBLIC BUILDINGS, EQUIPMENT
SAN JOAQUIN COUNTY					
LODI	-	-	· <u>-</u>	-	-
STOCKTON	-	•	-	-	•
TRACY	-	-	-	•	-
SAN LUIS OBISPO					
ATASCADERO	-	-	166,515 1	•	-
NIPONO COMMUNITY SERVICES DISTRICT	-	•	=	-	•
PISMO BEACH	•	-	1,877,365 1	-	•
SAN LUIS OBISPO	-	-	•	-	-
TEMPLETON COMMUNITY SERVICES DISTRICT	-	•	-	-	•
SAN MATEO COUNTY					
BRISBANE	•	-	•	-	4,500,000 1
FOSTER CITY	•	•	9,395,000 1	-	•
HIGHLANDS RECREATION DISTRICT CFD NO 88-1	-	-	-	•	-
SANTA BARBARA COUNTY					
CARPINTERIA	•	•	-	-	•
CARPINTERIA SANITARY DISTRICT	•	•	-	-	-
ISLA VISTA RECREATION AND PARK DISTRICT	•	•	•	-	-
SANTA BARBARA	•	-	-	•	-
SANTA BARBARA COUNTY	-	-	•	-	12,620,000 1
SANTA YNEZ RIVER WATER CONSERVATION DISTRICT ID NO	1 -	-	-	-	•
VANDENBERG VILLAGE COMMUNITY SERVICES DISTRICT	-	•	• -	-	-

1SSUER	MULTIPLE CAPITAL IMPROVEMENTS AND PUBLIC WORKS	WASTEWATER COLLECTION/TREATMENT		WATER SUPPLY STORAGE/ DISTRIBUTION		RECREATION AND SPORTS FACILITIES	ALL OTHE CAPITE IMRPOVEMENTS A PUBLIC WOO	AL And
SAN JOAQUIN COUNTY								
F001	485,000	1 9,415,000	1	-		-	-	
STOCKTON	19,365,000	2 -		•		-	7,760,0	00 1
TRACY	-	-		-		-	3,050,0	00 1
SAN LUIS OBISPO ATASCADERO NIPOMO COMMUNITY SERVICES DISTRICT PISMO BEACH SAN LUIS OBISPO	- - -	- 1,298,143 - -	1	- - - 5,000,000	1		- - - -	00 1
TEMPLETON COMMUNITY SERVICES DISTRICT	-	-		-		•	60,00	UU 1
- SAN MATEO COUNTY BRISBANE FOSTER CITY HIGHLANDS RECREATION DISTRICT CFD NO 88-1	- - -	· -		• • •		- - 500,000	1 -	
SANTA BARBARA COUNTY CARPINTERIA	2,010,000		•	•				
CARPINTERIA SANITARY DISTRICT		809,602	1	•		•	-	
ISLA VISTA RECREATION AND PARK DISTRICT	190,000	1 -		40.070.000		•	-	
SANTA BARBARA	-	-		19,030,000	1	-	•	
SANTA BARBARA COUNTY	-	-		-		-	-	
SANTA YNEZ RIVER WATER CONSERVATION DISTRICT 1D NO VANDENBERG VILLAGE COMMUNITY SERVICES DISTRICT	1 ·	1,600,000	1	925,000 3,800,000	1		-	
AMMDEMBERG AILTWRE COMMONSIL SEKATORS BISIKICS		,,,,,,,,,,,,,,,,,,,,,,,,,,,,,,,,,,,,,,,	•	3,200,000	•			

ISSUER	AIRPORTS, PORTS AND MARINAS	POWER GENERATION/ TRANSMISSION	BRIDGES AND HIGHWAYS, STREET CONSTRUCTION, PUBLIC TRANSIT	PRISONS, JAILS AND CORRECTIONAL FACILITIES	CONVENTION CENTERS, PUBLIC BUILDINGS, EQUIPMENT
SANTA CLARA COUNTY					
FOOTHILL-DE ANZA COMMUNITY COLLEGE DISTRICT	-	•	-	-	•
GILROY	•	-	•	-	-
LOS ALTOS	•	-	•	•	-
LOS ALTOS HILLS	-	•	-	-	•
LOS GATOS	•	=	•	-	-
MORGAN HILL	•	•	•	•	•
MOUNTAIN VIEW	-	•	-	-	27,850,000 1
SAN JOSE	70,606,451 2	÷	1,495,000 1	=	
SANTA CLARA COUNTY	-	•	•	-	3,650,000 1
SANTA CLARA VALLEY WATER DISTRICT	-	-	-	-	-
SARATOGA .	-	-	-	-	-
SANTA CRUZ COUNTY	,				•
CAPITOLA	•	-	•	-	-
SANTA CRUZ COUNTY	-	-	361,910 1	-	4,445,000 1
SCOTTS VALLEY	-	-	•	•	•
WATSONVILLE	-	-	-	•	-
ZAYANTE FIRE PROTECTION DISTRICT	-	-	-	-	495,000 1
SHASTA COUNTY					
BELLA VISTA WATER DISTRICT	-	-	-	•	•
REDDING	-	-	289,931 1	•	2,800,000 1
SHASTA COUNTY	-	-	110,922 1	8,795,000	1 -

ISSUER	MULTIPLE CAPITAL IMPROVEMENTS AND PUBLIC_WORKS		WASTEWATER COLLECTION/ TREATMENT		WATER SUPPLY STORAGE/ DISTRIBUTION	,	RECREATION AND SPORTS FACILITIES	ALL OTHER CAPITAL IMRPOVEMENTS AND PUBLIC WORKS
SANTA CLARA COUNTY								
FOOTHILL-DE ANZA COMMUNITY COLLEGE DISTRICT	•		-		•		-	13,100,000
GILROY	4,603,292	1	-		-		-	•
LOS ALTOS	=		-		-		-	171,764
LOS ALTOS HILLS	•		448,438	1	-		-	-
LOS GATOS	-		-		-		-	1,587,956
MORGAN HILL	•		5,000,000	1	-		-	-
MOUNTAIN VIEW	-		-		-		-	•
SAN JOSE	30,000,000	1	-		-		-	1,079,567
SANTA CLARA COUNTY	-		-		-		-	19,500,000
SANTA CLARA VALLEY WATER DISTRICT	-		-		•		-	21,550,000
SARATOGA	1,866,666	1	-		-		-	•
SANTA CRUZ COUNTY								
CAPITOLA	1,426,737	1	-		-		-	•
SANTA CRUZ COUNTY	-		-		•		-	-
SCOTTS VALLEY	2,096,214	2	-		•		-	-
WATSONVILLE	1,520,000	1	-		-		-	•
ZAYANTE FIRE PROTECTION DISTRICT	-		-		•		-	•
SHASTA COUNTY								•
BELLA VISTA WATER DISTRICT	-		-		808,531	2	-	•
REDDING	•		158,788	1	209,870	1	-	•
SHASTA COUNTY	•		-		-		-	-

ISSUER	AIRPORTS, PORTS AND MARINAS	POWER GENERATION/ TRANSMISSION	BRIDGES AND HIGHWAYS, STREET CONSTRUCTION, PUBLIC TRANSIT	PRISONS, JAILS AND CORRECTIONAL FACILITIES	CONVENTION CENTERS, PUBLIC BUILDINGS, EQUIPMENT
SOLANO COUNTY					
BENICIA	-	•	1,200,000 1	-	•
DIXON	-	-	-	-	-
FAIRFIELD	-	-	•	-	-
FAIRFIELD MUNICIPAL PARK IMPROVEMENT DISTRICT NO 1	-	•	-	-	•
VACAVILLE	-	•	-	-	-
VACAVILLE PUBLIC FINANCING AUTHORITY	-	-	•	-	-
VALLEJO	-	•	-	•	•
VALLEJO CFD NO 1988-1	-	-	•	-	-
VALLEJO SANITATION AND FLOOD CONTROL DISTRICT	-	-	•	-	•
SONOMA COUNTY					
OCCIDENTAL COMMUNITY SERVICES DISTRICT	-	_	•	•	•
ROHNERT PARK	-	-	3,585,814 1	•	-
SANTA ROSA	-	•	•	-	•
SONOMA COUNTY	-	-	•	-	948,865 1
STANISLAUS COUNTY					
CALIFORNIA CITIES FINANCING CORP (NEWMAN) 12			•		450,000 1
OAKDALE	-	•	•	-	
STANISLAUS COUNTY	•	-	-	-	•
,					
SUTTER COUNTY			_	_	
LIVE OAK	-	•	•	• -	•
YUBA CITY	•	•	•	-	•

<u>I SSUER</u>	MULTIPLE CAPITAL IMPROVEMENTS AND PUBLIC WORKS		WASTEWATER COLLECTION/ TREATMENT		WATER SUPPLY STORAGE/ DISTRIBUTION		RECREATION AND SPORTS FACILITIES	ALL OTHE CAPITA IMRPOVEMENTS A PUBLIC WOR	AL AND
SOLANO COUNTY									
BENICIA	883,968	1	500,000	1	-		-	-	
DIXON	9,634,664	1	-		=		-	=	
FAIRFIELD	6,773,000	1	-		•		-	•	
FAIRFIELD MUNICIPAL PARK IMPROVEMENT DISTRICT NO 1	-		-		-		7,320,000	1 -	
VACAVILLE	8,976,638	3	-		-		-	•	
VACAVILLE PUBLIC FINANCING AUTHORITY	75,880,000	1	-		•		-	-	
VALLEJO .	6,840,000	1	•		-		-	3,547,00	0 1
VALLEJO CFD NO 1988-1	23,840,000	1	-		-		-	-	
VALLEJO SANITATION AND FLOOD CONTROL DISTRICT	-		14,000,000	1	-		-	-	
SONOMA COUNTY									
OCCIDENTAL COMMUNITY SERVICES DISTRICT	-		-		169,000	1	-	-	•
ROHNERT PARK	-		-		-		-	-	
SANTA ROSA	9,435,000	2	35,000,000	1	-		-	-	
SONOMA COUNTY	3,528,709	2	836,205	1	•		-	-	
STANISLAUS COUNTY									
CALIFORNIA CITIES FINANCING CORP (NEWMAN) 12	-		-		•		-	•	
OAKDALE	1,140,170	1	-		•		-	•	
STANISLAUS COUNTY	710,000	1	٠		-		-	-	
SUTTER COUNTY									
LIVE OAK	-		2,425,000	2	-		-	•	•
YUBA CITY	-		-		•		-	1,658,09	0 1

ISSUER	AIRPORTS, PORTS AND MARINAS	POWER GENERATION/ TRANSMISSION	BRIDGES AND HIGHWAYS, STREET CONSTRUCTION, PUBLIC TRANSIT	PRISONS, JAILS AND CORRECTIONAL FACILITIES	CONVENTION CENTERS, PUBLIC BUILDINGS, EQUIPMENT
TEHAMA COUNTY CORNING	-	•		-	-
TRINITY COUNTY HAYFORK VALLEY PUBLIC UTILITY DISTRICT	-	1,140,000	1 .	-	-
TULARE COUNTY PORTERVILLE TULARE	-	- -	-	- -	6,505,000 1
VENTURA COUNTY CAMARILLO CAMROSA WATER DISTRICT	- -	- -	6,580,000 1 -	- -	
CHANNEL ISLANDS BEACH COMMUNITY SERVICES DISTRICT OXNARD	-	-	• -	-	- 11,000,000 1
OXNARD CFD NO 88-1 PLEASANT VALLEY COUNTY WATER DISTRICT	-	-	• •	- -	- -
PORT HUENEME SIMI VALLEY THOUSAND OAKS	- -	•	• •	- -	- 15,955,000 1
THOUSAND OAKS CFD NO 1988-1 TRIUNFO COUNTY SANITATION DISTRICT VENTURA COUNTY		- - -	- - 3,014,412 1		- -
TENTUNA SOUTH			• •		

ISSUER	MULTIPLE CAPITAL IMPROVEMENTS AND PUBLIC WORKS		WASTEWATER COLLECTION/ TREATMENT		WATER SUPPLY STORAGE/ DISTRIBUTION		RECREATION AND SPORTS FACILITIES	ALL OTHER CAPITAL IMRPOVEMENTS AND PUBLIC WORKS
TEHAMA COUNTY CORNING	-		600,000	1	•		-	•
TRINITY COUNTY HAYFORK VALLEY PUBLIC UTILITY DISTRICT	-						-	-
TULARE COUNTY PORTERVILLE TULARE			5,800,000 8,000,000	1	8,325,000 -	1	· -	-
VENTURA COUNTY CAMARILLO	6,250,000	1			-		-	-
CAMROSA WATER DISTRICT	-	•	-		1,835,000	1	-	*
CHANNEL ISLANDS BEACH COMMUNITY SERVICES DISTRICT	-		-		1,822,959	1	-	•
OXNARD	4,962,500	1	-		•		-	-
OXNARD CFD NO 88-1	14,770,000	1	-		•		-	•
PLEASANT VALLEY COUNTY WATER DISTRICT	-		-		1,705,000	1	•	-
PORT HUENEME	5,000,000	1	-		-		•	-
SIMI VALLEY	13,071,508	1	-		-		-	=
THOUSAND DAKS .	-		-		-		-	-
THOUSAND OAKS CFD NO 1988-1	14,645,000	1	•		•		-	•
TRIUNFO COUNTY SANITATION DISTRICT	•		5,000,000	1	-		=	-
VENTURA COUNTY	1,661,075	1	-		•		•	-

ISSUER	AIRPORTS, PORTS AND MARINAS	POWER GENERATION/ TRANSMISSION	BRIDGES AND HIGHWAYS, STREET CONSTRUCTION, PUBLIC TRANSIT	PRISONS, JAILS AND CORRECTIONAL FACILITIES	CONVENTION CENTERS, PUBLIC BUILDINGS, EQUIPMENT
					
YOLO COUNTY					
DAVIS	-	-	2,248,132 1	-	•
WEST SACRAMENTO	-	- .	-	-	-
WOODLAND	-	•	-	-	-
VIDA COINTY					
YUBA COUNTY BROWNS VALLEY IRRIGATION DISTRICT	•	-	-	-	-
RKOMN2 ANTES INKIGNISON DISIKICI			•		
MULTIPLE COUNTIES					
ABAG FINANCE CORPORATION (EL PASO DE ROBLES, NEWARK,					
AMERICAN CANYON CO WATER DISTRICT) 12	-	-	•	-	•
ALAMEDA-CONTRA COSTA TRANSIT DISTRICT	•	-	-	•	18,570,000 1
ASSOCIATION OF BAY AREA GOVERNMENTS 12	•	-	-	-	
ASSOCIATION OF BAY AREA GOVERNMENTS (AMERICAN CANYON	l				
CO WATER DISTRICT, SANTA CRUZ CO HOUSING AUTHORITY,					
SANTA CLARA CO CENTRAL FIRE PROTECTION DISTRICT) 12	-	-	•	-	-
CALIFORNIA CITIES FINANCING CORPORATION (CLOVIS,					
OAKDALE) 12	-	•	-	-	-
CALIFORNIA LOAN PURCHASE FINANCING AUTHORITY	-	-	•	-	•
CALIFORNIA PUBLIC CAPITAL IMPROVEMENTS FINANCING					
AUTHORITY 12	-	-	• .	-	=
CALIFORNIA SPECIAL DISTRICTS ASSOC FINANCE CORP					
(AMADOR CO WATER AGENCY, ARROWBEAR PARK CO WATER					
DISTRICT, HAYWARD AREA RECREATION AND PARK DISTRICT,	•				
TRINITY CO PUBLIC UTILITIES DISTRICT, VALLEY-WIDE					
RECREATION AND PARK DISTRICT) 12	•	•	•	-	-
CALIFORNIA SPECIAL DISTRICTS FINANCE AUTHORITY	-	-	-	-	-

<u>ISSUER</u>	MULTIPLE CAPITAL IMPROVEMENTS AND PUBLIC WORKS		WASTEWATER COLLECTION/ TREATMENT		WATER SUPPLY STORAGE/ DISTRIBUTION		RECREATION AND SPORTS FACILITIES	ALL OTHER CAPITAL IMRPOVEMENTS AND PUBLIC WORKS	
ADTO CONNIA									
DAVIS	=		-		-		-	2,370,000	1
WEST SACRAMENTO	12,095,200	1	-		-		-	•	
WOODLAND	-		15,685,000	1	-		-	•	
WIDA COMITY									
YUBA COUNTY	_				1,050,000	1	_	•	
BROWNS VALLEY IRRIGATION DISTRICT					.,,	•			
MULTIP <u>LE_COUNTIES</u>									
ABAG FINANCE CORPORATION (EL PASO DE ROBLES, NEWARK,									
AMERICAN CANYON CO WATER DISTRICT) 12	7,145,000	1	-		-		-	-	
ALAMEDA-CONTRA COSTA TRANSIT DISTRICT	-		-		•		-	•	
ASSOCIATION OF BAY AREA GOVERNMENTS 12	40,000,000	1	•		-		-	•	•
ASSOCIATION OF BAY AREA GOVERNMENTS (AMERICAN CANYON									
CO WATER DISTRICT, SANTA CRUZ CO HOUSING AUTHORITY,									
SANTA CLARA CO CENTRAL FIRE PROTECTION DISTRICT) 12	2,660,000	1	-		-		-	-	
CALIFORNIA CITIES FINANCING CORPORATION (CLOVIS,									
OAKDALE) 12	830,000	1	-		•		•	•	
CALIFORNIA LOAN PURCHASE FINANCING AUTHORITY	-		•		15,335,000	1	-	•	
CALIFORNIA PUBLIC CAPITAL IMPROVEMENTS FINANCING									
AUTHORITY 12	700,000,000	5	•		-		-	-	
CALIFORNIA SPECIAL DISTRICTS ASSOC FINANCE CORP									
(AMADOR CO WATER AGENCY, ARROWBEAR PARK CO WATER									
DISTRICT, HAYWARD AREA RECREATION AND PARK DISTRICT,									
TRINITY CO PUBLIC UTILITIES DISTRICT, VALLEY-WIDE									
RECREATION AND PARK DISTRICT) 12	3,770,000	1	-		•		-	•	
CALIFORNIA SPECIAL DISTRICTS FINANCE AUTHORITY	125,000,000	1							

<u>I SSUER</u>	AIRPORTS, PORTS		POWER GENERATION/ TRANSMISSION	н 	BRIDGES AND IGHWAYS, STREET CONSTRUCTION, PUBLIC TRANSIT	PRISONS, JAILS AND CORRECTIONAL FACILITIES	CONVENTION CENTERS, PUBLIC BUILDINGS, EQUIPMENT
CCFC FINANCING AUTHORITY 12	-		•		-	-	•
COACHELLA VALLEY WATER DISTRICT	-		-		-	-	-
EAST BAY MUNICIPAL UTILITY DISTRICT	-		-		-	-	-
EAST BAY REGIONAL PARK DISTRICT	•		•		-	•	•
EL DORADO IRRIGATION DISTRICT	•		-		•	- ·	-
GLENN-COLUSA IRRIGATION DISTRICT	-		-			-	-
INDEPENDENT CITIES LEASE FINANCE AUTHORITY 12	-		-		•	•	-
MIDPENINSULA REGIONAL OPEN SPACE DISTRICT	•		-		•	-	-
NEVADA IRRIGATION DISTRICT	-		-		-	-	•
OAKDALE IRRIGATION DISTRICT	•		-		•	•	-
SACRAMENTO MUNICIPAL UTILITY DISTRICT	-		406,905,000	4	•	-	-
SACRAMENTO-YOLO PORT DISTRICT	12,955,000	1	-		-	-	-
SOUTH COAST AIR QUALITY MANAGEMENT DISTRICT BUILDING							
CORP	•		-		-	-	16,675,000 1
SOUTHERN CALIFORNIA PUBLIC POWER AUTHORITY	-		239,320,000	1	-	-	-
TURLOCK IRRIGATION DISTRICT	•		14,955,000	1	-	-	-
TOTAL	337,011,451	9	806,545,000	10	362,159,580 58	126,160,343	736,385,131 41

<u>I SSUER</u>	MULTIPLE CAPITAL IMPROVEMENTS AND PUBLIC MORKS		WASTEWATER COLLECTION/ TREATMENT	WATER SUPPLY STORAGE/ DISTRIBUTION		RECREATION AND SPORTS FACILITIES	11	ALL OTHER CAPITAL MRPOVEMENTS AND PUBLIC WORKS	
									
CCFC FINANCING AUTHORITY 12	200,000,000	1	-	-		-		-	
COACHELLA VALLEY WATER DISTRICT	1,000,000	1	-	-		-		-	
EAST BAY MUNICIPAL UTILITY DISTRICT	110,000,000	2	•	-		-		•	
EAST BAY REGIONAL PARK DISTRICT	+		-	-		-		16,000,000	1
EL DORADO IRRIGATION DISTRICT	10,845,781	1	-	9,730,000	3	-		•	
GLENN-COLUSA IRRIGATION DISTRICT	-		•	5,810,000	1	-		-	
INDEPENDENT CITIES LEASE FINANCE AUTHORITY 12	35,000,000	1	-	•		-		•	
MIDPENINSULA REGIONAL OPEN SPACE DISTRICT	-		•	•		•		12,500,000	1
NEVADA IRRIGATION DISTRICT	-		-	1,580,000	1	-		•	
OAKDALE IRRIGATION DISTRICT	· -		-	8,855,000	1	-		•	
SACRAMENTO MUNICIPAL UTILITY DISTRICT	-		-	•		-		•	
SACRAMENTO-YOLO PORT DISTRICT	•		-	-		-		•	
SOUTH COAST AIR QUALITY MANAGEMENT DISTRICT BUILDING	•								
CORP	-		-	•		•		•	
SOUTHERN CALIFORNIA PUBLIC POWER AUTHORITY	-		-	-		-		•	
TURLOCK IRRIGATION DISTRICT	-		-	99,774	2	-		•	
TOTAL	3,574,729,770 1	64	583,930,489 56	394,988,869	64	25,285,000	4	338,321,203	32

TABLE A-17 SUMMARY OF 1988 STUDENT LOAN CORPORATION DEBT FINANCINGS BY TYPE AND PURPOSE OF DEBT

ISSUER	AMOUNT 1ssued(\$)	TYPE OF DEBT	PURPOSE OF DEBT	TYPE OF SALE
CALIFORNIA HIGHER EDUCATION LOAN AUTHORITY, INC	75,000,000	CONDUIT REVENUE BONDS	STUDENT LOANS	NEGOTIATED
CALIFORNIA HIGHER EDUCATION LOAN AUTHORITY, INC.	50,000,000	CONDUIT REVENUE BONDS	STUDENT LOANS	NEGOTIATED
CALIFORNIA STUDENT LOAN FINANCE CORP	95,000,000	OTHER NOTES	STUDENT LOANS	NEGOTIATED

TABLE A-18 CALIFORNIA PUBLIC DEBT ISSUANCE BY TYPE FOR THE PERIOD JANUARY 1, 1988 TO DECEMBER 31, 1988*

•	# 0		% of Tota <u>l</u>
STATE ISSUES	Issu	<u>es</u> <u>Amount</u>	<u>100.81</u>
Notes Revenue anticipation notes	1	\$3,200,000,000	14.2
Bonds Conduit revenue (Private obligor) bonds General obligation bonds Public lease revenue bonds Revenue (Public enterprise) bonds Subtotal	46 16 2 <u>8</u> 72	860,800,000	3.8 1.0 <u>1.5</u>
TOTAL STATE ISSUES	73	\$7,950,675,000	35.4
LOCAL ISSUES			
Notes Bond anticipation notes Grant anticipation notes Other notes Revenue anticipation notes Tax allocation notes Tax and revenue anticipation notes Tax anticipation notes Subtotal	13 3 11 6 20 188 <u>2</u> 243	2,565,000 64,942,275 86,715,000 101,180,000 3,109,625,000 28,000,000	0.0 0.3 0.4 0.4 13.8 0.1
Bonds Conduit revenue (Private obligor) bonds General obligation bonds Limited tax obligation bonds Other bonds Public lease revenue bonds Revenue (Public enterprise) bonds Special assessment bonds Tax allocation bonds Subtotal	84 64 46 18 14 36 164 <u>54</u>	465,325,000 679,459,129 1,213,345,000 431,825,431 2,618,208,100 935,129,803	2.1 3.0 5.4 1.9 11.6 4.2 5.3.0
Financing Leases	12	\$20,969,888	0.1
Commercial Paper	5	\$206,000,000	0.9
Certificates of Participation	165	\$2,218,496,175	9.9
Other Types (than listed above)	1	\$100,000,000	0.4
TOTAL LOCAL ISSUES	906	\$14,315,615,201	63.7
STUDENT LOAN CORPORATION ISSUES			
Notes Other notes	1	\$95,000,000	0.4
Bonds Conduit revenue (Private obligor) bonds	2	\$ \$125,000,000	0.6
TOTAL STUDENT LOAN CORPORATION ISSUES	3	\$220,000,000	1.0
TOTAL CALIFORNIA PUBLIC DEBT ISSUANCE	982	\$22,486,290,201	100.0

^{*}Totals may include taxable debt issuances as well as issuance for the purpose of refunding existing indebtedness. California Debt Advisory Commission, February 15, 1989

TABLE A-19 CALIFORNIA PUBLIC DEBT ISSUANCE BY PURPOSE FOR THE PERIOD JANUARY 1, 1988 TO DECEMBER 31, 1988*

	# of <u>lssues</u>	. Amount	% of <u>Total</u>
STATE ISSUES			
Interim Financing Cash-flow, interim financing	1	\$3,200,000,000	14.2
Housing College/university housing Multifamily housing Single-family housing Subtotal	5 1 <u>8</u> 14	\$223,215,000 16,125,000 1,530,080,000 \$1,769,420,000	1.0 0.1 <u>6.8</u> 7.9
Hospital and Health Care Facilities Health care facilities Hospital Other/multiple health care purposes Subtotal	13 6 2 21	\$331,220,000 298,945,000 225,000,000 \$855,165,000	1.5 1.3 <u>1.0</u> 3.8
Capital Improvements and Public Works Multiple capital improvements Parks/open space Power generation/transmission Prisons/jails/correctional facilities Public building Solid waste recovery facilities Wastewater collection and treatment Water supply/storage/distribution Subtotal	1 1 10 1 7 2 2 25	\$800,000 15,000,000 5,365,000 375,000,000 187,130,000 270,425,000 50,000,000 109,000,000 \$1,012,720,000	0.0 0.1 0.0 1.7 0.8 1.2 0.2 0.5 4.5
Education College/university facility	. 4	\$177,020,000	0.8
Commercial and Industrial Development Pollution control	8	\$936,350,000	4.2
TOTAL STATE ISSUES	73	\$7,950,675,000	35.4
LOCAL ISSUES			
Interim Financing Cash-flow, interim financing	197	\$3,222,015,000	14.3
Housing Multifamily housing Single-family housing Subtotal	40 11 51	\$566,926,123 _392,332,080 \$959,258,203	2.5 1.7 4.3
Hospital and Kealth Care Facilities Health care facilities Hospital Other/multiple health care purposes Subtotal	6 14 1 21	\$168,210,000 364,540,000 <u>28,000,000</u> \$560,750,000	0.7 1.6 <u>0.1</u> 2.5
Capital Improvements and Public Works Airport Bridges and highways Convention center Equipment Flood control/storm drainage Multiple capital improvements Other capital improvements Parking Parks/open space	3 3 3 13 9 164 2 10	\$107,106,451 6,012,989 240,261,131 283,624,000 47,467,983 3,874,729,770 2,671,764 137,527,956 62,218,500	0.5 0.0 1.1 1.3 0.2 17.2 0.0 0.6 0.3

N

TABLE A-19 CALIFORNIA PUBLIC DEBT ISSUANCE BY PURPOSE FOR THE PERIOD JANUARY 1, 1988 TO DECEMBER 31, 1988*

	# of !ssues	Amount	% of Total
LOCAL ISSUES (Continued)	rssues	Amount	TOTAL
Capital Improvements and Public Works (Continued)			•
Ports and marinas	6	229,905,000	1.0
Power generation/transmission	10	806,545,000	3.6
Prisons/jails/correctional facilities	3	126, 160, 343	0.6
Public building	25	212,500,000	0.9
Public transit	4	186,994,129	0.8
Recreation and sports facilities	4	25,285,000	0.1
Solid waste recovery facilities	1	88,435,000	0.4
Street construction and improvements	51	169, 152, 462	0.8
Wastewater collection and treatment	56	583,930,489	2.6
Water supply/storage/distribution	<u>64</u> 441	<u>394,988,869</u>	1.8
Subtotal	441	\$7,585,516,836	33.7
Education			
College/university facility	4	\$28,390,000	0.1
K-12 school facility	56	449,890,300	2.0
Other/multiple educational uses	<u>27</u> 87	<u> 171,999,466</u>	<u>0.7</u> 2.9
Subtotal	87	\$650,279,766	2.9
Redevelopment			
Redevelopment, multiple uses	77	\$891,810,396	4.0
Commercial and Industrial Development			
Commercial development	4	\$24,250,000	0.1
Industrial development	<u>25</u> 29	<u>96,845,000</u>	<u>0.4</u> 0.5
Subtotal	29	\$121,095,000	0.5
Other Purposes (than listed above)	3	\$324,890,000	1.4
TOTAL LOCAL ISSUES	906	\$14,315,615,201	63.7
STUDENT LOAN CORPORATION ISSUES			
Education			
Student loans	3	\$220,000,000	1.0
TOTAL STUDENT LOAN CORPORATION ISSUES	3	\$220,000,000	1.0
TOTAL TRANSPORT BOTT BOTT BOTT STORY		• •	
TOTAL CALIFORNIA PUBLIC DEBT ISSUANCE	982	\$22,486,290,201	100.0

^{*}Totals may include taxable debt issuances as well as issuance for the purpose of refunding existing indebtedness. California Debt Advisory Commission, February 15, 1989

NOTES

- 1. Figures may include short-term debt, taxable debt, and debt issued to refund existing indebtedness. Amounts are reported to the California Debt Advisory Commission under Section 8855(g) of the Government Code. Figures may not add due to rounding. All percentage comparisons in the report are based on the actual figures, not the rounded version thereof.
- 2. Long-term includes all issues except interim finance issues.
- Short-term includes interim finance issues.
- 4. Negotiated sales include private placements as well as negotiated financings.
- 5. The type of issuer was determined through a review of the official statement for the financing and/or publications made available by the State Controller's office and others.
- 6. The total used for the % of total calculation in \$22,486,290,201. Figures are rounded to two digits and therefore may not add to the total.
- 7. Includes the Los Angeles Department of Water and Power, the Los Angeles Harbor Department, as well as certain assessment and improvement districts.
- 8. Includes districts created under the provisions of the Mello-Roos Community Facilities Act of 1982, as amended.
- 9. Student loan corporations are nonprofit public benefit corporations organized to acquire student loans under the U.S. Higher Education Act of 1965.
- 10. Refunding amount is estimated from reports filed with California Debt Advisory Commission, the official statement for the issue, and other available information. This information may be updated as more accurate information becomes available.
- 11. Includes entities whose boundaries overlap county lines.
- 12. Issued through the use of a joint issuance technique such as dedicated pools, blind pools, insurance liability pools, and local government COP/TRAN issues.
- 13. Los Angeles State Building Authority is a joint powers agency formed by the State of California and the Los Angeles Community Redevelopment Agency.

ABBREVIATIONS

ABAG	Association of Bay Area Governments	ID	Improvement District
AD	Assessment District	INC	Incorporated
APTS	Apartments	INDUS	Industrial
ASSOC	Association	LA	Los Angeles
AVE	Avenue	LID	Local Improvement District
BLVD	Boulevard	LTD	Limited
BUS	Business	MRGD	Merged
CA	California	i MAINT	Maintenance
CCD	Community College District	· NO	Number
CCFC	California Cities Financing Corporation	RD	Road
CFD	Community Facilities District	SD	School District
CO	County/Company	ST	Street
COP	Certificates of Participation	TECH	Technical
CORP	Corporation	TRAN	Tax and Revenue Anticipation Notes
CTR	Center	UC	University of California
DIST	District	UHSD	Union High School District
DR	Drive	USD	Unified School District
GNMA	Government National Mortgage Association		