

Annual Report 1989

Summary of California Public Debt

Thomas W. Hayes
California State Treasurer
and Chairman

ANNUAL REPORT 1989

SUMMARY OF CALIFORNIA PUBLIC DEBT

CALIFORNIA DEBT ADVISORY COMMISSION

915 Capitol Mall, Room 400 P.O. Box 942809 Sacramento, CA 94209-0001 (916)324-2585



As State Treasurer and Chairman of the California Debt Advisory Commission, I am pleased to release the Annual Report 1989: Summary of California Public Debt and Calendar of Issues.

California's public agencies, both at the state and local levels, continue to rely on debt issuance as a means to finance the needs of the state. In fact, approximately \$22 billion in debt was issued by California's public agencies in 1989 alone.

It is clear that a growing state like California requires improved or increased infrastructure and public services, but we must be careful to contain our debt levels within prudent limits.

State and local governments must closely monitor their debt issuance so that future generations are not burdened with a staggering load of debt payments. Long range debt financing plans and sound financial management will help to ensure that California prepares for its economic future wisely.

Sincerely,

THOMAS W. HAYES

California State Treasurer

Chairman, California Debt Advisory Commission



915 CAPITOL MALL, ROOM 400 P.O. BOX 942809 SACRAMENTO, CALIFORNIA 94209-0001

TELEPHONE: (916) 324-2585

Honorable Thomas W. Hayes State Treasurer and Chairman California Debt Advisory Commission

Dear Mr. Chairman:

I am pleased to submit to you the two volume publication, Annual Report 1989: Summary of California Public Debt and Calendar of Issues.

The reports are based on information provided by state and local issuers under the provisions of Section 8855(g) of the California Government Code. The information is not subject to audit by the Commission.

California public agencies issued \$22 billion in 1989, with approximately \$7 billion issued at the state level and \$15 billion at the local level. Highlighted in this summary are the issuance of bonds under the Mello-Roos Community Facilities Act of 1982, the Marks-Roos Local Bond Pooling Act of 1985, and a new financing technique in California -- minibonds.

This publication provides aggregate information on types and purposes of financings, as well as listing each debt issuance. This report, in conjunction with reports from prior years, provide a unique history of debt issuance in California. It represents the culmination of a year's debt activity and is only possible through the continued cooperation of the public issuer, their private financial partners, and the Commission staff.

Sincerely,

HARRIET KIYAN
Executive Secretary

California Debt Advisory Commission

MEMBERS

Thomas W. Hayes

George Deukmejian Governor

Gray Davis

Robert G. Beverty State Senator

Newton R. Russell State Senator

Jim Costa State Assemblyma

Patrick J. Nolan State Assemblyman

Thomas C. Rupert

Treasurer, City of Torrance

Richard B. Dixon

Chief Administrative Officer

County of Los Angeles

The California Debt Advisory Commission is the state's clearinghouse for public debt issuance information. The Commission was created by the California Legislature in 1981 to assist state and local government agencies with the monitoring, issuance, and management of public debt.

The California Debt Advisory Commission members include:

Thomas W. Hayes California State Treasurer and Chairman

George Deukmejian
Governor
or
Jesse R. Huff
Director
Department of Finance

Gray Davis
State Controller

Robert G. Beverly State Senator

Newton R. Russell State Senator

Jim Costa State Assemblyman

Patrick J. Nolan State Assemblyman

Richard B. Dixon
Chief Administrative Officer
Los Angeles County

Thomas C. Rupert Treasurer City of Torrance

Additional information concerning this report or the program of the California Debt Advisory Commission may be obtained by contacting:

Harriet Kiyan
Executive Secretary
California Debt Advisory Commission
(916)324-2585

ACKNOWLEDGMENT

The California Debt Advisory Commission gathers, compiles, and disseminates information on California public debt.

The California Debt Advisory Commission wishes to thank those public agencies which make the timely publication of information possible by promptly filing their reports pursuant to Section 8855(g) of the California Government Code.

So that public debt information may continue to be provided in a useful manner, the Commission would be pleased to receive any comments or reactions to this report.

The principal author of the text of this report was Berma Williams. Other staff members who contributed to the report include Eileen Park, Martha Riley, Janae Root, Virginia Bergman, Mary Scharosch, and Jayne Raab.

CONTENTS

Introduction	1
Summary	1
State of California Issuance	2
Local Issuance	3
Taxable Debt Financings	3
Refundings	3
Competitive and Negotiated Debt Financings	4
Debt by County of Origin	4
Financing Techniques of Interest	4
Mello-Roos	4
Marks-Roos	5
Minibonds	5
Appendix Tables	A-1
Notes	A-234
Abbreviations	A-235

TABLES AND CHARTS

Chart 1:	California Public Debt Issuance By Type, 1989	:
Chart 2:	California Public Debt Issuance By Purpose, 1989	2
Table 1:	California Public Debt Issuance Statewide Refunding by Purpose of Debt, 1989	4
Chart 3:	Mello-Roos Issuance by Purpose, 1983 Through 1989	:
	APPENDIX TABLES	
Table A-1:	Overview of 1989 Public Debt Financings by Type of Issuer	A -1
Table A-2:	Summary of 1989 Public Debt Financings by Type of Issuer and Type of Debt Instrument	A-2
Table A-3:	Summary of 1989 Public Debt Financings by Type of Issuer and Purpose of Financing	A- 4
Table A-4:	Summary of Federally-Taxable 1989 Public Debt Financings	A-6
Table A-5:	Summary of 1989 Public Debt Financings Which Refund Existing Indebtedness	A-9
Table A-6:	Overview of 1989 Debt Financings by State Issuers	A-19
Table A-7:	Five Largest 1989 State Debt Financings	A-20
Table A-8:	Five Smallest 1989 State Debt Financings.	A-21
Table A-9:	Summary of 1989 State Debt Financings by Type of Debt Instrument	A-22
Table A-10:	Summary of 1989 State Debt Financings by Purpose of the Financing	A-24

Table A-11:	Overview of 1989 Debt Financings by Local Issuers	A-26
Table A-12:	Ten Largest 1989 Local Debt Financings	A-57
Table A-13:	Ten Smallest 1989 Local Debt Financings	A-58
Table A-14:	Summary of 1989 Local Debt Financings by Type of Debt Instrument	A-59 _,
Table A-15:	Summary of 1989 Local Debt Financings by Purpose of the Financing	A-127
Table A-16:	Summary of 1989 Local Debt Financings for Capital Improvements and Public Works	A-195
Table A-17:	California Public Debt Issuance by Type, 1989	A-229
Table A-18:	California Public Debt Issuance by Purpose, 1989	A-230
Table A-19:	California Public Debt Issuance by County of Origin, 1989	A-232

•

•

ANNUAL REPORT 1989

SUMMARY OF CALIFORNIA PUBLIC DEBT

INTRODUCTION

This report is a summary of information furnished to the California Debt Advisory Commission under the provisions of Section 8855(g) of the California Government Code regarding debt issued by state and local agencies and nonprofit student loan corporations. Data includes information for issuances from January 1 through December 31, 1989, reported to the Commission by February 15, 1990. The data is not audited by the Commission.

The appendix tables summarize public debt issuance by type of debt instrument (e.g., general obligation bonds); use of proceeds (e.g., single-family housing); federally taxable financings; financings for the purpose of refunding existing indebtedness; and types of issuing agencies (e.g., cities, counties). As a clarifying note, all percentage comparisons in the report are based on the actual figures, not the rounded version thereof.

Appendix tables begin on page A-1. Summary tables, California 1989 Public Debt Issuance by Type, California Public Debt Issuance by Purpose, and California Public Debt by County of Origin are included in the appendix on pages A-229, A-230, and A-232, respectively. These tables are published regularly in the California Debt Advisory Commission's monthly newsletter, DEBT LINE.

An ANNUAL REPORT 1989: CALENDAR OF ISSUES is also published by the Commission as a companion volume to this report. The CALENDAR is a compilation of each debt issue reported sold in 1989 to the Commission. It is organized by issuer and as such presents the year's history of each agency's debt issuance activity.

SUMMARY

During 1989, California public agencies continued to be major issuers of debt by issuing \$22.4 billion in long- and short-term debt.

Bonds totalled \$12.9 billion and accounted for 58 percent of the total volume sold in 1989. Bond issuance includes debt sold in the form of general obligation, conduit revenue, enterprise revenue, public lease revenue, limited tax obligation, special assessment, tax allocation, and other bonds.

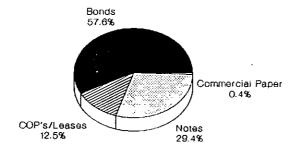
Statewide issuance of notes totalled \$6.6 billion followed by certificates of participation and financing leases (\$2.8 billion), and commercial paper (\$96 million).

The highest volume issued by purpose category was in capital improvements and public works in 1989. State and local agencies sold \$8.6 billion for this purpose followed by interim financing (\$6.1 billion), education (\$2.3 billion), housing (\$2.0)

billion), healthcare (\$1.6 billion), redevelopment (\$1.5 billion), and other purposes (\$64 million). Other purposes include financings for a pension obligation (\$2 million), a child care facility (\$2 million), and two issues to acquire local obligations under the Marks-Roos Local Bond Pooling Act (\$35 million). Charts 1 and 2 show 1989 public debt issuance by type and purpose.

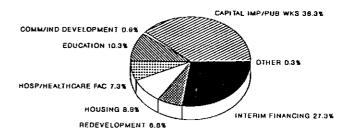
Of the 744 public agencies involved in 1989 debt financings, 12 were state issuers and 732 were local issuers. The State of California accounted for the largest percent of the total volume--issuing \$4.6 billion (21 percent). Other types of issuers which marketed more than ten percent of the total 1989 debt volume included cities, \$3.6 billion (16 percent); joint powers agencies, \$3.4 billion (15 percent); and counties, \$3.2 billion (14 percent). Detailed 1989 debt issuance information by type of issuer is presented in Appendix Tables A-1, A-2, and A-3.

CALIFORNIA PUBLIC DEBT ISSUANCE BY TYPE, 1989



Source: CDAC

CALIFORNIA PUBLIC DEBT ISSUANCE BY PURPOSE, 1989



Source: CDAC

STATE OF CALIFORNIA ISSUANCE

The State of California and its various departments and financing authorities sold \$6.9 billion in debt. Total debt sold at the state level accounted for 31 percent of the statewide total in 1989.

As in the past five years, the State of California issued the largest volume of debt for short-term, cash-flow purposes. A revenue anticipation note issue totalling \$3.0 billion was the single largest issue sold at the state level in 1989.

The State of California issued about twice the amount in general obligation bonds in 1989 than in 1988 (\$1.6 billion compared to \$861 million in 1988). Conduit revenue bonds issued to refinance air and water pollution control facilities totalled \$14 million in 1989. This represents a significant

decrease from 1988, when the California Pollution Control Financing Authority refunded \$936 million of its outstanding debt. Air and water pollution control facilities (in excess of \$10 million) can no longer be financed with tax-exempt debt following the restructuring of the tax code in 1986. Public enterprise, public lease, and other revenue bonds totalled \$518 million in 1989.

A comparison with 1988 indicates that the state's volume of debt sold for educational purposes dramatically increased in 1989. In 1989, \$1.5 billion were sold at the state level for education purposes (\$714 million for college and university facilities and \$754 million for K-12 school facilities). This is a significant increase from 1988 when only \$177 million were sold for college and university facilities and no debt was issued for K-12 school facilities. A detailed summary of state issuers and the purposes and types of debt financings may be found in Appendix Tables A-9 and A-10.

LOCAL ISSUANCE

At the local level, public agencies sold \$15.4 billion in 1989 which accounted for 69 percent of the statewide volume. Local agencies experienced an increase of eight percent from the 1988 total of \$14.3 billion. The total volume of bonds issued in 1989 rose 11 percent (\$9.0 billion compared to \$8.1 billion in 1988). The issuance of certificates of participation also rose (\$2.7 billion in 1989 up 24 percent from the \$2.2 billion sold in 1988).

Over half of the local debt issuance of \$7.8 billion were sold for capital improvements and public works projects. This is a slight increase compared to \$7.6 billion issued in 1988. The interim financing category was the second largest purpose totalling \$3.1 billion. A detailed summary of local issuers and the types and purpose of debt financings may be found in Appendix Tables A-14 and A-15.

TAXABLE DEBT FINANCINGS

Federally taxable debt issued in 1989 amounted to \$797 million which is four percent of the total volume. Taxable issuance for 1988 totalled \$1.2 billion and was five percent of that year's volume. Appendix Table A-4 summarizes 1989 federally taxable issues.

As in 1988, Los Angeles County sold the single largest federally taxable debt issue in 1989, \$500 million tax and revenue anticipation note.

Issues subject to the alternative minimum tax decreased in volume from \$3.0 billion in 1988 to \$2.1 billion in 1989. Under the federal Tax Reform Act of 1986, the interest income from certain debt issues—generally private activity bonds as defined in the tax code—may be a preference item under alternative minimum tax and is included as taxable income when calculating tax liability.

REFUNDINGS

Statewide, refunding of prior debt continued to be a significant portion of debt issuance. Twenty-three percent (\$5.2 billion) of the 1989 debt issuance was for refunding.

In 1989, state agencies accounted for \$935 million of the refunding total, while on the local level \$4.3 billion was reported sold for refunding.

Refundings in 1989 occurred most often in redevelopment financings where over half of the issuance (\$871 million) was for the refunding of prior debt. Approximately one-third of the total amount issued for capital improvements and public works, hospitals and health care, and housing was also for refunding. Table 1 presents refunding information by purpose for 1989. The Appendix Table A-5 also lists individual debt issues which refunded existing debt in 1989.

Table 1

California Public Debt Issuance
Statewide Refunding
by Purpose of Debt, 1989
(Millions \$)

	<u>Issuance</u>	Refunded
Capital Improvements and Public Works	8,556	2,795
Commercial and Industrial Development	191	18
Education	2,310	223
Hospital/Health Care	1,636	615
Housing	1,973	685
Redevelopment	1,528	871
Other	64	0
Total	22,356	5,208

COMPETITIVE AND NEGOTIATED DEBT FINANCINGS

Twenty percent (\$4.5 billion) of the total volume of debt issued in 1989 was competitively-bid. The remaining \$17.8 billion (80 percent) were negotiated or privately placed financings. This marks the highest proportion of competitively-bid financings experienced in the past few years, due in part to the 1989 increased issuance of general obligation bonds by the State of California.

DEBT BY COUNTY OF ORIGIN

Public agencies within Los Angeles County issued \$5.3 billion (162 issues) in 1989, which is in excess of four times the debt issued by any other county in California, and accounted for 24 percent of the total volume issued statewide. The County of Los Angeles sold the largest single local issuance--\$950 million tax and revenue anticipation notes.

Other counties where total issuances by public agencies within the county topped \$1 billion include: San Diego (\$1.3 billion), Orange (\$1.2 billion), and Riverside (\$1.1 billion). All counties except Alpine, Inyo, Mariposa, and Modoc counties reported debt issuance in 1989.

Debt issued by multiple counties accounted for \$1.9 billion in locally issued debt. This category is comprised of issuers whose boundaries overlap county lines or issuers in two or more counties, e.g., joint powers agencies, joint unified school districts, water or irrigation districts.

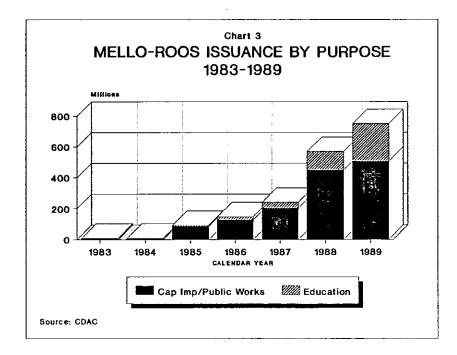
FINANCING TECHNIQUES OF INTEREST

Mello-Roos

The issuance of Mello-Roos bonds continued to increase this year, with \$751 million sold in 1989.

The Mello-Roos Community Facilities Act of 1982 was created to permit local agencies to form community facilities districts for the purpose of financing public facilities through the levy of a special tax.

Mello-Roos financings increased from one issuance totalling \$8 million in 1983 to 58 issuances totalling \$751 million in 1989. Most of these issuances were for capital improvements and public works, but there was an increasing trend for school financings. Debt issued for capital improvements totalled \$506 million (40 issues), and school financings totalled \$245 million (18 issues). Chart 3 illustrates the increased trend of Mello-Roos financings since the enactment of the Act in 1982.



Marks-Roos

The Marks-Roos Local Bond Pooling Act of 1985 expanded the ability of joint powers authorities (JPAs) to finance public capital improvements in three ways: by allowing public entities with different powers, such as cities and school districts, to enter into JPAs agreements; by increasing the types of debt instruments which JPAs can utilize; and by expanding the purposes for which JPAs can issue debt. The Marks-Roos Act was amended in 1987 to also enable JPAs to incur debt to acquire the debt obligations of local agencies.

In 1989, California local agencies reported \$1.7 billion sold under this expanded authority. Debt sold under this authority was primarily used for capital improvements and public works (\$822 million) and redevelopment (\$671 million).

Minibonds

In 1989, minibonds were marketed by three issuers: Trinity County Public Utility District, \$500 thousand; Modesto Irrigation District, \$2.0 million; and the City of Hemet, \$2.0 million.

Minibonds are a relatively new financing vehicle used by public agencies to provide partial funding for local capital improvement projects. They are generally small denomination bonds sold in a limited area to specific buyers. The bonds typically are marketed and serviced by public agencies through their finance departments. The issuances offer the investor tax-exempt interest, as well as provide the citizens in a community the opportunity to participate in local community growth and development.

TABLE A-1 OVERVIEW OF 1989 PUBLIC DEBT FINANCINGS BY TYPE OF ISSUER

_	# OF	THUOMA	PERCENT
TYPE OF ISSUER	<u>ISSUES</u>	18SUED(\$)	OF TOTAL 6
AIR POLLUTION CONTROL QUALITY MANAGEMENT DISTRICTS	2	64,305,000	0.29%
CITIES ⁷	283	3,627,178,162	16.22%
COMMUNITY COLLEGE DISTRICTS	29	155,030,000	0.69%
COMMUNITY FACILITIES DISTRICTS ⁸	58	751,245,000	3.36%
COMMUNITY SERVICES DISTRICTS	6	11,899,976	0.05%
COUNTIES	91	3,213,208,279	14.37%
FIRE PROTECTION DISTRICTS	5	19,610,000	0.09%
HARBOR AND PORT DISTRICTS	1	9,500,000	0.04%
HOSPITAL DISTRICTS	8	224,325,000	1.00%
HOUSING AUTHORITIES	13	184,185,000	0.82%
INDUSTRIAL DEVELOPMENT AUTHORITIES	23	88,725,000	0.40%
IRRIGATION DISTRICTS	18	49,048,835	0.22%
JOINT POWERS AUTHORITIES	103	3,369,952,778	15.07%
NONPROFIT CORPORATIONS	11	365,237,533	1.63%
PARK AND RECREATION DISTRICTS	5	50,612,741	0.23%
PUBLIC UTILITIES DISTRICTS	5	5,737,798	0.03%
REDEVELOPMENT AGENCIES	86	1,061,680,817	4.75%
SANITARY AND SANITATION DISTRICTS	15	91,631,493	0.41%
SCHOOL DISTRICTS AND COUNTY BOARDS OF EDUCATION	227	945,098,788	4.23%
STATE DEPARTMENTS AND AGENCIES	18	1,280,809,438	5.73%
STATE FINANCING AUTHORITIES	34	1,002,476,091	4.48%
STATE JOINT POWERS AUTHORITIES	1	19,805,000	0.09%
STATE OF CALIFORNIA	36	4,615,000,000	20.64%
TRANSIT AND TRANSPORTATION DISTRICTS/COMMISSIONS	8	460,648,858	2.06%
WATER DISTRICTS	46	689,360,637	3.08%
			0.00%
TOTAL	1,132	22,356,312,224	100.00%

TABLE A-2 SUMMARY OF 1989 PUBLIC DEBT FINANCINGS BY TYPE OF ISSUER AND TYPE OF DEBT INSTRUMENT (AGGREGATE \$ AMOUNT ISSUED AND NUMBER OF ISSUES1)

TYPE OF ISSUER ⁵	NOTES AND COMMERCIAL PAPER		GENERAL OBLIGATION BONDS		LIMITED TAX OBLIGATION BONDS		ENTERPRISE REVENUE BONDS		CONDUIT	
AIR POLLUTION CONTROL QUALITY MANAGEMENT DISTRICTS			-		-		-		-	
CITIES ⁷	302,790,000	33	5,829,000	2	15,022	1	1,318,493,144	23	622,040,000	38
COMMUNITY COLLEGE DISTRICTS	84,875,000		-		-		-		-	-
COMMUNITY FACILITIES DISTRICTS ⁸	1,000,000	1	-		750,245,000	57	-		-	
COMMUNITY SERVICES DISTRICTS	850,000	1	-				3,780,000	2	-	
COUNTIES	2,262,615,000	36	24,642,000	3	-		17,335,000	1	239,360,000	9
FIRE PROTECTION DISTRICTS	6,500,000	4	-		-		,,	·	-	•
HARBOR AND PORT DISTRICTS	-		-		-		9,500,000	1	-	
HOSPITAL DISTRICTS	-		9,500,000	1	-		211,925,000	6	-	
HOUSING AUTHORITIES	-		-		-		20,370,000	2	163,815,000	11
INDUSTRIAL DEVELOPMENT AUTHORITIES	-		-		-		-		88,725,000	
IRRIGATION DISTRICTS	-		-		-		-		-	
JOINT POWERS AUTHORITIES	309,430,000	6	-		12,425,000	2	1,157,374,083	10	165,940,000	23
NONPROFIT CORPORTATIONS	-		-		•		200,102,533	1	18,000,000	1
PARK AND RECREATION DISTRICTS	1,825,000	2	45,000,000	1	-		-		-	
PUBLIC UTILITIES DISTRICTS	-		-		-		2,510,000	1	-	
REDEVELOPMENT AGENCIES	110,165,000	11	-		4,600,000	1	-		210,819,745	9
SANITARY AND SANITATION DISTRICTS	3,750,000	4	-		•		10,975,000	2		
SCHOOL DISTRICTS AND COUNTY BOARDS OF EDUCATION	484,400,000	160	158,470,000	25	-		- -		•	
STATE DEPARTMENTS AND AGENCIES	•		-		-		429,705,000	4	528,364,438	8
STATE FINANCING AUTHORITIES	-		-		-		39,475,000	1	1,219,526,091	37
STATE JOINT POWERS AUTHORITIES	-		-		•		-		-	
STATE OF CALIFORNIA	3,000,000,000	1	1,615,000,000	35	-		-			
TRANSIT AND TRANSPORTATION DISTRICTS/COMMISSIONS	83,030,000	5			349,303,858	2	-		•	
WATER DISTRICTS	26,416,698	4	272,997,000	15	-		3,500,000	1	-	
TOTAL	6,677,646,698	291	2,131,438,000	82	1,116,588,880	63	3,425,044,760	55	3,256,590,274	159

TABLE A-2 SUMMARY OF 1989 PUBLIC DEBT FINANCINGS BY TYPE OF ISSUER AND TYPE OF DEBT INSTRUMENT (AGGREGATE \$ AMOUNT ISSUED AND NUMBER OF ISSUES1)

TYPE OF ISSUER ⁵	SPECIAL ASSESSMENT BONDS		TAX ALLOCATION BONDS		PUBLIC LEASE REVENUE BONDS		OTHER BONDS	-	CERTIFICATES OF PARTICIPATION AND LEASES	
AIR POLLUTION CONTROL QUALITY MANAGEMENT DISRICTS	•		-		-		60,000,000	1	4,305,000	1
CITIES	560,144,965	118	-		-				817,866,031	68
COMMUNITY COLLEGE DISTRICTS	-		-		-		-		70,155,000	
COMMUNITY FACILITIES DISTRICTS	-		-		-		-		-	
COMMUNITY SERVICES DISTRICTS	7,269,976	3	-		-		_		-	
COUNTIES	101,525,309	19	-		-		-		567,730,970	23
FIRE PROTECTION DISTRICTS	-		-		-		-		13,110,000	1
HARBOR AND PORT DISTRICTS	-		-		-		-		-	
HOSPITAL DISTRICTS	-		-		-		-		2,900,000	1
HOUSING AUTHORITIES	-		-		-		-		-	
INDUSTRIAL DEVELOPMENT AUTHORITIES	-		_		- ·		-		-	
IRRIGATION DISTRICTS	748,835	15	_		-		-		48,300,000	3
JOINT POWERS AUTHORITIES	-		206,624,217	9	264,405,000	16	846,440,107	29	407,314,371	8
NONPROFIT CORPORTATIONS	-		-		92,635,000	3	-		54,500,000	6
PARK AND RECREATION DISTRICTS	237,741	1	-		-		-		3,550,000	1
PUBLIC UTILITIES DISTRICTS	2,727,798	3	-		-		-		500,000	1
REDEVELOPMENT AGENCIES	•		717,186,072	60	7,030,000	1	3,080,000	1	8,800,000	3
SANITARY AND SANITATION DISTRICTS	2,065,262	4	-		-		-		74,841,231	5
SCHOOL DISTRICTS AND COUNTY BOARDS OF EDUCATION	-		-		-		÷		302,228,788	
STATE DEPARTMENTS AND AGENCIES	•		-		•		-		36,870,000	1
STATE FINANCING AUTHORITIES	-		-		29,345,000	1			-	
STATE JOINT POWERS AUTHORITIES	-		-		-		19,805,000	1	•	
STATE OF CALIFORNIA	-		-		-		-		_	
TRANSIT AND TRANSPORTATION DISTRICTS/COMMISSIONS	•		•		-		-		28,315,000	1
WATER DISTRICTS	33,600,526	13	-		-		-		352,846,413	-
TOTAL	708,320,412 1	176	923,810,289	69	393,415,000	21	929,325,107	32	2,794,132,804	184

TABLE A-3 SUMMARY OF 1989 PUBLIC DEBT FINANCINGS BY TYPE OF ISSUER AND PURPOSE OF FINANCING (AGGREGATE \$ AMOUNT ISSUED AND NUMBER OF ISSUES1)

TYPE OF ISSUER ⁵	INTERIM <u>Finance</u>		SINGLE FAMILY <u>Housing</u>		MULTIFAMILY HOUSING		HOSPITALS/ HEALTH CARE	
AIR POLLUTION CONTROL QUALITY MANAGEMENT DISTRICTS	-		-				-	
CITIES	180,100,000	22	29,000,000	2	340,480,000	26	301,580,000	15
COMMUNITY COLLEGE DISTRICTS	84,875,000	23			•		-	
COMMUNITY FACILITIES DISTRICTS ⁸	•		-		-		-	
COMMUNITY SERVICES DISTRICTS	-		-		-		-	
COUNTIES	2,261,715,000	35	126,040,000	4	113,320,000	5	62,808,765	4
FIRE PROTECTION DISTRICTS	6,500,000	4	•		-		-	•
HARBOR AND PORT DISTRICTS	-		-		•		-	
HOSPITAL DISTRICTS	-		-		-		224,325,000	8
HOUSING AUTHORITIES	-		-		184,185,000	13	-	
INDUSTRIAL DEVELOPMENT AUTHORITIES	•		-		-		_	
IRRIGATION DISTRICTS	-		-		-		_	
JOINT POWERS AUTHORITIES	-		56,070,000	2	-		69,750,000	2
NONPROFIT CORPORATIONS .	-		•		-		200,102,533	1
PARK AND RECREATION DISTRICTS	-		-		-		-	
PUBLIC UTILITIES DISTRICTS	-		-		-		· -	
REDEVELOPMENT AGENCIES	•		34,034,745	1	176,785,000	8	-	
SANITARY AND SANITATION DISTRICTS	3,750,000	4	•				-	
SCHOOL DISTRICTS AND COUNTY BOARDS OF EDUCATION	484,400,000	160	-		-		-	
STATE DEPARTMENTS AND AGENCIES	-		519,214,438	7	9,150,000	1	-	
STATE FINANCING AUTHORITIES	-		•		-		777,681,091	22
STATE JOINT POWERS AUTHORITIES	•		-		•		-	
STATE OF CALIFORNIA	3,000,000,000	1	385,000,000	2	•		-	,
TRANSIT AND TRANSPORTATION DISTRICTS/COMMISSIONS	54,725,000	3	-		-		-	
WATER DISTRICTS	21,000,000	2	-		-		•	
TOTAL	6,097,065,000	254	1,149,359,183	18	823,920,000	53	1,636,247,389	52

TABLE A-3 SUMMARY OF 1989 PUBLIC DEBT FINANCINGS BY TYPE OF ISSUER AND PURPOSE OF FINANCING (AGGREGATE \$ AMOUNT ISSUED AND NUMBER OF ISSUES1)

IYPE OF ISSUER ⁵	CAPITAL IMPROVEMENTS/ PUBLIC WORKS	·	EDUCATON		REDEVELOPMENT		COMMERCIAL/ INDUSTRIAL DEVELOPMENT		OTHER	
AIR POLLUTION CONTROL QUALITY MANAGEMENT DISTRICT	s 64,305,000	2	-		-		-		_	
CITIES	2,699,088,162	210	30,000,000	3	-		19,310,000	4	27,620,000	1
COMMUNITY COLLEGE DISTRICTS	-		70,155,000	6	-		-	•	-	•
COMMUNITY FACILITIES DISTRICTS ⁸	506,085,000	40	245,160,000	18	-		-		-	
COMMUNITY SERVICES DISTRICTS	11,899,976	6	-		-		_		<u> </u>	
COUNTIES	646,579,514	42	-		-		2,745,000	1	<u>.</u>	
FIRE PROTECTION DISTRICTS	13,110,000	1	-		-		-	•	-	
HARBOR AND PORT DISTRICTS	9,500,000	1	-		-		-		-	
HOSPITAL DISTRICTS	•		_		-		-		-	
HOUSING AUTHORITIES	-		-		-		=		-	
INDUSTRIAL DEVELOPMENT AUTHORITIES	-		-		•		88,725,000	23	-	
IRRIGATION DISTRICTS	49,048,835	18	-		-		-		-	
JOINT POWERS AUTHORITIES	2,397,113,454	48	23,930,000	4	722,019,324	22	64,500,000	22	36,570,000	3
NONPROFIT CORPORATIONS	152,500,000	7	12,635,000	3	· ·		-		-	•
PARK AND RECREATION DISTRICTS	50,612,741	5	-		-		-		<u>.</u>	
PUBLIC UTILITIES DISTRICTS	5,737,798	5	-		-		-		•	
REDEVELOPMENT AGENCIES	44,530,000	6	-		806,331,072	71	-		-	
SANITARY AND SANITATION DISTRICTS	87,881,493	11	-		-		-		_	
SCHOOL DISTRICTS AND COUNTY BOARDS OF EDUCATION	-		460,698,788	67	•		-		-	
STATE DEPARTMENTS AND AGENCIES	210,075,000	3	256,500,000	2	•		-		-	
STATE FINANCING AUTHORITIES	179,750,000	9	315,215,000	6	-		15,700,000	2	-	
STATE JOINT POWERS AUTHORITIES	19,805,000	1	•		-		-		•	
STATE OF CALIFORNIA	334,000,000	18	896,000,000	15	-		-		-	
TRANSIT AND TRANSPORTATION DISTRICTS/COMMISSIONS	405,923,858	5	•		-		-		•	
WATER DISTRICTS	668,360,637	44	-		-		-		•	
TOTAL	8,555,906,468	482	2,310,293,788	124	1,528,350,396	93	190,980,000	52	64,190,000	4



TABLE A-4 SUMMARY OF FEDERALLY-TAXABLE 1989 PUBLIC DEBT FINANCINGS

<u>I SSUER</u>	AMOUNT ISSUED(\$)	SALE <u>Date</u>	TYPE OF DEBT	PURPOSE OF DEBT
ALAMEDA COUNTY UNION CITY	670,000	03/06/1989	SPECIAL ASSESSMENT BONDS	POWER GENERATION/TRANSMISSION
BUTTE COUNTY CHICO	890,000	02/07/1989	SPECIAL ASSESSMENT BONDS	STREET CONSTRUCTION/IMPROVEMENTS
IMPERIAL COUNTY CALEXICO REDEVELOPMENT AGENCY	1,750,000	11/09/1989	TAX ALLOCATION NOTES	REDEVELOPMENT
LOS ANGELES COUNTY				
CUDAHY REDEVELOPMENT AGENCY	2,000,000	04/27/1989	TAX ALLOCATION NOTES	REDEVELOPMENT
LOS ANGELES COMMUNITY REDEVELOPMENT AGENCY	5,000,000	08/03/1989	TAX ALLOCATION BONDS	REDEVELOPMENT
LOS ANGELES COMMUNITY REDEVELOPMENT AGENCY	65,496,150	08/03/1989	TAX ALLOCATION BONDS	REDEVELOPMENT
LOS ANGELES COUNTY	500,000,000	10/31/1989	TAX AND REVENUE	CASH FLOW
			ANTICIPATION NOTES	
POMONA PUBLIC FINANCING AUTHORITY	27,000,000	04/21/1989	OTHER BONDS	OTHER CAPITAL IMPROVEMENTS
TORRANCE	679,325	03/22/1989	SPECIAL ASSESSMENT BONDS	OTHER CAPITAL IMPROVEMENTS
MADERA COUNTY				
MADERA COUNTY	4,500,000	11/13/1989	SPECIAL ASSESSMENT BONDS	MULTIPLE CAPITAL IMPROVEMENTS
MADERA COUNTY PUBLIC FINANCING AUTHORITY	5,000,000	11/13/1989	OTHER BONDS	MULTIPLE CAPITAL IMPROVEMENTS
	• •			Sin time and MOTERIO
ORANGE COUNTY				
ANAHEIM	18,735,000	11/14/1989	CERTIFICATES OF PARTICIPATION	RECREATION/SPORTS FACILITIES
IRVINE CHILD CARE PROJECT JOINT POWERS AUTHORITY	1,570,000	05/17/1989	ENTERPRISE REVENUE BONDS	OTHER (CHILD CARE)
WESTMINISTER REDEVELOPMENT AGENCY	9,750,000	11/02/1989	TAX ALLOCATION NOTES	REDEVELOPMENT



TABLE A-4 SUMMARY OF FEDERALLY-TAXABLE 1989 PUBLIC DEBT FINANCINGS

ISSUER	AMOUNT ISSUED(\$)	SALE DATE	TYPE OF DEBT	PURPOSE OF DEBT
RIVERSIDE COUNTY				
CORONA REDEVELOPMENT AGENCY	10,550,000	08/30/1989	OTHER NOTES	REDEVELOPMENT
CORONA REDEVELOPMENT AGENCY	4,600,000	08/30/1989	LIMITED TAX OBLIGATION BONDS	REDEVELOPMENT
LAKE ELSINORE REDEVELOPMENT AGENCY	3,500,000	09/20/1989	BOND ANTICIPATION NOTES	REDEVELOPMENT
SACRAMENTO COUNTY				
SACRAMENTO REDEVELOPMENT AGENCY	3,610,000	12/15/89	TAX ALLOCATION BONDS	REDEVELOPMENT
SACRAMENTO REDEVELOPMENT AGENCY	2,285,000	12/15/89	TAX ALLOCATION BONDS	REDEVELOPMENT
SACRAMENTO REDEVELOPMENT AGENCY	1,760,000	12/15/89	TAX ALLOCATION BONDS	REDEVELOPMENT
SAN BERNARDINO COUNTY SAN BERNARDINO REDEVELOPMENT AGENCY	34,034,745	09/28/1989	CONDUIT REVENUE BONDS	SINGLE-FAMILY HOUSING
SAN FRANCISCO COUNTY SAN FRANCISCO CITY AND COUNTY REDEVELOPMENT FINANCING AUTHORITY	22,299,217	07/27/1989	TAX ALLOCATION NOTES	REDEVELOPMENT
SAN FRANCISCO CITY AND COUNTY REDEVELOPMENT FINANCING AUTHORITY	16,900,000	07/27/1989	TAX ALLOCATION BONDS	REDEVELOPMENT
SAN LUIS OBISPO COUNTY PISMO BEACH	207,978	01/23/1989	SPECIAL ASSESSMENT BONDS	STREET CONSTRUCTION/IMPROVEMENTS
SOUTH SAN FRANCISCO	341,551	06/12/1989	SPECIAL ASSESSMENT BONDS	WATER SUPPLY/DISTRIBUTION
SANTA CLARA COUNTY CUPERTINO SANTA CLARA REDEVELOPMENT	2,400,000 42,000,000	02/28/1989 06/01/1989	CERTIFICATES OF PARTICIPATION OTHER NOTES	HEALTH CARE FACILITIES REDEVELOPMENT

TABLE A-4 SUMMARY OF FEDERALLY-TAXABLE 1989 PUBLIC DEBT FINANCINGS

ISSUER	AMOUNT Issued(\$)	SALE <u>Date</u>	TYPE OF DEBT	PURPOSE OF DEBT
SANTA CRUZ COUNTY SCOTTS VALLEY SCOTTS VALLEY	2,450,000 7,000,000	10/16/1989 08/22/1989	OTHER NOTES OTHER NOTES	COMMERCIAL DEVELOPMENT COMMERCIAL DEVELOPMENT
TRINITY COUNTY TRINITY COUNTY PUBLIC UTILITIES DISTRICT	500,000	08/10/1989	CERTIFICATES OF PARTICIPATION	POWER GENERATION/TRANSMISSION
TOTAL	797,478,966			•

ISSUER	AMOUNT Issued(\$)	REFUNDING AMOUNT(\$)	TYPE OF DEBT	PURPOSE OF DEBT
<u>STATE</u>			•	
CALIFORNIA DEPARTMENT OF GENERAL SERVICES	36,870,000	36,870,000	CERTIFICATES OF PARTICIPATION	PUBLIC BUILDING
CALIFORNIA DEPARTMENT OF WATER RESOURCES	160,030,000	160,030,000	ENTERPRISE REVENUE BONDS	
CALIFORNIA EDUCATIONAL FACILITIES AUTHORITY	17,585,000	10,522,505	CONDUIT REVENUE BONDS	
CALIFORNIA EDUCATIONAL FACILITIES AUTHORITY	106,345,000	78,076,564	CONDUIT REVENUE BONDS	
CALIFORNIA EDUCATIONAL FACILITIES AUTHORITY	102,385,000	81,345,000	CONDUIT REVENUE BONDS	
CALIFORNIA HEALTH FACILITIES FINANCING AUTHORITY	10,705,000	10,705,000	CONDUIT REVENUE BONDS	
CALIFORNIA HEALTH FACILITIES FINANCING AUTHORITY	44,255,000	44,255,000	CONDUIT REVENUE BONDS	
CALIFORNIA HEALTH FACILITIES FINANCING AUTHORITY	5,330,000	4,881,765	CONDUIT REVENUE BONDS	MULTIPLE REALTH CARE PURPOSES
CALIFORNIA HEALTH FACILITIES FINANCING AUTHORITY	47,501,091	3,514,000	CONDUIT REVENUE BONDS	
CALIFORNIA HEALTH FACILITIES FINANCING AUTHORITY	39,475,000	10,000,000	ENTERPRISE REVENUE BONDS	
CALIFORNIA HEALTH FACILITIES FINANCING AUTHORITY	28,570,000	28,570,000	CONDUIT REVENUE BONDS	
CALIFORNIA HEALTH FACILITIES FINANCING AUTHORITY	6,200,000	2,027,000	CONDUIT REVENUE BONDS	HEALTH CARE FACILITIES
CALIFORNIA HEALTH FACILITIES FINANCING AUTHORITY	21,740,000	13,690,100	CONDUIT REVENUE BONDS	HOSPITAL
CALIFORNIA HEALTH FACILITIES FINANCING AUTHORITY	98,985,000	94,610,000	CONDUIT REVENUE BONDS	HOSPITAL
CALIFORNIA HOUSING FINANCE AGENCY	100,000,000	100,000,000	CONDUIT REVENUE BONDS	SINGLE-FAMILY HOUSING
CALIFORNIA HOUSING FINANCE AGENCY	80,000,000	80,000,000	CONDUIT REVENUE BONDS	SINGLE-FAMILY HOUSING
CALIFORNIA HOUSING FINANCE AGENCY	23,000,000	23,000,000	CONDUIT REVENUE BONDS	SINGLE-FAMILY HOUSING
CALIFORNIA HOUSING FINANCE AGENCY	79,214,438	79,214,438	CONDUIT REVENUE BONDS	SINGLE-FAMILY HOUSING
CALIFORNIA HOUSING FINANCE AGENCY	12,000,000	12,000,000	CONDUIT REVENUE BONDS	
CALIFORNIA POLLUTION CONTROL FINANCING AUTHORITY	13,900,000	13,900,000	CONDUIT REVENUE BONDS	
CALIFORNIA SCHOOL FINANCE AUTHORITY (BONITA USD,				
COAST CCD, MONTEBELLO USD, PASADENA USD, SAN				
FRANCISCO USD, SANTA BARBARA SD, CALAVERAS USD,				
LINCOLN USD, NATIONAL SD, SAN JUAN USD, TRAVIS				
USD, TWAIN HARTE-LONG BARN USD) 12	29,345,000	1,530,000	PUBLIC LEASE REVENUE BONDS	MULTIPLE EDUCATIONAL USES
STATE OF CALIFORNIA	45,800,000	45,800,000	GENERAL OBLIGATION BONDS	
TOTAL, STATE ISSUERS	1,109,235,529	934,541,372		

ISSUER	AMOUNT ISSUED(\$)	REFUNDING AMOUNT(\$)	TYPE OF DEBT	PURPOSE OF DEBT
ALAMEDA COUNTY				
ALAMEDA	36,168,180	36,168,180	SPECIAL ASSESSMENT BONDS	MULTIPLE CAPITAL IMPROVEMENTS
EDEN TOWNSHIP HOSPITAL DISTRICT	31,920,000	17,420,715	ENTERPRISE REVENUE BONDS	HOSPITAL
FREMONT	1,275,000	1,275,000	SPECIAL ASSESSMENT BONDS	MULTIPLE CAPITAL IMPROVEMENTS
FREMONT	2,267,001	2,267,001	SPECIAL ASSESSMENT BONDS	MULTIPLE CAPITAL IMPROVEMENTS
FREMONT	924,000	924,000	SPECIAL ASSESSMENT BONDS	STREET CONSTRUCTION
FREMONT	940,000	940,000	SPECIAL ASSESSMENT BONDS	STREET CONSTRUCTION
LIVERMORE	19,300,000	958,431	SPECIAL ASSESSMENT BONDS	MULTIPLE CAPITAL IMPROVEMENTS
LIVERMORE	4,270,000	4,270,000	CERTIFICATES OF PARTICIPATION	RECREATION/SPORTS FACILITIES
LOCAL GOVERNMENT FINANCE AUTHORITY (OAKLAND RDA) 12	92,399,273	92,399,273	OTHER BONDS	REDEVELOPMENT
OAKLAND	4,365,000	4,365,000	SPECIAL ASSESSMENT BONDS	PARKING
PLEASANTON	8,160,000	8,160,000	CONDUIT REVENUE BONDS	MULTIFAMILY HOUSING
PORT OF OAKLAND	23,309,960	23,309,960	ENTERPRISE REVENUE BONDS	STREET CONSTRUCTION
PORT OF OAKLAND	73,160,000	63,600,000	ENTERPRISE REVENUE BONDS	MULTIPLE CAPITAL IMPROVEMENTS
PORT OF OAKLAND	84,999,710	84,999,710	ENTERPRISE REVENUE BONDS	MULTIPLE CAPITAL IMPROVEMENTS
SAN LEANDRO	16,125,000	16,125,000	ENTERPRISE REVENUE BONDS	MULTIFAMILY HOUSING
SAN LEANDRO UNIFIED SCHOOL DISTRICT	2,380,000	290,381	CERTIFICATES OF PARTICIPATION	MULTIPLE EDUCATIONAL USES
UNION CITY	11,790,000	11,790,000	CONDUIT REVENUE BONDS	MULTIFAMILY HOUSING
UNION CITY	9,500,000	9,500,000	CONDUIT REVENUE BONDS	MULTIFAMILY HOUSING
UNION SANITARY DISTRICT	7,975,000	7,006,600	ENTERPRISE REVENUE BONDS	WASTEWATER COLLECTION/TREATMENT
BUTTE COUNTY				
OROVILLE	19,215,000	16,185,000	CONDUIT REVENUE BONDS	HOSPITAL
CONTRA COSTA COUNTY				
BRENTWOOD JOINT POWER FINANCING AUTHORITY	17,800,000	5,240,800	OTHER BONDS	MULTIPLE CAPITAL IMPROVEMENTS
CONTRA COSTA COUNTY	980,000	980,000	SPECIAL ASSESSMENT BONDS	MULTIPLE CAPITAL IMPROVEMENTS
CONTRA COSTA COUNTY	480,703	480,703	SPECIAL ASSESSMENT BONDS	STREET CONSTRUCTION
HERCULES	13,185,000	13,185,000	SPECIAL ASSESSMENT BONDS	MULTIPLE CAPITAL IMPROVEMENTS
SAN RAMON VALLEY UNIFIED SCHOOL DISTRICT	26,000,000	26,000,000	CERTIFICATES OF PARTICIPATION	K-12 SCHOOL FACILITY

ISSUER	AMOUNT <u>ISSUED(\$)</u> 1	REFUNDING AMOUNT(\$)	TYPE OF DEBT	PURPOSE OF DEBT
EL DORADO COUNTY				
PLACERVILLE	415,000	415,000	ENTERPRISE REVENUE BONDS	WASTEWATER COLLECTION/TREATMENT
FRESNO COUNTY		•		
FRESNO	15,515,000	15,515,000	CONDUIT REVENUE BONDS	MULTIFAMILY HOUSING
FRESNO COUNTY WATERWORKS DISTRICT NO 41	300,000	300,000	GENERAL OBLIGATION BONDS	WATER SUPPLY/DISTRIBUTION
FRESNO COUNTY WATERWORKS DISTRICT NO 41	300,000	300,000	GENERAL OBLIGATION BONDS	WASTEWATER COLLECTION/TREATMENT
KERN COUNTY				
WASCO PUBLIC UTILITY DISTRICT	2,510,000	2,510,000	ENTERPRISE REVENUE BONDS	WASTEWATER COLLECTION/TREATMENT
LOS ANGELES COUNTY				
ALHAMBRA	9,815,000	6,442,471	CERTIFICATES OF PARTICIPATION	MULTIPLE CAPITAL IMPROVEMENTS
ALHAMBRA REDEVELOPMENT AGENCY	4,335,000	3,745,404	TAX ALLOCATION BONDS	REDEVELOPMENT :
ANTELOPE VALLEY HOSPITAL DISTRICT	52,505,000	34,322,561	ENTERPRISE REVENUE BONDS	HOSPITAL
ARCADIA REDEVELOPMENT AGENCY	3,780,000	3,780,000	TAX ALLOCATION BONDS	REDEVELOPMENT
BALDWIN PARK PUBLIC FINANCING AUTHORITY	20,680,000	20,680,000	TAX ALLOCATION BONDS	REDEVELOPMENT
BALDWIN PARK REDEVELOPMENT AGENCY	1,530,000	1,530,000	TAX ALLOCATION BONDS	REDEVELOPMENT
BELLFLOWER	6,020,000	3,675,000	CERTIFICATES OF PARTICIPATION	PUBLIC BUILDING
BEVERLY HILLS	116,360,000	72,362,800	CERTIFICATES OF PARTICIPATION	MULTIPLE CAPITAL IMPROVEMENTS
CLAREMONT REDEVELOPMENT AGENCY	8,830,000	4,034,840	TAX ALLOCATION BONDS	REDEVELOPMENT
COMPTON	11,100,000	9,810,000	CERTIFICATES OF PARTICIPATION	MULTIPLE CAPITAL IMPROVEMENTS
COMPTON	12,830,000	11,025,000	CERTIFICATES OF PARTICIPATION	PUBLIC BUILDING
COMPTON COMMUNITY REDEVELOPMENT AGENCY	30,725,000	30,725,000	TAX ALLOCATION BONDS	REDEVELOPMENT
COMPTON COMMUNITY REDEVELOPMENT AGENCY	67,810,000	67,810,000	TAX ALLOCATION BONDS	REDEVELOPMENT
CULVER CITY REDEVELOPMENT AGENCY FINANCING				
AUTHORITY	109,995,467	86,975,000	OTHER BONDS	REDEVELOPMENT
DUARTE	16,240,000	15,660,131	CERTIFICATES OF PARTICIPATION	HOSPITAL
HAWTHORNE COMMUNITY REDEVELOPMENT AGENCY	4,290,000	4,290,000	TAX ALLOCATION BONDS	REDEVELOPMENT
INGLEWOOD REDEVELOPMENT AGENCY	8,270,000	8,270,000	TAX ALLOCATION BONDS	REDEVEL OPMENT

MITERMODAL CONTAINER TRANSFER FACILITY JOINT POWERS AUTHORITY 52,315,000 52,315,000 CONDUIT REVENUE BONDS PORTS/MARINAS POWERS AUTHORITY ALLEGATION NOTES REDEVELOPMENT ALLEGATION NOTES REDEVELOPMENT ALLEGATION NOTES REDEVELOPMENT ALLEGATION NOTES ALLEGATION NOTES REDEVELOPMENT ALLEGATION NOTES ALLEGATION NOTES REDEVELOPMENT ALLEGATION NOTES ALLEG	ISSUER	AMOUNT ISSUED(\$)	REFUNDING AMOUNT(\$)	TYPE OF DEBT	PURPOSE OF DEBT
REVINDALE	INTERMODAL CONTAINER TRANSFER FACILITY JOINT				
IRNIDALE	POWERS AUTHORITY	52,315,000	52,315,000	CONDUIT REVENUE BONDS	PORTS/MARINAS
LA HABRA HEIGHTS COUNTY MATER DISTRICT LANCASTER REDEVELOPMENT AGENCY 16,000,000 11,000,000 TAX ALLOCATION NOTES REDEVELOPMENT LANCASTER REDEVELOPMENT AGENCY 1000,000 11,000,000 TAX ALLOCATION NOTES REDEVELOPMENT LOCAL GOVERNMENT FINANCE AUTHORITY (LOS ANGELES COMMUNITY RDA) ¹² 5,000,000 5,000,000 TAX ALLOCATION NOTES REDEVELOPMENT LOCAL GOVERNMENT FINANCE AUTHORITY (LOS ANGELES COMMUNITY RDA) ¹² 65,496,150 65,496,150 65,496,150 65,496,150 TOTHER BONDS REDEVELOPMENT LOS ANGELES COMMUNITY REDEVELOPMENT AGENCY 105 ANGELES CONVENTION AND EXHIBITION CENTER AUTHORITY 350,000,000 310,000,000 TOTHER BONDS REDEVELOPMENT LOS ANGELES CONVENTION AND EXHIBITION CONVENTION CENTER AUTHORITY 350,000,000 310,000,000 TOTHER BONDS REDEVELOPMENT CONVENTION CENTER AUTHORITY 350,000,000 TOTHER BONDS REDEVELOPMENT CONVENTION CENTER AUTHORITY 350,000 TOTHER BONDS REDEVELOPMENT CONVENTION CENTER AUTHORITY 28,500,000 TOTHER BONDS TOTHER BONDS	IRWINDALE	4,125,000	4,125,000		
LANCASTER REDEVELOPMENT AGENCY 16,000,000 5,000,000 TAX ALLOCATION NOTES REDEVELOPMENT LANCASTER REDEVELOPMENT AGENCY 0,000,000 5,000,000 TAX ALLOCATION NOTES REDEVELOPMENT LOCAL GOVERNMENT FINANCE AUTHORITY (LOS ANGELES COMMUNITY RDA) 12 COMMUNITY RDA) 12 LOCAL GOVERNMENT FINANCE AUTHORITY (LOS ANGELES COMMUNITY RDA) 12 LOS ANGELES CONVENTION AND EXHIBITION CENTER AUTHORITY 350,000,000 LOS ANGELES CONVENTION AND EXHIBITION CENTER AUTHORITY LOS ANGELES CONVENTION AND EXHIBITION CONVENTION CONVENTION CENTER LOS ANGELES DEPARTMENT OF AIRPORTS 123,275,000 LOS ANGELES DEPARTMENT OF MATER AND POWER 150,795,000 150,790,000 15	LA HABRA HEIGHTS COUNTY WATER DISTRICT		· · · · ·		
LARCASTER REDEVELOPMENT AGENCY LOCAL GOVERNMENT FINANCE AUTHORITY (LOS ANGELES COMPUNITY ROA) 12 LOCAL GOVERNMENT FINANCE AUTHORITY (LOS ANGELES COMPUNITY ROA) 12 LOCAL GOVERNMENT FINANCE AUTHORITY (LOS ANGELES COMPUNITY ROA) 12 LOCAL GOVERNMENT FINANCE AUTHORITY (LOS ANGELES COMPUNITY ROA) 12 LOS ANGELES COMPUNITY REDEVELOPMENT AGENCY SO,000,000 SO,000,000 CONDUIT REVENUE BONDS REDEVELOPMENT MULTIFAMILY HOUSING LOS ANGELES COMPUNITY REDEVELOPMENT AGENCY SO,000,000 SO,000,000 CONDUIT REVENUE BONDS MULTIFAMILY HOUSING LOS ANGELES COMPUNITY RANSPORTATION COMMISSION LOS ANGELES COMPUNITY RANSPORTATION COMMISSION LOS ANGELES DEPARTMENT OF AIRPORTS SO,000,000 SO,000,000 CERTIFICATES OF PARTICIPATION CONVENTION CENTER AUTHORITY LOS ANGELES DEPARTMENT OF AIRPORTS SO,000,000 SO,000,000 CERTIFICATES OF PARTICIPATION CONVENTION CENTER LINITED TAX BILIGATION BONDS PUBLIC TRANSIT LOS ANGELES DEPARTMENT OF AIRPORTS SO,000,000 SO,000,000 CERTIFICATES OF PARTICIPATION CONVENTION CENTER AUTHORITY LOS ANGELES DEPARTMENT OF AIRPORTS SO,000,000 SO,000 CERTIFICATES OF PARTICIPATION CONVENTION CENTER AUTHORITY LOS ANGELES DEPARTMENT OF AIRPORTS SO,000,000 SO,000 ENTERPRISE REVENUE BONDS AIRPORT LOS ANGELES DEPARTMENT OF AIRPORTS LOS ANGELES DEPARTMENT OF AIRPORTS SO,000 LOS ANGELES DEPARTMENT OF MATER AND POWER SO,799,000 SO,799,000 SO,799,000 SO,799,000 TAX ALLOCATION BONDS REDEVELOPMENT PARAMOUNT HOUSING AUTHORITY PARAMOUNT HOUSING AUTHORITY PARAMOUNT HOUSING AUTHORITY POMONA PUBLIC FINANCING AUTHORITY COMPUNITY SEDEVELOPMENT AGENCY SO,000,000 TAX ALLOCATION BONDS REDEVELOPMENT POMONA PUBLIC FINANCING AUTHORITY COMPUNITY SEDEVELOPMENT AGENCY SO,000,000 TAX ALLOCATION BONDS REDEVELOPMENT POMONA PUBLIC FINANCING AUTHORITY COMPUNITY SEDEVELOPMENT AGENCY SO,000,000 TAX ALLOCATION BONDS REDEVELOPMENT POMONA PUBLIC FINANCING AUTHORITY COMPUNITY SEDEVELOPMENT AGENCY SO,000,000 TAX ALLOCATION BONDS REDEVELOPMENT POMONA PUBLIC FINANCING AUTHORITY COMPUNITY SED	LANCASTER REDEVELOPMENT AGENCY	16,000,000	11,000,000		
LOCAL GOVERNMENT FINANCE AUTHORITY (LOS ANGELES COMMUNITY REDAY 12 5,000,000 5,000,000 OTHER BONDS REDEVELOPMENT LOCAL GOVERNMENT FINANCE AUTHORITY (LOS ANGELES COMMUNITY REDAY 12 65,496,150 65,496,150 OTHER BONDS REDEVELOPMENT LOS ANGELES COMMUNITY REDEVELOPMENT AGENCY 52,000,000 52,000,000 CONDUIT REVENUE BONDS MULTIFAMILY HOUSING LOS ANGELES CONVENTION AND EXHIBITION CENTER AUTHORITY 350,000,000 310,000,000 CERTIFICATES OF PARTICIPATION CONVENTION CENTER AUTHORITY 350,000,000 BRITEPRISE REVENUE BONDS AIRPORT LOS ANGELES DEPARTMENT OF AIRPORTS 82,230,000 82,230,000 ENTERPRISE REVENUE BONDS AIRPORT LOS ANGELES DEPARTMENT OF AIRPORTS 123,275,000 123,275,000 ENTERPRISE REVENUE BONDS AIRPORT LOS ANGELES DEPARTMENT OF AIRPORTS 42,465,000 42,465,000 ENTERPRISE REVENUE BONDS AIRPORT LOS ANGELES DEPARTMENT OF MATER AND POWER 36,965,000 36,965,000 ENTERPRISE REVENUE BONDS AIRPORT LOS ANGELES DEPARTMENT OF MATER AND POWER 85,795,000 85,795,000 ENTERPRISE REVENUE BONDS REDEVELOPMENT MONTEBELLO COMMUNITY REDEVELOPMENT AGENCY 16,350,000 16,350,000 TAX ALLOCATION BONDS REDEVELOPMENT MONTEBELLO COMMUNITY REDEVELOPMENT AGENCY 16,350,000 16,350,000 TAX ALLOCATION BONDS REDEVELOPMENT PARAMOUNT HOUSING AUTHORITY 28,500,000 28,500,000 CONDUIT REVENUE BONDS MULTIFAMILY HOUSING POMONA PUBLIC FINANCING AUTHORITY 40,000,000 13,400,000 TAX ALLOCATION BONDS REDEVELOPMENT POMONA PUBLIC FINANCING AUTHORITY 47,585,000 71,585,000 THER BONDS TAX ALLOCATION BONDS REDEVELOPMENT POMONA PUBLIC FINANCING AUTHORITY 47,585,000 71,585,000 THER BONDS TAX ALLOCATION BONDS REDEVELOPMENT POMONA PUBLIC FINANCING AUTHORITY 47,585,000 71,585,000 THER BONDS TAX ALLOCATION BONDS REDEVELOPMENT POMONA PUBLIC FINANCING AUTHORITY 47,585,000 71,585,000 THER BONDS TAX ALLOCATION BONDS REDEVELOPMENT POMONA PUBLIC FINANCING AUTHORITY 47,585,000 71,585,000 THER BONDS TAX ALLOCATION BONDS REDEVELOPMENT POMONA PUBLIC FINANCING AUTHORITY 47,585,000 71,585,000 THER BONDS TAX ALLOCATION BONDS REDEVELOPMENT POMONA PUBLIC FINANCING AUTHORITY 47,585,000 71,585,000 THER BON	LANCASTER REDEVELOPMENT AGENCY	· ·	· · · · · ·		NEDE VEGO HEIII
LOCAL GOVERNMENT FINANCE AUTHORITY (LOS ANGELES COMMUNITY RODA) 2 LOS ANGELES COMMUNITY REDEVELOPMENT AGENCY 52,000,000 52,000,000 CONDUIT REVENUE BONDS MULTIFAMILY HOUSING CONVENTION AND EXHIBITION CENTER AUTHORITY 350,000,000 310,000,000 CERTIFICATES OF PARTICIPATION CONVENTION CENTER AUTHORITY TRANSPORTATION COMMISSION 174,303,858 174,303,858 LIMITED TAX OBLIGATION BONDS PUBLIC TRANSIT LOS ANGELES DEPARTMENT OF AIRPORTS 82,230,000 82,230,000 ENTERPRISE REVENUE BONDS AIRPORT LOS ANGELES DEPARTMENT OF AIRPORTS 123,275,000 123,275,000 ENTERPRISE REVENUE BONDS AIRPORT LOS ANGELES DEPARTMENT OF AIRPORTS 42,465,000 42,465,000 ENTERPRISE REVENUE BONDS AIRPORT LOS ANGELES DEPARTMENT OF MATER AND POWER 36,965,000 36,965,000 ENTERPRISE REVENUE BONDS AIRPORT LOS ANGELES DEPARTMENT OF MATER AND POWER 85,795,000 85,795,000 ENTERPRISE REVENUE BONDS AIRPORT MONTEBELLO COMMUNITY REDEVELOPMENT AGENCY 8,535,000 16,350,000 TAX ALLOCATION BONDS REDEVELOPMENT MONTEBELLO COMMUNITY REDEVELOPMENT AGENCY 16,350,000 16,350,000 TAX ALLOCATION BONDS REDEVELOPMENT PARAMOUNT HOUSING AUTHORITY 28,500,000 28,500,000 CONDUIT REVENUE BONDS REDEVELOPMENT PARAMOUNT HOUSING AUTHORITY 28,500,000 28,500,000 CONDUIT REVENUE BONDS REDEVELOPMENT POMONA PUBLIC FINANCING AUTHORITY 17,585,000 71,585,000 BOND ANTICIPATION NOTES REDEVELOPMENT POMONA PUBLIC FINANCING AUTHORITY 17,585,000 71,585,000 THER BONDS REDEVELOPMENT POMONA PUBLIC FINANCING AUTHORITY 17,585,000 71,585,000 THER BONDS REDEVELOPMENT POMONA PUBLIC FINANCING AUTHORITY 17,585,000 71,585,000 THER BONDS REDEVELOPMENT POMONA PUBLIC FINANCING AUTHORITY 17,585,000 THER BONDS REDEVELOPMENT POMONA PUBLIC FINANCING AUTHORITY 17,585,000 THER BONDS THE CAPITAL IMPROVEMENTS POMONA PUBLIC FINANCING AUTHORITY 17,585,000 THER BONDS THE CAPITAL IMPROVEMENTS POMONA PUBLIC FINANCING AUTHORITY 17,585,000 THER BONDS THE CAPITAL IMPROVEMENTS POMONA PUBLIC FINANCING AUTHORITY 17,585,000 THER BONDS THE CAPITAL IMPROVEMENTS POMONA PUBLIC FINANCING AUTHORITY 18,585,000 THE CAPITAL IMPROVEMENTS POMONA PUBLIC FIN			• •		KEDE VEGO BENT
LOCAL GOVERNMENT FINANCE AUTHORITY (LOS ANGELES COMMUNITY REDAY 2,000,000 52,000,000 CONDUIT REVENUE BONDS MULTIFAMILY HOUSING LOS ANGELES COMMUNITY REDEVELOPMENT AGENCY 52,000,000 52,000,000 CONDUIT REVENUE BONDS MULTIFAMILY HOUSING LOS ANGELES CONVENTION AND EXHIBITION CENTER AUTHORITY 350,000,000 310,000,000 CERTIFICATES OF PARTICIPATION CONVENTION CENTER AUTHORITY 350,000,000 82,230,000 82,230,000 82,230,000 82,230,000 82,230,000 82,230,000 ENTERPRISE REVENUE BONDS AIRPORT LOS ANGELES DEPARTMENT OF AIRPORTS 123,275,000 123,275,000 ENTERPRISE REVENUE BONDS AIRPORT LOS ANGELES DEPARTMENT OF AIRPORTS 42,465,000 42,465,000 ENTERPRISE REVENUE BONDS AIRPORT LOS ANGELES DEPARTMENT OF MATER AND POWER 36,965,000 36,965,000 ENTERPRISE REVENUE BONDS AIRPORT MONTEBELLO COMMUNITY REDEVELOPMENT AGENCY 8,535,000 85,795,000 ENTERPRISE REVENUE BONDS REDEVELOPMENT MONTEBELLO COMMUNITY REDEVELOPMENT AGENCY 16,350,000 16,350,000 TAX ALLOCATION BONDS REDEVELOPMENT PARAMOUNT HOUSING AUTHORITY 17,600,000 1,206,577 OTHER BONDS REDEVELOPMENT PARAMOUNT HOUSING AUTHORITY 28,500,000 29,930,385 TAX ALLOCATION BONDS REDEVELOPMENT POMONA PUBLIC FINANCING AUTHORITY 40,000,000 13,400,000 OTHER BONDS REDEVELOPMENT POMONA PUBLIC FINANCING AUTHORITY 71,585,000 T1,585,000 BOND ANTICIPATION NOTES POMONA PUBLIC FINANCING AUTHORITY 71,585,000 T1,590,000 OTHER BONDS REDEVELOPMENT POMONA PUBLIC FINANCING AUTHORITY 71,585,000 T1,590,000 OTHER BONDS REDEVELOPMENT POMONA PUBLIC FINANCING AUTHORITY 71,585,000 T1,590,000 OTHER BONDS REDEVELOPMENT POMONA PUBLIC FINANCING AUTHORITY 71,585,000 T1,590,000 OTHER BONDS OTHER CAPITAL IMPROVEMENTS POMONA PUBLIC FINANCING AUTHORITY 71,585,000 T1,590,000 OTHER BONDS REDEVELOPMENT POMONA PUBLIC FINANCING AUTHORITY 71,585,000 T1,590,000 OTHER BONDS REDEVELOPMENT POMONA PUBLIC FINANCING AUTHORITY 71,585,000 T1,590,000 OTHER BONDS REDEVELOPMENT POMONA PUBLIC FINANCING AUTHORITY 71,585,000 T1,590,000 OTHER BONDS REDEVELOPMENT POMONA REDEVELOPMENT AGENCY 885,000 T1,590,000 OTHER BONDS REDEVELOPMENT REDEVELOPMENT AGENCY	COMMUNITY RDA) 12	5,000,000	5,000,000	OTHER BONDS	PEDEVEL OPNENT
LOS ANGELES COMMUNITY REDEVELOPMENT AGENCY 52,000,000 52,000,000 CONDUIT REVENUE BONDS MULTIFAMILY HOUSING CONVENTION AND EXHIBITION CENTER AUTHORITY 350,000,000 310,000,000 CERTIFICATES OF PARTICIPATION CONVENTION CONVENTION CONTENT LOS ANGELES COUNTY TRANSPORTATION COMMISSION 174,303,858 174,303,858 174,303,858 174,303,858 174,303,858 LIHITED TAX OBLIGATION BONDS PUBLIC TRANSIT LOS ANGELES DEPARTMENT OF AIRPORTS LOS ANGELES DEPARTMENT OF AIRPORTS LOS ANGELES DEPARTMENT OF AIRPORTS LOS ANGELES DEPARTMENT OF HAIRPORTS LOS ANGELES DEPARTMENT OF WAITER AND POWER 36,965,000 36,965,000 36,965,000 42,465,000 42,465,000 42,465,000 ENTERPRISE REVENUE BONDS AIRPORT LOS ANGELES DEPARTMENT OF MATER AND POWER 36,965,000 36,965,000 36,965,000 ENTERPRISE REVENUE BONDS MATER SUPPLY/DISTRIBUTION MONTEBELLO COMMUNITY REDEVELOPMENT AGENCY B,535,000 85,795,000 ENTERPRISE REVENUE BONDS POWER GENERATION/TRANSMISSION TAX ALLOCATION BONDS REDEVELOPMENT MONTEBELLO COMMUNITY REDEVELOPMENT AGENCY PARAMOUNT HOUSING AUTHORITY 17,600,000 1,206,577 OTHER BONDS REDEVELOPMENT PARAMOUNT HOUSING AUTHORITY 28,500,000 28,500,000 CONDUIT REVENUE BONDS MULTIFAMILY HOUSING MULTIFAMILY HOUSING MILTIPAMILY HOUSI		•	•		KEDE 4 E EN INCHI
LOS ANGELES COMMUNITY REDEVELOPMENT AGENCY 52,000,000 52,000,000 52,000,000 CONDUIT REVENUE BONDS MULTIFAMILY HOUSING CONVENTION CENTER AUTHORITY LOS ANGELES COUNTY TRANSPORTATION COMMISSION 174,303,858 174,303,858 174,303,858 174,303,858 LIHITED TAX OBLIGATION BONDS PUBLIC TRANSIT LOS ANGELES DEPARTMENT OF AIRPORTS 82,230,000 82,230,000 82,230,000 82,230,000 ENTERPRISE REVENUE BONDS AIRPORT LOS ANGELES DEPARTMENT OF AIRPORTS 123,275,000 LOS ANGELES DEPARTMENT OF AIRPORTS LOS ANGELES DEPARTMENT OF MATER AND POWER 85,795,000 AGENTERPRISE REVENUE BONDS AIRPORT LOS ANGELES DEPARTMENT OF MATER AND POWER 85,795,000 AGENTERPRISE REVENUE BONDS MATER SUPPLY/DISTRIBUTION MONTEBELLO COMMUNITY REDEVELOPMENT AGENCY B,535,000 AS,535,000 AS,535,000 TAX ALLOCATION BONDS REDEVELOPMENT MONTEBELLO COMMUNITY REDEVELOPMENT AGENCY PARAMOUNT HOUSING AUTHORITY 28,500,000 28,500,000 CONDUIT REVENUE BONDS MULTIFAMILY HOUSING PUBLIC FINANCING AUTHORITY 40,000,000 13,400,000 TAX ALLOCATION BONDS REDEVELOPMENT POMONA PUBLIC FINANCING AUTHORITY 40,000,000 TAY ALLOCATION BONDS REDEVELOPMENT POMONA PUBLIC FINANCING AUTHORITY 40,000,000 TAY ALLOCATION BONDS REDEVELOPMENT TI,585,000 TAX ALLOCATION BONDS REDEVELOPMENT POMONA PUBLIC FINANCING AUTHORITY 40,000,000 TAY ALLOCATION BONDS REDEVELOPMENT POMONA PUBLIC FINANCING AUTHORITY 40,000,000 TAY ALLOCATION BONDS REDEVELOPMENT TI,585,000 TAX ALLOCATION BONDS REDEVELOPMENT POMONA PUBLIC FINANCING AUTHORITY 40,000,000 TAY ALLOCATION BONDS REDEVELOPMENT POMONA PUBLIC FINANCING AUTHORITY 40,000,000 TAY ALLOCATION BONDS REDEVELOPMENT POMONA PUBLIC FINANCING AUTHORITY 40,000,000 TAY ALLOCATION BONDS REDEVELOPMENT TI,585,000 TAX ALLOCATION BONDS REDEVELOPMENT TI,585,0	COMMUNITY RDA) 12	65,496,150	65,496,150	OTHER BONDS	REDEVELOPMENT
LOS ANGELES CONVENTION AND EXHIBITION CENTER AUTHORITY JSO,000,000 J10,000,000 J10,000,000 LIMITED TAX OBLIGATION BONDS PUBLIC TRANSIT LOS ANGELES DEPARTMENT OF AIRPORTS LOS ANGELES DEPARTMENT OF MATER AND POWER JCO ANGELES DEPARTMENT OF WATER AND POWER JCO ANGELES DEPARTMENT OF AIRPORTS AIRPORT LIMITED TAX OBLIGATION BONDS JCO ANGELES DEPARTMENT OF WATER AND POWER JCO ANGELES DEPARTMENT OF AIRPORTS AIRPORT JCO ANGELES DEPARTMENT OF WATER AND POWER JCO ANGELES DEPARTMENT OF AIRPORTS JCO ANGELES DEPARTMENT OF AIRPORTS AIRPORT LOS ANGELES DEPARTMENT OF AIRPORTS AIRPORT JCO ANGELES DEPARTMENT OF AIRPORTS AIRPORT JCO ANGELES DEPARTMENT OF AIRPORTS AIRPORT JCO ANGELES DEPARTMENT OF A	LOS ANGELES COMMUNITY REDEVELOPMENT AGENCY	52,000,000	•		
LOS ANGELES COUNTY TRANSPORTATION COMMISSION 174,303,858 174,303,858 LIMITED TAX OBLIGATION BONDS PUBLIC TRANSIT LOS ANGELES DEPARTMENT OF AIRPORTS 82,230,000 82,230,000 ENTERPRISE REVENUE BONDS AIRPORT LOS ANGELES DEPARTMENT OF AIRPORTS 123,275,000 123,275,000 ENTERPRISE REVENUE BONDS AIRPORT LOS ANGELES DEPARTMENT OF AIRPORTS 42,465,000 42,465,000 ENTERPRISE REVENUE BONDS AIRPORT LOS ANGELES DEPARTMENT OF MATER AND POWER 36,965,000 85,795,000 ENTERPRISE REVENUE BONDS MATER SUPPLY/DISTRIBUTION MONTEBELLO COMMUNITY REDEVELOPMENT AGENCY 8,535,000 8,535,000 TAX ALLOCATION BONDS REDEVELOPMENT MONTEBELLO COMMUNITY REDEVELOPMENT AGENCY 16,350,000 16,350,000 TAX ALLOCATION BONDS REDEVELOPMENT PARAMOUNT HOUSING AUTHORITY 28,500,000 28,500,000 CONDUIT REVENUE BONDS REDEVELOPMENT PARAMOUNT HOUSING AUTHORITY 28,500,000 28,500,000 CONDUIT REVENUE BONDS REDEVELOPMENT POMONA PUBLIC FINANCING AUTHORITY 17,585,000 TAX ALLOCATION BONDS REDEVELOPMENT POMONA PUBLIC FINANCING AUTHORITY 17,585,000 TAX,500,000 TAX ALLOCATION BONDS REDEVELOPMENT POMONA PUBLIC FINANCING AUTHORITY 17,585,000 TAX,500,000 TAX ALLOCATION BONDS REDEVELOPMENT POMONA PUBLIC FINANCING AUTHORITY 17,585,000 TAX,500,000 TAX ALLOCATION BONDS REDEVELOPMENT POMONA PUBLIC FINANCING AUTHORITY 17,585,000 TAX,500,000 TAX ALLOCATION BONDS REDEVELOPMENT POMONA PUBLIC FINANCING AUTHORITY 17,585,000 TAX,500,000 TAX ALLOCATION BONDS REDEVELOPMENT POMONA PUBLIC FINANCING AUTHORITY 17,585,000 TAX,500,000 TAX ALLOCATION BONDS REDEVELOPMENT POMONA PUBLIC FINANCING AUTHORITY 17,585,000 TAX,500,000 TAX ALLOCATION BONDS REDEVELOPMENT POMONA PUBLIC FINANCING AUTHORITY 17,585,000 TAX,500,000 TAX ALLOCATION BONDS REDEVELOPMENT POMONA PUBLIC FINANCING AUTHORITY 17,585,000 TAX,500,000 TAX ALLOCATION BONDS REDEVELOPMENT POMONA PUBLIC FINANCING AUTHORITY 17,585,000 TAX,500,000 TAX ALLOCATION BONDS REDEVELOPMENT POMONA PUBLIC FINANCING AUTHORITY 17,585,000 TAX,500,000 TAX ALLOCATION BONDS REDEVELOPMENT POMONA PUBLIC FINANCING AUTHORITY 18,000,000 TAX ALLOCATION BONDS REDEVELOPMENT POMONA	LOS ANGELES CONVENTION AND EXHIBITION CENTER		. ,		(ISELTI) STEEL HOOSTRU
LOS ANGELES COUNTY TRANSPORTATION COMMISSION 174,303,858 174,303,000 174,804,	AUTHORITY	350,000,000	310,000,000	CERTIFICATES OF PARTICIPATION	CONVENTION CENTER
LOS ANGELES DEPARTMENT OF AIRPORTS LOS ANGELES DEPARTMENT OF AIRPORTS 123,275,000	LOS ANGELES COUNTY TRANSPORTATION COMMISSION	174,303,858	174,303,858		
LOS ANGELES DEPARTMENT OF AIRPORTS LOS ANGELES DEPARTMENT OF AIRPORTS LOS ANGELES DEPARTMENT OF AIRPORTS LOS ANGELES DEPARTMENT OF MATER AND POWER LOS ANGELES DEPARTMENT OF WATER AND POWER LOS ANGELES DEPARTMENT OF AIRPORTS AIRPORT LOS ANGELES DEPAR	LOS ANGELES DEPARTMENT OF AIRPORTS	82,230,000			
LOS ANGELES DEPARTMENT OF AIRPORTS 42,465,000 42,465,000 56,965,000 56,965,000 42,465,000 ENTERPRISE REVENUE BONDS AIRPORT LOS ANGELES DEPARTMENT OF MATER AND POWER 85,795,000 85,795,000 ENTERPRISE REVENUE BONDS MATER SUPPLY/DISTRIBUTION ENTERPRISE REVENUE BONDS POWER GENERATION/TRANSMISSION MONTEBELLO COMMUNITY REDEVELOPMENT AGENCY MONTEBELLO COMMUNITY REDEVELOPMENT AGENCY PARAMOUNT HOUSING AUTHORITY PARAMOUNT HOUSING AUTHORITY PARAMOUNT HOUSING AUTHORITY POMONA PUBLIC FINANCING BOTOMENT ACCRUCY POMONA PUBLIC FINANCING PUBLIC FINANCING PUBLIC PUBLI	LOS ANGELES DEPARTMENT OF AIRPORTS	123,275,000	123,275,000		
LOS ANGELES DEPARTMENT OF WATER AND POWER 36,965,000 36,965,000 ENTERPRISE REVENUE BONDS WATER SUPPLY/DISTRIBUTION LOS ANGELES DEPARTMENT OF WATER AND POWER 85,795,000 85,795,000 ENTERPRISE REVENUE BONDS POWER GENERATION/TRANSMISSION MONTEBELLO COMMUNITY REDEVELOPMENT AGENCY 8,535,000 8,535,000 TAX ALLOCATION BONDS REDEVELOPMENT MONTEBELLO COMMUNITY REDEVELOPMENT AGENCY 16,350,000 16,350,000 TAX ALLOCATION BONDS REDEVELOPMENT PALMDALE CIVIC AUTHORITY 17,600,000 1,206,577 OTHER BONDS REDEVELOPMENT PARAMOUNT HOUSING AUTHORITY 28,500,000 28,500,000 CONDUIT REVENUE BONDS MULTIFAMILY HOUSING PICO RIVERA PUBLIC FINANCE AUTHORITY 40,000,000 13,400,000 OTHER BONDS REDEVELOPMENT POMONA PUBLIC FINANCING AUTHORITY 40,000,000 13,400,000 OTHER BONDS REDEVELOPMENT POMONA PUBLIC FINANCING AUTHORITY 67,295,000 67,295,000 OTHER NOTES MULTIPLE CAPITAL IMPROVEMENTS POMONA PUBLIC FINANCING AUTHORITY 67,295,000 67,295,000 OTHER BONDS OTHER CAPITAL IMPROVEMENTS POMONA PUBLIC FINANCING AUTHORITY 27,000,000 3,862,760 OTHER BONDS OTHER CAPITAL IMPROVEMENTS POMONA PUBLIC FINANCING AUTHORITY (ALHAMBRA RDA) 12 10,590,000 10,590,000 OTHER BONDS REDEVELOPMENT POMONA REDEVELOPMENT AGENCY 885,000 B85,000 TAX ALLOCATION BONDS REDEVELOPMENT REDEVELOPMENT AGENCY 885,000 B85,000 TAX ALLOCATION BONDS REDEVELOPMENT REDEVELOPMENT AGENCY 885,000 B85,000 TAX ALLOCATION BONDS REDEVELOPMENT	LOS ANGELES DEPARTMENT OF AIRPORTS	42,465,000			
LOS ANGELES DEPARTMENT OF WATER AND POWER 85,795,000 85,795,000 ENTERPRISE REVENUE BONDS POWER GENERATION/TRANSMISSION MONTEBELLO COMMUNITY REDEVELOPMENT AGENCY 8,535,000 8,535,000 TAX ALLOCATION BONDS REDEVELOPMENT MONTEBELLO COMMUNITY REDEVELOPMENT AGENCY 16,350,000 16,350,000 TAX ALLOCATION BONDS REDEVELOPMENT PALMDALE CIVIC AUTHORITY 17,600,000 1,206,577 OTHER BONDS REDEVELOPMENT PARAMOUNT HOUSING AUTHORITY 28,500,000 28,500,000 CONDUIT REVENUE BONDS MULTIFAMILY HOUSING PICO RIVERA PUBLIC FINANCING AUTHORITY 40,000,000 13,400,000 TAX ALLOCATION BONDS REDEVELOPMENT POMONA PUBLIC FINANCING AUTHORITY 40,000,000 13,400,000 TAX ALLOCATION BONDS REDEVELOPMENT POMONA PUBLIC FINANCING AUTHORITY 71,585,000 71,585,000 BOND ANTICIPATION NOTES MULTIPLE CAPITAL IMPROVEMENTS POMONA PUBLIC FINANCING AUTHORITY 67,295,000 67,295,000 THER NOTES MULTIPLE CAPITAL IMPROVEMENTS POMONA PUBLIC FINANCING AUTHORITY 27,000,000 3,862,760 OTHER BONDS OTHER CAPITAL IMPROVEMENTS POMONA PUBLIC FINANCING AUTHORITY 27,000,000 3,862,760 OTHER BONDS OTHER CAPITAL IMPROVEMENTS POMONA PUBLIC FINANCING AUTHORITY 27,000,000 10,590,000 OTHER BONDS REDEVELOPMENT POMONA PUBLIC FINANCING AUTHORITY 27,000,000 10,590,000 OTHER BONDS REDEVELOPMENT SERVENCE PEDEVELOPMENT AGENCY 885,000 885,000 TAX ALLOCATION BONDS REDEVELOPMENT	LOS ANGELES DEPARTMENT OF WATER AND POWER	36,965,000	36,965,000		***************************************
MONTEBELLO COMMUNITY REDEVELOPMENT AGENCY MONTEBELLO COMMUNITY REDEVELOPMENT AGENCY MONTEBELLO COMMUNITY REDEVELOPMENT AGENCY MONTEBELLO COMMUNITY REDEVELOPMENT AGENCY PALMDALE CIVIC AUTHORITY 17,600,000 1,206,577 OTHER BONDS REDEVELOPMENT 17,600,000 1,206,577 OTHER BONDS REDEVELOPMENT PARAMOUNT HOUSING AUTHORITY 28,500,000 28,500,000 28,500,000 CONDUIT REVENUE BONDS MULTIFAMILY HOUSING PICO RIVERA PUBLIC FINANCE AUTHORITY 40,000,000 13,400,000 OTHER BONDS REDEVELOPMENT POMONA PUBLIC FINANCING AUTHORITY 71,585,000 71,585,000 MULTIPLE CAPITAL IMPROVEMENTS POMONA PUBLIC FINANCING AUTHORITY 67,295,000 67,295,000 OTHER NOTES MULTIPLE CAPITAL IMPROVEMENTS POMONA PUBLIC FINANCING AUTHORITY 27,000,000 3,862,760 OTHER BONDS OTHER BONDS OTHER CAPITAL IMPROVEMENTS POMONA PUBLIC FINANCING AUTHORITY POMONA PUBLIC FIN	LOS ANGELES DEPARTMENT OF WATER AND POWER	85,795,000		ENTERPRISE REVENUE BONDS	
MONTEBELLO COMMUNITY REDEVELOPMENT AGENCY 16,350,000 16,350,000 1,206,577 OTHER BONDS REDEVELOPMENT 17,600,000 1,206,577 OTHER BONDS REDEVELOPMENT PARAMOUNT HOUSING AUTHORITY 28,500,000 28,500,000 28,500,000 CONDUIT REVENUE BONDS MULTIFAMILY HOUSING PICO RIVERA PUBLIC FINANCE AUTHORITY 40,000,000 13,400,000 OTHER BONDS REDEVELOPMENT POMONA PUBLIC FINANCING AUTHORITY 71,585,000 71,585,000 BOND ANTICIPATION NOTES MULTIPLE CAPITAL IMPROVEMENTS POMONA PUBLIC FINANCING AUTHORITY 71,500,000 71,5	MONTEBELLO COMMUNITY REDEVELOPMENT AGENCY	8,535,000	8,535,000	TAX ALLOCATION BONDS	
PALMDALE CIVIC AUTHORITY 17,600,000 1,206,577 OTHER BONDS REDEVELOPMENT 28,500,000 28,500,000 CONDUIT REVENUE BONDS MULTIFAMILY HOUSING PICO RIVERA PUBLIC FINANCE AUTHORITY 63,245,000 29,930,385 TAX ALLOCATION BONDS REDEVELOPMENT POMONA PUBLIC FINANCING AUTHORITY 71,585,000 71,585,000 71,585,000 80ND ANTICIPATION NOTES MULTIPLE CAPITAL IMPROVEMENTS POMONA PUBLIC FINANCING AUTHORITY 71,585,000 67,295,000 67,295,000 71,585,0	MONTEBELLO COMMUNITY REDEVELOPMENT AGENCY	16,350,000			
PARAMOUNT HOUSING AUTHORITY 28,500,000 28,500,000 CONDUIT REVENUE BONDS MULTIFAMILY HOUSING PICO RIVERA PUBLIC FINANCE AUTHORITY 63,245,000 29,930,385 TAX ALLOCATION BONDS REDEVELOPMENT POMONA PUBLIC FINANCING AUTHORITY 71,585,000 71,585,000 BOND ANTICIPATION NOTES MULTIPLE CAPITAL IMPROVEMENTS POMONA PUBLIC FINANCING AUTHORITY 67,295,000 67,295,000 FORMA PUBLIC FINANCING AUTHORITY 77,000,000 78,662,760 THER BONDS OTHER BONDS OTHER CAPITAL IMPROVEMENTS POMONA PUBLIC FINANCING AUTHORITY 77,000,000 77,000,000 77,000,000 77,000,000	PALMDALE CIVIC AUTHORITY	17,600,000			
PICO RIVERA PUBLIC FINANCE AUTHORITY 63,245,000 29,930,385 TAX ALLOCATION BONDS REDEVELOPMENT POMONA PUBLIC FINANCING AUTHORITY 71,585,000 POMONA PUBLIC FINANCING AUTHORITY POMONA PUBLIC FINANCING AUTHORITY (ALHAMBRA RDA) POMONA	PARAMOUNT HOUSING AUTHORITY	28,500,000			
POMONA PUBLIC FINANCING AUTHORITY POMONA PUBLIC FINANCING AUTHORITY (ALHAMBRA RDA) 12 10,590,000 13,400,000 BOND ANTICIPATION NOTES MULTIPLE CAPITAL IMPROVEMENTS OTHER BONDS REDEVELOPMENT POMONA REDEVELOPMENT AGENCY 885,000 885,000 TAX ALLOCATION BONDS REDEVELOPMENT	PICO RIVERA PUBLIC FINANCE AUTHORITY	63,245,000	•		
POMONA PUBLIC FINANCING AUTHORITY POMONA PUBLIC FINANCING AUTHORITY (ALHAMBRA RDA) 12 10,590,000 10,590,000 10,590,000 10,590,000 TAX ALLOCATION BONDS REDEVELOPMENT SANTA FE SPRINGS REDEVELOPMENT ACENCY 10,500,000 10,500,000 TAX ALLOCATION BONDS REDEVELOPMENT	POMONA PUBLIC FINANCING AUTHORITY	40,000,000	•	OTHER BONDS	
POMONA PUBLIC FINANCING AUTHORITY 67,295,000 67,295,000 OTHER NOTES MULTIPLE CAPITAL IMPROVEMENTS POMONA PUBLIC FINANCING AUTHORITY 27,000,000 3,862,760 OTHER BONDS OTHER CAPITAL IMPROVEMENTS POMONA PUBLIC FINANCING AUTHORITY (ALHAMBRA RDA) ¹² 10,590,000 10,590,000 OTHER BONDS REDEVELOPMENT POMONA REDEVELOPMENT AGENCY 885,000 885,000 TAX ALLOCATION BONDS REDEVELOPMENT	POMONA PUBLIC FINANCING AUTHORITY	71,585,000	- •	BOND ANTICIPATION NOTES	
POMONA PUBLIC FINANCING AUTHORITY 27,000,000 3,862,760 OTHER BONDS OTHER CAPITAL IMPROVEMENTS POMONA PUBLIC FINANCING AUTHORITY (ALHAMBRA RDA) 12 10,590,000 10,590,000 OTHER BONDS REDEVELOPMENT POMONA REDEVELOPMENT AGENCY 885,000 885,000 TAX ALLOCATION BONDS REDEVELOPMENT	POMONA PUBLIC FINANCING AUTHORITY	67,295,000			
POMONA PUBLIC FINANCING AUTHORITY (ALHAMBRA RDA) 12 10,590,000 10,590,000 OTHER BONDS REDEVELOPMENT POMONA REDEVELOPMENT AGENCY 885,000 885,000 TAX ALLOCATION BONDS REDEVELOPMENT	POMONA PUBLIC FINANCING AUTHORITY				
POMONA REDEVELOPMENT AGENCY 885,000 885,000 TAX ALLOCATION BONDS REDEVELOPMENT	POMONA PUBLIC FINANCING AUTHORITY (ALHAMBRA RDA) 12	• •	• •		
SANTA FE SPRINCS PERSON ACCION ACCION F CON CON			• •		
	SANTA FE SPRINGS REDEVELOPMENT AGENCY	5,000,000	5,000,000	TAX ALLOCATION BONDS	REDEVELOPMENT

ISSUER	AMOUNT ISSUED(\$) 1	REFUNDING AMOUNT(\$)	TYPE OF DEBT	PURPOSE OF DEBT
SOUTH GATE PUBLIC FINANCING AUTHORITY	26,665,000	21,625,000	TAX ALLOCATION BONDS	REDEVELOPMENT
TORRANCE REDEVELOPMENT AGENCY	32,000,000	29,458,800	TAX ALLOCATION BONDS	REDEVELOPMENT
MARIN COUNTY				
TIBURON	840,000	840,000	SPECIAL ASSESSMENT BONDS	STREET CONSTRUCTION
MENDOCINO CONTITY		•		
MENDOCINO COUNTY MENDOCINO COUNTY	11 005 000	44 007 000		
PERDOCINO COOKII	11,905,000	11,905,000	CERTIFICATES OF PARTICIPATION	MULTIPLE CAPITAL IMPROVEMENTS
MERCED COUNTY				
MERCED	3,960,000	3,960,000	CONDUIT REVENUE BONDS	INDUSTRIAL DEVELOPMENT
SANTA NELLA COUNTY WATER DISTRICT	4,641,000	4,641,000	SPECIAL ASSESSMENT BONDS	INDUSTRIAL DEVELOPMENT MULTIPLE CAPITAL IMPROVEMENTS
	, .,	.,,	or Editie Madedoniem Bones	MOCITY E CAPTIAL IMPROVEMENTS
MONTEREY COUNTY				
SALINAS UNION HIGH SCHOOL DISTRICT	3,690,000	3,690,000	CERTIFICATES OF PARTICIPATION	MULTIPLE EDUCATIONAL USES
NEVADA COUNTY				
GRASS VALLEY	5,010,000	5,010,000	SPECIAL ASSESSMENT BONDS	MULTIPLE CAPITAL IMPROVEMENTS
NEVADA JOINT UNION HIGH SCHOOL DISTRICT	4,990,000	500,000	CERTIFICATES OF PARTICIPATION	MULTIPLE EDUCATIONAL USES
ORANGE COUNTY				
ANAHEIM	3,700,000	3,700,000	REVENUE ANTICIPATION NOTES	WATER SUPPLY/DISTRIBUTION
ANAHEIM	21,000,000	21,000,000	COMMERCIAL PAPER	POWER GENERATION/TRANSMISSION
ANAHEIM	39,295,000	39,295,000	CERTIFICATES OF PARTICIPATION	PARKING
HUNTINGTON BEACH	16,000,000	16,000,000	CONDUIT REVENUE BONDS	MULTIFAMILY HOUSING
IRVINE CHILD CARE PROJECT JOINT POWERS AUTHORITY	1,570,000	184,233	ENTERPRISE REVENUE BONDS	OTHER
LOCAL GOVERNMENT FINANCE AUTHORITY (FULLERTON RDA)	4,100,000	4,100,000	PUBLIC LEASE REVENUE BONDS	PARKING
ORANGE COUNTY CFD NO 86-1	42,360,000	42,360,000	LIMITED TAX OBLIGATION BONDS	MULTIPLE CAPITAL IMPROVEMENTS
SADDLEBACK COMMUNITY COLLEGE DISTRICT	22,485,000	19,701,283	CERTIFICATES OF PARTICIPATION	COLLEGE/UNIVERSITY FACILITY
SANTA ANA COMMUNITY REDEVELOPMENT AGENCY	70,000,000	70,000,000	TAX ALLOCATION BONDS	REDEVELOPMENT
SANTA ANA COMMUNITY REDEVELOPMENT AGENCY	15,425,000	15,425,000	TAX ALLOCATION BONDS	REDEVELOPMENT

<u>ISSUER</u>	AMOUNT Issued(\$)	REFUNDING AMOUNT(\$)	TYPE OF DEBT	PURPOSE OF DEBT
SANTA ANA COMMUNITY REDEVELOPMENT AGENCY	14,735,000	14,735,000	TAX ALLOCATION BONDS	REDEVELOPMENT
SANTA ANA COMMUNITY REDEVELOPMENT AGENCY	21,000,000	21,000,000	TAX ALLOCATION BONDS	
SANTA ANA COMMUNITY REDEVELOPMENT AGENCY	8,985,000	8,985,000	TAX ALLOCATION BONDS	
TRABUCO CANYON WATER DISTRICT	2,225,000	2,225,000	SPECIAL ASSESSMENT BONDS	
YORBA LINDA	3,770,000	3,770,000	SPECIAL ASSESSMENT BONDS	
YORBA LINDA REDEVELOPMENT AGENCY	39,875,000	21,616,690	TAX ALLOCATION BONDS	
PLACER COUNTY				
LINCOLN REDEVELOPMENT AGENCY	3,465,000	3,465,000	TAX ALLOCATION BONDS	REDEVELOPMENT
LOCAL GOVERNMENT FINANCE AUTHORITY (LINCOLN RDA) 12	3,465,000	3,465,000	TAX ALLOCATION BONDS	REDEVELOPMENT
LOCAL GOVERNMENT FINANCE AUTHORITY (ROSEVILLE) 12	17,240,000	16,573,675	PUBLIC LEASE REVENUE BONDS	MULTIPLE CAPITAL IMPROVEMENTS
ROSEVILLE FINANCE AUTHORITY	28,000,000	3,761,000	PUBLIC LEASE REVENUE BONDS	MULTIPLE HEALTH CARE PURPOSES
RIVERSIDE COUNTY				
BANNING	3,740,000	2,407,288	CERTIFICATES OF PARTICIPATION	WASTEWATER COLLECTION/TREATMENT
COACHELLA REDEVELOPMENT AGENCY	1,635,000	1,078,125	TAX ALLOCATION BONDS	REDEVELOPMENT
COACHELLA REDEVELOPMENT AGENCY	3,195,000	2,450,344	TAX ALLOCATION BONDS	REDEVELOPMENT
COACHELLA SANITARY DISTRICT	3,910,000	2,260,100	CERTIFICATES OF PARTICIPATION	WASTEWATER COLLECTION/TREATMENT
CORONA CFD NO 86-2	27,000,000	13,184,900	LIMITED TAX OBLIGATION BONDS	MULTIPLE CAPITAL IMPROVEMENTS
CORONA REDEVELOPMENT AGENCY	4,600,000	4,600,000	LIMITED TAX OBLIGATION BONDS	REDEVELOPMENT
MURRIETA VALLEY UNIFIED SCHOOL DISTRICT	8,025,000	2,400,000	CERTIFICATES OF PARTICIPATION	MULTIPLE EDUCATIONAL USES
NORCO REDEVELOPMENT AGENCY	22,000,000	11,465,000	TAX ALLOCATION BONDS	REDEVELOPMENT
PALM SPRINGS	18,073,402	15,000,000	CERTIFICATES OF PARTICIPATION	WASTEWATER COLLECTION/TREATMENT
POMONA PUBLIC FINANCING AUTHORITY (CORONA RDA)	10,550,000	10,550,000	OTHER NOTES	REDEVELOPMENT
POMONA PUBLIC FINANCING AUTHORITY (CORONA RDA) 12	4,600,000	4,600,000	LIMITED TAX OBLIGATION BONDS	REDEVELOPMENT
RANCHO CALIFORNIA WATER DISTRICT	2,120,000	2,120,000	SPECIAL ASSESSMENT BONDS	WASTEWATER COLLECTION/TREATMENT
RIVERSIDE	30,795,000	30,795,000	SPECIAL ASSESSMENT BONDS	MULTIPLE CAPITAL IMPROVEMENTS
RIVERSIDE COUNTY	14,720,000	14,720,000	CONDUIT REVENUE BONDS	SINGLE-FAMILY HOUSING
RIVERSIDE COUNTY HOUSING AUTHORITY	13,040,000	13,040,000	CONDUIT REVENUE BONDS	MULTIFAMILY HOUSING
RIVERSIDE COUNTY TRANSPORTATION COMMISSION	10,000,000	2,522,504	BOND ANTICIPATION NOTES	PUBLIC TRANSIT

ISSUER	AMOUNT ISSUED(\$)	REFUNDING 10 AMOUNT(\$)	TYPE OF DEBT	PURPOSE OF DEBT
SACRAMENTO COUNTY				
SACRAMENTO	38,446,534	513,326	SPECIAL ASSESSMENT BONDS	MULTIPLE CAPITAL IMPROVEMENTS
SACRAMENTO REDEVELOPMENT AGENCY	2,370,000	2,370,000	TAX ALLOCATION BONDS	REDEVELOPMENT
SACRAMENTO REDEVELOPMENT AGENCY	2,275,000	2,275,000	TAX ALLOCATION BONDS	REDEVELOPMENT
SACRAMENTO REDEVELOPMENT AGENCY	5,300,000	5,300,000	TAX ALLOCATION BONDS	REDEVELOPMENT
SAN BERNARDINO COUNTY				
BALDY MESA COUNTY WATER DISTRICT	8,292,572	8,292,572	SPECIAL ASSESSMENT BONDS	WATER SUPPLY/DISTRIBUTION
COLTON PUBLIC FINANCING AUTHORITY	34,285,000	20,830,000	TAX ALLOCATION BONDS	MULTIPLE CAPITAL IMPROVEMENTS
FONTANA	9,000,000	9,000,000	CONDUIT REVENUE BONDS	MULTIFAMILY HOUSING
FONTANA PUBLIC FINANCING AUTHORITY	40,000,000	40,000,000	OTHER NOTES	MULTIPLE CAPITAL IMPROVEMENTS
LOMA LINDA	3,845,000	3,845,000	CONDUIT REVENUE BONDS	MULTIFAMILY HOUSING
LOMA LINDA	121,870,000	121,870,000	CONDUIT REVENUE BONDS	HOSPITAL
ONTAR1O	18,000,000	3,900,000	SPECIAL ASSESSMENT BONDS	STREET CONSTRUCTION
REDLANDS REDEVELOPMENT AGENCY	7,030,000	4,143,800	PUBLIC LEASE REVENUE BONDS	MULTIPLE CAPITAL IMPROVEMENTS
SAN BERNARDINO	39,085,000	39,085,000	CONDUIT REVENUE BONDS	HOSPITAL
SAN BERNARDINO COUNTY	18,945,000	18,945,000	CONDUIT REVENUE BONDS	MULTIFAMILY HOUSING
SAN BERNARDING JOINT POWERS FINANCING AUTHORITY	15,890,000	9,007,717	TAX ALLOCATION BONDS	REDEVELOPMENT
SAN BERNARDING JOINT POWERS FINANCING AUTHORITY	10,215,000	8,921,758	PUBLIC LEASE REVENUE BONDS	PUBLIC BUILDING
SAN BERNARDINO REDEVELOPMENT AGENCY	34,034,745	32,924,993	CONDUIT REVENUE BONDS	SINGLE-FAMILY HOUSING
UPLAND COMMUNITY REDEVELOPMENT AGENCY	7,200,000	7,200,000	CONDUIT REVENUE BONDS	MULTIFAMILY HOUSING
UPLAND COMMUNITY REDEVELOPMENT AGENCY	7,775,000	7,775,000	CONDUIT REVENUE BONDS	MULTIFAMILY HOUSING
UPLAND COMMUNITY REDEVELOPMENT AGENCY	7,200,000	7,200,000	CONDUIT REVENUE BONDS	MULTIFAMILY HOUSING
SAN DIEGO COUNTY				
CHULA VISTA REDEVELOPMENT AGENCY	5,365,000	5,365,000	BOND ANTICIPATION NOTES	REDEVELOPMENT
LOCAL GOVERNMENT FINANCE AUTHORITY (ESCONDIDO CDC) 12	23,800,000	23,800,000	OTHER BONDS	MULTIPLE CAPITAL IMPROVEMENTS
PALOMAR POMERADO HOSPITAL DISTRICT	68,150,000	65,000,000	ENTERPRISE REVENUE BONDS	HOSPITAL
SAN DIEGO	4,150,000	4,150,000	CONDUIT REVENUE BONDS	MULTIFAMILY HOUSING
SAN DIEGO COUNTY	24,432,601	19,731,702	CERTIFICATES OF PARTICIPATION	MULTIPLE CAPITAL IMPROVEMENTS

CALIFORNIA DEBT COMMISSION

ISSUER	AMOUNT Issued(\$)	REFUNDING AMOUNT(\$)	TYPE OF DEBT	PURPOSE OF DEBT
SAN DIEGO COUNTY REGIONAL TRANSPORTATION				
COMMISSION	175,000,000	18,305,000	LIMITED TAX OBLIGATION BONDS	PUBLIC TRANSIT
SAN DIEGO COUNTY REGIONAL TRANSPORTATION				
COMMISSION	18,305,000	682,033	BOND ANTICIPATION NOTES	PUBLIC TRANSIT
SAN DIEGO COUNTY WATER AUTHORITY	140,000,000	7,500,000	CERTIFICATES OF PARTICIPATION	WATER SUPPLY/DISTRIBUTION
SAN DIEGO REGIONAL BUILDING AUTHORITY	43,600,000	43,600,000	PUBLIC LEASE REVENUE BONDS	MULTIPLE CAPITAL IMPROVEMENTS
SAN FRANCISCO COUNTY				
LOCAL GOVERNMENT FINANCE AUTHORITY (SAN		,		
FRANCISCO RDA) 12	22,299,217	22,299,217	OTHER BONDS	REDEVELOPMENT
SAN FRANCISCO CITY AND COUNTY REDEVELOPMENT AGENCY	39,860,000	39,860,000	CONDUIT REVENUE BONDS	MULTIFAMILY HOUSING
SAN JOAQUIN COUNTY				
MANTECA	3,220,000	3,194,000	ENTERPRISE REVENUE BONDS	WASTEWATER COLLECTION/TREATMENT
SAN LUIS OBISPO COUNTY				
CAMBRIA COMMUNITY SERVICES DISTRICT	1,320,000	1,320,000	ENTERPRISE REVENUE BONDS	WASTEWATER COLLECTION/TREATMENT
CAMBRIA COMMUNITY SERVICES DISTRICT	2,460,000	2,460,000	ENTERPRISE REVENUE BONDS	WATER SUPPLY/DISTRIBUTION
SAN MATEO COUNTY				
SEQUOIA HOSPITAL DISTRICT	21,745,000	21,745,000	ENTERPRISE REVENUE BONDS	HOSP1TAL
SANTA BARBARA COUNTY				
LOCAL GOVERNMENT FINANCE AUTHORITY (SANTA MARIA) 12	19,700,000	19,700,000	PUBLIC LEASE REVENUE BONDS	MULTIPLE CAPITAL IMPROVEMENTS
MONTECITO SANITARY DISTRICT	3,000,000	3,000,000	ENTERPRISE REVENUE BONDS	WASTEWATER COLLECTION/TREATMENT
SANTA CLARA COUNTY				
EL CAMINO HOSPITAL DISTRICT	29,920,000	29,920,000	ENTERPRISE REVENUE BONDS	MULTIPLE HEALTH CARE PURPOSES
LOCAL GOVERNMENT FINANCE AGENCY (SANTA CLARA) 12	41,955,000	40,282,584	PUBLIC LEASE REVENUE BONDS	MULTIPLE CAPITAL IMPROVEMENTS
MILPITAS	1,609,500	1,609,500	SPECIAL ASSESSMENT BONDS	STREET CONSTRUCTION
PALO ALTO	6,420,000	4,799,868	SPECIAL ASSESSMENT BONDS	PARKING

ISSUER	AMOUNT ISSUED(\$)	REFUNDING AMOUNT(\$)	TYPE OF DEBT	PURPOSE OF DEBT
SANTA CLARA REDEVELOPMENT AGENCY	42,000,000	42,000,000	OTHER NOTES	REDEVELOPMENT
SHASTA COUNTY				
ANDERSON UNION HIGH SCHOOL DISTRICT EDUCATIONAL				
FACILITIES CORPORATION	6,785,000	6,785,000	PUBLIC LEASE REVENUE BONDS	K-12 SCHOOL FACILITY
REDDING	56,479,803	55,042,127	CERTIFICATES OF PARTICIPATION	POWER GENERATION/TRANSMISSION
REDDING JOINT POWERS FINANCING AUTHORITY	23,770,000	2,313,900	ENTERPRISE REVENUE BONDS	WASTEWATER COLLECTION/TREATMENT
	22,,	2,313,700	ENTERFRISE REVERUE BONDS	WASTEWATER COLLECTION/TREATMENT
SOLAND COUNTY				
BENICIA	6,970,000	6,970,000	SPECIAL ASSESSMENT BONDS	WASTEWATER COLLECTION/TREATMENT
FAIRFIELD PUBLIC FINANCING AUTHORITY	50,945,000	36,214,950	OTHER BONDS	REDEVELOPMENT
INTERCOMMUNITY HOSPITAL FINANCING AUTHORITY	41,750,000	28,157,500	CERTIFICATES OF PARTICIPATION	MULTIPLE HEALTH CARE PURPOSES
SOLANO COUNTY	22,700,000	22,700,000	CERTIFICATES OF PARTICIPATION	PUBLIC BUILDING
VALLEJO	4,540,000	4,540,000	SPECIAL ASSESSMENT BONDS	MULTIPLE CAPITAL IMPROVEMENTS
VALLEJO REDEVELOPMENT AGENCY	2,485,000	2,167,694	TAX ALLOCATION BONDS	REDEVELOPMENT
		4		
SONOMA_COUNTY				
PETALUMA	3,530,000	1,107,750	SPECIAL ASSESSMENT BONDS	STREET CONSTRUCTION
SANTA ROSA	3,895,000	3,895,000	SPECIAL ASSESSMENT BONDS	STREET CONSTRUCTION
SANTA ROSA	7,250,000	7,250,000	CONDUIT REVENUE BONDS	MULTIFAMILY HOUSING
SANTA ROSA	21,500,000	21,008,700	SPECIAL ASSESSMENT BONDS	WASTEWATER COLLECTION/TREATMENT
STANISLAUS COUNTY				
OAKDALE PUBLIC FINANCING AUTHORITY	3,400,000	1,282,200	OTHER BONDS	REDEVELOPMENT
STANISLAUS COUNTY	70,000,000	46,218,550	CERTIFICATES OF PARTICIPATION	MULTIPLE CAPITAL IMPROVEMENTS
TULARE COUNTY				
DINUBA REDEVELOPMENT AGENCY	2,100,000	1,350,000	TAX ALLOCATION BONDS	REDEVELOPMENT
VENTURA COUNTY				
SAN BUENAVENTURA	16,000,000	16,000,000	CONDUIT REVENUE BONDS	MULTIFAMILY ROUSING

1SSUER	AMOUNT <u>issued(\$)</u> 1	REFUNDING AMOUNT(\$)	TYPE OF DEBT	PURPOSE OF DEBT
YOLO COUNTY				
WOODLAND	5,320,000	5,320,000	CONDUIT REVENUE BONDS	MULTIFAMILY ROUSING
WOODLAND	3,250,000	3,250,000	CERTIFICATES OF PARTICIPATION	PUBLIC BUILDING
MULTIPLE COUNTIES 11 ABAG FINANCE CORPORATION (ALAMEDA, NEWARK,				
ROCKLIN, WATSONVILLE) 12	9,400,000	2,223,571	CERTIFICATES OF PARTICIPATION	MULTIPLE CAPITAL IMPROVEMENTS
ALAMEDA-CONTRA COSTA TRANSIT DISTRICT	28,315,000	19,740,362	CERTIFICATES OF PARTICIPATION	MULTIPLE CAPITAL IMPROVEMENTS
COACHELLA VALLEY WATER DISTRICT	681,698	681,698	REVENUE ANTICIPATION NOTES	MULTIPLE CAPITAL IMPROVEMENTS
KIRKWOOD MEADOWS PUBLIC UTILITY DISTRICT	2,324,566	2,324,566	SPECIAL ASSESSMENT BONDS	WASTEWATER COLLECTION/TREATMENT
M-S-R PUBLIC POWER AGENCY	86,000,000	86,000,000	ENTERPRISE REVENUE BONDS	POWER GENERATION/TRANSMISSION
MAYERS MEMORIAL HOSPITAL DISTRICT	7,685,000	1,900,000	ENTERPRISE REVENUE BONDS	HEALTH CARE FACILITIES
NORTHERN CALIFORNIA POWER AGENCY	15,744,336	15,744,336	ENTERPRISE REVENUE BONDS	POWER GENERATION/TRANSMISSION
NORTHERN CALIFORNIA POWER AGENCY	68,958,247	68,958,247	ENTERPRISE REVENUE BONDS	POWER GENERATION/TRANSMISSION
SOUTHERN CALIFORNIA PUBLIC POWER AUTHORITY	295,005,000	295,005,000	ENTERPRISE REVENUE BONDS	POWER GENERATION/TRANSMISSION
TRANSMISSION AGENCY OF NORTHERN CALIFORNIA	60,000,000	26,800,000	REVENUE ANTICIPATION NOTES	POWER GENERATION/TRANSMISSION
TOTAL, LOCAL ISSUERS	5,217,877,523	4,273,012,854		
TOTAL, STATE & LOCAL ISSUERS	6,327,113,052	5,207,554,226		



TABLE A-6 OVERVIEW OF 1989 DEBT FINANCINGS BY STATE ISSUERS

ISSUER	# OF ISSUES	AMOUNT ISSUED(\$)	PERCENT OF TOTAL
CALIFORNIA ALTERNATIVE ENERGY SOURCE FINANCING AUTHORITY	1	7,750,000	0.03%
CALIFORNIA DEPARTMENT OF GENERAL SERVICES	1	36,870,000	0.16%
CALIFORNIA DEPARTMENT OF WATER RESOURCES	1	160,030,000	0.72%
CALIFORNIA EDUCATIONAL FACILITIES AUTHORITY	5	285,870,000	1.28%
CALIFORNIA FAIRS FINANCING AUTHORITY 9	1	19,805,000	0.09%
CALIFORNIA HEALTH FACILITIES FINANCING AUTHORITY	22	777,681,091	3.48%
CALIFORNIA HOUSING FINANCE AGENCY	8	528,364,438	2.36%
CALIFORNIA POLLUTION CONTROL FINANCING AUTHORITY	10	187,700,000	0.84%
CALIFORNIA SCHOOL FINANCE AUTHORITY (BONITA USD,			
COAST CCD, MONTEBELLO USD, PASADENA USD, SAN			
FRANCISCO USD, SANTA BARBARA SD, CALAVERAS USD,			
LINCOLN USD, NATIONAL SD, SAN JUAN USD, TRAVIS USD,			
TWAIN HARTE-LONG BARN USD) 12	1	29,345,000	0.13%
STATE OF CALIFORNIA	36	4,615,000,000	20.64%
THE REGENTS OF THE UNIVERSITY OF CALIFORNIA	2	263,175,000	1.18%
TRUSTEES OF THE CALIFORNIA STATE UNIVERSITY	1	6,500,000	0.03%
TOTAL	89	6,918,090,529	30.94%



TABLE A-7 FIVE LARGEST 1989 STATE DEBT FINANCINGS

ISSUER	AMOUNT ISSUED(\$)	TYPE OF DEBT	PURPOSE OF DEBT	TYPE OF SALE
STATE OF CALIFORNIA	3,000,000,000	REVENUE ANTICIPATION NOTES	CASH FLOW	NEGOTIATED
STATE OF CALIFORNIA	339,200,000	GENERAL OBLIGATION BONDS	SINGLE-FAMILY HOUSING	COMPETITIVE
THE REGENTS OF THE UNIVERSITY OF CALIFORNIA	250,000,000	ENTERPRISE REVENUE BONDS	COLLEGE/UNIVERSITY FACILITY	COMPETITIVE
STATE OF CALIFORNIA	164,000,000	GENERAL OBLIGATION BONDS	K-12 SCHOOL FACILITY	COMPETITIVE
CALIFORNIA DEPARTMENT OF WATER RESOURCES	160,030,000	ENTERPRISE REVENUE BONDS	POWER GENERATION/TRANSMISSION	NEGOT LATED



TABLE A-8 FIVE SMALLEST 1989 STATE DEBT FINANCINGS

<u>ISSUER</u>	AMOUNT ISSUED(\$)	TYPE OF DEBT	PURPOSE OF DEBT	TYPE OF SALE
CALIFORNIA HEALTH FACILITIES FINANCING AUTHORITY (CENTRAL COAST NEUROBEHAVIOR CENTER)	410,000	CONDUIT REVENUE BONDS	OTHER/MULTIPLE HEALTH CARE	NEGOTIATED
CALIFORNIA HEALTH FACILITIES FINANCING AUTHORITY (CLINICA POPULAR)	580,000	CONDUIT REVENUE BONDS	HEALTH CARE FACILITIES	NEGOTIATED
CALIFORNIA HEALTH FACILITIES FINANCING AUTHORITY (AIDS HOSPICE FOUNDATION)	700,000	CONDUIT REVENUE BONDS	HEALTH CARE FACILITIES	NEGOTIATED
CALIFORNIA HEALTH FACILITIES FINANCING AUTHORITY (MEXICAN-AMERICAN COMMUNITY SERVICES AGENCY)	1,480,000	CONDUIT REVENUE BONDS	HEALTH CARE FACILITIES	NEGOTIATED
CALIFORNIA HEALTH FACILITIES FINANCING AUTHORITY (GARDNER HEALTH CENTER)	1,670,000	CONDUIT REVENUE BONDS	HEALTH CARE FACILITIES	NEGOTIATED

TABLE A-9 SUMMARY OF 1989 STATE DEBT FINANCINGS BY TYPE OF DEBT INSTRUMENT (AGGREGATE \$ AMOUNT ISSUED AND NUMBER OF ISSUES¹)

ISSUER	REVENUE ANTICIPATION NOTES	GENERAL OBLIGATION BONDS	ENTERPRISE REVENUE BONDS	CONDUIT REVENUE BONDS
CALIFORNIA ALTERNATIVE ENERGY SOURCE FINANCING AUTHORITY	•	-	-	7,750,000 1
CALIFORNIA DEPARTMENT OF GENERAL SERVICES	-	•	-	-
CALIFORNIA DEPARTMENT OF WATER RESOURCES	•	-	160,030,000	1 -
CALIFORNIA EDUCATIONAL FACILITIES AUTHORITY	•	-	-	285,870,000 5
CALIFORNIA FAIRS FINANCING AUTHORITY 9	-	-	-	•
CALIFORNIA HEALTH FACILITIES FINANCING AUTHORITY	-	-	39,475,000	1 738,206,091 21
CALIFORNIA HOUSING FINANCE AGENCY		-	-	528,364,438 8
CALIFORNIA POLLUTION CONTROL FINANCING AUTHORITY	-		-	187,700,000 10
CALIFORNIA SCHOOLS FINANCE AUTHORITY 12	-	-	-	-
STATE OF CALIFORNIA	3,000,000,000	1 1,615,000,000 35	-	•
THE REGENTS OF THE UNIVERSITY OF CALIFORNIA	-	-	263,175,000	2 -
TRUSTEES OF THE CALIFORNIA STATE UNIVERSITY	-		6,500,000	1 -
TOTAL	3,000,000,000	1 1,615,000,000 35	469,180,000	5 1,747,890,529 45

TABLE A-9 SUMMARY OF 1989 STATE DEBT FINANCINGS BY TYPE OF DEBT INSTRUMENT (AGGREGATE \$ AMOUNT ISSUED AND NUMBER OF ISSUES¹)

ISSUER	PUBLIC LEASE REVENUE BONDS		OTHER BONDS		CERTIFICATES OF PARTICIPATION		
CALIFORNIA ALTERNATIVE ENERGY SOURCE FINANCING AUTHORITY	-		-		-		
CALIFORNIA DEPARTMENT OF GENERAL SERVICES	-		-		36,870,000	1	
CALIFORNIA DEPARTMENT OF WATER RESOURCES	-		-		•		
CALIFORNIA EDUCATIONAL FACILITIES AUTHORITY	-		-		-		
CALIFORNIA FAIRS FINANCING AUTHORITY9	-		19,805,000	1	•		
CALIFORNIA HEALTH FACILITIES FINANCING AUTHORITY	-		-		-		
CALIFORNIA HOUSING FINANCE AGENCY	-		-		-		
CALIFORNIA POLLUTION CONTROL FINANCING AUTHORITY	-		-		-		
CALIFORNIA SCHOOLS FINANCE AUTHORITY 12	29,345,000	1	-		-		
STATE OF CALIFORNIA	•		-		-		
THE REGENTS OF THE UNIVERSITY OF CALIFORNIA	-		-		-		
TRUSTEES OF THE CALIFORNIA STATE UNIVERSITY	-		-		•		
TOTAL	29,345,000	1	19,805,000	1	36,870,000	1	

TABLE A-10 SUMMARY OF 1989 STATE DEBT FINANCINGS BY PURPOSE OF THE FINANCING (AGGREGATE \$ AMOUNT ISSUED AND NUMBER OF ISSUES¹)

<u>ISSUER</u>	INTERIM <u>Finance</u>	SINGLE FAMILY <u>Housing</u>	MULTIFAMILY HOUSING	HOSPITALS/ HEALTH CARE	PRISONS/
CALIFORNIA ALTERNATIVE ENERGY SOURCE FINANCING AUTHORITY	-	-	-	-	-
CALIFORNIA DEPARTMENT OF GENERAL SERVICES	<u>.</u>	-	-	-	-
CALIFORNIA DEPARTMENT OF WATER RESOURCES	-	· -	-	-	-
CALIFORNIA EDUCATIONAL FACILITIES AUTHORITY	-	-	•	-	-
CALIFORNIA FAIRS FINANCING AUTHORITY9	-	-	-	-	-
CALIFORNIA HEALTH FACILITIES FINANCING AUTHORITY	-	-	-	777,681,091 22	-
CALIFORNIA HOUSING FINANCE AGENCY	-	519,214,438	7 9,150,000 1	-	•
CALIFORNIA POLLUTION CONTROL FINANCING AUTHORITY	-	· -	•	-	•
CALIFORNIA SCHOOLS FINANCE AUTHORITY 12	•	•	-	-	-
STATE OF CALIFORNIA	3,000,000,000 1	385,000,000 2	2 -	-	171,000,000 8
THE REGENTS OF THE UNIVERSITY OF CALIFORNIA	-	-	•		
TRUSTEES OF THE CALIFORNIA STATE UNIVERSITY	-	•	-	-	-
TOTAL	3,000,000,000 1	904,214,438 9	9,150,000 1	777,681,091 22	171,000,000 8

TABLE A-10 SUMMARY OF 1989 STATE DEBT FINANCINGS BY PURPOSE OF THE FINANCING (AGGREGATE \$ AMOUNT ISSUED AND NUMBER OF ISSUES¹)

ISSUER	SOLID WASTE RECOVERY FACILITIES	C IMPROVE PUBLIC	•	EDUCATION		COMMERCIAL/ INDUSTRIAL DEVELOPMENT	
CALIFORNIA ALTERNATIVE ENERGY SOURCE FINANCING AUTHORITY	-	7,7	50,000 1	-		-	
CALIFORNIA DEPARTMENT OF GENERAL SERVICES	-	36,8	70,000 1	-		-	
CALIFORNIA DEPARTMENT OF WATER RESOURCES	-	160,0	30,000 1	-		-	
CALIFORNIA EDUCATIONAL FACILITIES AUTHORITY	-	-		285,870,000	5	-	
CALIFORNIA FAIRS FINANCING AUTHORITY ⁹	-	19,80	15,000 1	-		•	
CALIFORNIA HEALTH FACILITIES FINANCING AUTHORITY		-		-		-	
CALIFORNIA HOUSING FINANCE AGENCY	-	-		-		-	
CALIFORNIA POLLUTION CONTROL FINANCING AUTHORITY	172,000,000	8 -		-		15,700,000	2
CALIFORNIA SCHOOLS FINANCE AUTHORITY 12	-	-		29,345,000	1	-	
STATE OF CALIFORNIA	-	163,00	0,000 10	896,000,000	15	-	
THE REGENTS OF THE UNIVERSITY OF CALIFORNIA	-	13,17	5,000 1	250,000,000	1	-	
TRUSTEES OF THE CALIFORNIA STATE UNIVERSITY	-	-		6,500,000	1	-	
TOTAL	172,000,000	8 400,63	0,000 15	1,467,715,000	23	15,700,000	2

ISSUER	# OF <u>Issues</u>	AMOUNT ISSUED(\$)	PERCENT OF TOTAL
ALAMEDA COUNTY			
ALAMEDA	2	41,168,180	0.18%
ALAMEDA CFD NO 1	1	17,000,000	0.08%
ALAMEDA COUNTY	1	26,663,765	0.12%
ALAMEDA COUNTY INDUSTRIAL DEVELOPMENT AUTHORITY	1	550,000	0.00%
ALAMEDA HOUSING AUTHORITY	1	11,400,000	0.05%
ALAMEDA UNIFIED SCHOOL DISTRICT	1	47,660,000	0.21%
ALBANY	1	1,700,000	0.01%
ALBANY PUBLIC FACILITIES FINANCING AUTHORITY	1	1,845,000	0.01%
BERKELEY	2	39,620,000	0.18%
CASTRO VALLEY UNIFIED SCHOOL DISTRICT	2	4,620,000	0.02%
EDEN TOWNSHIP HOSPITAL DISTRICT	1	31,920,000	0.14%
FREMONT	5	14,406,001	0.06%
HAYWARD	1	6,214,297	0.03%
HAYWARD PUBLIC FINANCING AUTHORITY	1	6,400,000	0.03%
HAYWARD REDEVELOPMENT AGENCY	1	6,270,000	0.03%
LIVERMORE	6	44,723,487	0.20%
LIVERMORE AREA RECREATION AND PARK DISTRICT	1	3,550,000	0.02%
LOCAL GOVERNMENT FINANCE AUTHORITY (OAKLAND RDA) 12	1	92,399,273	0.41%
NEWARK INDUSTRIAL DEVELOPMENT AUTHORITY	1	3,000,000	0.01%
NEWARK UNIFIED SCHOOL DISTRICT	1	2,150,000	0.01%
DAKLAND	2	26,865,000	0.12%
OAKLAND UNIFIED SCHOOL DISTRICT	1	13,535,000	0.06%
PIEDMONT UNIFIED SCHOOL DISTRICT	1	1,175,000	0.01%
PLEASANTON	2	13,150,000	0.06%
PLEASANTON UNIFIED SCHOOL DISTRICT	2	12,200,000	0.05%
PORT OF OAKLAND	4	256,469,670	1.15%
SAN LEANDRO	1	16,125,000	0.07%
SAN LEANDRO UNIFIED SCHOOL DISTRICT	2	5,630,000	0.03%
SAN LORENZO UNIFIED SCHOOL DISTRICT	1	4,100,000	0.02%
UNION CITY	4	24,960,000	0.11%

1SSUER	# OF <u>I SSUES</u>	AMOUNT 1SSUED(\$)	PERCENT OF TOTAL
UNION SANITARY DISTRICT	1	7,975,000	0.04%
TOTAL, ALAMEDA COUNTY	53	785,444,673	3.51%
AMADOR COUNTY			
PLYMOUTH	1	150,000	0.00%
TOTAL, AMADOR COUNTY	1	150,000	0.00%
BUTTE COUNTY			
BUTTE COUNTY	1	4,365,000	0.02%
CHICO	2	2,375,000	0.01%
OROVILLE	1	19,215,000	0.09%
OROVILLE REDEVELOPMENT AGENCY	1	2,250,000	0.01%
THERMALITO UNION ELEMENTARY SCHOOL DISTRICT	1	145,079	0.00%
TOTAL, BUTTE COUNTY	6	28,350,079	0.13%
CALAVERAS COUNTY			
BRET HARTE UNION HIGH SCHOOL DISTRICT (CSBAFC) 12	1	535,000	0.00%
CALAVERAS COUNTY (CSAC) 12	1	1,700,000	0.01%
CALAVERAS COUNTY WATER DISTRICT	2	4,996,218	0.02%
MARK TWAIN UNION ELEMENTARY SCHOOL DISTRICT (CSBAFC) 12	1	215,000	0.00%
TOTAL, CALAVERAS COUNTY	5	7,446,218	0.03%
COLUSA COUNTY			
COLUSA COUNTY (CSAC) 12	1	1,000,000	0.00%
TOTAL, COLUSA COUNTY	1	1,000,000	0.00%
CONTRA COSTA COUNTY			
ACALANES UNION HIGH SCHOOL DISTRICT	2	12,350,000	0.06%
ANTIOCH	2	40,647,568	0.18%
ANTIOCH UNIFIED SCHOOL DISTRICT	1	2,400,000	0.01%
BRENTWOOD JOINT POWERS FINANCING AUTHORITY	1	17,800,000	0.08%

<u>ISSUER</u>	# OF Issues	AMOUNT ISSUED(\$)	PERCENT OF TOTAL
CLAYTON	1	13,345,000	0.06%
CONCORD	2	9,283,200	0.04%
CONTRA COSTA COMMUNITY COLLEGE DISTRICT	1	5,000,000	0.02%
CONTRA COSTA COUNTY	6	163,420,703	0.73%
EL CERRITO	1	1,800,000	0.01%
HERCULES	1	13,185,000	0.06%
MARTINEZ UNIFIED SCHOOL DISTRICT	2	16,400,000	0.07%
MT DIABLO UNIFIED SCHOOL DISTRICT	1	4,950,000	0.02%
PITTSBURG UNIFIED SCHOOL DISTRICT	1	3,100,000	0.01%
PLEASANT HILL	1	5,000,000	0.02%
SAN PABLO	1	5,825,000	0.03%
SAN RAMON VALLEY FIRE PROTECTION DISTRICT	1	13,110,000	0.06%
SAN RAMON VALLEY UNIFIED SCHOOL DISTRICT	1	26,000,000	0.12%
TOTAL, CONTRA COSTA COUNTY	26	353,616,471	1.58%
DEL NORTE COUNTY			
CRESCENT CITY	1	1,615,000	0.01%
DEL NORTE COUNTY	1	4,500,000	0.02%
DEL NORTE COUNTY UNIFIED SCHOOL DISTRICT	1	400,000	0.00%
TOTAL, DEL NORTE COUNTY	3	6,515,000	0.03%
EL DORADO COUNTY			
PLACERVILLE	2	1,379,260	0.01%
SOUTH TAHOE JOINT POWERS FINANCING AUTHORITY	1	60,000,000	0.27%
TOTAL, EL DORADO COUNTY	3	61,379,260	0.27%
FRESNO COUNTY CALIFORNIA SCHOOL BOARDS ASSOCIATION FINANCE CORPORATION			
(FRESNO USD) 12	1	2,255,000	0.01%
CLOVIS	1	7,500,000	0.03%
CLOVIS UNIFIED SCHOOL DISTRICT	2	19,300,000	0.09%

	# OF	AMOUNT	PERCENT
ISSUER	<u>ISSUES</u>	ISSUED(\$)	OF TOTAL 6
COALINGA	1	15,285,000	0.07%
COALINGA HOSPITAL DISTRICT	1	9,500,000	0.04%
FRESNO	5	32,033,191	0.14%
FRESNO COUNTY	2	50,065,551	0.22%
FRESNO COUNTY WATERWORKS DISTRICT NO 41	2	600,000	0.00%
FRESNO METROPOLITAN FLOOD CONTROL DISTRICT	1	1,987,590	0.01%
FRESNO UNIFIED SCHOOL DISTRICT	1	18,700,000	0.08%
HURON	1	900,000	0.00%
MENDOTA JOINT POWERS FINANCING AUTHORITY	1	2,250,000	0.01%
MENDOTA REDEVELOPMENT AGENCY	1	3,760,000	0.02%
PINE RIDGE ELEMENTARY SCHOOL DISTRICT	1	920,000	0.00%
SANGER UNIFIED SCHOOL DISTRICT	1	2,000,000	0.01%
WASHINGTON UNION HIGH SCHOOL DISTRICT	1	3,000,000	0.01%
TOTAL, FRESNO COUNTY	23	170,056,332	0.76%
GLENN COUNTY			
GLENN COUNTY (CSAC) 12	1	2,250,000	0.01%
NORTHEAST WILLOWS COMMUNITY SERVICES DISTRICT	1	325, 192	0.00%
TOTAL, GLENN COUNTY	2	2,575,192	0.01%
HUMBOLDT COUNTY			
FORTUNA	1	1,050,000	0.00%
HUMBOLDT COUNTY	1	4,500,000	0.02%
JACOBY CREEK SCHOOL DISTRICT	1	650,000	0.00%
TOTAL, HUMBOLDT COUNTY	3	6,200,000	0.03%
IMPERIAL COUNTY			
BRAWLEY UNION HIGH SCHOOL DISTRICT	1	800,000	0.00%
CALEXICO REDEVELOPMENT AGENCY	1	1,750,000	0.01%
EL CENTRO	1	4,150,000	0.02%
HOLTVILLE	1	3,500,000	0.02%

1 CCUICD	# OF	AMOUNT 1	PERCENT
<u>ISSUER</u>	<u>ISSUES</u>	ISSUED(\$)	OF TOTAL ⁶
IMPERIAL COUNTY	2	6,745,000	0.03%
IMPERIAL UNIFIED SCHOOL DISTRICT	1	1,200,000	0.01%
TOTAL, IMPERIAL COUNTY	7	18,145,000	0.08%
KERN COUNTY			
ARVIN	1	71,703	0.00%
ARVIN UNION SCHOOL DISTRICT	1	3,150,000	0.01%
BAKERSFIELD	1	20,000,000	0.09%
BAKERSFIELD CITY SCHOOL DISTRICT	2	14,715,000	0.07%
BEARDSLEY SCHOOL DISTRICT	1	1,200,000	0.01%
DELANO	1	15,040,000	0.07%
DELANO UNION SCHOOL DISTRICT	1	3,300,000	0.01%
EL TEJON UNIFIED SCHOOL DISTRICT	1	1,600,000	0.01%
GOLDEN EMPIRE SCHOOLS FINANCING AUTHORITY	1	5,000,000	0.02%
KERN COUNTY BOARD OF EDUCATION	2	4,980,000	0.02%
KERN UNION HIGH SCHOOL DISTRICT	1	5,000,000	0.02%
LAMONT PUBLIC UTILITY DISTRICT	1	338,300	0.00%
MC FARLAND UNIFIED SCHOOL DISTRICT	1	1,300,000	0.01%
ROSAMOND COMMUNITY SERVICES DISTRICT	1	4,961,870	0.02%
SIERRA SANDS UNIFIED SCHOOL DISTRICT	1	2,000,000	0.01%
STANDARD ELEMENTARY SCHOOL DISTRICT (CSBAFC) 12	1	4,250,000	0.02%
TAFT	1	2,065,000	0.01%
TEHACHAPI	1	1,750,000	0.01%
TEHACHAPI CFD NO 89-1	1	7,000,000	0.03%
TEHACHAPI UNIFIED SCHOOL DISTRICT (CSBAFC) 12	1	1,500,000	0.01%
WASCO	3	2,455,000	0.01%
WASCO PUBLIC FINANCING AUTHORITY	3	43,860,000	0.20%
WASCO PUBLIC UTILITY DISTRICT	1	2,510,000	0.01%
WEST KERN COMMUNITY COLLEGE DISTRICT	1	1,000,000	0.00%
TOTAL, KERN COUNTY	30	149,046,873	0.67%

ISSUER	# OF ISSUES	AMOUNT Issued(\$)	PERCENT OF TOTAL 6
KINGS COUNTY			
AVENAL	1	982,000	0.00%
AVENAL PUBLIC FINANCING AUTHORITY	1	11,000,000	0.05%
KINGS COUNTY	1	5,000,000	0.02%
KINGS COUNTY BOARD OF EDUCATION (CSBAFC) 12	1	1,020,000	0.00%
LEMOORE REDEVELOPMENT AGENCY	1	2,000,000	0.01%
LEMOORE UNION HIGH SCHOOL DISTRICT (CSBAFC) 12	1	905,000	0.00%
PIONEER UNION SCHOOL DISTRICT (CSBAFC) 12	1	125,000	0.00%
TOTAL, KINGS COUNTY	7	21,032,000	0.09%
LAKE COUNTY			
CALLAYOMI COUNTY WATER DISTRICT	. 1	182,000	0.00%
CLEARLAKE	1	700,000	0.00%
LAKÉ COUNTY	1	4,076,926	0.02%
LAKE COUNTY SANITATION DISTRICT	1	247,531	0.00%
TOTAL, LAKE COUNTY	4	5,206,457	0.02%
LASSEN COUNTY			
LASSEN COUNTY	3	7,317,000	0.03%
SUSANVILLE SCHOOL DISTRICT	1	2,000,000	0.01%
TOTAL, LASSEN COUNTY	4	9,317,000	0.04%
LOS ANGELES COUNTY			
ALHAMBRA	1	9,815,000	0.04%
ALHAMBRA CITY HIGH SCHOOL DISTRICT (LACS/CCD) 12	1	3,800,000	0.02%
ALHAMBRA REDEVELOPMENT AGENCY	2	14,925,000	0.07%
ANTELOPE VALLEY HOSPITAL DISTRICT	1	52,505,000	0.23%
ANTELOPE VALLEY UNION HIGH SCHOOL DISTRICT (LACS/CCD) 12	1	3,500,000	0.02%
ARCADIA REDEVELOPMENT AGENCY	1	3,780,000	0.02%
ARCADIA UNIFIED SCHOOL DISTRICT (LACS/CCD) 12	1	3,500,000	0.02%

1 SSUER	# OF Issues	AMOUNT ISSUED(\$)	PERCENT OF TOTAL
BALDWIN PARK	1	8,875,000	0.04%
BALDWIN PARK PUBLIC FINANCING AUTHORITY	1	20,680,000	0.09%
BALDWIN PARK REDEVELOPMENT AGENCY	1	1,530,000	0.01%
BASSETT UNIFIED SCHOOL DISTRICT (CSBAFC) 12	1	1,830,000	0.01%
BELLFLOWER	1	6,020,000	0.03%
BEVERLY HILLS	1	116,360,000	0.52%
BURBANK	1	3,810,000	0.02%
BURBANK UNIFIED SCHOOL DISTRICT (LACS/CCD) 12	1	4,000,000	0.02%
CHARTER OAK UNIFIED SCHOOL DISTRICT (LACS/CCD) 12	1	3,000,000	0.01%
CITRUS COMMUNITY COLLEGE DISTRICT (LACS/CCD) 12	1	3,500,000	0.02%
CLAREMONT REDEVELOPMENT AGENCY	1	8,830,000	0.04%
COMPTON	2	23,930,000	0.11%
COMPTON COMMUNITY REDEVELOPMENT AGENCY	2	98,535,000	0.44%
COVINA REDEVELOPMENT AGENCY	1	4,900,000	0.02%
COVINA-VALLEY UNIFIED SCHOOL DISTRICT (LACS/CCD) 12	1	5,000,000	0.02%
CUDAHY REDEVELOPMENT AGENCY	1	2,000,000	0.01%
CULVER CITY REDEVELOPMENT FINANCING AUTHORITY	2	149,995,467	0.67%
CULVER CITY UNIFIED SCHOOL DISTRICT	1	2,000,000	0.01%
CULVER CITY UNIFIED SCHOOL DISTRICT (CSBAFC) 12	1	3,000,000	0.01%
DIAMOND BAR	1	3,000,000	0.01%
DUARTE	1	16,240,000	0.07%
DUARTE UNIFIED SCHOOL DISTRICT (CSBAFC) 12	1	1,755,000	0.01%
GARDENA	1	4,500,000	0.02%
GLENDALE UNIFIED SCHOOL DISTRICT (LACS/CCD) 12	1	5,000,000	0.02%
HACIENDA LA PUENTE UNIFIED SCHOOL DISTRICT (LACS/CCD) 12	1	5,000,000	0.02%
HAWTHORNE	1	4,000,000	0.02%
HAWTHORNE COMMUNITY REDEVELOPMENT AGENCY	1	4,290,000	0.02%
HAWTHORNE ELEMENTARY SCHOOL DISTRICT (LACS/CCD) 12	1	2,000,000	0.01%
HUNTINGTON PARK PUBLIC FINANCING AUTHORITY	1	5,000,000	0.02%
INDEPENDENT CITIES LEASE FINANCE AUTHORITY (HERMOSA			
BEACH, LYNWOOD, VERNON) ¹²	1	13,235,000	0.06%

ISSUER	# OF ISSUES	AMOUNT ISSUED(\$)	PERCENT OF TOTAL
INGLEWOOD REDEVELOPMENT AGENCY	1	8,270,000	0.04%
INTERMODAL CONTAINER TRANSFER FACILITY JOINT			
POWERS AUTHORITY	1	52,315,000	0.23%
IRWINDALE	1	4,125,000	0.02%
LA HABRA HEIGHTS COUNTY WATER DISTRICT	1	2,725,000	0.01%
LA MIRADA PUBLIC FINANCING AUTHORITY	1	3,195,000	0.01%
LA VERNE	1	12,000,000	0.05%
LA VERNE CFD NO 88-1	1	7,080,000	0.03%
LANCASTER REDEVELOPMENT AGENCY	3	33,250,000	0.15%
LANCASTER SCHOOL DISTRICT (LACS/CCD) 12	1	2,000,000	0.01%
LAWNDALE SCHOOL DISTRICT (LACS/CCD)	1	1,500,000	0.01%
LOCAL GOVERNMENT FINANCE AUTHORITY (LOS ANGELES			
COMMUNITY RDA) 12	2	70,496,150	0.32%
LONG BEACH	2	266,000,000	1.19%
LOS ANGELES	7	294,591,474	1.32%
LOS ANGELES COMMUNITY COLLEGE DISTRICT	1	31,975,000	0.14%
LOS ANGELES COMMUNITY REDEVELOPMENT AGENCY	4	145,496,150	0.65%
LOS ANGELES CONVENTION AND EXHIBITION CENTER AUTHORITY	1	350,000,000	1.57%
LOS ANGELES COUNTY	11	1,641,572,382	7.34%
LOS ANGELES COUNTY CFD NO 3	2	26,855,000	0.12%
LOS ANGELES COUNTY COMMUNITY DEVELOPMENT COMMISSION	1	795,000	0.00%
LOS ANGELES COUNTY HOUSING AUTHORITY	1	17,000,000	0.08%
LOS ANGELES COUNTY INDUSTRIAL DEVELOPMENT AUTHORITY	. 2	7,800,000	0.03%
LOS ANGELES COUNTY SANITATION DISTRICT NO 2	1	926,231	0.00%
LOS ANGELES COUNTY SCHOOLS REGIONALIZED BUSINESS			
SERVICES CORPORATION (EL MONTE UHSD) 12	1	6,715,000	0.03%
LOS ANGELES COUNTY SCHOOLS REGIONALIZED BUSINESS			
SERVICES CORPORATION (LOS ANGELES CO SUPERINTENDENT			
of schools) 12	1	2,210,000	0.01%
LOS ANGELES COUNTY SCHOOLS REGIONALIZED BUSINESS			
SERVICES CORPORATION (MT SAN ANTONIO CCD) ¹²	1	1,265,000	0.01%

<u>I SSUER</u>	1SSUES		
		ISSUED(\$)	OF TOTAL 6
LOS ANGELES COUNTY SCHOOLS REGIONALIZED BUSINESS			
SERVICES CORPORATION (TORRANCE USD) 12	. 1	3,665,000	0.02%
LOS ANGELES COUNTY TRANSPORTATION COMMISSION	1	174,303,858	0.78%
LOS ANGELES DEPARTMENT OF AIRPORTS	3	247,970,000	1.11%
LOS ANGELES DEPARTMENT OF WATER AND POWER	5	422,760,000	1.89%
LOS ANGELES MUNICIPAL IMPROVEMENT CORPORATION	1	65,060,000	0.29%
LOS ANGELES UNIFIED SCHOOL DISTRICT	1	22,000,000	0.10%
LYNWOOD UNIFIED SCHOOL DISTRICT	1	12,310,000	0.06%
MANHATTAN BEACH	1	540,456	0.00%
MANHATTAN BEACH CITY ELEMENTARY SCHOOL DISTRICT (CSBAFC) 12	1	2,000,000	0.01%
MAYWOOD REDEVELOPMENT AGENCY	2	2,535,000	0.01%
MONTEBELLO COMMUNITY REDEVELOPMENT AGENCY	2	24,885,000	0.11%
MONTEREY PARK REDEVELOPMENT AGENCY	1	12,809,922	0.06%
NEWHALL ELEMENTARY SCHOOL DISTRICT (CSBAFC)	1	1,375,000	0.01%
PALMDALE	1	34,834,852	0.16%
PALMDALE CIVIC AUTHORITY	1	17,600,000	0.08%
PALOS VERDES PENINSULA UNIFIED SCHOOL DISTRICT	1	3,500,000	0.02%
PARAMOUNT	2	9,213,574	0.04%
PARAMOUNT HOUSING AUTHORITY	1	28,500,000	0.13%
PASADENA DEVELOPMENT COMMISSION	2	4,605,000	0.02%
PICO RIVERA PUBLIC FINANCING AUTHORITY	1	63,245,000	0.28%
POMONA PUBLIC FINANCING AUTHORITY	5	225,880,000	1.01%
POMONA PUBLIC FINANCING AUTHORITY (ALHAMBRA RDA) 12	1	10,590,000	0.05%
POMONA REDEVELOPMENT AGENCY	1	885,000	0.00%
POMONA UNIFIED SCHOOL DISTRICT	2	13,430,000	0.06%
RANCHO PALOS VERDES	2	656,791	0.00%
REDONDO BEACH CITY SCHOOL DISTRICT (LACS/CCD) ¹²	1	2,000,000	0.01%
REGIONAL AIRPORTS IMPROVEMENT CORPORATION	1	18,000,000	0.08%
ROWLAND UNIFIED SCHOOL DISTRICT (LACS/CCD) 12	1	5,000,000	0.02%
SAN DIMAS REDEVELOPMENT AGENCY INDUSTRIAL DEVELOPMENT		-,,	7.72
AUTHORITY	2	9,700,000	0.04%

	# OF	AMOUNT	PERCENT
ISSUER	ISSUES	ISSUED(\$)	OF TOTAL
SANTA FE SPRINGS INDUSTRIAL DEVELOPMENT AUTHORITY	1	4,150,000	0.02%
SANTA FE SPRINGS REDEVELOPMENT AGENCY	1	5,000,000	0.02%
SANTA MONICA COMMUNITY COLLEGE DISTRICT (LACS/CCD) 12	1	4,000,000	0.02%
SANTA MONICA-MALIBU UNIFIED SCHOOL DISTRICT (LACS/CCD) 12	1	4,000,000	0.02%
SAUGUS UNION SCHOOL DISTRICT	1	4,980,000	0.02%
SIGNAL HILL	1	7,930,000	0.04%
SOUTH BAY UNION HIGH SCHOOL DISTRICT (LACS/CCD) 12	1	2,700,000	0.01%
SOUTH GATE PUBLIC FINANCING AUTHORITY	2	41,365,000	0.19%
SOUTH PASADENA UNIFIED SCHOOL DISTRICT (LACS/CCD) 12	1	1,300,000	0.01%
SOUTHERN CALIFORNIA RAPID TRANSIT DISTRICT	1	47,000,000	0.21%
SULPHUR SPRINGS ELEMENTARY SCHOOL DISTRICT (CSBAFC) 12	1	1,395,000	0.01%
TORRANCE	1	679,325	0.00%
TORRANCE REDEVELOPMENT AGENCY	1	32,000,000	0.14%
WALNUT	1	268,586	0.00%
WALNUT VALLEY UNIFIED SCHOOL DISTRICT	1	10,000,000	0.04%
WESTSIDE UNION SCHOOL DISTRICT	1	4,650,000	0.02%
WHITTIER	4	24,150,000	0.11%
WHITTIER CFD NO 1989-1	1	5,095,000	0.02%
WHITTIER PUBLIC FINANCING AUTHORITY	1	3,750,000	0.02%
WHITTIER UNION HIGH SCHOOL DISTRICT (LACS/CCD) 12	1	5,000,000	0.02%
WILLIAM S HART UNION HIGH SCHOOL DISTRICT CFD NO 88-4	1	13,775,000	0.06%
TOTAL, LOS ANGELES COUNTY	162	5,276,840,218	23.60%
MADERA COUNTY			
MADERA COUNTY	2	5,692,500	0.03%
MADERA COUNTY (CSAC) ¹²	1	3,250,000	0.01%
MADERA COUNTY BOARD OF EDUCATION	1	5,000,000	0.02%
MADERA COUNTY INDUSTRIAL DEVELOPMENT AUTHORITY	1	8,000,000	0.04%
MADERA COUNTY PUBLIC FINANCING AUTHORITY	2	6,325,000	0.03%
MADERA PUBLIC FINANCING AUTHORITY	1	5,435,000	0.02%
TOTAL, MADERA COUNTY	8	33,702,500	0.15%
		• •	

ISSUER	# OF ISSUES	AMOUNT ISSUED(\$)	PERCENT OF TOTAL
MARIN COUNTY			
CALIFORNIA SCHOOL BOARDS ASSOCIATION FINANCE			
CORPORATION (SAUSALITO SD) 12	1	3,825,000	0.02%
MARIN COMMUNITY COLLEGE DISTRICT (CSBAFC) ¹²	1	4,200,000	0.02%
MARIN COUNTY HOUSING AUTHORITY	1	22,500,000	0.10%
MARIN COUNTY OPEN SPACE DISTRICT	1	237,741	0.00%
NOVATO	2	6,000,000	0.03%
NOVATO UNIFIED SCHOOL DISTRICT (CSBAFC) 12	1	2,620,000	0.01%
TIBURON	1	840,000	0.00%
TOTAL, MARIN COUNTY	8	40,222,741	0.18%
MENDOCINO COUNTY			
FORT BRAGG	1	5,000,000	0.02%
GUALALA COMMUNITY SERVICES DISTRICT	1	850,000	0.00%
MENDOCINO COUNTY	3	20,383,294	0.09%
UKIAH UNIFIED SCHOOL DISTRICT (CSBAFC) 12	1	2,500,000	0.01%
TOTAL, MENDOCINO COUNTY	6	28,733,294	0.13%
MERCED COUNTY			
ATWATER	1	4,900,000	0.02%
ATWATER PUBLIC FINANCING AUTHORITY	1	4,900,000	0.02%
DOS PALOS AREA WATER QUALITY IMPROVEMENT JOINT POWERS			
AGENCY	2	3,876,500	0.02%
LIVINGSTON	1	2,375,000	0.01%
LOS BANOS	1	4,995,000	0.02%
MERCED	1	3,960,000	0.02%
MERCED COUNTY (CSAC) 12	1	3,000,000	0.01%
SANTA NELLA COUNTY WATER DISTRICT	1	4,641,000	0.02%
TOTAL, MERCED COUNTY	9	32,647,500	0.15%



	# OF	AMOUNT	PERCENT
ISSUER	<u>ISSUES</u>	ISSUED(\$)	OF TOTAL
MONO COUNTY			
MAMMOTH LAKES	1	4,910,000	0.02%
TOTAL, MONO COUNTY	1	4,910,000	0.02%
MONTEREY COUNTY			
CARMEL UNIFIED SCHOOL DISTRICT (CSBAFC) 12	1	2,505,000	0.01%
GONZALES	1	643,607	0.00%
KING CITY	1	5,000,000	0.02%
MARINA	1	829,000	0.00%
MONTEREY COUNTY	1	1,390,000	0.01%
MONTEREY PENNISULA UNIFIED SCHOOL DISTRICT (CSBAFC) 12	1	4,970,000	0.02%
PACIFIC GROVE UNIFIED SCHOOL DISTRICT (CSBAFC) 12	1	1,355,000	0.01%
SALINAS	5	32,416,204	0.14%
SALINAS ELEMENTARY SCHOOL DISTRICT (CSBAFC) 12	1	2,640,000	0.01%
SALINAS UNION HIGH SCHOOL DISTRICT	1	3,690,000	0.02%
TOTAL, MONTEREY COUNTY	14	55,438,811	0.25%
NAPA COUNTY			
NAPA COUNTY	1	3,102,341	0.01%
NAPA COUNTY BOARD OF EDUCATION (CSBAFC)	1	1,480,000	0.01%
NAPA VALLEY UNIFIED SCHOOL DISTRICT (CSBAFC) 12	1	4,970,000	0.02%
ST HELENA UNIFIED SCHOOL (CSBAFC) 12	1	1,725,000	0.01%
TOTAL, NAPA COUNTY	4	11,277,341	0.05%
NEVADA COUNTY			
GRASS VALLEY	2	14,995,000	0.07%
NEVADA COUNTY SANITATION DISTRICT NO 1	5	5,014,703	0.02%
NEVADA JOINT UNION HIGH SCHOOL DISTRICT	1	4,990,000	0.02%
TOTAL, NEVADA COUNTY	8	24,999,703	0.11%

ISSUER	# OF ISSUES	AMOUNT Issued(\$)	PERCENT OF TOTAL
ORANGE COUNTY			
ANAHEIM	8	162,671,145	0.73%
ANAHEIM CFD NO 1989-1	1	6,355,000	0.03%
ANAHEIM CFD NO 1989-2	1	10,560,000	0.05%
ANAHEIM CFD NO 1989-3	1	9,705,000	0.04%
ANAHEIM HOUSING AUTHORITY	2	33,350,000	0.15%
BREA-GLINDA UNIFIED SCHOOL DISTRICT	2	20,325,000	0.09%
CAPISTRANO UNIFIED SCHOOL DISTRICT CFD NO 87-1	1	44,370,000	0.20%
CAPISTRANO UNIFIED SCHOOL DISTRICT CFD NO 88-1	1	12,500,000	0.06%
COAST COMMUNITY COLLEGE DISTRICT	1	4,850,000	0.02%
FULLERTON SCHOOL DISTRICT (ORANGE CO SD) 12	1	2,700,000	0.01%
GARDEN GROVE HOUSING AUTHORITY	1	8,560,000	0.04%
HUNTINGTON BEACH	4	38,188,905	0.17%
HUNTINGTON BEACH CITY SCHOOL DISTRICT (ORANGE CO SD) 12	1	2,100,000	0.01%
HUNTINGTON BEACH UNION HIGH SCHOOL DISTRICT	1	5,000,000	0.02%
IRVINE CHILD CARE PROJECT JOINT POWERS AUTHORITY	1	1,570,000	0.01%
IRVINE RANCH WATER DISTRICT	2	39,900,000	0.18%
IRVINE UNIFIED SCHOOL DISTRICT	1	8,000,000	0.04%
LA HABRA	1	2,800,000	0.01%
LA HABRA CITY SCHOOL DISTRICT	1	1,200,000	0.01%
LOCAL GOVERNMENT FINANCE AUTHORITY (FULLERTON RDA) 12	1	4,100,000	0.02%
NEWPORT BEACH	1	938,598	0.00%
NEWPORT-MESA UNIFIED SCHOOL DISTRICT	1	12,000,000	0.05%
OCEAN VIEW SCHOOL DISTRICT (ORANGE CO SD) 12	1	3,300,000	0.01%
ORANGE	1	14,845,000	0.07%
ORANGE COUNTY	5	166,295,504	0.74%
ORANGE COUNTY BOARD OF EDUCATION	1	5,000,000	0.02%
ORANGE COUNTY CFD NO 86-1	1	42,360,000	0.19%
ORANGE COUNTY CFD NO 87-5B	1	11,910,000	0.05%
ORANGE COUNTY CFD NO 87-5C	1	6,800,000	0.03%
ORANGE COUNTY CFD NO 87-6	1	10,325,000	0.05%

COMMISSION

	# OF	AMOUNT	PERCENT
ISSUER	<u>ISSUES</u>	ISSUED(\$)	OF TOTAL
22.112F 22.112FV 272 112 473 7	_		
ORANGE COUNTY CFD NO 87-7	1	20,000,000	0.09%
ORANGE COUNTY CFD NO 87-8	1	11,275,000	0.05%
ORANGE COUNTY CFD NO 87-9	1	5,205,000	0.02%
ORANGE COUNTY CFD NO 88-1	1	5,300,000	0.02%
GRANGE COUNTY CFD NO 88-2	1	2,130,000	0.01%
ORANGE COUNTY DEVELOPMENT AGENCY	1	13,000,000	0.06%
ORANGE COUNTY MUNICIPAL WATER DISTRICT	1	34,495,000	0.15%
ORANGE COUNTY WATER DISTRICT	1	66,963,953	0.30%
ORANGE UNIFIED SCHOOL DISTRICT	1	5,000,000	0.02%
ORANGE UNIFIED SCHOOL DISTRICT CFD NO 89-1	1	4,615,000	0.02%
ORANGE UNIFIED SCHOOL DISTRICT CFD NO 89-2	1	10,100,000	0.05%
SADDLEBACK COMMUNITY COLLEGE DISTRICT	2	26,185,000	0.12%
SADDLEBACK VALLEY UNIFIED SCHOOL DISTRICT	1	6,500,000	0.03%
SADDLEBACK VALLEY UNIFIED SCHOOL DISTRICT CFD NO 88-2	1	2,455,000	0.01%
SADDLEBACK VALLEY UNIFIED SCHOOL DISTRICT CFD NO 89-4	1	3,940,000	0.02%
SANTA ANA COMMUNITY REDEVELOPMENT AGENCY	5	130,145,000	0.58%
SANTA ANA MOUNTAINS COUNTY WATER DISTRICT CFD NO 5	1	4,985,000	0.02%
SANTA ANA UNIFIED SCHOOL DISTRICT	1	5,000,000	0.02%
SANTA MARGARITA WATER DISTRICT	3	24,735,000	0.11%
SANTA MARGARITA WATER DISTRICT/DANA POINT AUTHORITY	1	2,315,000	0.01%
SEAL BEACH	1	1,800,000	0.01%
STANTON REDEVELOPMENT AGENCY	1	17,750,000	0.08%
TRABUCO CANYON WATER DISTRICT	1	2,225,000	0.01%
TRABUCO CANYON WATER DISTRICT CFD NO 8	1	1,100,000	0.00%
TUSTIN UNIFIED SCHOOL DISTRICT	1	4,900,000	0.02%
WESTMINSTER REDEVELOPMENT AGENCY	1	9,750,000	0.04%
WESTMINSTER SCHOOL DISTRICT	1	3,200,000	0.01%
YORBA LINDA	1	3,770,000	0.02%
YORBA LINDA REDEVELOPMENT AGENCY	1	39,875,000	0.18%
TOTAL, ORANGE COUNTY	83	1,161,293,105	5.19%
		• • •	



	4 05		
ISSUER	# OF ISSUES	AMOUNT 1SSUED(\$) ¹	PERCENT OF TOTAL
	<u> </u>	1330[5(4)	OF TOTAL
PLACER COUNTY			
LINCOLN REDEVELOPMENT AGENCY	1	3,465,000	0.02%
LOCAL GOVERNMENT FINANCE AUTHORITY (LINCOLN RDA) 12	1	3,465,000	0.02%
LOCAL GOVERNMENT FINANCE AUTHORITY (ROSEVILLE) 12	1	17,240,000	0.08%
LOOMIS UNION SCHOOL DISTRICT	1	211,067	0.00%
PLACER COUNTY	2	4,359,221	0.02%
ROCKLIN REDEVELOPMENT AGENCY	1	3,600,000	0.02%
ROSEVILLE FINANCE AUTHORITY	1	28,000,000	0.13%
TOTAL, PLACER COUNTY	8	60,340,288	0.27%
PLUMAS COUNTY			
PLUMAS COUNTY COMMUNITY DEVELOPMENT COMMISSION	1	95,000	0.00%
TOTAL, PLUMAS COUNTY	1	95,000	0.00%
RIVERSIDE COUNTY			
BANNING	2	6,325,000	0.03%
BLYTHE	2	2,831,787	0.01%
CATHEDRAL CITY	3	15,055,912	0.07%
CATHEDRAL CITY REDEVELOPMENT AGENCY	3	13,875,000	0.06%
COACHELLA	1	6,800,000	0.03%
COACHELLA REDEVELOPMENT AGENCY	2	4,830,000	0.02%
COACHELLA SANITARY DISTRICT	1	3,910,000	0.02%
COACHELLA VALLEY UNIFIED SCHOOL DISTRICT ,	1	4,000,000	0.02%
CORONA CFD NO 86-2	1	27,000,000	0.12%
CORONA PUBLIC FINANCING AUTHORITY	1	27,400,000	0.12%
CORONA REDEVELOPMENT AGENCY	2	15,150,000	0.07%
CORONA-NORCO UNIFIED SCHOOL DISTRICT CFD 88-1	1	6,485,000	0.03%
DESERT HOT SPRINGS	1	790,000	0.00%
DESERT SANDS UNIFIED SCHOOL DISTRICT	1	4,000,000	0.02%
EASTERN MUNICIPAL WATER DISTRICT	10	76,280,803	0.34%
ELSINORE VALLEY MUNICIPAL WATER DISTRICT	1	19,765,000	0.09%

<u>I SSUER</u>	# OF <u>Issues</u>	AMOUNT ISSUED(\$)	PERCENT OF TOTAL
HEMET	2	3,897,000	0.02%
HEMET REDEVELOPMENT AGENCY	1	5,500,000	0.02%
HEMET UNIFIED SCHOOL DISTRICT	1	5,000,000	0.02%
HEMET VALLEY HOSPITAL DISTRICT	1	2,900,000	0.01%
JURUPA COMMUNITY SERVICES DISTRICT CFD NO 1	1	20,500,000	0.09%
LA QUINTA	2	2,009,958	0.01%
LA QUINTA REDEVELOPMENT AGENCY	1	8,000,000	0.04%
LAKE ELSINORE	1	1,889,266	0.01%
LAKE ELSINORE REDEVELOPMENT AGENCY	1	3,500,000	0.02%
LAKE ELSINORE UNIFIED SCHOOL DISTRICT CFD NO 88-1	1	21,055,000	0.09%
LAKE ELSINORE UNIFIED SCHOOL DISTRICT CFD NO 89-1	1	3,910,000	0.02%
LEE LAKE WATER DISTRICT	1	632,791	0.00%
MENIFEE UNION SCHOOL DISTRICT	1	1,100,000	0.00%
MORENO VALLEY	1	12,185,000	0.05%
MORENO VALLEY CFD NO 2	1	14,720,000	0.07%
MORENO VALLEY UNIFIED SCHOOL DISTRICT CFD NO 88-1	2	27,890,000	0.12%
MURRIETA VALLEY UNIFIED SCHOOL DISTRICT	1	8,025,000	0.04%
NOREO	1	6,134,576	0.03%
NORCO REDEVELOPMENT AGENCY	1	22,000,000	0.10%
PALM DESERT REDEVELOPMENT AGENCY	1	5,970,000	0.03%
PALM SPRINGS	2	25,711,522	0.12%
PALM SPRINGS HOUSING AUTHORITY	1	5,265,000	0.02%
PALM SPRINGS INDUSTRIAL DEVELOPMENT AUTHORITY	1	6,000,000	0.03%
PALM SPRINGS UNIFIED SCHOOL DISTRICT	1	3,800,000	0.02%
PALO VERDE UNIFIED SCHOOL DISTRICT	1	2,000,000	0.01%
PERRIS	1	14,000,000	0.06%
PERRIS CFD NO 88-1	1	1,430,000	0.01%
PERRIS CFD NO 88-2	1	3,620,000	0.02%
PERRIS CFD NO 88-3	2	8,205,000	0.04%
PERRIS PUBLIC FINANCING AUTHORITY	1	7,825,000	0.04%
POMONA PUBLIC FINANCE AUTHORITY (CORONA RDA) 12	2	15,150,000	0.07%

	# OF	AMOUNT	PERCENT
<u>ISSUER</u>	1SSUES	ISSUED(\$)	OF TOTAL 6
RANCHO CALIFORNIA WATER DISTRICT	5	16,575,878	0.07%
RANCHO MIRAGE REDEVELOPMENT AGENCY	1	5,000,000	0.02%
RIVERSIDE	2	34,595,000	0.15%
RIVERSIDE CFD NO 86-1	1	8,000,000	0.04%
RIVERSIDE COUNTY	6	132,876,394	0.59%
RIVERSIDE COUNTY ASSET LEASING CORPORATION	1	200,102,533	0.90%
RIVERSIDE COUNTY BOARD OF EDUCATION	1	5,000,000	0.02%
RIVERSIDE COUNTY CFD NO 87-5	•	11,200,000	0.05%
RIVERSIDE COUNTY CFD NO 88-4	, 1	30,000,000	0.03%
RIVERSIDE COUNTY HOUSING AUTHORITY		51,610,000	0.13%
RIVERSIDE COUNTY INDUSTRIAL DEVELOPMENT AUTHORITY	7	24,100,000	0.23%
RIVERSIDE COUNTY TRANSPORTATION COMMISSION	1	10,000,000	0.04%
SAN JACINTO CFD NO 2	1	26,000,000	0.12%
TEMECULA VALLEY UNIFIED SCHOOL DISTRICT CFD NO 89-3	1	27,460,000	
TENAJA COMMUNITY SERVICES DISTRICT	1		0.12%
VAL VERDE SCHOOL DISTRICT	1	1,982,914	0.01%
TOTAL, RIVERSIDE COUNTY	105	2,615,000	0.01%
TOTAL, MITCHOIDE COONT	103	1,091,441,334	4.88%
SACRAMENTO COUNTY			
ELK GROVE UNIFIED SCHOOL DISTRICT	1	1,000,000	0.00%
FAIR OAKS WATER DISTRICT	1	4,420,000	0.02%
FOLSOM	3	22,070,000	0.10%
FOLSOM CFD NO 2	1	22,080,000	0.10%
FOLSOM HEIGHTS CFD NO 3	1	3,780,000	0.02%
GALT	1	1,497,000	0.01%
GALT CFD NO 1988-1	1	18,415,000	0.08%
SACRAMENTO	6	146,824,963	0.66%
SACRAMENTO COUNTY	3	107,989,392	0.48%
SACRAMENTO COUNTY SANITATION DISTRICT NO 1	1	104,977	0.00%
SACRAMENTO REDEVELOPMENT AGENCY	6	17,600,000	0.08%
SACRAMENTO REGIONAL COUNTY SANITATION DISTRICT	1	60,155,000	0.27%
		• • • • • • •	



<u>I SSUER</u>	# OF ISSUES	AMOUNT ISSUED(\$)	PERCENT OF TOTAL
SAN JUAN UNIFIED SCHOOL DISTRICT	1	4,750,000	0.02%
SOUTHGATE RECREATION AND PARK DISTRICT	1	1,475,000	0.01%
TOTAL, SACRAMENTO COUNTY	28	412,161,332	1.84%
SAN BENITO COUNTY			
HOLLISTER REDEVELOPMENT AGENCY	1	4,720,000	0.02%
TOTAL, SAN BENITO COUNTY	1	4,720,000	0.02%
SAN BERNARDINO COUNTY			
ALTA LOMA SCHOOL DISTRICT	1	3,500,000	0.02%
APPLE VALLEY RECREATION AND PARK DISTRICT	1	350,000	0.00%
BALDY MESA COUNTY WATER DISTRICT	1	8,292,572	0.04%
BARSTOW	1	1,950,000	0.01%
BIG BEAR LAKE	1	35,200,000	0.16%
BIG BEAR MUNICIPAL WATER DISTRICT	1	775,000	0.00%
CHINO	2	19,416,313	0.09%
CHINO CFD NO 1	1	4,720,000	0.02%
CHINO UNIFIED SCHOOL DISTRICT	2	34,996,890	0.16%
COLTON CFD NO 88-1	1	2,550,000	0.01%
COLTON JOINT UNIFIED SCHOOL DISTRICT CFD NO 1	1	12,500,000	0.06%
COLTON PUBLIC FINANCING AUTHORITY	1	34,285,000	0.15%
EAST VALLEY WATER DISTRICT	2	7,900,000	0.04%
FONTANA	1	9,000,000	0.04%
FONTANA PUBLIC FINANCING AUTHORITY	1	40,000,000	0.18%
LOMA LINDA	4	160,260,000	0.72%
MARIANA RANCHOS COUNTY WATER DISTRICT	1	473,674	0.00%
ONTARIO	4	29,170,508	0.13%
ONTARIO INDUSTRIAL DEVELOPMENT AUTHORITY	1	5,500,000	0.02%
REDLANDS REDEVELOPMENT AGENCY	1	7,030,000	0.03%
REDLANDS UNIFIED SCHOOL DISTRICT	1	1,814,000	0.01%

# OF	AMOUNT	PERCENT
ISSUES	ISSUED(\$)	OF TOTAL
2	4,957,123	0.02%
1	39,085,000	0.17%
1	75,000,000	0.34%
3	158,495,000	0.71%
5	14,425,000	0.06%
2	26,105,000	0.12%
2	37,114,745	0.17%
3	22,175,000	0.10%
1	3,400,000	0.02%
1	8,055,000	0.04%
51	808,495,825	3.62%
1	7,752,141	0.03%
1	4,500,000	0.02%
1	1,000,000	0.00%
1	5,365,000	0.02%
5	725,295	0.00%
1	33,500,000	0.15%
1	1,750,000	0.01%
1	5,640,000	0.03%
1		0.11%
1		0.02%
1		0.04%
1	1,500,000	0.01%
1	• •	0.02%
1	• •	0.00%
1	•	0.01%
1	23,800,000	0.11%
1	5,000,000	0.02%
	ISSUES 2 1 1 3 5 2 2 3 1 1 1 1 1 1 1 1 1 1 1 1 1 1 1 1 1	ISSUES ISSUED(\$) 2 4,957,123 1 39,085,000 1 75,000,000 3 158,495,000 5 14,425,000 2 26,105,000 2 37,114,745 3 22,175,000 1 3,400,000 1 8,055,000 51 808,495,825 1 7,752,141 1 4,500,000 1 1,000,000 1 5,365,000 5 725,295 1 33,500,000 1 1,750,000 1 23,800,000 1 1,500,000 1 1,500,000 1 1,500,000 1 1,500,000 1 1,500,000 1 1,500,000 1 1,500,000 1 1,500,000 1 1,500,000 1 1,500,000 1 1,500,000

<u>ISSUER</u>	# OF <u>Issues</u>	AMOUNT ISSUED(\$)	PERCENT OF TOTAL
NORTH CITY WEST SCHOOL FACILITIES FINANCING			
AUTHORITY CFD NO 1	1	46,265,000	0.21%
NORTH COUNTY FIRE PROTECTION DISTRICT (SDALG) 12	1	1,750,000	0.01%
OCEANSIDE	1	5,694,092	0.03%
OCEANSIDE COMMUNITY DEVELOPMENT COMMISSION	1	7,910,000	0.04%
PALOMAR POMERADO HOSPITAL DISTRICT	1	68,150,000	0.30%
POWAY CFD NO 88-1	1	30,000,000	0.13%
POWAY REDEVELOPMENT AGENCY	1	35,000,000	0.16%
POWAY UNIFIED SCHOOL DISTRICT (SDALG) 12	1	5,000,000	0.02%
RAMONA MUNICIPAL WATER DISTRICT	1	1,202,460	0.01%
RANCHO SANTA FE SCHOOL DISTRICT	1	375,000	0.00%
SAN DIEGO	9	82,193,952	0.37%
SAN DIEGO COUNTY	3	212,037,601	0.95%
SAN DIEGO COUNTY CAPITAL ASSET LEASING CORPORATION	1	20,790,000	0.09%
SAN DIEGO COUNTY REGIONAL TRANSPORTATION COMMISSION	2	193,305,000	0.86%
SAN DIEGO COUNTY WATER AUTHORITY	1	140,000,000	0.63%
SAN DIEGO HOUSING AUTHORITY	1	6,000,000	0.03%
SAN DIEGO METROPOLITAN TRANSIT DEVELOPMENT BOARD			
AUTHORITY	1	31,240,000	0.14%
SAN DIEGO REGIONAL BUILDING AUTHORITY	1	43,600,000	0.20%
SAN DIEGO UNIFIED SCHOOL DISTRICT	2	59,845,000	0.27%
SAN DIEGUITO UNION HIGH SCHOOL DISTRICT (SDALG) 12	1	3,000,000	0.01%
SAN MARCOS	2	2,385,772	0.01%
SAN MARCOS PUBLIC FACILITIES AUTHORITY	2	116,700,000	0.52%
SAN MIGUEL CONSOLIDATED FIRE PROTECTION DISTRICT (SDALG) 12	1	1,500,000	0.01%
SANTEE SCHOOL DISTRICT	1	280,000	0.00%
SANTEE SCHOOL DISTRICT (SDALG) ¹²	1	3,000,000	0.01%
SOLANA BEACH	1	216,939	0.00%
SOUTH BAY UNION HIGH SCHOOL DISTRICT (SDALG) 12	1	4,000,000	0.02%
TOTAL, SAN DIEGO COUNTY	62	1,256,373,167	5.62%



Logues	# OF	AMOUNT	PERCENT
<u>ISSUER</u>	<u>ISSUES</u>	ISSUED(\$)	OF TOTAL
SAN FRANCISCO COUNTY			
LOCAL GOVERNMENT FINANCE AUTHORITY (SAN FRANCISCO RDA) 12	1	22,299,217	0.10%
SAN FRANCISCO CITY AND COUNTY	2	24,000,000	0.11%
SAN FRANCISCO CITY AND COUNTY REDEVELOPMENT AGENCY	1	39,860,000	0.18%
SAN FRANCISCO CITY AND COUNTY REDEVELOPMENT FINANCING			
AUTHORITY	2	39,199,217	0.18%
SAN FRANCISCO UNIFIED SCHOOL DISTRICT	1	10,000,000	0.04%
TOTAL, SAN FRANCISCO COUNTY	7	135,358,434	0.61%
SAN JOAQUIN COUNTY			
MANTECA	3	23,544,894	0.11%
RECLAMATION DISTRICT NO 2042 CFD NO 1989-1	1	5,000,000	0.02%
RIPON UNIFIED SCHOOL DISTRICT	1	2,750,000	0.01%
SAN JOAQUIN COUNTY	3	128,794,100	0.58%
STOCKTON	2	3,128,159	0.01%
STOCKTON CFD NO 1	1	24,490,000	0.11%
STOCKTON PORT DISTRICT	1	9,500,000	0.04%
TRACY	1	2,250,000	0.01%
TRACY AREA PUBLIC FACILITIES FINANCING AGENCY			
CFD NO 1987-1	1	24,500,000	0.11%
TOTAL, SAN JOAQUIN COUNTY	14	223,957,153	1.00%
SAN LUIS OBISPO COUNTY			
ATASCADERO	1	2,000,000	0.01%
CAMBRIA COMMUNITY SERVICES DISTRICT	2	3,780,000	0.02%
MORRO BAY	1	162,773	0.00%
PASO ROBLES UNION ELEMENTARY SCHOOL DISTRICT	1	5,000,000	0.02%
PISMO BEACH	3	587,533	0.00%
SAN LUIS COASTAL UNIFIED SCHOOL DISTRICT	1	4,100,000	0.02%
TOTAL, SAN LUIS OBISPO COUNTY	9	15,630,306	0.07%

ISSUER	# OF Issues	AMOUNT Issued(\$)	PERCENT OF TOTAL
CAN MATER COUNTY			<u> </u>
SAN MATEO COUNTY			•
BURLINGAME_ELEMENTARY SCHOOL DISTRICT (CSBAFC) 12	1	1,500,000	0.01%
COASTSIDE COUNTY WATER DISTRICT	1	5,750,000	0.03%
FOSTER CITY	2	14,667,073	0.07%
MENLO PARK ELEMENTARY SCHOOL DISTRICT (CSBAFC)	1	1,210,000	0.01%
MILLBRAE	. 1	4,025,000	0.02%
MILLBRAE ELEMENTARY SCHOOL DISTRICT (CSBAFC) 12	1	2,995,000	0.01%
PENINSULA STREET LIGHT AUTHORITY (BELMONT) 12	1	251,800	0.00%
PENINSULA STREET LIGHT AUTHORITY (SAN BRUNO) 12	1	99,064	0.00%
PENINSULA STREET LIGHT AUTHORITY (SAN CARLOS) 12	1	300,516	0.00%
PENINSULA STREET LIGHT AUTHORITY (SO SAN FRANCISCO) 12	1	537,991	0.00%
REDWOOD CITY ELEMENTARY SCHOOL DISTRICT (CSBAFC) 12	1	3,775,000	0.02%
SAN BRUNO	1	870,000	0.00%
SAN CARLOS	1	1,150,258	0.01%
SAN MATEO	1	9,300,000	0.04%
SAN MATEO CITY SCHOOL DISTRICT	1	3,000,000	0.01%
SAN MATEO CITY SCHOOL DISTRICT (CSBAFC) 12	1	2,000,000	0.01%
SAN MATEO COUNTY COMMUNITY COLLEGE DISTRICT (CSBAFC) 12	1	4,970,000	0.02%
SEQUOIA HOSPITAL DISTRICT	1	21,745,000	0,10%
SEQUOIA UNION HIGH SCHOOL DISTRICT (CSBAFC) 12	1	4,970,000	0.02%
SOUTH SAN FRANCISCO	2	939,055	0.00%
SOUTH SAN FRANCISCO UNIFIED SCHOOL DISTRICT (CSBAFC) 12	1	4,970,000	0.02%
WOODSIDE ELEMENTARY SCHOOL DISTRICT (CSBAFC)	1	275,000	0.00%
TOTAL, SAN MATEO COUNTY	24	89,300,757	0.40%
SANTA BARBARA COUNTY			
GOLETA SANITARY DISTRICT	1	448,051	0.00%
GOLETA UNION SCHOOL DISTRICT (CSBAFC) 12	1	3,965,000	0.02%
LOCAL GOVERNMENT FINANCE AUTHORITY (SANTA MARIA) 12	1	19,700,000	0.02%
LOMPOC UNIFIED SCHOOL DISTRICT (CSBAFC) 12	, 1	3,500,000	0.02%
MONTECITO SANITARY DISTRICT	1	3,000,000	0.02%

LOCHED	# OF	AMOUNT 1	PERCENT
ISSUER	1SSUES	ISSUED(\$)	OF TOTAL
ORCUTT UNION SCHOOL DISTRICT	2	2,900,000	0.01%
SANTA BARBARA COUNTY	1	10,665,000	0.05%
SANTA BARBARA SCHOOL DISTRICT	1	3,000,000	0.01%
SANTA BARBARA SCHOOL HIGH SCHOOL DISTRICT	1	5,000,000	0.02%
SANTA MARIA-BONITA SCHOOL DISTRICT	1	5,000,000	0.02%
SANTA YNEZ VALLEY HIGH SCHOOL DISTRICT (CSBAFC) 12	1	550,000	0.00%
SOLVANG	1	5,275,000	0.02%
TOTAL, SANTA BARBARA COUNTY	13	63,003,051	0.28%
SANTA CLARA COUNTY			
ALUM ROCK ELEMENTARY UNION SCHOOL DISTRICT	1	1,625,000	0.01%
CUPERTINO	3	9,500,000	0.04%
CUPERTINO UNION SCHOOL DISTRICT	1	3,500,000	0.02%
EL CAMINO HOSPITAL DISTRICT	1	29,920,000	0.13%
FOOTHILL DEANZA COMMUNITY COLLEGE DISTRICT (CSBAFC) 12	1	4,970,000	0.02%
FRANKLIN-MCKINLEY ELEMENTARY SCHOOL DISTRICT	2	6,885,000	0.03%
FREMONT UNION HIGH SCHOOL DISTRICT	1	4,750,000	0.02%
LAKESIDE UNIFIED SCHOOL DISTRICT (CSBAFC) 12	1	110,000	0.00%
LOCAL GOVERNMENT FINANCE AUTHORITY (SANTA CLARA) 12	1	41,955,000	0.19%
LOS ALTOS SCHOOL DISTRICT	1	1,400,000	0.01%
LOS GATOS-SARATOGA JOINT UNION SCHOOL DISTRICT (CSBAFC) 12	1	1,575,000	0.01%
MILPITAS	1	1,609,500	0.01%
MILPITAS UNIFIED SCHOOL DISTRICT	1	3,700,000	0.02%
MORELAND SCHOOL DISTRICT	1	1,500,000	0.01%
MOUNTAIN VIEW	1	2,165,000	0.01%
MOUNTAIN VIEW-LOS ALTOS UNION HIGH SCHOOL DISTRICT	1	2,000,000	0.01%
OAK GROVE ELEMENTARY SCHOOL DISTRICT (CSBAFC) 12	1	4,810,000	0.02%
PALO ALTO	1	6,420,000	0.03%
PALO ALTO UNIFIED SCHOOL DISTRICT	1	5,000,000	0.02%
SAN JOSE	1	13,800,000	0.06%
SAN JOSE REDEVELOPMENT AGENCY	1	45,000,000	0.20%

1 SSUER	# OF 15SUES	AMOUNT ISSUED(\$)	PERCENT OF_TOTAL
SAN JOSE/EVERGREEN COMMUNITY COLLEGE DISTRICT	1	5,000,000	0.02%
SANTA CLARA	1	3,350,000	0.01%
SANTA CLARA COUNTY	2	65,505,000	0.29%
SANTA CLARA REDEVELOPMENT AGENCY	1	42,000,000	0.19%
SARATOGA UNIFIED SCHOOL DISTRICT	1	1,100,000	0.00%
SUNNYVALE	1	2,710,000	0.01%
TOTAL, SANTA CLARA COUNTY	31	311,859,500	1.39%
SANTA CRUZ COUNTY			
SANTA CRUZ COUNTY	1	30,000,000	0.13%
SANTA CRUZ COUNTY REDEVELOPMENT AGENCY	1	2,975,000	0.01%
SANTA CRUZ METROPOLITAN TRANSIT DISTRICT	1	2,550,000	0.01%
SCOTTS VALLEY	2	9,450,000	0.04%
SOQUEL CREEK WATER DISTRICT	1	3,500,000	0.02%
TOTAL, SANTA CRUZ COUNTY	6	48,475,000	0.22%
SHASTA COUNTY			
ANDERSON UNION HIGH SCHOOL DISTRICT EDUCATIONAL			
FACILITIES CORPORATION	1	6,785,000	0.03%
REDDING	4	60,882,397	0.27%
REDDING JOINT POWERS FINANCING AUTHORITY	1	23,770,000	0.11%
REDDING REDEVELOPMENT AGENCY	1	4,790,000	0.02%
SHASTA COUNTY	2	242,840	0.00%
SHASTA COUNTY (CSAC) ¹²	1	4,000,000	0.02%
SHASTA DAM AREA PUBLIC UTILITY DISTRICT	1	64,932	0.00%
TOTAL, SHASTA COUNTY	11	100,535,169	0.45%
SIERRA COUNTY			
SIERRA COUNTY (CSAC) ¹²	1	850,000	0.00%
TOTAL, SIERRA COUNTY	1	850,000	0.00%



ISSUER	# OF ISSUES	AMOUNT ISSUED(\$)	PERCENT OF TOTAL
SISKIYOU COUNTY			
DUNSMUIR	1	1,015,000	0.60%
MOUNT SHASTA	1	8,135,000	0.04%
SISKIYOU COUNTY (CSAC) ¹²	1	3,650,000	0.02%
TOTAL, SISKIYOU COUNTY	3	12,800,000	0.06%
SOLANO COUNTY			
BENICIA .	2	12,700,000	0.06%
FAIRFIELD	1	2,536,000	0.01%
FAIRFIELD PUBLIC FINANCING AUTHORITY	1	50,945,000	0.23%
INTERCOMMUNITY HOSPITAL FINANCING AUTHORITY	1	41,750,000	0.19%
RIO VISTA	1	550,000	0.00%
SOLANO COUNTY	2	33,700,000	0.15%
VACAVILLE	· 2	8,512,628	0.04%
VALLEJO	1	4,540,000	0.02%
VALLEJO REDEVELOPMENT AGENCY	1	2,485,000	0.01%
TOTAL, SOLANO COUNTY	12	157,718,628	0.71%
SONOMA COUNTY			
ANALY UNION HIGH SCHOOL DISTRICT (CSBAFC) 12	1	1,035,000	0.00%
CINNABAR ELEMENTARY SCHOOL DISTRICT (CSBAFC) 12	1	100,000	0.00%
COTATI	1	673,898	0.00%
COTATI COMMUNITY REDEVELOPMENT AGENCY	1	2,500,000	0.01%
COTATI-ROHNERT PARK UNIFIED SCHOOL DISTRICT	1	2,100,000	0.01%
GRAVENSTEIN ELEMENTARY SCHOOL DISTRICT (CSBAFC) 12	1	720,000	0.00%
HARMONY UNION SCHOOL DISTRICT (CSBAFC) 12	1	215,000	0.00%
HEALDSBURG UNION HIGH SCHOOL DISTRICT	1	1,500,000	0.01%
HEALDSBURG UNION SCHOOL DISTRICT	1	1,000,000	0.00%
HORICON ELEMENTARY SCHOOL DISTRICT (CSBAFC)	1	110,000	0.00%
KENWOOD ELEMENTARY SCHOOL DISTRICT (CSBAFC) 12	1	155,000	0.00%
LIBERTY ELEMENTARY SCHOOL DISTRICT (CSBAFC)	1	40,000	0.00%

			<u>*</u>
terure	# OF	AMOUNT 1	PERCENT
ISSUER	1SSUES	ISSUED(\$)	OF TOTAL 6
OAK GROVE UNION ELEMENTARY SCHOOL DISTRICT (CSBAFC) 12	1	290,000	0.00%
OLD ADOBE UNION SCHOOL DISTRICT (CSBAFC) 12	1	655,000	0.00%
PETALUMA	2	4,750,000	0.02%
RINCON VALLEY UNION ELEMENTARY SCHOOL DISTRICT (CSBAFC) 12	1	1,595,000	0.01%
SANTA ROSA	4	39,095,000	0.17%
SANTA ROSA HIGH SCHOOL AND SANTA ROSA SCHOOL DISTRICTS	1	5,000,000	0.02%
SEBASTOPOL .	1	4,010,000	0.02%
SEBASTOPOL UNION ELEMENTARY SCHOOL DISTRICT (CSBAFC) 12	1	870,000	0.00%
SONOMA COUNTY	2	23,003,765	0.10%
SONOMA COUNTY BOARD OF EDUCATION (CSBAFC) 12	1	4,470,000	0.02%
SONOMA VALLEY UNIFIED SCHOOL DISTRICT	1	1,450,000	0.01%
WILLMAR UNION ELEMENTARY SCHOOL DISTRICT (CSBAFC) 12	1	175,000	0.00%
WINDSOR ELEMENTARY SCHOOL DISTRICT (CSBAFC)	1	470,000	0.00%
TOTAL, SONOMA COUNTY	30	95,982,663	0.43%
STANISLAUS COUNTY			
HUGHSON UNION HIGH SCHOOL DISTRICT	1	1,200,000	0.01%
MODESTO	2	2,389,101	0.01%
OAKDALE	1	912,211	0.00%
OAKDALE PUBLIC FINANCING AUTHORITY	1	3,400,000	0.02%
SALIDA AREA PUBLIC FACILITIES FINANCING AGENCY			
CFD NO 1988-1	1	11,175,000	0.05%
STANISLAUS COUNTY	1 `	70,000,000	0.31%
STANISLAUS UNION SCHOOL DISTRICT	1	4,000,000	0.02%
TOTAL, STANISLAUS COUNTY	8	93,076,312	0.42%
SUTTER COUNTY			
YUBA CITY	1	5,000,000	0.02%
YUBA CITY UNIFIED SCHOOL DISTRICT (CSBAFC) 12	1	3,155,000	0.01%
TOTAL, SUTTER COUNTY	2	8,155,000	0.04%
	_	-,,	0.07%

ISSUER	# OF ISSUES	AMOUNT Issued(\$)	PERCENT OF TOTAL
	200020	133025(4)	<u>or toral</u>
TEHAMA COUNTY			
TEHAMA COUNTY	1	3,600,000	0.02%
TOTAL, TEHAMA COUNTY	1	3,600,000	0.02%
TRINITY COUNTY			
TRINITY COUNTY (CSAC) 12	1	2,750,000	0.01%
TRINITY COUNTY PUBLIC UTILITIES DISTRICT	1	500,000	0.00%
TOTAL, TRINITY COUNTY	2	3,250,000	0.01%
TULARE COUNTY			
DINUBA REDEVELOPMENT AGENCY	1	2,100,000	0.01%
LINDSAY UNIFIED SCHOOL DISTRICT (CSBAFC) 12	1	1,000,000	0.00%
PORTERVILLE INDUSTRIAL DEVELOPMENT AUTHORITY	1	5,500,000	0.02%
TULARE COUNTY	2	7,300,000	0.03%
VISALIA UNIFIED SCHOOL DISTRICT	1	2,070,000	0.01%
TOTAL, TULARE COUNTY	6	17,970,000	0.08%
TUOLUMNE COUNTY			
TUOLUMNE COUNTY (ESAC) 12	1	3,100,000	0.01%
TOTAL, TUOLUMNE COUNTY	1	3,100,000	0.01%
VENTURA COUNTY			
CAMARILLO	3	24,625,000	0.11%
CONEJO VALLEY UNIFIED SCHOOL DISTRICT	1	5,000,000	0.02%
FILLMORE	1	3,475,000	0.02%
FILLMORE UNIFIED SCHOOL DISTRICT	1	1,000,000	0.00%
MOORPARK UNIFIED SCHOOL DISTRICT	1	1,600,000	0.01%
OJAI UNIFIED SCHOOL DISTRICT	1	1,200,000	0.01%
OXNARD REDEVELOPMENT AGENCY	1	10,400,000	0.05%
OXNARD UNION HIGH SCHOOL DISTRICT	2	14,500,000	0.06%
PLEASANT VALLEY SCHOOL DISTRICT	1	2,000,000	0.01%

<u>issuer</u>	# OF <u>Issues</u>	AMOUNT ISSUED(\$)	PERCENT OF TOTAL
SAN BUENAVENTURA	1	16,000,000	0.07%
SANTA PAULA SCHOOL DISTRICT	1	1,200,000	0.01%
SIMI VALLEY	2	40,000,000	0.18%
SIMI VALLEY UNIFIED SCHOOL DISTRICT	1	10,000,000	0.04%
THOUSAND OAKS	1	1,657,574	0.01%
THOUSAND OAKS REDEVELOPMENT AGENCY	1	22,000,000	0.10%
TRIUNFO COUNTY SANITATION DISTRICT	1	5,000,000	0.02%
VENTURA COUNTY	1	50,000,000	0.22%
VENTURA COUNTY COMMUNITY COLLEGE DISTRICT	1	4,750,000	0.02%
VENTURA REGIONAL COUNTY SANITATION DISTRICT	1	4,850,000	0.02%
VENTURA UNIFIED SCHOOL DISTRICT	1	5,000,000	0.02%
TOTAL, VENTURA COUNTY	24	224,257,574	1.00%
YOLO COUNTY			
WEST SACRAMENTO	1	1,945,000	0.01%
WOODLAND	2	8,570,000	0.04%
YOLO COUNTY	1	5,000,000	0.02%
YOLO COUNTY BOARD OF EDUCATION (CSBAFC) 12	1	1,000,000	0.00%
TOTAL YOLO COUNTY	5	16,515,000	0.07%
YUBA COUNTY			
MARYSVILLE JOINT UNIFIED SCHOOL DISTRICT	1	160,800	0.00%
MARYSVILLE JOINT UNIFIED SCHOOL DISTRICT (CSBAFC) 12	1	4,795,000	0.02%
YUBA COUNTY	1	5,000,000	0.02%
TOTAL, YUBA COUNTY	3	9,955,800	0.04%
MULTIPLE COUNTIES 11 ABAG FINANCE CORPORATION (ALAMEDA, NEWARK, ROCKLIN,			
WATSONVILLE) 12	1	9,400,000	0.04%
ALAMEDA-CONTRA COSTA TRANSIT DISTRICT	2	33,490,000	0.15%
ALAN HANCOCK COMMUNITY COLLEGE DISTRICT (CSBAFC) 12	1	3,500,000	0.02%



ISSUER	# OF ISSUES	AMOUNT ISSUED(\$)	PERCENT OF TOTAL
BUTTE COMMUNITY COLLEGE DISTRICT	1	3,125,000	0.01%
CALIFORNIA SCHOOL BOARDS ASSOCIATION FINANCE CORPORATION		2,.22,000	0.012
(FRUITVALE SD, HAYWARD USD, KINGSBURG JUHSD,			
SUMMERVILLE UHSD, TWAIN HARTE-LONG BARN USD,			
WILLITS USD) 12	1	3,290,000	0.01%
CALIFORNIA SCHOOL BOARDS ASSOCIATION FINANCE CORPORATION			
(COACHELLA VALLEY USD, NAPA CO OFFICE OF EDUCATION,			
NUVIEW USD) 12	1	2,560,000	0.01%
CALIFORNIA SPECIAL DISTRICTS ASSOCIATION FINANCE			
CORPORATION (TURLOCK IRRIGATION DIST) 12	1	22,180,000	0.10%
CALIFORNIA SPECIAL DISTRICTS ASSOCIATION FINANCE			•
CORPORATION (AMADOR CO WD, ARCADE CREEK RPD, AUBURN			
AREA RPD, BIG BEAR CITY CSD, CALIFORNIA PINES CSD,			
HEBER PUD, IDYLLWILD WD, PLEASANT HILL RPD, VICTORVILLE			
RPD) ¹²	1	8,195,000	0.04%
CALIFORNIA SPECIAL DISTRICTS ASSOCIATION FINANCE			
CORPORATION (CAPISTRANO BEACH SAND, CLOVIS CD, ELSINORE			
WD, INDIAN WELLS WD, SANTA CRUZ PD, WEAVERVILLE SAND,			
YORBA LINDA ND) 12	1	8,875,000	0.04%
CALIFORNIA STATEWIDE COMMUNITIES DEVELOPMENT AUTHORITY	21	60,750,000	0.27%
COACHELLA VALLEY WATER DISTRICT	1	681,698	0.00%
DELANO JOINT UNION HIGH SCHOOL DISTRICT	1	3,300,000	0.01%
DESERT COMMUNITY COLLEGE DISTRICT	1	3,000,000	0.01%
DUBLIN JOINT UNIFIED SCHOOL DISTRICT	1	2,250,000	0.01%
EAST BAY REGIONAL PARK DISTRICT	1	45,000,000	0.20%
FEATHER RIVER COMMUNITY COLLEGE DISTRICT (CSBAFC)	1	790,000	0.00%
FULLERTON UNION HIGH SCHOOL DISTRICT	1	5,000,000	0.02%
GALT JOINT UNION ELEMENTARY SCHOOL DISTRICT	1	134,741	0.00%
GALT JOINT UNION HIGH SCHOOL DISTRICT	1	136,211	0.00%

	# OF	AMOUNT	PERCENT
ISSUER	<u>ISSUES</u>	ISSUED(\$)	OF TOTAL
GAVILAN JOINT COMMUNITY COLLEGE DISTRICT	1	2,610,000	0.01%
GRANT JOINT UNION HIGH SCHOOL DISTRICT	1	9,525,000	0.04%
HARTNELL COMMUNITY COLLEGE DISTRICT (CSBAFC) 12	1	4,000,000	0.02%
JURUPA UNIFIED SCHOOL DISTRICT (CSBAFC) 12	1	4,970,000	0.02%
KERN COMMUNITY COLLEGE DISTRICT	1	5,000,000	0.02%
KIRKWOOD MEADOWS PUBLIC UTILITY DISTRICT	1	2,324,566	0.01%
LIVERMORE VALLEY JOINT UNIFIED SCHOOL DISTRICT	1	3,800,000	0.02%
LOMA PRIETA JOINT UNION SCHOOL DISTRICT (CSBAFC) ¹²	1	565,000	0.00%
M-S-R PUBLIC POWER AGENCY	1	86,000,000	0.38%
MAYERS MEMORIAL HOSPITAL DISTRICT	1	7,685,000	0.03%
METROPOLITAN WATER DISTRICT OF SOUTHERN CALIFORNIA	1	215,000,000	0.96%
MODESTO IRRIGATION DISTRICT	2	40,000,000	0.18%
MONTEREY BAY UNIFIED AIR POLLUTION CONTROL DISTRICT	1	4,305,000	0.02%
NAPA VALLEY COMMUNITY COLLEGE DISTRICT	1	1,700,000	0.01%
NEVADA IRRIGATION DISTRICT	1	8,300,000	0.04%
NORTH KERN VOCATIONAL TRAINING CENTER AUTHORITY	1	1,140,080	0.01%
NORTHERN CALIFORNIA POWER AGENCY	2	84,702,583	0.38%
PAJARO VALLEY UNIFIED SCHOOL DISTRICT (CSBAFC) 12	1	4,970,000	0.02%
PANOCHE WATER DISTRICT	1	4,660,000	0.02%
PIERCE JOINT UNIFIED SCHOOL DISTRICT (CSBAFC) 12	1	580,000	0.00%
RIVERSIDE COMMUNITY COLLEGE DISTRICT	2	10,820,000	0.05%
SAN GABRIEL VALLEY SCHOOLS FINANCING AUTHORITY	2	17,790,000	0.08%
SAN LUIS OBISPO COUNTY COMMUNITY COLLEGE DISTRICT	1	2,850,000	0.01%
SANTA MARIA JOINT HIGH SCHOOL DISTRICT (CSBAFC) 12	1	2,730,000	0.01%
SIERRA JOINT COMMUNITY COLLEGE DISTRICT	1	2,000,000	0.01%
SIERRA JOINT UNION HIGH SCHOOL DISTRICT (CSBAFC) 12	1	1,405,000	0.01%
SOUTH COAST AIR QUALITY MANAGEMENT DISTRICT	1	60,000,000	0.27%
SOUTHERN CALIFORNIA HOME FINANCING AUTHORITY	1	52,875,000	0.24%
SOUTHERN CALIFORNIA PUBLIC POWER AUTHORITY	2	942,755,000	4.22%
TRANSMISSION AGENCY OF NORTHERN CALIFORNIA	1	60,000,000	0.27%

ISSUER	# OF <u>Issues</u>	AMOUNT Issued(\$) ¹	PERCENT OF TOTAL
TURLOCK IRRIGATION DISTRICT	15	748,835	0.00%
WOODLAND JOINT UNIFIED SCHOOL DISTRICT (CSBAFC) 12	1	4,230,000	0.02%
YOSEMITE COMMUNITY COLLEGE DISTRICT	1	4,500,000	0.02%
YUBA COMMUNITY COLLEGE DISTRICT	1	3,500,000	0.02%
TOTAL, MULTIPLE COUNTIES	93	1,873,698,634	8.38%
TOTAL	1,043	15,438,221,695	69.06%



TABLE A-12 TEN LARGEST 1989 LOCAL DEBT FINANCINGS

ISSUER	AMOUNT 1 SSUED (\$)	TYPE OF DEBT	DIDDOCE OF DELL	TYPE OF SALE
<u></u>	133020(4)	TIPE OF DEBI	PURPOSE OF DEBT	UF SALE
LOS ANGELES COUNTY	950,000,000	TAX AND REVENUE ANTICIPATION NOTES	CASH FLOW	NEGOTIATED
SOUTHERN CALIFORNIA PUBLIC POWER AUTHORITY	647,750,000	ENTERPRISE REVENUE BONDS	POWER GENERATION/TRANSMISSION	NEGOTIATED
LOS ANGELES COUNTY	500,000,000	TAX AND REVENUE ANTICIPATION NOTES	CASH FLOW	NEGOTIATED
LOS ANGELES CONVENTION AND EXHIBITION CENTER AUTHORITY	350,000,000	CERTIFICATES OF PARTICIPATION	CONVENTION CENTER	NEGOTIATED
SOUTHERN CALIFORNIA PUBLIC POWER AUTHORITY	295,005,000	ENTERPRISE REVENUE BONDS	POWER GENERATION/TRANSMISSION	NEGOTIATED
LONG BEACH	242,000,000	ENTERPRISE REVENUE BONDS	PORTS/MARINA	COMPETITIVE
METROPOLITAN WATER DISTRICT OF SOUTHERN CALIFORNIA	215,000,000	GENERAL OBLIGATION BONDS	WATER SUPPLY/STORAGE	NEGOT LATED
RIVERSIDE COUNTY ASSET LEASING CORPORATION	200,102,533	ENTERPRISE REVENUE BONDS	HOSPITAL	NEGOTIATED
SAN DIEGO COUNTY REGIONAL TRANSPORTATION COMMISSION	175,000,000	LIMITED TAX OBLIGATION BONDS	PUBLIC TRANSIT	NEGOTIATED
LOS ANGELES COUNTY TRANSPORTATION COMMISSION	174,303,858	LIMITED TAX OBLIGATION BONDS	PUBLIC TRANSIT	NEGOTIATED



TABLE A-13 TEN SMALLEST 1989 LOCAL DEBT FINANCINGS

ISSUER	AMOUNT ISSUED(\$)	TYPE OF DEBT	PURPOSE OF DEBT	TYPE OF SALE
SALINAS	15,022	LIMITED TAX OBLIGATION BONDS	MULTIPLE CAPITAL IMPROVEMENTS	NEGOTIATED
SAN DIEGO	23,024	SPECIAL ASSESSMENT BONDS	MULTIPLE CAPITAL IMPROVEMENTS	COMPETITIVE
SAN DIEGO	24,515	SPECIAL ASSESSMENT BONDS	MULTIPLE CAPITAL IMPROVEMENTS	COMPETITIVE
TURLOCK IRRIGATION DISTRICT	27,161	SPECIAL ASSESSMENT BONDS	WATER SUPPLY/STORAGE	NEGOTIATED
TURLOCK IRRIGATION DISTRICT	28,419	SPECIAL ASSESSMENT BONDS	WATER SUPPLY/STORAGE	NEGOTIATED
TURLOCK IRRIGATION DISTRICT	34,160	SPECIAL ASSESSMENT BONDS	WATER SUPPLY/STORAGE	NEGOTIATED
TURLOCK IRRIGATION DISTRICT	34,525	SPECIAL ASSESSMENT BONDS	WATER SUPPLY/STORAGE	NEGOTIATED
EL CAJON	35,275	SPECIAL ASSESSMENT BONDS	STREET CONSTRUCTION/IMPROVEMENTS	NEGOTIATED
TURLOCK IRRIGATION DISTRICT	38,353	SPECIAL ASSESSMENT BONDS	WATER SUPPLY/STORAGE	NEGOTIATED
TURLOCK IRRIGATION DISTRICT	39,850	SPECIAL ASSESSMENT BONDS	WATER SUPPLY/STORAGE	NEGOTIATED

ISSUER	NOTES AND COMMERCIAL PAPER		GENERAL OBLIGATION BONDS	LIMITED TAX OBLIGATION BONDS	ENTERPRISE REVENUE BONDS		CONDUIT	
ALAMEDA COUNTY								
ALAMEDA	5,000,000	1	•	-	-		-	
ALAMEDA CFD NO 1	-		•	17,000,000	1 -		-	
ALAMEDA COUNTY	-		-	-	-		-	
ALAMEDA COUNTY INDUSTRIAL DEVELOPMENT AUTHORITY	-		-	-	-		550,000	1
ALAMEDA HOUSING AUTHORITY	-		-	-	11,400,000	1	•	
ALAMEDA UNIFIED SCHOOL DISTRICT	-		47,660,000 1	-			-	
ALBANY	1,700,000	1	-	-	-		-	
ALBANY PUBLIC FACILITIES FINANCING AUTHORITY	-		-	-	-		-	
BERKELEY	12,000,000	1	-	-	-		-	
CASTRO VALLEY UNIFIED SCHOOL DISTRICT	2,100,000	1	-	-	-		-	
EDEN TOWNSHIP HOSPITAL DISTRICT	-		-	-	31,920,000	1	` -	
FREMONT	9,000,000	1	-	-	-		-	
HAYWARD	-		· -	-	-		-	
HAYWARD PUBLIC FINANCING AUTHORITY	-		-	-	-		-	
HAYWARD REDEVELOPMENT AGENCY	-		-	•	-		-	
LIVERMORE	4,050,000	1	•	-	-		11,400,000	1
LIVERMORE AREA RECREATION AND PARK DISTRICT	•		-	-	-		-	•
LOCAL GOVERNMENT FINANCE AUTHORITY (OAKLAND RDA) 12	-		•	-	-		-	
NEWARK INDUSTRIAL DEVELOPMENT AUTHORITY	-		-	_	-		3,000,000	1
NEWARK UNIFIED SCHOOL DISTRICT	2,150,000	1	-	-	-		-	-
OAKLAND	22,500,000	1	-	•	-		-	
OAKLAND UNIFIED SCHOOL DISTRICT			•	. •			-	
PIEDMONT UNIFIED SCHOOL DISTRICT	1,175,000	1	-	•	_		-	
PLEASANTON		•	-	_	_		8,160,000	1
PLEASANTON UNIFIED SCHOOL DISTRICT	3,200,000	1	9,000,000 1	-	-		-	•
PORT OF OAKLAND	75,000,000	1	-	-	181,469,670	3	-	

ISSUER	SPECIAL ASSESSMENT BONDS		TAX ALLOCATION BONDS	PUBLIC LEASE REVENUE		OTHER BONDS	CERTIFICATES OF PARTICIPATION/	
ALAMEDA COUNTY								
ALAMEDA	36,168,180	1	-	-		-	-	
ALAMEDA CFD NO 1	-		•			-	-	
ALAMEDA COUNTY	-		-	-		-	26,663,765	1
ALAMEDA COUNTY INDUSTRIAL DEVELOPMENT AUTHORITY	-		-	-		-	-	
ALAMEDA HOUSING AUTHORITY	-		-	-		-	-	
ALAMEDA UNIFIED SCHOOL DISTRICT	-		-	-		-	-	
ALBANY	-		-	-		-	-	
ALBANY PUBLIC FACILITIES FINANCING AUTHORITY	-		-	1,845,000	1	-	-	
BERKELEY	-		-	-		-	27,620,000	1
CASTRO VALLEY UNIFIED SCHOOL DISTRICT	-		-	-		-	2,520,000	1
EDEN TOWNSHIP HOSPITAL DISTRICT	-		-	-		-	•	
FREMONT	5,406,001	4	-	-		-	-	
HAYWARD	6,214,297	1	-	-		-	-	
HAYWARD PUBLIC FINANCING AUTHORITY			-	6,400,000	1	-	-	
HAYWARD REDEVELOPMENT AGENCY			6,270,000	1 -		-	-	
LIVERMORE	19,433,487	2	-	-		-	9,840,000	2
LIVERMORE AREA RECREATION AND PARK DISTRICT	-		-	-		-	3,550,000	1
LOCAL GOVERNMENT FINANCE AUTHORITY (OAKLAND RDA) 12	-		-	-		92,399,273	1 -	
NEWARK INDUSTRIAL DEVELOPMENT AUTHORITY	-		-	-		-	-	
NEWARK UNIFIED SCHOOL DISTRICT			-	-		-	-	
OAKLAND	4,365,000	1	-	-		-	-	
OAKLAND UNIFIED SCHOOL DISTRICT	-		-	•		-	13,535,000	1
PIEDMONT UNIFIED SCHOOL DISTRICT	-		-	-		-	-	
PLEASANTON	-		-	-		-	4,990,000	1
PLEASANTON UNIFIED SCHOOL DISTRICT	-		-	-		-		-
PORT OF OAKLAND	•		-	-		-	-	

ISSUER	NOTES AND COMMERCIAL PAPER		GENERAL OBLIGATION BONDS	LIMITED TAX OBLIGATION BONDS	ENTERPRISE REVENUE BONDS		CONDUIT	
SAN LEANDRO	-		_	<u>-</u>	-		16,125,000	1
SAN LEANDRO UNIFIED SCHOOL DISTRICT	3,250,000	1	•	_			-	•
SAN LORENZO UNIFIED SCHOOL DISTRICT	4,100,000	1	_	-	•		_	
UNION CITY	3,000,000	1	-	-	-		21,290,000	2
UNION SANITARY DISTRICT	-		•	-	7,975,000	1	-	-
AMADOR COUNTY								
PLYMOUTH	-		-	-	150,000	1	-	
BUTTE COUNTY								
BUTTE COUNTY	4,365,000	1	-	-	-		-	
CHICO	-		-	•	-		-	
OROVILLE	-		-	-	-		19,215,000	1
OROVILLE REDEVELOPMENT AGENCY	-		-	-	-		-	
THERMALITO UNION ELEMENTARY SCHOOL DISTRICT	-		-	-	-		-	
CALAVERAS COUNTY								
BRET HARTE UNION HIGH SCHOOL DISTRICT (CSBAFC)	535,000	1	•	_	•		_	
CALAVERAS COUNTY (CSAC) 12	1,700,000	1	-	-	-			
CALAVERAS COUNTY WATER DISTRICT	•		-	-	_		.	
MARK TWAIN UNION ELEMENTARY SCHOOL DISTRICT								
(CSBAFC) ¹²	215,000	1	•	•	-		-	
COLUSA COUNTY (CSAC) 12	1,000,000	1	-	•	-		-	

<u>ISSUER</u>	SPECIAL ASSESSMENT BONDS		TAX ALLOCATION BONDS		PUBLIC LEASE REVENUE	OTHER BONDS	CERTIFICATES OF PARTICIPATION/	
SAN LEANDRO	-		-		-	-	-	
SAN LEANDRO UNIFIED SCHOOL DISTRICT	-		-		-	-	2,380,000	1
SAN LORENZO UNIFIED SCHOOL DISTRICT	-		-		-	-	-	
UNION CITY	670,000	1	-		-	-	-	
UNION SANITARY DISTRICT	-		-		-	•	-	
AMADOR COUNTY						•		
PLYMOUTH	-		-		-	-	-	
BUTTE COUNTY								
BUTTE COUNTY	-		-		-	_	-	
CHICO	2,375,000	2	-		-	-	-	
OROVILLE	-		-		-	-	-	
OROVILLE REDEVELOPMENT AGENCY	-		2,250,000	1	-	-	•	
THERMALITO UNION ELEMENTARY SCHOOL DISTRICT	-		-		-	-	145,079	1
CALAVERAS COUNTY								
BRET HARTE UNION HIGH SCHOOL DISTRICT (CSBAFC) 12	-		-		-	•	-	
CALAVERAS COUNTY (CSAC) 12	-		-		-	-	•	
CALAVERAS COUNTY WATER DISTRICT	1,711,218	1	-		-	-	3,285,000	1
MARK TWAIN UNION ELEMENTARY SCHOOL DISTRICT (CSBAFC) ¹²	-		-		-	-	-	
COLUSA COUNTY COLUSA COUNTY (CSAC) ¹²	-		-		-		-	

ISSUER	NOTES AND COMMERCIAL PAPER		GENERAL OBLIGATION BONDS		LIMITED TAX OBLIGATION BONDS	ENTERPRISE REVENUE BONDS	CONDUIT	
CONTRA COSTA COUNTY			~					
ACALANES UNION HIGH SCHOOL DISTRICT	2,350,000	1	10,000,000	1	•	•	_	
ANTIOCH	-		-		•	•	-	
ANTIOCH UNIFIED SCHOOL DISTRICT	2,400,000	1	-		_	•	-	
BRENTWOOD JOINT POWERS FINANCING AUTHORITY	-		-		•	•	-	
CLAYTON	•		-		-	-	-	
CONCORD	•		-		-	-	9,100,000	1
CONTRA COSTA COMMUNITY COLLEGE DISTRICT	5,000,000	1	-		-	-	•	
CONTRA COSTA COUNTY	57,000,000	1	-		-	-	104,960,000	3
EL CERRITO	1,800,000	1	-		-	• •	• •	
HERCULES	-		-		-	-	-	
MARTINEZ UNIFIED SCHOOL DISTRICT	1,400,000	1	15,000,000	1	-	-	•	
MT DIABLO UNIFIED SCHOOL DISTRICT	4,950,000	1	-		-	-	-	
PITTSBURG UNIFIED SCHOOL DISTRICT	3,100,000	1	-		-	-	-	
PLEASANT HILL	5,000,000	1	-		-	-	•	
SAN PABLO	-		-		-	-	-	
SAN RAMON VALLEY FIRE PROTECTION DISTRICT	-		-		-	-	-	
SAN RAMON VALLEY UNIFIED SCHOOL DISTRICT	-		-		-	-	-	
DEL NORTE COUNTY								
CRESCENT CITY	1,615,000	1	-		-	-	-	
DEL NORTE COUNTY	•		-		-	-	-	
DEL NORTE COUNTY UNIFIED SCHOOL DISTRICT	•		-		-	-	-	
EL DORADO COUNTY								
PLACERVILLE	-		-		-	415,000	l -	
SOUTH TAHOE JOINT POWERS FINANCING AUTHORITY	60,000,000	1	-		•	•	-	

CALIFORNIA DEBT COMMISSION

<u>ISSUER</u>	SPECIAL ASSESSMENT BONDS		TAX ALLOCATION BONDS	PUBLIC LEASE REVENUE	OTHER BONDS	CERTIFICATES OF PARTICIPATION/	
CONTRA COSTA COUNTY							
ACALANES UNION HIGH SCHOOL DISTRICT	-		-	-	-	=	
ANTIOCH	40,647,568	2	-	-	-	-	
ANTIOCH UNIFIED SCHOOL DISTRICT	-		•	-	-	-	
BRENTWOOD JOINT POWERS FINANCING AUTHORITY	-		-	-	17,800,000	1 -	
CLAYTON	13,345,000	1	-	-	- •	-	
CONCORD	183,200	1	•	-	-	-	
CONTRA COSTA COMMUNITY COLLEGE DISTRICT	-		•	-	-	•	
CONTRA COSTA COUNTY	1,460,703	2	-	-	•	-	
EL CERRITO	-		-	-	-	-	
HERCULES	13,185,000	1	-	-	-	-	
MARTINEZ UNIFIED SCHOOL DISTRICT	-		-	-	-	-	
MT DIABLO UNIFIED SCHOOL DISTRICT	-		-	-	-	-	
PITTSBURG UNIFIED SCHOOL DISTRICT	-		-	-	-	-	
PLEASANT HILL	-		-	-	-	-	
SAN PABLO	5,825,000	1	-	-	-	-	
SAN RAMON VALLEY FIRE PROTECTION DISTRICT	-		-	-	-	13,110,000	1
SAN RAMON VALLEY UNIFIED SCHOOL DISTRICT	•		•	-	-	26,000,000	1
DEL NORTE COUNTY							
CRESCENT CITY			-	-	-	-	
DEL NORTE COUNTY	-		-	-	•	4,500,000	1
DEL NORTE COUNTY UNIFIED SCHOOL DISTRICT	-		-	-	-	400,000	1
EL DORADO COUNTY							
PLACERVILLE	964,260	1	-	•	-	-	
SOUTH TAHOE JOINT POWERS FINANCING AUTHORITY	•		-	-	-	-	

<u>ISSUER</u>	NOTES AND COMMERCIAL PAPER		GENERAL OBLIGATION BONDS		LIMITED TAX OBLIGATION BONDS	ENTERPRISE REVENUE BONDS	CONDUIT REVENUE BONDS
FRESNO COUNTY							
CALIFORNIA SCHOOL BOARDS ASSOCIATION FINANCE CORPORATION (FRESNO USD)	_		-				_
CLOVIS	-		-		-	_	7,500,000 1
CLOVIS UNIFIED SCHOOL DISTRICT	6,800,000	1	12,500,000	1	-	•	.,500,000
COALINGA	-		-	·	-	-	-
COALINGA HOSPITAL DISTRICT	_		9,500,000	1	-	-	-
FRESNO	10,000,000	1	-	•	-	-	19,915,000 2
FRESNÔ COUNTY	50,000,000	1	-		-	-	.,,,,,,,,,,,
FRESNO COUNTY WATERWORKS DISTRICT NO 41	-		600,000	2	-	-	•
FRESNO METROPOLITAN FLOOD CONTROL DISTRICT	-		-	-	-	-	-
FRESNO UNIFIED SCHOOL DISTRICT	18,700,000	1			-	-	-
HURON	-		-		-	-	-
MENDOTA JOINT POWERS FINANCING AUTHORITY	_		-		-	-	_
MENDOTA REDEVELOPMENT AGENCY	-		-		-	_	_
PINE RIDGE ELEMENTARY SCHOOL DISTRICT	_		920,000	1	-	-	
SANGER UNIFIED SCHOOL DISTRICT	2,000,000	1	-	•	-	_	_
WASHINGTON UNION HIGH SCHOOL DISTRICT	-	·	3,000,000	1	-	-	-
GLENN COUNTY							
GLENN COUNTY (CSAC) 12	2,250,000	1	-		_	_	_
NORTHEAST WILLOWS COMMUNITY SERVICES DISTRICT	-	•	-			-	<u>-</u>
HUMBOLDT COUNTY							
FORTUNA	1,050,000	1	-		-	_	_
HUMBOLDT COUNTY	4,500,000	1	-		-	_	_
JACOBY CREEK SCHOOL DISTRICT	-	•	650,000	1	-	•	-
			220,000	•			

<u>ISSUER</u>	SPECIAL ASSESSMENT BONDS		TAX ALLOCATION BONDS	PUBLIC LEASE REVENUE	OTHER BONDS	CERTIFICATES OF PARTICIPATION/	
FRESNO COUNTY							
CALIFORNIA SCHOOL BOARDS ASSOCIATION FINANCE							
CORPORATION (FRESNO USD) ¹²	-		-	•	-	2,255,000	1
CLOVIS	-		-	_	-	-	•
CLOVIS UNIFIED SCHOOL DISTRICT	-		-	-	-	_	
COALINGA	-		-	-	·	15,285,000	1
COALINGA HOSPITAL DISTRICT	-		-	-	-	-	·
FRESNO	2,118,191	2	-	-	-	-	
FRESNO COUNTY	65,551	1	-	-	-	-	
FRESNO COUNTY WATERWORKS DISTRICT NO 41	•		-	-	•	-	
FRESNO METROPOLITAN FLOOD CONTROL DISTRICT	1,987,590	1	-	•	-	-	
FRESNO UNIFIED SCHOOL DISTRICT	-		-	-	-	_	
HURON	900,000	1	-	-	-	-	
MENDOTA JOINT POWERS FINANCING AUTHORITY	-		-	-	2,250,000	1 -	
MENDOTA REDEVELOPMENT AGENCY	-		3,760,000	1 -	• •	•	
PINE RIDGE ELEMENTARY SCHOOL DISTRICT	-			•	-	-	
SANGER UNFIED SCHOOL DISTRICT	-		-	•	•	-	
WASHINGTON UNION HIGH SCHOOL DISTRICT	-		-	-	-	-	
GLENN COUNTY							
GLENN COUNTY (CSAC) 12	-		-	-	-	_	
NORTHEAST WILLOWS COMMUNITY SERVICES DISTRICT	325,192	1	•	-	-	-	
HUMBOLDT COUNTY							
FORTUNA	-		•	•	-	-	
HUMBOLDT COUNTY	-			-	-	-	
JACOBY CREEK SCHOOL DISTRICT	-		-	-	•	-	

ISSUER	NOTES AND COMMERCIAL PAPER		GENERAL OBLIGATION BONDS		LIMITED TAX OBLIGATION BONDS	ENTERPRISE <u>Revenue Bonds</u>	CONDUIT REVENUE BONDS
IMPERIAL COUNTY							
BRAWLEY UNION HIGH SCHOOL DISTRICT	-		800,000	1	-	•	- .
CALEXICO REDEVELOPMENT AGENCY	1,750,000	1	-		-	-	-
EL CENTRO	-		-		-	-	-
HOLTVILLE	3,500,000	1	-		-	-	-
IMPERIAL COUNTY	4,000,000	1	-		-	-	-
IMPERIAL UNIFIED SCHOOL DISTRICT			1,200,000	1	•	-	-
KERN COUNTY							
ARVIN	_		-		-	-	-
ARVIN UNION SCHOOL DISTRICT	_		3,150,000	1	-	-	•
BAKERSFIELD	_		-		-	-	20,000,000 1
BAKERSFIELD CITY SCHOOL DISTRICT	_		10,000,000	1	-	-	•
BEARDSLEY SCHOOL DISTRICT	1,200,000	1	-		-	-	•
DELANO	-		-		-	-	
DELANO UNION SCHOOL DISTRICT	3,300,000	1	-		-	-	-
EL TEJON UNIFIED SCHOOL DISTRICT	1,600,000	1	-		-	-	-
GOLDEN EMPIRE SCHOOLS FINANCING AUTHORITY	-		-		-	-	-
KERN COUNTY BOARD OF EDUCATION	4,000,000	1	-		-	-	-
KERN UNION HIGH SCHOOL DISTRICT	5,000,000	1	-		-	•	•
LAMONT PUBLIC UTILITY DISTRICT			-		-	-	-
MC FARLAND UNIFIED SCHOOL DISTRICT	1,300,000	1	-		-	-	-
ROSAMOND COMMUNITY SERVICES DISTRICT	-		-		_	-	-
SIERRA SANDS UNIFIED SCHOOL DISTRICT	2,000,000	1	-		*	•	-
STANDARD ELEMENTARY SCHOOL DISTRICT (CSBAFC) 12	4,250,000	1	-		-	-	-
TAFT	`-		-		-	-	-
TEHACHAPI	-		-		-	-	. -

<u>Issuer</u>	SPECIAL Assessment Bonds		TAX ALLOCATION BONDS	PUBLIC LEASEREVENUE	OTHER BONDS	CERTIFICATES OF PARTICIPATION/ LEASES	
IMPERIAL COUNTY							
BRAWLEY UNION HIGH SCHOOL DISTRICT	-		-	-	-	-	
CALEXICO REDEVELOPMENT AGENCY	-		-	-	-	-	
EL CENTRO	-		-	-	-	4,150,000	1
HOLTVILLE	-		•	•	-	•	
IMPERIAL COUNTY	-		-	-	-	2,745,000	1
IMPERIAL UNIFIED SCHOOL DISTRICT	•		-	-	-	· •	
KERN COUNTY							
ARVIN	71,703	1	-	-	-	-	
ARVIN UNION SCHOOL DISTRICT	-		-	•	-	-	
BAKERSFIELD	-		· <u>-</u>	-	-	-	
BAKERSFIELD CITY SCHOOL DISTRICT	•		-	-	-	4,715,000	1
BEARDSLEY SCHOOL DISTRICT	-		-	-	-	•	
DELANO	-		-	-	-	15,040,080	1
DELANO UNION SCHOOL DISTRICT	-		-	-	•	-	
EL TEJON UNIFIED SCHOOL DISTRICT	•		-	•	-	-	
GOLDEN EMPIRE SCHOOLS FINANCING AUTHORITY	•		-	5,000,000 1	-	-	
KERN COUNTY BOARD OF EDUCATION	-		-	•	•	980,000	1
KERN UNION HIGH SCHOOL DISTRICT	-		-	-	-	•	
LAMONT PUBLIC UTILITY DISTRICT	338,300	1	-	-	-	-	
MC FARLAND UNIFIED SCHOOL DISTRICT	•		-	-	-	-	
ROSAMOND COMMUNITY SERVICES DISTRICT	4,961,870	1	-	-	-	-	
SIERRA SANDS UNIFIED SCHOOL DISTRICT	•		-	•	-	-	
STANDARD ELEMENTARY SCHOOL DISTRICT (CSBAFC) 12	•		-	•	•	-	
TAFT	•		-	-	-	2,065,000	1
TEHACHAPI	1,750,000	1	-	-	-	-	
TEHACHAPI CFD NO 89-1	-		-		-	-	

ISSUER	NOTES AND COMMERCIAL PAPER		GENERAL OBLIGATION BONDS		LIMITED TAX OBLIGATION BONDS		ENTERPRISE REVENUE BONDS		CONDUIT REVENUE BONDS
TEHACHAPI CFD NO 89-1	-		-		7,000,000	1	-		-
TEHACHAPI UNIFIED SCHOOL DISTRICT (CSBAFC) 12	1,500,000	1	-		-		•		-
WASCO	-		-		-		-		•
WASCO PUBLIC FINANCING AUTHORITY	-		-		-		•		•
WASCO PUBLIC UTILITY DISTRICT	-		-		-		2,510,000	1	•
WEST KERN COMMUNITY COLLEGE DISTRICT	1,000,000	1	-		-		•		•
KINGS COUNTY									
AVENAL	~		-		-		982,000	1	· ·
AVENAL PUBLIC FINANCING AUTHORITY	-		-		-			·	•
KINGS COUNTY	5,000,000	1	-		-		-		-
KINGS COUNTY BOARD OF EDUCATION (CSBAFC) ¹²	1,020,000	1	-		-		-		-
LEMOORE REDEVELOPMENT AGENCY	2,000,000	1	-		•		-		-
LEMOORE UNION HIGH SCHOOL DISTRICT (CSBAFC) 12	905,000	1	-		-		-		-
PIONEER UNION SCHOOL DISTRICT (CSBAFC) 12	125,000	1	-		-		•		- ′
LAKE COUNTY									
CALLAYONI COUNTY WATER DISTRICT	-		182,000	1	_		_		_
CLEARLAKE	700,000	1	-	•	_		_		_
LAKE COUNTY	•	-	-		-		-		_
LAKE COUNTY SANITATION DISTRICT	-		-		•		-		-
LASSEN_COUNTY									
LASSEN COUNTY	-		642,000	1	-		-		-
SUSANVILLE SCHOOL DISTRICT	-			1			_		_

ISSUER	SPECIAL ASSESSMENT BONDS	TAX ALLOCATION BONDS	PUBLIC LEASE REVENUE	OTHER BONDS	CERTIFICATES OF PARTICIPATION/ LEASES
TEHACHAPI UNIFIED SCHOOL DISTRICT (CSBAFC) 12	_	_	_		
WASCO	2,455,000 3	-		_	·
WASCO PUBLIC FINANCING AUTHORITY	-	•	8,860,000 1	35,000,000	2 -
WASCO PUBLIC UTILITY DISTRICT	-		0,000,000	33,000,000	_
WEST KERN COMMUNITY COLLEGE DISTRICT	-	-	-	-	-
KINGS COUNTY					-
AVENAL	-	-	-	-	•
AVENAL PUBLIC FINANCING AUTHORITY	-	-	-	11,000,000	1 .
KINGS COUNTY	-	-	•	-	-
KINGS COUNTY BOARD OF EDUCATION (CSBAFC) 12	-	-	-	-	•
LEMOORE REDEVELOPMENT AGENCY	-	-	-	•	•
LEMOORE UNION HIGH SCHOOL DISTRICT (CSBAFC) 12	-	-	-	-	-
PIONEER UNION SCHOOL DISTRICT (CSBAFC) ¹²	-	-	-	-	-
LAKE COUNTY					
CALLAYOMI COUNTY WATER DISTRICT	-	•	-	-	-
CLEARLAKE	-	-	-	-	-
LAKE COUNTY	4,076,926 1	•	-	-	-
LAKE COUNTY SANITATION DISTRICT	247,531 1	-	-	•	•
LASSEN COUNTY			• .		
LASSEN COUNTY	•	-	-	-	6,675,000 2
SUSANVILLE SCHOOL DISTRICT	-	-	-	-	• •

ISSUER	NOTES AND COMMERCIAL PAPER		GENERAL OBLIGATION BONDS	LIMITED TAX OBLIGATION BONDS	ENTERPRISE REVENUE BONDS	CONDUIT REVENUE BONDS
LOS ANGELES COUNTY					•	
ALHAMBRA	-		-		-	-
ALHAMBRA CITY HIGH SCHOOL DISTRICT (LACS/CCD) 12	3,800,000	1	-	•	-	-
ALHAMBRA REDEVELOPMENT AGENCY	•		-	•	•	-
ANTELOPE VALLEY HOSPITAL DISTRICT	-		-	•	52,505,000	1 -
ANTELOPE VALLEY UNION HIGH SCHOOL DISTRICT					, , , , , , , , , , , , , , , , , , , ,	
(LACS/CCD) 12	3,500,000	1	-	-	-	-
ARCADIA REDEVELOPMENT AGENCY	-		-	-	-	-
ARCADIA UNIFIED SCHOOL DISTRICT (LACS/CCD) 12	3,500,000	1	-	-	-	-
BALDWIN PARK	-		•	-	-	-
BALDWIN PARK PUBLIC FINANCING AUTHORITY	-			-	-	-
BALDWIN PARK REDEVELOPMENT AGENCY	-		-	-	-	-
BASSETT UNIFIED SCHOOL DISTRICT (CSBAFC) 12	1,830,000	1	-	-	-	-
BELLFLOWER	-		-	-	-	-
BEVERLY HILLS	-		-	-		•
BURBANK	-		-	-	3,810,000	1 -
BURBANK UNIFIED SCHOOL DISTRICT (LACS/CCD) 12	4,000,000	1	-	•		-
CHARTER OAK UNIFIED SCHOOL DISTRICT (LACS/CCD) 12	3,000,000	1	-	• .	-	•
CITRUS COMMUNITY COLLEGE DISTRICT (LACS/CCD) 12	3,500,000	1	-	-	-	_
CLAREMONT REDEVELOPMENT AGENCY	-		-	-	-	-
COMPTON	-		-	-	-	-
COMPTON COMMUNITY REDEVELOPMENT AGENCY	-		-	-	.	
COVINA REDEVELOPMENT AGENCY			-	-	-	-
COVINA-VALLEY UNIFIED SCHOOL DISTRICT (LACS/CCD) 12	5,000,000	1	-	=		•
CUDAHY REDEVELOPMENT AGENCY	2,000,000	1	-	•	-	-
CULVER CITY REDEVELOPMENT FINANCING AUTHORITY	-		-	-	-	-
CULVER CITY UNIFIED SCHOOL DISTRICT	2,000,000	1	.	-	-	-
	•					

ISSUER	SPECIAL ASSESSMENT BONDS	TAX ALLOCATION BONDS		PUBLIC LEASE REVENUE	OTHER BONDS	CERTIFICATES OF PARTICIPATION/ LEASES	
LOS ANGELES COUNTY							
ALHAMBRA	-	-		-	•	9,815,000	1
ALHAMBRA CITY HIGH SCHOOL DISTRICT (LACS/CCD) 12	-	-		-	-	-	•
ALHAMBRA REDEVELOPMENT AGENCY	-	14,925,000	2	-	-	~	
ANTELOPE VALLEY HOSPITAL DISTRICT	-	-		•	•	_	
ANTELOPE VALLEY UNION HIGH SCHOOL DISTRICT (LACS/CCD) 12	-	_		_			
ARCADIA REDEVELOPMENT AGENCY	-	3,780,000	1	_	- -	-	
ARCADIA UNIFIED SCHOOL DISTRICT (LACS/CCD) 12	_	-	•	_	-	-	
BALDWIN PARK	_			_	_	9 975 000	
BALDWIN PARK PUBLIC FINANCING AUTHORITY	-	20,680,000	1	_	_	8,875,000	1.
BALDWIN PARK REDEVELOPMENT AGENCY	•	1,530,000	1	•	_	-	
BASSETT UNIFIED SCHOOL DISTRICT (CSBAFC) 12	-	.,525,000	•		_	_	
BELLFLOWER	-	_			_	4 020 000	
BEVERLY HILLS	-	• -			_	6,020,000 116,360,000	4
BURBANK	•	-		_	_	110,360,000	'
BURBANK UNIFIED SCHOOL DISTRICT (LACS/CCD) 12	•	-		_	_	<u>-</u>	
CHARTER OAK UNIFIED SCHOOL DISTRICT (LACS/CCD) 12	•	-		•	_	- -	
CITRUS COMMUNITY COLLEGE DISTRICT (LACS/CCD) 12	_	-			_	<u>-</u>	
CLAREMONT REDEVELOPMENT AGENCY	•	8,830,000	1	_	_	_	
COMPTON	_	-	•	_	_	23,930,000	2
COMPTON COMMUNITY REDEVELOPMENT AGENCY	_	98,535,000	2	-		23,730,000	2
COVINA REDEVELOPMENT AGENCY	-	4,900,000	1	_	_	_	
COVINA-VALLEY UNIFIED SCHOOL DISTRICT (LACS/CCD) 12		-	•	_	_	-	
CUDAHY REDEVELOPMENT AGENCY	-	-		-	-	<u>.</u> .	
CULVER CITY REDEVELOPMENT FINANCING AUTHORITY	•	_			1/0 005 //7 3	<u>•</u> _	
CULVER CITY UNIFIED SCHOOL DISTRICT	_	_		-	149,995,467 2	-	
				-	-	-	

CULVER CITY UNIFIED SCHOOL DISTRICT (CSBAFC) ¹² DIAMOND BAR 3,000,000 1
DIAMOND BAR DUARTE DUARTE UNIFIED SCHOOL DISTRICT (CSBAFC) ¹² 1,755,000 1 GARDENA GLENDALE UNIFIED SCHOOL DISTRICT (LACS/CCD) ¹² 5,000,000 1
DUARTE UNIFIED SCHOOL DISTRICT (CSBAFC) 12 1,755,000 1
GARDENA GLENDALE UNIFIED SCHOOL DISTRICT (LACS/CCD) ¹² 5,000,000 1
GARDENA GLENDALE UNIFIED SCHOOL DISTRICT (LACS/CCD) ¹² 5,000,000 1
HACIENDA LA PUENTE UNIFIED SCHOOL DISTRICT (LACS/CCD) ¹² 5,000,000 1
HACIENDA LA PUENTE UNIFIED SCHOOL DISTRICT (LACS/CCD) ¹² 5,000,000 1
HAWTHORNE HAWTHORNE COMMUNITY REDEVELOPMENT AGENCY HAWTHORNE ELEMENTARY SCHOOL DISTRICT (LACS/CCD) ¹² 2,000,000 1 -
HAWTHORNE COMMUNITY REDEVELOPMENT AGENCY HAWTHORNE ELEMENTARY SCHOOL DISTRICT (LACS/CCD) ¹² 2,000,000 1
HAWTHORNE ELEMENTARY SCHOOL DISTRICT (LACS/CCD) 2 2,000,000 1
HUNTINGTON PARK PUBLIC FINANCING AUTHORITY (HERMOSA BEACH, LYNWOOD, VERNON) INDEPENDENT CITIES LEASE FINANCE AUTHORITY (HERMOSA BEACH, LYNWOOD, VERNON) INGLEWOOD REDEVELOPMENT AGENCY INTERMODAL CONTAINER TRANSFER FACILITY JOINT POWERS AUTHORITY IRWINDALE LA HABRA HEIGHTS COUNTY WATER DISTRICT 2,000,000 1
INDEPENDENT CITIES LEASE FINANCE AUTHORITY (HERMOSA BEACH, LYNWOOD, VERNON) INGLEWOOD REDEVELOPMENT AGENCY INTERMODAL CONTAINER TRANSFER FACILITY JOINT POWERS AUTHORITY IRWINDALE LA HABRA HEIGHTS COUNTY WATER DISTRICT A 2,725,000 1 LA MIRADA PUBLIC FINANCING AUTHORITY
(HERMOSA BEACH, LYNWOOD, VERNON) 12
INGLEWOOD REDEVELOPMENT AGENCY INTERMODAL CONTAINER TRANSFER FACILITY JOINT POWERS AUTHORITY IRWINDALE LA HABRA HEIGHTS COUNTY WATER DISTRICT 2,725,000 1
INTERMODAL CONTAINER TRANSFER FACILITY JOINT POWERS AUTHORITY IRWINDALE LA HABRA HEIGHTS COUNTY WATER DISTRICT A MIRADA PUBLIC FINANCING AUTHORITY THE POWERS AUTHORITY A B C C C C C C C C C C C C C C C C C C
POWERS AUTHORITY - - - 52,315,000 1 IRWINDALE -
IRWINDALE
LA HABRA HEIGHTS COUNTY WATER DISTRICT - 2,725,000 1
LA MIRADA PUBLIC FINANCING AUTHORITY
LA VEDUE
LA VERNE
LA VERNE CFD NO 88-1 - 7,080,000 1 - '-
LANCASTER REDEVELOPMENT AGENCY 33,250,000 3
LANCASTER SCHOOL DISTRICT (LACS/CCD) 2,000,000 1
LAWNDALE SCHOOL DISTRICT (LACS/CCD) 12 1,500,000 1
LOCAL GOVERNMENT FINANCE AUTHORITY (LOS ANGELES
COMMUNITY RDA) 12

ISSUER	SPECIAL ASSESSMENT BONDS	TAX ALLOCATION BONDS	PUBLIC LEASE <u>REVENUE</u>	OTHER BONDS	CERTIFICATES OF PARTICIPATION/	
CULVER CITY UNIFIED SCHOOL DISTRICT (CSBAFC) 12	_		-	-	•	
DIAMOND BAR	-	-	•	-	-	
DUARTE	-	•	-	-	16,240,000	1
DUARTE UNIFIED SCHOOL DISTRICT (CSBAFC) 12	-	•	-	•	-	•
GARDENA	-	-	-	-	-	
GLENDALE UNIFIED SCHOOL DISTRICT (LACS/CCD) 12	-	-	-	-	-	
HACIENDA LA PUENTE UNIFIED SCHOOL DISTRICT						
(LACS/CCD) ¹²	-	-	•	-	_	
HAWTHORNE	-	-	•	-	-	
HAWTHORNE COMMUNITY REDEVELOPMENT AGENCY	-	4,290,000 1	-	-	-	
HAWTHORNE ELEMENTARY SCHOOL DISTRICT (LACS/CCD) 12	-	-	-	-	-	
HUNTINGTON PARK PUBLIC FINANCING AUTHORITY	-	-	5,000,000	1 -	-	
INDEPENDENT CITIES LEASE FINANCE AUTHORITY						
(HERMOSA BEACH, LYNWOOD, VERNON) ¹²	•	-	-	•	13,235,000	1
INGLEWOOD REDEVELOPMENT AGENCY	-	8,270,000 1	-		•	
INTERMODAL CONTAINER TRANSFER FACILITY JOINT						
POWERS AUTHORITY	-	-	-	•	-	
IRWINDALE	•	-	-	-	4,125,000	1
LA HABRA HEIGHTS COUNTY WATER DISTRICT	-	•	-	-	-	
LA MIRADA PUBLIC FINANCING AUTHORITY	•	3,195,000 1	•	-	-	
LA VERNE	-	-	-	•	12,000,000	1
LA VERNE CFD NO 88-1	-	-	•	-	-	
LANCASTER REDEVELOPMENT AGENCY	-	-	-	•	-	
LANCASTER SCHOOL DISTRICT (LACS/CCD)	-	-	•	-	-	
LAWNDALE SCHOOL DISTRICT (LACS/CCD) 12	•	•	•	-	-	
LOCAL GOVERNMENT FINANCE AUTHORITY (LOS ANGELES						
COMMUNITY RDA) 12	•	-	-	70,496,150 2	2 -	

CALIFORNIA DEBT COMMISSION

ISSUER	NOTES AND COMMERCIAL PAPER		GENERAL OBLIGATION BONDS	CONTRACTOR		ENTERPRISE REVENUE BONDS		CONDUIT	
LONG BEACH	24,000,000	1	-	•		242,000,000	1	-	
LOS ANGELES	-		-	-		160,076,474	1	89,950,000	3
LOS ANGELES COMMUNITY COLLEGE DISTRICT	-		-	-				•	-
LOS ANGELES COMMUNITY REDEVELOPMENT AGENCY	-		-	-		-		75,000,000	2
LOS ANGELES CONVENTION AND EXHIBITION CENTER									
AUTHORITY	-		-	-		-		-	
LOS ANGELES COUNTY	1,450,000,000	2	-	-		-		-	
LOS ANGELES COUNTY CFD NO 3	-		-	26,855,000	2	•		-	
LOS ANGELES COUNTY COMMUNITY DEVELOPMENT									
COMMISSION	-		-	-		. -		-	
LOS ANGELES COUNTY HOUSING AUTHORITY	-		-	-		-		17,000,000	1
LOS ANGELES COUNTY INDUSTRIAL DEVELOPMENT									
AUTHORITY	-		-	-		-		7,800,000	2
LOS ANGELES COUNTY SANITATION DISTRICT NO 2	-		-	-		-		-	
LOS ANGELES COUNTY SCHOOLS REGIONALIZED BUSINESS SERVICES CORPORATION (EL MONTE UHSD)	-		-	_		_		_	
LOS ANGELES COUNTY SCHOOLS REGIONALIZED BUSINESS								_	
SERVICES CORPORATION (LOS ANGELES CO								•	
SUPERINTENDENT OF SCHOOLS) 12	-		-	-		_		_	
LOS ANGELES COUNTY SCHOOLS REGIONALIZED BUSINESS									
SERVICES CORPORATION (MT SAN ANTONIO CCD) 12	_		-	-		_		-	
LOS ANGELES COUNTY SCHOOLS REGIONALIZED BUSINESS									
SERVICES CORPORATION (TORRANCE USD) 12	-			-		-		-	
LOS ANGELES COUNTY TRANSPORTATION COMMISSION	_		-	174,303,858	1	-		-	
LOS ANGELES DEPARTMENT OF AIRPORTS	-		-		-	247,970,000	3	-	•
LOS ANGELES DEPARTMENT OF WATER AND POWER	-		-	-		422,760,000	5	-	
LOS ANGELES MUNICIPAL IMPROVEMENT CORPORATION	•		-	-		-	-	_	

ISSUER	SPECIAL ASSESSMENT BONDS		TAX ALLOCATION BONDS		PUBLIC LEASE REVENUE	OTHER BONDS	CERTIFICATES OF PARTICIPATION/	
LONG BEACH	-		-		-	-	-	
LOS ANGELES	-		-		-	-	44,565,000	3
LOS ANGELES COMMUNITY COLLEGE DISTRICT	-		-		-	-	31,975,000	1
LOS ANGELES COMMUNITY REDEVELOPMENT AGENCY	-		70,496,150	2	-	-	•	
LOS ANGELES CONVENTION AND EXHIBITION CENTER								
AUTHORITY	-		-		-	-	350,000,000	1
LOS ANGELES COUNTY	34,572,382	2	-		-	-	157,000,000	7
LOS ANGELES COUNTY CFD NO 3	-		-		-	-	•	
LOS ANGELES COUNTY COMMUNITY DEVELOPMENT								
COMMISSION	-		-		•	-	795,000	1
LOS ANGELES COUNTY HOUSING AUTHORITY	-		-		-	-	-	
LOS ANGELES COUNTY INDUSTRIAL DEVELOPMENT								
AUTHORITY	-		-		•	-	-	
LOS ANGELES COUNTY SANITATION DISTRICT NO 2	-		-		•	-	926,231	1
LOS ANGELES COUNTY SCHOOLS REGIONALIZED BUSINESS							-	
SERVICES CORPORATION (EL MONTE UHSD) ¹²	-		-		-	-	6,715,000	1
LOS ANGELES COUNTY SCHOOLS REGIONALIZED BUSINESS								
SERVICES CORPORATION (LOS ANGELES CO								
SUPERINTENDENT OF SCHOOLS) 12	-		-		•	-	2,210,000	1
LOS ANGELES COUNTY SCHOOLS REGIONALIZED BUSINESS								
SERVICES CORPORATION (MT SAN ANTONIO CCD) 12	•		-		-	-	1,265,000	1
LOS ANGELES COUNTY SCHOOLS REGIONALIZED BUSINESS								
SERVICES CORPORATION (TORRANCE USD) 12	-		-		-	-	3,665,000	1
LOS ANGELES COUNTY TRANSPORTATION COMMISSION	-		-		-	_	• •	
LOS ANGELES DEPARTMENT OF AIRPORTS	-		-		-	-	-	
LOS ANGELES DEPARTMENT OF WATER AND POWER	-		-		-	-	-	
LOS ANGELES MUNICIPAL IMPROVEMENT CORPORATION	-		-		65,060,000 1	-	•	

<u>1ssuer</u>	NOTES AND COMMERCIAL PAPER		GENERAL OBLIGATION BONDS	LIMITED TAX OBLIGATION BONDS	ENTERPRISE REVENUE BONDS	CONDUIT REVENUE BONDS
LOS ANGELES UNIFIED SCHOOL DISTRICT	-		-	-	-	-
LYNWOOD UNIFIED SCHOOL DISTRICT	-		-	-	-	•
MANHATTAN BEACH	-		-	•	-	•
MANHATTAN BEACH CITY ELEMENTARY SCHOOL DISTRICT (CSBAFC) 12	2,000,000	1	-	•		_
MAYWOOD REDEVELOPMENT AGENCY	-,,	·	-	•	•	-
MONTEBELLO COMMUNITY REDEVELOPMENT AGENCY	-		-	•	-	<u>.</u>
MONTEREY PARK REDEVELOPMENT AGENCY	-		-	-	-	_
NEWHALL ELEMENTARY SCHOOL DISTRICT (CSBAFC) 12	1,375,000	1	-	-	-	•
PALMDALE	- ·		-	•	-	-
PALMDALE CIVIC AUTHORITY	· -		-	•	-	<u>.</u>
PALOS VERDES PENINSULA UNIFIED SCHOOL DISTRICT	3,500,000	1	-	•	-	_
PARAMOUNT	-		-	-	-	9,100,000 1
PARAMOUNT HOUSING AUTHORITY	-		-	-	-	28,500,000 1
PASADENA DEVELOPMENT COMMISSION	-		-	-	-	-
PICO RIVERA PUBLIC FINANCING AUTHORITY	-		-	-	-	•
POMONA PUBLIC FINANCING AUTHORITY	138,880,000	2	-	-	-	-
POMONA PUBLIC FINANCING AUTHORITY (ALHAMBRA RDA) 12	-		-	-	-	-
POMONA REDEVELOPMENT AGENCY	-		-	-	-	-
POMONA UNIFIED SCHOOL DISTRICT	-		-	-	-	-
RANCHO PALOS VERDES	-		-	-	-	- (
REDONDO BEACH CITY SCHOOL DISTRICT (LACS/CCD) 12	2,000,000	1	-	-	-	•
REGIONAL AIRPORTS IMPROVEMENT CORPORATION	-		-	-	-	18,000,000 1
ROWLAND UNIFIED SCHOOL DISTRICT (LACS/CCD) 12	5,000,000	1	-	-	-	
SAN DIMAS REDEVELOPMENT AGENCY INDUSTRIAL						
DEVELOPMENT AUTHORITY	-		-	-	-	9,700,000 2
SANTA FE SPRINGS INDUSTRIAL DEVELOPMENT AUTHORITY	-		•	-	-	4,150,000 1

CALIFORNIA DEBT COMMISSION

ISSUER	SPECIAL ASSESSMENT BONDS		TAX ALLOCATION BONDS		PUBLIC LEASE REVENUE	OTHER BONDS		ERTIFICATES OF ARTICIPATION/ LEASES	
LOS ANGELES UNIFIED SCHOOL DISTRICT	-		-		-	-		22,000,000	1
LYNWOOD UNIFIED SCHOOL DISTRICT	-		-		•	-		12,310,000	1
MANHATTAN BEACH	540,456	1	-		-	-		-	•
MANHATTAN BEACH CITY ELEMENTARY SCHOOL DISTRICT (CSBAFC) 12	<u>.</u>		_		<u>-</u>	_		_	
MAYWOOD REDEVELOPMENT AGENCY	-		2,535,000	2	-	_		_	
MONTEBELLO COMMUNITY REDEVELOPMENT AGENCY	-		24,885,000	2	-	_		-	
MONTEREY PARK REDEVELOPMENT AGENCY	-		12,809,922	1	-	-		_	
NEWHALL ELEMENTARY SCHOOL DISTRICT (CSBAFC) 12	-		· ·		-	-		_	
PALMDALE	34,834,852	1	-		-	-		-	
PALMDALE CIVIC AUTHORITY	-		-		-	17,600,000	1	-	
PALOS VERDES PENINSULA UNIFIED SCHOOL DISTRICT	-		-		-	-		-	
PARAMOUNT	113,574	1	-		-	-		-	
PARAMOUNT HOUSING AUTHORITY	-		-		-	-		-	
PASADENA DEVELOPMENT COMMISSION	-		4,605,000	2	-	-		-	
PICO RIVERA PUBLIC FINANCING AUTHORITY	•		63,245,000	1	-	-		-	
POMONA PUBLIC FINANCING AUTHORITY	-		-		-	87,000,000	3	-	
POMONA PUBLIC FINANCING AUTHORITY (ALHAMBRA RDA) 12	-		-		-	10,590,000	1	-	
POMONA REDEVELOPMENT AGENCY	-		885,000	1	-	-		-	
POMONA UNIFIED SCHOOL DISTRICT	•		-		-	-		13,430,000	2
RANCHO PALOS VERDES	656,791	2	-		-	-		-	
REDONDO BEACH CITY SCHOOL DISTRICT (LACS/CCD) 12	-		-		-	-		-	
REGIONAL AIRPORTS IMPROVEMENT CORPORATION	-		-		-	-		-	
ROWLAND UNIFIED SCHOOL DISTRICT (LACS/CCD) 12	•		-		-	-		-	
SAN DIMAS REDEVELOPMENT AGENCY INDUSTRIAL									
DEVELOPMENT AUTHORITY	•		-		-	-		-	
SANTA FE SPRINGS INDUSTRIAL DEVELOPMENT AUTHORITY	-		-		-	-		-	

ISSUER	NOTES AND COMMERCIAL PAPER		GENERAL OBLIGATION BONDS		LIMITED TAX OBLIGATION BONDS		ENTERPRISE REVENUE BONDS		CONDUIT	
SANTA FE SPRINGS REDEVELOPMENT AGENCY	-		-		-		-		_	
SANTA MONICA COMMUNITY COLLEGE DISTRICT	,									
(LACS/CCD) 12	4,000,000	1	•		-		-		-	
SANTA MONICA-MALIBU UNIFIED SCHOOL DISTRICT										
(LACS/CCD) ¹²	4,000,000	1	-		-		-		-	
SAUGUS UNION SCHOOL DISTRICT	-		-		-		-		-	
SIGNAL HILL .	-		-		-		-		-	
SOUTH BAY UNION HIGH SCHOOL DISTRICT (LACS/CCD) 12	2,700,000	1	-		-		-		-	
SOUTH GATE PUBLIC FINANCING AUTHORITY	-		-		-		14,700,000	1	-	
SOUTH PASADENA UNIFIED SCHOOL DISTRICT (LACS/CCD) 12	1,300,000	1	-		•		-		-	
SOUTHERN CALIFORNIA RAPID TRANSIT DISTRICT	47,000,000	1	-		-		-		-	
SULPHUR SPRINGS ELEMENTARY SCHOOL DISTRICT (CSBAFC) 12	1,395,000	1	-		-		_		_	
TORRANCE	-	·	-		-		-			
TORRANCE REDEVELOPMENT AGENCY	-		-		-		-		_	
WALNUT	-		-		-		-		_	
WALNUT VALLEY UNIFIED SCHOOL DISTRICT	-		-		-		_		_	
WESTSIDE UNION SCHOOL DISTRICT	-		4,650,000	1	•		-			
WHITTIER	1,200,000	1	-	-	_		4,950,000	1	18,000,000	2
WHITTIER CFD NO 1989-1			-		5,095,000	1	-	•	-	-
WHITTIER PUBLIC FINANCING AUTHORITY	-		-		-	•	-		-	
WHITTIER UNION HIGH SCHOOL DISTRICT (LACS/CCD) 12	5,000,000	1			-		-		-	
WILLIAM S HART UNION HIGH SCHOOL DISTRICT										
CFD NO 88-4	-		-		13,775,000	1	-		-	
MADERA COUNTY										
MADERA COUNTY	-		-		-		-		-	

ISSUER	SPECIAL ASSESSMENT BONDS		TAX ALLOCATION BONDS		PUBLIC LEASE REVENUE	OTHER BONDS	CERTIFICATES OF PARTICIPATION/	
SANTA FE SPRINGS REDEVELOPMENT AGENCY	-		5,000,000	1	_	-	-	
SANTA MONICA COMMUNITY COLLEGE DISTRICT (LACS/CCD) 12						-	<u>-</u>	
SANTA MONICA-MALIBU UNIFIED SCHOOL DISTRICT (LACS/CCD) 12	-		-			-	_	
SAUGUS UNION SCHOOL DISTRICT			-			_	4,980,000	1
SIGNAL HILL	-		-		-	_	7,930,000	1
SOUTH BAY UNION HIGH SCHOOL DISTRICT (LACS/CCD) 12	-		-		_	-	-	•
SOUTH GATE PUBLIC FINANCING AUTHORITY	-		26,665,000	1	-	-	-	
SOUTH PASADENA UNIFIED SCHOOL DISTRICT (LACS/CCD) 12	-				•	-	-	
SOUTHERN CALIFORNIA RAPID TRANSIT DISTRICT	-		-		•	-	-	
SULPHUR SPRINGS ELEMENTARY SCHOOL DISTRICT (CSBAFC) 12	•		-		-	_		
TORRANCE	679,325	1	-		•	_	_	
TORRANCE REDEVELOPMENT AGENCY	-		32,000,000	1	-	_	-	
WALNUT	268,586	1	-		•	-	-	
WALNUT VALLEY UNIFIED SCHOOL DISTRICT	-		-		-	•	10,000,000	1
WESTSIDE UNION SCHOOL DISTRICT	-		-		•	•	•	·
WHITTIER .	-		•		-	-	-	
WHITTIER CFD NO 1989-1	-		•		-	-	•	
WHITTIER PUBLIC FINANCING AUTHORITY	-		-		-	3,750,000 1	•	
WHITTIER UNION HIGH SCHOOL DISTRICT (LACS/CCD) 12	-		-		-	-	•	
WILLIAM S HART UNION HIGH SCHOOL DISTRICT	•							
CFD NO 88-4	-		-		-	-	-	
MADERA COUNTY								
MADERA COUNTY	5,692,500	2	-		-	-	-	

ISSUER	NOTES AND COMMERCIAL PAPER		GENERAL OBLIGATION BONDS	LIMITED TAX OBLIGATION BONDS	ENTERPRISE REVENUE BONDS	CONDUIT REVENUE BONDS
MADERA COUNTY (CSAC) 12	3,250,000	1	-	-	-	_
MADERA COUNTY BOARD OF EDUCATION	5,000,000	1	•	-	-	-
MADERA COUNTY INDUSTRIAL DEVELOPMENT AUTHORITY	-	-		-	-	8,000,000 1
MADERA COUNTY PUBLIC FINANCING AUTHORITY	-		-	-	-	-
MADERA PUBLIC FINANCING AUTHORITY	-		-		-	-
MARIN COUNTY						
CALIFORNIA SCHOOL BOARDS ASSOCIATION FINANCE						
CORPORATION (SAUSALITO SD) ¹²	-		-	-	•	-
MARIN COMMUNITY COLLEGE DISTRICT (CSBAFC) ¹²	4,200,000	1	-	-	-	-
MARIN COUNTY HOUSING AUTHORITY	•		-	-	-	22,500,000 1
MARIN COUNTY OPEN SPACE DISTRICT	•		-	-	-	· ·
NOVATO	-		5,000,000 1	-	-	-
NOVATO UNIFIED SCHOOL DISTRICT (CSBAFC) ¹²	2,620,000	1	-	-	-	-
TIBURON	•		-	-	-	-
MENDOCINO COUNTY						
FORT BRAGG	-			-	-	•
GUALALA COMMUNITY SERVICES DISTRICT	850,000	1	•	-	-	-
MENDOCINO COUNTY	8,000,000	1	-	-	-	-
UKIAH UNIFIED SCHOOL DISTRICT (CSBAFC) ¹²	2,500,000	1	-	-	-	-
MERCED COUNTY						
ATWATER	-		-	-	-	-
ATWATER PUBLIC FINANCING AUTHORITY	.		-	-	-	-
DOS PALOS AREA WATER QUALITY IMPROVEMENT JOINT						
POWERS AGENCY	-		-	-	3,876,500	2 -

ISSUER	SPECIAL ASSESSMENT BONDS		TAX ALLOCATION BONDS	PUBLIC LEASE REVENUE		OTHER BONDS		CERTIFICATES OF PARTICIPATION/ LEASES	
MADERA COUNTY (CSAC) 12	-		-	_		•		_	
MADERA COUNTY BOARD OF EDUCATION	_		-	-				_	
MADERA COUNTY INDUSTRIAL DEVELOPMENT AUTHORITY	-		-	-		-		_	
MADERA COUNTY PUBLIC FINANCING AUTHORITY	-		-	-		6,325,000	2	_	
MADERA PUBLIC FINANCING AUTHORITY	-		-	5,435,000	1	-	-	-	
MARIN COUNTY									
CALIFORNIA SCHOOL BOARDS ASSOCIATION FINANCE CORP									
(SAUSALITO SD) 12	-		-	-		-		3,825,000	1
MARIN COMMUNITY COLLEGE DISTRICT (CSBAFC) 12	-		-	-		-		-	
MARIN COUNTY HOUSING AUTHORITY	-		-	-		-		-	
MARIN COUNTY OPEN SPACE DISTRICT	237,741	1	•	-		-		-	
NOVATO	-		-	-		•		1,000,000	1
NOVATO UNIFIED SCHOOL DISTRICT (CSBAFC) 12	-		-	-		-		-	
TIBURON	840,000	1	-	•		-		Ŧ	
MENDOCINO COUNTY									
FORT BRAGG	-		-	-		-		5,000,000	1
GUALALA COMMUNITY SERVICES DISTRICT	-		-	•		-		-	
MENDOCINO COUNTY	478,294	1	-	-		-		11,905,000	1
UKIAH UNIFIED SCHOOL DISTRICT (CSBAFC) 12	-		•	-		-		•	
MERCED COUNTY									
ATWATER	-		-	-		-		4,900,000	1
ATWATER PUBLIC FINANCING AUTHORITY	-		-	-		4,900,000	1	-	
DOS PALOS AREA WATER QUALITY IMPROVEMENT JOINT									
POWERS AGENCY	-		•	-		-		-	

<u>ISSUER</u>	NOTES AND COMMERCIAL PAPER		GENERAL OBLIGATION BONDS	LIMITED TAX OBLIGATION BONDS	ENTERPRISE REVENUE BONDS	CONDUIT REVENUE BONDS
LIVINGSTON	2,375,000	1		-	-	-
LOS BANOS	-		-	•	_	•
MERCED	-		-	-	_	3,960,000 1
MERCED COUNTY (CSAC) 12	3,000,000	1	-	-	•	-
SANTA NELLA COUNTY WATER DISTRICT	-		-	-	-	-
MONO COUNTY						
MAMMOTH LAKES	-		-	-	-	-
MONTEREY COUNTY						
CARMEL UNIFIED SCHOOL DISTRICT (CSBAFC) 12	2,505,000	1	-		•	-
GONZALES	-		-	-	-	-
KING CITY	-		-	-	-	-
MARINA	-		829,000 1	-	-	-
MONTEREY COUNTY	-		-	-	-	-
MONTEREY PENNISULA UNIFIED SCHOOL DISTRICT						
(CSBAFC) ¹²	4,970,000	1	-	-	•	-
PACIFIC GROVE UNIFIED SCHOOL DISTRICT (CSBAFC) 12	1,355,000	1	-	-	-	-
SALINAS	-		-	15,022	1 -	12,500,000 1
SALINAS ELEMENTARY SCHOOL DISTRICT (CSBAFC) 12	2,640,000	1	-	•	-	
SALINAS UNION HIGH SCHOOL DISTRICT	-		-	-	-	-
NAPA COUNTY						
NAPA COUNTY	-		-	•	-	-
NAPA COUNTY BOARD OF EDUCATION (CSBAFC)	1,480,000	1	-	-	-	-
NAPA VALLEY UNIFIED SCHOOL DISTRICT (CSBAFC) 12	4,970,000	1	-	-	-	-
ST HELENA UNIFIED SCHOOL (CSBAFC) ¹²	1,725,000	1	-	-	-	-

<u>ISSUER</u>	SPECIAL ASSESSMENT BONDS		TAX ALLOCATION BONDS	PUBLIC LEASE REVENUE	OTHER BONDS	CERTIFICATES OF PARTICIPATION/ LEASES	
LIVINGSTON	-		_	-	-	-	
LOS BANOS	-		-	-	-	4,995,000	1
MERCED	-		-	-	-	•	
MERCED COUNTY (CSAC) 12	-		-	•	•	-	
SANTA NELLA COUNTY WATER DISTRICT	4,641,000	1	•	-	-	-	
MONO COUNTY							
MAMMOTH LAKES	-		•	-	-	4,910,000	1
MONTEREY COUNTY							
CARMEL UNIFIED SCHOOL DISTRICT (CSBAFC) 12	-		•	•	-	-	
GONZALES	643,607	1	-	-	-	-	
KING CITY	-		-	•	-	5,000,000	1
MARINA	-		-	-	-	•	
MONTEREY COUNTY	-		-	•	-	1,390,000	1
MONTEREY PENNISULA UNIFIED SCHOOL DISTRICT (CSBAFC) 12							
	•		-	-	-	•	
PACIFIC GROVE UNIFIED SCHOOL DISTRICT (CSBAFC) 12	-	-	-	-	-	-	
SALINAS	19,901,182	3	•	-	-	-	
SALINAS ELEMENTARY SCHOOL DISTRICT (CSBAFC) 12	•		•	•	-	-	_
SALINAS UNION HIGH SCHOOL DISTRICT	•		-	-	-	3,690,000	1
NAPA COUNTY							
NAPA COUNTY	3,102,341	1	-	-	•	-	
NAPA COUNTY BOARD OF EDUCATION (CSBAFC) 12	-		-	-	-	•	
NAPA VALLEY UNIFIED SCHOOL DISTRICT (CSBAFC) 14	-		-	-	-	-	
ST HELENA UNIFIED SCHOOL (CSBAFC) 12	-		-	•	-	-	

ISSUER	NOTES AND COMMERCIAL PAPER		GENERAL OBLIGATION BONDS		LIMITED TAX OBLIGATION BONDS		ENTERPRISE REVENUE BONDS	-	CONDUIT	
NEVADA COUNTY										
GRASS VALLEY	-		-		_		-		9,985,000	1
NEVADA COUNTY SANITATION DISTRICT NO 1	3,750,000	4	-		-		-		-	
NEVADA JOINT UNION HIGH SCHOOL DISTRICT	-		•		-		-		•	
ORANGE COUNTY										
ANAHEIM	40,700,000	3	-		-		-		-	
ANAHEIM CFD NO 1989-1	*		-		6,355,000	1	-		-	
ANAHEIM CFD NO 1989-2	-		-		10,560,000	1	-		-	
ANAHEIM CFD NO 1989-3	-		-		9,705,000	1	-		-	
ANAHEIM HOUSING AUTHORITY	-		-		-		-		33,350,000	2
BREA-OLINDA UNIFIED SCHOOL DISTRICT	2,200,000	1	-		-		-		,,	_
CAPISTRANO UNIFIED SCHOOL DISTRICT CFD NO 87-1	-		-		44,370,000	1	-		•	
CAPISTRANO UNIFIED SCHOOL DISTRICT CFD NO 88-1	•		-		12,500,000	1	-		-	
COAST COMMUNITY COLLEGE DISTRICT	4,850,000	1	•		-		-		-	
FULLERTON SCHOOL DISTRICT (ORANGE CO SD) 12	2,700,000	1	-		-		-		_	
GARDEN GROVE HOUSING AUTHORITY	-		-		-		-		8,560,000	1
HUNTINGTON BEACH	-		-		-		-		16,000,000	1
HUNTINGTON BEACH CITY SCHOOL DISTRICT									,,	
(ORANGE CO SD) 12	2,100,000	1	-		-		-		-	
HUNTINGTON BEACH UNION HIGH SCHOOL DISTRICT	5,000,000	1	-		-		-		-	
IRVINE CHILD CARE PROJECT JOINT POWERS AUTHORITY	-		-		-		1,570,000	1	_	
IRVINE RANCH WATER DISTRICT	4,900,000	1	35,000,000	1	-		-		_	
IRVINE UNIFIED SCHOOL DISTRICT	8,000,000	1	-		-		-		_	
LA HABRA	2,800,000	1	-		-		-		-	
LA HABRA CITY SCHOOL DISTRICT	1,200,000	1	-		-		-		-	

<u>ISSUER</u>	SPECIAL ASSESSMENT BONDS		TAX ALLOCATION BONDS	PUBLIC LEASE REVENUE	OTHER BONDS	CERTIFICATES OF PARTICIPATION/ LEASES	
NEVADA COUNTY							
GRASS VALLEY	5,010,000	1	-	-	-	-	
NEVADA COUNTY SANITATION DISTRICT NO 1	1,264,703	1	-	-	-	•	
NEVADA JOINT UNION HIGH SCHOOL DISTRICT	-		-	-	-	4,990,000	1
ORANGE COUNTY							
ANAHEIM	-		-	-	-	121,971,145	5
ANAHEIM CFD NO 1989-1	-		-	•	-	•	
ANAHEIM CFD NO 1989-2	-		-	•	-	-	
ANAHEIM CFD NO 1989-3	-		-	•	•	-	
ANAHEIM HOUSING AUTHORITY	-		-	-	-	+	
BREA-OLINDA UNIFIED SCHOOL DISTRICT	-		-	-	-	18,125,000	1
CAPISTRANO UNIFIED SCHOOL DISTRICT CFD NO 87-1	-		-	-	-	•	
CAPISTRANO UNIFIED SCHOOL DISTRICT CFD NO 88-1	-		-	-	-	-	
COAST COMMUNITY COLLEGE DISTRICT	-		-	•	-	•	
FULLERTON SCHOOL DISTRICT (ORANGE CO SD) 12	-		-	•	-	-	
GARDEN GROVE HOUSING AUTHORITY	-		-	•	-	-	
HUNTINGTON BEACH	1,653,905	1	-	•	-	20,535,000	2
HUNTINGTON BEACH CITY SCHOOL DISTRICT (ORANGE CO SD) 12	-		-	-	_	<u>.</u>	
HUNTINGTON BEACH UNION HIGH SCHOOL DISTRICT	-		-	-	_	•	
IRVINE CHILD CARE PROJECT JOINT POWERS AUTHORITY	-		-	•	_	-	
IRVINE RANCH WATER DISTRICT	-		-	-	-	-	
IRVINE UNIFIED SCHOOL DISTRICT	-		-	-	-	-	
LA HABRA	-		-	•	-	-	
LA HABRA CITY SCHOOL DISTRICT	-		-	•	-		

ISSUER	NOTES AND COMMERCIAL PAPER		GENERAL OBLIGATION BONDS	CONTRACTOR		ENTERPRISE REVENUE BONDS	CONDUIT REVENUE BONDS
LOCAL GOVERNMENT FINANCE AUTHORITY							
(FULLERTON RDA) 12	-		_	_		_	
NEWPORT BEACH	-		_	_		-	_
NEWPORT-MESA UNIFIED SCHOOL DISTRICT	12,000,000	1	-	-		_	<u>-</u>
OCEAN VIEW SCHOOL DISTRICT (ORANGE CO SD) 12	3,300,000	1	_	_		_	-
ORANGE	-	·	_	-		-	_
ORANGE COUNTY	41,000,000	1	_	-		_	34,375,000 2
ORANGE COUNTY BOARD OF EDUCATION	5,000,000	1	_	_		_	34,373,000 Z
ORANGE COUNTY CFD NO 86-1	-	•	-	42,360,000	1	_	_
ORANGE COUNTY CFD NO 87-5B	•		-	11,910,000	1	_	_
ORANGE COUNTY CFD NO 87-5C	-		-	6,800,000	1	-	_
ORANGE COUNTY CFD NO 87-6	-		-	10,325,000	i	-	_
ORANGE COUNTY CFD NO 87-7	-		-	20,000,000	1	-	_
ORANGE COUNTY CFD NO 87-8	•		-	11,275,000	1	-	-
ORANGE COUNTY CFD NO 87-9	-		•	5,205,000	1	-	_
ORANGE COUNTY CFD NO 88-1	-			5,300,000	1	-	
ORANGE COUNTY CFD NO 88-2	-		•	2,130,000	1	-	•
ORANGE COUNTY DEVELOPMENT AGENCY	-		-	-	•	-	- -
ORANGE COUNTY MUNICIPAL WATER DISTRICT	-		-	-		-	- -
ORANGE COUNTY WATER DISTRICT	-		_	-		•	_
ORANGE UNIFIED SCHOOL DISTRICT	5,000,000	1	_	-		-	•
ORANGE UNIFIED SCHOOL DISTRICT CFD NO 89-1	-		-	4,615,000	1	-	
ORANGE UNIFIED SCHOOL DISTRICT CFD NO 89-2	-		-	10,100,000	1	_	_
SADDLEBACK COMMUNITY COLLEGE DISTRICT	3,700,000	1	-	-	•	_	_
SADDLEBACK VALLEY UNIFIED SCHOOL DISTRICT	6,500,000	1	•	_		_	_
SADDLEBACK VALLEY UNIFIED SCHOOL DISTRICT	2,222,300	•				-	•
CFD NO 88-2	-		-	2,455,000	1	-	-

ISSUER	SPECIAL ASSESSMENT BONDS	TAX ALLOCATION BONDS	PUBLIC LEASE REVENUE	OTHER BONDS	CERTIFICATES OF PARTICIPATION/ LEASES	
LOCAL GOVERNMENT FINANCE AUTHORITY						
(FULLERTON RDA) ¹²	-	-	4,100,000	1 -	-	
NEWPORT BEACH	938,598	1 -	•	-	<u>-</u>	
NEWPORT-MESA UNIFIED SCHOOL DISTRICT	•	-	-	-	-	
OCEAN VIEW SCHOOL DISTRICT (ORANGE CO SD) 12	-	-	-	•	-	
ORANGE	-	-	-	•	14,845,000 1	•
ORANGE COUNTY	1,770,000	1 -	•	-	89,150,504 1	
ORANGE COUNTY BOARD OF EDUCATION	-	-	•	•	-	
ORANGE COUNTY CFD NO 86-1	-	-	•	-	-	
ORANGE COUNTY CFD NO 87-5B	-	-	•	-	-	
ORANGE COUNTY CFD NO 87-5C	-	-	•	-	<u>.</u>	
ORANGE COUNTY CFD NO 87-6	-	-	-	-	-	
ORANGE COUNTY CFD NO 87-7	-	-	-	-	-	
ORANGE COUNTY CFD NO 87-8	-	-	-	-	-	
ORANGE COUNTY CFD NO 87-9	-	-	-	•	-	
ORANGE COUNTY CFD NO 88-1	-	-	-	-	•	
ORANGE COUNTY CFD NO 88-2	-	-	-	-	-	
ORANGE COUNTY DEVELOPMENT AGENCY	-	13,000,000	1 -	-	-	
ORANGE COUNTY MUNICIPAL WATER DISTRICT	•	•	-	-	34,495,000 1	
ORANGE COUNTY WATER DISTRICT	-	-	-	-	66,963,953 1	
ORANGE UNIFIED SCHOOL DISTRICT	-	•	-	•	-	
ORANGE UNIFIED SCHOOL DISTRICT CFD NO 89-1	-	•	-	-	-	
ORANGE UNIFIED SCHOOL DISTRICT CFD NO 89-2	-	-	-	-	-	
SADDLEBACK COMMUNITY COLLEGE DISTRICT	-	-	-	-	22,485,000 1	
SADDLEBACK VALLEY UNIFIED SCHOOL DISTRICT	-	-	-	-	-	
SADDLEBACK VALLEY UNIFIED SCHOOL DISTRICT						
CFD NO 88-2	-	-	-	-	•	

						_		
ISSUER	NOTES AND COMMERCIAL PAPER		GENERAL OBLIGATION BONDS		LIMITED TAX OBLIGATION BONDS		ENTERPRISE REVENUE BONDS	CONDUIT
SADDLEBACK VALLEY UNIFIED SCHOOL DISTRICT								
CFD NO 89-4	-		-		3,940,000	1	•	-
SANTA ANA COMMUNITY REDEVELOPMENT AGENCY	-		-				-	-
SANTA ANA MOUNTAINS COUNTY WATER DISTRICT								
CFD NO 5	-		-		4,985,000	1	•	_
SANTA ANA UNIFIED SCHOOL DISTRICT	5,000,000	1	-				•	-
SANTA MARGARITA WATER DISTRICT	20,835,000	2	3,900,000	1	-		-	•
SANTA MARGARITA WATER DISTRICT/DANA POINT								
AUTHORITY	-		-		-		-	·-
SEAL BEACH	1,800,000	1	-		-		-	-
STANTON REDEVELOPMENT AGENCY	-		-		-		-	17,750,000 1
TRABUCO CANYON WATER DISTRICT	-		-		-		-	-
TRABUCO CANYON WATER DISTRICT CFD NO 8	-		-		1,100,000	1	-	•
TUSTIN UNIFIED SCHOOL DISTRICT	4,900,000	1	-		-		-	-
WESTMINSTER REDEVELOPMENT AGENCY	9,750,000	1	-		-		-	-
WESTMINSTER SCHOOL DISTRICT	3,200,000	1	-		-		-	•
YORBA LINDA	-		-		-		-	-
YORBA LINDA REDEVELOPMENT AGENCY	-		-		-		-	-
PLACER COUNTY								•
LINCOLN REDEVELOPMENT AGENCY	_		_		_		_	
LOCAL GOVERNMENT FINANCE AUTHORITY (LINCOLN RDA) 12	_		_		_		<u>-</u>	-
LOCAL GOVERNMENT FINANCE AUTHORITY (ROSEVILLE) 12	-		_		_		-	•
LOOMIS UNION SCHOOL DISTRICT	_		_				_	•
PLACER COUNTY	3,800,000	1	_		_		_	•
ROCKLIN REDEVELOPMENT AGENCY	-	'	-		-		-	<u>.</u>
ROSEVILLE FINANCE AUTHORITY	<u>.</u>		-		-		_	•
					-		-	•

SPECIAL ASSESSMENT BONDS		TAX ALLOCATION BONDS		PUBLIC LEASE REVENUE	••	OTHER BONDS	CERTIFICATES OF PARTICIPATION/ LEASES
-		_		-		-	_
-		130,145,000	5	-		-	-
-		-		-		-	-
-		-		-		-	-
-		-		-		-	-
-		-		2,315,000	1	-	-
-		-		-		-	•
-		-		-		-	•
2,225,000	1	-		-		-	•
-		-		-		-	-
-		-		-		-	-
-		-		-		-	•
•		•		•		-	-
3,770,000	1	-		-		-	-
-		39,875,000	1	•		-	-
•		3,465,000	1	-		-	-
-		3,465,000	1	-		-	-
-		-		17,240,000	1	-	-
-		-		-		-	211,067 1
559,221	1	-		-		-	•
-		3,600,000	1	-		-	-
-		-		28,000,000	1	-	-
		ASSESSMENT	ASSESSMENT BONDS 130,145,000	ASSESSMENT BONDS 130,145,000 5	ASSESSMENT BONDS PUBLIC LEASE REVENUE -	ASSESSMENT BONDS BONDS REVENUE - 130,145,000 5	ASSESSMENT BONDS BONDS REVENUE OTHER BONDS - 130,145,000 5

ISSUER	NOTES AND COMMERCIAL PAPER		GENERAL OBLIGATION BONDS		LIMITED TAX OBLIGATION BONDS		ENTERPRISE REVENUE BONDS	CONDUIT	
PLUMAS COUNTY									
PLUMAS COUNTY COMMUNITY DEVELOPMENT COMMISSION	-		-				-	-	
RIVERSIDE COUNTY									
BANNING	-		-		-		_	_	
BLYTHE	-		-		•		_	2,375,000	1
CATHEDRAL CITY	-		-		•		-	10,000,000	1
CATHEDRAL CITY REDEVELOPMENT AGENCY	-		-		-		-	-	•
COACHELLA	-		-		-		•	_	
COACHELLA REDEVELOPMENT AGENCY	-		-		-		-	-	
COACHELLA SANITARY DISTRICT	-		-		-		-	-	
COACHELLA VALLEY UNIFIED SCHOOL DISTRICT	4,000,000	1	-		-		-	-	
CORONA CFD NO 86-2	-		-		27,000,000	1	-	-	
CORONA PUBLIC FINANCING AUTHORITY	-		-		•		-	-	
CORONA REDEVELOPMENT AGENCY	10,550,000	1	-		4,600,000	1	-	-	
CORONA-NORCO UNIFIED SCHOOL DISTRICT CFD 88-1	-		-		6,485,000	1	-	<u>-</u>	
DESERT HOT SPRINGS	-		-		•		•	-	
DESERT SANDS UNIFIED SCHOOL DISTRICT	4,000,000	1	-		-		_	-	
EASTERN MUNICIPAL WATER DISTRICT	-		15,590,000	8	-		-	-	
ELSINORE VALLEY MUNICIPAL WATER DISTRICT	-		-		-		•	-	
HEMET	-		-		-		-	-	
HEMET REDEVELOPMENT AGENCY	-		-		-		-		
HEMET UNIFIED SCHOOL DISTRICT	5,000,000	1	-		-		-	-	
HEMET VALLEY HOSPITAL DISTRICT	• •		-		-		-	-	
JURUPA COMMUNITY SERVICES DISTRICT CFD NO 1	-		-		20,500,000	1	-	-	
LA QUINTA	-		-		•		-	-	
LA QUINTA REDEVELOPMENT AGENCY	-		-		-		-	•	
					-				

ISSUER	SPECIAL ASSESSMENT BONDS		TAX ALLOCATION BONDS		PUBLIC LEASE REVENUE	OTHER BONDS	CERTIFICATES OF PARTICIPATION/	
PLUMAS COUNTY								
PLUMAS COUNTY COMMUNITY DEVELOPMENT COMMISSION	-		-		-	-	95,000	1
RIVERSIDE COUNTY								
BANNING	-		_		-	-	6,325,000	2
BLYTHE	-		-		-	-	456,787	1
CATHEDRAL CITY	5,055,912	2	-		-	-	-	
CATHEDRAL CITY REDEVELOPMENT AGENCY	•		13,875,000	3	-	-	-	
COACHELLA	-		•		-	_	6,800,000	1
COACHELLA REDEVELOPMENT AGENCY	-	•	4,830,000	2	-	-	• •	
COACHELLA SANITARY DISTRICT	-		-		-	-	3,910,000	1
COACHELLA VALLEY UNIFIED SCHOOL DISTRICT	-		-		- *	-	•	
CORONA CFD NO 86-2	-		-		-	-	-	
CORONA PUBLIC FINANCING AUTHORITY	-		-		-	27,400,000	ı -	
CORONA REDEVELOPMENT AGENCY	-		-		-	-	-	
CORONA-NORCO UNIFIED SCHOOL DISTRICT CFD 88-1	-		-		-	•	-	
DESERT HOT SPRINGS	-		-		-	-	790,000	1
DESERT SANDS UNIFIED SCHOOL DISTRICT	-		-		-	-	•	
EASTERN MUNICIPAL WATER DISTRICT	1,685,803	1	-		•	-	59,005,000	1
ELSINORE VALLEY MUNICIPAL WATER DISTRICT			-		-	-	19,765,000	1
KEMET	2,362,000	1	-		-	-	1,535,000	1
HEMET REDEVELOPMENT AGENCY	-		5,500,000	1	-	_	•	
HEMET UNIFIED SCHOOL DISTRICT	-		-		•	-	•	
HEMET VALLEY HOSPITAL DISTRICT	-		-		-	-	2,900,000	1
JURUPA COMMUNITY SERVICES DISTRICT CFD NO 1	-		-		-	-		-
LA QUINTA	2,009,958	2	-		-	-	÷	
LA QUINTA REDEVELOPMENT AGENCY	•		8,000,000	1	•	-	-	

ISSUER	NOTES AND COMMERCIAL PAPER		GENERAL OBLIGATION BONDS	LIMITED TAX OBLIGATION BONDS		ENTERPRISE REVENUE BONDS	CONDUIT REVENUE BONDS	
LAKE ELSINORE			•	-	•	-		
LAKE ELSINORE REDEVELOPMENT AGENCY	3,500,000	1	•	<u>.</u>		-	•	
LAKE ELSINORE UNIFIED SCHOOL DISTRICT CFD NO 88-1	-		-	21,055,000	1		•	
LAKE ELSINORE UNIFIED SCHOOL DISTRICT CFD NO 89-1	-		-	3,910,000	1	-	-	
LEE LAKE WATER DISTRICT	-		-	-	•	-	-	
MENIFEE UNION SCHOOL DISTRICT	1,100,000	1	•	-		-	_	
MORENO VALLEY	-		•	•		-	-	
MORENO VALLEY CFD NO 2	-		-	14,720,000	1	-	-	
MORENO VALLEY UNIFIED SCHOOL DISTRICT CFD NO 88-1	-		-	27,890,000	2	-	•	
MURRIETA VALLEY UNIFIED SCHOOL DISTRICT	-		-	•			•	
NORCO	-		-	-		•	-	
NORCO REDEVELOPMENT AGENCY	-		-	-		•	-	
PALM DESERT REDEVELOPMENT AGENCY	-		-	-		-	_	
PALM SPRINGS	-		-	-		•	-	
PALM SPRINGS HOUSING AUTHORITY	-		-	-		-	5,265,000	1
PALM SPRINGS INDUSTRIAL DEVELOPMENT AUTHORITY	-		-	-		-	6,000,000	1
PALM SPRINGS UNIFIED SCHOOL DISTRICT	3,800,000	1	-	-		-	-	•
PALO VERDE UNIFIED SCHOOL DISTRICT	2,000,000	1	-	-		-	_	
PERRIS	-		-	-		-	14,000,000	1
PERRIS CFD NO 88-1	-		-	1,430,000	1	-		-
PERRIS CFD NO 88-2	-		-	3,620,000	1	-	-	
PERRIS CFD NO 88-3	-		-	8,205,000	2	-	-	
PERRIS PUBLIC FINANCING AUTHORITY	-		-	7,825,000	1	-	-	
POMONA PUBLIC FINANCE AUTHORITY (CORONA RDA) 12	10,550,000	1	-	4,600,000	1	=	•	
RANCHO CALIFORNIA WATER DISTRICT	-		-	•		-	-	
RANCHO MIRAGE REDEVELOPMENT AGENCY	-		-	-		-	-	
RIVERSIDE	3,800,000	1	-	-		-	•	

1SSUER	SPECIAL ASSESSMENT BONDS		TAX ALLOCATION BONDS	•	PUBLIC LEASE REVENUE	OTHER BONDS	CERTIFICATES OF PARTICIPATION/	·
LAKE ELSINORE	1,889,266	1	-		-	-	-	
LAKE ELSINORE REDEVELOPMENT AGENCY	-		-		-	•	_	
LAKE ELSINORE UNIFIED SCHOOL DISTRICT CFD NO 88-1	-		-		-	_	-	
LAKE ELSINORE UNIFIED SCHOOL DISTRICT CFD NO 89-1	-		-		-	-	-	
LEE LAKE WATER DISTRICT	632,791	1	-		•	-	-	
MENIFEE UNION SCHOOL DISTRICT	-		-		•	•	-	
MORENO VALLEY	-	-	-		•		12,185,000	1
MORENO VALLEY CFD NO 2	-		-		-	•	-	•
MORENO VALLEY UNIFIED SCHOOL DISTRICT CFD NO 88-1	-		-		-	•	-	
MURRIETA VALLEY UNIFIED SCHOOL DISTRICT	-		-		-	-	8,025,000	1
NORCO	6,134,576	1	-		-	•	•	·
NORCO REDEVELOPMENT AGENCY	-		22,000,000	1	-	-	-	
PALM DESERT REDEVELOPMENT AGENCY	-		5,970,000	1	-	-	•	
PALM SPRINGS	7,638,120	1	-		-	-	18,073,402	1
PALM SPRINGS HOUSING AUTHORITY	•		-		-	-		
PALM SPRINGS INDUSTRIAL DEVELOPMENT AUTHORITY	-		-		-	•	-	
PALM SPRINGS UNIFIED SCHOOL DISTRICT	-		-		•	-	-	
PALO VERDE UNIFIED SCHOOL DISTRICT	-		-		-	-	_	
PERRIS	-		-		-	-	•	
PERRIS CFD NO 88-1	-		-		-		•	
PERRIS CFD NO 88-2	-		-		-	-	-	
PERRIS CFD NO 88-3	-		-		-	•	-	
PERRIS PUBLIC FINANCING AUTHORITY	-		-		•		-	
POMONA PUBLIC FINANCE AUTHORITY (CORONA RDA) 12	-		-		-	•	-	
RANCHO CALIFORNIA WATER DISTRICT	6,200,878	4	• •		-	-	10,375,000	1
RANCHO MIRAGE REDEVELOPMENT AGENCY	-		5,000,000	1	-	_	-	•
RIVERSIDE	30,795,000	1	•		-	+	-	

ISSUER	NOTES AND COMMERCIAL PAPER	GENERAL OBLIGATION BONDS	LIMITED TAX OBLIGATION BONDS		ENTERPRISE REVENUE BONDS		CONDUIT	
RIVERSIDE CFD NO 86-1	•	-	8,000,000	1	-		-	
RIVERSIDE COUNTY	47,000,000 1	-	•		-		41,530,000	2
RIVERSIDE COUNTY ASSET LEASING CORPORATION	-	-	-		200,102,533	1	-	-
RIVERSIDE COUNTY BOARD OF EDUCATION	•	-	•		-	•	-	
RIVERSIDE COUNTY CFD NO 87-5	-	-	11,200,000	1	_		-	
RIVERSIDE COUNTY CFD NO 88-4	, -	-	30,000,000	1	<u>-</u>		-	
RIVERSIDE COUNTY HOUSING AUTHORITY	-	-	· •		8,970,000	1	42,640,000	3
RIVERSIDE COUNTY INDUSTRIAL DEVELOPMENT AUTHORITY	-	-	-		-	·	24,100,000	7
RIVERSIDE COUNTY TRANSPORTATION COMMISSION	10,000,000 1	-	-		-		-	•
SAN JACINTO CFD NO 2	•	-	26,000,000	1	-		-	
TEMECULA VALLEY UNIFIED SCHOOL DISTRICT								
CFD NO 89-3	-	•	27,460,000	1	•		· <u>-</u>	
TENAJA COMMUNITY SERVICES DISTRICT	-	-	•		_		-	
VAL VERDE SCHOOL DISTRICT	-	-	-		-		-	
SACRAMENTO COUNTY								
ELK GROVE UNIFIED SCHOOL DISTRICT	-	-	-		-		-	
FAIR OAKS WATER DISTRICT	-	-	-		-		-	
FOLSOM	-	-	-		-		_	
FOLSOM CFD NO 2	-	-	22,080,000	1			_	
FOLSOM HEIGHTS CFD NO 3	-	-	3,780,000	1	_		_	
GALT	-	-	-	•	-		-	
GALT CFD NO 1988-1	-	-	18,415,000	1	-		_	
SACRAMENTO	-	-	-	•	-		5,900,000	1
SACRAMENTO COUNTY	90,000,000 1	-	-		17,335,000	1	5,700,000	•
SACRAMENTO COUNTY SANITATION DISTRICT NO 1		_	-		.,,555,000	•	_	
SACRAMENTO REDEVELOPMENT AGENCY	-	-	-		-		-	

ISSUER	SPECIAL ASSESSMENT BONDS		TAX ALLOCATION BONDS	PUBLIC LEASE REVENUE	OTHER BONDS	CERTIFICATES OF PARTICIPATION/	
RIVERSIDE CFD NO 86-1	•		_	-	-	-	
RIVERSIDE COUNTY	44,346,394	3	-	•	-	-	
RIVERSIDE COUNTY ASSET LEASING CORPORATION	-		-	٠.	-	•	
RIVERSIDE COUNTY BOARD OF EDUCATION	-		-	•	•	5,000,000	1
RIVERSIDE COUNTY CFD NO 87-5	-		-	•	-	•	
RIVERSIDE COUNTY CFD NO 88-4	-		-	•	•	•	
RIVERSIDE COUNTY HOUSING AUTHORITY	-		-	-	-		
RIVERSIDE COUNTY INDUSTRIAL DEVELOPMENT AUTHORITY	-		-	-	-	-	
RIVERSIDE COUNTY TRANSPORTATION COMMISSION	-		•	-	-	-	
SAN JACINTO CFD NO 2	-		-	•	-	-	
TEMECULA VALLEY UNIFIED SCHOOL DISTRICT							
CFD NO 89-3	-		-	-	•	-	
TENAJA COMMUNITY SERVICES DISTRICT	1,982,914	1	-	•	-	-	
VAL VERDE SCHOOL DISTRICT	-		=	-	-	2,615,000	1
SACRAMENTO COUNTY							
ELK GROVE UNIFIED SCHOOL DISTRICT	•		-	•	-	1,000,000	1
FAIR OAKS WATER DISTRICT	-		-	•	-	4,420,000	1
FOLSOM	8,950,000	2	-	•	-	13,120,000	1
FOLSOM CFD NO 2	-		-	•			
FOLSOM HEIGHTS CFD NO 3	-		-	•	•	-	
GALT	1,497,600	1	-	-	•	-	
GALT CFD NO 1988-1	-		-	-	•	-	
SACRAMENTO	44,384,963	4	-	-	-	96,540,000	1
SACRAMENTO COUNTY	654,392	1	-	•	-	-	
SACRAMENTO COUNTY SANITATION DISTRICT NO 1	104,977	1	-	-	-	_	
SACRAMENTO REDEVELOPMENT AGENCY	-		17,600,000	6 -	-	-	

1SSUER	NOTES AND COMMERCIAL PAPER	-	GENERAL OBLIGATION BONDS		LIMITED TAX OBLIGATION BONDS		ENTERPRISE REVENUE BONDS		CONDUIT	
SACRAMENTO REGIONAL COUNTY SANITATION DISTRICT	-		•		-		-		-	
SAN JUAN UNIFIED SCHOOL DISTRICT	4,750,000	1	-		-		-		-	
SOUTHGATE RECREATION AND PARK DISTRICT	1,475,000	1	•		•		-		-	
SAN BENITO COUNTY							•			
HOLLISTER REDEVELOPMENT AGENCY	-		•		-		-		-	
SAN BERNARDING COUNTY										
ALTA LOMA SCHOOL DISTRICT	-		3,500,000	1	-		-		-	
APPLE VALLEY RECREATION AND PARK DISTRICT	350,000	1	•		-		-		-	
BALDY MESA COUNTY WATER DISTRICT	-		-		-		-		-	
BARSTOW	-		-		-		-		-	
BIG BEAR LAKE	-		-		-		35,200,000	1	-	
BIG BEAR MUNICIPAL WATER DISTRICT	-		-		-		-		-	
CHINO	-		-		-		-		-	
CHINO CFD NO 1	-		-		4,720,000	1	-		-	
CHINO UNIFIED SCHOOL DISTRICT	-		-				-		-	
COLTON CFD NO 88-1	-		-		2,550,000	1	-		-	
COLTON JOINT UNIFIED SCHOOL DISTRICT CFD NO 1	-		-		12,500,000	1	-		-	
COLTON PUBLIC FINANCING AUTHORITY	-		-		•		-		-	
EAST VALLEY WATER DISTRICT	-		-		-		-		-	
FONTANA	-		-		-		•		9,000,000	1
FONTANA PUBLIC FINANCING AUTHORITY	40,000,000	1	-		_		-		-	•
LOMA LINDA	-		-		-		-		160,260,000	4
MARIANA RANCHOS COUNTY WATER DISTRICT	-		-		-		-		-	•
ONTARIO	4,000,000	1	-		-		-		-	
ONTARIO INDUSTRIAL DEVELOPMENT AUTHORITY	•		•		-		- ,		5,500,000	1

<u>ISSUER</u>	SPECIAL ASSESSMENT BONDS	A 	TAX LLOCATION BONDS		PUBLIC LEASE REVENUE	<u>01H</u>	IER BONDS	CERTIFICATES OF PARTICIPATION/ LEASES	:
SACRAMENTO REGIONAL COUNTY SANITATION DISTRICT	-		-		-		•	60,155,000	1
SAN JUAN UNIFIED SCHOOL DISTRICT	_		_			-	-	-	•
SOUTHGATE RECREATION AND PARK DISTRICT	-		-		-		-	-	
SAN BENITO COUNTY									
HOLLISTER REDEVELOPMENT AGENCY	-	4	4,720,000	1	-		-	-	
SAN BERNARDINO COUNTY									
ALTA LOMA SCHOOL DISTRICT	-		-		-			-	
APPLE VALLEY RECREATION AND PARK DISTRICT	-		-		-		-	-	
BALDY MESA COUNTY WATER DISTRICT	8,292,572	1	•		-		-	-	
BARSTOW	•		-		_			1,950,000	1
BIG BEAR LAKE	-		-		-		-	-	-
BIG BEAR MUNICIPAL WATER DISTRICT	•		-		-		-	775,000	1
CHINO	19,416,313	2	-		-		-	-	·
CHINO CFD NO 1	-		-		•	-	_	=	
CHINO UNIFIED SCHOOL DISTRICT	-		-		•		-	34,996,890	2
COLTON CFD NO 88-1	-		-		-		•	-	
COLTON JOINT UNIFIED SCHOOL DISTRICT CFD NO 1	-		-		-		-	=	
COLTON PUBLIC FINANCING AUTHORITY	-	34	4,285,000	1	-		-	-	
EAST VALLEY WATER DISTRICT	-		-		-		-	7,900,000	2
FONTANA	-		-		-		-	, ,	
FONTANA PUBLIC FINANCING AUTHORITY	-		-		•			-	
LOMA LINDA	-		-		-		-	-	
MARIANA RANCHOS COUNTY WATER DISTRICT	473,674	1	•		-		-	-	
ONTARIO	25,170,508	3	_		-		_	•	
ONTARIO INDUSTRIAL DEVELOPMENT AUTHORITY	-		-		-		-	-	

<u>ISSUER</u>	NOTES AND COMMERCIAL PAPER		GENERAL OBLIGATION BONDS		LIMITED TAX OBLIGATION BONDS	ENTERPRISE REVENUE BONDS	CONDUIT	
REDLANDS REDEVELOPMENT AGENCY	-		-		-	-	-	
REDLANDS UNIFIED SCHOOL DISTRICT	-		-		•	-	_	
RIALTO	-		-		-	-	-	
SAN BERNARDINO	-		•		-		39,085,000	1
SAN BERNARDINO BUILDING AUTHORITY	-		-		-	-	-	•
SAN BERNARDING COUNTY	100,000,000	1	-		-	-	58,495,000	2
SAN BERNARDINO COUNTY INDUSTRIAL DEVELOPMENT	•						30,473,000	-
AUTHORITY	-		-		-	-	14,425,000	5
SAN BERNARDING JOINT POWERS FINANCING AUTHORITY	-		-		_	•	-	
SAN BERNARDINO REDEVELOPMENT AGENCY	-		-		_	-	34,034,745	1
UPLAND COMMUNITY REDEVELOPMENT AGENCY	-		-		_	•	22,175,000	3
VICTOR ELEMENTARY SCHOOL DISTRICT	3,400,000	1	-		-	-	-	_
VICTORVILLE			-		-	-	-	
SAN DIEGO COUNTY					٠			
CHULA VISTA	-		-		-	-	-	
CHULA VISTA CITY SCHOOL DISTRICT CFD NO 1	-		-		4,500,000	1 -	_	
CHULA VISTA CITY SCHOOL DISTRICT CFD NO 2	1,000,000	1	-		•	-	-	
CHULA VISTA REDEVELOPMENT AGENCY	5,365,000	1	-		-	-	-	
EL CAJON	-		-		-	-	-	
ENCINA FINANCING JOINT POWERS AUTHORITY	-		-		-	•	-	
ENCINITAS FIRE PROTECTION DISTRICT (SDALG) 12	1,750,000	1	_		- .	•	-	
ESCONDIDO	-		-		-	5,640,000	1 -	
ESCONDIDO COMMUNITY DEVELOPMENT COMMISSION	-		-		-	-	-	
ESCONDIDO UNION HIGH SCHOOL DISTRICT (SDALG) 12	3,500,000	1	-		-	-	-	
ESCONDIDO UNION SCHOOL DISTRICT	•		9,000,000	1	-	-	-	
FOOTHILL FIRE PROTECTION DISTRICT (SDALG) 12	1,500,000	1	-		-	-	-	

ISSUER	SPECIAL ASSESSMENT BONDS		TAX ALLOCATION BONDS		PUBLIC LEASE REVENUE		OTHER BONDS		CERTIFICATES OF PARTICIPATION/ LEASES	
REDLANDS REDEVELOPMENT AGENCY	-		-		7,030,000	1	-		-	
REDLANDS UNIFIED SCHOOL DISTRICT	-		-		•		-		1,814,000	1
RIALTO	57,123	1	-		-		-		4,900,000	1
SAN BERNARDINO	-		-		-		_		-	
SAN BERNARDING BUILDING AUTHORITY	-		-		-		75,000,000	1	_	
SAN BERNARDINO COUNTY	-		-		-		•		-	
SAN BERNARDINO COUNTY INDUSTRIAL DEVELOPMENT										
AUTHORITY	-		-		-		-		-	
SAN BERNARDINO JOINT POWERS FINANCING AUTHORITY	-		15,890,000	1	10,215,000	1	-		-	
SAN BERNARDINO REDEVELOPMENT AGENCY	-		-		•		3,080,000	1	-	
UPLAND COMMUNITY REDEVELOPMENT AGENCY	-		-		-		-		-	
VICTOR ELEMENTARY SCHOOL DISTRICT	-		-		-		-		-	
VICTORVILLE	8,055,000	1	-		-		-		-	
SAN DIEGO COUNTY										
CHULA VISTA	7,752,141	1	-		-		-		-	
CHULA VISTA CITY SCHOOL DISTRICT CFD NO 1	-		-		-		-		-	
CHULA VISTA CITY SCHOOL DISTRICT CFD NG 2	-		-		-		-		-	
CHULA VISTA REDEVELOPMENT AGENCY	-		•		-		-		•	
EL CAJON	725,295	5	-		-		_		-	
ENCINA FINANCING JOINT POWERS AUTHORITY	-		-		33,500,000	1	-		•	
ENCINITAS FIRE PROTECTION DISTRICT (SDALG) 12	-		-		•		-			
ESCONDIDO	-		-		-		-		-	
ESCONDIDO COMMUNITY DEVELOPMENT COMMISSION	-		23,800,000	1	-		-		-	
ESCONDIDO UNION HIGH SCHOOL DISTRICT (SDALG) 12	-		-		· -		-		-	
ESCONDIDO UNION SCHOOL DISTRICT	-		•		-		-		•	
FOOTHILL FIRE PROTECTION DISTRICT (SDALG) 12	-		-		-		-		-	

<u>ISSUER</u>	NOTES AND COMMERCIAL PAPER		GENERAL OBLIGATION BONDS		LIMITED TAX OBLIGATION BONDS		ENTERPRISE REVENUE BONDS		CONDUIT	
GROSSMONT-CUYAMACA COMMUNITY COLLEGE DISTRICT										
(CSBAFC) ¹²	4,970,000	1	-		-		-		-	
IMPERIAL BEACH	-		-		-		•		-	
LA MESA (SDALG) ¹²	3,000,000	1	-		-		-		-	
LOCAL GOVERNMENT FINANCE AUTHORITY (ESCONDIDO CDC) ¹²	_		_		_					
MIRACOSTA COMMUNITY COLLEGE DISTRICT	5,000,000	•	_		•		•		-	
NORTH CITY WEST SCHOOL FACILITIES FINANCING	3,000,000	,	-		•		•		-	
AUTHORITY CFD NO 1	-		-		46,265,000	1	-		-	
NORTH COUNTY FIRE PROTECTION DISTRICT (SDALG) 12	1,750,000	1	-		-		-		-	
OCEANSIDE	-		-		-		-		-	
OCEANSIDE COMMUNITY DEVELOPMENT COMMISSION	-		-		-		-		-	
PALOMAR POMERADO HOSPITAL DISTRICT	•		-		-		68,150,000	1	-	
POWAY CFD NO 88-1	-		-		30,000,000	1	-		-	
POWAY REDEVELOPMENT AGENCY	-		-		-		-		-	
POWAY UNIFIED SCHOOL DISTRICT (SDALG) 12	5,000,000	1	-		-		-		-	
RAMONA MUNICIPAL WATER DISTRICT	-		-		-		-		-	
RANCHO SANTA FE SCHOOL DISTRICT	-		375,000	1	-		-		-	
SAN DIEGO	40,000,000	1	-		•	•			4,150,000	1
SAN DIEGO COUNTY	168,000,000	1	-		-		-		•	·
SAN DIEGO COUNTY CAPITAL ASSET LEASING										
CORPORATION .	- .		-		-		-		-	
SAN DIEGO COUNTY REGIONAL TRANSPORTATION	18,305,000	1	-		175,000,000	1	-		_	
COMMISSION	•				. ,					
SAN DIEGO COUNTY WATER AUTHORITY	-		-		-		-		-	
SAN DIEGO HOUSING AUTHORITY	-		-		-		-		6,000,000	1

ISSUER	SPECIAL ASSESSMENT BONDS		TAX ALLOCATION BONDS	PUBLIC LEASE REVENUE	OTHER BONDS	CERTIFICATES OF PARTICIPATION/	
GROSSMONT-CUYAMACA COMMUNITY COLLEGE DISTRICT (CSBAFA) 12							
	420.045		-	-	-	-	
IMPERIAL BEACH	129,915	1	-	•	-	-	
LA MESA (SDALG) ¹²	-		-	•	•	-	
LOCAL GOVERNMENT FINANCE AUTHORITY							
(ESCONDIDO CDC) ¹²	-		-	-	23,800,000	1 -	
MIRACOSTA COMMUNITY COLLEGE DISTRICT	-		-	-	-	-	
NORTH CITY WEST SCHOOL FACILITIES FINANCING							
AUTHORITY CFD NO 1	-		-	-	•	•	
NORTH COUNTY FIRE PROTECTION DISTRICT (SDALG) 12	<u>.</u>		-	-	-	-	
OCEANSIDE	5,694,092	1	-	-	-	•	
OCEANSIDE COMMUNITY DEVELOPMENT COMMISSION	-		-	-	-	7,910,000	1
PALOMAR POMERADO HOSPITAL DISTRICT	-		-	-	-	-	
POWAY CFD NO 88-1	-		-	•	-	•	
POWAY REDEVELOPMENT AGENCY	-		35,000,000	1 -	-	-	
POWAY UNIFIED SCHOOL DISTRICT (SDALG) 12	-		-	•	- ,	-	
RAMONA MUNICIPAL WATER DISTRICT	-		-	-	•	1,202,460	1
RANCHO SANTA FE SCHOOL DISTRICT	-		-	-	-	-	
SAN DIEGO	38,043,952	7	-	•	•	-	
SAN DIEGO COUNTY	-		-	•	-	44,037,601	2
SAN DIEGO COUNTY CAPITAL ASSET LEASING							
CORPORATION	<u>-</u>		-	20,790,000 1	-	-	
SAN DIEGO COUNTY REGIONAL TRANSPORTATION COMMISSION	-		-	-	-	-	
SAN DIEGO COUNTY WATER AUTHORITY	-		-	-	-	140,000,000	1
SAN DIEGO HOUSING AUTHORITY	-		_	-	-	-	•

ISSUER	NOTES AND COMMERCIAL PAPER		GENERAL OBLIGATION BONDS		LIMITED TAX OBLIGATION BONDS	R	ENTERPRISE	<u> </u>	CONDUIT	
SAN DIEGO METROPOLITAN TRANSIT DEVELOPMENT BOARD										
AUTHORITY	-		-		-		-		-	
SAN DIEGO REGIONAL BUILDING AUTHORITY	-		-		-		-		_	
SAN DIEGO UNIFIED SCHOOL DISTRICT	11,300,000	1	-		-		-		_	
SAN DIEGUITO UNION HIGH SCHOOL DISTRICT (SDALG) 12	3,000,000	1	-		-		-		_	
SAN MARCOS	-		-		-		-		_	
SAN MARCOS PUBLIC FACILITIES AUTHORITY	-		-		-		-		_	
SAN MIGUEL CONSOLIDATED FIRE PROTECTION DISTRICT										
(SDALG) ¹²	1,500,000	1	-		-		-		_	
SANTEE SCHOOL DISTRICT	-		280,000	1	-		_		_	
SANTEE SCHOOL DISTRICT (SDALG) 12	3,000,000	1	-		-		-		_	
SOLANA BEACH	-		_		-		_		_	
SOUTH BAY UNION HIGH SCHOOL DISTRICT (SDALG) 12	4,000,000	1	-		-		-		-	
SAN FRANCISCO COUNTY										
LOCAL GOVERNMENT FINANCE AUTHORITY										
(SAN FRANCISCO RDA) ¹²	-		-		-		_		_	
SAN FRANCISCO CITY AND COUNTY	_		24,000,000	2	-		-		_	
SAN FRANCISCO CITY AND COUNTY REDEVELOPMENT				_						
AGENCY	-		-		_		_		39,860,000	
SAN FRANCISCO CITY AND COUNTY REDEVELOPMENT									39,000,000	•
FINANCING AUTHORITY	-		_		_		_			
SAN FRANCISCO UNIFIED SCHOOL DISTRICT	10,000,000	1	•		-		-		-	
SAN JOAQUIN COUNTY										
MANTECA	-		<u>.</u>		-		3,220,000	4	_	
RECLAMATION DISTRICT NO 2042 CFD NO 1989-1	-		-		5,000,000	1	-	1	-	

ISSUER	SPECIAL ASSESSMENT BONDS		TAX ALLOCATION BONDS		PUBLIC LEASE REVENUE		OTHER BONDS		CERTIFICATES OF PARTICIPATION/ LEASES	
SAN DIEGO METROPOLITAN TRANSIT DEVELOPMENT BOARD										
AUTHORITY	-		-		31,240,000	1	-		-	
SAN DIEGO REGIONAL BUILDING AUTHORITY	-		-		43,600,000	1	-		-	
SAN DIEGO UNIFIED SCHOOL DISTRICT	-		-		-		•		48,545,000	1
SAN DIEGUITO UNION HIGH SCHOOL DISTRICT (SDALG) 12	-		-		-		-		-	•
SAN MARCOS	2,385,772	2	-		-		-		_	
SAN MARCOS PUBLIC FACILITIES AUTHORITY	-		-		_		116,700,000	2	-	
SAN MIGUEL CONSOLIDATED FIRE PROTECTION DISTRICT								_		
(SDALG) 12	-		-		-		-		-	
SANTEE SCHOOL DISTRICT	•		-		-		-		_	
SANTEE SCHOOL DISTRICT (SDALG) 12	-		-		-		-		-	
SOLANA BEACH	216,939	1	-		-		-		-	
SOUTH BAY UNION HIGH SCHOOL DISTRICT (SDALG) 12			-		-		-		-	
SAN FRANCISCO COUNTY										
LOCAL GOVERNMENT FINANCE AUTHORITY										
(SAN FRANCISCO RDA) ¹²	-		-		-		22,299,217	1	-	
SAN FRANCISCO CITY AND COUNTY	-		-		-				-	
SAN FRANCISCO CITY AND COUNTY REDEVELOPMENT										
AGENCY	-		-		•		-		-	
SAN FRANCISCO CITY AND COUNTY REDEVELOPMENT										
FINANCING AUTHORITY	•		39, 199, 217	2	-		-		-	
SAN FRANCISCO UNIFIED SCHOOL DISTRICT	-		•		-		-		-	
SAN JOAQUIN COUNTY										
MANTECA	-		-		-		-		20,324,894	2
RECLAMATION DISTRICT NO 2042 CFD NO 1989-1	-		-		-		-			-

ISSUER	NOTES AND COMMERCIAL PAPER		GENERAL OBLIGATION BONDS		LIMITED TAX OBLIGATION BONDS		ENTERPRISE REVENUE BONDS		CONDUIT REVENUE BONDS
RIPON UNIFIED SCHOOL DISTRICT	-		2,750,000	1	-		-		-
SAN JOAQUIN COUNTY	40,000,000	1	•		-		-		-
STOCKTON	•		•		-		•		•
STOCKTON CFD NO 1	•		-		24,490,000	1	-		-
STOCKTON PORT DISTRICT	•		-		• '		9,500,000	1	•
TRACY	2,250,000	1	-		-		-		-
TRACY AREA PUBLIC FACILITIES FINANCING AGENCY									
CFD NO 1987-1	-		-		24,500,000	1	-		-
SAN LUIS OBISPO COUNTY									
ATASCADERO	-		_		_		_		_
CAMBRIA COMMUNITY SERVICES DISTRICT	-		-		-		3,780,000	2	_
MORRO BAY	-		<u>.</u> .		_		3,700,000	_	_
PASO ROBLES UNION ELEMENTARY SCHOOL DISTRICT					_		_		_
PISMO BEACH	-		•		_		-		-
SAN LUIS COASTAL UNIFIED SCHOOL DISTRICT	4,100,000	1	•		-		-		-
SAN MATEO COUNTY									
BURLINGAME ELEMENTARY SCHOOL DISTRICT (CSBAFC) 12	1,500,000	1	-		-		-		-
COASTSIDE COUNTY WATER DISTRICT	-		-		-		-		-
FOSTER CITY	-		-		-		-		-
MENLO PARK ELEMENTARY SCHOOL DISTRICT (CSBAFC) 12	1,210,000	1	-		-		_		-
MILLBRAE	-		-		-		_		-
MILLBRAE ELEMENTARY SCHOOL DISTRICT (CSBAFC) 12	2,995,000	1	-		-		-		-
PENINSULA STREET LIGHT AUTHORITY (BELMONT) 12	-,,	-	-		-		-		-
PENINSULA STREET LIGHT AUTHORITY (SAN BRUNO) 12	•		-		-		-		-
PENINSULA STREET LIGHT AUTHORITY (SAN CARLOS) 12	-		-		-		-		-

ISSUER	SPECIAL ASSESSMENT BONDS		TAX ALLOCATION BONDS	PUBLIC LEASE REVENUE	OTHER BONDS	CERTIFICATES OF PARTICIPATION/ LEASES	
RIPON UNIFIED SCHOOL DISTRICT	-		-	-	-	-	
SAN JOAQUIN COUNTY	-		•	•	-	88,794,100	2
STOCKTON	3,128,159	2	•	-	-	-	-
STOCKTON CFD NO 1	-		-	-	•	-	
STOCKTON PORT DISTRICT	-		-	-	-	-	
TRACY	-		-	•	-	-	
TRACY AREA PUBLIC FACILITIES FINANCING AGENCY							
CFD NO 1987-1	-		-	-	-	-	
SAN LUIS OBISPO COUNTY							
ATASCADERO	-		_	-	_	2,000,000	1
CAMBRIA COMMUNITY SERVICES DISTRICT	-		-	-	_	-	•
MORRO BAY	162,773	·1	-	•	-	-	
PASO ROBLES UNION ELEMENTARY SCHOOL DISTRICT	-		-	-	-	5,000,000	1
PISMO BEACH	587,533	3	-	•		-	•
SAN LUIS COASTAL UNIFIED SCHOOL DISTRICT	-		-	•	-	-	
SAN MATEO COUNTY							
BURLINGAME ELEMENTARY SCHOOL DISTRICT (CSBAFC)	-		-	-	_	•	
COASTSIDE COUNTY WATER DISTRICT	5,750,000	1	-	-	-	_	
FOSTER CITY	14,667,073	2	<u>:</u>	-	-	-	
MENLO PARK ELEMENTARY SCHOOL DISTRICT (CSBAFC) 12	-		-		-	-	
MILLBRAE	-		-	_		4,025,000	1
MILLBRAE ELEMENTARY SCHOOL DISTRICT (CSBAFC) 12	-		-	-	-	-,025,000	•
PENINSULA STREET LIGHT AUTHORITY (BELMONT) 12	-		-	-	•	251,800	1
PENINSULA STREET LIGHT AUTHORITY (SAN BRUNO) 12	-		•	•	-	99,064	1
PENINSULA STREET LIGHT AUTHORITY (SAN CARLOS) 12	-		-	-	-	300,516	1

ISSUER	NOTES AND COMMERCIAL PAPER		GENERAL OBLIGATION BONDS	LIMITED TAX OBLIGATION BONDS	ENTERPRISE REVENUE BONDS		CONDUIT REVENUE BONDS
PENINSULA STREET LIGHT AUTHORITY							
(SO SAN FRANCISCO) 12	-		•	-	-		-
REDWOOD CITY ELEMENTARY SCHOOL DISTRICT (CSBAFC) 12	3,775,000	1	-	-	-		-
SAN BRUNO	-		-	-	-		-
SAN CARLOS	-		-	-	-		•
SAN MATEO	-		•	-	9,300,000	1	-
SAN MATEO CITY SCHOOL DISTRICT	-		•	-	-		-
SAN MATEO CITY SCHOOL DISTRICT (CSBAFC) 12	2,000,000	1	-	-	-		-
SAN MATEO COUNTY COMMUNITY COLLEGE DISTRICT							
(CSBAFC) ^{1,2}	4,970,000	1	-	-	-		-
SEQUOIA HOSPITAL DISTRICT	-		-	-	21,745,000	1	-
SEQUOTA UNION HIGH SCHOOL DISTRICT (CSBAFC) 12	4,970,000	1	-	-	•		-
SOUTH SAN FRANCISCO	-		-	-	-		-
SOUTH SAN FRANCISCO UNIFIED SCHOOL DISTRICT							
(CSBAFC) ¹²	4,970,000	1	-	-	-		-
WOODSIDE ELEMENTARY SCHOOL DISTRICT (CSBAFC) 12	275,000	1	-	-	-		-
SANTA BARBARA COUNTY							
GOLETA SANITARY DISTRICT	-		-	-	-		-
GOLETA UNION SCHOOL DISTRICT (CSBAFC) 12	3,965,000	1	•	-	•		-
LOCAL GOVERNMENT FINANCE AUTHORITY (SANTA MARIA) 12	-		-	-	-		-
LOMPOC UNIFIED SCHOOL DISTRICT (CSBAFC) 12	3,500,000	1	-	-	-		-
MONTECITO SANITARY DISTRICT	•		-	-	3,000,000	1	•
ORCUTT UNION SCHOOL DISTRICT	2,900,000	2	-	-	- ·		-
SANTA BARBARA COUNTY	•		-	-	•		-
SANTA BARBARA SCHOOL DISTRICT	3,000,000	1	-	-	-		-
SANTA BARBARA SCHOOL HIGH SCHOOL DISTRICT	5,000,000	1	-	•	-		-

ISSUER	SPECIAL ASSESSMENT BONDS		TAX ALLOCATION BONDS	PUBLIC LEASE <u>REVENUE</u>	OTHER BONDS	CERTIFICATES OF PARTICIPATION/ LEASES	
PENINSULA STREET LIGHT AUTHORITY							
(SO SAN FRANCISCO) ¹²	-			•	_	537,991	1
REDWOOD CITY ELEMENTARY SCHOOL DISTRICT (CSBAFC) 12	-		-	•	_	-	•
SAN BRUNO	870,000	1	-	•	•	-	
SAN CARLOS	1,150,258	1	-	• •	-	-	
SAN MATEO	•		- ,	•	•	-	
SAN MATEO CITY SCHOOL DISTRICT	-		.	-	-	3,000,000	1
SAN MATEO CITY SCHOOL DISTRICT (CSBAFC) 12	-		-	-	-	-	·
SAN MATEO COUNTY COMMUNITY COLLEGE DISTRICT							
(CSBAFA) 12.	-		-	•	_	-	
SEQUOIA HOSPITAL DISTRICT	-		-	-	-	-	
SEQUOIA UNION HIGH SCHOOL DISTRICT (CSBAFC) 12	-		-	-	-	-	
SOUTH SAN FRANCISCO	939,055	2	-	-	-	-	
SOUTH SAN FRANCISCO UNIFIED SCHOOL DISTRICT (CSBAFA) 12			_				
WOODSIDE ELEMENTARY SCHOOL DISTRICT (CSBAFC) 12	_		-	-	-	•	
WOODSTOE EEERENIANT SCHOOL DISTRICT (CSDAFC)	•		•	-	-	-	
SANTA BARBARA COUNTY							
GOLETA SANITARY DISTRICT	448,051	1	-	-	-	-	
GOLETA UNION SCHOOL DISTRICT (CSBAFC) 12	-		-	•	-	-	
LOCAL GOVERNMENT FINANCE AUTHORITY (SANTA MARIA) 12	-		-	19,700,000 1	-	-	
LOMPOC UNIFIED SCHOOL DISTRICT (CSBAFC) 12	-		-	•	-	-	
MONTECITO SANITARY DISTRICT	-		-	-	•	-	
ORCUTT UNION SCHOOL DISTRICT	-		-	-	<u>-</u>	-	
SANTA BARBARA COUNTY	-		-	-	-	10,665,000	1
SANTA BARBARA SCHOOL DISTRICT	-		-	-	-	-	
SANTA BARBARA SCHOOL HIGH SCHOOL DISTRICT	-		-	-	-	-	

ISSUER	NOTES AND COMMERCIAL PAPER		GENERAL OBLIGATION BONDS	LIMITED TAX OBLIGATION BONDS	ENTERPRISE <u>Revenue Bonds</u>	CONDUIT REVENUE BONDS
SANTA MARIA-BONITA SCHOOL DISTRICT	-		-	-	<u>-</u>	-
SANTA YNEZ VALLEY HIGH SCHOOL DISTRICT (CSBAFC) 12	550,000	1	-	-	-	-
SOLVANG	-		-	-	-	-
SANTA CLARA COUNTY						
ALUM ROCK ELEMENTARY UNION SCHOOL DISTRICT	-		-	-	-	-
CUPERTINO	-		-	-	-	-
CUPERTINO UNION SCHOOL DISTRICT	3,500,000	1	-	-	-	-
EL CAMINO HOSPITAL DISTRICT	-		-	-	29,920,000	1 -
FOOTHILL DEANZA COMMUNITY COLLEGE DISTRICT (CSBAFC) 12	/ 070 000					
	4,970,000	1	7 505 000	-	-	•
FRANKLIN-MCKINLEY ELEMENTARY SCHOOL DISTRICT	3,300,000	1	3,585,000	1 -	-	•
FREMONT UNION HIGH SCHOOL DISTRICT LAKESIDE UNIFIED SCHOOL DISTRICT (CSBAFC) 12	4,750,000	1	-	-	-	-
LOCAL COVERNMENT FINANCE AUTHORITY (CARACL)	110,000	1		-	-	-
LOCAL GOVERNMENT FINANCE AUTHORITY (SANTA CLARA) 12			-	•	-	-
LOS ALTOS SCHOOL DISTRICT	1,400,000	1	-	-	-	-
LOS GATOS-SARATOGA JOINT UNION SCHOOL DISTRICT (CSBAFC) 12		_				
	1,575,000	1	-	•	-	-
MILPITAS	-		-	-	-	-
MILPITAS UNIFIED SCHOOL DISTRICT	3,700,000	1	-	-	•	
MORELAND SCHOOL DISTRICT	1,500,000	1	-	-	-	-
MOUNTAIN VIEW	-		-	-	-	•
MOUNTAIN VIEW-LOS ALTOS UNION HIGH SCHOOL						
DISTRICT	2,000,000	1	-	-	-	-
OAK GROVE ELEMENTARY SCHOOL DISTRICT (CSBAFC) 12	4,810,000	1	-	-	•	-
PALO ALTO	-		-	-	-	-
PALO ALTO UNIFIED SCHOOL DISTRICT	5,000,000	1		-	-	-

<u>ISSUER</u>	SPECIAL ASSESSMENT BONDS	TAX ALLOCATION BONDS	PUBLIC LEASE REVENUE	OTHER BONDS	CERTIFICATES OF PARTICIPATION/	
SANTA MARIA-BONITA SCHOOL DISTRICT	-	.	-	-	5,000,000	1
SANTA YNEZ VALLEY HIGH SCHOOL DISTRICT (CSBAFC) 12	-	-	-	•	-	•
SOLVANG	-	-	-	-	5,275,000	1
SANTA CLARA COUNTY						
ALUM ROCK ELEMENTARY UNION SCHOOL DISTRICT	-	-	-	-	1,625,000	1
CUPERTINO	-	-	-	-	9,500,000	3
CUPERTINO UNION SCHOOL DISTRICT	-	-	-	-	-	
EL CAMINO HOSPITAL DISTRICT	-	-	-	•	-	
FOOTHILL DEANZA COMMUNITY COLLEGE DISTRICT (CSBAFC) 12	-	<u>-</u>	-	-	_	
FRANKLIN-MCKINLEY ELEMENTARY SCHOOL DISTRICT	-	_	-		-	
FREMONT UNION HIGH SCHOOL DISTRICT	_	_	-	•	-	
LAKESIDE UNIFIED SCHOOL DISTRICT (CSBAFC) 12	-	_	-	_	<u>-</u>	
LOCAL GOVERNMENT FINANCE AUTHORITY (SANTA CLARA) 12	-	-	41,955,000	1 -	-	
LOS ALTOS SCHOOL DISTRICT	-	•	-	<u>-</u>	-	
LOS GATOS-SARATOGA JOINT UNION SCHOOL DISTRICT (CSBAFC) 12	-	_		_		
MILPITAS	1,609,500	1 -	-	_	_	
MILPITAS UNIFIED SCHOOL DISTRICT	-	· <u>-</u>		_	-	
MORELAND SCHOOL DISTRICT	-	_	•	_	_	
· MOUNTAIN VIEW	-	•	•	-	2,165,000	1
MOUNTAIN VIEW-LOS ALTOS UNION HIGH SCHOOL					2,105,000	•
DISTRICT	-	-	-	-	<u>-</u>	
OAK GROVE ELEMENTARY SCHOOL DISTRICT (CSBAFC) 12	-	-	_	-	-	
PALO ALTO	6,420,000	1 -	-	-	-	
PALO ALTO UNIFIED SCHOOL DISTRICT	-	-	-	•	-	

NOTES AND COMMERCIAL PAPER		GENERAL OBLIGATION BONDS	LIMITED TAX OBLIGATION BONDS	ENTERPRISE REVENUE BONDS	CONDUIT REVENUE BONDS
-		-	-	-	-
-		-	-	-	-
-		-	-	-	-
-		-	-	-	•
34,000,000	1	-	-	-	•
42,000,000	1	-	=	-	-
1,100,000	1	•	-	-	-
•		-	-	-	-
30,000,000	1	-	•	-	_
-		-	-	-	-
2,550,000	1	-	-	-	-
	2	-	_	-	-
-	_	-	-	3,500,000	1 -
-		-	_	_	_
_		_	_	_	-
_		-	•	23 270 000	1 -
-		-			· ·
_		_	_	•	-
4 000 000	1	-	-	•	-
4,000,000	1	-	-	-	•
	COMMERCIAL PAPER - 34,000,000 42,000,000 1,100,000 - 30,000,000 - 2,550,000 9,450,000 4,000,000	COMMERCIAL PAPER	COMMERCIAL BONDS	COMMERCIAL DBLIGATION BONDS	COMMERCIAL OBLIGATION BONDS REVENUE BONDS

ISSUER	SPECIAL ASSESSMENT BONDS		TAX ALLOCATION BONDS		PUBLIC LEASE REVENUE	OTHER BONDS	CERTIFICATES OF PARTICIPATION/	
SAN JOSE	13,800,000	1	•		-	-	-	
SAN JOSE REDEVELOPMENT AGENCY	-		45,000,000	1	-	-	-	
SAN JOSE/EVERGREEN COMMUNITY COLLEGE DISTRICT	-		- '		-	-	5,000,000	1
SANTA CLARA	3,350,000	1	-		-	-	-	•
SANTA CLARA COUNTY	•		-		-	_	31,505,000	1
SANTA CLARA REDEVELOPMENT AGENCY	-		-		-	-	-	·
SARATOGA UNIFIED SCHOOL DISTRICT	-		-		-	-	-	
SUNNYVALE	2,710,000	1	•		-	-	-	
SANTA CRUZ COUNTY								
SANTA CRUZ COUNTY	-		-		-	-	-	
SANTA CRUZ COUNTY REDEVELOPMENT AGENCY	-		2,975,000	1	-	_	-	
SANTA CRUZ METROPOLITAN TRANSIT DISTRICT	-		-		•	-	•	
SCOTTS VALLEY			-		-	-		
SOQUEL CREEK WATER DISTRICT	-		-		-	-	-	
SHASTA COUNTY								
ANDERSON UNION HIGH SCHOOL DISTRICT EDUCATIONAL						•		
FACILITIES CORPORATION	•		-		6,785,000 1	•		
REDDING	1,102,594	2	-		-	•	59,779,803	2
REDDING JOINT POWERS FINANCING AUTHORITY			-		-	_	27,117,000	_
REDDING REDEVELOPMENT AGENCY	-		4,790,000	1	-	_	_	
SHASTA COUNTY	242,840	2		•	-	_	_	
SHASTA COUNTY (CSAC) 12	•		-		-	<u>-</u>	_	
SHASTA DAM AREA PUBLIC UTILITY DISTRICT	64,932	1	-		-	-	-	

ISSUER	NOTES AND COMMERCIAL PAPER		GENERAL OBLIGATION BONDS	LIMITED TAX OBLIGATION BONDS	ENTERPRISE REVENUE BONDS	CONDUIT
SIERRA COUNTY SIERRA COUNTY (CSAC) 12	850 800					
SIERRA COUNTY (CSAC)	850,000	1	-	-	-	-
SISKIYOU COUNTY						
DUNSMUIR	_		_	_	_	
MOUNT SHASTA	-		-	_	<u>-</u>	•.
SISKIYOU COUNTY (CSAC) 12	3,650,000	1	-		-	-
	3,030,000	•				•
SOLANO COUNTY						
BENICIA	-		-	•	_	· <u>.</u>
FAIRFIELD	-		-	-	-	
FAIRFIELD PUBLIC FINANCING AUTHORITY	-		-	-	-	•
INTERCOMMUNITY HOSPITAL FINANCING AUTHORITY	-		-	-	_	•
RIO VISTA	-		-	-	550,000	1 -
SOLANO COUNTY	11,000,000	1	-	-	-	•
VACAVILLE	-		-	•	-	-
VALLEJO	•		-	-	-	-
VALLEJO REDEVELOPMENT AGENCY	-		-	-	-	-
SONOMA COUNTY						
ANALY UNION HIGH SCHOOL DISTRICT (CSBAFC) 12	1,035,000	1	-	-	-	•
CINNABAR ELEMENTARY SCHOOL DISTRICT (CSBAFC) 12	100,000	1	-	•	-	-
COTATI	-		-	-	-	•
COTATI COMMUNITY REDEVELOPMENT AGENCY	-		-	-	-	-
COTATI-ROHNERT PARK UNIFIED SCHOOL DISTRICT	2,100,000	1	-	-	-	-
GRAVENSTEIN ELEMENTARY SCHOOL DISTRICT (CSBAFC) 12	720,000	1	-	-	-	-
HARMONY UNION SCHOOL DISTRICT (CSBAFC) 12	215,000	1	-	-	-	+
HEALDSBURG UNION HIGH SCHOOL DISTRICT	1,500,000	1	-	•	-	•
HEALDSBURG UNION SCHOOL DISTRICT	1,000,000	1	-	-	-	-

ISSUER	SPECIAL ASSESSMENT BONDS		TAX ALLOCATION BONDS	PUBLIC LEASE REVENUE	OTHER BONDS	CERTIFICATES OF PARTICIPATION/	
SIERRA COUNTY							
SIERRA COUNTY (CSAC) 12	-		-	-	-	-	
SISKIYOU COUNTY							
DUNSMUIR	-		-	_	_	1,015,000	1
MOUNT SHASTA	-		_	_	- -	8,135,000	1
SISKIYOU COUNTY (CSAC) 12	•		-	-	-	a,133,000 -	
SOLANO COUNTY							
BENICIA	6,970,000	1	-	•	-	5,730,000	1
FAIRFIELD	2,536,000	1	-	-	-	•	
FAIRFIELD PUBLIC FINANCING AUTHORITY	-		-	-	50,945,000	-	
INTERCOMMUNITY HOSPITAL FINANCING AUTHORITY	-		-	•	-	41,750,000	1
RIO VISTA	-		-	-	•	•	
SOLANO COUNTY	-		-	-	•	22,700,000	1
VACAVILLE	8,512,628	2	-	-	-	•	
VALLEJO	4,540,000	1	-	-	-	-	
VALLEJO REDEVELOPMENT AGENCY	-		2,485,000 1	-	-	-	
SONOMA COUNTY							
ANALY UNION HIGH SCHOOL DISTRICT (CSBAFC) 12				•			
CINNABAR ELEMENTARY SCHOOL DISTRICT (CSBAFC)	-		-	•	•	-	
COTATI	·		-	•	•	•	
COTATI COMMUNITY REDEVELOPMENT AGENCY	673,898	1	-	• .	•	-	
	-		2,500,000 1	•	-	-	
COTATI-ROHNERT PARK UNIFIED SCHOOL DISTRICT	•		-	•	-	-	
GRAVENSTEIN ELEMENTARY SCHOOL DISTRICT (CSBAFC) 12	-		-	-	-	•	
HARMONY UNION SCHOOL DISTRICT (CSBAFC) 12	-		-	-	-	-	
HEALDSBURG UNION HIGH SCHOOL DISTRICT	-		-	-	-	-	
HEALDSBURG UNION SCHOOL DISTRICT	-		-	-	-	-	

<u>ISSUER</u>	NOTES AND COMMERCIAL PAPER		GENERAL OBLIGATION BONDS	LIMITED TAX OBLIGATION BONDS	ENTERPRISE REVENUE BONDS	CONDUIT REVENUE BONDS
HORICON ELEMENTARY SCHOOL DISTRICT (CSBAFC)	110,000	1	-	-	-	_
KENWOOD ELEMENTARY SCHOOL DISTRICT (CSBAFC)	155,000	1	-	-	<u>.</u>	•
LIBERTY ELEMENTARY SCHOOL DISTRICT (CSBAFC) 12	40,000	1	-	-	-	-
OAK GROVE UNION ELEMENTARY SCHOOL DISTRICT	-					
(CSBAFC) ¹²	290,000	1	- •	-	•	
OLD ADOBE UNION SCHOOL DISTRICT (CSBAFC) 12	655,000	1	-	-		-
PETALUMA	-		-	-	-	-
RINCON VALLEY UNION ELEMENTARY SCHOOL DISTRICT (CSBAFC) 12	1,595,000	1	_	_		
SANTA ROSA	-	•	_	_	-	7 250 000 4
SANTA ROSA HIGH SCHOOL AND SANTA ROSA SCHOOL					-	7,250,000 1
DISTRICTS	5,000,000	1	<u>.</u> .	_	_	_
SEBASTOPOL	-	•	-	<u>-</u>	-	_
SEBASTOPOL UNION ELEMENTARY SCHOOL DISTRICT CSBAFC) 12	870,000	1	_	_	_	
SONOMA COUNTY	18,500,000	1	_	_	_	<u>-</u>
SONOMA COUNTY BOARD OF EDUCATION (CSBAFC) 12	4,470,000	1	_	-	_	-
SONOMA VALLEY UNIFIED SCHOOL DISTRICT	1,450,000	1	_	-	-	_
WILLMAR UNION ELEMENTARY SCHOOL DISTRICT (CSBAFC) 12	175,000	1	-		_	_
WINDSOR ELEMENTARY SCHOOL DISTRICT (CSBAFC) 12	470,000	1	-	-	-	-
STANISLAUS COUNTY						
HUGHSON UNION HIGH SCHOOL DISTRICT	-		1,200,000	1 -	.	•
MODESTO '	-		-	-	-	-
OAKDALE	-		-	-	• •	-
OAKDALE PUBLIC FINANCING AUTHORITY	-		-	-	-	-

ISSUER	SPECIAL ASSESSMENT BONDS		TAX ALLOCATION BONDS	PUBLIC LEASE REVENUE	OTHER BONDS	CERTIFICATES OF PARTICIPATION/	
HORICON ELEMENTARY SCHOOL DISTRICT (CSBAFC) 12	_		_	-	-	-	
KENWOOD ELEMENTARY SCHOOL DISTRICT (CSBAFC) 12	-		<u>.</u> ·	-	-	-	
LIBERTY ELEMENTARY SCHOOL DISTRICT (CSBAFC) 12	-		-	-	-	_	
OAK GROVE UNION ELEMENTARY SCHOOL DISTRICT							
(CSBAFC) ¹²	-		-	-	•	-	
OLD ADOBE UNION SCHOOL DISTRICT (CSBAFC) 12	-		-	-	-	-	
PETALUMA	3,530,000	1	-	-	-	1,220,000	1
RINCON VALLEY UNION ELEMENTARY SCHOOL DISTRICT (CSBAFC) 12	-			_	_	· ·	
SANTA ROSA	31,845,000	3	_	-	_	_	
SANTA ROSA HIGH SCHOOL AND SANTA ROSA SCHOOL	0.,0.2,000	_				_	
DISTRICTS	_		-	_	-		
SEBASTOPOL	-		-	_	_	4,010,000	1
SEBASTOPOL UNION ELEMENTARY SCHOOL DISTRICT (CSBAFC) 12	_			_	_	4,010,000	•
SONOMA COUNTY	4,503,765	1	_	_	_	<u>-</u>	
SONOMA COUNTY BOARD OF EDUCATION (CSBAFC) 12	-	•	•	_	_	_	
SONOMA VALLEY UNIFIED SCHOOL DISTRICT	-		-		_	_	
WILLMAR UNION ELEMENTARY SCHOOL DISTRICT (CSBAFC)	-		_	_	_	_	
WINDSOR ELEMENTARY SCHOOL DISTRICT (CSBAFC) 12	-		-	-	•	-	
STANISLAUS COUNTY							
HUGHSON UNION HIGH SCHOOL DISTRICT	-		-	•	•	_	
MODESTO	909,101	1	•	•	-	1,480,000	1
OAKDALE	912,211	1	-	•	_	-	•
OAKDALE PUBLIC FINANCING AUTHORITY	-		-	-	3,400,000	1 -	

<u>ISSUER</u>	NOTES AND COMMERCIAL PAPER		GENERAL OBLIGATION BONDS		LIMITED TAX OBLIGATION BONDS		ENTERPRISE REVENUE BONDS	CONDUIT REVENUE BONDS	
SALIDA AREA PUBLIC FACILITIES FINANCING AGENCY									
CFD NO 1988-1	-		÷.		11,175,000	1	-	-	
STANISLAUS COUNTY	-		-		-		-	-	
STANISLAUS UNION SCHOOL DISTRICT	-		4,000,000	1	-		-	-	
SUTTER COUNTY									
YUBA CITY	-		-		_		-	_	
YUBA CITY UNIFIED SCHOOL DISTRICT (CSBAFC) 12	3,155,000	1	-		-		-	-	
TEHAMA COUNTY									
TEHAMA COUNTY	3,600,000	1	-		-		-	-	
TRINITY COUNTY									
TRINITY COUNTY (CSAC) 12	2,750,000	1			_		_		
TRINITY COUNTY PUBLIC UTILITIES DISTRICT	-	ļ	•		_		<u>-</u>	<u>-</u>	
							-	•	
TULARE COUNTY							•		
DINUBA REDEVELOPMENT AGENCY	-		-		-		-	-	
LINDSAY UNIFIED SCHOOL DISTRICT (CSBAFC) 12	1,000,000	1	-		-		-	-	
PORTERVILLE INDUSTRIAL DEVELOPMENT AUTHORITY	-		-		-		-	5,500,000 1	
TULARE COUNTY	7,300,000	2	-		-		-	-	
VISALIA UNIFIED SCHOOL DISTRICT	-		-		•		-	.	
TUOLUMNE COUNTY									
TUOLUMNE COUNTY (CSAC) 12	3,100,000	1	-		•		-	-	

1 SSUER	SPECIAL ASSESSMENT BONDS	TAX ALLOCATION BONDS	PUBLIC LEASE REVENUE	OTHER BONDS	CERTIFICATES OF PARTICIPATION/	
SALIDA AREA PUBLIC FACILITIES FINANCING AGENCY						
CFD NO 1988-1	-	_	-	-	-	
STANISLAUS COUNTY	-	-	-	-	70,000,000	1
STANISLAUS UNION SCHOOL DISTRICT	-	-	-	-	-	
SUTTER COUNTY						
YUBA CITY	-	•	•	-	5,000,000	1
YUBA CITY UNIFIED SCHOOL DISTRICT (CSBAFC) 12	-	-	-		-	•
TEHAMA COUNTY						
TEHAMA COUNTY	-	-	-	-	-	
TRINITY COUNTY						
TRINITY COUNTY (CSAC) 12	-	•	-	•	-	
TRINITY COUNTY PUBLIC UTILITIES DISTRICT	-	-	-	-	500,000	1
TULARE COUNTY						
DINUBA REDEVELOPMENT AGENCY	-	2,100,000 1	, -	-	-	
LINDSAY UNIFIED SCHOOL DISTRICT (CSBAFC) 12	-	-	-	-	-	
PORTERVILLE INDUSTRIAL DEVELOPMENT AUTHORITY	-	-	-	-	-	
TULARE COUNTY	-	=	-	-	-	
VISALIA UNIFIED SCHOOL DISTRICT		-	-	-	2,070,000	1
TUOLUMNE COUNTY						
TUOLUMNE COUNTY (CSAC) 12	-	•	-	-	-	

ISSUER	NOTES AND COMMERCIAL PAPER		GENERAL OBLIGATION BONDS		LIMITED TAX OBLIGATION BONDS	ENTERPRISE REVENUE BONDS	CONDUIT	
VENTURA COUNTY								
CAMARILLO	-		-		-	_	16,500,000	1
CONEJO VALLEY UNIFIED SCHOOL DISTRICT	5,000,000	1	-		•	_	-	•
FILLMORE	-		-		•	-	-	
FILLMORE UNIFIED SCHOOL DISTRICT	-		1,000,000	1	•	-	•	
MOORPARK UNIFIED SCHOOL DISTRICT	1,600,000	1	-		•	-	-	
OJAI UNIFIED SCHOOL DISTRICT	1,200,000	1	-		-	-	-	
OXNARD REDEVELOPMENT AGENCY	-		-		-	_	-	
OXNARD UNION HIGH SCHOOL DISTRICT	-		-		•	÷	-	
PLEASANT VALLEY SCHOOL DISTRICT	2,000,000	1	-		•	•	_	
SAN BUENAVENTURA	-		-		-		16,000,000	1
SANTA PAULA SCHOOL DISTRICT	1,200,000	1	-		-	•	-	•
SIMI VALLEY	-		-		-	•	40,000,000	2
SIMI VALLEY UNIFIED SCHOOL DISTRICT	-		10,000,000	1	-	-	-	_
THOUSAND OAKS	-		-		-	-	_	
THOUSAND OAKS REDEVELOPMENT AGENCY	-		-		-	-	22,000,000	1
TRIUNFO COUNTY SANITATION DISTRICT	-		-		-	-	-	•
VENTURA COUNTY	50,000,000	1	-		-	•	-	
VENTURA COUNTY COMMUNITY COLLEGE DISTRICT	4,750,000	1	-		-	-	-	
VENTURA REGIONAL COUNTY SANITATION DISTRICT	-		-		_	-	-	
VENTURA UNIFIED SCHOOL DISTRICT	5,000,000	1	-		-	-	-	
YOLO_COUNTY								
WEST SACRAMENTO	-		-		-	-	` -	
WOODLAND	-		•		-	-	5,320,000	1
YOLO COUNTY	5,000,000	1	•		-	-	J,520,000	,
YOLO COUNTY BOARD OF EDUCATION (CSBAFC) 12	1,000,000	1	-		-	-	-	

<u>I SSUER</u>	SPECIAL ASSESSMENT BONDS		TAX ALLOCATION BONDS	PUBLIC LEASE REVENUE	OTHER BONDS	CERTIFICATES OF PARTICIPATION/ LEASES	
VENTURA COUNTY							
CAMARILLO	1,325,000	1	-	•	-	6,800,000	1
CONEJO VALLEY UNIFIED SCHOOL DISTRICT	-		_	,	-	-	•
FILLMORE	-		-	-	-	3,475,000	1
FILLMORE UNIFIED SCHOOL DISTRICT	-		-	•	-	-	
MOORPARK UNIFIED SCHOOL DISTRICT	-		-	•	<u> </u>	_	
OJAI UNIFIED SCHOOL DISTRICT	-		-	•	_	-	
OXNARD REDEVELOPMENT AGENCY	-		10,400,000	1 -	•	•	
OXNARD UNION HIGH SCHOOL DISTRICT	•		•	•	-	14,500,000	2
PLEASANT VALLEY SCHOOL DISTRICT	•		-	-	-	-	_
SAN BUENAVENTURA	-		-	=	-	_	
SANTA PAULA SCHOOL DISTRICT	-		-	-	-	_	
SIMI VALLEY	-		-	-	-	-	
SIMI VALLEY UNIFIED SCHOOL DISTRICT	•		-	-	-	-	
THOUSAND OAKS	1,657,574	1	-	-	_		
THOUSAND OAKS REDEVELOPMENT AGENCY	-		•	•	-	•	
TRIUNFO COUNTY SANITATION DISTRICT	_		•	•	_	5,000,000	1
VENTURA COUNTY	-		•	•	_	-	•
VENTURA COUNTY COMMUNITY COLLEGE DISTRICT	-		-	-	_	-	
VENTURA REGIONAL COUNTY SANITATION DISTRICT	_		<u>.</u>	-	_	4,850,000	1
VENTURA UNIFIED SCHOOL DISTRICT	-		-	-	-	-	•
YOLO COUNTY							
WEST SACRAMENTO	1,945,000	1	-	-	-	-	
WOODLAND	*	·	-		•	3,250,000	1
YOLO COUNTY	_		-	•	•	3,230,000	•
YOLO COUNTY BOARD OF EDUCATION (CSBAFC) 12	_		-	•	-		

ISSUER	NOTES AND COMMERCIAL PAPER		GENERAL OBLIGATION BONDS	LIMITED TAX OBLIGATION BONDS	ENTERPRISE REVENUE BONDS	CONDUIT REVENUE BONDS
YUBA COUNTY						
MARYSVILLE JOINT UNIFIED SCHOOL DISTRICT	-			-	-	-
MARYSVILLE JOINT UNIFIED SCHOOL DISTRICT (CSBAFC) 12	4,795,000	1	•	-	-	-
YUBA COUNTY	5,000,000	1	•	-	-	-
MULTIPLE COUNTIES 11						
ABAG FINANCE CORPORATION (ALAMEDA, NEWARK,						
ROCKLIN, WATSONVILLE) 12	_		_			
ALAMEDA-CONTRA COSTA TRANSIT DISTRICT	5,175,000	1	_	-	•	-
ALAN HANCOCK COMMUNITY COLLEGE DISTRICT (CSBAFC) 12	3,500,000	•	-	-	•	-
BUTTE COMMUNITY COLLEGE DISTRICT	3,125,000	1	-	-	-	-
CALIFORNIA SCHOOL BOARDS ASSOCIATION FINANCE	3,123,000		•	-	•	-
CORPORATION (FRUITVALE SD. HAYWARD USD.						
KINGSBURG JUHSD, SUMMERVILLE UHSD, TWAIN HART-						
LONG BARN USD, WILLITS USD) 12	_					
CALIFORNIA SCHOOL BOARDS ASSOCIATION FINANCE	-		•	-	•	-
CORPORATION (COACHELLA VALLEY USD, NAPA CO						
15						
OFFICE OF EDUCATION, NUVIEW USD) 12	-		-	-	-	•
CALIFORNIA SPECIAL DISTRICTS ASSOCIATION FINANCE						
CORPORATION (TURLOCK IRRIGATION DIST) 12	-		-	-	-	•
CALIFORNIA SPECIAL DISTRICTS ASSOCIATION FINANCE						
CORPORATION (AMADOR CO WD, ARCADE CREEK RPD,						rd
AUBURN AREA RPD, BIG BEAR CITY CSD, CALIFORNIA						
PINES CDS, HEBER PUD, IDYLLWILD WD, PLEASANT				ì		
HILL RPD, VICTORVILLE RPD) ¹²	-		-	-	_	-

ISSUER	SPECIAL ASSESSMENT BONDS	TAX ALLOCATION BONDS	PUBLIC LEASEREVENUE	OTHER BONDS	CERTIFICATES OF PARTICIPATION/	
YUBA COUNTY						
MARYSVILLE JOINT UNIFIED SCHOOL DISTRICT	-	-	•	-	160,800	1
MARYSVILLE JOINT UNIFIED SCHOOL DISTRICT (CSBAFC) 12	-	-	-	•	=	
YUBA COUNTY	-	-	•	-	-	
MULTIPLE COUNTIES 11						
ABAG FINANCE CORPORATION (ALAMEDA, NEWARK,						
ROCKLIN, WATSONVILLE) 12						_
ALAMEDA-CONTRA COSTA TRANSIT DISTRICT	-	-	-	•	9,400,000	1
ALAN HANCOCK COMMUNITY COLLEGE DISTRICT (CSBAFC) 12	•	-	•	•	28,315,000	1
BUTTE COMMUNITY COLLEGE DISTRICT	•	•	•	•	-	
	-	•	-	•	-	
CALIFORNIA SCHOOL BOARDS ASSOCIATION FINANCE						
CORPORATION (FRUITVALE SD, HAYWARD USD,						
KINGSBURG JUHSD, SUMMERVILLE UHSD, TWAIN HART-						
LONG BARN USD, WILLITS USD) 12	-	•	•	-	3,290,000	1
CALIFORNIA SCHOOL BOARDS ASSOCIATION FINANCE						
CORPORATION (COACHELLA VALLEY USD, NAPA CO						
OFFICE OF EDUCATION, NUVIEW USD) 12	-	•	-	-	2,560,000	1
CALIFORNIA SPECIAL DISTRICTS ASSOC FINANCE CORP						
(TURLOCK IRRIGATION DIST) 12	-	•	•	-	22,180,000	1
CALIFORNIA SPECIAL DISTRICTS ASSOC FINANCE CORP					,,	·
(AMADOR CO WD, ARCADE CREEK RPD, AUBURN AREA						
RPD, BIG BEAR CITY CSD, CALIFORNIA PINES CSD,						
HEBER PUD, IDYLLWILD WD, PLEASANT HILL RPD,						
VICTORVILLE RPD) 12	_	_	_		0 405 000	
THE STATE OF THE S	-	•	•	-	8,195,000	1

<u>ISSUER</u>	NOTES AND COMMERCIAL PAPER		GENERAL OBLIGATION BONDS		LIMITED TAX OBLIGATION BONDS	ENTERPRISE REVENUE BONDS	CONDUIT REVENUE BONDS
CALIFORNIA SPECIAL DISTRICTS ASSOCIATION FINANCE CORPORATION (CAPISTRANO BEACH SAND, CLOVIS CD, ELSINORE WD, INDIAN WELLS WD, SANTA CRUZ PD, WEAVERVILLE SAND, YORBA LINDA WD) 12 CALIFORNIA STATEWIDE COMMUNITIES DEVELOPMENT			-		-	-	-
AUTHORITY	-				-	_	60,750,000 21
COACHELLA VALLEY WATER DISTRICT	681,698	1	-		-	_	-
DELANO JOINT UNION HIGH SCHOOL DISTRICT	3,300,000	1	-		-	-	
DESERT COMMUNITY COLLEGE DISTRICT	3,000,000	1	-		-	_	
DUBLIN JOINT UNIFIED SCHOOL DISTRICT	-		2,250,000	1	-	-	•
EAST BAY REGIONAL PARK DISTRICT	-		45,000,000	1	-	-	-
FEATHER RIVER COMMUNITY COLLEGE DISTRICT (CSBAFC) 12	790,000	1	•		-	-	-
FULLERTON UNION HIGH SCHOOL DISTRICT	5,000,000	1	-		•	-	-
GALT JOINT UNION ELEMENTARY SCHOOL DISTRICT	-		-		-	•	
GALT JOINT UNION HIGH SCHOOL DISTRICT	-		-		•	-	-
GAVILAN JOINT COMMUNITY COLLEGE DISTRICT	-		•		•	-	•
GRANT JOINT UNION HIGH SCHOOL DISTRICT	-		-		-	-	-
HARTNELL COMMUNITY COLLEGE DISTRICT (CSBAFC) 12	4,000,000	1	-		-	-	-
JURUPA UNIFIED SCHOOL DISTRICT (CSBAFC) 12	4,970,000	1	-		-	-	•
KERN COMMUNITY COLLEGE DISTRICT	5,000,000	1	-		-	-	•
KIRKWOOD MEADOWS PUBLIC UTILITY DISTRICT	-		-		-	-	•
LIVERMORE VALLEY JOINT UNIFIED SCHOOL DISTRICT	3,800,000	1	-		-	-	•
LOMA PRIETA JOINT UNION SCHOOL DISTRICT (CSBAFC) 12	565,000	1	-		-	-	*
M-S-R PUBLIC POWER AGENCY	-		-		-	86,000,000	1
MAYERS MEMORIAL HOSPITAL DISTRICT	-		-		-	7,685,000	1 -
METROPOLITAN WATER DISTRICT OF SOUTHERN						- •	
CALIFORNIA	-		215,000,000	1	-	-	•

ISSUER	SPECIAL ASSESSMENT BONDS	TAX ALLOCATION BONDS	PUBLIC LEASE REVENUE	OTHER BONDS	CERTIFICATES OF PARTICIPATION/	
. CALIFORNIA SPECIAL DISTRICTS ASSOC FINANCE CORP						
(CAPISTRANO BEACH SAND, CLOVIS CD, ELSINORE WD,					-	
INDIAN WELLS WD, SANTA CRUZ PD, WEAVERVILLE						
SAND, YORBA LINDA WD) 12	•	•	•	-	8,875,000	1
CALIFORNIA STATEWIDE COMMUNITIES DEVELOPMENT						,
AUTHORITY	-	-	•	-	-	
COACHELLA VALLEY WATER DISTRICT	-	-	-	•	•	
DELANO JOINT UNION HIGH SCHOOL DISTRICT	-	-	•	•	-	
DESERT COMMUNITY COLLEGE DISTRICT	-	-	-	•	-	
DUBLIN JOINT UNIFIED SCHOOL DISTRICT	-	-	-	•	-	
EAST BAY REGIONAL PARK DISTRICT	-	-	-	-	-	
FEATHER RIVER COMMUNITY COLLEGE DISTRICT (CSBAFC) 12	-	-	•	-	-	
FULLERTON UNION HIGH SCHOOL DISTRICT	-	-	•	•	-	
GALT JOINT UNION ELEMENTARY SCHOOL DISTRICT	-	•	•	-	134,741	1
GALT JOINT UNION HIGH SCHOOL DISTRICT	•	-	•	•	136,211	1
GAVILAN JOINT COMMUNITY COLLEGE DISTRICT	•	-	-	-	2,610,000	1
GRANT JOINT UNION HIGH SCHOOL DISTRICT	•	-	•	-	9,525,000	1
HARTNELL COMMUNITY COLLEGE DISTRICT (CSBAFC) 12	•	•	-	•	-	
JURUPA UNIFIED SCHOOL DISTRICT (CSBAFC) 12	•	-	-	-	-	
KERN COMMUNITY COLLEGE DISTRICT	-	•	-	-	-	
KIRKWOOD MEADOWS PUBLIC UTILITY DISTRICT	2,324,566 1	-	-	-	-	
LIVERMORE VALLEY JOINT UNIFIED SCHOOL DISTRICT	-	-	-	-	-	
LOMA PRIETA JOINT UNION SCHOOL DISTRICT (CSBAFC) 12	-	-	-	-	-	
M-S-R PUBLIC POWER AGENCY	•	-	•	•	-	
MAYERS MEMORIAL HOSPITAL DISTRICT	•	-	•	•	-	
METROPOLITAN WATER DISTRICT OF SOUTHERN						
CALIFORNIA	-	-	•	• "	-	

ISSUER	NOTES AND COMMERCIAL PAPER		GENERAL OBLIGATION BONDS	LIMITED TAX OBLIGATION BONDS	ENTERPRISE REVENUE BONDS	CONDUIT REVENUE BONDS
MODESTO IRRIGATION DISTRICT	-		-	-	-	-
MONTEREY BAY UNIFIED AIR POLLUTION CONTROL						
DISTRICT	-		-	-	-	-
NAPA VALLEY COMMUNITY COLLEGE DISTRICT	1,700,000	1	-	-	-	•
NEVADA IRRIGATION DISTRICT	-		-	-	-	•
NORTH KERN VOCATIONAL TRAINING CENTER AUTHORITY	-		-	•	-	-
NORTHERN CALIFORNIA POWER AGENCY	-		-	-	84,702,583	2 -
PAJARO VALLEY UNIFIED SCHOOL DISTRICT (CSBAFC) 12	4,970,000	1	-	•		•
PANOCHE WATER DISTRICT	-		-	-	-	•
PIERCE JOINT UNIFIED SCHOOL DISTRICT (CSBAFC) 12	580,000	1	-	-	<u>-</u>	•
RIVERSIDE COMMUNITY COLLEGE DISTRICT	4,000,000	1	-	•	-	-
SAN GABRIEL VALLEY SCHOOLS FINANCING AUTHORITY	-		-	-	+	•
SAN LUIS OBISPO COUNTY COMMUNITY COLLEGE DISTRICT	2,850,000	1	-	<u> </u>	•	•
SANTA MARIA JOINT HIGH SCHOOL DISTRICT (CSBAFC) 12	2,730,000	1	-	-	_	-
SIERRA JOINT COMMUNITY COLLEGE DISTRICT	2,000,000	1	-	•	-	-
SIERRA JOINT UNION HIGH SCHOOL DISTRICT (CSBAFC) 17	² 1,405,000	1	-	•	-	•
SOUTH COAST AIR QUALITY MANAGEMENT DISTRICT	-		-	-	-	-
SOUTHERN CALIFORNIA HOME FINANCING AUTHORITY	-		-	=	•	52,875,000 1
SOUTHERN CALIFORNIA PUBLIC POWER AUTHORITY	-		_	-	942,755,000	
TRANSMISSION AGENCY OF NORTHERN CALIFORNIA	60,000,000	1	-		-	-
TURLOCK IRRIGATION DISTRICT	-		-	•	-	-
WOODLAND JOINT UNIFIED SCHOOL DISTRICT (CSBAFC)	4,230,000	1	-	•	-	-
YOSEMITE COMMUNITY COLLEGE DISTRICT	4,500,000	1	-	_	-	•
YUBA COMMUNITY COLLEGE DISTRICT	3,500,000	1	•	*	-	-
TOTAL	3,677,646,698 2	290	516,438,000	47 1,116,588,880 6	3 2,955,864,760 5	0 1,508,699,745 114

ISSUER	SPECIAL ASSESSMENT BONDS	TAX ALLOCATION BONDS	PUBLIC LEASE REVENUE	OTHER BONDS	CERTIFICATES OF PARTICIPATION/	
MODESTO IRRIGATION DISTRICT	-	-	<u>-</u>	-	40,000,000	2
MONTEREY BAY UNIFIED AIR POLLUTION CONTROL					40,000,000	-
DISTRICT	-	•	•	=	4,305,000	1
NAPA VALLEY COMMUNITY COLLEGE DISTRICT	-	-	•	-	-	•
NEVADA IRRIGATION DISTRICT	-	-	-	•	8,300,000	1
NORTH KERN VOCATIONAL TRAINING CENTER AUTHORITY	-	-	-	-	1,140,000	1
NORTHERN CALIFORNIA POWER AGENCY	-	•	-	•	-	·
PAJARO VALLEY UNIFIED SCHOOL DISTRICT (CSBAFC) 12	-	•	-	•	_	
PANOCHE WATER DISTRICT	-	-	-	•	4,660,000	1
PIERCE JOINT UNIFIED SCHOOL DISTRICT (CSBAFC) 12	-	-	-	-	.,,	•
RIVERSIDE COMMUNITY COLLEGE DISTRICT	-	•	-	-	6,820,000	1
SAN GABRIEL VALLEY SCHOOLS FINANCING AUTHORITY	-	-	-	17,790,000	2 -	
SAN LUIS OBISPO COUNTY COMMUNITY COLLEGE DISTRICT	-	-	-	-	-	
SANTA MARIA JOINT HIGH SCHOOL DISTRICT (CSBAFC) 12	-	-	-	-	-	
SIERRA JOINT COMMUNITY COLLEGE DISTRICT	-	-	-	•	_	
SIERRA JOINT UNION HIGH SCHOOL DISTRICT (CSBAFC) 12	-	•	-	-	_	
SOUTH COAST AIR QUALITY MANAGEMENT DISTRICT	-	<u>-</u>	-	60,000,000	1 -	
SOUTHERN CALIFORNIA HOME FINANCING AUTHORITY	-	-	-	-	•	
SOUTHERN CALIFORNIA PUBLIC POWER AUTHORITY	•	=	-	-	-	
TRANSMISSION AGENCY OF NORTHERN CALIFORNIA	•	-	_		_	
TURLOCK IRRIGATION DISTRICT	748,835 15	-	-	_	-	
WOODLAND JOINT UNIFIED SCHOOL DISTRICT (CSBAFC) 12	-	-	-	_		
YOSEMITE COMMUNITY COLLEGE DISTRICT	•	_		_	•	
YUBA COMMUNITY COLLEGE DISTRICT	-	•	-	-	-	
TOTAL	708,320,412 176	923,810,289 69	364,070,000 20	909,520,107 3	1 2,757,262,804	183

TABLE A-15 SUMMARY OF 1989 LOCAL DEBT FINANCINGS BY PURPOSE OF THE FINANCING (AGGREGATE \$ AMOUNT ISSUED AND NUMBER OF ISSUES¹)

ISSUER	INTERIM FINANCE		SINGLE FAMILY Housing	MULTIFAMILY HOUSING		HOSPITALS/ HEALTHCARE	IMPROVE	CAPITAL EMENTS/ IC WORKS	
ALAMEDA COUNTY									
ALAMEDA	5,000,000	1	-	-		-	36,	168,180	1
ALAMEDA CFD NO 1	-		•	-		-		000,000	1
ALAMEDA COUNTY	-		-	-		26,663,765	1	-	
ALAMEDA COUNTY INDUSTRIAL DEVELOPMENT AUTHORITY	-		-	-		_		-	
ALAMEDA HOUSING AUTHORITY	-		-	11,400,000	1	-		•	
ALAMEDA UNIFIED SCHOOL DISTRICT	-		•	-		_		-	
ALBANY	1,700,000	1	-	-		· _		_	
ALBANY PUBLIC FACILITIES FINANCING AUTHORITY	-		· •	-		-	1,	845,000	1
BERKELEY	12,000,000	1	-	-		-	·	-	
CASTRO VALLEY UNIFIED SCHOOL DISTRICT	2,100,000	1	-	-		-		-	
EDEN TOWNSHIP HOSPITAL DISTRICT	-		•	-		31,920,000	1	-	
FREMONT	9,000,000	1	•	-		-	5,	406,001	4
HAYWARD	-		-	-		-		214,297	1
HAYWARD PUBLIC FINANCING AUTHORITY	-		-	-		-		400,000	1
HAYWARD REDEVELOPMENT AGENCY	-		•	-		-	-	-	
LIVERMORE	4,050,000	1	•	11,400,000	1	-	29,	273,487	4
LIVERMORE AREA RECREATION AND PARK DISTRICT	-		•	-		-	3,	550,000	1
LOCAL GOVERNMENT FINANCE AUTHORITY (OAKLAND RDA) 12	-		-	-		-		-	
NEWARK INDUSTRIAL DEVELOPMENT AUTHORITY	-		.	-		-	•	-	
NEWARK UNIFIED SCHOOL DISTRICT	2,150,000	1	•	-		-		-	
OAKLAND	22,500,000	1	•	-		-	4,	365,000	1
OAKLAND UNIFIED SCHOOL DISTRICT	-		•	-		-	•	-	
PIEDMONT UNIFIED SCHOOL DISTRICT	1,175,000	1	•	-		-		-	
PLEASANTON	-		-	8,160,000	1	-	4,	990,000	1
PLEASANTON UNIFIED SCHOOL DISTRICT	3,200,000	1	•	-		-	•	-	
PORT OF CAKLAND	•		-	-		-	256,	469,670	4

TABLE A-15 SUMMARY OF 1989 LOCAL DEBT FINANCINGS BY PURPOSE OF THE FINANCING (AGGREGATE \$ AMOUNT ISSUED AND NUMBER OF ISSUES¹)

ISSUER	EDUCATION		REDEVELOPMENT		COMMERCIAL/ INDUSTRIAL DEVELOPMENT		<u>other</u>
ALAMEDA COUNTY							
ALAMEDA	-				-		-
ALAMEDA CFD NO 1	-		-		-		-
ALAMEDA COUNTY	-		-		-		_
ALAMEDA COUNTY INDUSTRIAL DEVELOPMENT AUTHORITY	-		-		550,000	1	_
ALAMEDA HOUSING AUTHORITY	-		-		-	•	-
ALAMEDA UNIFIED SCHOOL DISTRICT	47,660,000	1	-		-		•
ALBANY	_	•	-		-		-
ALBANY PUBLIC FACILITIES FINANCING AUTHORITY	-		-		-		-
BERKELEY	-		-		-		27,620,000 1
CASTRO VALLEY UNIFIED SCHOOL DISTRICT	2,520,000	1	-		-		•
EDEN TOWNSHIP HOSPITAL DISTRICT	-		-		-		•
FREMONT	-		-		-		-
HAYWARD	-		-		-		-
HAYWARD PUBLIC FINANCING AUTHORITY	-		-		-		•
HAYWARD REDEVELOPMENT AGENCY	-		6,270,000	1	-		-
LIVERMORE	-		-		-		-
LIVERMORE AREA RECREATION AND PARK DISTRICT	-		-		-		-
LOCAL GOVERNMENT FINANCE AUTHORITY (OAKLAND RDA) 12	-		92,399,273	1	-		÷
NEWARK INDUSTRIAL DEVELOPMENT AUTHORITY	-		-		3,000,000	1	•
NEWARK UNIFIED SCHOOL DISTRICT	-		-		-		•
OAKLAND	-		-		-		•
OAKLAND UNIFIED SCHOOL DISTRICT	13,535,000	1	-		-		-
PIEDMONT UNIFIED SCHOOL DISTRICT	-		-		-		•
PLEASANTON	-		•		-		-
PLEASANTON UNIFIED SCHOOL DISTRICT	9,000,000	1	-		-		-
PORT OF OAKLAND	-		-		-		-

TABLE A-15 SUMMARY OF 1989 LOCAL DEBT FINANCINGS BY PURPOSE OF THE FINANCING (AGGREGATE \$ AMOUNT ISSUED AND NUMBER OF ISSUES1)

ISSUER	INTERIM <u>Finance</u>		SINGLE FAMILY HOUSING	MULTIFAMILY HOUSING		HOSPITALS/	CAPITAL IMPROVEMENTS/ PUBLIC WORKS	
SAN LEANDRO	-			16,125,000	1	-	-	
SAN LEANDRO UNIFIED SCHOOL DISTRICT	3,250,000	1	-	-		-	-	
SAN LORENZO UNIFIED SCHOOL DISTRICT	4,100,000	1	•	-		-	-	
UNION CITY	3,000,000	1	•	21,290,000	2	-	670,000	1
UNION SANITARY DISTRICT	-		-	-		-	7,975,000	1
AMADOR COUNTY								
PLYMOUTH	•		-	-		-	150,000	1
BUTTE COUNTY								
BUTTE COUNTY	4,365,000	1	-	-		-	-	
CHICO	-		-	-			2,375,000	2
OROVILLE	-		-	-		19,215,000	1 -	
OROVILLE REDEVELOPMENT AGENCY	-		-	-		-	-	
THERMALITO UNION ELEMENTARY SCHOOL DISTRICT	-		•	-		-	-	
CALAVERAS COUNTÝ								
BRET HARTE UNION HIGH SCHOOL DISTRICT (CSBAFC) 12	535,000	1	-	-		-	-	
CALAVERAS COUNTY (CSAC) ¹²	1,700,000	1	-	-		-	-	
CALAVERAS COUNTY WATER DISTRICT	-		•	•		-	4,996,218	2
MARK TWAIN UNION ELEMENTARY SCHOOL DISTRICT							• •	
(CSBAFC) ¹²	215,000	1	-	-		-	-	
COLUSA COUNTY								
COLUSA COUNTY (CSAC) 12	1,000,000	1	•	•		-	•	

TABLE A-15 SUMMARY OF 1989 LOCAL DEBT FINANCINGS BY PURPOSE OF THE FINANCING (AGGREGATE \$ AMOUNT ISSUED AND NUMBER OF ISSUES¹)

				COMMERCIA INDUSTRI		
ISSUER	EDUCATION		REDEVELOPMENT	DEVELOPME	<u>NT</u> <u>O</u> 1	THER
SAN LEANDRO	-		•			
SAN LEANDRO UNIFIED SCHOOL DISTRICT	2,380,000	1	-	-	-	
SAN LORENZO UNIFIED SCHOOL DISTRICT	-		-	-	•	
UNION CITY	-		•	_		
UNION SANITARY DISTRICT	-		-	-	-	
AMADOR COUNTY						
PLYMOUTH	-		-	-	-	
BUTTE COUNTY						
BUTTE COUNTY	-		-	-	-	
· CHICO	-		-	-	-	
OROVILLE	-		-	-	-	
OROVILLE REDEVELOPMENT AGENCY	-		2,250,000	1 -	•	
THERMALITO UNION ELEMENTARY SCHOOL DISTRICT	145,079	1	•	-	-	
CALAVERAS COUNTY						
BRET HARTE UNION HIGH SCHOOL DISTRICT (CSBAFC) 12	-		-	-	_	
CALAVERAS COUNTY (CSAC) 12	-		÷	-	-	
CALAVERAS COUNTY WATER DISTRICT	-		-		-	
MARK TWAIN UNION ELEMENTARY SCHOOL DISTRICT (CSBAFC) ¹²			_	_	_	
COLUSA COUNTY						
COLUSA COUNTY (CSAC) 12	-		-	-	_	

ISSUER	INTERIM FINANCE		SINGLE FAMILY HOUSING	·	MULTIFAMILY HOUSING		HOSPITALS/ HEALTHCARE	CAPITAL IMPROVEMENTS/ PUBLIC WORKS	
CONTRA COSTA COUNTY									
ACALANES UNION HIGH SCHOOL DISTRICT	2,350,000	1	_						
ANTIOCH	-	'	_		•		-		_
ANTIOCH UNIFIED SCHOOL DISTRICT	2,400,000	1	_		_		-	40,647,568	2
BRENTWOOD JOINT POWERS FINANCING AUTHORITY	2,400,000	'	_		-		-	-	_
CLAYTON	_		-		-		-	17,800,000	1
CONCORD	_		-				-	13,345,000	1
CONTRA COSTA COMMUNITY COLLEGE DISTRICT	- F 000 000		-		9,100,000	1	•	183,200	1
CONTRA COSTA COUNTY	5,000,000	1	-	_		_	•	-	
EL CERRITO	57,000,000	1	44,960,000	1	60,000,000	2	-	1,460,703	2
HERCULES	1,800,000	1	-		-		-	•	
	-		-		-		-	13,185,000	1
MARTINEZ UNIFIED SCHOOL DISTRICT	1,400,000	1	-		-		-	-	
MT DIABLO UNIFIED SCHOOL DISTRICT	4,950,000	1	-		-		-	-	
PITTSBURG UNIFIED SCHOOL DISTRICT	3,100,000	1	-		-		-	-	
PLEASANT HILL	5,000,000	1	-		-		-	-	
SAN PABLO	-		-		-		-	5,825,000	1
SAN RAMON VALLEY FIRE PROTECTION DISTRICT	-		-		-		-	13,110,000	1
SAN RAMON VALLEY UNIFIED SCHOOL DISTRICT	-		-		-		•	-	
DEL NORTE COUNTY									
CRESCENT CITY	-		-		-		-	1,615,000	1
DEL NORTE COUNTY	-		-		-		-	4,500,000	1
DEL NORTE COUNTY UNIFIED SCHOOL DISTRICT	•		-		-		-	4,300,000	•
EL DORADO COUNTY									
PLACERVILLE	-		-		_		_	1,379,260	2
SOUTH TAHOE JOINT POWERS FINANCING AUTHORITY	-		-		-		-	1,377,200	۲.

ISSUER	FOUGATION		DEDEVEL ODMENT	COMMERCIAL/ INDUSTRIAL				
1220EK	EDUCATION		REDEVELOPMENT	DEVELOPMENT	OTHER			
CONTRA COSTA COUNTY								
ACALANES UNION HIGH SCHOOL DISTRICT	10,000,000	1	_	-	-			
ANTIOCH	-		-	-	_			
ANTIOCH UNIFIED SCHOOL DISTRICT	-		-	•	-			
BRENTWOOD JOINT POWERS FINANCING AUTHORITY	-		-	-	_			
CLAYTON	-		-	-	-			
CONCORD	-		-	-	-			
CONTRA COSTA COMMUNITY COLLEGE DISTRICT	-		-	-	-			
CONTRA COSTA COUNTY	-		-	•	-			
EL CERRITO	-		-	-	-			
HERCULES	-		-	-	-			
MARTINEZ UNIFIED SCHOOL DISTRICT	15,000,000	1	-	-	-			
MT DIABLO UNIFIED SCHOOL DISTRICT	-		-	-	-			
PITTSBURG UNIFIED SCHOOL DISTRICT	-		-	-	-			
PLEASANT HILL	-		-	-	-			
SAN PABLO	-		-	•	-			
SAN RAMON VALLEY FIRE PROTECTION DISTRICT	-		-	•	-			
SAN RAMON VALLEY UNIFIED SCHOOL DISTRICT	26,000,000	1	-	-	-			
DEL_NORTE COUNTY								
CRESCENT CITY	_		•	-	•			
DEL NORTE COUNTY	.			-	_			
DEL NORTE COUNTY UNIFIED SCHOOL DISTRICT	400,000	1	-	-	-			
EL DORADO COUNTY								
PLACERVILLE	-		_	•	-			
SOUTH TAHOE JOINT POWERS FINANCING AUTHORITY	-		60,000,000	ı -	-			

ISSUER	INTERIM <u>Finance</u>		SINGLE FAMILY <u>Housing</u>	MULTIFAMILY HOUSING		HOSPITALS/ HEALTHCARE	CAPITAL IMPROVEMENTS/ PUBLIC_WORKS	
FRESHO COUNTY								
CALIFORNIA SCHOOL BOARDS ASSOCIATION FINANCE								
CORPORATION (FRESNO USD) ¹²	•		-	•		-	_	
CLOVIS	-		-	7,500,000	1	-	-	
CLOVIS UNIFIED SCHOOL DISTRICT	6,800,000	1	-	•		-	-	
COALINGA	- `		-	-		-	15,285,000	1
COALINGA HOSPITAL DISTRICT	-		-	-		9,500,000	1 -	
FRESNO	10,000,000	1	-	19,915,000	2	-	2,118,191	2
FRESNO COUNTY	50,000,000	1	-	•		-	65,551	
FRESHO COUNTY WATERWORKS DISTRICT NO 41	-		-	-		-	600,000	
FRESNO METROPOLITAN FLOOD CONTROL DISTRICT	-		-	-		-	1,987,590	
FRESNO UNIFIED SCHOOL DISTRICT	18,700,000	1	-	-		-	-	
HURON	-		<u> </u>	-		-	900,000	1
MENDOTA JOINT POWERS FINANCING AUTHORITY	-		<u>-</u>	_		-	2,250,000	
MENDOTA REDEVELOPMENT AGENCY	-		-	-		-	-,,	-
PINE RIDGE ELEMENTARY SCHOOL DISTRICT	-		-	-		-	-	
SANGER UNIFIED SCHOOL DISTRICT	2,000,000	1	-	-		-	-	
WASHINGTON UNION HIGH SCHOOL DISTRICT	-		-	-		•	-	
GLENN COUNTY								
GLENN COUNTY (CSAC) 12	2,250,000	1	-	_		_	-	
NORTHEAST WILLOWS COMMUNITY SERVICES DISTRICT	-		-	-		-	325,192	1
HUMBOLDT COUNTY								
FORTUNA	-		-	-		-	1,050,000	1
HUMBOLDT COUNTY	4,500,000	1	-	•		-	-	•
JACOBY CREEK SCHOOL DISTRICT	•		•	-		-	-	

ISSUER	EDUCATION		REDEVELOPMENT	COMMERCIAL/ INDUSTRIAL DEVELOPMENT	OTHER
FRESHO COUNTY					
CALIFORNIA SCHOOL BOARDS ASSOCIATION FINANCE CORPORATION (FRESNO USD)	2,255,000	1	-	-	-
CLOVIS	•		-		•
CLOVIS UNIFIED SCHOOL DISTRICT	12,500,000	1	-	-	
COALINGA	•		-	-	-
COALINGA HOSPITAL DISTRICT	-		-	-	-
FRESNO	-		-	-	-
FRESNO COUNTY	-		_	-	
FRESNO COUNTY WATERWORKS DISTRICT NO 41	-		•	•	-
FRESNO METROPOLITAN FLOOD CONTROL DISTRICT	-		•	-	•
FRESNO UNIFIED SCHOOL DISTRICT	-		-	•	-
HURON	•		-	-	-
MENDOTA JOINT POWERS FINANCING AUTHORITY	-		-	.	-
MENDOTA REDEVELOPMENT AGENCY	-		3,760,000 1	-	-
PINE RIDGE ELEMENTARY SCHOOL DISTRICT	920,000	1	-	-	-
SANGER UNIFIED SCHOOL DISTRICT	•		-	-	-
WASHINGTON UNION HIGH SCHOOL DISTRICT	3,000,000	1	•	-	-
GLENN COUNTY					
GLENN COUNTY (CSAC) 12	-		•	•	-
NORTHEAST WILLOWS COMMUNITY SERVICES DISTRICT	•		-	-	-
HUMBOLDT COUNTY					
FORTUNA	•		-	-	-
HUMBOLDT COUNTY	•		-	-	-
JACOBY CREEK SCHOOL DISTRICT	650,000	1	-	=	-

<u>ISSUER</u> .	INTERIM FINANCE		SINGLE FAMILY HOUSING	MULTIFAMILY HOUSING	HOSPITALS/ HEALTHCARE	CAPITAL IMPROVEMENTS/ PUBLIC WORKS	
IMPERIAL COUNTY							
BRAWLEY UNION HIGH SCHOOL DISTRICT	•		-	-	•	-	
CALEXICO REDEVELOPMENT AGENCY			-	-	•	_	
EL CENTRO	• .		-	-	-	4,150,000	1
HOLTVILLE	•		-	-	-	3,500,000	1
IMPERIAL COUNTY	4,000,000	± 1	-	-	-	-	
IMPERIAL UNIFIED SCHOOL DISTRICT	•		-	-	-	-	
KERN COUNTY				e			
ARVIN	-		-	-	-	71,703	1
ARVIN UNION SCHOOL DISTRICT	-		-	-	-	-	
BAKERSFIELD	-		-	•	20,000,000	1 -	
BAKERSFIELD CITY SCHOOL DISTRICT	-		-	•	-	-	
BEARDSLEY SCHOOL DISTRICT	1,200,000	1	-	-	-	-	
DELANO	-		-	-	•	15,040,000	1
DELANO UNION SCHOOL DISTRICT	3,300,000	1	-		-	•	
EL TEJON UNIFIED SCHOOL DISTRICT	1,600,000	1	-	-	-	-	
GOLDEN EMPIRE SCHOOLS FINANCING AUTHORITY	-		-	-	-	-	
KERN COUNTY BOARD OF EDUCATION	4,000,000	1	-	-	•	•	
KERN UNION HIGH SCHOOL DISTRICT	5,000,000	1	-	-	•	-	
LAMONT PUBLIC UTILITY DISTRICT	-		-	-	-	338,300	1
MC FARLAND UNIFIED SCHOOL DISTRICT	1,300,000	1	_	-	-	-	
ROSAMOND COMMUNITY SERVICES DISTRICT	-		-	-	-	4,961,870	1
SIERRA SANDS UNIFIED SCHOOL DISTRICT	2,000,000	1	-	-	-	-	
STANDARD ELEMENTARY SCHOOL DISTRICT (CSBAFC) 12	4,250,000	1	-	-	-	-	
TAFT	-		-	-	-	2,065,000	1
TEHACHAPI	-		-	-	-	1,750,000	1

<u>ISSUER</u>	<u>EDUCATION</u>		REDEVELOPMENT		COMMERCIAL/ INDUSTRIAL DEVELOPMENT		OTHER
IMPERIAL COUNTY							
BRAWLEY UNION HIGH SCHOOL DISTRICT	800,000	1	-		_		_
CALEXICO REDEVELOPMENT AGENCY	-		1,750,000	1	-		-
EL CENTRO	-		-	•	-		_
HOLTVILLE	-		-		_		_
IMPERIAL COUNTY	-		-		2,745,000	1	_
IMPERIAL UNIFIED SCHOOL DISTRICT	1,200,000	1	_		-	•	_
KERN COUNTY							
ARVIN							
ARVIN UNION SCHOOL DISTRICT	7 450 000		•		-		•
BAKERSFIELD	3,150,000	1	-		-		-
BAKERSFIELD CITY SCHOOL DISTRICT	-	_	-		•		-
BEARDSLEY SCHOOL DISTRICT	14,715,000	2	-		•		-
DELANO	-		-		•		-
DELANO UNION SCHOOL DISTRICT	-		-		•		•
EL TEJON UNIFIED SCHOOL DISTRICT	-		-		-		-
	-		-		•		-
GOLDEN EMPIRE SCHOOLS FINANCING AUTHORITY KERN COUNTY BOARD OF EDUCATION	5,000,000	1	-		•		•
	980,000	1	-		-		-
KERN UNION HIGH SCHOOL DISTRICT	-		•		-		•
LAMONT PUBLIC UTILITY DISTRICT	-		•		•		-
MC FARLAND UNIFIED SCHOOL DISTRICT	-		•		-		-
ROSAMOND COMMUNITY SERVICES DISTRICT	•		•		-		-
SIERRA SANDS UNIFIED SCHOOL DISTRICT	-		•		-		-
STANDARD ELEMENTARY SCHOOL DISTRICT (CSBAFC) 12	•		-		-		•
TAFT	-		-		-		-
TEHACHAPI	•		-				_

<u>ISSUER</u>	INTERIM <u>Finance</u>		SINGLE FAMILY <u>HOUSING</u>	MULTIFAMILY HOUSING	HOSPITALS/ HEALTHCARE	CAPITAL IMPROVEMENTS/ PUBLIC WORKS	
TEHACHAPI CFD NO 89-1	-		•	-	-	7,000,000	1
TEHACHAPI UNIFIED SCHOOL DISTRICT (CSBAFC) 12	1,500,000	1	•	-	-	-	
WASCO	-		-	-	•	2,455,000	3
WASCO PUBLIC FINANCING AUTHORITY	-		•	-	•	8,860,000	1
WASCO PUBLIC UTILITY DISTRICT	-		-		-	2,510,000	1
WEST KERN COMMUNITY COLLEGE DISTRICT	1,000,000	1	•	-	-	-	
KINGS COUNTY							
AVENAL	-		•	•	-	982,000	1
AVENAL PUBLIC FINANCING AUTHORITY	-		-	-	-	11,000,000	1
KINGS COUNTY	5,000,000	1	-	-	-	-	
KINGS COUNTY BOARD OF EDUCATION (CSBAFC) 12	1,020,000	1	-	-	-	•	
LEMOORE REDEVELOPMENT AGENCY	-		-	-	-	-	
LEMOORE UNION HIGH SCHOOL DISTRICT (CSBAFC) 12	905,000	1	-	-	-	-	
PIONEER UNION SCHOOL DISTRICT (CSBAFC) ¹²	125,000	1	-	-	-	-	
LAKE COUNTY				•			
CALLAYOMI COUNTY WATER DISTRICT	-		-	•	-	182,000	1
CLEARLAKE	700,000	1	-	-	-	-	
LAKE COUNTY	-		-	-	•	4,076,926	1
LAKE COUNTY SANITATION DISTRICT	-			-	•	247,531	1
LASSEN COUNTY							
LASSEN COUNTY	-		-	-	-	7,317,000	3
SUSANVILLE SCHOOL DISTRICT	-		-	•	•	=	

ISSUER	<u>EDUCATION</u>	REDEVELOPMENT	COMMERCIAL/ INDUSTRIAL <u>DEVELOPMENT</u>	<u>other</u>
TEHACHAPI CFD NO 89-1	-	-	<u>.</u>	-
TEHACHAPI UNIFIED SCHOOL DISTRICT (CSBAFC) 12	-	-	-	-
WASCO	-	_	-	-
WASCO PUBLIC FINANCING AUTHORITY	-	-	-	35,000,000 2
WASCO PUBLIC UTILITY DISTRICT	-	•	•	-
WEST KERN COMMUNITY COLLEGE DISTRICT	-	-	-	-
KINGS COUNTY				
AVENAL	-	-	•	-
AVENAL PUBLIC FINANCING AUTHORITY	-	-	-	-
KINGS COUNTY	-	-	•	-
KINGS COUNTY BOARD OF EDUCATION (CSBAFC) 12	-	-	•	-
LEMOORE REDEVELOPMENT AGENCY	-	2,000,000 1	•	
LEMOORE UNION HIGH SCHOOL DISTRICT (CSBAFC) 12	•	•	•	-
PIONEER UNION SCHOOL DISTRICT (CSBAFC) ¹²	-	-	-	-
LAKE COUNTY				
CALLAYOMI COUNTY WATER DISTRICT	•		•	-
CLEARLAKE	•	•	•	-
LAKE COUNTY	•	-	•	-
LAKE COUNTY SANITATION DISTRICT.	-	-	-	-
LASSEN COUNTY				
LASSEN COUNTY	-	-	-	-
SUSANVILLE SCHOOL DISTRICT	2,000,000 1	-	-	-

<u>ISSUER</u>	INTERIM <u>Finance</u>		SINGLE FAMILY Housing	MULTIFAMILY HOUSING	HOSPITALS/ HEALTHCARE	CAPITAL IMPROVEMENTS/ PUBLIC WORKS	
LOS ANGELES COUNTY							
ALHAMBRA	-		-	•	-	9,815,000	1
ALHAMBRA CITY HIGH SCHOOL DISTRICT (LACS/CCD) 12	3,800,000	1	-	•	-	-	•
ALHAMBRA REDEVELOPMENT AGENCY	-		-	•	-	-	
ANTELOPE VALLEY HOSPITAL DISTRICT	•		-	-	52,505,000	1 -	
ANTELOPE VALLEY UNION HIGH SCHOOL DISTRICT					, ,		
(LACS/CCD) ¹²	3,500,000	1	-	-	-	-	
ARCADIA REDEVELOPMENT AGENCY	-		-	-	-		
ARCADIA UNIFIED SCHOOL DISTRICT (LACS/CCD) 12	3,500,000	1	-	•	-	•	
BALDWIN PARK	-		-	-	-	8,875,000	1
BALDWIN PARK PUBLIC FINANCING AUTHORITY	-		-	•	-	•	
BALDWIN PARK REDEVELOPMENT AGENCY	-		-	-	-	-	
BASSETT UNIFIED SCHOOL DISTRICT (CSBAFC) 12	1,830,000	1	-	•	-	-	
BELLFLOWER	-		-	-	-	6,020,000	1
BEVERLY HILLS	-		-	-	-	116,360,000	1
BURBANK	-		-	-	-	3,810,000	1
BURBANK UNIFIED SCHOOL DISTRICT (LACS/CCD) 12	4,000,000	1	-	•	-	-	
CHARTER OAK UNIFIED SCHOOL DISTRICT (LACS/CCD) 12	3,000,000	1	-	-	-	-	
CITRUS COMMUNITY COLLEGE DISTRICT (LACS/CCD) 12	3,500,000	1	-	-	-	-	
CLAREMONT REDEVELOPMENT AGENCY	-		-	-	•	-	
COMPTON	-		_	-	-	23,930,000	2
COMPTON COMMUNITY REDEVELOPMENT AGENCY	-		-	-	-	-	
COVINA REDEVELOPMENT AGENCY	-		-	-	-	4,900,000	1
COVINA-VALLEY UNIFIED SCHOOL DISTRICT (LACS/CCD) 12	5,000,000	1	-	•	-	-	
CUDAHY REDEVELOPMENT AGENCY	-		•	•	-	-	
CULVER CITY REDEVELOPMENT FINANCING AUTHORITY	-		-	-	-	-	
CULVER CITY UNIFIED SCHOOL DISTRICT	2,000,000	1	•	-	-	-	

<u>ISSUER</u>	EDUCATION	REDEVELOPMENT		COMMERCIAL/ INDUSTRIAL DEVELOPMENT	OTHER
LOS ANGELES COUNTY					
ALHAMBRA	-	-		-	-
ALHAMBRA CITY HIGH SCHOOL DISTRICT (LACS/CCD) 12	-	-		-	-
ALHAMBRA REDEVELOPMENT AGENCY	-	14,925,000	2	•	-
ANTELOPE VALLEY HOSPITAL DISTRICT	•	-		-	-
ANTELOPE VALLEY UNION HIGH SCHOOL DISTRICT					
(LACS/CCD) 12	-	-		-	-
ARCADIA REDEVELOPMENT AGENCY	-	3,780,000	1	-	-
ARCADIA UNIFIED SCHOOL DISTRICT (LACS/CCD) 12	-	-		-	-
BALDWIN PARK	-	-		-	-
BALDWIN PARK PUBLIC FINANCING AUTHORITY	•	20,680,000	1	-	-
BALDWIN PARK REDEVELOPMENT AGENCY	•	1,530,000	1	-	-
BASSETT UNIFIED SCHOOL DISTRICT (CSBAFC) 12	-	-		-	-
BELLFLOWER	-	-		-	-
BEVERLY HILLS	-	-		-	•
BURBANK	-	-		-	-
BURBANK UNIFIED SCHOOL DISTRICT (LACS/CCD) 12	-	-		-	-
CHARTER OAK UNIFIED SCHOOL DISTRICT (LACS/CCD) 12	-	-		-	-
CITRUS COMMUNITY COLLEGE DISTRICT (LACS/CCD) 12	-	-		-	•
CLAREMONT REDEVELOPMENT AGENCY	•	8,830,000	1	•	•
COMPTON	•	-		-	_
COMPTON COMMUNITY REDEVELOPMENT AGENCY	•	98,535,000	2	•	-
COVINA REDEVELOPMENT AGENCY	-	•		•	-
COVINA-VALLEY UNIFIED SCHOOL DISTRICT (LACS/CCD) 12	•	•		-	-
CUDAHY REDEVELOPMENT AGENCY	-	2,000,000	1	-	-
CULVER CITY REDEVELOPMENT FINANCING AUTHORITY	-	149 ,995 ,467	2	-	-
CULVER CITY UNIFIED SCHOOL DISTRICT	-	-		-	

ISSUER	INTERIM <u>Finance</u>	-	SINGLE FAMILY HOUSING	MULTIFAMILY HOUSING	HOSPITALS/ HEALTHCARE	CAPITAL IMPROVEMENTS/ PUBLIC WORKS
CULVER CITY UNIFIED SCHOOL DISTRICT (CSBAFC) 12	3,000,000	1	-	_	-	_
DIAMOND BAR	3,000,000	1	-	-	-	•
DUARTE	-		-	-	16,240,000	1 -
DUARTE UNIFIED SCHOOL DISTRICT (CSBAFC) 12	1,755,000	1	-	-		•
GARDENA	4,500,000	1	-	-	-	•
GLENDALE UNIFIED SCHOOL DISTRICT (LACS/CCD) 12	5,000,000	1	-	-	-	•
HACIENDA LA PUENTE UNIFIED SCHOOL DISTRICT						
(LACS/CCD) 12	5,000,000	1	-	•	-	-
HAWTHORNE	4,000,000	1	-	-	-	-
HAWTHORNE COMMUNITY REDEVELOPMENT AGENCY	-		-	-	•	•
HAWTHORNE ELEMENTARY SCHOOL DISTRICT (LACS/CCD) 12	2,000,000	1	-	-	-	-
HUNTINGTON PARK PUBLIC FINANCING AUTHORITY	-		-	-	-	5,000,000 1
INDEPENDENT CITIES LEASE FINANCE AUTHORITY						• •
(HERMOSA BEACH, LYNWOOD, VERNON) ¹²	-		-	-	-	13,235,000 1
INGLEWOOD REDEVELOPMENT AGENCY	-		-	-		•
INTERMODAL CONTAINER TRANSFER FACILITY JOINT						
POWERS AUTHORITY	-		-	•	-	52,315,000 1
IRWINDALE	-		-	-	-	4,125,000 1
LA HABRA HEIGHTS COUNTY WATER DISTRICT	-		-	-	-	2,725,000 1
LA MIRADA PUBLIC FINANCING AUTHORITY	-		3,195,000 1	-	-	•
LA VERNE	-		•	-	-	•
LA VERNE CFD NO 88-1	-		•	-	-	7,080,000 1
LANCASTER REDEVELOPMENT AGENCY	-		-	-	-	•
LANCASTER SCHOOL DISTRICT (LACS/CCD) 12	2,000,000	1	-	-	-	-
LAWNDALE SCHOOL DISTRICT (LACS/CCD) ¹²	1,500,000	1	-	-	-	-
LOCAL GOVERNMENT FINANCE AUTHORITY (LOS ANGELES						
COMMUNETY RDA) 12	-		-	-	-	-

	COMMERCIAL/								
			INDUSTRIAL						
ISSUER	EDUCATION	REDEVELOPMENT	DEVELOPMENT	<u>other</u>					
CHINED CITY INVESTOR CONCESS C									
CULVER CITY UNIFIED SCHOOL DISTRICT (CSBAFC) 12	-	-	-	•					
DIAMOND BAR	-	-	-	-					
DUARTE	-	•	-	-					
DUARTE UNIFIED SCHOOL DISTRICT (CSBAFC) 12	•	-	-	-					
GARDENA	-	-	•						
GLENDALE UNIFIED SCHOOL DISTRICT (LACS/CCD) 12	-	-	-	-					
HACIENDA LA PUENTE UNIFIED SCHOOL DISTRICT									
(LACS/CCD) ¹²	-	-	-	-					
HAWTHORNE	-	-	-	-					
HAWTHORNE COMMUNITY REDEVELOPMENT AGENCY	-	4,290,000	1 -	-					
HAWTHORNE ELEMENTARY SCHOOL DISTRICT (LACS/CCD) 12	•		_	_					
HUNTINGTON PARK PUBLIC FINANCING AUTHORITY	-	-	_	-					
INDEPENDENT CITIES LEASE FINANCE AUTHORITY									
(HERMOSA BEACH, LYNWOOD, VERNON) 12	-	-	-						
INGLEWOOD REDEVELOPMENT AGENCY	-	8,270,000	1 -	-					
INTERMODAL CONTAINER TRANSFER FACILITY JOINT									
POWERS AUTHORITY	-	•	•	-					
IRWINDALE	-	-	•	-					
LA HABRA HEIGHTS COUNTY WATER DISTRICT	-	•	•	•					
LA MIRADA PUBLIC FINANCING AUTHORITY	-	-	_	-					
LA VERNE	12,000,000	1 -	-	=					
LA VERNE CFD NO 88-1	-	-	-	-					
LANCASTER REDEVELOPMENT AGENCY	-	33,250,000	3 -	-					
LANCASTER SCHOOL DISTRICT (LACS/CCD) 12	=	-	-	•					
LAWNDALE SCHOOL DISTRICT (LACS/CCD) 12	-	-	-						
LOCAL GOVERNMENT FINANCE AUTHORITY (LOS ANGELES									
COMMUNITY RDA) 12	-	70,496,150	2 -	•					

			· · · ·	·=						_
ISSUER	INTERIM <u>Finance</u>		SINGLE FAMILY HOUSING	MULTIFAMILY HOUSING		HOSPITALS/ HEALTHCARE		CAPITAL IMPROVEMENTS/ PUBLIC WORKS		
	T. WANGE		<u>noogena</u>			TIERE THORKE		FUBLIC WORKS		
LONG BEACH	24,000,000	1	•	-		•		242,000,000	1	
LOS ANGELES	-		•	89,950,000	3	10,000,000	1	194,641,474	3	
LOS ANGELES COMMUNITY COLLEGE DISTRICT	-		-	-		-		-		
LOS ANGELES COMMUNITY REDEVELOPMENT AGENCY	-		-	75,000,000	2	-		-		
LOS ANGELES CONVENTION AND EXHIBITION CENTER										
AUTHORITY	-		-	-		-		350,000,000	1	
LOS ANGELES COUNTY	1,450,000,000	2	•	-		15,150,000	1	176,422,382	8	
LOS ANGELES COUNTY CFD NO 3			•	-		-		26,855,000	2	
LOS ANGELES COUNTY COMMUNITY DEVELOPMENT										
COMMISSION	-		•	-		-		795,000	1	
LOS ANGELES COUNTY HOUSING AUTHORITY	-		•	17,000,000	1	-		-		
LOS ANGELES COUNTY INDUSTRIAL DEVELOPMENT										
AUTHORITY	-			-		-		-		
LOS ANGELES COUNTY SANITATION DISTRICT NO 2	-		-	-		-		926,231	1	
LOS ANGELES COUNTY SCHOOLS REGIONALIZED BUSINESS								-		
SERVICES CORPORATION (EL MONTE UHSD) 12	-			-		-		-		
LOS ANGELES COUNTY SCHOOLS REGIONALIZED BUSINESS										
SERVICES CORPORATION (LOS ANGELES CO										
SUPERINTENDENT OF SCHOOLS) 12	-		•	•		-		-		
LOS ANGELES COUNTY SCHOOLS REGIONALIZED BUSINESS										
SERVICES CORPORATION (MT SAN ANTONIO CCD) 12	-		-	-		-		-		
LOS ANGELES COUNTY SCHOOLS REGIONALIZED BUSINESS						•				
SERVICES CORPORATION (TORRANCE USD) 12	-		-	-		-		-		
LOS ANGELES COUNTY TRANSPORTATION COMMISSION	-			-		-		174,303,858	1	
LOS ANGELES DEPARTMENT OF AIRPORTS	-		•	•		-		247,970,000	3	
LOS ANGELES DEPARTMENT OF WATER AND POWER	-		-	-		-		422,760,000	5	
LOS ANGELES MUNICIPAL IMPROVEMENT CORPORATION	-		-	-		-		65,060,000	1	
								• •		

					COMMERCIAL/	
					INDUSTRIAL	
<u>I SSUER</u>	EDUCATION		REDEVELOPMENT		DEVELOPMENT	OTHER
LONG BEACH						
LOS ANGELES	=		-		-	-
	74 075 000		-		-	-
LOS ANGELES COMMUNITY COLLEGE DISTRICT	31,975,000	1	-	_	-	-
LOS ANGELES COMMUNITY REDEVELOPMENT AGENCY	-		70,496,150	2	•	-
LOS ANGELES CONVENTION AND EXHIBITION CENTER						
AUTHORITY	•		-		•	•
LOS ANGELES COUNTY	-		-		•	-
LOS ANGELES COUNTY CFD NO 3	-		-		-	•
LOS ANGELES COUNTY COMMUNITY DEVELOPMENT						
COMMISSION	-		-		-	-
LOS ANGELES COUNTY HOUSING AUTHORITY	-		•		-	-
LOS ANGELES COUNTY INDUSTRIAL DEVELOPMENT						
AUTHORITY	-		-		7,800,000 2	-
LOS ANGELES COUNTY SANITATION DISTRICT NO 2	-		-		•	-
LOS ANGELES COUNTY SCHOOLS REGIONALIZED BUSINESS	-		-		•	-
SERVICES CORPORATION (EL MONTE UHSD) ¹²	6,715,000	1	-		•	-
LOS ANGELES COUNTY SCHOOLS REGIONALIZED BUSINESS						
SERVICES CORPORATION (LOS ANGELES CO						
SUPERINTENDENT OF SCHOOLS) 12	2,210,000	1	-		•	-
LOS ANGELES COUNTY SCHOOLS REGIONALIZED BUSINESS						-
SERVICES CORPORATION (MT SAN ANTONIO CCD) ¹²	1,265,000	1	-		-	-
LOS ANGELES COUNTY SCHOOLS REGIONALIZED BUSINESS						
SERVICES CORPORATION (TORRANCE USD) 12	3,665,000	1	-		-	-
LOS ANGELES COUNTY TRANSPORTATION COMMISSION	-		-		-	_
LOS ANGELES DEPARTMENT OF AIRPORTS	-		-		-	_
LOS ANGELES DEPARTMENT OF WATER AND POWER	-		-		÷	_
LOS ANGELES MUNICIPAL IMPROVEMENT CORPORATION	-		-		-	_

<u>ISSUER</u>	INTERIM FINANCE		SINGLE FAMILY HOUSING	MULTIFAMILY HOUSING	HOSPITALS/ HEALTHCARE	CAPITAL IMPROVEMENTS/ PUBLIC WORKS	
LOS ANGELES UNIFIED SCHOOL DISTRICT	-		-	-	-	-	
LYNWOOD UNIFIED SCHOOL DISTRICT	-		-	-	-	<u>.</u>	
MANHATTAN BEACH	-		-	-	-	540,456	1
MANHATTAN BEACH CITY ELEMENTARY SCHOOL DISTRICT (CSBAFA) 12	2,000,000	1	-	-	<u>-</u>	•	
MAYWOOD REDEVELOPMENT AGENCY	. ,		-	_	-	-	
MONTEBELLO COMMUNITY REDEVELOPMENT AGENCY	-		-	-	-	-	
MONTEREY PARK REDEVELOPMENT AGENCY	-		• •	-	-	-	
NEWHALL ELEMENTARY SCHOOL DISTRICT (CSBAFC) 12	1,375,000	1	-	•	-	-	
PALMDALE	-	•	-	-	-	34,834,852	1
PALMDALE CIVIC AUTHORITY	-		-	-	-	•	
PALOS VERDES PENINSULA UNIFIED SCHOOL DISTRICT	3,500,000	1		-	-	-	
PARAMOUNT	-		-	9,100,000 1	-	113,574	1
PARAMOUNT HOUSING AUTHORITY	-		-	28,500,000 1	-	-	
PASADENA DEVELOPMENT COMMISSION	-		-	-	-	-	
PICO RIVERA PUBLIC FINANCING AUTHORITY	-		•	-	•	-	
POMONA PUBLIC FINANCING AUTHORITY	-		-	-	•	165,880,000	3
POMONA PUBLIC FINANCING AUTHORITY (ALHAMBRA RDA) 12	-		-	=	-	-	
POMONA REDEVELOPMENT AGENCY	-		-	•	-	-	
POMONA UNIFIED SCHOOL DISTRICT	-		-	•	-	-	
RANCHO PALOS VERDES	-		-	•	•	656,791	2
REDONDO BEACH CITY SCHOOL DISTRICT (LACS/CCD) 12	2,000,000	1	-	•	-	-	
REGIONAL AIRPORTS IMPROVEMENT CORPORATION	-		-	-	-	18,000,000	1
ROWLAND UNIFIED SCHOOL DISTRICT (LACS/CCD) 12	5,000,000	1	-	-	-	-	
SAN DIMAS REDEVELOPMENT AGENCY INDUSTRIAL							
DEVELOPMENT AUTHORITY	-		-	-	•	-	
SANTA FE SPRINGS INDUSTRIAL DEVELOPMENT AUTHORITY	-		-	-	-	-	

1SSUER	EDUCATION		REDEVELOPMENT		COMMERCIAL/ INDUSTRIAL DEVELOPMENT		OTHER
LOS ANGELES UNIFIED SCHOOL DISTRICT	22,000,000	1	-		-		-
LYNWOOD UNIFIED SCHOOL DISTRICT	12,310,000	1	•		-		-
MANHATTAN BEACH	-		•		-		-
MANHATTAN BEACH CITY ELEMENTARY SCHOOL DISTRICT (CSBAFA) ¹²	-		•		_		•
MAYWOOD REDEVELOPMENT AGENCY	-		2,535,000	2	_		-
MONTEBELLO COMMUNITY REDEVELOPMENT AGENCY	-		24,885,000	2	-		-
MONTEREY PARK REDEVELOPMENT AGENCY	_		12,809,922	1	-		-
NEWHALL ELEMENTARY SCHOOL DISTRICT (CSBAFC) 12	-		-		-		-
PALMDALE	-		-		-		-
PALMDALE CIVIC AUTHORITY	-		17,600,000	1	-		-
PALOS VERDES PENINSULA UNIFIED SCHOOL DISTRICT	-		•		-		-
PARAMOUNT	-		•		-		-
PARAMOUNT HOUSING AUTHORITY	-		-		-		-
PASADENA DEVELOPMENT COMMISSION	-		4,605,000	2	-		-
PICO RIVERA PUBLIC FINANCING AUTHORITY	-		63,245,000	1	-		-
POMONA PUBLIC FINANCING AUTHORITY	-		60,000,000	2			-
POMONA PUBLIC FINANCING AUTHORITY (ALHAMBRA RDA) 12	-		10,590,000	1	-		-
POMONA REDEVELOPMENT AGENCY	-		885,000	1	-		-
POMONA UNIFIED SCHOOL DISTRICT	13,430,000	2	<u>.</u>		-		_
RANCHO PALOS VERDES	-		•		-		_
REDONDO BEACH CITY SCHOOL DISTRICT (LACS/CCD) 12	-		_		-		_
REGIONAL AIRPORTS IMPROVEMENT CORPORATION	-		_		-		-
ROWLAND UNIFIED SCHOOL DISTRICT (LACS/CCD) 12	-		•		-		•
SAN DIMAS REDEVELOPMENT AGENCY INDUSTRIAL							
DEVELOPMENT AUTHORITY	-		•		9,700,000	2	-
SANTA FE SPRINGS INDUSTRIAL DEVELOPMENT AUTHORITY	•		-		4,150,000	1	-

ISSUER	INTERIM <u>Finance</u>		SINGLE FAMILY Housing	MULTIFAMILY HOUSING	HOSPITALS/ HEALTHCARE	CAPITAL IMPROVEMENTS/ PUBLIC WORKS	
SANTA FE SPRINGS REDEVELOPMENT AGENCY	-		-	-	-	_	
SANTA MONICA COMMUNITY COLLEGE DISTRICT	F						
(LACS/CCD) 12	4,000,000	1		-	-	_	
SANTA MONICA-MALIBU UNIFIED SCHOOL DISTRICT	. ,						
(LACS/CCD) ¹²	4,000,000	1	•	-	-	_	
SAUGUS UNION SCHOOL DISTRICT	•		-	-			
SIGNAL HILL	-			-	7,930,000 1	-	
SOUTH BAY UNION HIGH SCHOOL DISTRICT (LACS/CCD) 12	2,700,000	1	-	<u>-</u>	-	-	
SOUTH GATE PUBLIC FINANCING AUTHORITY	-			-	-	14,700,000	1
SOUTH PASADENA UNIFIED SCHOOL DISTRICT (LACS/CCD) 12	1,300,000	1	-	-	-	•	
SOUTHERN CALIFORNIA RAPID TRANSIT DISTRICT	47,000,000	1	-	-	-	-	
SULPHUR SPRINGS ELEMENTARY SCHOOL DISTRICT							
(CSBAFC) 12	1,395,000	1	-	-	-	-	
TORRANCE	-		-	-	•	·679,325	1
TORRANCE REDEVELOPMENT AGENCY	-		-	-	-	-	
WALNUT	-		-	-	-	268,586	1
WALNUT VALLEY UNIFIED SCHOOL DISTRICT	-		•	-	-	•	
WESTSIDE UNION SCHOOL DISTRICT	-		•	-	-	-	
WHITTIER	-		-	-	-	6,150,000	2
WHITTIER CFD NO 1989-1	-		-	-	-	5,095,000	1
WHITTIER PUBLIC FINANCING AUTHORITY	-		•	•	-	-	
WHITTIER UNION HIGH SCHOOL DISTRICT (LACS/CCD) 12	5,000,000	1	-	-	-	-	
WILLIAM S HART UNION HIGH SCHOOL DISTRICT							
CFD NO 88-4	-		•	-	-	•	
MADERA_COUNTY							
MADERA COUNTY	- •		-	•	-	5,692,500	2

<u>ISSUER</u>	EDUCATION		REDEVELOPMENT		COMMERCIAL/ INDUSTRIAL DEVELOPMENT	<u>01</u>	<u>HER</u>
A4474 55 ABBANDA GERENEN ABANDA AASAAN					-		
SANTA FE SPRINGS REDEVELOPMENT AGENCY	-		5,000,000	1	•	-	
SANTA MONICA COMMUNITY COLLEGE DISTRICT (LACS/CCD) 12	_						
SANTA MONICA-MALIBU UNIFIED SCHOOL DISTRICT	_		-		•	-	
(LACS/CCD) ¹²	-		-		-	_	
SAUGUS UNION SCHOOL DISTRICT	4,980,000	1	-		-	_	
SIGNAL HILL	-		-		-	-	
SOUTH BAY UNION HIGH SCHOOL DISTRICT (LACS/CCD) 12	-		-		•	-	
SOUTH GATE PUBLIC FINANCING AUTHORITY	-		26,665,000	1	-	-	
SOUTH PASADENA UNIFIED SCHOOL DISTRICT (LACS/CCD) 12	-		-		•	-	
SOUTHERN CALIFORNIA RAPID TRANSIT DISTRICT	•		-		-	-	
SULPHUR SPRINGS ELEMENTARY SCHOOL DISTRICT (CSBAFC) 12	-		_		-	_	
TORRANCE	=		<u> </u>		-	_	
TORRANCE REDEVELOPMENT AGENCY	-		32,000,000	1	-	_	
WALNUT	-				-	_	
WALNUT VALLEY UNIFIED SCHOOL DISTRICT	10,000,000	1	•		-	-	
WESTSIDE UNION SCHOOL DISTRICT	4,650,000	1	-		-	_	
WHITTIER	18,000,000	2	-		-	-	
WHITTIER CFD NO 1989-1	-		-		-	_	
WHITTIER PUBLIC FINANCING AUTHORITY	-		-		3,750,000 1	_	
WHITTIER UNION HIGH SCHOOL DISTRICT (LACS/CCD) 12	•		-		•	-	
WILLIAM S HART UNION HIGH SCHOOL DISTRICT							
CFD NO 88-4	13,775,000	1	-			•	
MADERA COUNTY							
MADERA COUNTY	-		-		-	-	

<u>ISSUER</u>	INTERIM FINANCE		SINGLE FAMILY Housing	MULTIFAMILY HOUSING	HOSPITALS/ HEALTHCARE	CAPITAL IMPROVEMENTS/ PUBLIC WORKS	
MADERA COUNTY (CSAC) 12	3,250,000	1	-	-	-	-	
MADERA COUNTY BOARD OF EDUCATION	5,000,000	1	-	•	•	•	
MADERA COUNTY INDUSTRIAL DEVELOPMENT AUTHORITY	-		•	-	•	•	
MADERA COUNTY PUBLIC FINANCING AUTHORITY	_		•	-	-	6,325,000	2
MADERA PUBLIC FINANCING AUTHORITY	-		•	-	-	5,435,000	1
MARIN COUNTY							
CALIFORNIA SCHOOL BOARDS ASSOCIATION FINANCE							
CORPORATION (SAUSALITO SD) 12	-		_	•	-	-	
MARIN COMMUNITY COLLEGE DISTRICT (CSBAFC) 12	4,200,000	1	· -	-	-	-	
MARIN COUNTY HOUSING AUTHORITY	-		-	22,500,000	1 -	-	
MARIN COUNTY OPEN SPACE DISTRICT	-		-	-	-	237,741	1
NOVATO	-		-	-	-	6,000,000	2
NOVATO UNIFIED SCHOOL DISTRICT (CSBAFC) 12	2,620,000	1	-	-	-	<u>-</u>	
TIBURON	-		-	-	-	840,000	1
MENDOCINO COUNTY							
FORT BRAGG	-		-	-	-	5,000,000	1
GUALALA COMMUNITY SERVICES DISTRICT	-		-	-	-	850,000	1
MENDOCINO COUNTY	8,000,000	1	-	-	-	12,383,294	2
UKIAH UNIFIED SCHOOL DISTRICT (CSBAFC) ¹²	2,500,000	1	-	-	-	-	
MERCED COUNTY							
ATWATER	-		-	-	-	4,900,000	1
ATWATER PUBLIC FINANCING AUTHORITY	-		-	-	-	4,900,000	1
DOS PALOS AREA WATER QUALITY IMPROVEMENT JOINT							
POWERS AGENCY	-		-	•	•	3,876,500	2
POWERS AGENCY	•		-	-	-	3,876,500	2

ISSUER	EDUCATION	REDEVELOPMENT	COMMERCIAL/ INDUSTRIAL <u>DEVELOPMENT</u>	<u>other</u>
MADERA COUNTY (CSAC) 12				
	-	-	•	-
MADERA COUNTY BOARD OF EDUCATION	-	-	-	-
MADERA COUNTY INDUSTRIAL DEVELOPMENT AUTHORITY	•	-	8,000,000 1	•
MADERA COUNTY PUBLIC FINANCING AUTHORITY	•	•	-	-
MADERA PUBLIC FINANCING AUTHORITY	-	•		-
MARIN COUNTY				
CALIFORNIA SCHOOL BOARDS ASSOCIATION FINANCE				
CORPORATION (SAUSALITO SD) 12	3,825,000	1 -	-	
MARIN COMMUNITY COLLEGE DISTRICT (CSBAFC) 12	-	_	-	
MARIN COUNTY HOUSING AUTHORITY	-	_	_	-
MARIN COUNTY OPEN SPACE DISTRICT	-	•	_	_
NOVATO	-			_
NOVATO UNIFIED SCHOOL DISTRICT (CSBAFC) 12	-	_	_	_
TIBURON	-	-	_	_
MENDOCINO COUNTY				
FORT BRAGG	-	-	-	-
GUALALA COMMUNITY SERVICES DISTRICT	•	•	_	-
MENDOCINO COUNTY	-	-		-
UKIAH UNIFIED SCHOOL DISTRICT (CSBAFC) 12	•	-	-	-
MERCED COUNTY				
ATWATER	-	•	-	•
ATWATER PUBLIC FINANCING AUTHORITY	-	-		_
DOS PALOS AREA WATER QUALITY IMPROVEMENT JOINT				
POWERS AGENCY	-	-	-	_

<u>ISSUER</u>	INTERIM FINANCE		SINGLE FAMILY HOUSING	MULTIFAMILY HOUSING	HOSPITALS/ HEALTHCARE	CAPITAL IMPROVEMENTS/ PUBLIC WORKS	"
LIVINGSTON	-		-	-	-	2,375,000	1
LOS BANOS	-		-	•	-	4,995,000	1
MERCED	-		-	•	•	-	•
MERCED COUNTY (CSAC) 12	3,000,000	1	-	-	•	-	
SANTA NELLA COUNTY WATER DISTRICT	-		•	-	-	4,641,000	1
MONO COUNTY							
MAMMOTH LAKES	-	•	-	-	-	4,910,000	1
MONTEREY COUNTY						•	
CARMEL UNIFIED SCHOOL DISTRICT (CSBAFC) 12	2,505,000	1	-	-	•	-	
GONZALES	-		-	-	•	643,607	1
KING CITY	-		-	•	-	5,000,000	1
MARINA	-		-	-	-	829,000	1
MONTEREY COUNTY	-		-	-	1,390,000		•
MONTEREY PENNISULA UNIFIED SCHOOL DISTRICT					• •		
(CSBAFC) 12	4,970,000	1	-	-	-	-	
PACIFIC GROVE UNIFIED SCHOOL DISTRICT (CSBAFC) 12	1,355,000	1	-	-	•	-	
SALINAS	•		-	12,500,000 1	-	19,916,204	4
SALINAS ELEMENTARY SCHOOL DISTRICT (CSBAFC) 12	2,640,000	1	-	•	-	•	
SALINAS UNION HIGH SCHOOL DISTRICT	•		•	-	-	-	
NAPA COUNTY							
NAPA COUNTY	•		-	-	-	3,102,341	1
NAPA COUNTY BOARD OF EDUCATION (CSBAFC) 12	1,480,000	1	-	-	-	•	
NAPA VALLEY UNIFIED SCHOOL DISTRICT (CSBAFC) 12	4,970,000	1	-	-	-	-	
ST HELENA UNIFIED SCHOOL (CSBAFC) ¹²	1,725,000	1	-	-	-	-	

tonura			COMMERCIAL/ INDUSTRIAL	
<u>ISSUER</u>	EDUCATION	REDEVELOPMENT	DEVELOPMENT	OTHER
LIVINGSTON	•	_	_	_
LOS BANOS	-	-	-	_
MERCED	-	-	3,960,000 1	
MERCED COUNTY (CSAC) 12	-	_	-	
SANTA NELLA COUNTY WATER DISTRICT	-	•	-	-
MONO COUNTY				
MAMMOTH LAKES	-	-	-	-
MONTEREY COUNTY				
CARMEL UNIFIED SCHOOL DISTRICT (CSBAFC) 12	-	-	-	•
GONZALES		•	_	•
KING CITY	•	-	-	-
MARINA	-	•	-	_
MONTEREY COUNTY	-	-	•	•
MONTEREY PENNISULA UNIFIED SCHOOL DISTRICT (CSBAFC) 12				
PACIFIC GROVE UNIFIED SCHOOL DISTRICT (CSBAFC) 12	_	•	-	-
SALINAS		_	-	-
SALINAS ELEMENTARY SCHOOL DISTRICT (CSBAFC) 12	•	_	_	_
SALINAS UNION HIGH SCHOOL DISTRICT	3,690,000	1 -	-	•
NAPA COUNTY				
NAPA COUNTY	-	•	-	_
NAPA COUNTY BOARD OF EDUCATION (CSBAFC) 12	_	•	-	_
NAPA VALLEY UNIFIED SCHOOL DISTRICT (CSBAFC) 12	_	-	-	-
ST HELENA UNIFIED SCHOOL (CSBAFC) 12	•	-	-	_

ISSUER	INTERIM <u>FINANCE</u>		SINGLE FAMILY HOUSING	MULTIFAMILY HOUSING		HOSPITALS/ HEALTHCARE		CAPITAL IMPROVEMENTS/ PUBLIC WORKS	
NEVADA COUNTY									
GRASS VALLEY	•		-	-		9,985,000	1	5,010,000	1
NEVADA COUNTY SANITATION DISTRICT NO 1	3,750,000	4	-	-		-		1,264,703	1
NEVADA JOINT UNION HIGH SCHOOL DISTRICT	•		•	-		-		-	
ORANGE COUNTY									
ANAHEIM	16,000,000	1	-	-		-		146,671,145	7
ANAHEIM CFD NO 1989-1	-		-	-		-		6,355,000	1
ANAHEIM CFD NO 1989-2	-		-	-		-		10,560,000	1
ANAHEIM CFD NO 1989-3	-		-	-		-		9,705,000	1
ANAHEIM HOUSING AUTHORITY	-		•	33,350,000	2	-		-	
BREA-OLINDA UNIFIED SCHOOL DISTRICT	2,200,000	1	-	•		-		-	
CAPISTRANO UNIFIED SCHOOL DISTRICT CFD NO 87-1	-		-	-		-		-	
CAPISTRANO UNIFIED SCHOOL DISTRICT CFD NO 88-1	-		-	-		÷		-	
COAST COMMUNITY COLLEGE DISTRICT	4,850,000	1	-	-		-		-	
FULLERTON SCHOOL DISTRICT (ORANGE CO SD) 12	2,700,000	1	-	-		-		-	
GARDEN GROVE HOUSING AUTHORITY	-		-	8,560,000	1	-		•	•
HUNTINGTON BEACH	-		-	16,000,000	1	-		22,188,905	3
HUNTINGTON BEACH CITY SCHOOL DISTRICT				•					
(ORANGE CO SD) ¹²	2,100,000	1	-	-		-		-	
HUNTINGTON BEACH UNION HIGH SCHOOL DISTRICT	5,000,000	1	-	-		-		-	
IRVINE CHILD CARE PROJECT JOINT POWERS AUTHORITY	-		-	-		-		-	
IRVINE RANCH WATER DISTRICT	4,900,000	1	•			-		35,000,000	1
IRVINE UNIFIED SCHOOL DISTRICT	8,000,000	1	-	-		-		•	-
LA HABRA	2,800,000	1	-	-		-		-	
LA HABRA CITY SCHOOL DISTRICT	1,200,000	1	-	-		-		-	

				COMMERCIAL/	
ISSUER	EDUCATION		REDEVELOPMENT	INDUSTRIAL DEVELOPMENT	<u>OTHER</u>
NEVADA COUNTY				·	
GRASS VALLEY	_		_		
NEVADA COUNTY SANITATION DISTRICT NO 1	-		_	_	•
NEVADA JOINT UNION HIGH SCHOOL DISTRICT	4,990,000	1	_	_	-
NEW COUNT CASE AND	4,770,000	'		•	-
ORANGE COUNTY					
ANAHEIM	-		-	-	-
ANAHEIM CFD NO 1989-1	-		-	<u>-</u>	-
ANAHEIM CFD NO 1989-2	-		-	-	-
ANAHEIM CFD NO 1989-3	-		-		-
ANAHEIM HOUSING AUTHORITY	-		-	•	-
BREA-OLINDA UNIFIED SCHOOL DISTRICT	18,125,000	1	-	-	-
CAPISTRANO UNIFIED SCHOOL DISTRICT CFD NO 87-1	44,370,000	1	-	•	•
CAPISTRANO UNIFIED SCHOOL DISTRICT CFD NO 88-1	12,500,000	1	•	-	
COAST COMMUNITY COLLEGE DISTRICT	-		-	-	
FULLERTON SCHOOL DISTRICT (ORANGE CO SD) 12	-		•	-	-
GARDEN GROVE HOUSING AUTHORITY	-		-	-	-
HUNTINGTON BEACH	-		-	-	-
HUNTINGTON BEACH CITY SCHOOL DISTRICT					
(ORANGE CO SD) ¹²	-		-	•	
HUNTINGTON BEACH UNION HIGH SCHOOL DISTRICT	-		-	•	-
IRVINE CHILD CARE PROJECT JOINT POWERS AUTHORITY	-		-	•	1,570,000 1
IRVINE RANCH WATER DISTRICT	-		-	-	-
IRVINE UNIFIED SCHOOL DISTRICT	-		•	-	•
LA HABRA	-		-	-	•
LA HABRA CITY SCHOOL DISTRICT	-		-	-	•

<u>ISSUER</u>	INTERIM <u>FINANCE</u>		SINGLE FAMILY <u>Housing</u>	MULTIFAMILY HOUSING	HOSPITALS/ HEALTHCARE	CAPITAL IMPROVEMENTS/ PUBLIC WORKS	
LOCAL GOVERNMENT FINANCE AUTHORITY							
(FULLERTON RDA) ¹²	-		•	•	-	4,100,000	1
NEWPORT BEACH	_			•	•	938,598	1
NEWPORT-MESA UNIFIED SCHOOL DISTRICT	12,000,000	1	•	-	-	-	•
OCEAN VIEW SCHOOL DISTRICT (ORANGE CO SD) 12	3,300,000	1		-	-		
ORANGE	-		-	-	-	14,845,000	1
ORANGE COUNTY	41,000,000	1 `	-	34,375,000 2	-	90,920,504	2
ORANGE COUNTY BOARD OF EDUCATION	5,000,000	1	-	-	-	-	_
ORANGE COUNTY CFD NO 86-1	-		•	-	-	42,360,000	1
ORANGE COUNTY CFD NO 87-5B	-		-	-	-	11,910,000	1
ORANGE COUNTY CFD NO 87-5C	-		•	-	=	6,800,000	1
ORANGE COUNTY CFD NO 87-6	-		-	•	-	10,325,000	1
ORANGE COUNTY CFD NO 87-7	-		-	•	-	20,000,000	1
ORANGE COUNTY CFD NO 87-8	-		-	•	-	11,275,000	1
ORANGE COUNTY CFD NO 87-9	-		-	•	-	5,205,000	1
ORANGE COUNTY CFD NO 88-1	-		-	-	-	.,,	•
ORANGE COUNTY CFD NO 88-2	-		-	-	-	2,130,000	1
ORANGE COUNTY DEVELOPMENT AGENCY	-		•	-	•	-,,	•
ORANGE COUNTY MUNICIPAL WATER DISTRICT	-		-	-	-	34,495,000	1
ORANGE COUNTY WATER DISTRICT	•		-	•	•	66,963,953	1
ORANGE UNIFIED SCHOOL DISTRICT	5,000,000	1	-	•	-	-	•
ORANGE UNIFIED SCHOOL DISTRICT CFD NO 89-1	•		-	-	-	_	
ORANGE UNIFIED SCHOOL DISTRICT CFD NO 89-2	-		-	-	-	_	
SADDLEBACK COMMUNITY COLLEGE DISTRICT	3,700,000	1	•	-	-	-	
SADDLEBACK VALLEY UNIFIED SCHOOL DISTRICT	6,500,000	1	-	•	-		
SADDLEBACK VALLEY UNIFIED SCHOOL DISTRICT							
CFD NO 88-2	-		-	•	•	-	

<u>ISSUER</u>	EDUCAT 10N	<u>!</u>	REDEVELOPMENT	COMMERCIAL/ INDUSTRIAL DEVELOPMENT	OTHER
LOCAL GOVERNMENT FINANCE AUTHORITY					
(FULLERTON RDA) 12	_		-	-	
NEWPORT BEACH	-		_	-	•
NEWPORT-MESA UNIFIED SCHOOL DISTRICT	-			-	
OCEAN VIEW SCHOOL DISTRICT (ORANGE CO SD) 12	-		-	_	-
ORANGE	-		-	•	•
ORANGE COUNTY	-		-	•	-
ORANGE COUNTY BOARD OF EDUCATION	-		-	-	=
ORANGE COUNTY CFD NO 86-1	-		-	-	-
ORANGE COUNTY CFD NO 87-5B	-		-	-	-
ORANGE COUNTY CFD NO 87-5C	-		-	-	-
ORANGE COUNTY CFD NO 87-6	-		-	-	-
ORANGE COUNTY CFD NO 87-7	-		-	-	-
ORANGE COUNTY CFD NO 87-8	-		-	-	-
ORANGE COUNTY CFD NO 87-9	-		-	•	-
ORANGE COUNTY CFD NO 88-1	5,300,000	1	-	•	-
ORANGE COUNTY CFD NO 88-2	-		-	•	-
ORANGE COUNTY DEVELOPMENT AGENCY	-		13,000,000	1 -	-
ORANGE COUNTY MUNICIPAL WATER DISTRICT	•		•	•	-
ORANGE COUNTY WATER DISTRICT	•		-	-	-
ORANGE UNIFIED SCHOOL DISTRICT	-		-	-	-
ORANGE UNIFIED SCHOOL DISTRICT CFD NO 89-1	4,615,000	1	-	-	-
ORANGE UNIFIED SCHOOL DISTRICT CFD NO 89-2	10,100,000	1	-	-	-
SADDLEBACK COMMUNITY COLLEGE DISTRICT	22,485,000	1	-	-	-
SADDLEBACK VALLEY UNIFIED SCHOOL DISTRICT	-		-	•	-
SADDLEBACK VALLEY UNIFIED SCHOOL DISTRICT					
CFD NO 88-2	2,455,000	1	-	-	-

<u>ISSUER</u>	INTERIM FINANCE		SINGLE FAMILY HOUSING	MULTIFAMILY HOUSING	HOSPITALS/ HEALTHCARE	CAPITAL IMPROVEMENTS/ PUBLIC WORKS	
SADDLEBACK VALLEY UNIFIED SCHOOL DISTRICT							
CFD NO 89-4	-		•	-	-	-	
SANTA ANA COMMUNITY REDEVELOPMENT AGENCY	-		•	-	-	-	
SANTA ANA MOUNTAINS COUNTY WATER DISTRICT							
CFD NO 5	-		•	-	-	4,985,000	1
SANTA ANA UNIFIED SCHOOL DISTRICT	5,000,000	1	•	-	-	•	
SANTA MARGARITA WATER DISTRICT	16,100,000	1	-	-	-	8,635,000	2
SANTA MARGARITA WATER DISTRICT/DANA POINT							
AUTHORITY	-		-	•	-	2,315,000	1
SEAL BEACH	1,800,000	1	-	-	-	-	
STANTON REDEVELOPMENT AGENCY	-		-	17,750,000 1	-	-	
TRABUCO CANYON WATER DISTRICT	-		-	•	-	2,225,000	1
TRABUCO CANYON WATER DISTRICT CFD NO 8	-		•	•	-	1,100,000	1
TUSTIN UNIFIED SCHOOL DISTRICT	4,900,000	1	-	•	-	-	
WESTMINSTER REDEVELOPMENT AGENCY	-		-	•	-	-	
WESTMINSTER SCHOOL DISTRICT	3,200,000	1	-	•	-	-	
YORBA LINDA	-		-	-	-	3,770,000	1
YORBA LINDA REDEVELOPMENT AGENCY	-		•	-	-	•	
PLACER COUNTY				•			
LINCOLN REDEVELOPMENT AGENCY	-		-	-	-	-	
LOCAL GOVERNMENT FINANCE AUTHORITY (LINCOLN RDA) 12	-		-	•	-	-	
LOCAL GOVERNMENT FINANCE AUTHORITY (ROSEVILLE) 12	-		-	•	•	17,240,000	1
LOOMIS UNION SCHOOL DISTRICT	-		-	-	-	•	
PLACER COUNTY	3,800,000	1	-	-	-	559,221	1
ROCKLIN REDEVELOPMENT AGENCY	-		-	-	-		
ROSEVILLE FINANCE AUTHORITY	-		-	•	28,000,000 1	-	

<u>ISSUER</u>	EDUCATION		REDEVELOPMENT		COMMERCIAL/ INDUSTRIAL DEVELOPMENT	OTHER
SADDLEBACK VALLEY UNIFIED SCHOOL DISTRICT						
CFD NO 89-4	3,940,000	1	-		-	-
SANTA ANA COMMUNITY REDEVELOPMENT AGENCY	-		130,145,000	5	-	=
SANTA ANA MOUNTAINS COUNTY WATER DISTRICT						
CFD NO 5	-		-		-	-
SANTA ANA UNIFIED SCHOOL DISTRICT	-		-		•	=
SANTA MARGARITA WATER DISTRICT	-		-		•	
SANTA MARGARITA WATER DISTRICT/DANA POINT						
AUTHORITY	-		-		•	-
SEAL BEACH	-		-		-	-
STANTON REDEVELOPMENT AGENCY	-		-		_	-
TRABUCO CANYON WATER DISTRICT	-		-		-	-
TRABUCO CANYON WATER DISTRICT CFD NO 8	-		-		-	-
TUSTIN UNIFIED SCHOOL DISTRICT	-		-		•	_
WESTMINSTER REDEVELOPMENT AGENCY	-		9,750,000	1	•	-
WESTMINSTER SCHOOL DISTRICT	-	•	-		•	-
YORBA LINDA	-		-			-
YORBA LINDA REDEVELOPMENT AGENCY	-		39,875,000	1	•	-
PLACER COUNTY						
LINCOLN REDEVELOPMENT AGENCY	-		3,465,000	1	-	_
LOCAL GOVERNMENT FINANCE AUTHORITY (LINCOLN RDA) 12	-		3,465,000		-	-
LOCAL GOVERNMENT FINANCE AUTHORITY (ROSEVILLE)	-		-	•	-	-
EOOMIS UNION SCHOOL DISTRICT	211,067	1	_		-	_
PLACER COUNTY	-	•	_			
ROCKLIN REDEVELOPMENT AGENCY	_		3,600,000	1		_
ROSEVILLE FINANCE AUTHORITY	-		-,,	•	•	-

ISSUER	INTERIM <u>Finance</u>		SINGLE FAMILY HOUSING	MULTIFAMILY HOUSING		HOSPITALS/ HEALTHCARE		CAPITAL MPROVEMENTS/ PUBLIC WORKS		
PLUMAS COUNTY										
PLUMAS COUNTY COMMUNITY DEVELOPMENT COMMISSION	-		•	-		-		95,000	1	
RIVERSIDE COUNTY										
BANNING	•			_		_		4 775 000	2	
BLYTHE			•	2,375,000	1	_		6,325,000 456,787	2	
CATHEDRAL CITY	_		-	10,000,000	1	_		430,101		
CATHEDRAL CITY REDEVELOPMENT AGENCY	-		-	-	•	_		5,055,912	2	
COACHELLA	_		_	_		_		6,800,000	1	
COACHELLA REDEVELOPMENT AGENCY	-			_		_		0,800,000		
COACHELLA SANITARY DISTRICT	-		-	_		_		3,910,000	1	
COACHELLA VALLEY UNIFIED SCHOOL DISTRICT	4,000,000	1	-	_		_		3,910,000	'	
CORONA CFD NO 86-2	-	•	=	_		_		27,000,000	1	
CORONA PUBLIC FINANCING AUTHORITY	-		-	<u> </u>		_		27,400,000	1	
CORONA REDEVELOPMENT AGENCY	-		-	_		_		27,400,000	•	
CORONA-NORCO UNIFIED SCHOOL DISTRICT CFD 88-1	-		-	_		_		_		
DESERT HOT SPRINGS			-	_		_		790,000	•	
DESERT SANDS UNIFIED SCHOOL DISTRICT	4,000,000	1		_		_		790,000	1	
EASTERN MUNICIPAL WATER DISTRICT	4,000,000	1		_		_		74 200 807	10	
ELSINORE VALLEY MUNICIPAL WATER DISTRICT	_		_			_		76,280,803 19,765,000	_	
HEMET	_		_	_		-			1	
HEMET REDEVELOPMENT AGENCY	_		_	_		-		3,897,000	2	
HEMET UNIFIED SCHOOL DISTRICT	5,000,000	1	_	_		-		-		
HEMET VALLEY HOSPITAL DISTRICT	3,000,000	,	_	<u>-</u>		2 000 000		<u>-</u>		
JURUPA COMMUNITY SERVICES DISTRICT CFD NO 1	_		_	-		2,900,000	1	20 500 000	4	
LA QUINTA	-		-			-		20,500,000	1	
LA QUINTA REDEVELOPMENT AGENCY	-		-	•		-		2,009,958	2	
CU MOTULU VENEREFOLMENT WRENCT	-		-	•		-		-		

			COMMERCIAL/	
			INDUSTRIAL	
<u>ISSUER</u>	EDUCATION	REDEVELOPMENT	DEVELOPMENT	<u>OTHER</u>
PLUMAS COUNTY				
PLUMAS COUNTY COMMUNITY DEVELOPMENT COMMISSION	•	-		-
RIVERSIDE COUNTY				
BANNING	-	•	-	<u>-</u>
BŁYTHE	-	-	· -	_
CATHEDRAL CITY	-		_	_
CATHEDRAL CITY REDEVELOPMENT AGENCY	-	13,875,000	3 -	_
COACHELLA	-	-		_
COACHELLA REDEVELOPMENT AGENCY	•	4,830,000	2 -	•
COACHELLA SANITARY DISTRICT	-	-	-	•
COACHELLA VALLEY UNIFIED SCHOOL DISTRICT	-	•	-	-
CORONA CFD NO 86-2	-	•	-	=
CORONA PUBLIC FINANCING AUTHORITY	-	-	-	-
CORONA REDEVELOPMENT AGENCY	-	15,150,000	2 -	-
CORONA-NORCO UNIFIED SCHOOL DISTRICT CFD 88-1	6,485,000	1 -	•	-
DESERT HOT SPRINGS	-	•		-
DESERT SANDS UNIFIED SCHOOL DISTRICT	-	-	-	-
EASTERN MUNICIPAL WATER DISTRICT	•	•	-	-
ELSINORE VALLEY MUNICIPAL WATER DISTRICT		•	-	-
HEMET	-	-	-	-
HEMET REDEVELOPMENT AGENCY	-	5,500,000	1 -	
HEMET UNIFIED SCHOOL DISTRICT	-	-	-	•
HEMET VALLEY HOSPITAL DISTRICT	-	-	-	-
JURUPA COMMUNITY SERVICES DISTRICT CFD NO 1	-	•	•	-
LA QUINTA	-	•	-	-
LA QUINTA REDEVELOPMENT AGENCY	-	8,000,000	1 -	-

ISSUER	INTERIM <u>Finance</u>		SINGLE Family Housing	MULTIFAMILY HOUSING	HOSPITALS/ HEALTHCARE	CAPITAL IMPROVEMENTS/ PUBLIC WORKS	
LAKE ELSINORE	_		-	•	-	1,889,266	1
LAKE ELSINORE REDEVELOPMENT AGENCY	-		-	•	-	-	•
LAKE ELSINORE UNIFIED SCHOOL DISTRICT CFD NO 88-1	-		-	•	-	-	
LAKE ELSINORE UNIFIED SCHOOL DISTRICT CFD NO 89-1	-		-	•	-	-	
LEE LAKE WATER DISTRICT	•		-	-	-	632,791	1
MENIFEE UNION SCHOOL DISTRICT	1,100,000	1	-	-	-	-	•
MORENO VALLEY	-		-	-	-	12,185,000	1
MORENO VALLEY CFD NO 2	-		-	-	-	14,720,000	1
MORENO VALLEY UNIFIED SCHOOL DISTRICT CFD NO 88-1	•		-	-	-	• • • • • • • • • • • • • • • • • • •	·
MURRIETA VALLEY UNIFIED SCHOOL DISTRICT	•		-	-	-	-	
NORCO	-		-	-	-	6,134,576	1
NORCO REDEVELOPMENT AGENCY	-		-	-	-	-	
PALM DESERT REDEVELOPMENT AGENCY	-		-		-	_	
PALM SPRINGS	-		-	-	-	25,711,522	2
PALM SPRINGS HOUSING AUTHORITY	-		-	5,265,000 1	-	• •	_
PALM SPRINGS INDUSTRIAL DEVELOPMENT AUTHORITY	-		-	-	-	-	
PALM SPRINGS UNIFIED SCHOOL DISTRICT	3,800,000	1	-	-	-	-	
PALO VERDE UNIFIED SCHOOL DISTRICT	2,000,000	1	-	-	-	-	
PERRIS	-		14,000,000 1	-	-	-	
PERRIS CFD NO 88-1	•		•	•	-	1,430,000	1
PERRIS CFD NO 88-2	_		•	-	-	3,620,000	1
PERRIS CFD NO 88-3	_		-	-	-	8,205,000	2
PERRIS PUBLIC FINANCING AUTHORITY	-		-	-	_	7,825,000	1
POMONA PUBLIC FINANCE AUTHORITY (CORONA RDA) 12	-		-	-	-	•	
RANCHO CALIFORNIA WATER DISTRICT	-		-	-	-	16,575,878	5
RANCHO MIRAGE REDEVELOPMENT AGENCY	-		-	•	-	-	•
RIVERSIDE	-		•	-	-	34,595,000	2

ISSUER	EDUCATION		REDEVELOPMENT		COMMERCIAL/ INDUSTRIAL DEVELOPMENT	OTHER
LAKE ELSINORE	-		-		-	-
LAKE ELSINORE REDEVELOPMENT AGENCY	-		3,500,000	1		-
LAKE ELSINORE UNIFIED SCHOOL DISTRICT CFD NO 88-1	21,055,000	1	-		•	•
LAKE ELSINORE UNIFIED SCHOOL DISTRICT CFD NO 89-1	3,910,000	1	-		-	•
LEE LAKE WATER DISTRICT	-		· _		-	-
MENIFEE UNION SCHOOL DISTRICT	-		-		-	-
MORENO VALLEY	-		-		-	•
MORENO VALLEY CFD NO 2	-		•		-	-
MOREND VALLEY UNIFIED SCHOOL DISTRICT CFD NO 88-1	27,890,000	2	-		•	-
MURRIETA VALLEY UNIFIED SCHOOL DISTRICT	8,025,000	1	-		-	_
NORCO	-		-		-	_
NORCO REDEVELOPMENT AGENCY	-		22,000,000	1	-	•
PALM DESERT REDEVELOPMENT AGENCY	-		5,970,000	1	-	-
PALM SPRINGS	-		-		-	-
PALM SPRINGS HOUSING AUTHORITY	-		-		-	-
PALM SPRINGS INDUSTRIAL DEVELOPMENT AUTHORITY	•		-		6,000,000 1	-
PALM SPRINGS UNIFIED SCHOOL DISTRICT	-		-		-	•
PALO VERDE UNIFIED SCHOOL DISTRICT	_		-		_	
PERRIS	-		-		-	•
PERRIS CFD NO 88-1	-		-		-	-
PERRIS CFD NO 88-2	-		-		•	-
PERRIS CFD NO 88-3	-		-		•	-
PERRIS PUBLIC FINANCING AUTHORITY	-		-		-	-
POMONA PUBLIC FINANCE AUTHORITY (CORONA RDA) 12	-		15,150,000	2	-	
RANCHO CALIFORNIA WATER DISTRICT	-		-		-	
RANCHO MIRAGE REDEVELOPMENT AGENCY	-		5,000,000	1	-	•
RIVERSIDE	-		-		•	

ISSUER	INTERIM <u>Finance</u>		SINGLE FAMILY <u>HOUSING</u>		MULTIFAMILY HOUSING		HOSPITALS/ HEALTHCARE		CAPITAL IMPROVEMENTS/ PUBLIC WORKS		
RIVERSIDE CFD NO 86-1	-		-		-		-		8,000,000	1	
RIVERSIDE COUNTY	47,000,000	1	41,530,000	2	-		-		44,346,394	3	,
RIVERSIDE COUNTY ASSET LEASING CORPORATION	-		-		-		200,102,533	1	•		
RIVERSIDE COUNTY BOARD OF EDUCATION	-		-		-		-		-		
RIVERSIDE COUNTY CFD NO 87-5	-		-		-		-		11,200,000	1	
RIVERSIDE COUNTY CFD NO 88-4	-		-		_		-		30,000,000	1	
RIVERSIDE COUNTY HOUSING AUTHORITY	-		-		51,610,000	4	-		-		
RIVERSIDE COUNTY INDUSTRIAL DEVELOPMENT AUTHORITY	-		-		-		-		-		
RIVERSIDE COUNTY TRANSPORTATION COMMISSION	-		-		-		-		10,000,000	1	
SAN JACINTO CFD NO 2	-		-		-		-		26,000,000	1	
TEMECULA VALLEY UNIFIED SCHOOL DISTRICT									,		
CFD NO 89-3	-		-		•		-		27,460,000	1	
TENAJA COMMUNITY SERVICES DISTRICT	-		_		•		-		1,982,914	1	
VAL VERDE SCHOOL DISTRICT	-		-		-		-		-		
SACRAMENTO COUNTY									·		
ELK GROVE UNIFIED SCHOOL DISTRICT	-		-		-		-		-		
FAIR OAKS WATER DISTRICT	-		-		-		-		4,420,000	1	
FOLSOM	-		-		-		-		22,070,000	3	
FOLSOM CFD NO 2	-		-		-		-		22,080,000	1	
FOLSOM HEIGHTS CFD NO 3	-		-		-		-		3,780,000	1	
GALT	-		-		-		-		1,497,000	1	
GALT CFD NO 1988-1	-		-		-		_		18,415,000	1	
SACRAMENTO	-		-		-		-		140,924,963	5	
SACRAMENTO COUNTY	90,000,000	1	•		•		-		17,989,392	2	
SACRAMENTO COUNTY SANITATION DISTRICT NO 1	•		-		•		-		104,977	1	
SACRAMENTO REDEVELOPMENT AGENCY	-		-		-		-		-	•	

ISSUER	EDUCATION	<u>re</u>	DEVELOPMENT	COMMERCIAL/ INDUSTRIAL <u>DEVELOPMENT</u>		OTHER
RIVERSIDE CFD NO 86-1	-		-	•		-
RIVERSIDE COUNTY	•		-	-		_
RIVERSIDE COUNTY ASSET LEASING CORPORATION	-		_	•		-
RIVERSIDE COUNTY BOARD OF EDUCATION	5,000,000	1	-	-		-
RIVERSIDE COUNTY CFD NO 87-5	•		-	-		•
RIVERSIDE COUNTY CFD NO 88-4	-		-	-		-
RIVERSIDE COUNTY HOUSING AUTHORITY	-		-	-		-
RIVERSIDE COUNTY INDUSTRIAL DEVELOPMENT AUTHORITY	-		-	24,100,000	7	-
RIVERSIDE COUNTY TRANSPORTATION COMMISSION	-		-	•		-
SAN JACINTO CFD NO 2	-		-	•		-
TEMECULA VALLEY UNIFIED SCHOOL DISTRICT						
CFD NO 89-3	-		-	-		-
TENAJA COMMUNITY SERVICES DISTRICT	-		-	-		-
VAL VERDE SCHOOL DISTRICT	2,615,000	1	-	-		-
SACRAMENTO COUNTY						
ELK GROVE UNIFIED SCHOOL DISTRICT	1,000,000	1	-	-		-
FAIR OAKS WATER DISTRICT	•		-	-		
FOLSOM	•		-	-	,	-
FOLSOM CFD NO 2	•		-	-	,	
FOLSOM HEIGHTS CFD NO 3	-		-	-	,	-
GALT	-		-	-		-
GALT CFD NO 1988-1	-		-	-		-
SACRAMENTO	-		-	5,900,000	1	-
SACRAMENTO COUNTY	=		-	-		-
SACRAMENTO COUNTY SANITATION DISTRICT NO 1	•		-	-		
SACRAMENTO REDEVELOPMENT AGENCY	•		17,600,000	6 -		•

<u>ISSUER</u>	INTERIM <u>Finance</u>	SINGLE FAMILY HOUSING	MULTIFAMILY HOUSING	HOSPITALS/ HEALTHCARE	CAPITAL IMPROVEMENTS/ PUBLIC WORKS
SACRAMENTO REGIONAL COUNTY SANITATION DISTRICT	-	-	-	-	60,155,000 1
SAN JUAN UNIFIED SCHOOL DISTRICT	4,750,000 1	-	-	-	-
SOUTHGATE RECREATION AND PARK DISTRICT	-	•	-	-	1,475,000 1
SAN BENITO COUNTY		•			
HOLLISTER REDEVELOPMENT AGENCY	-	-	-	-	-
SAN BERNARDINO COUNTY					
ALTA LOMA SCHOOL DISTRICT	-	-	•	-	-
APPLE VALLEY RECREATION AND PARK DISTRICT		-	-	•	350,000 1
BALDY MESA COUNTY WATER DISTRICT	•	-	-	-	8,292,572 1
BARSTOW	•	-	-	-	1,950,000 1
BIG BEAR LAKE	•	-	-	-	35,200,000 1
BIG BEAR MUNICIPAL WATER DISTRICT	-	-	•	-	775,000 1
CHINO	•	-	•	-	19,416,313 2
CHINO CFD NO 1	•	-	-	-	4,720,000 1
CHINO UNIFIED SCHOOL DISTRICT	•	5	-	-	-
COLTON CFD NO 88-1	-	-	-	-	2,550,000 1
COLTON JOINT UNIFIED SCHOOL DISTRICT CFD NO 1	-	-	-	-	-
COLTON PUBLIC FINANCING AUTHORITY	-	-	•	-	34,285,000 1
EAST VALLEY WATER DISTRICT	-	-	-	-	7,900,000 2
FONTANA .	•	-	9,000,000 1	•	•
FONTANA PUBLIC FINANCING AUTHORITY	-	-	-	-	40,000,000 1
LOMA LINDA	-	-	23,845,000 2	136,415,000	2 -
MARIANA RANCHOS COUNTY WATER DISTRICT	-	-	<u>-</u>	•	473,674 1
ONTARIO	4,000,000 1	-	-	-	25,170,508 3
ONTARIO INDUSTRIAL DEVELOPMENT AUTHORITY	-	-	•	-	-

LOCATO				COMMERCIAL/ INDUSTRIAL	
ISSUER	EDUCATION		REDEVELOPMENT	DEVELOPMENT	OTHER
SACRAMENTO REGIONAL COUNTY SANITATION DISTRICT	•		-	-	-
SAN JUAN UNIFIED SCHOOL DISTRICT	-		•	-	_
SOUTHGATE RECREATION AND PARK DISTRICT	-		-	•	-
SAN BENITO COUNTY					
HOLLISTER REDEVELOPMENT AGENCY	-		4,720,000	1 -	-
SAN BERNARDINO COUNTY					
ALTA LOMA SCHOOL DISTRICT	3,500,000	1	-	-	-
APPLE VALLEY RECREATION AND PARK DISTRICT	-		•	•	-
BALDY MESA COUNTY WATER DISTRICT	-		•	•	-
BARSTOW	-		•	•	-
BIG BEAR LAKE	-		-	•	-
BIG BEAR MUNICIPAL WATER DISTRICT	-		-	-	-
CHINO	-		=	-	•
CHINO CFD NO 1	-		-	-	
CHINO UNIFIED SCHOOL DISTRICT	34,996,890	2	-	-	-
COLTON CFD NO 88-1	-		-	-	
COLTON JOINT UNIFIED SCHOOL DISTRICT CFD NO 1	12,500,000	1		-	-
COLTON PUBLIC FINANCING AUTHORITY	-		-	-	_
EAST VALLEY WATER DISTRICT	-		-	-	_
FONTANA	•		-	_	_
FONTANA PUBLIC FINANCING AUTHORITY	-		-	_	_
LOMA LINDA	-		_	_	. .
MARIANA RANCHOS COUNTY WATER DISTRICT	-		_	_	
ONTARIO	-		•	•	
ONTARIO INDUSTRIAL DEVELOPMENT AUTHORITY	<u>.</u> .			5,500,000 1	_
				2,200,000	-

ISSUER	INTERIM <u>Finance</u>		SINGLE FAMILY HOUSING		MULTIFAMILY HOUSING		HOSPITALS/ HEALTHCARE	CAPITAL IMPROVEMENTS/ PUBLIC WORKS	
REDLANDS REDEVELOPMENT AGENCY	-		-		-		-	7,030,000	1
REDLANDS UNIFIED SCHOOL DISTRICT	-		-		-		-	•	
RIALTO	-		-		-		-	4,957,123	2
SAN BERNARDINO	-		-		-		39,085,000	1 -	
SAN BERNARDING BUILDING AUTHORITY	-		-		-		-	75,000,000	1
SAN BERNARDING COUNTY	100,000,000	1	39,550,000	1	18,945,000	1	-	-	
SAN BERNARDINO COUNTY INDUSTRIAL DEVELOPMENT									
AUTHORITY	-		_		-		_	-	
SAN BERNARDINO JOINT POWERS FINANCING AUTHORITY	-		-		-		-	10,215,000	1
SAN BERNARDING REDEVELOPMENT AGENCY	-		34,034,745	1	-		-	•	
UPLAND COMMUNITY REDEVELOPMENT AGENCY	-		-		22,175,000	3	-	•	
VICTOR ELEMENTARY SCHOOL DISTRICT	3,400,000	1	-		-		•	-	
VICTORVILLE	-		-		-		-	8,055,000	1
SAN DIEGO COUNTY									
CHULA VISTA	-		-		•		-	7,752,141	1
CHULA VISTA CITY SCHOOL DISTRICT CFD NO 1	-		-		-		_	-	•
CHULA VISTA CITY SCHOOL DISTRICT CFD NO 2	-		-		_		-	-	
CHULA VISTA REDEVELOPMENT AGENCY	-		-		_		-		
EL CAJON	-		-		-		-	725,295	5
ENCINA FINANCING JOINT POWERS AUTHORITY	-		-		-			33,500,000	1
ENCINITAS FIRE PROTECTION DISTRICT (SDALG) 12	1,750,000	1			-				•
ESCONDIDO	-		-		-		_	5,640,000	1
ESCONDIDO COMMUNITY DEVELOPMENT COMMISSION	-		-		_		-	23,800,000	1
ESCONDIDO UNION HIGH SCHOOL DISTRICT (SDALG) 12	3,500,000	1	-		_		-	-	•
ESCONDIDO UNION SCHOOL DISTRICT	-	•	-		_		-	-	
FOOTHILL FIRE PROTECTION DISTRICT (SDALG) 12	1,500,000	1	-		-		-	-	

<u>ISSUER</u>	EDUCATION		REDEVELOPMENT		COMMERCIAL/ INDUSTRIAL DEVELOPMENT		OTHER
REDLANDS REDEVELOPMENT AGENCY	-		-		-		-
REDLANDS UNIFIED SCHOOL DISTRICT	1,814,000	1	-		-		_
RIALTO	-		-		-		-
SAN BERNARDINO	-		-		-		-
SAN BERNARDING BUILDING AUTHORITY	-		-		-		_
SAN BERNARDINO COUNTY	-		-		-		-
SAN BERNARDINO COUNTY INDUSTRIAL DEVELOPMENT							
AUTHORITY	-		-		14,425,000	5	-
SAN BERNARDING JOINT POWERS FINANCING AUTHORITY)	•		15,890,000	1	-		-
SAN BERNARDINO REDEVELOPMENT AGENCY	-		3,080,000	1	•		-
UPLAND COMMUNITY REDEVELOPMENT AGENCY	-		-		-		_
VICTOR ELEMENTARY SCHOOL DISTRICT	-		-				-
VICTORVILLE	-		-		-		-
SAN DIEGO COUNTY							
CHULA VISTA	-		-		-		-
CHULA VISTA CITY SCHOOL DISTRICT CFD NO 1	4,500,000	1	-		-		-
CHULA VISTA CITY SCHOOL DISTRICT CFD NO 2	1,000,000	1	-		-		-
CHULA VISTA REDEVELOPMENT AGENCY	-		5,365,000	1	-		-
EL CAJON.	-		-		•		-
ENCINA FINANCING JOINT POWERS AUTHORITY	-		-		•		-
ENCINITAS FIRE PROTECTION DISTRICT (SDALG) 12	-		-		-		-
ESCONDIDO .	-		-		-		-
ESCONDIDO COMMUNITY DEVELOPMENT COMMISSION	-		-		-		-
ESCONDIDO UNION HIGH SCHOOL DISTRICT (SDALG) 12	-		-		-		-
ESCONDIDO UNION SCHOOL DISTRICT	9,000,000	1	-		-		-
FOOTHILL FIRE PROTECTION DISTRICT (SDALG) 12	-		•		-		-

CALIFORNIA ADVISORY DEBT COMMISSION

ISSUER	INTERIM <u>Finance</u>		SINGLE FAMILY HOUSING	MULTIFAMILY HOUSING	HOSPITALS/ HEALTHCARE	1	CAPITAL IMPROVEMENTS/ PUBLIC WORKS	
GROSSMONT-CUYAMACA COMMUNITY COLLEGE DISTRICT								
(CSBAFC) ¹²	4,970,000	1	-	-	•		-	
IMPERIAL BEACH	-		-	•	=		129,915	1
LA MESA (SDALG) ¹²	3,000,000	1	-	•	•		-	
LOCAL GOVERNMENT FINANCE AUTHORITY								
(ESCONDIDO CDC) 12	-		÷	•	-		23,800,000	1
MIRACOSTA COMMUNITY COLLEGE DISTRICT	5,000,000	1	-	-	-		-	
NORTH CITY WEST SCHOOL FACILITIES FINANCING								
AUTHORITY CFD NO 1	-		-	-	-		_	
NORTH COUNTY FIRE PROTECTION DISTRICT (SDALG) 12	1,750,000	1	•	-	-		_	
OCEANS I DE '	-		•	•	-		5,694,092	1
OCEANSIDE COMMUNITY DEVELOPMENT COMMISSION			• •	-	-		7,910,000	1
PALOMAR POMERADO HOSPITAL DISTRICT	-		-	-	68,150,000	1	•	
POWAY CFD NO 88-1	•		-	-	•		30,000,000	1
POWAY REDEVELOPMENT AGENCY			-	-	-			
POWAY UNIFIED SCHOOL DISTRICT (SDALG) 12	5,000,000	. 1	-	-	• •		-	
RAMONA MUNICIPAL WATER DISTRICT	•		-	-	-		1,202,460	1
RANCHO SANTA FE SCHOOL DISTRICT	-		-	•	-		-	
SAN DIEGO	40,000,000	1	-	4,150,000	1 -		38,043,952	7
SAN DIEGO COUNTY	168,000,000	1	-	-	19,605,000	1	24,432,601	1
SAN DIEGO COUNTY CAPITAL ASSET LEASING								
CORPORTATION	-	•	-		•		20,790,000	1
SAN DIEGO COUNTY REGIONAL TRANSPORTATION							21,111,111	
COMMISSION	_		=	-	-		193,305,000	2
SAN DIEGO COUNTY WATER AUTHORITY	-		-	_	-		140,000,000	1
SAN DIEGO HOUSING AUTHORITY	-		-	6,000,000	1 -		-	•

<u>ISSUER</u>	EDUCATION		REDEVELOPMENT		COMMERCIAL/ INDUSTRIAL DEVELOPMENT	OTHER
GROSSMONT-CUYAMACA COMMUNITY COLLEGE DISTRICT (CSBAFC) 12	<u>-</u>		-		-	_
IMPERIAL BEACH	_		-		-	_
LA MESA (SDALG) ¹²	-		•		_	_
LOCAL GOVERNMENT FINANCE AUTHORITY (ESCONDIDO CDC) 12						
	-		-		-	-
MIRACOSTA COMMUNITY COLLEGE DISTRICT NORTH CITY WEST SCHOOL FACILITIES FINANCING	•		-		-	-
AUTHORITY CFD NO 1	46,265,000	1	-		-	•
NORTH COUNTY FIRE PROTECTION DISTRICT (SDALG) 12	-		-		-	-
OCEANSIDE			-		-	-
OCEANSIDE COMMUNITY DEVELOPMENT COMMISSION	-		-		-	-
PALOMAR POMERADO HOSPITAL DISTRICT	-		•		-	-
POWAY CFD NO 88-1	-		-		-	-
POWAY REDEVELOPMENT AGENCY	-		35,000,000	1	-	-
POWAY UNIFIED SCHOOL DISTRICT (SDALG) 12	-		-		-	-
RAMONA MUNICIPAL WATER DISTRICT	-		-		-	_
RANCHO SANTA FE SCHOOL DISTRICT	375,000	1	•		-	-
SAN DIEGO	-		-		-	_
SAN DIEGO COUNTY	•		-		-	_
SAN DIEGO COUNTY CAPITAL ASSET LEASING CORPORTATION						
	•		-		•	-
SAN DIEGO COUNTY REGIONAL TRANSPORTATION COMMISSION						
SAN DIEGO COUNTY WATER AUTHORITY	-		-		-	•
	-		-		-	-
SAN DIEGO HOUSING AUTHORITY	-		•		-	-

ISSUER	INTERIM <u>FINANCE</u>		SINGLE FAMILY HOUSING	MULTIFAMILY HOUSING	HOSPITALS/ HEALTHCARE	CAPITAL IMPROVEMENTS/ PUBLIC WORKS	
SAN DIEGO METROPOLITAN TRANSIT DEVELOPMENT BOARD							
AUTHORITY	-		-	-	· -	31,240,000	1
SAN DIEGO REGIONAL BUILDING AUTHORITY	-		-		-	43,600,000	1
SAN DIEGO UNIFIED SCHOOL DISTRICT	11,300,000	1	-	-	-	-	
SAN DIEGUITO UNION HIGH SCHOOL DISTRICT (SDALG) 12	3,000,000	1	-	-	-	-	
SAN MARCOS	-		-	-	-	2,385,772	2
SAN MARCOS PUBLIC FACILITIES AUTHORITY	-		-	-	-	116,700,000	2
SAN MIGUEL CONSOLIDATED FIRE PROTECTION DISTRICT (SDALG) 12	1,500,000	1	-	_			
SANTEE SCHOOL DISTRICT	-		_		-	_	
SANTEE SCHOOL DISTRICT (SDALG) 12	3,000,000	1	-	-	•	-	
SOLANA BEACH	-		•		-	216,939	1
SOUTH BAY UNION HIGH SCHOOL DISTRICT (SDALG) 12	4,000,000	1	-	-	-	-	•
SAN FRANCISCO COUNTY		-					
LOCAL GOVERNMENT FINANCE AUTHORITY							
(SAN FRANCISCO RDA) 12	. -		-	-	-	-	
SAN FRANCISCO CITY AND COUNTY	-		-	-		24,000,000	2
SAN FRANCISCO CITY AND COUNTY REDEVELOPMENT						,,	
AGENCY	-		-	39,860,000 1	-	_	
SAN FRANCISCO CITY AND COUNTY REDEVELOPMENT							
FINANCING AUTHORITY	-		•	-	-	-	
SAN FRANCISCO UNIFIED SCHOOL DISTRICT	10,000,000	1	-	•	•	-	
SAN JOAQUEN COUNTY							
MANTECA	-		-	-	18,000,000	1 5,544,894	2
RECLAMATION DISTRICT NO 2042 CFD NO 1989-1	-		-	-	-	5,000,000	1

<u>ISSUER</u>	<u>EDUCATION</u>		REDEVELOPMENT		COMMERCIAL/ INDUSTRIAL DEVELOPMENT	OTHER
SAN DIEGO METROPOLITAN TRANSIT DEVELOPMENT BOARD						
AUTHORITY	-		-		-	-
SAN DIEGO REGIONAL BUILDING AUTHORITY	-		-		-	-
SAN DIEGO UNIFIED SCHOOL DISTRICT	48,545,000	1	-		-	-
SAN DIEGUITO UNION HIGH SCHOOL DISTRICT (SDALG) 12	•		-		-	•
SAN MARCOS	-		-		-	
SAN MARCOS PUBLIC FACILITIES AUTHORITY	-		-		-	-
SAN MIGUEL CONSOLIDATED FIRE PROTECTION DISTRICT (SDALG) 12	<u>-</u>		-		_	_
SANTEE SCHOOL DISTRICT	280,000	1	-		_	_
SANTEE SCHOOL DISTRICT (SDALG) 12	-	•	_		_	_
SOLANA BEACH	-		-		_	_
SOUTH BAY UNION HIGH SCHOOL DISTRICT (SDALG) 12	-		-		• •	-
SAN FRANCISCO COUNTY						
LOCAL GOVERNMENT FINANCE AUTHORITY						
(SAN FRANCISCO RDA) ¹²	-		22,299,217	1	•	
SAN FRANCISCO CITY AND COUNTY	-			•	•	
SAN FRANCISCO CITY AND COUNTY REDEVELOPMENT						
AGENCY	-		-		_	•
SAN FRANCISCO CITY AND COUNTY REDEVELOPMENT						
FINANCING AUTHORITY			39,199,217	2	_	_
SAN FRANCISCO UNIFIED SCHOOL DISTRICT	-		•	-	-	-
SAN JOAQUIN COUNTY						
MANTECA	- '		-		_	•
RECLAMATION DISTRICT NO 2042 CFD NO 1989-1	•		-		_	-

ISSUER	INTERIM <u>FIN</u> ANCE		SINGLE FAMILY HOUSING	MULTIFAMILY HOUSING	HOSPITALS/ HEALTHCARE	CAPITAL IMPROVEMENTS/ PUBLIC WORKS	
RIPON UNIFIED SCHOOL DISTRICT	-		-	-	-	_	
SAN JOAQUIN COUNTY	40,000,000	1	-	-	•	88,794,100	2
STOCKTON	-		-	•	•	3,128,159	
STOCKTON CFD NO 1	-		-	-	•	24,490,000	1
STOCKTON PORT DISTRICT	-		-	-	-	9,500,000	1
TRACY	2,250,000	1	-	-	<i>:</i>	-	
TRACY AREA PUBLIC FACILITIES FINANCING AGENCY							
CFD NO 1987-1	-		-	-	-	-	
SAN LUIS OBISPO COUNTY							
ATASCADERO	-		•	-	-	2,000,000	1
CAMBRIA COMMUNITY SERVICES DISTRICT	-		-	- •	-	3,780,000	2
MORRO BAY	-		-	<u>.</u> ,	-	162,773	1
PASO ROBLES UNION ELEMENTARY SCHOOL DISTRICT	-		-	-	-	-	•
PISMO BEACH	-		-	-	-	587,533	3
SAN LUIS COASTAL UNIFIED SCHOOL DISTRICT	4,100,000	1	-	-	-	-	_
SAN MATED COUNTY							
BURLINGAME ELEMENTARY SCHOOL DISTRICT (CBSAFC) 12	1,500,000	1	-	-	•	-	
COASTSIDE COUNTY WATER DISTRICT	-		.	•	-	5,750,000	1
FOSTER CITY	-		-	•	-	14,667,073	
MENLO PARK ELEMENTARY SCHOOL DISTRICT (CSBAFC) 12	1,210,000	1	•	-	-	-	_
MILLBRAE	•		-	-	•	4,025,000	1
MILLBRAE ELEMENTARY SCHOOL DISTRICT (CSBAFC) 12	2,995,000	1	-	-	•	-	
PENINSULA STREET LIGHT AUTHORITY (BELMONT) 12	-		- '	-	•	251,800	1
PENINSULA STREET LIGHT AUTHORITY (SAN BRUNO) 12	-		-	-	•	99,064	1
PENINSULA STREET LIGHT AUTHORITY (SAN CARLOS) 12	-		-	-	_	300,516	1

ISSUER	EDUCATION		REDEVELOPMENT	COMMERCIAL/ INDUSTRIAL DEVELOPMENT	OTHER
RIPON UNIFIED SCHOOL DISTRICT	2,750,000	1	-	-	-
SAN JOAQUIN COUNTY	-		-	-	-
STOCKTON	-		-	_	-
STOCKTON CFD NO 1	-		-	-	_
STOCKTON PORT DISTRICT	_		•	-	_
TRACY	-		-	-	-
TRACY AREA PUBLIC FACILITIES FINANCING AGENCY					
CFD NO 1987-1	24,500,000	1	-	•	-
SAN LUIS OBISPO COUNTY					
ATASCADERO	-		-	-	-
CAMBRIA COMMUNITY SERVICES DISTRICT	-		_	_	_
MORRO BAY	_		-	_	-
PASO ROBLES UNION ELEMENTARY SCHOOL DISTRICT	5,000,000	1	-	_	-
PISMO BEACH		-	-	-	_
SAN LUIS COASTAL UNIFIED SCHOOL DISTRICT	•		-	-	-
SAN MATEO COUNTY					
BURLINGAME ELEMENTARY SCHOOL DISTRICT (CBSAFC) 12	_		_	_	_
COASTSIDE COUNTY WATER DISTRICT	_		_	_	_
FOSTER CITY -	_			_	_
MENLO PARK ELEMENTARY SCHOOL DISTRICT (CSBAFC) 12	_		•		_
MILLBRAE			_	_	_
MILLBRAE ELEMENTARY SCHOOL DISTRICT (CSBAFC) 12			_	_	
PENINSULA STREET LIGHT AUTHORITY (BELMONT) 12	_		<u>-</u>	_	-
PENINSULA STREET LIGHT AUTHORITY (SAN BRUNO)12	_		_	-	-
PENINSULA STREET LIGHT AUTHORITY (SAN CARLOS) 12	-		-	<u>-</u>	- -

<u>Işsuer</u>	INTERIM FINANCE		SINGLE FAMILY <u>Housing</u>	MULTEFAMELY, Housing	HOSPITALS/ HEALTHCARE	CAPITAL IMPROVEMENTS/ PUBLIC WORKS	
PENINSULA STREET LIGHT AUTHORITY							
(SO SAN FRANCISCO) ¹²	-		-	-	-	537,991	1
REDWOOD CITY ELEMENTARY SCHOOL DISTRICT (CBSAFC) 12	3,775,000	1	-	-	-	<u>-</u>	
SAN BRUNO	•		-	-	-	870,000	1
SAN CARLOS	-		-	-	-	1,150,258	1
SAN MATEO	-		-	-	-	9,300,000	1
SAN MATEO CITY SCHOOL DISTRICT	-		-	-	-		
SAN MATEO CITY SCHOOL DISTRICT (CSBAFC) 12	2,000,000	1	-	-	-	-	
SAN MATEO COUNTY COMMUNITY COLLEGE DISTRICT (CSBAFC) 12	4,970,000	1	_	_		_	
SEQUOIA HOSPITAL DISTRICT	-	,	-	_	21,745,000		
SEQUOIA UNION HIGH SCHOOL DISTRICT (CSBAFC) 12	4,970,000	1	_		21,743,000		
SOUTH SAN FRANCISCO	-	•	_	_	_	070.055	2
SOUTH SAN FRANCISCO UNIFIED SCHOOL DISTRICT					-	939,055	2
(CSBAFC) ¹²	4,970,000	1	-	•	•	-	
WOODSIDE ELEMENTARY SCHOOL DISTRICT (CSBAFC) 12	275,000	1	-	-	-	-	
SANTA BARBARA COUNTY							
GOLETA SANITARY DISTRICT	-		-	=	-	448,051	1
GOLETA UNION SCHOOL DISTRICT (CSBAFC) 12	3,965,000	1	-	_	•	-	
LOCAL GOVERNMENT FINANCE AUTHORITY (SANTA MARIA) 12	-		-	•	-	19,700,000	1
LOMPOC UNIFIED SCHOOL DISTRICT (CSBAFC) 12	3,500,000	1	_	•	-	•	·
MONTECITO SANITARY DISTRICT	• •		-	-	-	3,000,000	1
ORCUTT UNION SCHOOL DISTRICT	2,900,000	2	-	-	• -	-	•
SANTA BARBARA COUNTY			-	-	_	10,665,000	1
SANTA BARBARA SCHOOL DISTRICT	3,000,000	1	-	-	-	-	•
SANTA BARBARA SCHOOL HIGH SCHOOL DISTRICT	5,000,000	1	-	_	_	_	

ISSUER	<u>EDUCATION</u>	REDEVELOPMENT	COMMERCIAL/ INDUSTRIAL DEVELOPMENT	OTHER
PENINSULA STREET LIGHT AUTHORITY				
(SO SAN FRANCISCO) ¹²	-	-	•	-
REDWOOD CITY ELEMENTARY SCHOOL DISTRICT (CBSAFC) 12	-	-	•	<u>.</u>
SAN BRUNO	-	•	•	•
SAN CARLOS	-	-	•	-
SAN MATEO	-	-	-	•
SAN MATEO CITY SCHOOL DISTRICT	3,000,000	1 -	-	-
SAN MATEO CITY SCHOOL DISTRICT (CSBAFC) 12	-	-	-	-
SAN MATED COUNTY COMMUNITY COLLEGE DISTRICT (CSBAFC) ¹²	•	_	_	_
SEQUOTA HOSPITAL DISTRICT	-	_		_
SEQUOIA UNION HIGH SCHOOL DISTRICT (CSBAFC) 12	_	_	_	_
SOUTH SAN FRANCISCO	_			-
SOUTH SAN FRANCISCO UNIFIED SCHOOL DISTRICT (CSBAFC) 12	_	_		-
WOODSIDE ELEMENTARY SCHOOL DISTRICT (CSBAFC) 12	-	•	•	-
SANTA BARBARA COUNTY				
GOLETA SANITARY DISTRICT	-	•	-	-
GOLETA UNION SCHOOL DISTRICT (CSBAFC) 12	-	-	-	-
LOCAL GOVERNMENT FINANCE AUTHORITY (SANTA MARIA) 12	-	-	-	-
LOMPOC UNIFIED SCHOOL DISTRICT (CSBAFC) 12	-	-	•	-
MONTECITO SANITARY DISTRICT	-	-	•	•
ORCUTT UNION SCHOOL DISTRICT	-	-	•	•
SANTA BARBARA COUNTY	•	-	•	-
SANTA BARBARA SCHOOL DISTRICT	-	-	-	<u>.</u>
SANTA BARBARA SCHOOL HIGH SCHOOL DISTRICT	-	•	_	-

ISSUER	INTERIM FINANCE		SINGLE FAMILY HOUSING	MULTIFAMILY HOUSING	HOSPITALS/ HEALTHCARE	CAPITAL IMPROVEMENTS/ PUBLIC WORKS	
SANTA MARIA-BONITA SCHOOL DISTRICT	-		-		-	-	
SANTA YNEZ VALLEY HIGH SCHOOL DISTRICT (CSBAFC) 12	550,000	1	•	•	•	-	
SOLVANG	-		•	-	5,275,000	1 -	
SANTA CLARA COUNTY							
ALUM ROCK ELEMENTARY UNION SCHOOL DISTRICT	-		-	-	-	•	
CUPERTINO	-		-	-	4,500,000	2 5,000,000	1
CUPERTINO UNION SCHOOL DISTRICT	3,500,000	1	-	-	•	· •	
EL CAMINO HOSPITAL DISTRICT	•		-	-	29,920,000	1 -	
FOOTHILL DEANZA COMMUNITY COLLEGE DISTRICT							
(CSBAFC) ¹²	4,970,000	1	-	-	-	-	
FRANKLIN-MCKINLEY ELEMENTARY SCHOOL DISTRICT	3,300,000	1	-	•	-	-	
FREMONT UNION HIGH SCHOOL DISTRICT	4,750,000	1	-	•	-	•	
LAKESIDE UNIFIED SCHOOL DISTRICT (CSBAFC)	110,000	1	-	-	-	-	
LOCAL GOVERNMENT FINANCE AUTHORITY (SANTA CLARA) 12	•		-	•	-	41,955,000	1
LOS ALTOS SCHOOL DISTRICT	1,400,000	1	-	-	-	•	
LOS GATOS-SARATOGA JOINT UNION SCHOOL DISTRICT							
(CSBAFC) ¹²	1,575,000	1	-	-	-	•	
MILPITAS	-		-	-	-	1,609,500	1
MILPITAS UNIFIED SCHOOL DISTRICT	3,700,000	1	•	•	-	- ·	
MORELAND SCHOOL DISTRICT	1,500,000	1	•	-	-	-	
MOUNTAIN VIEW	-		-	-	-	2,165,000	1
MOUNTAIN VIEW-LOS ALTOS UNION HIGH SCHOOL						, ,	
DISTRICT	2,000,000	1	-	-	-	-	
OAK GROVE ELEMENTARY SCHOOL DISTRICT (CSBAFC) 12	4,810,000	1	•	-	-	-	
PALO ALTO	-		-	-	-	6,420,000	1
PALO ALTO UNIFIED SCHOOL DISTRICT	5,000,000	1	-	•	-		

ISSUER	EDUCATION		REDEVELOPMENT	COMMERCIAL/ INDUSTRIAL DEVELOPMENT	OTHER
SANTA MARIA-BONITA SCHOOL DISTRICT	5,000,000	1	-	-	_
SANTA YNEZ VALLEY HIGH SCHOOL DISTRICT (CSBAFC) 12	-		-		_
SOLVANG	-		-	-	-
SANTA CLARA COUNTY					
ALUM ROCK ELEMENTARY UNION SCHOOL DISTRICT	1,625,000	1		_	_
CUPERTINO	-	-	•	_	-
CUPERTINO UNION SCHOOL DISTRICT	-		-	•	_
EL CAMINO HOSPITAL DISTRICT	-		-		-
FOOTHILL DEANZA COMMUNITY COLLEGE DISTRICT (CSBAFC) 12	_		_	_	_
FRANKLIN-MCKINLEY ELEMENTARY SCHOOL DISTRICT	3,585,000	1	-	_	_
FREMONT UNION HIGH SCHOOL DISTRICT	3,303,,000	•		_	_
LAKESIDE UNIFIED SCHOOL DISTRICT (CSBAFC) 12	-			_	_
LOCAL GOVERNMENT FINANCE AUTHORITY (SANTA CLARA) 12	-			, -	
LOS ALTOS SCHOOL DISTRICT	-			_	_
LOS GATOS-SARATOGA JOINT UNION SCHOOL DISTRICT					
(CSBAFC)12	-		-	_	_
MILPITAS	•		-	_	
MILPITAS UNIFIED SCHOOL DISTRICT	_			_	_
MORELAND SCHOOL DISTRICT	_		-	<u> </u>	_
MOUNTAIN VIEW	_		_	_	_
MOUNTAIN VIEW-LOS ALTOS UNION HIGH SCHOOL					
DISTRICT	-		-		_
OAK GROVE ELEMENTARY SCHOOL DISTRICT (CSBAFC) 12	-		-		_
PALO ALTO	•		-	_	-
PALO ALTO UNIFIED SCHOOL DISTRICT	-		•	-	-

ISSUER	INTERIM FINANCE		SINGLE FAMILY HOUSING	MULTIFAMILY HOUSING	HOSPITALS/ HEALTHCARE	CAPITAL IMPROVEMENTS/ PUBLIC WORKS	
SAN JOSE	-			-	_	13,800,000	1
SAN JOSE REDEVELOPMENT AGENCY	_		_	•	=	13,000,000	•
SAN JOSE/EVERGREEN COMMUNITY COLLEGE DISTRICT	-		•	•	_	_	
SANTA CLARA	-		•	-	_	3,350,000	1
SANTA CLARA COUNTY	34,000,000	1	-	-	_	.31,505,000	1
SANTA CLARA REDEVELOPMENT AGENCY	-			-	_	.51,505,000	•
SARATOGA UNIFIED SCHOOL DISTRICT	1,100,000	1	-	•	-	-	
SUNNYVALE	-		•	-	-	2,710,000	1
SANTA CRUZ COUNTY							
SANTA CRUZ COUNTY	30,000,000	1	•	-	-	-	
SANTA CRUZ COUNTY REDEVELOPMENT AGENCY	-		-		-	-	
SANTA CRUZ METROPOLITAN TRANSIT DISTRICT	2,550,000	1	-	-	-	-	
SCOTTS VALLEY	-		•	•	-	-	
SOQUEL CREEK WATER DISTRICT	-		•	-	-	3,500,000	1
SHASTA COUNTY							
ANDERSON UNION HIGH SCHOOL DISTRICT EDUCATIONAL							
FACILITIES CORPORATION	-		_	•	-	•	
REDDING	-		_	•	_	60,882,397	4
REDDING JOINT POWERS FINANCING AUTHORITY	-		•	-	-	23,770,000	1
REDDING REDEVELOPMENT AGENCY	-		-	-	-	23,110,000	'
SHASTA COUNTY	-		_	-	-	242,840	2
SHASTA COUNTY (CSAC) 12	4,000,000	1	_	-	-	242,040	د
. SHASTA DAM AREA PUBLIC UTILITY DISTRICT	•	•	•	-	-	64,932	1

<u>ISSUER</u>	<u>EDUCATION</u>		REDEVELOPMENT		COMMERCIAL/ INDUSTRIAL DEVELOPMENT		OTHER
SAN JOSE	-		-		-		-
SAN JOSE REDEVELOPMENT AGENCY	-		45,000,000	1	-		-
SAN JOSE/EVERGREEN COMMUNITY COLLEGE DISTRICT	5,000,000	1	-		-		-
SANTA CLARA	-		•		-		-
SANTA CLARA COUNTY	-		-		-		-
SANTA CLARA REDEVELOPMENT AGENCY	-		42,000,000	1	-		-
SARATOGA UNIFIED SCHOOL DISTRICT	-		-		•		-
SUNNYVALE	-		-		-		-
SANTA CRUZ COUNTY							
SANTA CRUZ COUNTY	-		•		-		-
SANTA CRUZ COUNTY REDEVELOPMENT AGENCY	-		2,975,000	1	-		-
SANTA CRUZ METROPOLITAN TRANSIT DISTRICT	•		-		•		-
SCOTTS VALLEY	-		-		9,450,000 2	2	
SOQUEL CREEK WATER DISTRICT	-		-		•		-
SHASTA COUNTY							
ANDERSON UNION HIGH SCHOOL DISTRICT EDUCATIONAL							
FACILITIES CORPORATION	6,785,000	1	-		-		
REDDING	-		-		-		-
REDDING JOINT POWERS FINANCING AUTHORITY	-		-		-		-
REDDING REDEVELOPMENT AGENCY	-		4,790,000	1	-		-
SHASTA COUNTY	-		•		-		-
SHASTA COUNTY (CSAC) 12	-		_		-		_
SHASTA DAM AREA PUBLIC UTILITY DISTRICT	-		-		-		-

ISSUER	INTERIM FINANCE		SINGLE FAMILY HOUSING	MULTIFAMILY HOUSING	HOSPITALS/ HEALTHCARE	C/ IMPROVEME PUBLIC		
SIERRA COUNTY	252.000	_						
SIERRA COUNTY (CSAC) 12	850,000	1	•	-	-	•		
SISKIYOU COUNTY								
DUNSMUIR	-		-	•	_	1 01	5,000	1
MOUNT SHASTA	-		•		8,135,000	1 -	3,000	•
SISKIYOU COUNTY (CSAC) ¹²	3,650,000	1	•	•	-	-		
SOLANO COUNTY								
BENICIA	-		-	-	-	12 70	0,000	2
FAIRFIELD	-		-		-		6,000	1
FAIRFIELD PUBLIC FINANCING AUTHORITY	-		•	-	-	, -	0,000	•
INTERCOMMUNITY HOSPITAL FINANCING AUTHORITY	-		-	•	41,750,000	1 -		
RIO VISTA	-		-		•		0,000	1
SOLANO COUNTY	11,000,000	1	-	•	•		0,000	1
VACAVILLE	•		-	•	•		2,628	2
VALLEJO	-		-	-	-		0,000	1
VALLEJO REDEVELOPMENT AGENCY	•		-	-	-	-	•	
SONOMA COUNTY								
ANALY UNION HIGH SCHOOL DISTRICT (CSBAFC) 12	1,035,000	1	=	-	_	_		
CINNABAR ELEMENTARY SCHOOL DISTRICT (CSBAFC) 12	100,000	1	-	•	•	_		
COTATI	-		-		-	67	3,898	1
COTATI COMMUNITY REDEVELOPMENT AGENCY	-		-	•	-	-	-,	•
COTATI-ROHNERT PARK UNIFIED SCHOOL DISTRICT	2,100,000	1	•	-	_	-		
GRAVENSTEIN ELEMENTARY SCHOOL DISTRICT (CSBAFC) 12	720,000	1	-	-	-	-		
HARMONY UNION SCHOOL DISTRICT (CSBAFC) 12	215,000	1	-	- ,	-	-		
HEALDSBURG UNION HIGH SCHOOL DISTRICT	1,500,000	1	-	-	-	-		
HEALDSBURG UNION SCHOOL DISTRICT	1,000,000	1	_	_	-	-		

			COMMERCIAL/ INDUSTRIAL	
<u>ISSUER</u>	EDUCATION	REDEVELOPMENT	DEVELOPMENT	OTHER
SIERRA COUNTY SIERRA COUNTY (CSAC) 12		-	-	-
S1SKIYOU COUNTY				
DUNSMUIR	-	-	-	-
MOUNT SHASTA	-	-	-	-
SISKIYOU COUNTY (CSAC) ¹²	-	-	-	-
SOLANO COUNTY				
BENICIA	-	•	•	-
FAIRFIELD	-	•	•	-
FAIRFIELD PUBLIC FINANCING AUTHORITY	•	50,945,000 1	-	-
INTERCOMMUNITY HOSPITAL FINANCING AUTHORITY	•	•	-	-
RIO VISTA	-	- ·	-	-
SOLANO COUNTY	-	-	-	-
VACAVILLE	-	-	-	-
VALLEJO	•	-	-	•
VALLEJO REDEVELOPMENT AGENCY	-	2,485,000 1	-	•
SONOMA COUNTY				
ANALY UNION HIGH SCHOOL DISTRICT (CSBAFC) 12	-	•	-	-
CINNABAR ELEMENTARY SCHOOL DISTRICT (CSBAFC) 12	•	•	•	-
COTATI	•		•	-
COTATI COMMUNITY REDEVELOPMENT AGENCY	-	2,500,000 1	•	-
COTATI-ROHNERT PARK UNIFIED SCHOOL DISTRICT	-		•	-
GRAVENSTEIN ELEMENTARY SCHOOL DISTRICT (CSBAFC) 12	-	-	-	-
HARMONY UNION SCHOOL DISTRICT (CSBAFC) 12	-	•	-	-
HEALDSBURG UNION HIGH SCHOOL DISTRICT	-	-	-	
HEALDSBURG UNION SCHOOL DISTRICT	-	-	-	

ISSUER	INTERIM <u>FINANCE</u>		SINGLE FAMILY <u>Housing</u>	MULTIFAMILY HOUSING	HOSPITALS/ HEALTHCARE	CAPITAL IMPROVEMENTS/ PUBLIC WORKS	
HORICON ELEMENTARY SCHOOL DISTRICT (CSBAFC)	110,000	· 1	•	•	_	_	
KENWOOD ELEMENTARY SCHOOL DISTRICT (CSBAFC) 12	155,000	1	•	•	_	_	
LIBERTY ELEMENTARY SCHOOL DISTRICT (CSBAFC) 12	40,000	1	-	•	-	_	
OAK GROVE UNION ELEMENTARY SCHOOL DISTRICT							
(CSBAFC) ¹²	290,000	1	-	-	_		
OLD ADOBE UNION SCHOOL DISTRICT (CSBAFC) 12	655,000	1		-	-	•	
PETALUMA	•		•	•		4,750,000	2
RINCON VALLEY UNION ELEMENTARY SCHOOL DISTRICT						47.30,000	•
(CSBAFC) ¹²	1,595,000	1	•	-		-	
SANTA ROSA			•	7,250,000 1	-	31,845,000	3
SANTA ROSA HIGH SCHOOL AND SANTA ROSA SCHOOL				,,,		21,043,000	•
DISTRICTS	5,000,000	1	-	•	-	-	
SEBASTOPOL	-		-	•	-	4,010,000	1
SEBASTOPOL UNION ELEMENTARY SCHOOL DISTRICT						.,,	•
(CSBAFC) 12	870,000	1	-	•	-	-	
SONOMA COUNTY	18,500,000	1	-	•	-	4,503,765	1
SONOMA COUNTY BOARD OF EDUCATION (CSBAFC) 12	4,470,000	1	-	•	-	-	•
SONOMA VALLEY UNIFIED SCHOOL DISTRICT	1,450,000	1	-	•	-	-	
WILLMAR UNION ELEMENTARY SCHOOL DISTRICT (CSBAFC) 12	175.000	1	-	•	-	-	
WINDSOR ELEMENTARY SCHOOL DISTRICT (CSBAFC) 12	470,000	1	-	-	-	-	
STANISLAUS_COUNTY							
HUGHSON UNION HIGH SCHOOL DISTRICT	-		-	•	-	_	
MODESTO	-		-	-	-	2,389,101	2
OAKDALE	-		-	-	-	912,211	1
OAKDALE PUBLIC FINANCING AUTHORITY	-		-	•	_	-	•

1 SSUER	EDUCATION	REDEVELOPMENT	COMMERCIAL/ INDUSTRIAL	OTUED
1550ER	EDUCATION	KEDEVELOPMENT	DEVELOPMENT	OTHER
HORICON ELEMENTARY SCHOOL DISTRICT (CSBAFC) 12	-	•	-	-
KENWOOD ELEMENTARY SCHOOL DISTRICT (CSBAFC)	-	•	-	
LIBERTY ELEMENTARY SCHOOL DISTRICT (CSBAFC) 12	-	-	•	-
OAK GROVE UNION ELEMENTARY SCHOOL DISTRICT				
(CSBAFC) ¹²		-	-	-
OLD ADOBE UNION SCHOOL DISTRICT (CSBAFC) 12		-	-	-
PETALUMA	-	•	-	-
RINCON VALLEY UNION ELEMENTARY SCHOOL DISTRICT				
(CSBAFC) ¹²	•	•	-	•
SANTA ROSA	-	•	-	•
SANTA ROSA HIGH SCHOOL AND SANTA ROSA SCHOOL				
DISTRICTS	-	•	-	-
SEBASTOPOL	-	-	-	-
SEBASTOPOL UNION ELEMENTARY SCHOOL DISTRICT				
(CSBAFC) ¹²	-	-	-	-
SONOMA COUNTY	-	-	-	_
SONOMA COUNTY BOARD OF EDUCATION (CSBAFC) 12	-	-	-	_
SONOMA VALLEY UNIFIED SCHOOL DISTRICT	-	-	-	-
WILLMAR UNION ELEMENTARY SCHOOL DISTRICT (CSBAFC) 12	-	÷	•	-
WINDSOR ELEMENTARY SCHOOL DISTRICT (CSBAFC) 12	-	•	-	
CTANASIANO GOVERN				
STANISLAUS COUNTY		_		
HUGHSON UNION HIGH SCHOOL DISTRICT	1,200,000	1 -	•	•
MODESTO	-	-	-	-
OAKDALE	-	-	-	-
OAKDALE PUBLIC FINANCING AUTHORITY	-	3,400,000 1	-	-

<u>ISSUER</u>	INTERIM FINANCE		SINGLE FAMILY HOUSING	MULTIFAMILY HOUSING	HOSPITALS/ HEALTHCARE	CAPITAL IMPROVEMENTS/ PUBLIC WORKS	
SALIDA AREA PUBLIC FACILITIES FINANCING AGENCY							
CFD NO 1988-1	-		-		-	11,175,000	1
STANISLAUS COUNTY	-		-	-	-	70,000,000	1
STANISLAUS UNION SCHOOL DISTRICT	-		-	-	-	-	
SUTTER COUNTY							
YUBA CITY	-		-	-	•	5,000,000	1
YUBA CITY UNIFIED SCHOOL DISTRICT (CSBAFC) 12	3,155,000	1	-	-	-	•	
TEHAMA COUNTY							
TEHAMA COUNTY	3,600,000	1	-	-	<u>.</u>	-	
TRENITY COUNTY							
TRINITY COUNTY (CSAC) 12	2,750,000	1	-	-	-	-	
TRINITY COUNTY PUBLIC UTILITIES DISTRICT	-		-	-	-	500,000	1
TULARE COUNTY	•						
DINUBA REDEVELOPMENT AGENCY			-	-	•	-	
LINDSAY UNIFIED SCHOOL DISTRICT (CSBAFC) 12	1,000,000	1	-	-	-	-	
PORTERVILLE INDUSTRIAL DEVELOPMENT AUTHORITY	•		-	•	•	-	
TULARE COUNTY	6,400,000	1	-	-	-	900,000	1
VISALIA UNIFIED SCHOOL DISTRICT	-		-	-	•	-	
TUOLUMNE COUNTY							
TUOLUMNE COUNTY (CSAC) 12	3,100,000	1	-	-	-	•	

<u>ISSUER</u>	EDUCATION		REDEVELOPMENT		COMMERCIAL/ INDUSTRIAL DEVELOPMENT		<u>ÖTHER</u>
SALIDA AREA PUBLIC FACILITIES FINANCING AGENCY							
CFD NO 1988-1	-		-		-		-
STANISLAUS COUNTY	-		-		-		-
STANISLAUS UNION SCHOOL DISTRICT	4,000,000	1	-		•		-
SUTTER COUNTY							
YUBA CITY .	-		-		-		-
YUBA CITY UNIFIED SCHOOL DISTRICT (CSBAFC) 12	-		-		-		-
TEHAMA COUNTY							
TEHAMA COUNTY	-		•		-		-
TRINITY COUNTY							
TRINITY COUNTY (CSAC) 12	•		-		-		-
TRINITY COUNTY PUBLIC UTILITIES DISTRICT	-		-		-		-
TULARE COUNTY							,
DINUBA REDEVELOPMENT AGENCY			2,100,000	1	-		•
LINDSAY UNIFIED SCHOOL DISTRICT (CSBAFC) 12	-		-,,		-		
PORTERVILLE INDUSTRIAL DEVELOPMENT AUTHORITY	-		-		5,500,000	1	_
TULARE COUNTY	-		-		-	-	_
VISALIA UNIFIED SCHOOL DISTRICT	2,070,000	1	-		-		-
TUOLUMNE COUNTY							
TUOLUMNE COUNTY (CSAC) 12	•		•		-		•

<u>ISSUER</u>	INTERIM <u>Finance</u>		SINGLE FAMILY Housing	MULTIFAMILY HOUSING		HOSPITALS/	-	CAPITAL IMPROVEMENTS/ PUBLIC WORKS	**
VENTURA COUNTY									
CAMARILLO	-		•	16,500,000	1	6,800,000	1	1,325,000	1
CONEJO VALLEY UNIFIED SCHOOL DISTRICT	5,000,000	1	•	-		-		-	
FILLMORE	-		•	-		-		3,475,000	1
FILLMORE UNIFIED SCHOOL DISTRICT	-		•	-		-		· ·	
MOORPARK UNIFIED SCHOOL DISTRICT	1,600,000	1	•	-		-		-	
OJAI UNIFIED SCHOOL DISTRICT	1,200,000	1	-	-		-		-	
OXNARD REDEVELOPMENT AGENCY	-		-	-		-		-	
OXNARD UNION HIGH SCHOOL DISTRICT	•		•			-		-	
PLEASANT VALLEY SCHOOL DISTRICT	2,000,000	1	-	-		-		-	
SAN BUENAVENTURA	-		-	16,000,000	1	-		-	
SANTA PAULA SCHOOL DISTRICT	1,200,000	1	-	•		-		-	•
SIMI VALLEY	-		15,000,000 1	25,000,000	1	-		-	
SIMI VALLEY UNIFIED SCHOOL DISTRICT	•		-	-		-		-	
THOUSAND OAKS	-		-	•		-		1,657,574	1
THOUSAND OAKS REDEVELOPMENT AGENCY	-		•	22,000,000	1	-		-	
TRIUNFO COUNTY SANITATION DISTRICT	•		•	-		-		5,000,000	1
VENTURA COUNTY	50,000,000	1	•	-		-		-	
VENTURA COUNTY COMMUNITY COLLEGE DISTRICT	4,750,000	1	•	-		-		-	
VENTURA REGIONAL COUNTY SANITATION DISTRICT	-		-	-		-		4,850,000	1
VENTURA UNIFIED SCHOOL DISTRICT	5,000,000	1	-	•		•		-	
YOLO COUNTY						•			
WEST SACRAMENTO	-		-	-		-		1,945,000	1
WOODLAND	-		-	5,320,000	1	-		3,250,000	1
YOLO COUNTY	5,000,000	1	-			-		-	•
YOLO COUNTY BOARD OF EDUCATION (CSBAFC) 12	1,000,000	1	•	•		-		-	

<u>1SSUER</u>	<u>EDUCATION</u>		REDEVELOPMENT		COMMERCIAL/ INDUSTRIAL DEVELOPMENT		OTHER
VENTURA COUNTY							
CAMARILLO	•		-		-	-	
CONEJO VALLEY UNIFIED SCHOOL DISTRICT	-		-		-	-	
FILLMORE	-		-		-	-	
FILLMORE UNIFIED SCHOOL DISTRICT	1,000,000	1	-		-	-	
MOORPARK UNIFIED SCHOOL DISTRICT	-		-		-	-	
OJAI UNIFIED SCHOOL DISTRICT	=		-		-	-	
OXNARD REDEVELOPMENT AGENCY	-		10,400,000	1	-	-	
OXNARD UNION HIGH SCHOOL DISTRICT	14,500,000	2	-		-	-	
PLEASANT VALLEY SCHOOL DISTRICT	•		-		•	-	
SAN BUENAVENTURA	•		-		-	-	
SANTA PAULA SCHOOL DISTRICT	-		•		-	-	
SIMI VALLEY	-		-		-	-	
SIMI VALLEY UNIFIED SCHOOL DISTRICT	10,000,000	1	•		-	-	
THOUSAND OAKS	-		-		-	-	
THOUSAND OAKS REDEVELOPMENT AGENCY	-		-		-	_	
TRIUNFO COUNTY SANITATION DISTRICT	- •		-		-	-	
VENTURA COUNTY	-		-		-	_	
VENTURA COUNTY COMMUNITY COLLEGE DISTRICT	-		-		-	_	
VENTURA REGIONAL COUNTY SANITATION DISTRICT	-		-		-	-	
VENTURA UNIFIED SCHOOL DISTRICT	•		-		-	-	
•							
YOLD COUNTY							
WEST SACRAMENTO	-		-		-	-	
WOODLAND	-		-		-	-	
YOLO COUNTY	-		-		•	-	
YOLO COUNTY BOARD OF EDUCATION (CSBAFC) 12	-		-		•	-	

ISSUER	INTERIM FINANCE		SINGLE FAMILY HOUSING	MULTIFAMILY HOUSING	HOSPITALS/ HEALTHCARE	CAPITAL IMPROVEMENTS/PUBLIC_WORKS	
YUBA COUNTY							
MARYSVILLE JOINT UNIFIED SCHOOL DISTRICT	-		-	•	•		
MARYSVILLE JOINT UNIFIED SCHOOL DISTRICT (CSBAFC) 12	4,795,000	1	-	•	-	•	
YUBA COUNTY ,	5,000,000	1	-	•	-	-	
MULTIPLE COUNTIES 11							
ABAG FINANCE CORPORATION (ALAMEDA, NEWARK,							
ROCKLIN, WATSONVILLE) 12	-		_	-	_	9,400,000 1	
ALAMEDA-CONTRA COSTA TRANSIT DISTRICT	5,175,000	1.	-	-	-	28,315,000 1	
ALAN HANCOCK COMMUNITY COLLEGE DISTRICT (CSBAFC) 12	3,500,000	1	-	-		-	
BUTTE COMMUNITY COLLEGE DISTRICT	3,125,000	1	-	-	-	_	
CALIFORNIA SCHOOL BOARDS ASSOCIATION FINANCE							
CORPORATION (FRUITVALE SD, HAYWARD USD,							
KINGSBURG JUHSD, SUMMERVILLE UHSD, TWAIN HARTE-							
LONG BARN USD, WILLITS USD) ¹²	-		-	• ·	•	-	
CALIFORNIA SCHOOL BOARDS ASSOCIATION FINANCE							
CORPORATION (COACHELLA VALLEY USD, NAPA CO							
OFFICE OF EDUCATION, NUVIEW USD) 12	-		-	-	-	-	
CALIFORNIA SPECIAL DISTRICTS ASSOCIATION FINANCE							
CORPORATION (TURLOCK IRRIGATION DIST) 12	-		-	•	•	22,180,000 1	
CALIFORNIA SPECIAL DISTRICTS ASSOCIATION FINANCE							
CORPORATION (AMADOR CO WD, ARCADE CREEK RPD,							
AUBURN AREA RPD, BIG BEAR CITY CSD, CALIFORNIA							
PINES CSD, HEBER PUD, IDYLLWILD WD, PLEASANT							
HILL RPD, VICTORVILLE RPD) ¹²	-		-	•	-	8,195,000 1	
man may tearmined may			-	•	•	0,177,000 T	

				COMMERCIAL/	
				INDUSTRIAL	
ISSUER	EDUCATION		REDEVELOPMENT	DEVELOPMENT	OTHER
YUBA COUNTY					
MARYSVILLE JOINT UNIFIED SCHOOL DISTRICT	160,800	1	_	-	-
MARYSVILLE JOINT UNIFIED SCHOOL DISTRICT (CSBAFC) 12	-	•	_	-	-
YUBA COUNTY	-		-	-	-
11					
MULTIPLE COUNTIES 11					
ABAG FINANCE CORPORATION (ALAMEDA, NEWARK,					
ROCKLIN, WATSONVILLE) 12	•		•	•	-
ALAMEDA-CONTRA COSTA TRANSIT DISTRICT	-		•	•	-
ALAN HANCOCK COMMUNITY COLLEGE DISTRICT (CSBAFC) 12	-		-	-	-
BUTTE COMMUNITY COLLEGE DISTRICT	-		-	-	-
CALIFORNIA SCHOOL BOARDS ASSOCIATION FINANCE					
CORPORATION (FRUITVALE SD. HAYWARD USD.					
KINGSBURG JUHSD, SUMMERVILLE UHSD, TWAIN HARTE-					
LONG BARN USD, WILLITS USD) 12	3,290,000	1	-	•	_
CALIFORNIA SCHOOL BOARDS ASSOCIATION FINANCE	-,,	-			
CORPORATION (COACHELLA VALLEY USD, NAPA CO					
OFFICE OF EDUCATION, NUVIEW USD) 12	2,560,000	1	-	<u>_</u>	_
CALIFORNIA SPECIAL DISTRICTS ASSOCIATION FINANCE	2,500,000	•			
CORPORATION (TURLOCK IRRIGATION DIST) 12	-		-	_	_
CALIFORNIA SPECIAL DISTRICTS ASSOCIATION FINANCE					
CORPORATION (AMADOR CO WD. ARCADE CREEK RPD.					
AUBURN AREA RPD, BIG BEAR CITY CSD, CALIFORNIA					
•					
PINES CSD, HEBER PUD, IDYLLWILD WD, PLEASANT HILL RPD, VICTORVILLE RPD) 12			1		
MILL KAD' AICIOKAITTE KAD) .	-		-	•	•

ISSUER	INTERIM <u>FINANCE</u>		SINGLE FAMILY HOUSING	MULTIFAMILY HOUSING	HOSPITALS/ HEALTHCARE	CAPITAL IMPROVEMENTS/ PUBLIC WORKS	
CALIFORNIA SPECIAL DISTRICTS ASSOCIATON FINANCE							
CORPORATION (CAPISTRANO BEACH SAND, CLOVIS CD,							
ELSINORE WD, INDIAN WELLS WD, SANTA CRUZ PD,							
WEAVERVILLE SAND, YORBA LINDA WD) 12	. •		•	-	-	8,875,000	1
CALIFORNIA STATEWIDE COMMUNITIES DEVELOPMENT							
AUTHORITY	•		-	•	-	-	
COACHELLA VALLEY WATER DISTRICT	-		-	-	-	681,698	1
DELANO JOINT UNION HIGH SCHOOL DISTRICT	3,300,000	1	•	-	-	-	
DESERT COMMUNITY COLLEGE DISTRICT	3,000,000	1	•	-	-	-	
DUBLIN JOINT UNIFIED SCHOOL DISTRICT	-		-	=	-	-	
EAST BAY REGIONAL PARK DISTRICT	-		-	-	-	45,000,000	1
FEATHER RIVER COMMUNITY COLLEGE DISTRICT (CSBAFC) 12	790,000	1	-	-	-	-	
FULLERION UNION HIGH SCHOOL DISTRICT	5,000,000	1	-	-	-		
GALT JOINT UNION ELEMENTARY SCHOOL DISTRICT	-		-	-	-	-	
GALT JOINT UNION HIGH SCHOOL DISTRICT	-		•	-	-	-	
GAVILAN JOINT COMMUNITY COLLEGE DISTRICT	-		•	-	-	-	
GRANT JOINT UNION HIGH SCHOOL DISTRICT	-		•	-	-	-	
HARTNELL COMMUNITY COLLEGE DISTRICT (CSBAFC) 12	4,000,000	1	•	-	=	-	
JURUPA UNIFIED SCHOOL DISTRICT (CSBAFC) 12	4,970,000	1	-	•	-	-	
KERN COMMUNITY COLLEGE DISTRICT	5,000,000	1	-	-	•	-	
KIRKWOOD MEADOWS PUBLIC UTILITY DISTRICT	-		=	-	-	2,324,566	1
LIVERMORE VALLEY JOINT UNIFIED SCHOOL DISTRICT	3,800,000	1	-	-	-	•	
LOMA PRIETA JOINT UNION SCHOOL DISTRICT (CSBAFC) 12	565,000	1	-	-	-	_	
M-S-R PUBLIC POWER AGENCY	•		-	-	-	86,000,000	1
MAYERS MEMORIAL HOSPITAL DISTRICT	-		-	•	7,685,000	1 -	
METROPOLITAN WATER DISTRICT OF SOUTHERN					•		
CALIFORNIA	-		-	•	-	215,000,000	1

				COMMERCIAL/	
				INDUSTRIAL	
ISSUER	EDUCATION		REDEVELOPMENT	DEVELOPMENT	OTHER
CALLEDDULA COCOLAL DISTORDE ASSOCIATOR CHILDREN					
CALIFORNIA SPECIAL DISTRICTS ASSOCIATON FINANCE					
CORPORATION (CAPISTRANO BEACH SAND, CLOVIS CD,					
ELSINORE WD, INDIAN WELLS WD, SANTA CRUZ PD,					
WEAVERVILLE SAND, YORBA LINDA WD) 12	-		•	•	-
CALIFORNIA STATEWIDE COMMUNITIES DEVELOPMENT					
AUTHORITY	-		•	60,750,000 21	-
COACHELLA VALLEY WATER DISTRICT	-		-	-	-
DELANO JOINT UNION HIGH SCHOOL DISTRICT	-		-	-	-
DESERT COMMUNITY COLLEGE DISTRICT	-		-	-	-
DUBLIN JOINT UNIFIED SCHOOL DISTRICT	2,250,000	1	•	-	-
EAST BAY REGIONAL PARK DISTRICT	-		•	•	-
FEATHER RIVER COMMUNITY COLLEGE DISTRICT (ESBAFC)	-		•	•	-
FULLERTON UNION HIGH SCHOOL DISTRICT	-		•	•	-
GALT JOINT UNION ELEMENTARY SCHOOL DISTRICT	134,741	1	•	-	-
GALT JOINT UNION HIGH SCHOOL DISTRICT	136,211	1	•	-	-
GAVILAN JOINT COMMUNITY COLLEGE DISTRICT	2,610,000	1	•	-	-
GRANT JOINT UNION HIGH SCHOOL DISTRICT	9,525,000	1	•	-	-
HARTNELL COMMUNITY COLLEGE DISTRICT (CSBAFC) 12	-		-	-	-
JURUPA UNIFIED SCHOOL DISTRICT (ESBAFE) 12	•		•	-	-
KERN COMMUNITY COLLEGE DISTRICT	-		-	•	-
KIRKWOOD MEADOWS PUBLIC UTILITY DISTRICT	-		-	•	-
LIVERMORE VALLEY JOINT UNIFIED SCHOOL DISTRICT	-		-	•	-
LOMA PRIETA JOINT UNION SCHOOL DISTRICT (CSBAFC) 12	-		-	-	-
M-S-R PUBLIC POWER AGENCY	•		•	-	-
MAYERS MEMORIAL HOSPITAL DISTRICT	•		•	-	-
METROPOLITAN WATER DISTRICT OF SOUTHERN					
CALIFORNIA	-		•	-	-

ISSUER	INTERIM FINANCE		SINGLE FAMILY HOUSING		MULTIFAMILY HOUSING	HOSPITALS/ HEALTHCARE	CAPITAL [MPROVEMENTS/ PUBLIC WORKS	
MODESTO IRRIGATION DISTRICT	•		-		-	-	40,000,000	2
MONTEREY BAY UNIFIED AIR POLLUTION CONTROL								_
DISTRICT	-		-		-	-	4,305,000	1
NAPA VALLEY COMMUNITY COLLEGE DISTRICT	1,700,000	1	-		-			
NEVADA IRRIGATION DISTRICT .	-		-		-	-	8,300,000	1
NORTH KERN VOCATIONAL TRAINING CENTER AUTHORITY	•		-		-	-		
NORTHERN CALIFORNIA POWER AGENCY	-		-		-	-	84,702,583	2
PAJARO VALLEY UNIFIED SCHOOL DISTRICT (CSBAFC) 12	4,970,000	1	-		-	-	-	
PANOCHE WATER DISTRICT	•		-		-	-	4,660,000	1
PIERCE JOINT UNIFIED SCHOOL DISTRICT (CSBAFC) 12	580,000	1	-		-	•	-	
RIVERSIDE COMMUNITY COLLEGE DISTRICT	4,000,000	1	-		-	-	-	
SAN GABRIEL VALLEY SCHOOLS FINANCING AUTHORITY	-		-		-	-	•	
SAN LUIS OBISPO COUNTY COMMUNITY COLLEGE DISTRICT	2,850,000	1	-		-	-	-	
SANTA MARIA JOINT HIGH SCHOOL DISTRICT (CSBAFC) 12	2,730,000	1	-		-	-		
SIERRA JOINT COMMUNITY COLLEGE DISTRICT	2,000,000	1	-		-	-	-	
SIERRA JOINT UNION HIGH SCHOOL DISTRICT (CSBAFC)	1,405,000	1	-		-	-	-	
SOUTH COAST AIR QUALITY MANAGEMENT DISTRICT	-		-		-	•	60,000,000	1
SOUTHERN CALIFORNIA HOME FINANCING AUTHORITY	-		52,875,000	1	-	•	• •	
SOUTHERN CALIFORNIA PUBLIC POWER AUTHORITY	-		-		-	•	942,755,000	2
TRANSMISSION AGENCY OF NORTHERN CALIFORNIA	-		-		-	-	60,000,000	1
TURLOCK IRRIGATION DISTRICT	•		-		-	-	748,835	15
WOODLAND JOINT UNIFIED SCHOOL DISTRICT (CSBAFC) 12	4,230,000	1	•		-	-		
YOSEMITE COMMUNITY COLLEGE DISTRICT	4,500,000	1	-		-	•	-	
YUBA COMMUNITY COLLEGE DISTRICT	3,500,000	1	-		-	•	•	
TOTAL	3,097,065,000	253	245,144,745	9	814,770,000 5	2 858,566,298 30	7,812,276,468	451

TABLE A-15 SUMMARY OF 1989 LOCAL DEBT FINANCINGS BY PURPOSE OF THE FINANCING (AGGREGATE \$ AMOUNT ISSUED AND NUMBER OF ISSUES¹)

ISSUER	<u>EDUCATION</u>	REDEVELOPMENT	COMMERCIAL/ INDUSTRIAL DEVELOPMENT	OTHER
MODESTO IRRIGATION DISTRICT	-	<u>-</u>	· -	-
MONTEREY BAY UNIFIED AIR POLLUTION CONTROL				
DISTRICT	-	-	•	_
NAPA VALLEY COMMUNITY COLLEGE DISTRICT	-		•	_
NEVADA IRRIGATION DISTRICT	-	-	_	-
NORTH KERN VOCATIONAL TRAINING CENTER AUTHORITY	1,140,000	1 -	-	•
NORTHERN CALIFORNIA POWER AGENCY		-	-	•
PAJARO VALLEY UNIFIED SCHOOL DISTRICT (CSBAFC) 12	-	-	-	-
PANOCHE WATER DISTRICT	-	-	•	-
PIERCE JOINT UNIFIED SCHOOL DISTRICT (ESBAFC) 12	-	-	•	-
RIVERSIDE COMMUNITY COLLEGE DISTRICT	6,820,000	1 -	-	-
SAN GABRIEL VALLEY SCHOOLS FINANCING AUTHORITY	17,790,000	2 -	-	-
SAN LUIS OBISPO COUNTY COMMUNITY COLLEGE DISTRICT	-	-	-	-
SANTA MARIA JOINT HIGH SCHOOL DISTRICT (CSBAFC) 12	-	•	-	•
SIERRA JOINT COMMUNITY COLLEGE DISTRICT	-	-	-	-
SIERRA JOINT UNION HIGH SCHOOL DISTRICT (CSBAFC) 12	-	•	-	•
SOUTH COAST AIR QUALITY MANAGEMENT DISTRICT	•	•	-	-
SOUTHERN CALIFORNIA HOME FINANCING AUTHORITY			-	-
SOUTHERN CALIFORNIA PUBLIC POWER AUTHORITY	-	-	-	-
TRANSMISSION AGENCY OF NORTHERN CALIFORNIA	-	-	-	•
TURLOCK IRRIGATION DISTRICT	-	-	-	-
WOODLAND JOINT UNIFIED SCHOOL DISTRICT (CSBAFC) 12	-	-	•	-
YOSEMITE COMMUNITY COLLEGE DISTRICT	-	-	•	-
YUBA COMMUNITY COLLEGE DISTRICT	•	-	-	-
TOTAL	842,578,788 101	1 1,528,350,396 93	175,280,000 50	64,190,000 4

A-194

<u>ISSUER</u>	AIRPORTS, PORTS AND MARINAS	POWER GENERATION/ TRANSMISSION	BRIDGES AND HIGHWAYS, STREET CONSTRUCTION, PUBLIC TRANSIT	PRISONS, JAILS AND CORRECTIONAL FACILITIES	CONVENTION CENTERS, PUBLIC BUILDINGS, EQUIPMENT
ALAMEDA_COUNTY					
ALAMEDA	-	-	•	-	•
ALAMEDA CFD NO 1	-	-	•	-	•
ALBANY PUBLIC FACILITIES FINANCING AUTHORITY	-	•	-	-	•
FREMONT	-	•	1,864,000 2	-	•
HAYWARD	-	•	•	-	•
HAYWARD PUBLIC FINANCING AUTHORITY	-	•	-	-	-
LIVERMORE	-	•	•	-	•
LIVERMORE AREA RECREATION AND PARK DISTRICT	•	•	-	-	•
OAKLAND	•	•	-	-	•
PLEASANTON	•	•	•	-	-
PORT OF OAKLAND	•	•	23,309,960 1	-	-
UNION CITY	•	670,000	1 -	-	-
UNION SANITARY DISTRICT	•	•	•	-	-
AMADOR COUNTY					
PLYMOUTH	_				
TETROOTII	-	•	•	-	•
BUTTE COUNTY					
CHICO			2,375,000 2	_	_
			2,313,000 2		
CALAVERAS COUNTY					
CALAVERAS COUNTY WATER DISTRICT	-	-	•	-	
CONTRA COSTA COUNTY					
ANTIOCH	-	•	-	-	•
BRENTWOOD JOINT POWERS FINANCING AUTHORITY	•		-	-	· .

										_
<u>ISSUER</u>	MULTIPLE CAPITAL IMPROVEMENTS AND PUBLIC WORKS		WASTEWATER COLLECTION/ TREATMENT		WATER SUPPLY STORAGE/ DISTRIBUTION		RECREATION AND SPORTS FACILITIES		ALL OTHER CAPITAL IMPROVEMENTS AND PUBLIC WORKS	
ALAMEDA COUNTY										
ALAMEDA	36,168,180	1	-		-		-		-	
ALAMEDA CFD NO 1	17,000,000	1	-		-		-		-	
ALBANY PUBLIC FACILITIES FINANCING AUTHORITY	1,845,000	1	-		-		-		_	
FREMONT	3,542,001	2	-		-		-		-	
HAYWARD	6,214,297	1	•		-		•		-	
HAYWARD PUBLIC FINANCING AUTHORITY	-		-		6,400,000	1	-		•	
L1VERMORE	19,300,000	1	-		•		9,840,000	2	133,487	1
LIVERMORE AREA RECREATION AND PARK DISTRICT	-		-		- ,		3,550,000	1	-	-
OAKLAND	-		-		-		-		4,365,000	1
PLEASANTON	-		4,990,000	1	-		_		•	
PORT OF OAKLAND	233,159,710	3	•		-		-		-	
UNION CITY	-		-		-		-		•	
UNION SANITARY DISTRICT	-		7,975,000	1	-		•		-	
AMADOR COUNTY										
PLYMOUTH	-		150,000	1	-		•		-	
BUTTE COUNTY										
СНІСО	•		-		*		-		-	
CALAVERAS COUNTY										
CALAVERAS COUNTY WATER DISTRICT	-		•		4,996,218	2	-		-	
CONTRA COSTA COUNTY										
ANTIOCH	40,647,568	2	-		-		-		_	
BRENTWOOD JOINT POWERS FINANCING AUTHORITY	17,800,000	1	-		-		-		-	

ISSUER	AIRPORTS, PORTS AND MARINAS	POWER GENERATION/ TRANSMISSION	BRIDGES AND HIGHWAYS, STREET CONSTRUCTION, PUBLIC TRANSIT	PRISONS, JAILS AND CORRECTIONAL FACILITIES	CONVENTION CENTERS, PUBLIC BUILDINGS, EQUIPMENT
CLAYTON	-	<u>.</u>	-	-	-
CONCORD	•	-	-	•	-
CONTRA COSTA COUNTY	•	-	480,703	1 -	•
HERCULES	-	•	-	-	-
SAN PABLO	•	-	•	•	<u>-</u>
SAN RAMON VALLEY FIRE PROTECTION DISTRICT	-	-	-	-	-
DEL NORTE COUNTY					
CRESCENT CITY	-	-	-	-	•
DEL NORTE COUNTY	-	-	-	-	4,500,000 1
EL DORADO COUNTY					
PLACERVILLE	-	-	964,260	1 -	· -
FRESNO COUNTY					
COALINGA	-	•	•	15,285,000	1 -
FRESNO	•	-	1,660,670	1 -	•
FRESNO COUNTY	•	-	65,551	1 -	-
FRESNO COUNTY WATERWORKS DISTRICT NO 41	-	•	-	-	-
FRESNO METROPOLITAN FLOOD CONTROL DISTRICT	-	-	•	-	<u>.</u> *
HURON	-	•	•	•	-
MENDOTA JOINT POWERS FINANCING AUTHORITY	-	-	•	-	
GLENN COUNTY NORTHEAST WILLOWS COMMUNITY SERVICES DISTRICT	-	<u>-</u>	-	<u>-</u>	<u>-</u>

<u>I SSUER</u>	MULTIPLE CAPITAL IMPROVEMENTS AND PUBLIC WORKS		WASTEWATER COLLECTION/ TREATMENT		WATER SUPPLY STORAGE/ DISTRIBUTION	RECREATION AND SPORTS FACILITIES	ALL OTHER CAPITAL IMPROVEMENTS AND PUBLIC WORKS
CŁAYTON	13,345,000	1	-		-	-	•
CONCORD	-		183,200	1	-	-	-
CONTRA COSTA COUNTY	980,000	1	- 1		-	•	•
HERCULES	13,185,000	1	-		-	-	•
SAN PABLO	5,825,000	1	-		-	-	-
SAN RAMON VALLEY FIRE PROTECTION DISTRICT	13,110,000	1	-		-	-	-
DEL_NORTE_COUNTY							
CRESCENT CITY	_		1,615,000	1	-		•
DEL NORTE COUNTY	-		•	•	-	-	•
EL DORADO COUNTY							
PLACERVILLE	-		415,000	1	-	-	-
FRESNO COUNTY							
COALINGA	-		_		_	_	
FRESNO	457,521	1	-		_	_	_
FRESNO COUNTY	-	•	-		_	_	_
FRESNO COUNTY WATERWORKS DISTRICT NO 41			300,000	1	300,000	1 -	_
FRESNO METROPOLITAN FLOOD CONTROL DISTRICT	-		-	•	-	•	1,987,590 1
HURON	900,000	1	-		•		1,701,390 (
MENDOTA JOINT POWERS FINANCING AUTHORITY	2,250,000	1	-		•	-	•
GLENN COUNTY							
NORTHEAST WILLOWS COMMUNITY SERVICES DISTRICT	-		325,192	1	-	-	-

ISSUER	AIRPORTS, PORTS AND MARINAS	POWER GENERATION/ TRANSMISSION	BRIDGES AND HIGHWAYS, STREET CONSTRUCTION, PUBLIC TRANSIT	PRISONS, JAILS AND CORRECTIONAL FACILITIES	CONVENTION CENTERS, PUBLIC BUILDINGS, EQUIPMENT
HUMBOLDT COUNTY FORTUNA	•	-	-	-	-
IMPERIAL COUNTY EL CENTRO HOLTVILLE	-		-	-	<u>-</u> -
KERN_COUNTY ARVIN DELANO LAMONT PUBLIC UTILITY DISTRICT ROSAMOND COMMUNITY SERVICES DISTRICT TAFT TEHACHAPI TEHACHAPI CFD NO 89-1 WASCO WASCO PUBLIC FINANCING AUTHORITY WASCO PUBLIC UTILITY DISTRICT		- - - - - - -	71,703 1	- 15,040,000 - - - - - - -	- 1 - - - - - - - -
KINGS COUNTY AVENAL AVENAL PUBLIC FINANCING AUTHORITY LAKE COUNTY CALLAYOMI COUNTY WATER DISTRICT LAKE COUNTY	- - -			-	- - -

<u>ISSUER</u>	MULTIPLE CAPITAL IMPROVEMENTS AND PUBLIC WORKS	WASTEWATER COLLECTION/ TREATMENT	WATER SUPPLY STORAGE/ DISTRIBUTION	ANI	CREATION D SPORTS CILITIES	ALL OTHER CAPITAL IMPROVEMENTS AND PUBLIC WORKS
HUMBOLDT COUNTY						
FORTUNA	-	-	1,050,000	1	-	-
IMPERIAL COUNTY		•				
EL CENTRO	4,150,000 1	•	=		-	-
HOLTVILLE	•	-	3,500,000	1	-	-
KERN COUNTY						
ARVIN	-	-				•
DELANO	-	•			_	•
LAMONT PUBLIC UTILITY DISTRICT	-	338,300	1 -		-	_ ′
ROSAMOND COMMUNITY SERVICES DISTRICT	4,961,870 1	-	-		_	_
TAFT	· ·	2,065,000	1 -		-	-
TEHACHAPI	1,750,000 1	•	-		_	-
TEHACHAPI CFD NO 89-1	7,000,000 1	-	-		_	-
WASCO	2,455,000 3	-	-		-	-
WASCO PUBLIC FINANCING AUTHORITY	-	-	-	8.	860,000	1 -
WASCO PUBLIC UTILITY DISTRICT	•	2,510,000	1 -	•	-	-
KINGS COUNTY						
AVENAL	-	-	982,000	1	_	_
AVENAL PUBLIC FINANCING AUTHORITY	11,000,000 1	-	-		-	-
LAKE_COUNTY						
CALLAYOMI COUNTY WATER DISTRICT	-		182,000	1	_	
LAKE COUNTY	÷	-	4,076,926	1	-	-
			, ,			

ISSUER	AIRPORTS, PORTS AND MARINAS	POWER GENERATION/ TRANSMISSION	BRIDGES AND HIGHWAYS, STREET CONSTRUCTION, PUBLIC TRANSIT	PRISONS, JAILS AND CORRECTIONAL FACILITIES	CONVENTION CENTERS, PUBLIC BUILDINGS, EQUIPMENT
LAKE COUNTY SANITATION DISTRICT	-	-	-	•	-
LASSEN COUNTY					
LASSEN COUNTY	-	-	•	642,000	1 -
LOS ANGELES COUNTY					
ALHAMBRA	•	-	-	-	<u>.</u> -
BALDWIN PARK	•	•	-	-	8,875,000 1
BELLFLOWER	•	•	-	-	6,020,000 1
BEVERLY HILLS	-	•	-	· -	•
BURBANK	•	-	-	-	•
COMPTON	-	•	-	-	12,830,000 1
COVINA REDEVELOPMENT AGENCY	•	-	-	-	4,900,000 1
HUNTINGTON PARK PUBLIC FINANCING AUTHORITY	•	-	-	-	•
INDEPENDENT CITIES LEASE FINANCE AUTHORITY					
(HERMOSA BEACH, LYNWOOD, VERNON) ¹²	•	-	-	•	•
INTERMODAL CONTAINER TRANSFER FACILITY JOINT					
POWERS AUTHORITY	52,315,000 1	-	•	•	-
IRWINDALE	-	-		_	4,125,000 1
LA HABRA HEIGHTS COUNTY WATER DISTRICT	-	-	-	-	-
LA VERNE CFD NO 88-1	-	-	-	-	•
LONG BEACH	242,000,000 1	-	_		-
LOS ANGELES	· ·	-			18,540,000 1
LOS ANGELES CONVENTION AND EXHIBITION CENTER					1012101000 1
AUTHORITY	-	-	-	-	350,000,000 1
LOS ANGELES COUNTY	-	•	-	-	69,800,000 5

ISSUER	MULTIPLE CAPITAL IMPROVEMENTS AND PUBLIC WORKS		WASTEWATER COLLECTION/ TREATMENT		WATER SUPPLY STORAGE/ DISTRIBUTION		RECREATION AND SPORTS FACILITIES	ALL OTHER CAPITAL IMPROVEMENTS AND PUBLIC WORKS
LAKE COUNTY SANITATION DISTRICT	247,531	1	-		-		-	-
LASSEN COUNTY								
LASSEN COUNTY	6,675,000	2	-		•		-	-
LOS ANGELES COUNTY								
ALHAMBRA	9,815,000	1	-		-		-	-
BALDWIN PARK	-		•		-		-	-
BELLFLOWER	-		•		-		-	-
BEVERLY HILLS	116,360,000	1	•		-		-	•
BURBANK	•		-		•		•	3,810,000 1
COMPTON	11,100,000	1	•		-		•	•
COVINA REDEVELOPMENT AGENCY	-		-		-		-	•
HUNTINGTON PARK PUBLIC FINANCING AUTHORITY	-		-		-		-	5,000,000 1
INDEPENDENT CITIES LEASE FINANCE AUTHORITY								
(HERMOSA BEACH, LYNWOOD, VERNON) ¹²	13,235,000	1	-		•		-	-
INTERMODAL CONTAINER TRANSFER FACILITY JOINT								
POWERS AUTHORITY	-		-		•		-	-
IRWINDALE	•		-		•		-	•
LA HABRA HEIGHTS COUNTY WATER DISTRICT	•				2,725,000	1	•	•
LA VERNE CFD NO 88-1	7,080,000	1	•		•		•	•
LONG BEACH	•		•		-		-	•
LOS ANGELES	16,025,000	1	160,076,474	1	-		-	•
LOS ANGELES CONVENTION AND EXHIBITION CENTER								
AUTHORITY	-		-		-		-	-
LOS ANGELES COUNTY	72,292,845	2	34,329,537	1	-		-	-

		POWER	BRIDGES AND HIGHWAYS, STREET	PRISONS, JAILS AND	CONVENTION CENTERS, PUBLIC
	AIRPORTS, PORTS	GENERATION/	CONSTRUCTION,	CORRECTIONAL	BUILDINGS,
<u>ISSUER</u>	AND MARINAS	TRANSMISSION	PUBLIC TRANSIT	<u> FACILITIES</u>	EQUIPMENT
LOS ANGELES COUNTY CFD NO 3	•	•	•	-	-
LOS ANGELES COUNTY COMMUNITY DEVELOPMENT					
COMMISSION	•	•	•	-	795,000 1
LOS ANGELES COUNTY SANITATION DISTRICT NO 2	•		• `	-	926,231 1
LOS ANGELES COUNTY TRANSPORTATION COMMISSION	•	•	174,303,858 1	-	•
LOS ANGELES DEPARTMENT OF AIRPORTS	247,970,000 3	•	•	•	-
LOS ANGELES DEPARTMENT OF WATER AND POWER		335,795,000	3 -	-	•
LOS ANGELES MUNICIPAL IMPROVEMENT CORPORATION	-	· -	•	.	65,060,000 1
MANHATTAN BEACH		-	540,456 1	-	•
PALMDALE	- -	-	-	-	-
PARAMOUNT	-	-	113,574 1	-	-
POMONA PUBLIC FINANCING AUTHORITY		-	-	-	-
RANCHO PALOS VERDES	-	-	-	-	-
REGIONAL AIRPORTS IMPROVEMENT CORPORATION	18,000,000 1	-	-	_	-
SOUTH GATE PUBLIC FINANCING AUTHORITY		-	-	-	•
TORRANCE	-	-	-	-	
WALNUT	-	-	268,586 1		
WHITTIER	•	-		_	_
WHITTIER CFD NO 1989-1	•	•		_	_
					-
MADERA COUNTY					
MADERA COUNTY	-	-		_	_
MADERA COUNTY PUBLIC FINANCING AUTHORITY	•			_	_
MADERA PUBLIC FINANCING AUTHORITY	•		_	-	<u>-</u>
The state of the s		-	-	•	•

<u>I SSUER</u>	MULTIPLE CAPITAL IMPROVEMENTS AND PUBLIC WORKS		WASTEWATER COLLECTION/ TREATMENT	WATER SUPPLY STORAGE/ DISTRIBUTION		RECREATION AND SPORTS FACILITIES	ALL OTH CAPIT IMPROVEMENTS PUBLIC WOR	TAL AND
LOS ANGELES COUNTY CFD NO 3	26,855,000	2	-	_		_	-	
LOS ANGELES COUNTY COMMUNITY DEVELOPMENT								
COMMISSION	-		-	•		•	-	
LOS ANGELES COUNTY SANITATION DISTRICT NO 2	-		-	-			-	
LOS ANGELES COUNTY TRANSPORTATION COMMISSION	-		-	-		•	_	
LOS ANGELES DEPARTMENT OF AIRPORTS	•		-	-		-	-	
LOS ANGELES DEPARTMENT OF WATER AND POWER	•		-	86,965,000	2	-	-	
LOS ANGELES MUNICIPAL IMPROVEMENT CORPORATION	•		-	-		-	•	
MANHATTAN BEACH	•		-	•		•	-	
PALMDALE	34,834,852	1	•			-	-	
PARAMOUNT	-		-	-		-	-	
POMONA PUBLIC FINANCING AUTHORITY	138,880,000	2	•	-		-	27,000,0	00 1
RANCHO PALOS VERDES	504,900	1	151,891	1 -		-		
REGIONAL AIRPORTS IMPROVEMENT CORPORATION	-		-	-		_	-	
SOUTH GATE PUBLIC FINANCING AUTHORITY	-		-	14,700,000	1	-	-	
TORRANCE	•		-	-		-	679,3	25 1
WALNUT	•		-	-		-	•	
WHITTIER	1,200,000	1	-	-		-	4,950,0	00 1
WHITTIER CFD NO 1989-1	5,095,000	1	-	-		-	-	
MADERA COUNTY								
MADERA COUNTY	5,692,500	2	-	-		-	-	
MADERA COUNTY PUBLIC FINANCING AUTHORITY	6,325,000	2	-	-		-	-	
MADERA PUBLIC FINANCING AUTHORITY	-		-	-		5,435,000 1	•	

<u>issuer</u>	AIRPORTS, PORTS AND MARINAS	POWER GENERATION/ TRANSMISSION	BRIDGES AND HIGHWAYS, STREET CONSTRUCTION, PUBLIC TRANSIT	PRISONS, JAILS AND CORRECTIONAL FACILITIES	CONVENTION CENTERS, PUBLIC BUILDINGS, EQUIPMENT
MARIN COUNTY					
MARIN COUNTY OPEN SPACE DISTRICT	-	-	-	-	· •
NOVATO	-	-	5,000,000 1	-	-
T I BURON	-	-	840,000 1	-	-
MENDOCINO COUNTY					
FORT BRAGG	-	-	•	•	-
GUALALA COMMUNITY SERVICES DISTRICT	-	-	-	-	-
MENDOCINO COUNTY	-	-	•	-	-
MERCED COUNTY					
ATWATER	-	-	-	-	•
ATWATER PUBLIC FINANCING AUTHORITY	-	-	-	-	•
DOS PALOS AREA WATER QUALITY IMPROVEMENT JOINT					
POWERS AGENCY	-	-	•	-	-
LIVINGSTON	=	-	-	-	-
LOS BANOS	-	-	•	•	-
SANTA NELLA COUNTY WATER DISTRICT	-	-	-	-	-
MONO COUNTY					
MAMMOTH LAKES	-	-	-	-	-
MONTEREY COUNTY					
GONZALES	-	-	643,607 1	-	-
KING CITY	-	•	-	-	
MARINA	-	-	-	-	829,000 1
SALINAS	-	-	93,443 1	-	-

<u>ISSUER</u>	MULTIPLE CAPITAL IMPROVEMENTS AND PUBLIC WORKS		WASTEWATER COLLECTION/ TREATMENT		WATER SUPPLY STORAGE/ DISTRIBUTION		RECREATION AND SPORTS FACILITIES	ALL OTHER CAPITAL IMPROVEMENTS AND PUBLIC WORKS
MARIN COUNTY								
MARIN COUNTY OPEN SPACE DISTRICT	-		-		-		-	237,741 1
NOVATO	-		-		•		-	1,000,000 1
TIBURON	-		-		-		-	-
MENDOCINO COUNTY								
FORT BRAGG	5,000,000	1	•		-			_
GUALALA COMMUNITY SERVICES DISTRICT	-,,	•	850,000	1	_		_	_
MENDOCINO COUNTY	11,905,000	1		1	-		-	-
MERCED COUNTY								·
ATWATER	<u>-</u>		4,900,000	1	-		-	
ATWATER PUBLIC FINANCING AUTHORITY	4,900,000	1	-	•			_	_
DOS PALOS AREA WATER QUALITY IMPROVEMENT JOINT	,,,,,,,,,,,,,,,,,,,,,,,,,,,,,,,,,,,,,,,	•						
POWERS AGENCY	•		-		3,876,500	2	-	-
LIVINGSTON			2,375,000	1	-	-	-	
LOS BANOS	-		4,995,000	1	-		-	-
SANTA NELLA COUNTY WATER DISTRICT	4,641,000	1	-	·	-		•	-
MONO_COUNTY								
MAMMOTH LAKES	4,910,000	1			-		-	-
MONTEREY COUNTY								
GONZALES			_		_		_	-
KING CITY	5,000,000	1	_		-		_	-
MARINA	-	•	_				-	- -
SALINAS	19,822,761	3	-				-	•

	AIRPORTS, PORTS	POWER GENERATION/	BRIDGES AND HIGHWAYS, STREET CONSTRUCTION,	PRISONS, JAILS AND CORRECTIONAL	CONVENTION CENTERS, PUBLIC BUILDINGS,
ISSUER	AND MARINAS	TRANSMISSION	PUBLIC TRANSIT	FACILITIES	EQUIPMENT
NAPA COUNTY					
NAPA COUNTY	_				
MARIA COUNTY	•	<u>-</u>	-	-	•
NEVADA COUNTY					
GRASS VALLEY	-	_	•		•
NEVADA COUNTY SANITATION DISTRICT NO 1	-	_		•	•
ORANGE COUNTY					
ANAHEIM	-	65,336,145	2 -	•	•
ANAHEIM CFD NO 1989-1	-	-	•	-	-
ANAHEIM CFD NO 1989-2	-	-	•	•	-
ANAHEIM CFD NO 1989-3	-	- '	•	-	•
HUNTINGTON BEACH	-	-	•	-	5,510,000 1
IRVINE RANCH WATER DISTRICT	-	-	•	•	•
LOCAL GOVERNMENT FINANCE AUTHORITY (FULLERTON RD)	4) ¹² -	-	•	-	•
NEWPORT BEACH	•	-	•	-	-
ORANGE	•	-	-	-	14,845,000 1
ORANGE COUNTY	•	-	1,770,000 1	-	•
ORANGE COUNTY CFD NO 86-1	-	•	-	-	-
ORANGE COUNTY CFD NO 87-5B	-	-	11,910,000 1	•	-
ORANGE COUNTY CFD NO 87-5C	•	-	6,800,000 1	•	•
ORANGE COUNTY CFD NO 87-6	•	-	10,325,000 1	-	•
ORANGE COUNTY CFD NO 87-7	•	-	-	=	•
ORANGE COUNTY CFD NO 87-8	-	-	11,275,000 1	-	•
ORANGE COUNTY CFD NO 87-9	-	•	-	-	
ORANGE COUNTY CFD NO 88-2	-	-	•	•	-
ORANGE COUNTY MUNICIPAL WATER DISTRICT	•	-	•	-	-

	MULTIPLE CAPITAL IMPROVEMENTS AND PUBLIC WORKS	-	WASTEWATER COLLECTION/ TREATMENT		WATER SUPPLY STORAGE/ DISTRIBUTION		RECREATION AND SPORTS FACILITIES		ALL OTHER CAPITAL IMPROVEMENTS AND PUBLIC WORKS	
NAPA COUNTY										
NAPA COUNTY	3,102,341	1	-		-		-		-	
NEVADA COUNTY										
GRASS VALLEY	5,010,000	1	-		•		-		-	
NEVADA COUNTY SANITATION DISTRICT NO 1	-		1,264,703	1	•		-		-	
ORANGE COUNTY										
ANAHEIM	8,250,000	1	-		3,700,000	1	18,735,000	1	50,650,000	2
ANAHEIM CFD NO 1989-1	6,355,000	1	-			•		•	-	_
ANAHEIM CFD NO 1989-2	10,560,000	1	-		-		-		-	
ANAHEIM CFD NO 1989-3	9,705,000	1	-		•		-		•	
HUNTINGTON BEACH	-		-		1,653,905	1	-		15,025,000	1
IRVINE RANCH WATER DISTRICT	35,000,000	1	-		•		-		· ·	
LOCAL GOVERNMENT FINANCE AUTHORITY (FULLERTON RDA)	_		-		-		-		4,100,000	1
NEWPORT BEACH	-		-		•		-		938,598	1
ORANGE	-		-				-		-	
ORANGE COUNTY	89,150,504	1	-		-		-		-	
ORANGE COUNTY CFD NO 86-1	42,360,000	1	-		-		•		-	
ORANGE COUNTY CFD NO 87-5B	•		-		-		•		-	
ORANGE COUNTY CFD NO 87-5C	-		-		-		-		-	
DRANGE COUNTY CFD NO 87-6	-		-		-		-		•	
ORANGE COUNTY CFD NO 87-7	20,000,000	1	•		•		-		•	
ORANGE COUNTY CFD NO 87-8	-		-		•		-		-	
ORANGE COUNTY CFD NO 87-9	5,205,000	1	-		•		-		•	
ORANGE COUNTY CFD NO 88-2	2,130,000	1	-		•		-		-	
ORANGE COUNTY MUNICIPAL WATER DISTRICT	-		-		34,495,000	1	-		-	

ISSUER	AIRPORTS, PORTS AND MARINAS	POWER GENERATION/ TRANSMISSION	BRIDGES AND HIGHWAYS, STREET CONSTRUCTION, PUBLIC TRANSIT	PRISONS, JAILS AND CORRECTIONAL FACILITIES	CONVENTION CENTERS, PUBLIC BUILDINGS, EQUIPMENT
ORANGE COUNTY WATER DISTRICT	-	-	-	-	-
SANTA ANA MOUNTAINS COUNTY WATER DISTRICT					
CFD NO 5	-	-	-	-	_
SANTA MARGARITA WATER DISTRICT	•	· _	-	-	4,735,000 1
SANTA MARGARITA WATER DISTRICT/DANA POINT				•	,
AUTHORITY	-	-	-	-	-
TRABUCO CANYON WATER DISTRICT	-	-	•	-	-
TRABUCO CANYON WATER DISTRICT CFD NO 8		•	-	-	-
YORBA LINDA	-	-	3,770,000 1	-	-
PLACER COUNTY LOCAL GOVERNMENT FINANCE AUTHORITY (ROSEVILLE) PLACER COUNTY	-			- -	- -
PLUMAS COUNTY PLUMAS COUNTY COMMUNITY DEVELOPMENT COMMISSION	-	-	-	-	95,000 1
RIVERSIDE COUNTY					
BANNING		-	-	•	-
BLYTHE	-	-	•	•	456,787 1
CATHEDRAL CITY	-	-	•	-	•
COACHELLA	•	-	-	-	•
COACHELLA SANITARY DISTRICT	•	<u>-</u>	-	-	-
CORONA CFD NO 86-2	•	•	•	-	-
CORONA PUBLIC FINANCING AUTHORITY	-	•	•	•	•
DESERT HOT SPRINGS	-	-	•	-	•

<u>ISSUER</u>	MULTIPLE CAPITAL IMPROVEMENTS AND PUBLIC WORKS		WASTEWATER COLLECTION/ TREATMENT		WATER SUPPLY STORAGE/ DISTRIBUTION		RECREATION AND SPORTS FACILITIES	ALL OTHER CAPITAL IMPROVEMENTS AND PUBLIC WORKS
ORANGE COUNTY WATER DISTRICT	-		-		66,963,953	1	-	<i>:</i>
SANTA ANA MOUNTAINS COUNTY WATER DISTRICT								•
CFD NO 5	4,985,000	1	-		-		-	•
SANTA MARGARITA WATER DISTRICT	3,900,000	1	-		-		-	-
SANTA MARGARITA WATER DISTRICT/DANA POINT								
AUTHORITY	•		2,315,000	1	•		-	•
TRABUCO CANYON WATER DISTRICT	2,225,000	1	-		-		-	-
TRABUCO CANYON WATER DISTRICT CFD NO B	-		•		1,100,000	1	-	-
YORBA LINDA	-		-		-		-	-
PLACER COUNTY LOCAL GOVERNMENT FINANCE AUTHORITY (ROSEVILLE) PLACER COUNTY	17,240,000	1	- 559,221	1			- -	
PLUMAS COUNTY PLUMAS COUNTY COMMUNITY DEVELOPMENT COMMISSION	-		-		-		-	-
RIVERSIDE COUNTY BANNING			7 7/0 000	•	2 505 000			
BLYTHE	-		3,740,000	1	2,585,000	1	-	•
CATHEDRAL CITY	- E 055 013	,	•		•		-	•
COACHELLA	5,055,912	2	-				-	•
COACHELLA SANITARY DISTRICT	-		3 010 000	1	6,800,000	1	-	•
CORONA CFD NO 86-2	27,000,000	1	3,910,000	ı	-		•	-
CORONA PUBLIC FINANCING AUTHORITY	27,400,000	1	-		-		-	-
DESERT HOT SPRINGS	790,000	1	-		-		-	- -

ISSUER	AIRPORTS, PORTSAND MARINAS	POWER GENERATION/ TRANSMISSION	BRIDGES AND HIGHWAYS, STREET CONSTRUCTION, PUBLIC TRANSIT	PRISONS, JAILS AND CORRECTIONAL FACILITIES	CONVENTION CENTERS, PUBLIC BUILDINGS, EQUIPMENT
EASTERN MUNICIPAL WATER DISTRICT	-	_	<u>-</u>	-	_
ELSINORE VALLEY MUNICIPAL WATER DISTRICT	_	_	-	-	_
HEMET	-	_	_		1,535,000 1
JURUPA COMMUNITY SERVICES DISTRICT CFD NO 1	-	-	-	-	-
LA QUINTA	-	-	-	-	_
LAKE ELSINORE		-	-	_	•
LEE LAKE WATER DISTRICT	-	_	-	_	•
MORENO VALLEY	-	-	-	-	<u>.</u>
MORENO VALLEY CFD NO 2	-	-	-	-	
NORCO	-	-	-	=	•
PALM SPRINGS	-	-	7,638,120	I -	-
PERRIS CFD NO 88-1	-	-	-	-	1,430,000 1
PERRIS CFD NO 88-2	-	-	-	-	3,620,000 1
PERRIS CFD NO 88-3	-	•	-	-	2,775,000 1
PERRIS PUBLIC FINANCING AUTHORITY	-	-	-	-	•
RANCHO CALIFORNIA WATER DISTRICT	-	-	117,864 1	-	-
RIVERSIDE	-	-	-	-	-
RIVERSIDE CFD NO 86-1	•	•	•	-	-
RIVERSIDE COUNTY	•	•	68, 162 1	•	· -
RIVERSIDE COUNTY CFD NO 87-5	-	•	-	-	-
RIVERSIDE COUNTY CFD NO 88-4	=	-	-	-	-
RIVERSIDE COUNTY TRANSPORTATION COMMISSION	-	-	10,000,000 1	-	•
SAN JACINTO CFD NO 2	•	•	•	-	-
TEMECULA VALLEY UNIFIED SCHOOL DISTRICT					
CFD NO 89-3	-	• ,	-	-	-
TENAJA COMMUNITY SERVICES DISTRICT	-	- ,	1,982,914 1	-	-

<u>ISSUER</u>	MULTIPLE CAPITAL IMPROVEMENTS AND PUBLIC WORKS		WASTEWATER COLLECTION/ TREATMENT		WATER SUPPLY STORAGE/ DISTRIBUTION		RECREATION AND SPORTS FACILITIES	ALL OTHER CAPITAL IMPROVEMENTS AND PUBLIC WORKS
EASTERN MUNICIPAL WATER DISTRICT	300,000	1	74,630,803	6	1,350,000	3	-	-
ELSINORE VALLEY MUNICIPAL WATER DISTRICT	-		19,765,000	1	-		-	•
HEMET	2,362,000	1	-		-		-	
JURUPA COMMUNITY SERVICES DISTRICT CFD NO 1	20,500,000	1	•		-		-	•
LA QUINTA	-		2,009,958	2	-		-	-
LAKE ELSINORE	1,889,266	1	•		-		-	-
LEE LAKE WATER DISTRICT	•		632,791	1	•		-	-
MORENO VALLEY	12,185,000	1	-		•		-	•
MORENO VALLEY CFD NO 2	14,720,000	1	-		-		-	
NORCO	-		-		-		-	6,134,576 1
PALM SPRINGS	-		18,073,402	1	-		-	
PERRIS CFD NO 88-1	-		-		-		-	-
PERRIS CFD NO 88-2	-		•		-		-	-
PERRIS CFD NO 88-3	5,430,000	1	•		-		-	-
PERRIS PUBLIC FINANCING AUTHORITY	7,825,000	1	•		-		-	-
RANCHO CALIFORNIA WATER DISTRICT	-		2,120,000	1	14,338,014	3	-	-
RIVERSIDE	34,595,000	2			-		-	-
RIVERSIDE CFD NO 86-1	8,000,000	1	•		=		-	-
RIVERSIDE COUNTY	44,278,232	2	-		-		-	-
RIVERSIDE COUNTY CFD NO 87-5	11,200,000	1	-		-		-	-
RIVERSIDE COUNTY CFD NO 88-4	30,000,000	1	-		=		•	•
RIVERSIDE COUNTY TRANSPORTATION COMMISSION	-		-		•		-	•
SAN JACINTO CFD NO 2	26,000,000	1	-		•		-	-
TEMECULA VALLEY UNIFIED SCHOOL DISTRICT								
CFD NO 89-3	27,460,000	1	-		-		-	-
TENAJA COMMUNITY SERVICES DISTRICT	-		-		-		-	-

ISSUER	AIRPORTS, PORTS AND MARINAS	POWER GENERATION/ TRANSMISSION	BRIDGES AND HIGHWAYS, STREET CONSTRUCTION, PUBLIC TRANSIT	PRISONS, JAILS AND CORRECTIONAL FACILITIES	CONVENTION CENTERS, PUBLIC BUILDINGS, EQUIPMENT
SACRAMENTO COUNTY					
FAIR OAKS WATER DISTRICT	-	_		_	_
FOLSOM	-	•	1,150,000	1 -	13,120,000 1
FOLSOM CFD NO 2	-		1,150,000	•	13,120,000
FOLSOM HEIGHTS CFD NO 3	-	•	-		-
GALT	-	•	•	-	_
GALT CFD NO 1988-1	•			<u>.</u>	_
SACRAMENTO	•	•	5,889,331	2 -	=
SACRAMENTO COUNTY	17,335,000 1	-	-	-	-
SACRAMENTO COUNTY SANITATION DISTRICT NO 1	•	-	-	_	-
SACRAMENTO REGIONAL COUNTY SANITATION DISTRICT		-	-	_	-
SOUTHGATE RECREATION AND PARK DISTRICT	-	•	-	-	•
SAN BERNARDINO COUNTY					
APPLE VALLEY RECREATION AND PARK DISTRICT	-	-	,	_	_
BALDY MESA COUNTY WATER DISTRICT	- '	-	-	•	_
BARSTOW	-			•	-
BIG BEAR LAKE	-	•			-
BIG BEAR MUNICIPAL WATER DISTRICT	-	-	-	•	•
CHINO	-	-	1,626,313	1 -	
CHINO CFD NO 1	•	-	· ·	-	•
COLTON CFD NO 88-1	-	-	-	-	•
COLTON PUBLIC FINANCING AUTHORITY	-	-	•	•	-
EAST VALLEY WATER DISTRICT	-		-	•	-
FONTANA PUBLIC FINANCING AUTHORITY	-	-	_	-	
MARIANA RANCHOS COUNTY WATER DISTRICT	•	-	-	-	•
ONTARIO	•	-	21,539,161	2 <i>-</i>	•

<u>ISSUER</u>	MULTIPLE CAPITAL IMPROVEMENTS AND PUBLIC WORKS		WASTEWATER COLLECTION/ TREATMENT		WATER SUPPLY STORAGE/ DISTRIBUTION		RECREATION AND SPORTS FACILITIES		ALL OTHER CAPITAL OVEMENTS AND UBLIC WORKS)
SACRAMENTO COUNTY										
FAIR OAKS WATER DISTRICT	-		-		4,420,000	1	-		-	
FOLSOM	7,800,000	1	•		-		-		-	
FOLSOM CFD NO 2	22,080,000	1	-		-		-		-	
FOLSOM HEIGHTS CFD NO 3	3,780,000	1	-		-		-		-	
GALT	1,497,000	1	-		-		-		-	
GALT CFD NO 1988-1	18,415,000	1	-		-		-		-	
SACRAMENTO	134,986,534	2	-		-		-		49,098	1
SACRAMENTO COUNTY	-		-		•		-		654,392	1
SACRAMENTO COUNTY SANITATION DISTRICT NO 1	-		104,977	1	-		-		•	
SACRAMENTO REGIONAL COUNTY SANITATION DISTRICT	-		60,155,000	1	-		-		-	
SOUTHGATE RECREATION AND PARK DISTRICT	- .		•		-		-		1,475,000	1
SAN BERNARDING COUNTY										
APPLE VALLEY RECREATION AND PARK DISTRICT	-		-		-		350,000	1	_	
BALDY MESA COUNTY WATER DISTRICT	-		-		8,292,572	1	-	•	_	
BARSTOW	-		1,950,000	1	-		-		_	
BIG BEAR LAKE	-		-		35,200,000	1	-		_	
BIG BEAR MUNICIPAL WATER DISTRICT	•		•		775,000	1	-		_	
CHINO	17,790,000	1	•		- -		-		-	
CHINO CFD NO 1	4,720,000	1	-		•		-		-	
COLTON CFD NO 88-1	2,550,000	1	-		•		•		•	
COLTON PUBLIC FINANCING AUTHORITY	34,285,000	1	-		-		-		-	
EAST VALLEY WATER DISTRICT	-		-		7,900,000	2			-	
FONTANA PUBLIC FINANCING AUTHORITY	40,000,000	1	-		-		-		-	
MARIANA RANCHOS COUNTY WATER DISTRICT	- -		-		473,674	1	-		_	
ONTARIO	-		3,631,347	1	-		-		•	

ISSUER	AIRPORTS, PORTS AND MARINAS	POWER GENERATION/ TRANSMISSION	BRIDGES AND HIGHWAYS, STREET CONSTRUCTION, PUBLIC TRANSIT	PRISONS, JAILS AND CORRECTIONAL FACILITIES	CONVENTION CENTERS, PUBLIC BUILDINGS, EQUIPMENT
REDLANDS REDEVELOPMENT AGENCY	•	-	-	-	-
RIALTO	•	-	-	-	-
SAN BERNARDING BUILDING AUTHORITY	•	-	-	-	•
SAN BERNARDING JOINT POWERS FINANCING AUTHORITY	•	-	-	-	10,215,000 1
VICTORVILLE	-	_	_	•	-
SAN DIEGO COUNTY					
CHULA VISTA	-	-		-	-
EL CAJON	-	-	725,295 5	-	_
ENCINA FINANCING JOINT POWERS AUTHORITY	-	-	•	-	_
ESCONDIDO	-	_	•	-	-
ESCONDIDO COMMUNITY DEVELOPMENT COMMISSION	-	_	•	•	23,800,000 1
IMPERIAL BEACH	-	• =	129,915 1	-	-
LOCAL GOVERNMENT FINANCE AUTHORITY (ESCONDIDO CDC)	12 _	_	•	-	_
OCEANSIDE	-	-	•	-	-
OCEANSIDE COMMUNITY DEVELOPMENT COMMISSION	-	-	-	-	-
POWAY CFD NO 88-1		-	-	-	-
RAMONA MUNICIPAL WATER DISTRICT	•	-	-	-	1,202,460 1
SAN DIEGO	-	-	33,122,726 5	-	•
SAN DIEGO COUNTY	-	•	•	-	•
SAN DIEGO COUNTY CAPITAL ASSET LEASING CORPORATION	· -	-	•	-	-
SAN DIEGO COUNTY REGIONAL TRANSPORTATION					
COMMISSION	•	-	193,305,000 2	-	-
SAN DIEGO COUNTY WATER AUTHORITY	-	-	· ·	-	-
SAN DIEGO REGIONAL BUILDING AUTHORITY	-	-	•	-	•
SAN MARCOS	-	•	1,555,625 1	•	-
SAN MARCOS PUBLIC FACILITIES AUTHORITY	-	•	•	-	-

	MULTIPLE CAPITAL IMPROVEMENTS AND PUBLIC WORKS		WASTEWATER COLLECTION/ TREATMENT	WATER SUPPLY STORAGE/ DISTRIBUTION		RECREATION AND SPORTS FACILITIES	ALL OTHER CAPITAL IMPROVEMENTS AND PUBLIC WORKS
REDLANDS REDEVELOPMENT AGENCY	7,030,000	1	_	-		-	_
RIALTO	4,900,000	1	-	-		•	57,123 1
SAN BERNARDINO BUILDING AUTHORITY	75,000,000	1	•	-		-	
SAN BERNARDINO JOINT POWERS FINANCING AUTHORITY			-	-		-	-
VICTORVILLE	8,055,000	1	•	•		-	-
SAN DIEGO COUNTY							
CHULA VISTA	7,752,141	1	-	-		-	-
EL CAJON			-	-		•	•
ENCINA FINANCING JOINT POWERS AUTHORITY	•		33,500,000	1 -		-	-
ESCONDIDO	-		•	5,640,000	1	-	-
ESCONDIDO COMMUNITY DEVELOPMENT COMMISSION	-		-			-	_
IMPERIAL BEACH	-		-	-		-	-
LOCAL GOVERNMENT FINANCE AUTHORITY (ESCONDIDO CDC)	¹² 23,800,000	1	-			-	•
OCEANSIDE	-		-	5,694,092	1	-	•
OCEANSIDE COMMUNITY DEVELOPMENT COMMISSION	-		-	•		•	7,910,000 1
POWAY CFD NO 88-1	30,000,000	1	-			-	
RAMONA MUNICIPAL WATER DISTRICT	•		-	•		_	-
SAN DIEGO	4,921,226	2	•	-		-	_
SAN DIEGO COUNTY	24,432,601	1	-	-		-	-
SAN DIEGO COUNTY CAPITAL ASSET LEASING CORPORATION	20,790,000	1	-	=		-	-
SAN DIEGO COUNTY REGIONAL TRANSPORTATION							
COMMISSION	-		-	•		-	•
SAN DIEGO COUNTY WATER AUTHORITY	-		-	140,000,000	1	•	•
SAN DIEGO REGIONAL BUILDING AUTHORITY	43,600,000	1	-	. ,	-	-	
SAN MARCOS	830,147	1	-	-		-	•
SAN MARCOS PUBLIC FACILITIES AUTHORITY	116,700,000	2	•	-		-	٠

								_
<u>I SSUER</u>	AIRPORTS, PORTS AND MARINAS	POWER GENERATION/ TRANSMISSION	BRIDGES AND HIGHWAYS, STREET CONSTRUCTION, PUBLIC TRANSIT		PRISONS, JAILS AND CORRECTIONAL FACILITIES	CI	CONVENTION ENTERS, PUBLIC BUILDINGS, EQUIPMENT	
SAN DIEGO METROPOLITAN TRANSIT DEVELOPMENT BOAR	RD							
AUTHORITY	•	-	31,240,000	1	•		-	
SOLANA BEACH	•	-	216,939	1	-		-	
SAN FRANCISCO COUNTY								
SAN FRANCISCO CITY AND COUNTY	•	-	12,000,000	1	•		12,000,000	ï
SAN JOAQUIN COUNTY								
MANTECA	-	-	-		-		-	
RECLAMATION DISTRICT NO 2042 CFD NO 1989-1	-	•	-				-	
SAN JOAQUIN COUNTY	-	•	-		40,899,100	1	-	
SAN JOAQUIN COUNTY	-	-	-				-	
STOCKTON	-	-	-		-		-	
STOCKTON CFD NO 1	-	-	-		-		-	
STOCKTON PORT DISTRICT	9,500,000 1	-	-		-		-	
SAN LUIS OBISPO COUNTY								
ATASCADERO	-	-	•		-		_	
CAMBRIA COMMUNITY SERVICES DISTRICT	-	-	-		-		-	
MORRO BAY	-	-	-		-		-	
PISMO BEACH	-	•	587,533	3	-		-	
SAN_MATEO COUNTY			•			•		
COASTSIDE COUNTY WATER DISTRICT	-	-			_		_	
FOSTER CITY	-	-	11,462,073	1	_		-	
MILLBRAE	-		-	•	_		-	
PENINSULA STREET LIGHT AUTHORITY (BELMONT)	-	-	-		-		251,800 1	ı

<u>I SSUER</u>	MULTIPLE CAPITAL IMPROVEMENTS AND PUBLIC WORKS		WASTEWATER COLLECTION/ TREATMENT		WATER SUPPLY STORAGE/ DISTRIBUTION		RECREATION AND SPORTS FACILITIES	ALL OTHER CAPITAL IMPROVEMENTS AND PUBLIC WORKS
SAN DIEGO METROPOLITAN TRANSIT DEVELOPMENT BOARD								
AUTHORITY	-		-		-		-	-
SOLANA BEACH	-		-		-		-	-
SAN FRANCISCO COUNTY								
SAN FRANCISCO CITY AND COUNTY	-		•		-		-	-
SAN JOADUIN COUNTY								
MANTECA	-		3,220,000	1	_		_	2,324,894 1
RECLAMATION DISTRICT NO 2042 CFD NO 1989-1	_		-	•	_		_	5,000,000 1
SAN JOAQUIN COUNTY	47,895,000	1	•		•			3,000,000 1
SAN JOAQUIN COUNTY	-	•					_	_
STOCKTON	-		3,128,159	2	-		-	_
STOCKTON CFD NO 1	24,490,000	1	5,120,137	•			_	_
STOCKTON PORT DISTRICT	-	•	•		-		-	-
SAN LUIS OBISPO COUNTY								
ATASCADERO	2,000,000	1	_				_	
CAMBRIA COMMUNITY SERVICES DISTRICT	2,000,000	,	1,320,000	1	2,460,000	1		-
MORRO BAY	162,773	1	1,520,000	'	2,460,000	,		•
PISMO BEACH	102,775	•	_		_		-	•
13NO BENCH	-		-		-		-	•
SAN MATEO COUNTY					•			
COASTSIDE COUNTY WATER DISTRICT	5,750,000	1	•		-		-	-
FOSTER CITY	3,205,000	1	-		•		-	-
MILLBRAE	-		4,025,000	1	•		-	-
PENINSULA STREET LIGHT AUTHORITY (BELMONT) 12	-		-		-		-	-

ISSUER	AIRPORTS, PORTS AND MARINAS	POWER GENERATION/ TRANSMISSION	BRIDGES AND HIGHWAYS, STREET CONSTRUCTION, PUBLIC TRANSIT	PRISONS, JAILS AND CORRECTIONAL FACILITIES	CONVENTION CENTERS, PUBLIC BUILDINGS, EQUIPMENT
PENINSULA STREET LIGHT AUTHORITY (SAN BRUNO)	•	•	-	-	99,064 1
PENINSULA STREET LIGHT AUTHORITY (SAN CARLOS) 12	-	-		•	300,516 1
PENINSULA STREET LIGHT AUTHORITY (SO					
SAN FRANCISCO) 12	-	•	•	-	537,991 1
SAN BRUNO	-	•	870,000	1 -	-
SAN CARLOS	-	-	.	-	•
SAN MATEO	-	-	-	-	•
SOUTH SAN FRANCISCO	-	-	-	-	•
SANTA BARBARA COUNTY GOLETA SANITARY DISTRICT LOCAL GOVERNMENT FINANCE AUTHORITY (SANTA MARIA) MONTECITO SANITARY DISTRICT SANTA BARBARA COUNTY	- 2 - -	- - -	- - - -	- - - 	- - - -
SANTA CLARA COUNTY					
CUPERTINO	-		-	-	-
LOCAL GOVERNMENT FINANCE AUTHORITY (SANTA CLARA)	2 .		•	-	-
MILPITAS	•	•	1,609,500	1 -	-
MOUNTAIN VIEW		-	•	_	2,165,000 1
PALO ALTO	-	-	-	-	-
SAN JOSE	-	•	13,800,000	1 -	
SANTA CLARA	•	•		1 -	-
SANTA CLARA COUNTY	-	•	•	•	31,505,000 1
SUNNYVALE		-	2,710,000	1 -	•

<u>Issuer</u>	MULTIPLE CAPITAL IMPROVEMENTS AND PUBLIC WORKS		WASTEWATER COLLECTION/ TREATMENT		WATER SUPPLY STORAGE/ DISTRIBUTION		RECREATION AND SPORTS FACILITIES	ALL OTHER CAPITAL IMPROVEMENTS AN PUBLIC WORKS	- ID
PENINSULA STREET LIGHT AUTHORITY (SAN BRUNO)	-		-		-			_	
PENINSULA STREET LIGHT AUTHORITY (SAN CARLOS) 12	-		•		•		•	•	
PENINSULA STREET LIGHT AUTHORITY (SO									
SAN FRANCISCO) 12			•		-		_	_	
SAN BRUNO	•		=		_		_	-	
SAN CARLOS			-		_		_	1,150,258	. 1
SAN MATEO	-		9,300,000	1	-		_	-	•
SOUTH SAN FRANCISCO	597,504	1	•		341,551	1	•	-	
SANTA BARBARA COUNTY									
GOLETA SANITARY DISTRICT	-		448,051	1	•		-	_	
LOCAL GOVERNMENT FINANCE AUTHORITY (SANTA MARIA)	² 19,700,000	1	-		_		-	-	
MONTECITO SANITARY DISTRICT			3,000,000	1	-		-	•	
SANTA BARBARA COUNTY	10,665,000	1			-		-	-	
SANTA CLARA COUNTY									
CUPERTINO	•				-		-	5,000,000	1
LOCAL GOVERNMENT FINANCE AUTHORITY (SANTA CLARA)	2 41,955,000	1	•		•		-	-	•
MILPITAS	-						-	-	
MOUNTAIN VIEW	-				-		-	-	
PALO ALTO	-		•		•		-	6,420,000	1
SAN JOSE	-		•		-		-		-
SANTA CLARA	•		-		-		•	-	
SANTA CLARA COUNTY	•		-		-		-	•	
SUNNYVALE	-		-		-		-	-	

<u>ISSUER</u>	AIRPORTS, PORTSAND_MARINAS	POWER GENERATION/ TRANSMISSION	BRIDGES AND HIGHWAYS, STREET CONSTRUCTION, PUBLIC TRANSIT	PRISONS, JAILS AND CORRECTIONAL FACILITIES	CONVENTION CENTERS, PUBLIC BUILDINGS, EQUIPMENT
SANTA CRUZ COUNTY SOQUEL CREEK WATER DISTRICT	-	-		-	-
SHASTA COUNTY		•			
REDDING	-	56,479,803	1 980,795	1 -	3,300,000 1
REDDING JOINT POWERS FINANCING AUTHORITY	-	-	•	-	-
SHASTA COUNTY	-	-	242,840	2 -	•
SHASTA DAM AREA PUBLIC UTILITY DISTRICT	-	•	•	-	•
SISKIYOU COUNTY					
DUNSMUIR	-	-	-	-	-
SOLANO COUNTY					
BENICIA		•	-	•	-
FAIRFIELD	-	-	•	-	•
RIO VISTA	-	-	•	-	-
SOLANO COUNTY	-	-	-	-	22,700,000 1
VACAVILLE	•	-	-	•	-
VALLEJO	•	-	-	•	-
SONOMA COUNTY					
COTATI	-	•		-	•
PETALUMA	•	-	4,750,000	2 -	•
SANTA ROSA	•	-	3,895,000	1 .	-
SEBASTOPOL		-	-		-
SONOMA COUNTY	-	-	-	٠ .	-

ISSUER	MULTIPLE CAPITAL IMPROVEMENTS AND PUBLIC WORKS		WASTEWATER COLLECTION/ TREATMENT		WATER SUPPLY STORAGE/ DISTRIBUTION		RECREATION AND SPORTS FACILITIES	ALL OTHER CAPITAL IMPROVEMENTS AND PUBLIC WORKS
SANTA CRUZ COUNTY								
SOQUEL CREEK WATER DISTRICT	•		•		3,500,000	1	-	-
SHASTA COUNTY								
REDDING	121,799	1	-		-		-	-
REDDING JOINT POWERS FINANCING AUTHORITY	-		23,770,000	1	-		-	-
SHASTA COUNTY	•		-		-		-	-
SHASTA DAM AREA PUBLIC UTILITY DISTRICT	-		-		64,932	1	•	-
SISKIYOU COUNTY								
DUNSMUIR	-		-		1,015,000	1	-	-
SOLANO COUNTY								
BENICIA	-		12,700,000	2	-		_	_
FAIRFIELD	2,536,000	1	-	-	-		•	_
RIO VISTA	-		550,000	1	•		_	_
SOLANO COUNTY	-			•	•		_	_
VACAVILLE	8,512,628	2 .	•		-		_	•
VALLEJO	4,540,000	1	•		•		-	
SONOMA COUNTY								
COTATI	673,898	1	_		_		_	
PETALUMA	-	•	-		-		•	-
SANTA ROSA	-		21,500,000	1	-		-	6,450,000 1
SEBASTOPOL	4,010,000	1	-	•			_	6,450,000 1
SONOMA COUNTY	4,503,765	1	•		•		-	-

ISSUER	AIRPORTS, PORTS AND MARINAS	POWER GENERATION/ TRANSMISSION	BRIDGES AND HIGHWAYS, STREET CONSTRUCTION, PUBLIC TRANSIT	PRISONS, JAILS AND CORRECTIONAL FACILITIES	CONVENTION CENTERS, PUBLIC BUILDINGS, EQUIPMENT
STANISLAUS COUNTY					
MODESTO	1,480,000 1	• '	-	-	-
OAKDALE	-	•	-	•	•
SALIDA AREA PUBLIC FACILITIES FINANCING AGENCY					
CFD NO 1988-1	-	•	-	•	•
STANISLAUS COUNTY	<u>*</u>	•	-	•	-
SUITER COUNTY					
YUBA CITY	•	-	•	-	5,000,000 1
TRINITY COUNTY					
TRINITY COUNTY PUBLIC UTILITIES DISTRICT	-	500,000	1 -	-	-
TULARE COUNTY					
TULARE COUNTY	-	-	-	•	-
VENTURA COUNTY					
CAMARILLO	-	-	•	•	-
FILLMORE	-	-	•	-	•
THOUSAND OAKS	•	-	-	-	•
TRIUNFO COUNTY SANITATION DISTRICT	•	-	-	-	=
VENTURA REGIONAL COUNTY SANITATION DISTRICT	-	•	•	-	-
AOFO CONNIA					
WEST SACRAMENTO	-	-	1,945,000 1	-	•
WOODLAND	•	-	-	-	3,250,000 1

<u>I SSUER</u>	MULTIPLE CAPITAL IMPROVEMENTS AND PUBLIC WORKS		WASTEWATER COLLECTION/ TREATMENT		WATER SUPPLY STORAGE/ DISTRIBUTION	RECREATION AND SPORTS FACILITIES	ALL OTHER CAPITAL IMPROVEMENTS AND PUBLIC WORKS
STANISLAUS COUNTY							
MODESTO	•		909,101	1	-	-	-
OAKDALE	912,211	1	-		•	-	-
SALIDA AREA PUBLIC FACILITIES FINANCING AGENCY							
CFD NO 1988-1	11,175,000	1	-		•	-	-
STANISLAUS COUNTY	70,000,000	1	-		-	-	
SUTTER COUNTY YUBA CITY	`-		-		-		-
TRINITY COUNTY							
TRINITY COUNTY PUBLIC UTILITIES DISTRICT	-		-		-	-	
TULARE COUNTY TULARE COUNTY	•		900,000	1	-	-	
VENTURA COUNTY							
CAMARILLO	1,325,000	1	_		-	-	
FILLMORE	-		-		3,475,000	1 -	•
THOUSAND OAKS	1,657,574	1	_			· -	•
TRIUNFO COUNTY SANITATION DISTRICT	· ·		5,000,000	1	•	•	-
VENTURA REGIONAL COUNTY SANITATION DISTRICT	-		•		-	-	4,850,000 1
YOLO COUNTY							
WEST SACRAMENTO	-		_		_	_	_
WOODLAND	.		<u>-</u>		- -	<u>-</u>	• .
							•

<u>I SSUER</u>	AIRPORTS, PORTS AND MARINAS	POWER GENERATION/ TRANSMISSION	BRIDGES AND HIGHWAYS, STREET CONSTRUCTION, PUBLIC TRANSIT	PRISONS, JAILS AND CORRECTIONAL FACILITIES	CONVENTION CENTERS, PUBLIC BUILDINGS,EQUIPMENT
MIL TINE COUNTY 50 11					
MULTIPLE COUNTIES 11					
ABAG FINANCE CORPORATION (ALAMEDA, NEWARK, ROCKLIN, WATSONVILLE) 12					
ALAMEDA-CONTRA COSTA TRANSIT DISTRICT	-	-	-	-	-
CALIFORNIA SPECIAL DISTRICTS ASSOCIATION FINANCE	-	•	-	-	-
CORPORATION (TURLOCK IRRIGATION DISTRICT) 12					
CALIFORNIA SPECIAL DISTRICTS ASSOCIATION FINANCE	-	•	-	-	•
CORPORATION (AMADOR CO WD, ARCADE CREEK RPD,					
AUBURN AREA RPD, BIG BEAR CITY CSD, CALIFORNIA					
PINES CSD, HEBER PUD, IDYLLWILD WD, PLEASANT HILI	1				
RPD, VICTORVILLE RPD) 12	_	_			
CALIFORNIA SPECIAL DISTRICTS ASSOCIATION FINANCE		•	-	-	-
CORPORATION (CAPISTRANO BEACH SAND, CLOVIS CD,	=				
ELSINORE WD, INDIAN WELLS WD, SANTA CRUZ PD,					
WEAVERVILLE SAND, YORBA LINDA WD) 12	-	_	_	_	_
COACHELLA VALLEY WATER DISTRICT	-		_	_	-
EAST BAY REGIONAL PARK DISTRICT	•	_		_	_
KIRKWOOD MEADOWS PUBLIC UTILITY DISTRICT	-	-		-	_
METROPOLITAN WATER DISTRICT OF SOUTHERN CALIFORNIA	. -	_	<u>-</u>	-	_
MODESTO IRRIGATION DISTRICT	• •	40,000,000	2 -	-	_
MONTEREY BAY UNIFIED AIR POLLUTION CONTROL		,,,,,,,,,,,,,,,,,,,,,,,,,,,,,,,,,,,,,,,	•		
DISTRICT	•	•	-		4,305,000 1
M-S-R PUBLIC POWER AGENCY	-	86,000,000	1 .	· •	-
NEVADA IRRIGATION DISTRICT	-	-	•	-	-
NORTHERN CALIFORNIA POWER AGENCY	-	84,702,583	2 -		•
PANOCHE WATER DISTRICT	•	-	-	-	-

<u>ISSUER</u>	MULTIPLE CAPITAL IMPROVEMENTS AND PUBLIC WORKS		WASTEWATER COLLECTION/ TREATMENT	WATER SUPPLY STORAGE/ DISTRIBUTION		RECREATION AND SPORTS FACILITIES	ALL OTHER CAPITAL IMPROVEMENTS AND PUBLIC WORKS
MULTIPLE COUNTIES 11							
ABAG FINANCE CORPORATION (ALAMEDA, NEWARK,							
ROCKLIN, WATSONVILLE) 12	9,400,000	1	•	-			_
ALAMEDA-CONTRA COSTA TRANSIT DISTRICT	28,315,000	1		_			_
CALIFORNIA SPECIAL DISTRICTS ASSOCIATION FINANCE	,_,	•					
CORPORATION (TURLOCK IRRIGATION DISTRICT) 12	22,180,000	1	_			_	
CALIFORNIA SPECIAL DISTRICTS ASSOCIATION FINANCE							
CORPORATION (AMADOR CO WD, ARCADE CREEK RPD,							
AUBURN AREA RPD, BIG BEAR CITY CSD, CALIFORNIA							
PINES CSD, HEBER PUD, IDYLLWILD WD, PLEASANT HILE	ı .						
RPD, VICTORVILLE RPD) 12	8,195,000	1	•	_			_
CALIFORNIA SPECIAL DISTRICTS ASSOCIATION FINANCE							
CORPORATION (CAPISTRANO BEACH SAND, CLOVIS CD,							
ELSINORE WD, INDIAN WELLS WD, SANTA CRUZ PD,							
WEAVERVILLE SAND, YORBA LINDA WD) 12	8,875,000	1	•	-		-	-
COACHELLA VALLEY WATER DISTRICT	681,698	1	•	-		_	-
EAST BAY REGIONAL PARK DISTRICT			•	-		_	45,000,000 1
KIRKWOOD MEADOWS PUBLIC UTILITY DISTRICT	-		2,324,566 1	-		•	43,000,000
METROPOLITAN WATER DISTRICT OF SOUTHERN CALIFORNIA	A -		-	215,000,000	1	•	-
MODESTO IRRIGATION DISTRICT			_	-	•	•	-
MONTEREY BAY UNIFIED AIR POLLUTION CONTROL							
DISTRICT	-		-			_	-
M-S-R PUBLIC POWER AGENCY	-		-	-		_	-
NEVADA IRRIGATION DISTRICT	-		•	8,300,000	1	-	-
NORTHERN CALIFORNIA POWER AGENCY	-		•	-,,	•	-	
PANOCHE WATER DISTRICT	-		÷	4,660,000	1	-	•
				1,222,000	•		

ISSUER	AIRPORTS, PORTS AND MARINAS	POWER GENERATION/ TRANSMISSION		BRIDGES AND HIGHWAYS, STREET CONSTRUCTION, PUBLIC TRANSIT	PRISONS, JAILS AND CORRECTIONAL FACILITIES	CONVENTION CENTERS, PUBLIC BUILDINGS, EQUIPMENT
SOUTH COAST AIR QUALITY MANAGEMENT DISTRICT	-	-		-	-	60,000,000 1
SOUTHERN CALIFORNIA PUBLIC POWER AUTHORITY	-	942,755,000	2	-	-	•
TRANSMISSION AGENCY OF NORTHERN CALIFORNIA	-	60,000,000	1	-	-	•
TURLOCK IRRIGATION DISTRICT	-	-		-	-	-
TOTAL	588,600,000	9 1,672,238,531	16	626,955,477 68	71,866,100	4 775,953,849 43

ISSUER	MULTIPLE CAPITAL IMPROVEMENTS AND PUBLIC WORKS	WASTEWATER COLLECTION/TREATMENT	WATER SUPPLY STORAGE/ DISTRIBUTION	RECREATION AND SPORTS FACILITIES	ALL OTHER CAPITAL IMPROVEMENTS AND PUBLIC WORKS
SOUTH COAST AIR QUALITY MANAGEMENT DISTRICT	•	-	-	-	-
SOUTHERN CALIFORNIA PUBLIC POWER AUTHORITY	•	•	-	-	-
TRANSMISSION AGENCY OF NORTHERN CALIFORNIA	•	•	•	-	-
TURLOCK IRRIGATION DISTRICT	-	-	748,835 15	-	-
TOTAL	2,557,360,290 155	549,479,967 58	710,700,172 62	46,770,000	7 212 752 082 20
1 471114	2,351,300,290 133	347,417,701 30	110,100,172 02	40,770,000	7 212,352,082 29

TABLE A-17 CALIFORNIA PUBLIC DEBT ISSUANCE BY TYPE FOR THE PERIOD JANUARY 1, 1989 TO DECEMBER 31, 1989*

	# of		_% of
STATE ISSUES	<u>Issues</u>	<u>Amount</u>	<u> Total</u>
Notes			
Revenue anticipation notes	1	\$3,000,000,000	13.4
Bonds			
Conduit revenue (Private obligor) bonds	45	\$1,747,890,529	7.8
General obligation bonds	35	1,615,000,000	7.2
Other bonds Public lease revenue bonds	1 1	19,805,000	0.1
Revenue (Public enterprise) bonds		29,345,000 <u>469,180,</u> 000	0.1 2.1
Subtotal	<u>5</u> 87	\$3,881,220,529	17.4
Certificates of Participation	1	\$36,870,000	0.2
TOTAL STATE ISSUES	89	\$6,918,090,529	30.9
LOCAL ISSUES			
Notes			
Bond anticipation notes	10	\$179,405,000	0.8
Grant anticipation notes	6	6,940,000	0.0
Other notes Revenue anticipation notes	11 11	189,705,000	0.8
Tax allocation notes	7	146,356,698 48,750,000	0.7 0.2
Tax and revenue anticipation notes	242	2,970,490,000	13.3
Tax anticipation notes Subtotal	1 288	<u>40,000,000</u> \$3,581,646,698	<u>0.2</u> 16.0
n 1	200	#3,301,040,070	10,0
Bonds Conduit revenue (Private obligor) bonds	11/	#1 500 (00 7/5	/ 7
General obligation bonds	114 47	\$1,508,699,745 516,438,000	6.7 2.3
Limited tax obligation bonds	63	1,116,588,880	5.0
Other bonds Public lease revenue bonds	31	909,520,107	4.1
Revenue (Public enterprise) bonds	20 50	364,070,000 2,955,864,760	1.6 13.2
Special assessment bonds	176	708,320,412	3.2
Tax allocation bonds	<u>69</u>	923,810,289	4.1
Subtotal	570	\$9,003,312,193	40.3
Financing Leases	18	\$11,196,641	0.1
Commercial Paper	2	\$96,000,000	0.4
Certificates of Participation	165	\$2,746,066,163	12.3
TOTAL LOCAL ISSUES	1,043	\$15,438,221,695	69.1
TOTAL CALIFORNIA PUBLIC DEBT ISSUANCE	1,132	\$22,356,312,224	100.0

^{*}Figures may not add due to rounding.

Totals may include taxable debt issuances as well as issuance for the purpose of refunding existing indebtedness.

California Debt Advisory Commission, February 15, 1989.

TABLE A-18 CALIFORNIA PUBLIC DEBT ISSUANCE BY PURPOSE FOR THE PERIOD JANUARY 1, 1989 TO DECEMBER 31, 1989*

	# of <u>Issues</u>	<u>Amount</u>	% of <u>Total</u>
STATE ISSUES			
Interim Financing Cash-flow, interim financing	1	\$3,000,000,000	13.4
Housing Multifamily housing Single-family housing Subtotal	1 <u>9</u> 10	\$9,150,000 <u>904,214,438</u> \$913,364,438	0.0 <u>4.0</u> 4.1
Hospital and Health Care Facilities Health care facilities Hospital Other/multiple health care purposes Subtotal	12 5 <u>5</u> 22	\$281,676,091 226,430,000 269,575,000 \$777,681,091	1.3 1.0 <u>1.2</u> 3.5
Capital Improvements and Public Works Multiple capital improvements Other capital improvements Parking Parks/open space Power generation/transmission Prisons/jails/correctional facilities Public building Solid waste recovery facilities Subtotal	2 1 1 8 2 8 1 <u>8</u> 31	\$19,000,000 19,805,000 13,175,000 144,000,000 167,780,000 171,000,000 36,870,000 172,000,000 \$743,630,000	0.1 0.1 0.6 0.8 0.8 0.2 <u>0.8</u>
Education College/university facility K-12 school facility Other/multiple educational uses Subtotal	11 10 2 23	\$713,785,000 707,000,000 <u>46,930,000</u> \$1,467,715,000	3.2 3.2 <u>0.2</u> 6.6
Commercial and Industrial Development Industrial development Pollution control Subtotal	1 1 2	\$1,800,000 13,900,000 \$15,700,000	0.0 <u>0.1</u> 0.1
TOTAL STATE ISSUES	89	\$6,918,090,529	31.0
LOCAL ISSUES Interim Financing			
Cash-flow, interim financing	253	\$3,097,065,000	13.9
Housing Multifamily housing Single-family housing Subtotal	52 9 61	\$814,770,000 <u>245,144,745</u> \$1,059,914,745	3.6 1.1 4.7
Hospital and Health Care Facilities Health care facilities Hospital Other/multiple health care purposes Subtotal	7 15 <u>8</u> 30	\$76,383,765 650,997,533 131,185,000 \$858,566,298	0.3 2.9 <u>0.6</u> 3.8
Capital Improvements and Public Works Airport Bridges and highways Convention center Equipment	6 2 1 21	\$284,785,000 4,413,607 350,000,000 206,719,849	1.3 0.0 1.6 0.9

TABLE A-18 CALIFORNIA PUBLIC DEBT ISSUANCE BY PURPOSE FOR THE PERIOD JANUARY 1, 1989 TO DECEMBER 31, 1989*

	# of <u>Issues</u>	Amount	% of Total
LOCAL ISSUES (Continued)			
Capital Improvements and Public Works (Continued)			
Flood control/storm drainage	6	11,166,232	0.0
Multiple capital improvements	155	2,557,360,290	11.4
Other capital improvements	6	34,601,410	0.2
Parking	8	88,565,000	0.4
Parks/open space	4	51,712,741	0.2
Ports and marinas	3	303,815,000	1.4
Power generation/transmission	16	1,672,238,531	7.5
Prisons/jails/correctional facilities Public building	4	71,866,100	0.3
Public transit	21	219,234,000	1.0
Recreation and sports facilities	5	408,848,858	1.8
Solid waste recovery facilities	7	46,770,000	0.2
Street construction and improvements	5	26,306,699	0.1
Wastewater collection and treatment	61	213,693,012	1.0
Water supply/storage/distribution	58	549,479,967	2.5
Subtotal	<u>62</u> 451	710,700,172	<u>3.2</u> 34.9
Jubiotal	421	\$7,812,276,468	34.9
Education			
College/university facility	7	\$92,070,000	0.4
K-12 school facility	57	521,581,890	2.3
Other/multiple educational uses		228,926,898	
Subtotal	<u>37</u> 101	\$842,578,788	1.0 3.8
	, • .	JO42,570,700	3.0
Redevelopment			
Redevelopment, multiple uses	93	\$1,528,350,396	6.8
Commencial and Industrial B. (
Commercial and Industrial Development			
Commercial development	4	\$19,100,000	0.1
Industrial development Subtotal	<u>46</u> 50	<u> 156, 180, 000</u>	<u>0.7</u> 0.8
Santotat	50	\$175,280,000	0.8
Other Purposes (than listed above)	4 .	\$64,190,000	0.3
TOTAL LOCAL TORUGO			
TOTAL LOCAL ISSUES	1,043	\$15,438,221,695	69.1
TOTAL CALIFORNIA PUBLIC DEBT ISSUANCE	1,132	\$22,356,312,224	100.0
	1,132	455131013151554	100.0

^{*}Figures may not add due to rounding.

Totals may include taxable debt issuances as well as issuance for the purpose of refunding existing indebtedness.

California Debt Advisory Commission, February 15, 1989.

A-23

TABLE A-19 CALIFORNIA PUBLIC DEBT ISSUANCE BY COUNTY OF ORIGIN FOR THE PERIOD JANUARY 1, 1989 TO DECEMBER 31, 1989*

	# OF ISSUES	AMOUNT	% OF TOTAL
STATE	89	\$6,918,090,529	30.94%
ALAMEDA	53	785,444,673	3.51%
AMADOR	1	150,000	0.00%
BUTTE	. 6	28,350,079	0.13%
CALAVERAS	5	7,446,218	0.03%
COLUSA	1	1,000,000	0.00%
CONTRA COSTA	26	353,616,471	1.58%
DEL NORTE	3	6,515,000	0.03%
EL DORADO	3	61,379,260	0.27%
FRESNO	23	170,056,332	0.76%
GLENN	2	2,575,192	0.01%
HUMBOLDT	3	6,200,000	0.03%
IMPERIAL	7	18,145,000	0.08%
KERN	30	149,046,873	0.67%
KINGS	7	21,032,000	0.09%
LAKE	. 4	5,206,457	0.02%
LASSEN	4	9,317,000	0.04%
LOS ANGELES	162	5,276,840,218	23.60%
MADERA	8	33,702,500	0.15%
MARIN	8	40,222,741	0.18%
MENDOCINO	6	28,733,294	0.13%
MERCED	9	32,647,500	0.15%
MONO	1	4,910,000	0.02%
MONTEREY	14	55,438,811	0.25%
NAPA	4	11,277,341	0.05%
NEVADA	8	24,999,703	0.11%
ORANGE	83	1,161,293,105	5.19%
PLACER	8	60,340,288	0.27%
PLUMAS	1	95,000	0.00%
RIVERSIDE	105	1,091,441,334	4.88%
SACRAMENTO	28	412,161,332	1.84%
SAN BENITO	1	4,720,000	0.02%
SAN BERNARDINO	51	808,495,825	3.62%
SAN DIEGO	62	1,256,373,167	5,62%
SAN FRANCISCO	7	135,358,434	0.61%
SAN JOAQUIN	14	223,957,153	1.00%
SAN LUIS OBISPO	9	15,630,306	0.07%
SAN MATEO	24	89,300,757	0.40%
SANTA BARABRA	13	63,003,051	0.28%
SANTA CLARA	31	311,859,500	1.39%
SANTA CRUZ	6	48,475,000	0.22%
SHASTA	11	100,535,169	0.45%
	• •		V.72A

A-233

TABLE A-19 CALIFORNIA PUBLIC DEBT ISSUANCE BY COUNTY OF ORIGIN FOR THE PERIOD JANUARY 1, 1989 TO DECEMBER 31, 1989*

	# OF 188UES	AMOUNT	% OF TOTAL
SIERRA	1	850,000	0.00%
SISKIYOU	3	12,800,000	0.06%
SOLANO	12	157,718,628	0.71%
SONOMA	30	95,982,663	0.43%
STANISLAUS	8	93,076,312	0.42%
SUTTER	. 2	8,155,000	0.04%
TEHAMA	1	3,600,000	0.02%
TRINITY	2	3,250,000	0.01%
TULARE	6	17,970,000	0.08%
TUOLUMNE	1	3,100,000	0.01%
VENTURA	24	224,257,574	1.00%
YOLO	5	16,515,000	0.07%
YUBA	3	9,955,800	0.04%
MULTIPLE COUNTIES	93	1,873,698,634	8.38%
TOTAL LOCAL ISSUES	1,043	\$15,438,221,695	69.06%
TOTAL STATE & LOCAL ISSUES	1,132	\$22,356,312,224	100.00%

Alpine, Inyo, Mariposa, and Modoc counties had no reported debt issuances for 1989.

Totals may include taxable issuances as well as issuances for the purpose of refunding existing indebtedness. California Debt Advisory Commission, February 15, 1990

^{*}Figures may not add due to rounding.

NOTES

- 1. Figures may include short-term debt, taxable debt, and debt issued to refund existing indebtedness. Amounts are reported to the California Debt Advisory Commission under Section 8855(g) of the Government Code. Figures may not add due to rounding. All percentage comparisons in the report are based on the actual figures, not the rounded version thereof.
- 2. Long-term includes all issues except interim finance issues.
- 3. Short-term includes interim finance issues.
- 4. Negotiated sales include private placements as well as negotiated financings.
- 5. The type of issuer was determined through a review of the official statement for the financing and/or publications made available by the State Controller's office and others.
- 6. The total used for the % of total calculation in \$22,356,312,224. Figures are rounded to two digits and therefore may not add to the total.
- 7. Includes the Los Angeles Department of Water and Power, the Los Angeles Department of Airports, the Port of Oakland as well as certain assessment and improvement districts.
- 8. Includes districts created under the provisions of the Mello-Roos Community Facilities Act of 1982, as amended.
- 9. California Fairs Financing Authority is a joint powers agency formed by Solano and El Dorado Counties, and the 22nd District Agricultural Association, the 32nd District Agricultural Association, and the 46th District Agricultural Association.
- 10. Refunding amount is estimated from reports filed with California Debt Advisory Commission, the official statement for the issue, and other available information. This information may be updated as more accurate information becomes available.
- 11. Includes entities whose boundaries overlap county lines.
- 12. Issued through the use of a joint issuance technique such as dedicated pools, blind pools, insurance liability pools, and local government COP/TRAN issues.

ABBREVIATIONS

ABAG	Association of Bay Area Governments	INDUS	Industrial
AD	Assessment District	JUHSD	Joint Union High School District
APTS	Apartments	LA	Los Angeles
ASSOC	Association	LACS/CCD	Los Angeles County School and Community
AVE	Avenue	•	College District
BLVD	Boulevard	LGFA	Local Government Finance Authority
BUS	Business	LID	Local Improvement District
CA	California .	LTD	Limited
CCD	Community College District	MRGD	Merged
CCFC	California Cities Financing Corporation	MAINT	Maintenance
CD	Cemetery District	NO	Number
CDC	Community Development Commission	PD	Port District
CFD	Community Facilities District	RD	Road
CO	County/Company	RDA	Redevelopment Agency
COP	Certificates of Participation	RPD	Recreation and Parks District
CORP	Corporation	SAND	Sanitary District
CSAC	County Supervisors Association of California	SD	School District
CSBAFC	California School Boards Association Finance	SDALG	San Diego Area Local Government
	Corporation	ST	Street
CSD	Community Services District	TECH	Technical
CTR	Center	TRAN	Tax and Revenue Anticipation Notes
DIST	District	UC	University of California
DR	Drive	UD	Utility District
GNMA	Government National Mortgage Association	UHSD	Union High School District
ID .	Improvement District	USD	Unified School District
INC	Incorporated	WD	Water District/Agency