# **California Debt and Investment Advisory Commission**

# 2001 SUM RY OF CALL ORNIA PUBLIC DEPTIS

State Treasurer and Chair

**CDIAC #02-7** 

## 2001 SUMMARY OF CALIFORNIA PUBLIC DEBT

## CALIFORNIA DEBT AND INVESTMENT ADVISORY COMMISSION

915 Capitol Mall, Room 400

or

P.O. Box 942809 Sacramento, CA 94209-0001 (916) 653-3269

The California Debt and Investment Advisory Commission complies with the Americans With Disabilities Act (ADA). If you need additional information or assistance, please contact the Commission at (916) 653-3269.

### CALIFORNIA DEBT AND INVESTMENT ADVISORY COMMISSION

The California Debt and Investment Advisory Commission was created by the California Legislature to assist state and local agencies with the issuance, monitoring, and management of public debt and the investment of public funds through its research and technical assistance programs. CDIAC also acts as the state's clearinghouse for public debt issuance information.

The California Debt and Investment Advisory Commission members for the year 2002 are:

Phil Angelides California State Treasurer and Chair

Gray Davis Governor or Tim Gage Director Department of Finance

Kathleen Connell State Controller

Charles Poochigian State Senator Mike Machado State Senator

Louis J. Papan State Assemblyman

Joseph Simitian State Assemblyman

**Susan Leal** Treasurer City & County of San Francisco

**Donna Linton** Assistant County Administrator Alameda County

Additional information concerning this report or the programs of the California Debt and Investment Advisory Commission may be obtained by contacting:

Lisa M. Harris California Debt and Investment Advisory Commission (916) 653-3269

### ACKNOWLEDGMENT

The California Debt and Investment Advisory Commission (CDIAC) collects, compiles, and disseminates information on all public debt issued in California, and wishes to thank those public agencies that make the timely publication of information possible by promptly filing their CDIAC reports pursuant to Section 8855(h)-(J) of the California Government Code. So that public debt information may continue to be provided in a useful manner, the Commission would be pleased to receive any comments on this report.

Comments are appreciated and may be sent to the California Debt and Investment Advisory Commission, 915 Capitol Mall, Room 400, Sacramento, California, 95814. Comments may also be sent by e-mail to CDIAC@treasurer.ca.gov, by calling (916) 653-3269, or by facsimile (916) 654-7440.

## TABLES

#### Page

2001 Summary of	California Public Debt Issuance	i
Table 1:	Overview of 2001 Public Debt Financings by Type of Issuer	1
Table 2:	Summary of 2001 Public Debt Financings by Type of Issuer and Type of Debt Instrument	3
Table 3:	Summary of 2001 Public Debt Financings by Type of Issuer and Purpose of Financings	7
Table 4:	Summary of Taxable 2001 Public Debt Financings	11
Table 5:	Summary of 2001 Public Debt Financings Which Refund Existing Indebtedness	18
Table 6:	Overview of 2001 Debt Financings and Refundings by State Issuers	36
Table 7:	Summary of 2001 State Debt Financings by Type of Debt Instrument	37
Table 8:	Summary of 2001 State Debt Financings by Purpose of the Financing	38
Table 9:	Overview of 2001 Debt Financings and Refundings by Local Issuers	40
Table 10:	Summary of 2001 Local Debt Financings by Type of Debt Instrument	96
Table 11:	Summary of 2001 Local Debt Financings by Purpose of the Financing	204
Table 12:	Summary of 2001 Local Debt Financings for Capital Improvements and Public Works	300
Table 13:	Summary of 2001 Public Debt Financings Land-Based Issues	328
Table 14:	Summary of 2001 Student Loan Corporation Debt Financings by Type and Purpose	336
Table 15:	2001 California Public Debt Issuance by Type and Refunding	337
Table 16:	2001 California Public Debt Issuance by Purpose and Refunding	338
Table 17:	2001 California Public Debt Issuance by County of Origin and Refunding	341
Reference Notes		343
Abbreviations		344

## 2001 SUMMARY OF CALIFORNIA PUBLIC DEBT ISSUANCE

This summary provides information on the major components of debt issued by public agencies in California for 2001. The total dollar volume reported for the year amounts to slightly over \$45 billion. This total involves many facets—it includes both long-term and short-term debt, tax-exempt and taxable debt, as well as debt issued for the purpose of refunding existing indebtedness. Its value for financing professionals and policymakers, though, lies in the make-up of the numbers who issues the debt, how is the debt issued, and what is the debt for? The following summary tables present an informative look at the debt and answer the previous questions.

Debt issuance in California is governed by a number of factors—the economy, public need, and the availability of funds. The overall economy of California and the nation remained flat, and interest rates remained low for the fifth consecutive year, largely due to the Federal Reserve trying to stimulate economic growth through monetary policy. Both local and state agencies facing tough budgetary scenarios turned to debt issuance to address pent-up demand for new projects, repair of infrastructure, and cash-flow needs. The tables presented in this report include information on both state and local agencies, and for individual jurisdictions. The summary tables are compiled by data totals that are typically requested from the Commission.

To obtain more detailed analyses, readers may contact CDIAC for a staff query or request the 2001 *Data on Disk*, a complete data set for the year available either on diskette or through e-mail. This ASCII data file also may be downloaded from CDIAC's website (www.treasurer.ca.gov/cdiac/cdiac.htm).

The following tables include the dollar volume for all of the taxable and tax-exempt, long-term and short-term, and refunding debt issued, unless otherwise noted. A brief synopsis of each table follows.

#### **Overview Tables**

Debt information by all of the types of agencies is included in the three overview tables. They are:

- Type of Issuer. This table shows the total dollar volume and number of issues sold by agencies in California that issue debt. It includes both long-term and short-term debt and compares the percentage of each type of agencies' debt to the total amount of debt issued for the year.
- Type of Issuer and Type of Debt. This table aggregates agencies' debt by type of issuer and the type of instrument used to sell the debt. It shows the total volume for notes, general obligation bonds, various categories of revenue bonds, tax allocation bonds, and certificates of participation.

- Type of Issuer by Purposes of Financings. This table shows major categories reported by total dollar volume for interim financing, education, housing, commercial and industrial development, hospitals and health care, capital improvements and public works (the majority of this category shows the use for infrastructure), redevelopment and other purposes.
- The Taxable Table and Refunding Table. The next two tables list individual debt issues that are state or federally taxable and those that have been sold to refund part or all of a prior debt issue.
  - Taxable Table. This table lists each bond issue that has been identified as either federally or state taxable. The issues are sorted by state, local agencies with the county of the jurisdiction and the name of the agency, and student loan corporation. The type and purpose of each issue is identified, as well as its taxable status.
  - Refunding Table. This table lists only the state and local agency issues where some portion of the principal amount is devoted to the repayment of prior debt. In some cases, the total amount is refunded; in others, the issue also contains new money debt.

#### **State Summary Tables**

The next group of tables summarizes debt issuance for the State of California and its agencies.

 Overview of State Issuers. This table summarizes all of the debt issued by the State of California, its agencies and departments. It presents the total dollar volume by state agency, commission or department, the number of issues sold, the percentage of the total state issuance and, the total (if any) for refunding prior debt.

- State Issuer by Type of Debt. Information on the various debt instruments sold by the State of California and its agencies is contained in this table. This table identifies the number and dollar volume of notes, general obligation and revenue bonds sold in 2001.
- State Issuer by Purpose of Debt. The final summary table of State issuance aggregates the total dollar volume and number of issues categorized by the purpose for which the debt was sold. State funding for infrastructure projects is detailed in the capital improvements and public works category.

#### **Local Agency Summary Tables**

The next five tables contain the summaries for local agencies. Each table is organized by county and then jurisdiction within the county. Local agencies whose boundaries span several counties, i.e., statewide financing authorities, joint union. school districts, etc., are placed at the end of each section under *Multiple Counties*.

The first three tables contain debt information on all issues sold by local agencies. Selected information from the local debt data is excerpted for two tables—the *Mello-Roos Table* and the *Capital Improvements and Public Works Table*.

- Local Agency Overview of Debt. This table contains the aggregate dollar amount and number of issues for all local agencies issuing debt in 2001. The table presents the agency totals, the percentage of the total dollar volume of local debt, the amount refunded and the percent of each agency's debt that is refunded.
- Local Agency Issuer by Type of Debt. This table lists each agency and the make-up of their debt issuance by type of debt instrument for the year. The debt is categorized by

notes, general obligation bonds, various types of revenue bonds, tax allocation bonds, certificates of participation and other types of debt.

- Local Agency Issuer by Purpose of Debt. Data in this table profiles the purposes for which agencies issue debt. These categories include interim financing, education, housing, commercial and industrial development, hospitals and health care and redevelopment. The table also summarizes capital improvements and public works issuances that are for infrastructure projects.
- Local Agency Funding for Capital Improvements and Public Works. This table refines the capital improvements and public works category presented in the prior table. Information in this table contains the totals for local agency issuance for airports, prisons, water or wastewater, or transportation-related projects, etc.
- Local Agency Land-Based. This table reflects an ongoing interest in the use of special assessment and Mello-Roos Community Facilities Districts bonds. These methods of financing have been used extensively in California and have provided two avenues for local agencies to use to build needed local infrastructure and educational facilities. The data in this table are selected from the local issuance information and show the total dollar amount sold, the amount refunded (if any), and the type and purpose for which the debt was issued.

#### **Other Summary Tables**

• The Summary of Student Loan Corporation Debt Financings. This table contains the principal dollar amount sold, any refunding amount, the type of debt and purpose by student loan corporations for 2001.

- 2001 Types and Refunding, 2001 Purposes and Refunding, 2001 Debt by County of Origin and Refunding. These three tables present the grand totals for 2001 by debt, purpose and county categories. Each table presents the information by state, local agency and student loan corporation. These tables aggregate the details contained in the Summary Tables. The tables note the number of issues, the dollar volume and percentage of the total volume, as well as refunding amounts and percentage of the principal amount sold.
- The *Type* and *Purpose* tables are available on the CDIAC website for the prior year and are updated monthly as CDIAC receives reports of debt issuance for the current year.

#### Authority for Collection of Information

The debt issuance information contained in this document was furnished to the California Debt and Investment Advisory Commission under the provisions of Section 8855 (g) of the California Government Code. Data includes information for issues sold from January 1 through December 31, 2001, and reported to the Commission by February 15, 2001, by state, local agencies and student loan corporations. The data is not audited by the Commission.

Debt information gathered throughout the year is available in several formats. This publication is a companion to:

• 2001 Calendar of Debt Issuance. This is a compilation of each debt issue reported sold in 2001. It is organized by county and issuer and presents the year's history of each agency's debt issuance. It is a printed record of the detail for the 2001 Summary of California Public Debt.

- 2001 Annual Report. The Annual Report provides an overview of California public debt issuance in 2001 and of the Commission's activities and accomplishments in 2001. The data contained in this report may differ somewhat from the 2001 Summary of California Public Debt. The data generated for this report reflects more recent changes to CDIAC's debt issuance database.
- 2001 Data on Disk: This is a complete data set for the year. This ASCII file may be downloaded from CDIAC's website or is available either on diskette or through e-mail upon request.

iv



•

 ${\color{black}\bullet}$ 

#### TABLE 1 OVERVIEW OF 2001 PUBLIC DEBT FINANCINGS BY TYPE OF ISSUER

	# of Issues	<b>Issued</b> Amount $(\$)^1$	% of Total
Type of Issuer			
County Board of Education	36	288,840,000	0.64
Community College District	69	1,089,307,009	2.40
Community Facilities District <sup>5</sup>	95	922,692,665	2.04
City Government	228	5,900,258,402 _	13.03
County Government	82	2,946,362,869	6.50
County Water District	4	138,675,000	0.31
Community Services District	· 1	1,170,000	0.00
City/County Government	12	830,695,000	1.83
State Programs & Departments	49	2,931,059,441	6.47
Fire Protection District	14	90,345,000	0.20
Housing Authority	53	365,789,657	0.81
Hospital District	2	5,499,638	0.01
Harbor Port District <sup>4</sup>	5	552,790,000	1.22
Issuing Agency	1	381,363	0.00
Irrigation District	7	306,740,000	0.68
Industrial Development Authority	10	35,020,000	0.08
State Instrumentalities	48	1,507,359,126	3.33
Joint Powers Agency <sup>2</sup>	44	1,443,095,000	3.19
JPA, Marks Roos <sup>2</sup>	263	5,822,440,063	12.85
Metropolitan Water District <sup>2</sup>	6	793,420,000	1.75
Municipal Utility District	5	628,610,000	1.39
Municipal Water District <sup>2</sup>	5	146,253,234	0.32
Non-Profit Corporation <sup>2</sup>	7	141,450,000	0.31
Park & Recreation District	3	23,650,000	0.05
Public Utility District	9	16,479,496	0.04
Redevelopment Agency	89	1,304,388,991	2.88
Sanitary District	2	15,215,000	0.03



•

۲

•

#### TABLE 1 OVERVIEW OF 2001 PUBLIC DEBT FINANCINGS BY TYPE OF ISSUER

	# of Issues	Issued Amount (\$) <sup>1</sup>	% of Total
Type of Issuer	183005		<u> </u>
K-12 School District	762	6,241,629,281	13.78
Sewer District	1	21,370,000	0.05
Sanitation, Flood Control District <sup>2</sup>	3	2,838,300	0.01
State Joint Powers Agency	2	96,275,000	0.21
Student Loan Corporation	5	244,700,000	0.54
State	64	8,893,980,000	19.63
Transit Authority <sup>2</sup>	12	1,095,491,940	2.42
Transit District	2	192,450,000	0.42
Water Agency, Authority	2	81,560,000	0.18
Water District	10	179,241,261	0.40
TOTAL ISSUES	2,012	45,297,522,736	100.00



# TABLE 2SUMMARY OF 2001 PUBLIC DEBT FINANCINGSBY TYPE OF ISSUER AND TYPE OF DEBT INSTRUMENT(AGGREGATE \$ AMOUNT ISSUED AND NUMBER OF ISSUES<sup>1</sup>)

TYPE OF ISSUR	•	NOTES/COMMERCIAL		TION ONDS	SALES/LTD OBLIGATION BO		PUBLIC LBJ ENTERPRISE/REVI BC		CONDUIT REV	ENUE ONDS
City Government <sup>4</sup>	609,057,000	44	392,624,603	9	15,495,000	1	3,447,226,325	28	395,997,000	39
City/County Government			88,785,000	5			628,525,000	3		
County Board of Education	285,055,000	35								
Community College District	315,770,000	56	639,772,009	7						
Community Facilities District <sup>5</sup>					916,512,665	94				
Community Services District	1,170,000	1								
County Government	1,984,731,000	37							155,065,790	17
County Water District	2,000,000	1								
Fire Protection District	62,285,000	13					28,060,000	1		
Harbor Port District <sup>4</sup>	375,000,000	1		*			177,790,000	4		
Hospital District			5,499,638	2						
Housing Authority	26,382,000	5							339,407,657	48
Industrial Development Authority									35,020,000	10
Irrigation District							67,460,000	2		
Issuing Agency										
JPA, Marks Roos <sup>2</sup>	90,067,116	20			23,375,000	2	2,272,210,451	81	2,615,299,261	141
Joint Powers Agency <sup>2</sup>	62,480,000	5					333,035,000	17	101,630,000	4
K-12 School District	2,593,660,000	503	2,513,782,789	162			700,000	1		
Metropolitan Water District <sup>2</sup>			172,950,000	2			620,470,000	4		
Municipal Utility District							628,610,000	5		
Municipal Water District <sup>2</sup>	3,000,000	1								
Non-Profit Corporation <sup>2</sup>							30,020,000	1	83,715,000	1
Park & Recreation District	1,025,000	1								
Public Utility District	5,435,000	4					9,511,348	2		
Redevelopment Agency	22,965,000	5					5,390,000	1	136,382,338	19
Sanitary District										

3



#### TABLE 2 SUMMARY OF 2001 PUBLIC DEBT FINANCINGS BY TYPE OF ISSUER AND TYPE OF DEBT INSTRUMENT (AGGREGATE \$ AMOUNT ISSUED AND NUMBER OF ISSUES<sup>1</sup>)

TYPE OF ISSUER	SPECIAL ASSESSMENT BONDS						TAX ALLOCATION BONDS				OTHER BO	NDS	CERTIFICATES PARTICIPATION LEA		OTHER
City Government <sup>4</sup>	394,124,746	45			195,636,449	1	450,097,279	61							
City/County Government					60,755,000	1	52,630,000	3							
County Board of Education							3,785,000	1							
Community College District							133,765,000	6							
Community Facilities District <sup>s</sup>									6,180,000 1						
Community Services District															
County Government	49,128,132	7			107,005,000	1	650,432,947	20							
County Water District	7,135,000	1					129,540,000	2							
Fire Protection District															
Harbor Port District <sup>4</sup>															
Hospital District															
Housing Authority															
Industrial Development Authority															
Irrigation District					75,000,000	1	164,280,000	4							
Issuing Agency							381,363	1							
JPA, Marks Roos <sup>2</sup>			230,632,670	11	485,350,000	1	105,505,565	7							
Joint Powers Agency <sup>2</sup>					666,460,000	4	279,490,000	14							
K-12 School District					2,690,000	2	1,130,796,492	94							
Metropolitan Water District <sup>2</sup>															
Municipal Utility District															
Municipal Water District <sup>2</sup>							143,253,234	4							
Non-Profit Corporation <sup>2</sup>							27,715,000	5							
Park & Recreation District	5,105,000	1	17,520,000	1											
Public Utility District	1,140,648	2					392,500	1							
Redevelopment Agency			1,139,651,653	64											
Sanitary District							15,215,000	2							

4



#### TABLE 2

SUMMARY OF 2001 PUBLIC DEBT FINANCINGS BY TYPE OF ISSUER AND TYPE OF DEBT INSTRUMENT (AGGREGATE \$ AMOUNT ISSUED AND NUMBER OF ISSUES<sup>1</sup>)

TYPE OF ISSUER	NOTES/COMMERCIAL PAPER	GENERAL OBLIGATION BONDS	SALES/LTD TAX OBLIGATION BONDS	PUBLIC LEASE/ ENTERPRISE/REVENUE BONDS	CONDUIT REVENUE BONDS
Sanitation, Flood Control Distri	.ct <sup>2</sup>				
Sewer District				21,370,000 1	
State	5,700,000,000 2	3,193,980,000 62			
State Instrumentalities	104,720,000 2			10,000,000 1	1,392,639,126 45
State Joint Powers Agency				49,460,000 1	46,815,000 1
State Programs & Departments	254,300,000 3			874,280,000 15	1,802,479,441 31
Student Loan Corporation					244,700,000 5
Transit Authority <sup>2</sup>			646,255,000 7	400,000,000 2	
Transit District			168,650,000 1		
Water Agency, Authority				1,560,000 1	
Water District		•		124,745,000 2	
TOTAL	12,499,102,116 739	7,007,394,039 249	1,770,287,665 105	9,730,423,124 173	7,349,150,613 361

CALEGORNIA Debt and Investment Advisoby Commission			SUMMARY OF 2001 Y TYPE OF ISSUER A GREGATE \$ AMOUNT	AND TYPE OF DEB	T INSTRUMENT	-	
TYPE OF ISSUER	SPECIAL ASSESSM	ENT NDS	TAX ALLOCATION	OTHER BONDS	CERTIFICATES PARTICIPATION LB/		OTHE
Sanitation, Flood Control Distr	ict <sup>2</sup>				2,838,300	3	
Sewer District							
State							
State Instrumentalities							
State Joint Powers Agency							
State Programs & Departments							
Student Loan Corporation							
Transit Authority <sup>2</sup>	49,170,000	2			66,940	1	
Transit District					23,800,000	1	
Water Agency, Authority					80,000,000	1	
Water District	5,701,261	3			48,795,000	5	
TOTAL	511,504,787	61	1,387,804,323 76	1,592,896,449 11	3,442,779,620	226	6,180,000

.



#### TABLE 3 SUMMARY OF 2001 PUBLIC DEBT FINANCINGS BY TYPE OF ISSUER AND PURPOSE OF FINANCINGS (AGGREGATE \$ AMOUNT ISSUED AND NUMBER OF ISSUES<sup>1</sup>)

TYPE OF ISSUER         INTERIM FINANCING         EDUCATION         HOUSING         DEVE           City Government <sup>4</sup> 593,620,000         40         10,000,000         1         320,087,000         37         3,561,89           City/County Government         40,000,000         2         40,000,000         2         36           County Board of Education         285,055,000         35         3,785,000         1         20,000,000         2           Community College District         302,770,000         55         786,537,009         14         2         3         3         3         3         3         3         3         3         3         3         3         3         3         <	<u>opment</u> 1
City/County Government       40,000,000 2         County Board of Rducation       285,055,000 35       3,785,000 1         Community College District       302,770,000 55       786,537,009 14         Community Facilities District <sup>3</sup> 260,385,210 29         Community Services District       1,170,000 1         County Government       1,980,206,000 36       36,870,000 1         County Water District       2,000,000 1         Fire Protection District       62,285,000 13         Harbor Port District <sup>4</sup> 21,500,000 2         Housing Authority       21,500,000 2         Industrial Development Authority       35,020,000 1         Irrigation District       35,020,000 1	1
County Board of Education         285,055,000         35         3,785,000         1           Community College District         302,770,000         55         786,537,009         14           Community Facilities District <sup>5</sup> 260,385,210         29         29           Community Services District         1,170,000         1         155,065,790         17           County Government         1,980,206,000         36         36,870,000         1         155,065,790         17           County Water District         2,000,000         1         155,065,790         17           County Water District         62,285,000         13         1         155,065,790         17           Harbor Port District <sup>4</sup> 82,285,000         13         1         155,065,790         17           Hospital District         21,500,000         2         344,289,657         51           Industrial Development Authority         21,500,000         2         344,289,657         51           Industrial Development Authority         35,020,000         1         35,020,000         35,020,000           Irrigation District         1         1         1         35,020,000         1	
Community College District       302,770,000       55       786,537,009       14         Community Facilities District <sup>5</sup> 260,385,210       29         Community Services District       1,170,000       1         County Government       1,980,206,000       36       36,870,000       1         County Government       1,980,206,000       36       36,870,000       1       155,065,790       17         County Water District       2,000,000       1       1       155,065,790       17         County Water District       62,285,000       13       1       155,065,790       17         Harbor Port District <sup>4</sup> 1       1       1       1       1       1       1         Housing Authority       21,500,000       2       344,289,657       51       35,020,000         Industrial Development Authority       35,020,000       35,020,0	
Community Facilities District's260,385,21029Community Services District1,170,0001County Government1,980,206,0003636,870,0001County Water District2,000,0001155,065,79017County Water District62,285,00013Harbor Port District'sHousing Authority21,500,0002344,289,65751Industrial Development Authority35,020,000Irrigation DistrictIssuing Agency	
Community Services District       1,170,000       1         County Government       1,980,206,000       36       36,870,000       1       155,065,790       17         County Water District       2,000,000       1       1       155,065,790       17         County Water District       2,000,000       1       1       155,065,790       17         County Water District       62,285,000       13       1       155,065,790       17         Harbor Port District <sup>4</sup> 62,285,000       13       1       155,065,790       17         Housing Authority       21,500,000       2       344,289,657       51         Industrial Development Authority       21,500,000       2       344,289,657       51         Irrigation District       35,020,000       35,020,000       35,020,000       35,020,000         Issuing Agency       1       1       1       1       1	
County Government       1,980,206,000       36       36,870,000       1       155,065,790       17         County Water District       2,000,000       1       1       155,065,790       17         Fire Protection District       62,285,000       13       1       155,065,790       17         Harbor Port District <sup>4</sup> 62,285,000       13       1       155,065,790       17         Hospital District <sup>4</sup> 13       10       10       10       10         Housing Authority       21,500,000       2       344,289,657       51         Industrial Development Authority       13       35,020,000       35,020,000         Irrigation District       15,00,000       2       10,000       10,000         Issuing Agency       10,000 <td< td=""><td></td></td<>	
County Water District2,000,0001Fire Protection District62,285,00013Harbor Port District <sup>4</sup> 13Hospital District14,289,657Housing Authority21,500,0002Industrial Development Authority35,020,000Irrigation District13Issuing Agency14,289,657	
Fire Protection District     62,285,000     13       Harbor Port District <sup>4</sup> Hospital District       Housing Authority     21,500,000     2       Industrial Development Authority     21,500,000     344,289,657       Irrigation District     35,020,000       Issuing Agency     1	
Harbor Port District <sup>4</sup> Hospital District Housing Authority 21,500,000 2 344,289,657 51 Industrial Development Authority 35,020,000 Irrigation District Issuing Agency	
Hospital District     21,500,000     344,289,657     51       Housing Authority     21,500,000     344,289,657     51       Industrial Development Authority     35,020,000     35,020,000       Irrigation District     1     1       Issuing Agency     1     1	
Housing Authority     21,500,000     344,289,657     51       Industrial Development Authority     35,020,000     35,020,000       Irrigation District     15500,000     1500,000	
Industrial Development Authority 35,020,00 Irrigation District Issuing Agency	
Irrigation District Issuing Agency	
Issuing Agency	10
JPA, Marks Roos <sup>2</sup> 23,000,000 2 338,280,731 29 1,300,610,261 104 11,300,00	
	4
Joint Powers Agency <sup>2</sup> 57,100,000 4 19,830,000 2 391,665,000 14	
K-12 School District 2,593,660,000 503 3,640,394,281 258 7,575,000 1	
Metropolitan Water District <sup>2</sup>	
Municipal Utility District	
Municipal Water District <sup>2</sup>	
Non-Profit Corporation <sup>2</sup> 14,310,000 2	
Park & Recreation District 1,025,000 1	
Public Utility District 5,435,000 4	
Redevelopment Agency 167,869,338 24	
Sanitary District	
Sanitation, Flood Control District <sup>2</sup>	



•

#### TABLE 3 SUMMARY OF 2001 PUBLIC DEBT FINANCINGS BY TYPE OF ISSUER AND PURPOSE OF FINANCINGS (AGGREGATE \$ AMOUNT ISSUED AND NUMBER OF ISSUES<sup>1</sup>)

TYPE OF ISSUER	HOSPITAL INDUSTF FACILIT	IAL	CAP IMPROVEMENTS PUBLIC W		REDEVELOPM	BNT	0	THER
City Government <sup>4</sup>	108,116,409	7	4,652,251,145	137	7,020,000	2	205,601,949	3
City/County Government			729,940,000	9			60,755,000	1
County Board of Education								
Community College District								
Community Facilities District <sup>5</sup>			655,437,455	65	6,870,000	1		
Community Services District								
County Government			667,216,079	27			107,005,000	1
County Water District			136,675,000	3				
Fire Protection District			28,060,000	1				
Harbor Port District <sup>4</sup>			552,790,000	5				
Hospital District	5,499,638	2						
Housing Authority								
Industrial Development Authority								
Irrigation District			231,740,000	6			75,000,000	1
Issuing Agency	381,363	1						
JPA, Marks Roos <sup>2</sup>	1,214,865,950	29	2,385,385,451	73	388,342,670	19	160,655,000	3
Joint Powers Agency <sup>2</sup>			246,035,000	13	26,300,000	1	702,165,000	10
K-12 School District								
Metropolitan Water District <sup>2</sup>			793,420,000	6				
Municipal Utility District			628,610,000	5				
Municipal Water District			146,253,234	5				
Non-Profit Corporation <sup>2</sup>			127,140,000	5				
Park & Recreation District			5,105,000	1	17,520,000	1		
Public Utility District			11,044,496	5				
Redevelopment Agency	7,053,000	1			1,129,466,653	64		
Sanitary District			15,215,000	2				
Sanitation, Flood Control District <sup>2</sup>			2,838,300	3				

8



#### TABLE 3 SUMMARY OF 2001 PUBLIC DEBT FINANCINGS BY TYPE OF ISSUER AND PURPOSE OF FINANCINGS (AGGREGATE \$ AMOUNT ISSUED AND NUMBER OF ISSUES<sup>1</sup>)

TYPE OF ISSUER	INTERIM FINANCING		INTERIM FINANCING HOUSING				COMMERCIAL AND INDUSTRIAL DEVELOPMENT		
Sewer District									
State	5,700,000,000	2	2,119,325,000	27	239,550,000	5			
State Instrumentalities	100,000,000	1	661,414,126	13	14,490,000	1	37,590,000	5	
State Joint Powers Agency			49,460,000	1	46,815,000	1			
State Programs & Departments	254,300,000	3	368,765,000	6	1,875,134,441	35			
Student Loan Corporation			244,700,000	5					
Transit Authority <sup>2</sup>	•		66,940	1			,		
Transit District									
Water Agency, Authority									
Water District									
TOTAL	11,983,126,000	703	8,554,123,297	390	4,903,151,487	292	87,471,899	20	



۲

#### TABLE 3 SUMMARY OF 2001 PUBLIC DEBT FINANCINGS BY TYPE OF ISSUER AND PURPOSE OF FINANCINGS (AGGREGATE \$ AMOUNT ISSUED AND NUMBER OF ISSUES<sup>1</sup>)

TYPE OF ISSUER	INDUST	HOSPITAL AND INDUSTRIAL FACILITIES		ITAL AND ORKS	REDEVELOPM	<u>ent</u>	0	THER
Sewer District			21,370,000	1				
State			835,105,000	30				
State Instrumentalities	474,530,000	9	211,310,000	17			8,025,000	2
State Joint Powers Agency								
State Programs & Departments	37,270,000	1	395,590,000	4				
Student Loan Corporation								
Transit Authority <sup>2</sup>			1,095,425,000	11				
Transit District			192,450,000	2				
Water Agency, Authority			81,560,000	2				
Water District			179,241,261	10				
TOTAL	1,847,716,360	50	15,027,207,421	448	1,575,519,323	88	1,319,206,949	21

CALFORNIA DEBT AND INVESTMENT ADVISORY COMMESSION	
Issuer	
STATE ISSUERS	
State of California	
California Department Of Water	
California Housing Finance Ages	
California Housing Finance Ages	n
California Housing Finance Ages	n
California Housing Finance Ages	n
California Housing Finance Age	Q
California Housing Finance Age	n
California Housing Finance Age	n
California Housing Finance Age	n
California Infrastructure & Ec Bank California Pollution Control F	
TOTAL STATE ISSUERS	
LOCAL ISSUERS	
Alameda	
Rmeryville Public Financing Au	t
Oakland	
Pleasanton	
San Lorenzo Unified School Dis	I
Union City Community Redevelop	m

( ł

( 

	Tax*	Issued		
Issuer	Type	Amount (\$)	Type of Debt	Purpose of Debt
STATE ISSUERS				
State of California				
California Department Of Water Resources	F	2,300,000	Bond anticipation note	Project, interim financing
California Housing Finance Agency	F	66,000,000	Conduit revenue bond	Single-family housing
California Housing Finance Agency	F	15,595,000	Conduit revenue bond	Multifamily housing
California Housing Finance Agency	F	80,745,000	Conduit revenue bond	Single-family housing
California Housing Finance Agency	F	105,000,000	Conduit revenue bond	Single-family housing
California Housing Finance Agency	F	112,000,000	Conduit revenue bond	Single-family housing
California Housing Finance Agency	F	23,590,000	Conduit revenue bond	Multifamily housing
California Housing Finance Agency	F	144,000,000	Conduit revenue bond	Single-family housing
California Housing Finance Agency	F	126,000,000	Conduit revenue bond	Single-family housing
California Infrastructure & Economic Development	F	730,000	Conduit revenue bond	Industrial development
Bank California Pollution Control Financing Authority	F	5,365,000	Conduit revenue bond	Solid waste recovery facilities
TOTAL STATE ISSUERS		681,325,000		
LOCAL ISSUERS				
Alameda				
<b>Emeryville Public Financing Authority</b>	F	3,420,000	Revenue bond (Pool)	Multifamily housing
Oakland	F	195,636,449	Other bond	Insurance and pension funds
Pleasanton	F	4,432,000	Conduit revenue bond	Multifamily housing
San Lorenzo Unified School District	В	10,750,000	Certificates of participation/leases	Other, multiple educational uses
Union City Community Redevelopment Agency	P	10,430,000	Tax allocation bond	Redevelopment, multiple purposes
Contra Costa				
Contra Costa County	F	7,280,000	Conduit revenue bond	Multifamily housing
Contra Costa County	F	6,280,582	Special assessment bond	Multiple capital improvements, public works
Contra Costa County	F	• •	Other bond	Insurance and pension funds
Danville Financing Authority	P	3,570,000	Revenue bond (Pool)	Redevelopment, multiple purposes



#### TABLE 4 SUMMARY OF TAXABLE 2001 PUBLIC DEBT FINANCINGS

Issuer	Тах* Туре	Issued Amount(\$)	Type of Debt	Purpose of Debt
LOCAL ISSUERS				
Fresno				
Fresno Joint Powers Financing Authority	F	22,235,000	Public lease revenue bond	Recreation and sports facilities
Huron	В	986,000	Certificates of participation/leases	Water supply, storage, distribution
Imperial				
Imperial Irrigation District	F	75,000,000	Other bond	Insurance and pension funds
Los Angeles				
Arcadia Redevelopment Agency	F		Tax allocation bond	Redevelopment, multiple purposes
Duarte	F	3,910,000	Certificates of participation/leases	Public building
Eastside Union School District	F	3,500,000	Certificates of participation/leases	K-12 school facility
Lancaster Redevelopment Agency	F	500,000	Conduit revenue bond	Multifamily housing
Lawndale Elementary School District	В		Certificates of participation/leases	R-12 school facility
Los Angeles	F	6,400,000	Conduit revenue bond	Multifamily housing
Los Angeles	F	1,700,000	Conduit revenue bond	Multifamily housing
Los Angeles	в	2,460,000	Conduit revenue bond	Multifamily housing
Los Angeles	F	2,240,000	Conduit revenue bond	Multifamily housing
Los Angeles Community Redevelopment Agency	P	4,544,838	Conduit revenue bond	Multifamily housing
Los Angeles Community Redevelopment Agency	P	2,000,000	Tax allocation bond	Redevelopment, multiple purposes
Los Angeles Department of Water and Power	F	39,800,000	Public enterprise revenue	Power generation/transmission
Los Angeles Unified School District	В	84,480,000	Certificates of participation/leases	Other, multiple educational uses
Monrovia Redevelopment Agency	F	8,600,000	Other note	Redevelopment, multiple purposes
Montebello	Ŧ	8,750,000	Certificates of participation/leases	Recreation and sports facilities
Palmdale Community Redevelopment Agency	F	400,000	Conduit revenue bond	Multifamily housing
Regional Airports Improvement Corporation	S	83,715,000	Conduit revenue bond	Airport
Santa Monica Community College District	F	36,995,000	Certificates of participation/leases	College, university facility
Santa Monica-Malibu Unified School District	F	4,755,000	-	K-12 school facility

CALEFORNIA Debt and NVESTMENT Advisory Condession	SUMMAR	Y OF TAXABI	TABLE 4 LE 2001 PUBLIC DEBT	FINANCINGS
Issuer	Tax* Type	Issued Amount(\$)	Type of Debt	Purpose of Debt
LOCAL ISSUERS				
Los Angeles				
South Gate	F	8,500,000	Certificates of participation/leases	Insurance and pension funds
Torrance Redevelopment Agency	F	2,470,143	Tax allocation bond	Redevelopment, multiple purposes
Merced				
Gustine Unified School District	в	1,610,000	Other bond	Other, multiple educational uses
Livingston Union School District	в	1,080,000	Other bond	Other, multiple educational uses
Nevada				
Grass Valley	F	4,052,000	Special assessment bond	Multiple capital improvements, pu
Grass Valley Capital Improvements Authority	F	319,000	Revenue bond (Pool)	works Multiple capital improvements, pu works
Orange		-		
Orange County	F		Conduit revenue bond	Multifamily housing
Orange County	F		Conduit revenue bond	Multifamily housing
Orange County	F		Conduit revenue bond	Multifamily housing
Santa Ana Housing Authority	F	-	Conduit revenue bond	Multifamily housing
Santa Ana Housing Authority	F	260,000	Conduit revenue bond	Multifamily housing
Riverside				
Moreno Valley Unified School District	В	24,000,000	Certificates of participation/leases	Other, multiple educational uses
Rancho California Water District	F		Special assessment bond	Multiple capital improvements, pu works
Riverside County	F	4,638,000	Special assessment bond	Multiple capital improvements, pr works
Riverside County	F		Special assessment bond	Multiple capital improvements, pa works
Riverside County	F	19,596,000	Special assessment bond	Multiple capital improvements, pr works
Riverside County Industrial Development Authori	tar P	3 300.000	Conduit revenue bond	Industrial development

•



# TABLE 4SUMMARY OF TAXABLE 2001 PUBLIC DEBT FINANCINGS

~

Issuer	Tax* Type	Issued Amount (\$)	Type of Debt	Purpose of Debt
	·			
LOCAL ISSUERS				
Sacramento				
California Rural Home Mortgage Finance Authority		100,000,000	Conduit revenue bond	Single-family housing
California Rural Home Mortgage Finance Authority	F	100,000,000	Conduit revenue bond	Single-family housing
California Rural Home Mortgage Finance Authority	F	100,000,000	Conduit revenue bond	Single-family housing
California Rural Home Mortgage Finance Authority	F	100,000,000	Conduit revenue bond	Single-family housing
California Rural Home Mortgage Finance Authority	F	6,000,000	Other note	Single-family housing
California Rural Home Mortgage Finance Authority	F	6,000,000	Other note	Single-family housing
California Rural Home Mortgage Finance Authority	P	6,000,000	Other note	Single-family housing
California Rural Home Mortgage Finance Authority	F	1,456,000	Other note	Single-family housing
California Rural Home Mortgage Finance Authority	F	6,000,000	Other note	Single-family housing
California Rural Home Mortgage Finance Authority	F	6,000,000	Other note	Single-family housing
California Rural Home Mortgage Finance Authority	F	6,000,000	Other note	Single-family housing
California Rural Home Mortgage Finance Authority	F	100,000,000	Conduit revenue bond	Single-family housing
California Rural Home Mortgage Finance Authority	F	100,000,000	Conduit revenue bond	Single-family housing
Sacramento Housing Authority	F	2,350,000	Conduit revenue bond	Multifamily housing
San Bernardino				
Ontario Redevelopment Agency	F	6,895,000	Tax allocation bond	Redevelopment, multiple purposes
San Bernardino County	F	3,310,000	Conduit revenue bond	Multifamily housing
San Bernardino County	F	500,000	Conduit revenue bond	Single-family housing
Yucaipa Redevelopment Agency	F	245,000	Conduit revenue bond	Single-family housing
San Diego				
National City Community Development Commission	F	26,900,000	Tax allocation bond	Redevelopment, multiple purposes
Poway	в	290,350	Special assessment bond	Water supply, storage, distribution
San Diego County	F	20,000,000	Commercial paper	Project, interim financing
San Diego Housing Authority	F	340,000	Conduit revenue bond	Multifamily housing
San Marcos Unified School District CFD No 1	в	3,850,000	Limited tax obligation bond	K-12 school facility
San Marcos Unified School District CFD No 2	в	3,830,000	Limited tax obligation bond	K-12 school facility

TORNIA EBT AND INVESTMENT
ADVISORY COMMISSION

Issuer	Tax* Type	Issued Amount(\$)	Type of Debt	Purpose of Debt
LOCAL ISSUERS				
San Diego				
San Marcos Unified School District CFD No 3	В	2,700,000	Limited tax obligation bond	K-12 school facility
San Francisco				
San Francisco City & County	F	1,850,000	Certificates of participation/leases	Public building
San Francisco City & County	F	23,000,000		Multifamily housing
San Francisco Uptown Parking Corporation	S	19,000,000	Public enterprise revenue bond	Multiple capital improvements, public works
San Joaquin				
Lodi Financing Corporation	В	1,125,000	Certificates of participation/leases	Other purpose
Lodi Financing Corporation	В	1,500,000	Certificates of participation/leases	Other purpose
Lodi Financing Corporation	в	1,125,000	Certificates of participation/leases	Other purpose
Lodi Financing Corporation	В	1,125,000	Certificates of participation/leases	Other purpose
San Joaquin County Housing Authority	₽` ₽	256,000	Conduit revenue bond	Multifamily housing
Santa Clara				
San Jose	F	760,000	Conduit revenue bond	Multifamily housing
San Jose Financing Authority	F	4,580,000	Public lease revenue bond	Convention center
San Jose Financing Authority	F	18,500,000	Public lease revenue bond	Convention center
San Jose Financing Authority	F	24,000,000	Public lease revenue bond	Convention center
Shasta				
Redding Redevelopment Agency	F	6,000,000	Tax allocation bond	Multifamily housing
Solano				
Marine World Joint Powers Authority	F	12,000,000	Revenue anticipation note	Project, interim financing
Marine World Joint Powers Authority	F	12,000,000	Revenue anticipation note	Cash flow, interim financing
Sonoma				
Santa Rosa	P	30,100,000	Public enterprise revenue bond	Wastewater collection, treatment



Issuer	Тах* <u>Туре</u>	Issued Amount(\$)	Type of Debt	Purpose of Debt
LOCAL ISSUERS				
Stanislaus				
Salida Union School District	B	2,000,000	Certificates of participation/leases	K-12 school facility
Yolo				
Woodland	В	12,399,000	Special assessment bond	Multiple capital improvements, public works
Multiple				
ABAG Finance Authority For Nonprofit Corporations	s F	20,435,000	Conduit revenue bond	Multiple capital improvements, public works
ABAG Finance Authority For Nonprofit Corporations	s F	425,000	Conduit revenue bond	Multifamily housing
ABAG Finance Authority For Nonprofit Corporations	s F	1,721,000	Conduit revenue bond	Multifamily housing
California Statewide Communities Development	P	1,960,000	Conduit revenue bond	Multifamily housing
Authority California Statewide Communities Development	F	2,425,000	Conduit revenue bond	Multifamily housing
Authority California Statewide Communities Development	F	400,000	Conduit revenue bond	Multifamily housing
Authority California Statewide Communities Development Authority	Ł	145,000	Conduit revenue bond	Health care facilities
California Statewide Communities Development Authority	F	3,150,000	Conduit revenue bond	Multifamily housing
California Statewide Communities Development Authority	F	845,000	Conduit revenue bond	Multifamily housing
California Statewide Communities Development	F	7,750,000	Conduit revenue bond	College, university facility
Authority California Statewide Communities Development	F	600,000	Conduit revenue bond	Multifamily housing
Authority California Statewide Communities Development	в	650,000	Conduit revenue bond	Health care facilities
Authority California Statewide Communities Development	F	3,700,000	Conduit revenue bond	Multifamily housing
Authority California Statewide Communities Development	F	200,000	Conduit revenue bond	Multifamily housing
Authority California Statewide Communities Development	F	4,984,000	Conduit revenué bond	Multifamily housing
Authority California Statewide Communities Development	F	1,688,000	Conduit revenue bond	Multifamily housing
Authority California Statewide Communities Development	F	2,675,000	Conduit revenue bond	Multifamily housing
Authority				

CALLFORMA DEBT AND NVESTMENT

•

Issuer	Tax* Type	Issued Amount(\$)	Type of Debt	Purpose of Debt
LOCAL ISSUERS				
Multiple				
California Statewide Communities Development Authority	P	2,809,000	Conduit revenue bond	Multifamily housing
California Statewide Communities Development Authority	P	1,232,000	Conduit revenue bond	Multifamily housing
California Statewide Communities Development Authority	F	2,807,000	Conduit revenue bond	Multifamily housing
California Statewide Communities Development Authority	¥	811,000	Conduit revenue bond	Multifamily housing
California Statewide Communities Development Authority	F	200,000	Conduit revenue bond	Multifamily housing
Californía Statewide Communities Development Authority	F	1,000,000	Conduit revenue bond	Multifamily housing
California Statewide Communities Development Authority	F	180,000	Conduit revenue bond	Multifamily housing
California Statewide Communities Development Authority	F		Conduit revenue bond	Multifamily housing
California Statewide Communities Development Authority	F	2,300,000	Conduit revenue bond	Multifamily housing
California Statewide Communities Development Authority	F	2,590,000	Conduit revenue bond	Multifamily housing
California Statewide Communities Development Authority	F	175,000	Conduit revenue bond	Multifamily housing
California Statewide Communities Development Authority	F	1,000,000	Conduit revenue bond	Industrial development
California Statewide Communities Development Authority	F	360,000	Conduit revenue bond	Multifamily housing
TOTAL LOCAL ISSURRS		1,794,730,362		
STUDENT LOAN CORP ISSUERS				
Access to Loans for Learning Student Loan Corporation	В	86,700,000	Conduit revenue bond	Student loans
Chela Pinancial Inc TOTAL STUDENT LOAN CORP ISSUES	S	42,500,000 129,200,000	Conduit revenue bond	Student loans
TOTAL STATE AND LOCAL ISSUERS		2,605,255,362		
*(F=Federal, S=State, B=Both)				

Caleornia Debt and Nvestment Advisory Commission	SUMMARY OF WHICH RE			
ssuer	Issued Amount (\$) <sup>1</sup>	Refunded Amount(\$) <sup>5</sup>	Type of Debt	Purpose of Debt
TATE ISSUERS				
State of California				
California Department Of Veterans Affairs	157,040,000	157,040,000	Conduit revenue bond	Single-family housing
California Department Of Water Resources	260,995,000	260,995,000	Public enterprise revenue	Water supply, storage, distribution
California Educational Facilities Authority	264,104,126	241,240,195	Conduit revenue bond	College, university facil:
California Educational Facilities Authority	14,490,000	14,490,000	Conduit revenue bond	College, university housing
California Educational Facilities Authority	45,000,000	5,000,000	Conduit revenue bond	Student loans
California Housing Finance Agency	202,820,000	80,970,000	Conduit revenue bond	Multifamily housing
California Housing Finance Agency	637,144,441	447,280,132	Conduit revenue bond	Single-family housing
California Infrastructure & Economic Development Bank California Infrastructure & Economic Development	55,600,000 37,000,000	55,026,068 3,290,000	Conduit revenue bond	Other, multiple education uses Recreation and sports
Bank				facilities
California Pollution Control Financing Authority	13,995,000	13,995,000	Conduit revenue bond	Pollution control
California State Public Works Board	32,675,000	32,675,000	Public lease revenue bond	College, university facil
California State Public Works Board	130,465,000	130,465,000	Public lease revenue bond	Prisons, jails, correction facilities
California State University Fresno Association Inc	10,350,000	10,350,000	Public enterprise revenue	College, university housi
State of California	26,725,000	26,725,000	General obligation bond	College, university facil
State of California	204,770,000	204,770,000	General obligation bond	K-12 school facility
State of California	18,905,000	18,905,000	General obligation bond	Prisons, jails, correctio facilities
State of California	835,000	835,000	General obligation bond	Public building
State of California.	58,750,000	58,750,000	General obligation bond	Public transit
State of California	34,800,000	34,800,000	General obligation bond	Seismic safety, improveme repairs



#### TABLE 5 SUMMARY OF 2001 PUBLIC DEBT FINANCINGS WHICH REFUND EXISTING INDEBTEDNESS

	Issued	Refunded		
Issuer	<u>Amount <math>(\\$)^1</math></u>	Amount (\$) <sup>5</sup>	Type of Debt	Purpose of Debt
STATE ISSUERS				
State of California				
State of California	9,645,000	9,645,000	General obligation bond	Water supply, storage, distribution
The Regents of the University of California	131,925,000	90,361,881	Public enterprise revenue	College, university facility
TOTAL STATE ISSUERS	2,587,583,567	2,137,158,276		
LOCAL ISSUERS				
Alameda				
Alameda County	148,455,000	148,455,000	Certificates of participation/leases	Multiple capital improvements, public works
Albany Unified School District	11,390,000	11,390,000	General obligation bond	K-12 school facility
Association of Bay Area Governments	29,465,000	9,184,532	Public lease revenue bond	Multiple capital improvements, public works
Association of Bay Area Governments	485,350,000	299,277,535	Other bond	Public transit
Livermore Redevelopment Agency	36,775,000	2,514,666	Tax allocation bond	Redevelopment, multiple purposes
Oakland	195,636,449	192,370,591	Other bond	Insurance and pension funds
Oakland Joint Powers Financing Authority	134,890,000	134,890,000	Public lease revenue bond	Convention center
Peralta Community College District	8,770,000	8,770,000	General obligation bond	College, university facility
Piedmont Unified School District	17,225,000	17,225,000	General obligation bond	K-12 school facility
Butte				
Chico Public Financing Authority	32,060,000	17,738,424	Tax allocation bond	Redevelopment, multiple purposes
Paradise Irrigation District	9,855,000	9,855,000	Public enterprise revenue	Water supply, storage, distribution
Calaveras				
Calaveras County Water District	7,135,000	7,135,000	Special assessment bond	Multiple capital improvements, public works

.



•

lacksquare

lacksquare

lacksquare

•••••

•

Issuer	Issued <u>Amount <math>(\\$)^1</math></u>	Refunded Amount(\$) <sup>5</sup>	Type of Debt	Purpose of Debt
LOCAL ISSUERS				
Contra Costa				
Brentwood Infrastructure Financing Authority	32,080,000	5,588,705	Revenue bond (Pool)	Redevelopment, multiple purposes
Brentwood Redevelopment Agency	21,415,000	3,008,235	Tax allocation bond	Redevelopment, multiple purposes
Concord	4,125,000	4,125,000	Conduit revenue bond	Multifamily housing
Contra Costa County	107,005,000	10,255,000	Other bond	Insurance and pension funds
Contra Costa County	6,280,582	6,280,582	Special assessment bond	Multiple capital improvements, public works
Contra Costa Water District	113,045,000	110,485,993	Public enterprise revenue	Water supply, storage, distribution
Danville	6,700,000	6,700,000	Certificates of participation/leases	Multiple capital improvements, public works
Delta Diablo Sanitation District	10,505,000	10,505,000	Certificates of participation/leases	Wastewater collection, treatment
Hercules	9,810,000	9,810,000	Special assessment bond	Multiple capital improvements, public works
Lafayette Blementary School District	26,570,000	26,570,000	General obligation bond	K-12 school facility
Liberty Union High School District	19,360,000	19,360,000	General obligation bond	K-12 school facility
Martinez Unified School District	30,045,000	29,726,906	General obligation bond	K-12 school facility
Orinda Union School District	12,700,000	12,441,447	General obligation bond	K-12 school facility
Pleasant Hill Redevelopment Agency	10,355,000	10,355,000	Conduit revenue bond	Multifamily housing
San Pablo Redevelopment Agency	11,732,670	4,315,000	Tax allocation bond	Redevelopment, multiple purposes
San Ramon	13,970,000	12,446,742	Certificates of participation/leases	Multiple capital improvements, public works
San Ramon Valley Unified School District	20,870,000	20,484,675	Certificates of participation/leases	K-12 school facility
West Contra Costa Unified School District	38,865,000	38,756,712	General obligation bond	K-12 school facility



	Issued	Refunded		
Issuer	Amount (\$) <sup>1</sup>	Amount (\$) <sup>5</sup>	Type of Debt	Purpose of Debt
LOCAL ISSUERS				
Bl Dorado				
South Lake Tahoe	11,710,493	9,857,721	Certificates of participation/leases	Health care facilities
South Tahoe Public Utility District	7,850,000	7,850,000	Public enterprise revenue	Water supply, storage, distribution
Fresno				
Fresno	24,440,000	24,440,000	Conduit revenue bond	Multifamily housing
Fresno Unified School District	10,655,000	9,394,516	Certificates of participation/leases	K-12 school facility
Kingsburg Joint Union Elementary School District	3,620,000	3,620,000	General obligation bond	K-12 school facility
Reedley Public Financing Authority	1,950,000	1,950,000	Public lease revenue bond	Wastewater collection, treatment
Selma	3,561,899	2,250,000	Special assessment bond	Industrial development
Selma Public Financing Authority	2,750,000	2,750,000	Revenue bond (Pool)	Redevelopment, multiple purposes
Selma Public Financing Authority	4,100,000	4,100,000	Revenue bond (Pool)	Street construction and improvements
Southwest Public Schools Transportation Authority	66,940	24,688	Certificates of participation/leases	Other, multiple educational uses
Imperial				
Calexico Special Financing Authority	8,375,000	8,375,000	Sales tax revenue bond	Hospital
Imperial	7,875,000	6,581,412	Certificates of participation/leases	Wastewater collection, treatment
Imperial	11,195,000	9,442,885	Certificates of participation/leases	Water supply, storage, distribution
Westmorland Union Elementary School District	1,495,000	1,495,000	General obligation bond	K-12 school facility
Kern				
Bakersfield	4,930,000	4,869,213	General obligation bond	Water supply, storage, distribution
Bakersfield City School District	17,573,840	17,568,906	General obligation bond	K-12 school facility

$\bullet$	
$\bullet$	
$\bullet$	
$\bullet$	
•	
$\bullet$	
$\bullet$	
$\bullet$	ls
•	LO
•	Ke
ě	F
-	L
$\bullet$	<u>Ki</u> K
-	I
	La
$\bullet$	c
-	

CALIFORNIA DEBT AND

NVESTMENT

ADVISORY

	Issued	Refunded		
Issuer	Amount (\$) <sup>1</sup>	Amount (\$)	Type of Debt	Purpose of Debt
LOCAL ISSUERS				
Kern				
Fruitvale School District	11,245,000	11,245,000	General obligation bond	K-12 school facility
Golden Empire Schools Financing Authority	51,600,000	28,353,180	Public lease revenue bond	K-12 school facility
Lost Hills Union School District	3,425,000	3,425,000	General obligation bond	K-12 school facility
Kings				
Kings County Housing Authority	15,710,000	15,710,000	Conduit revenue bond	Multifamily housing
Lemoore Financing Authority	6,600,000	6,600,000	Public lease revenue bond	Multiple capital improvements, public works
Lake				
Clearlake Public Financing Authority	6,825,000	6,064,480	Revenue bond (Pool)	Redevelopment, multiple purposes
Los Angeles				
Arcadia Redevelopment Agency	11,655,000	2,960,591	Tax allocation bond	Redevelopment, multiple purposes
Baldwin Park Unified School District	9,120,000	9,120,000	General obligation bond	K-12 school facility
Beverly Hills Public Financing Authority	10,680,000	9,290,898	Public lease revenue bond	Parking
Beverly Hills Unified School District	13,600,000	13,600,000	General obligation bond	R-12 school facility
Burbank	54,745,000	10,385,000	Public enterprise revenue	Power generation/transmission
Calabasas CFD No 2001-1	28,645,000	28,645,000	Limited tax obligation bond	Multiple capital improvements, public works
Carson Redevelopment Agency	28,625,000	28,625,000	Tax allocation bond	Redevelopment, multiple purposes
Centinela Valley Union High School District	20,105,000	20,105,000	General obligation bond	K-12 school facility
Claremont Redevelopment Agency	8,610,000	7,188,874	Tax allocation bond	Redevelopment, multiple purposes
Duarte	6,000,000	5,593,740	Certificates of participation/leases	Public building
Hawthorne Community Redevelopment Agency	4,535,000	4,535,000	Tax allocation bond	Redevelopment, multiple purposes



	Issued	Refunded		
Issuer	Amount (\$) <sup>1</sup>	Amount (\$) <sup>5</sup>	Type of Debt	Purpose of Debt
LOCAL ISSUERS				
Los Angeles				
Industry	61,935,000	61,463,479	General obligation bond	Multiple capital
Irwindale	8,820,000	1,905,120	Certificates of participation/leases	improvements, public works Multiple capital improvements, public works
Keppel Union School District CFD No 91-1	3,935,000	3,759,585	Limited tax obligation bond	K-12 school facility
La Mirada Redevelopment Agency	17,310,000	15,596,000	Tax allocation bond	Redevelopment, multiple purposes
Lancaster	11,700,000	11,700,000	Conduit revenue bond	Multifamily housing
Lancaster Redevelopment Agency	13,330,000	13,330,000	Conduit revenue bond	Multifamily housing
Long Beach Bond Finance Authority	129,520,000	127,520,000	Public lease revenue bond	Other purpose
Long Beach Unified School District	74,010,000	74,010,000	Certificates of participation/leases	K-12 school facility
Los Angeles	11,165,000	7,165,000	Conduit revenue bond	Multifamily housing
Los Angeles	19,495,000	11,874,742	Conduit revenue bond	Single-family housing
Los Angeles	308,600,000	308,600,000	Public enterprise revenue	Wastewater collection, treatment
Los Angeles County Housing Authority	68,800,000	68,800,000	Conduit revenue bond	Multifamily housing
Los Angeles County Metropolitan Transportation Authority	191,215,000	191,215,000	Sales tax revenue bond	Public transit
Los Angeles County Metropolitan Transportation Authority	49,170,000	48,991,562	Special assessment bond	Public transit
Los Angeles Department of Water and Power	1,986,655,000	1,985,868,668	Public enterprise revenue	Power generation/transmission
Los Angeles Department of Water and Power	640,000,000	317,904,575	Public enterprise revenue	Water supply, storage, distribution
Los Angeles Harbor Department	164,625,000	162,907,283	Public enterprise revenue	Ports, marinas
Manhattan Beach Unified School District	12,020,000	4,461,110	Certificates of participation/leases	K-12 school facility
Manhattan Beach Unified School District	21,513,829	3,070,118	General obligation bond	K-12 school facility
Monrovia Redevelopment Agency	8,600,000	8,500,000	Other note	Redevelopment, multiple purposes

CALLFORMA Debt and f Investment Advisoev Commission	TABLE 5 SUMMARY OF 2001 PUBLIC DEBT FINANCINGS WHICH REFUND EXISTING INDEBTEDNESS				
ssuer	Issued Amount(\$) <sup>1</sup>	Refunded Amount(\$) <sup>5</sup>	Type of Debt	Purpose of Debt	
OCAL ISSUERS					
<u>os Angeles</u> Montebello	8,750,000	8,750,000	Certificates of	Recreation and sports	
Norwalk Community Facilities Financing Authority	12,795,000	8,755,000	participation/leases Public lease revenue bond	facilities Multiple capital improvements, public work	
Palmdale Community Redevelopment Agency	5,200,000	5,200,000	Conduit revenue bond	Multifamily housing	
Paramount Unified School District	26,000,000	13,500,000	Certificates of participation/leases	K-12 school facility	
Paramount Unified School District	5,000,720	5,000,720	General obligation bond	K-12 school facility	
Pasadena	21,210,000	21,210,000	Certificates of	Multiple capital	
Pico Rivera Redevelopment Agency	40,710,000	40,710,000	participation/leases Tax allocation bond	<pre>improvements, public work Redevelopment, multiple purposes</pre>	
Pomona Public Financing Authority	39,165,000	20,501,477	Revenue bond (Pool)	Redevelopment, multiple purposes	
Redondo Beach Public Financing Authority	2,965,000	2,750,000	Tax allocation bond	Redevelopment, multiple purposes	
Regional Airports Improvement Corporation	83,715,000	81,310,000	Conduit revenue bond	Airport	
San Marino Unified School District	6,535,000	6,535,000	General obligation bond	K-12 school facility	
Santa Fe Springs Community Development Commission	28,845,000	4,764,944	Tax allocation bond	Redevelopment, multiple purposes	
Signal Hill Redevelopment Agency	13,880,000	12,427,123	Tax allocation bond	Redevelopment, multiple purposes	
South Gate	8,500,000	8,500,000	Certificates of participation/leases	Insurance and pension fu	
South Gate	2,645,000	2,645,000	Certificates of participation/leases	Multiple capital improvements, public work	
Southern California Public Power Authority	104,480,000	104,480,000	Public enterprise revenue	Power generation/transmis	
Torrance	65,000,000	23,130,703	Conduit revenue bond	Hospital	
		2,470,143	Tax allocation bond	Redevelopment, multiple	



	Issued	Refunded		
Issuer	Amount (\$) <sup>1</sup>	Amount(\$)	Type of Debt	Purpose of Debt
LOCAL ISSUERS				
Los Angeles				
West Covina Unified School District	20,410,000	20,410,000	General obligation bond	K-12 school facility
Marin				•
San Rafael Sanitation District	4,710,000	4,710,000	Certificates of participation/leases	Wastewater collection, treatment
Mendocino				
Mendocino County	7,965,000	7,965,000	Certificates of participation/leases	Public building
Merced				
Los Banos Redevelopment Agency	9,540,000	2,788,704	Tax allocation bond	Redevelopment, multiple purposes
Merced Irrigation District	57,605,000	50,618,678	Public enterprise revenue	Power generation/transmission
Merced Irrigation District	9,780,000	6,483,931	Certificates of participation/leases	Water supply, storage, distribution
Mono				
June Lake Public Financing Authority	1,560,000	600,000	Revenue bond (Pool)	Water supply, storage, distribution
Monterey				
Marina	1,718,000	1,718,000	Special assessment bond	Multiple capital improvements, public works
Seaside Redevelopment Agency	3,175,000	3,175,000	Tax allocation bond	Redevelopment, multiple purposes
Napa				
Napa	10,580,000	10,580,000	Public enterprise revenue	Water supply, storage, distribution
Nevada				
Grass Valley	4,371,000	4,371,000	Special assessment bond	Multiple capital improvements, public works
Nevada County	21,385,000	21,385,000	Certificates of participation/leases	Airport



CALIFORNIA DEBT AND

NVESTMENT

ADVISORY

COMMISSION

Issuer	Issued Amount(\$) <sup>1</sup>	Refunded Amount (\$) <sup>5</sup>	Type of Debt	Purpose of Debt
LOCAL ISSUERS				
Orange				
Brea Redevelopment Agency	61,430,000	61,430,000	Tax allocation bond	Redevelopment, multiple purposes
Huntington Beach CFD No 1990-1	2,155,000	1,881,470	Limited tax obligation bond	Multiple capital improvements, public works
Huntington Beach Public Financing Authority	31,095,000	30,856,794	Public lease revenue bond	Public building
La Palma Community Development Commission	6,200,000	5,995,898	Tax allocation bond	Redevelopment, multiple purposes
Laguna Beach	12,870,000	12,870,000	General obligation bond	Parks, open space
Laguna Hills	19,000,000	9,600,000	Certificates of participation/leases	Recreation and sports facilities
Newport Beach Special ID No 95-1	15,495,000	15,495,000	Limited tax obligation bond	Multiple capital improvements, public works
Orange County	16,000,000	16,000,000	Conduit revenue bond	Multifamily housing
Orange County	10,785,000	10,785,000	Special assessment bond	Multiple capital improvements, public works
Orange County CFD No 86-2	8,005,000	8,005,000	Limited tax obligation bond	Bridges and highways
Orange County Development Agency	26,160,000	26,160,000	Tax allocation bond	Redevelopment, multiple purposes
Orange County Local Transportation Authority	67,335,000	67,335,000	Sales tax revenue bond	Bridges and highways
Placentia Public Financing Authority	5,715,000	5,715,000	Revenue bond (Pool)	Multiple capital improvements, public works
Trabuco Canyon Water District	1,320,000	1,320,000	Special assessment bond	Multiple capital improvements, public works
Tustin	2,245,000	2,245,000	Special assessment bond	Multiple capital improvements, public works
Placer				
Rocklin Stanford Ranch CFD No 3	5,185,000	5,185,000	Limited tax obligation bond	Multiple capital improvements, public works
Rocklin Unified School District CFD No 1	11,498,773	2,076,394	Limited tax obligation bond	K-12 school facility
Tahoe City Public Utility District	1,661,348	1,661,348	Public enterprise revenue	Multiple capital improvements, public works



Issuer	Issued Amount(\$) <sup>1</sup>	Refunded Amount(\$) <sup>5</sup>	Type of Debt	Purpose of Debt
LOCAL ISSUERS				
Riverside				
Beaumont Utility Authority	9,790,000	8,100,000	Public enterprise revenue	Wastewater collection, treatment
Coachella Valley Recreation and Park District	5,105,000	5,105,000	Special assessment bond	Recreation and sports facilities
Corona Fublic Financing Authority	9,810,000	9,474,012	Public lease revenue bond	Parks, open space
Corona-Norco Unified School District	38,105,000	34,115,125	Certificates of participation/leases	K-12 school facility
Kastern Municipal Water District	82,720,000	82,720,000	Certificates of participation/leases	Water supply, storage, distribution
Norco Redevelopment Agency	41,100,000	24,130,219	Tax allocation bond	Redevelopment, multiple purposes
Norco Redevelopment Agency	3,375,000	3,086,627	Tax allocation note	Redevelopment, multiple purposes
Palm Springs Community Redevelopment Agency	5,805,000	5,805,000	Tax allocation bond	Multifamily housing
Palm Springs Financing Authority	28,540,000	28,540,000	Public lease revenue bond	Convention center
Palm Springs Unified School District	19,510,000	19,510,000	General obligation bond	K-12 school facility
Perris Public Financing Authority	10,745,000	9,007,413	Tax allocation bond	Redevelopment, multiple purposes
Rancho California Water District Financing Authority	66,280,000	34,989,778	Public enterprise revenue	Water supply, storage, distribution
Rancho Mirage Redevelopment Agency	12,530,000	9,330,565	Tax allocation bond	Redevelopment, multiple purposes
Riverside CFD No 86-1	18,350,000	18,350,000	Limited tax obligation bond	Multiple capital improvements, public works
Riverside CFD No 90-1	14,325,000	14,325,000	Limited tax obligation bond	Multiple capital improvements, public works
Riverside Community College District	12,680,000	9,728,310	Certificates of participation/leases	College, university facilit
Riverside County	28,205,000	28,205,000	Special assessment bond	Multiple capital improvements, public works
Riverside County CFD No 89-1	10,945,000	7,549,435	Limited tax obligation bond	Multiple capital improvements, public works

Calfornia Dert and Nvertment Advisory Commission	TABLE 5 SUMMARY OF 2001 PUBLIC DEBT FINANCINGS WHICH REFUND EXISTING INDEBTEDNESS						
Issuer	Issued Amount (\$) <sup>1</sup>	Refunded Amount (\$) <sup>5</sup>	Type of Debt	Purpose of Debt			
LOCAL ISSUERS							
<u>Riverside</u> Riverside County Housing Authority	9,000,000	9,000,000	Conduit revenue bond	Multifamily housing			
Riverside County Industrial Development Authority	2,750,000	2,750,000	Conduit revenue bond	Industrial development			
Riverside Unified School District	15,735,000	14,324,559	Certificates of	Other, multiple education			
Temecula	6,465,000	4,008,253	participation/leases Certificates of participation/leases	uses Recreation and sports facilities			
Temecula Industrial Development Authority	3,545,000	3,545,000	Conduit revenue bond	Industrial development			
Sacramento				-			
California Rural Home Mortgage Finance Authority	78,000,000	69,950,427	Conduit revenue bond	Single-family housing			
Center Unified School District	1,848,632	1,780,000	General obligation bond	K-12 school facility			
Northridge Water District	16,075,000	9,284,691	Certificates of participation/leases	Water supply, storage, distribution			
Sacramento City Unified School District	52,310,000	52,310,000	General obligation bond	R-12 school facility			
Sacramento City Unified School District	43,580,000	30,000,000	Certificates of participation/leases	Other, multiple education uses			
Sacramento County Housing Authority	64,150,000	64,150,000	Conduit revenue bond	Multifamily housing			
Sacramento County Sanitation Districts Financing Authority San Bernardino	124,010,000	124,010,000	Public enterprise revenue	Wastewater collection, treatment			
Adelanto Public Financing Authority	9,185,000	8,205,245	Public lease revenue bond	Prisons, jails, correction facilities			
Apple Valley	9,525,000	9,525,000	Certificates of participation/leases	Health care facilities			
Apple Valley	3,610,000	2,170,235	Certificates of participation/leases	Multiple capital improvements, public work			
Chino Redevelopment Agency	28,610,000	15,200,000	Tax allocation bond	Redevelopment, multiple purposes			
Chino Valley Unified School District	30,550,000	30,550,000	Certificates of participation/leases	K-12 school facility			



Issuer	Issued Amount(\$) <sup>1</sup>	Refunded Amount(\$) <sup>5</sup>	Type of Debt	Purpose of Debt
LOCAL ISSUERS				
San Bernardino				
Colton Redevelopment Agency	6,550,000	6,550,000	Tax allocation bond	Multifamily housing .
Cucamonga County Water District	40,260,000	25,515,224	Certificates of	Water supply, storage, distribution
East Valley Water District	12,000,000	6,292,593	participation/leases Certificates of participation/leases	Water supply, storage, distribution
Fontana Public Financing Authority	59,215,000	50,457,559	Tax allocation bond	Redevelopment, multiple purposes
Highland CFD No 2001-1	6,655,000	3,330,544	Limited tax obligation bond	Multiple capital improvements, public works
Highland CFD No 90-1	9,800,000	9,800,000	Limited tax obligation bond	Multiple capital improvements, public works
Loma Linda	19,430,000	19,430,000	Conduit revenue bond	Multifamily housing
Montclair Redevelopment Agency	9,350,000	5,030,069	Tax allocation bond	Redevelopment, multiple purposes
Ontario-Montclair School District	28,700,000	5,690,000	Certificates of participation/leases	K-12 school facility
San Bernardino County	23,870,000	23,870,000	Conduit revenue bond	Multifamily housing
San Bernardino County	94,920,000	94,920,000	Certificates of participation/leases	Prisons, jails, correctional facilities
San Bernardino County	15,312,790	11,301,153	Conduit revenue bond	Single-family housing
San Bernardino County Housing Authority	19,875,000	16,396,000	Conduit revenue bond	Single-family housing
San Bernardino County Transportation Authority	47,020,000	47,020,000	Sales tax revenue bond	Public transit
Upland Unified School District	2,865,000	2,865,000	Certificates of	K-12 school facility
Yucaipa-Calimesa Joint Unified School District	13,135,000	8,128,510	participation/leases Certificates of participation/leases	K-12 school facility
San Diego				· · · ·
Chula Vista	30,150,000	30,150,000	Special assessment bond	Multiple capital improvements, public works
Chula Vista Elementary School District	5,880,000	5,880,000	Certificates of participation/leases	K-12 school facility

•	
	CALIFORNIA DEBT AND NVESTMENT A DVISORY COMMISSION
$\bullet$	
$\bullet$	Issuer
	LOCAL ISSUERS
	San Diego
	Escondido Joint Powers Fi
	Lemon Grove
	National City Community D
	Oceanside Community Devel
	Poway Redevelopment Agend
	Ramona Municipal Water Di
	San Diego County
ě	San Marcos Public Facilit
	San Marcos Unified School
	San Marcos Unified School
	Sweetwater Union High Scl
	San Francisco
	San Francisco City & Cou
lacksquare	San Francisco City & Cou
$\bullet$	San Francisco City & Cou Commission
	San Joaquin
	Delta Farms Reclamation
$\bullet$	2001-1 Lathrop
	Lathrop
•	Stockton

	Issued	Refunded		
Issuer	Amount (\$) <sup>1</sup>	Amount (\$) <sup>5</sup>	Type of Debt	Purpose of Debt
LOCAL ISSUERS				
San Diego				-
Escondido Joint Powers Financing Authority	22,420,000	22,420,000	Public lease revenue bond	Public building
Lemon Grove	5,455,000	5,455,000	Conduit revenue bond	Multifamily housing
National City Community Development Commission	26,900,000	26,900,000	Tax allocation bond	Redevelopment, multiple purposes
Oceanside Community Development Commission	13,325,000	13,325,000	Conduit revenue bond	Multifamily housing
Poway Redevelopment Agency	76,395,000	8,005,801	Tax allocation bond	Redevelopment, multiple purposes
Ramona Municipal Water District	9,163,234	9,163,234	Certificates of participation/leases	Water supply, storage, distribution
San Diego County	55,360,000	55,360,000	Certificates of participation/leases	Public building
San Marcos Public Facilities Authority	54,055,000	52,918,047	Public lease revenue bond	Multiple capital improvements, public works
San Marcos Unified School District CFD No 1	3,850,000	3,850,000	Limited tax obligation bond	K-12 school facility
San Marcos Unified School District CFD No 2	3,830,000	3,830,000	Limited tax obligation bond	K-12 school facility
Sweetwater Union High School District	21,700,000	13,775,306	Certificates of participation/leases	Other, multiple educational uses
San Francisco				
San Francisco City & County	15,460,000	15,460,000	Certificates of participation/leases	Public building
San Francisco City & County Airport Commission	488,525,000	488,525,000	Public enterprise revenue	Airport
San Francisco City & County Public Utilities Commission	140,000,000	86,000,000	Public enterprise revenue	Water supply, storage, distribution
San Joaquin Delta Farms Reclamation District No 2042 CFD No	8,245,000	3,890,840	Limited tax obligation bond	Multiple capital
2001-1	0,240,000	, -	_	improvements, public works
Lathrop	14,785,000	14,785,000	Special assessment bond	Multiple capital improvements, public works
Stockton	1,989,000	1,989,000	Special assessment bond	Multiple capital improvements, public works



	Issued	Refunded	•	Duran of Dabb
lssuer	Amount (\$) <sup>1</sup>	Amount (\$) <sup>5</sup>	Type of Debt	Purpose of Debt
LOCAL ISSUERS				
San Joaquin				
Stockton CFD No 2001-1	6,180,000	6,029,494	Other type of debt	Parking
Tracy Community Development Agency	15,000,000	15,000,000	Tax allocation bond	Redevelopment, multiple purposes
San Luis Obispo				
Pismo Beach Redevelopment Agency	1,795,000	1,795,000	Tax allocation bond	Redevelopment, multiple purposes
San Luis Obispo Capital Improvement Board	12,415,000	12,415,000	Public lease revenue bond	Multiple capital improvements, public works
San Mateo				
Brisbane	14,425,000	14,425,000	Special assessment bond	Multiple capital improvements, public works
Brisbane Redevelopment Agency	15,000,000	7,970,419	Tax allocation bond	Redevelopment, multiple purposes
Foster City Community Development Agency	27,010,000	27,010,000	Tax allocation bond	Redevelopment, multiple purposes
Woodside	959,000	959,000	Certificates of participation/leases	Parking
Santa Barbara			•	
Buellton Union Elementary School District	3,365,000	3,261,650	General obligation bond	K-12 school facility
Santa Clara				
Gilroy Unified School District	31,250,000	20,663,202	Certificates of participation/leases	K-12 school facility
Milpitas Unified School District	17,250,000	17,250,000	General obligation bond	K-12 school facility
Mountain View	10,720,000	10,404,169	Certificates of	Public building
	• -		participation/leases	Redevelopment, multiple
Mountain View Shoreline Regional Park Community	17,520,000	17,419,503	Tax allocation bond	purposes
Palo Alto	9,135,000	3,209,387	Special assessment bond	Parking
San Jose Financing Authority	209,230,000	207,951,942	Public lease revenue bond	Convention center

CALIFORNIA DEBT AND INVESTMENT ADVISORY CONDESSION	TABLE 5 SUMMARY OF 2001 PUBLIC DEBT FINANCINGS WHICH REFUND EXISTING INDEBTEDNESS						
Issuer	Issued Amount (\$) <sup>1</sup>	Refunded Amount(\$) <sup>5</sup>	Type of Debt	Purpose of Debt			
LOCAL ISSUERS							
Santa Clara							
San Jose Financing Authority	18,610,000	16,917,835	Public lease revenue bond	Equipment			
San Jose Financing Authority	10,800,000	2,598,843	Public lease revenue bond	Multiple capital improvements, public work			
San Jose Unified School District	21,490,000	19,343,217	General obligation bond	K-12 school facility			
Sunnyvale CFD No 1	36,000,000	13,358,161	Limited tax obligation bond	Parking			
Sunnyvale Financing Authority	32,115,000	19,050,788	Public enterprise revenue	Multiple capital improvements, public wor			
Shasta							
Anderson Union High School District	13,735,000	13,735,000	Certificates of participation/leases	K-12 school facility			
Enterprise School District	4,765,000	4,765,000	General obligation bond	K-12 school facility			
<u>Solano</u>							
Fairfield-Suisun Sewer District	21,370,000	21,370,000	Public enterprise revenue	Wastewater collection, treatment			
Solano County	21,285,000	21,285,000	Certificates of	Multiple capital			
Vacaville Public Financing Authority	31,980,000	15,855,248	participation/leases Tax allocation bond	<pre>improvements, public wor Redevelopment, multiple purposes</pre>			
Vallejo	16,350,000	8,350,000	Certificates of participation/leases	Recreation and sports facilities			
Vallejo City Unified School District CFD No 2	19,305,000	8,478,369	Limited tax obligation bond	K-12 school facility			
Vallejo Redevelopment Agency	5,410,000	425,000	Tax allocation bond	Multifamily housing			
Sonoma							
Cotati Community Redevelopment Agency	6,960,000	240,532	Tax allocation bond	Redevelopment, multiple purposes			
Cotati-Rohnert Park Unified School District	26,140,000	25,888,946	General obligation bond	K-12 school facility			
Petaluma	3,194,000	2,943,120	Special assessment bond	Multiple capital improvements, public wo Water supply, storage,			
Petaluma	10,165,000	4,560,813	Public enterprise revenue	distrribution			



	Issued	Refunded	· · · ·	
Issuer	Amount (\$) <sup>1</sup>	Amount(\$) <sup>5</sup>	Type of Debt	Purpose of Debt
LOCAL ISSUERS				
Sonoma				
Petaluma Community Development Commission	4,025,000	4,025,000	Tax allocation bond	Redevelopment, multiple purposes
Rohnert Park	1,825,000	1,825,000	Special assessment bond	Multiple capital improvements, public works
Rohnert Park Community Development Commission	8,200,000	8,200,000	Tax allocation bond	Redevelopment, multiple purposes
Sebastopol Union Elementary School District	3,330,000	3,330,000	General obligation bond	K-12 school facility
Windsor Joint Powers Financing Authority	6,785,000	6,385,000	Public lease revenue bond	Public building
Stanislaus				
Empire Union School District	6,840,000	1,553,738	Certificates of participation/leases	K-12 school facility
M-S-R Public Power Agency	64,230,000	64,230,000	Public enterprise revenue	Power generation/transmission
Riverbank Public Financing Authority	1,700,000	1,700,000	Revenue bond (Pool)	Multiple capital improvements, public works
Stanislaus Union School District	5,505,000	5,432,703	General obligation bond	K-12 school facility
Turlock Irrigation District	40,900,000	15,178,484	Certificates of participation/leases	Power generation/transmission
Tehama			_	
Corning Union Elementary School District	815,000	811,995	Certificates of participation/leases	K-12 school facility
Evergreen Union Elementary School District	1,980,000	1,980,000	General obligation bond	K-12 school facility
Tulare				
Dinuba Redevelopment Agency	13,000,000	8,445,474	Tax allocation bond	Redevelopment, multiple purposes
Visalia	637,000	637,000	Other note	Flood control, storm drainage
Ventura				
Camarillo	2,800,000	2,800,000	Other note	Multiple capital improvements, public works

.

CALEFORNIA Debt and Nvertment Advisory Commission	TABLE 5 SUMMARY OF 2001 PUBLIC DEBT FINANCINGS WHICH REFUND EXISTING INDEBTEDNESS						
Issuer	Issued Amount (\$) <sup>1</sup>	Refunded Amount(\$) <sup>5</sup>	Type of Debt	Purpose of Debt			
LOCAL ISSUERS							
Ventura				Wastewater collection,			
Camrosa Water District	11,700,000	11,700,000	Public enterprise revenue	treatment			
Fillmore Public Financing Authority	9,610,000	3,005,000	Revenue bond (Pool)	Redevelopment, multiple purposes			
Oxnard Financing Authority	12,410,000	8,596,265	Certificates of participation/leases	Water supply, storage, distribution			
Oxnard School District	10,655,000	10,655,000	General obligation bond	K-12 school facility			
San Buenaventura Ventura County	2,925,000 75,975,000	2,906,000 20,840,000	Certificates of participation/leases Certificates of participation/leases	Multiple capital improvements, public wor Multiple capital improvements, public wor			
Yolo			participation/ leases	Improvemento, public «o			
West Sacramento CPD No 14	3,860,000	303,882	Limited tax obligation bond	Multiple capital improvements, public wo			
Woodland	12,399,000	12,399,000	Special assessment bond	Multiple capital improvements, public wo			
Woodland CFD No 1	7,045,000	7,016,348	Limited tax obligation bond	Multiple capital improvements, public wo			
Yuba			a	Water supply, storage,			
Wheatland	1,981,030	335,000	Certificates of participation/leases	distribution			
Multiple			•				
ABAG Finance Authority For Nonprofit Corporations	5,200,000	5,200,000	Conduit revenue bond	Multifamily housing			
ABAG Finance Authority For Nonprofit Corporations	4,310,000	4,045,000	Conduit revenue bond	Public building			
Alameda-Contra Costa Transit District	23,800,000	23,800,000 58,998,295	Certificates of participation/leases Conduit revenue bond	Multiple capital improvements, public wo Health care facilities			
California Statewide Communities Development Authority	275,000,000			Hospital			
California Statewide Communities Development	54,895,000	34,866,409	Conduit revenue bond	mohteat			
Authority California Statewide Communities Development Authority	15,400,000	8,068,980	Conduit revenue bond	K-12 school facility			




Traver	Issued Amount (\$)	Refunded Amount(\$) <sup>5</sup>	Type of Debt	Purpose of Debt
Issuer		1240 0410 (4)	<u>-1</u> <u>-</u>	
LOCAL ISSUERS				
Multiple				
Authority				
California Statewide Communities Development Authority	91,144,000	91,144,000	Conduit revenue bond	Multifamily housing
California Statewide Communities Development Authority	22,850,000	12,140,000	Revenue bond (Pool)	Multiple capital improvements, public works
California Statewide Communities Development Authority	38,400,000	30,627,172	Conduit revenue bond	Other, multiple educational uses
East Bay Municipal Utility District	250,000,000	15,000,000	Public enterprise revenue	Water supply, storage, distribution
Metropolitan Water District of Southern California	172,950,000	172,950,000	General obligation bond	Water supply, storage, distribution
Metropolitan Water District of Southern California	420,470,000	411,538,511	Public enterprise revenue	Water supply, storage, distribution
Sacramento Municipal Utility District	327,435,000	196,350,000	Public enterprise revenue	Power generation/transmission
Sacramento-Yolo Port District	13,165,000	11,292,169	Public enterprise revenue	Ports, marinas
San Francisco Bay Area Rapid Transit District	168,650,000	42,550,100	Sales tax revenue bond	Public transit
Southern California Home Financing Authority	101,630,000	101,630,000	Conduit revenue bond	Single-family housing
Tahoe-Truckee Unified School District	36,990,000	36,990,000	General obligation bond	K-12 school facility
TOTAL LOCAL ISSUERS	12,111,214,372	9,774,266,355		
TOTAL STATE AND LOCAL ISSUES	14,698,797,939	11,911,424,631		



 ${ }^{ \bullet }$ 

lacksquare

Issuer	# of Issues	Issued Amount(\$)	% of Statewide Total	# of Issues <u>Refunded</u>	Refunded <u>Amount(\$)</u> *	۴ of Issues Refunded
CSU Foundation Monterey Bay	1	16,000,000	0.1	0	0	0.0
CSU Foundation San Francisco	1	35,305,000	0.3	0	0	0.0
California Department Of Veterans Affairs	2	157,040,000	1.2	2	157,040,000	100.0
California Department Of Water Resources	3	265,295,000	2.0	1	260,995,000	98.4
California Educational Facilities Authority	12	475,304,126	3.5	8	260,730,195	54.9
California Realth Facilities Financing Authority	7	269,985,000	2.0	0	0	0.0
California Housing Finance Agency	29	1,645,439,441	12.3	17	528,250,132	32.1
California Infrastructure & Economic Development Bank	10	562,710,000	4.2	2	58,316,068	10.4
California Pollution Control Financing Authority	19	199,360,000	1.5	1	13,995,000	7.0
California State Public Works Board	5	204,540,000	1.5	3	163,140,000	79.8
California State University Channel Islands Financing Authority	2	96,275,000	0.7	0	0	0.0
California State University Foundation San Diego	1	11,000,000	0.1	0	0	0.0
California State University Fresno Association Inc	1	10,350,000	0.1	1	10,350,000	100.0
California State University Institute	1	250,000,000	1.9	0	0	0.0
California State University Sacramento Foundation	1	6,135,000	0.0	0	0	0.0
State of California	64	8,893,980,000	66.4	24	593,980,000	6.7
The Regents of the University of California	3	299,550,000	2.2	1	90,361,881	30.2
TOTAL STATE ISSUES	162	13,398,268,567	100.0	60	2,137,158,276	16.0



•



# TABLE 7SUMMARY OF 2001 STATE DEBT FINANCINGSBY TYPE OF DEBT INSTRUMENT(AGGREGATE \$ AMOUNT ISSUED AND NUMBER OF ISSUES<sup>1</sup>)

-	NOTES/ COMMERCIAL PAPER		GENERAL OBLIGATION BONDS		PUBLIC LEA ENTERPRI REVENUE BO	SE/	CONDUIT REVENUE BONDS		
ISSUER									
CSU Foundation Monterey Bay					16,000,000	1			
CSU Foundation San Francisco					35,305,000	1			
California Department Of Veterans Affairs							157,040,000	2	
California Department Of Water Resources	4,300,000	2			260,995,000	1			
California Educational Facilities Authority							475,304,126	12	
California Health Facilities Financing	4,720,000	1					265,265,000	6	
Authority California Housing Finance Agency							1,645,439,441	29	
California Infrastructure & Economic	100,000,000	1			10,000,000	1	452,710,000	8	
Development Bank						•	199,360,000	19	
California Pollution Control Financing Authority							-		
California State Public Works Board					204,540,000	5			
California State University Channel Islands				-	49,460,000	1	46,815,000	1	
Financing Authority California State University Foundation San					11,000,000	1			
Diego					10,350,000	1			
California State University Fresno Association					10,350,000	1			
Inc California State University Institute	250,000,000	1							
California State University Sacramento					6,135,000	1			
Foundation State of California	5,700,000,000	2	3,193,980,000*	62					
					299,550,000	3			
The Regents of the University of California						-			
TOTAL	6,059,020,000	7	3,193,980,000	62	903,335,000	16	3,241,933,567	<b>77</b>	

\*Included in the State of California's GOB long-term totals are General Obligation Commercial Paper Notes (GOBCP notes) issued to retire short-term loans.



# TABLE 8 SUMMARY OF 2001 STATE DEBT FINANCINGS BY PURPOSE OF THE FINANCING (AGGREGATE \$ AMOUNT ISSUED AND NUMBER OF ISSUES<sup>1</sup>)

ISSUER	OTHER		HOUSING		EDUCATION	<u>11</u>	TERIM FINANCING	
CSU Foundation Monterey Bay			16,000,000	1				
CSU Foundation San Francisco			35,305,000	1				
California Department Of Veterans Affairs			157,040,000	2				
California Department Of Water Resources							4,300,000	2
California Educational Facilities Authority			14,490,000	1	460,814,126	11		
California Health Facilities Financing Authority								
California Housing Finance Agency			1,645,439,441	29				
California Infrastructure & Economic Development Bank	6,200,000	1			200,600,000	2	100,000,000	1
California Pollution Control Financing Authority	1,825,000	1						
California State Public Works Board					32,675,000	1		
California State University Channel Islands Financing Authority			46,815,000	1	49,460,000	1		
California State University Foundation San Diego			11,000,000	1				
California State University Fresno Association Inc			10,350,000	1				
California State University Institute							250,000,000	1
California State University Sacramento Foundation					6,135,000	1		
State of California			239,550,000	5	2,119,325,000*	27	5,700,000,000	2
The Regents of the University of California					299,550,000	3		
TOTAL	8,025,000	2	2,175,989,441	42	3,168,559,126	46	6,054,300,000	6

\*Included in the State of California's education total are GO Commercial Paper Notes (GOBCP notes) for short-term loan payoff.



# TABLE 8SUMMARY OF 2001 STATE DEBT FINANCINGSBY PURPOSE OF THE FINANCING(AGGREGATE \$ AMOUNT ISSUED AND NUMBER OF ISSUES<sup>1</sup>)

ISSUER	HOSPITAL AND HRALTH CARE FACILITIES	1	CAPITAL MPROVEMENTS AND PUBLIC WORKS		COMMERCIAL AND INDUSTRIAL DEVELOPMENT	
CSU Foundation Monterey Bay						
CSU Foundation San Francisco						
California Department Of Veterans Affairs						
			260,995,000	1		
California Department Of Water Resources			200,555,000	-		
California Educational Facilities Authority						
California Health Facilities Financing Authority	269,985,000	7				
California Housing Finance Agency						
California Infrastructure & Economic Development Bank	204,545,000	2	47,000,000	2	4,365,000	2
California Pollution Control Financing Authority			164,310,000	15	33,225,000	3
California State Public Works Board	37,270,000	1	134,595,000	3		
California State University Channel Islands Financing Authority						
California State University Foundation San Diego						
California State University Fresno Association Inc						
California State University Institute						
California State University Sacramento Foundation						
State of California			835,105,000	30		
The Regents of the University of California						
TOTAL	511,800,000	10	1,442,005,000	51	37,590,000	5



<b>T</b>	# of Issues	Issued Amount (\$) <sup>1</sup>	۶ of Local Total	# of Issues Refunde <u>d</u>	Refunded Amount (\$)	% of Issues <u>Refunded</u>
Issuer						
Alameda						
Alameda City Unified School District	1	7,000,000	0.0	0	0	0.0
Alameda County	1	148,455,000	0.5	1	148,455,000	100.0
Alameda County Board Of Education	1	22,700,000	0.1	0	0	0.0
Alameda County Industrial Development Authority	2	5,125,000	0.0	0	0	0.0
Albany (CSCDA)	1	3,800,000	0.0	0	0	0.0
Albany Unified School District	1	11,390,000	0.0	1	11,390,000	100.0
Association of Bay Area Governments	3	514,815,000	1.6	3	308,462,067	59.9
Bay Area Toll Authority	2	400,000,000	1.3	0	0	0.0
Berkeley	1	15,000,000	0.0	0	0	0.0
Berkeley Unified School District	2	33,980,000	0.1	0	0	0.0
Castro Valley Unified School District	1	8,100,000	0.0	0	0	0.0
Chabot-Las Positas Community College District (CCCFA)	1	3,160,000	0.0	0	0	0.0
Emeryville Public Financing Authority	2	26,420,000	0.1	0	0	0.0
Fremont	3	54,415,000	0.2	0	0	0.0
Fremont CFD No 1	1	30,000,000	0.1	0	0	0.0
Fremont-Newark Community College District (CCCFA)	1	2,880,000	0.0	0	0	0.0
Hayward	2	11,480,000	0.0	0	0	0.0
Hayward Unified School District	2	18,004,580	0.1	0	0	0.0
Hayward Unified School District (CSCRPA)	1	9,895,000	0.0	0	0	0.0
Livermore Redevelopment Agency	2	66,575,000	0.2	1	2,514,666	3.8
Livermore-Amador Valley Water Management Agency	l	142,385,000	0.4	0	0	0.0
New Haven Unified School District	1	4,500,000	0.0	0	0	0.0
Oakland	3	271,969,773	0.9	1	192,370,591	70.7
Oakland Joint Powers Financing Authority	3	160,490,000	0.5	1	134,890,000	84.0
Oakland Unified School District	2	140,215,000	0.4	0	0	0.0
Peralta Community College District	4	54,770,000	0.2	1	8,770,000	16.0



Issuer	# of Issues	Issued Amount $(\$)^{1}$	۴ of Local <u>Total</u>	# of Issues <u>Refunded</u>	Refunded Amount (\$)	۴ of Issues <u>Refunded</u>
Alameda					_	
Peralta Community College District (CCCFA)	1	5,630,000	0.0	0	0	0.0
Piedmont Unified School District	1	17,225,000	0.1	1	17,225,000	100.0
Pleasanton	2	23,357,000	0.1	0	0	0.0
Pleasanton Unified School District	1	6,000,000	0.0	0	0	0.0
San Leandro	1	5,020,000	0.0	0	0	0.0
San Leandro Unified School District	1	7,200,000	0.0	0	0	0.0
San Lorenzo Unified School District	1	10,750,000	0.0	0	0	0.0
Sunol Glen Unified School District (CSCRPA)	1	375,000	0.0	0	0	0.0
Union City Community Redevelopment Agency	2	25,065,000	0.1	0	0	0.0
Subtotal Alameda County	56	2,268,146,353	7.2	10	824,077,324	36.3
Amador						
Amador County Office of Education (CSCRPA)	1	1,285,000	0.0	0	0	0.0
Amador County Unified School District (CSCRPA)	1	5,040,000	0.0	0	0	0.0
Subtotal Amador County	2	6,325,000	7.2	0	0	0.0
Butte						
Affordable Housing Agency	1	24,870,000	0.1	0	0	0.0
Biggs	1	300,000	0.0	0	0	0.0
Butte County (CSCDA)	1	4,880,000	0.0	0	0	0.0
Butte County Board of Education	1	23,900,000	0.1	0	0	0.0
Butte County Housing Authority	1	5,100,000	0.0	0	0	0.0
Butte-Glenn Community College District (CCCFA)	1	4,405,000	0.0	0	0	0.0
Chico Public Financing Authority	1	32,060,000	0.1	1	17,738,424	55.3
Gridley	1	1,487,670	0.0	0	0	0.0
Gridley (CSCDA)	1	585,000	0.0	0	0	0.0
Paradise (CSCDA)	1	975,000	0.0	0	0	0.0



 ${}^{\bullet}$ 

lacksquare

lacksquare

lacksquare

1

.

Issuer	# of <u>Issues</u>	Issued Amount (\$) <sup>1</sup>	% of Local Total	# of Issues Refunded	Refunded Amount (\$)	۴ of Issues Refunded
Butte						
Paradise Irrigation District	1	9,855,000	0.0	1	9,855,000	100.0
Subtotal Butte County	11	108,417,670	7.5	2	27,593,424	25.5
Calaveras						
Bret Harte Union High School District (CSCRPA)	1	2,500,000	0.0	0	0	0.0
Calaveras County (CSCDA)	1	4,880,000	0.0	0	0	0.0
Calaveras County Board Of Education (CSCRPA)	1	55,000	0.0	0	0	0.0
Calaveras County CFD No 2	1	7,220,000	0.0	0	0	0.0
Calaveras County Water District	1	7,135,000	0.0	1	7,135,000	100.0
Calaveras Public Utility District	1	392,500	0.0	0	0	0.0
Calaveras Unified School District (CSCRPA)	1	4,950,000	0.0	0	0	0.0
Mark Twain Union Blementary School District (CSCRPA)	1	1,165,000	0.0	0	0	0.0
Vallecito Union Elementary School District (CSCRPA)	1	1,750,000	0.0	0	0	0.0
Subtotal Calaveras County	9	30,047,500	7.6	1	7,135,000	23.7
Colusa						
Colusa County (CSCDA)	1	3,415,000	0.0	0	0	0.0
Colusa County Board of Education (CSCRPA)	1	580,000	0.0	٥	0	0.0
Colusa Unified School District (CSCRPA)	1	1,505,000	0.0	0	0	0.0
Maxwell Unified School District (CSCRPA)	1	600,000	0.0	0	0	0.0
Pierce Joint Unified School District	1	3,550,710	0.0	0	0	0.0
Pierce Joint Unified School District (CSCRPA)	1	1,800,000	0.0	0	0	0.0
Williams Unified School District (CSCRPA)	1	1,180,000	0.0	0	0	0.0
Subtotal Colusa County	7	12,630,710	7.7	0	0	0.0
Contra Costa						
Acalanes Union High School District	1	6,000,000	0.0	0	0	0.0



Issuer	# of Issues	Issued Amount $(\$)^1$	۶ of Local <u>Total</u>	# of Issues <u>Refunded</u>	Refunded Amount (\$)'	% of Issues <u>Refunded</u>
Contra Costa						
Alameda-Contra Costa Schools Financing Authority	1	9,450,000	0.0	0	0	0.0
Antioch Area Public Facilities Financing Agency	1	36,105,000	0.1	0	0	0_0
CFD No 1989-1 Antioch Unified School District	1	9,500,000	0.0	0	0	0.0
Brentwood Infrastructure Financing Authority	1	32,080,000	0.1	· 1	5,588,705	17.4
Brentwood Redevelopment Agency	1	21,415,000	0.1	1	3,008,235	14.0
Brentwood Union School District	2	7,996,669	0.0	0	0	0.0
Byron Union School District (CSCRPA)	1	1,175,000	0.0	0	0	0.0
Concord	1	4,125,000	0.0	1	4,125,000	100.0
Concord Joint Powers Financing Authority	1	9,580,000	0.0	0	0	0.0
Contra Costa Community College District (CCCFA)	1	12,690,000	0.0	0	0	0.0
Contra Costa County	6	218,785,582	0.7	2	16,535,582	7.6
Contra Costa County CFD No 2001-1	1	7,220,000	0.0	0	0	0.0
Contra Costa County Office of Education	1	27,600,000	0.1	0	0	0.0
Contra Costa County Public Financing Authority	Э	48,380,000	0.2	0	0	0.0
Contra Costa Water District	1	113,045,000	0.4	1	110,485,993	97.7
Danville	1	6,700,000	0.0	1	6,700,000	100.0
Danville Financing Authority	1	3,570,000	0.0	0	C	0.0
Delta Diablo Sanitation District	1	10,505,000	0.0	1	10,505,000	100.0
Hercules	1	9,810,000	0.0	1	9,810,000	100.0
Hercules Redevelopment Agency	1	6,500,000	0.0	Û	0	0.0
Lafayette Elementary School District	1	26,570,000	0.1	1	26,570,000	100.0
Liberty Union High School District	1	19,360,000	0.1	1	19,360,000	100.0
Martinez Unified School District	. 1	30,045,000	0.1	1	29,726,906	98.9
Moraga Elementary School District (CSCRPA)	1	3,000,000	0.0	0	0	0-0
Orinda Union School District	1	12,700,000	0.0	1	12,441,447	98.0



•


lacksquare

lacksquare

Issuer	# of <u>Issues</u>	Issued Amount (\$) <sup>1</sup>	۶ of Local <u>Total</u>	# of Issues <u>Refunded</u>	Refunded Amount (\$) <sup>5</sup>	۴ of Issues <u>Refunded</u>
Contra Costa						
Orinda Union School District (CSCRPA)	1	4,250,000	0.0	0	. 0	0.0
Pittsburg	2	10,260,000	0.0	0	0	0.0
Pittsburg Unified School District	1	3,000,000	0.0	0	0	0.0
Pleasant Hill Redevelopment Agency	1	10,355,000	0.0	1	10,355,000	100.0
Richmond (CSCDA)	1	8,280,000	0_0	0	. 0	0.0
Richmond Joint Powers Financing Authority	1	29,205,000	0.1	0	0	0.0
San Pablo Joint Powers Financing Authority	1	12,997,670	0.0	0	0	0.0
San Pablo Redevelopment Agency	2	12,997,670	0.0	1	4,315,000	33.2
San Ramon	1	13,970,000	0.0	1	12,446,742	89.1
San Ramon Valley Unified School District	2	41,870,000	0.1	1	20,484,675	48.9
School Project For Utility Rate Reduction	1	3,100,000	0.0	0	0	0.0
Walnut Creek Elementary School District (CSCRPA)	1	4,455,000	0.0	0	0	0.0
West Contra Costa Unified School District	4	76,865,000	0.2	2	38,756,712	50.4
Subtotal Contra Costa County	53	925,512,591	10.6	19	341,214,997	36.9
Del Norte						
Del Norte County (CSCDA)	1	4,880,000	0.0	0	0	0.0
Del Norte County Unified School District (CSCRPA)	1	5,600,000	0.0	0	0	0.0
Subtotal Del Norte County	2	10,480,000	10.6	0	0	0.0
<u>Bl Dorado</u>						
Black Oak Mine Unified School District (CSCRPA)	1	3,000,000	0.0	0	0	0.0
Buckeye Union Elementary School District (CSCRPA)	1	3,925,000	0.0	0	0	0.0
California Tahoe Emergency Services Operation Authority	1	381,363	0.0	0	0	0.0
Camino Union Elementary School District (CSCRPA)	1	725,000	0.0	0	0	0.0
El Dorado County (CSCDA)	1	11,925,000	0.0	0	0	0.0
El Dorado County Board of Education (CSCRPA)	1	5,050,000	0.0	0	0	0.0



	# of Issues	Issued Amount (\$) <sup>1</sup>	% of Local Total	# of Issues Refunded	Refunded Amount (\$)	۴ of Issues <u>Refunded</u>
Issuer	100000	<u></u>				<u> </u>
El Dorado						
El Dorado Irrigation District	1	15,000,000	0.0	0	· 0	0.0
El Dorado Union High School District	1	4,970,000	0.0	0	Û	0.0
El Dorado Union High School District (CSCRPA)	1	4,800,000	0.0	0	0	0.0
Gold Oak Union School District (CSCRPA)	1	380,000	0.0	0	0	0.0
Gold Trail Union School District (CSCRPA)	1	700,000	0.0	0	0	0.0
Lake Tahoe Unified School District	1	8,099,486	0.0	0	0	0.0
Meeks Bay Fire Protection District (CSCDA)	1	145,000	0 - 0	0	0	0.0
Mother Lode Union Elementary School District (CSCRPA)	1	2,015,000	0.0	0	0	0.0
Placerville Union Elementary School District (CSCRPA)	1	490,000	0.0	0	0	0.0
Pollock Fines Elementary School District (CSCRPA)	1	845,000	0.0	0	0	0.0
Rescue Union Elementary School District	1	16,605,000	0.1	0	0	0.0
Rescue Union Elementary School District (CSCRPA)	1	2,000,000	0.0	0	0	0.0
South Lake Tahoe	3	12,681,409	0.0	2	9,857,721	77.7
South Lake Tahoe Recreation Facilities Joint Powers	1	5,815,000	0.0	0	0	0.0
Authority CFD No 2000–1 South Tahoe Public Utility District	1	7,850,000	0.0	1	7,850,000	100.0
South Tahoe Redevelopment Agency CFD No 2001-1	1	6,870,000	0.0	0	0	0.0
South Tanoa Redeveropment Agency Crb No 2001 1	_			3	17,707,721	15.5
Subtotal El Dorado County	24	114,272,258	11.0	3	17,707,721	20.0
Fresno						
American Union Elementary School District (CSCRPA)	1	210,000	0.0	0	0	0.0
Caruthers Unified School District (CSCRPA)	1	265,000	0.0	0	· 0	0.0
Central California Joint Powers Health Financing Authority	7 I	68,000,000	0.2	0	0	0.0
Central Unified School District (CSCRPA)	ı	6,000,000	0.0	0	0	0.0
Clovis Public Financing Authority	2	34,755,000	0.1	0	0	0.0
Clovis Unified School District	2	82,996,471	0.3	0	0	0.0
Coalinga/Huron Joint Unified School District (CSCRPA)	1	3,405,000	0.0	0	0	0.0



•

•

#### TABLE 9 OVERVIEW OF 2001 DEBT FINANCINGS AND REFUNDINGS BY LOCAL ISSUERS

Issuer	# of Issues	Issued Amount (\$) <sup>1</sup>	۴ of Local <u>Total</u>	# of Issues <u>Refunded</u>	Refunded Amount (\$) <sup>6</sup>	۴ of Issues <u>Refunded</u>
Fresno						
Firebaugh-Las Deltas Unified School District (CSCRPA)	1	3,370,000	0.0	0	0	0.0
Fowler Unified School District (CSCRPA)	1	895,000	0.0	0	0	0.0
Fresno	4	69,440,000	0.2	2	24,440,000	35.2
Fresno CFD No 5	1	1,400,000	0.0	0	0	0.0
Fresno County	1	72,000,000	0.2	0	0	0.0
Fresno County Board of Education (CSCRPA)	1	5,600,000	0.0	0	0	0.0
Fresno Joint Powers Financing Authority	3	55,850,000	0.2	0	0	0.0
Fresno Unified School District	5	107,875,000	0.3	1	9,394,516	8.7
Huron	1.	986,000	0.0	0	0	0.0
Kerman Unified School District (CSCRPA)	1	2,975,000	0.0	٥	0	0.0
Kings Canyon Joint Unified School District (CSCRPA)	1	2,055,000	0.0	0	0	0.0
Kingsburg Joint Union Blementary School District	1	3,620,000	0.0	1	3,620,000	100.0
Kingsburg Joint Union Blementary School District (CSCRPA)	1	1,565,000	0.0	0	0	0.0
Kingsburg Joint Union High School District (CSCRPA)	1	1,500,000	0.0	0	0	0.0
Laton Joint Unified School District (CSCRPA)	1	900,000	0.0	0	0	0.0
Parlier Unified School District (CSCRPA)	1	4,000,000	0.0	0	0	0.0
Reedley Public Financing Authority	1	1,950,000	0.0	1	1,950,000	100.0
Riverdale Unified School District (CSCRPA)	1	1,595,000	0.0	0	0	0.0
Sanger Unified School District	1	69,741	0.0	0	0	0.0
Sanger Unified School District (CVSFA)	1	3,000,000	0.0	0	0	0.0
Selma	2	5,561,899	0.0	1	2,250,000	40.5
Selma Public Financing Authority	2	6,850,000	0.0	2	6,850,000	100.0
Selma Unified School District	1	6,235,000	0.0	C	0	0.0
Selma Unified School District (CSCRPA)	1	2,030,000	0.0	0	0	. 0.0
Southwest Public Schools Transportation Authority	1	66,940	0.0	1	24,688	36.9
State Center Community College District (CCCFA)	1	4,880,000	0.0	0	0	0.0



ð

Issuer	# of <u>Issues</u>	Issued Amount (\$) <sup>1</sup>	% of Local <u>Total</u>	# of Issues <u>Refunded</u>	Refunded Amount (\$)	¥ of Issues Refunded
Fresno						
West Hills Community College District (CSCRPA)	1	3,525,000	0.0	0	0	0.0
Westside Elementary School District (CSCRPA)	1	500,000	0.0	0	0	0.0
Subtotal Fresno County	48	565,926,051	12.8	9	48,529,204	8.6
Glenn						
Capay Joint Union Elementary School District (CSCRPA)	1	120,000	0.0	O	0	0.0
Glenn County (CSCDA)	1	4,390,000	0.0	0	0	0.0
Hamilton Union Elementary School District (CSCRPA)	1	340,000	0.0	o	0	0.0
Hamilton Union High School District (CSCRPA)	1	370,000	0.0	0	0	0.0
Willows Unified School District (CSCRPA)	1	800,000	0.0	0	0	0.0
Subtotal Glenn County	5	6,020,000	12.8	0	0	0.0
Humboldt						
Arcata Elementary School District	1	2,399,952	0.0	0	0	0.0
Arcata Elementary School District (CSCRPA)	1	105,000	0.0	0	0	0.0
-	1	5,000,000	0.0	0	0	0.0
Eureka City Unified School District	1	450,000	0.0	C	0	0.0
Fieldbrook Elementary School District	1	795,000	0.0	0	0	0.0
Fortuna Union Elementary School District (CSCRPA)	1	1,300,000	0.0	0	0	0.0
Freshwater Elementary School District	1	2,290,000	0.0	0	0	0.0
Humboldt County Board of Education (CSCRPA)	_	450,000	0.0	0	0	0.0
Jacoby Creek Elementary (CSCRPA)	1	-	0.0	9	0	0.0
McKinleyville Union Elementary (CSCRPA)	1	2,000,000		0	0	0.0
Northern Humboldt Union High School District (CSCRPA)	1	3,500,000	0.0	•	-	
Redwoods Community College District (CSCRPA)	1	4,605,000	0.0	0	0	0.0
Southern Humboldt Joint Unified (CSCRPA)	1	1,960,000	0.0	0	0	0.0
Subtotal Humboldt County	12	24,854,952	12.9	0	0	0.0



•

lacksquare

lacksquare

Issuer	# of Issues	Issued Amount (\$) <sup>1</sup>	% of Local Total	<pre># of Issues Refunded</pre>	Refunded Amount_(\$)	۶ of Issues <u>Refunded</u>
Imperial						
	1	2,405,000	0.0	0	0	0.0
Brawley Union High School District (CSCRPA)	1	8,375,000	0.0	1	8,375,000	100.0
Calexico Special Financing Authority	1	5,285,000	0.0	0	0	0.0
Calexico Unified School District (CSCRPA)	1	1,925,000	0.0	0	0	0.0
Calipatria Unified School District (CSCRPA)	1	1,399,780	0.0	0	0	0.0
Central Union High School District	1	5,000,000	0.0	0	0	0.0
Central Union High School District (CSCRPA)	1	3,845,000	0.0	0	D	0.0
El Centro Elementary School District (CSCRPA)	1	39,300,000	0.1	0	0	0.0
El Centro Financing Authority		720,000	0.0	0	0	0.0
Heber Elementary School District (CSCRPA)	1	1,660,000	0.0	0	0	0.0
Holtville Unified School District (CSCRPA)	1		0.1	2	16,024,297	84.0
Imperial	2	19,070,000		2	10,024,25,	0.0
Imperial County (CSCDA)	1	4,880,000	0.0	-	0	0.0
Imperial County Board of Education (CSCRPA)	1	5,000,000	0.0	0	_	0.0
Imperial Irrigation District	1	75,000,000	0.2	0	0	
Imperial Valley Community College District (CCCFA)	1	3,835,000	0.0	0	0	0.0
San Pasqual Valley Unified School District (CSCRPA)	1	1,065,000	0.0	0	0	0.0
Westmorland Redevelopment Agency	1	700,000	0.0	0	0	0.0
Westmorland Union Elementary School District	1	1,495,000	0.0	1	1,495,000	100.0
Westmorland Union Elementary School District (CSCRPA)	1	325,000	0.0	0	0	0.0
Subtotal Imperial County	20	181,284,780	13.4	4	25,894,297	14.3
Іпуо						
Big Pine Unified School District (CSCRPA)	1	360,000	0.0	0	0	0.0
Bishop Joint Union High School District (CSCRPA)	· 1	855,000	0.0	0	0	0.0
Bishop Union Elementary School District (CSCRPA)	1	1,520,000	0.0	0	0	0.0
Death Valley Unified School District (CSCRPA)	1	220,000	0.0	0	0	0.0



Jssuer	# of Issues	Issued Amount (\$) <sup>1</sup>	% of Local Total	# of Issues <u>Refunded</u>	Refunded Amount (\$) <sup>6</sup>	۴ of Issues <u>Refunded</u>
Inyo						
Inyo County Board of Education (CSCRPA)	1	1,135,000	0.0	0	0	0.0
Lone Pine Unified School District (CSCRPA)	1	1,450,000	0.0	0	0	0.0
Owens Valley Unified School District (CSCRPA)	1	215,000	0.0	O	0	0.0
Subtotal Inyo County	7	5,755,000	13.5	0	O	0.0
Kern						
Arvin Union Elementary School District (CSCRPA)	1	750,000	0.0	, O	0	0.0
Bakersfield	2	7,390,000	0.0	1	4,869,213	65.9
Bakersfield City School District	1	17,573,840	0.1	1	17,568,906	100.0
Beardsley Elementary School District	1	4,000,000	0.0	0	0	0.0
Buttonwillow Union Elementary (CSCRPA)	1	400,000	0.0	0	0	0.0
Delano Joint Union High School District (CSCRPA)	1	1,815,000	0.0	0	0	0.0
Delano Union Elementary School District	1	4,500,000	0.0	0	0	0.0
Delano Union Elementary School District (CSCRPA)	1	3,750,000	0.0	0	0	0.0
Edison Elementary School District (CSCRPA)	1	750,000	0.0	0	0	0.0
Elk Hills Elementary School District (CSCRPA)	1	150,000	0.0	0	0	0.0
Fruitvale School District	2	14,245,000	0.0	1	11,245,000	78.9
Golden Empire Schools Financing Authority	1	51,600,000	0.2	1	28,353,180	54.9
Kern Community College District (CCCFA)	1	8,585,000	0.0	0	0	0.0
Kern County	3	74,402,550	0.2	0	0	0.0
Kern County Board of Education (CSCRPA)	1	10,885,000	0.0	0	0	0.0
Kern High School District	1	21,000,000	0.1	0	0	0.0
Kernville Union Elementary School District (CSCRPA)	1	1,260,000	0.0	0	0	0.0
Lakeside Joint School District (CSCRPA)	1	300,000	0.0	0	o	0.0
Lakeside Union Elementary School District (CSCRPA)	1	645,000	0.0	O	0	0.0
Lamont School District (CSCRPA)	1	2,670,000	0.0	0	0	0.0



•

•

lacksquare

•

•	# of Issues	Issued Amount $(\$)^1$	% of Local Total	# of Issues Refunded	Refunded Amount (\$) <sup>6</sup>	<pre>% of Issues Refunded</pre>
Issuer	100000	<u></u>				
Kern						
Lost Hills Union Elementary (CSCRPA)	1	500,000	0.0	0	0	0.0
Lost Hills Union School District	1	3,425,000	0.0	1	3,425,000	100.0
McFarland	1	1,370,000	0.0	0	0	0.0
Mojave Unified School District (CSCRPA)	1	2,500,000	0.0	, Ο	0	0.0
RNR School Financing Authority CFD No 92-1	1	6,165,000	0.0	0	0	0.0
Rio Bravo-Greeley Union Elementary (CSCRPA)	1	1,200,000	0.0	0	0	0.0
Southern Kern Unified School District (CSCRPA)	1	2,200,000	0.0	0	0	0.0
Standard School District (CSCRPA)	1	1,395,000	0.0	0	0	0.0
Taft City Blementary School District	1	11,499,922	0.0	0	0	0.0
Tehachapi Unified School District	1	6,000,000	0.0	0	0	0.0
Tehachapi Unified School District (CSCRPA)	1	4,000,000	0.0	0	0	0.0
Vineland Elementary School District (CSCRPA)	1	400,000	0.0	0	0	0.0
Wasco Union School District	1	3,914,215	0.0	0	0	0.0
West Kern Community College District (CCCFA)	1	1,260,000	0.0	0	0	0.0
West Kern Water District	1	17,820,000	0.1	0	0	0.0
Subtotal Kern County	39	290,320,527	14.4	5	65,461,299	22.5
Kings						
Central Union Elementary School District (CSCRPA)	1	1,955,000	0.0	0	0	0.0
Corcoran Unified School District (CSCRPA)	· 1	1,125,000	0.0	0	0	0.0
Delta View Joint Union Elementary School District (CSCRPA)	1	50,000	0.0	0	0	0.0
Hanford	1	3,175,000	0.0	0	0	0-0
Hanford Elementary School District (CSCRPA)	1	2,780,000	0.0	O	0	0.0
Hanford Joint Union High School District (CSCRPA)	1	3,800,000	0.0	0	0	0.0
Island Union School District (CSCRPA)	1	70,000	0.0	0	0	0.0
Kings County Board of Education (CSCRPA)	1	3,500,000	0.0	0	0	0.0



		_				
Issuer	# of Issues	Issued Amount (\$) <sup>1</sup>	۴ of Local <u>Total</u>	# of Issues <u>Refunded</u>	Refunded Amount (\$) <sup>6</sup>	ት of Issues <u>Refunded</u>
Kings						
Kings County Housing Authority	1	15,710,000	0.0	l	15,710,000	100.0
Kings River-Hardwick Union Blementary School District (CSCRPA)	1	380,000	0.0	0	0	0.0
Lemoore Financing Authority	1	6,600,000	0.0	1	6,600,000	100.0
Lemoore Union Elementary School District (CSCRPA)	1	1,490,000	0.0	0	0	0_0
Lemoore Union High School District	1	4,010,000	0.0	0	0	0.0
Lemoore Union High School District (CSCRPA)	1	2,250,000	0.0	0	0	0.0
Pioneer Union School District (CSCRPA)	1	120,000	0.0	0	0	0.0
Reef-Sunset Unified School District	1	700,000	0.0	0	0	0.0
Reef-Sunset Unified School District (CSCRPA)	1	1,815,000	0.0	0	0	0.0
Subtotal Kings County	17	49,530,000	14.5	2	22,310,000	45.0
Lake						
Clearlake (CSCDA)	1	910,000	0.0	0	0	0.0
Clearlake Public Financing Authority	1	6,825,000	0.0	1	6,064,480	88.9
Kelseyville Unified School District (CSCRPA)	1	2,320,000	0.0	0	0	0.0
Konocti County Water District	1	2,000,000	0.0	0	0	0.0
Konocti Unified School District (CSCRPA)	1	3,860,000	0.0	0	0	0.0
Lake County (CSCDA)	1	4,880,000	0.0	0	0	0.0
Lake County Board of Education (CSCRPA)	1	2,715,000	0.0	0	0	0.0
Lakeport Unified School District (CSCRPA)	1	1,895,000	0.0	0	0	0.0
Lucerne Elementary School District (CSCRPA)	1	285,000	0.0	0	0	0.0
Middletown Unified School District (CSCRPA)	1	1,845,000	0.0	0	0	0.0
Upper Lake Union Elementary School District (CSCRPA)	1	300,000	0.0	0	0	0.0
Upper Lake Union High School District (CSCRPA)	1	750,000	0.0	0	0	0.0
Subtotal Lake County	12	28,585,000	14.6	1	6,064,480	21.2



•

•

### TABLE 9 OVERVIEW OF 2001 DEBT FINANCINGS AND REFUNDINGS BY LOCAL ISSUERS

Issuer	# of Issues	Issued Amount (\$) <sup>1</sup>	% of Local Total	# of Issues <u>Refunded</u>	Refunded Amount (\$)	۴ of Issues Refunded
Lasgen						
Lassen County (CSCDA)	1	975,000	0.0	0	0	0.0
Lassen Union High School District (CSCRPA)	1	1,475,000	0.0	0	0	0.0
Susanville	3	22,250,000	0.1	0	0	0.0
Subtotal Lassen County	5	24,700,000	14.7	0 ,	0	0.0
Los Angeles						
ABC Unified School District	2	24,000,042	0.1	0	0	0.0
Acton-Agua Dulce Unified School District (LACS)	1	1,250,000	0.0	D	0	0.0
Alhambra City High School District (LACS)	1	5,000,000	0.0	0	0	0.0
Alhambra City School District (LACS)	1	5,000,000	0.0	0	0	0.0
Arcadia	1	8,000,000	0.0	0	0	0.0
Arcadia Redevelopment Agency	2	20,895,000	0.1	1	2,960,591	14.2
Arcadia Unified School District (LACS)	1	4,800,000	0.0	0	0	0.0
Azusa Unified School District	1	4,400,000	0.0	0	0	0.0
Azusa Unified School District (CSCRPA)	1	5,000,000	0.0	0	0	0.0
Baldwin Park	3	1,215,458	0.0	0	0	0.0
Baldwin Park Unified School District	1	9,120,000	0.0	1	9,120,000	100.0
Baldwin Park/Monrovia School Facilities Grant Financing	1	12,000,000	0.0	0	0	0.0
Authority Bell (CSCDA)	1	1,070,000	0.0	0	0	0.0
Bellflower Unified School District (CSCRPA)	1	3,600,000	0.0	0	0	0.0
Beverly Hills Public Financing Authority	1	10,680,000	0.0	1	9,290,898	87.0
Beverly Hills Unified School District	1	13,600,000	0.0	1	13,600,000	100.0
Bonita Unified School District (LACS)	1	5,000,000	0.0	0	0	0.0
Burbank	1	54,745,000	0.2	1	10,385,000	19.0
Burbank Unified School District (LACS)	1	7,000,000	0.0	0	0	0.0
Calabasas CFD No 2001-1	1	28,645,000	0.1	1	28,645,000	100.0



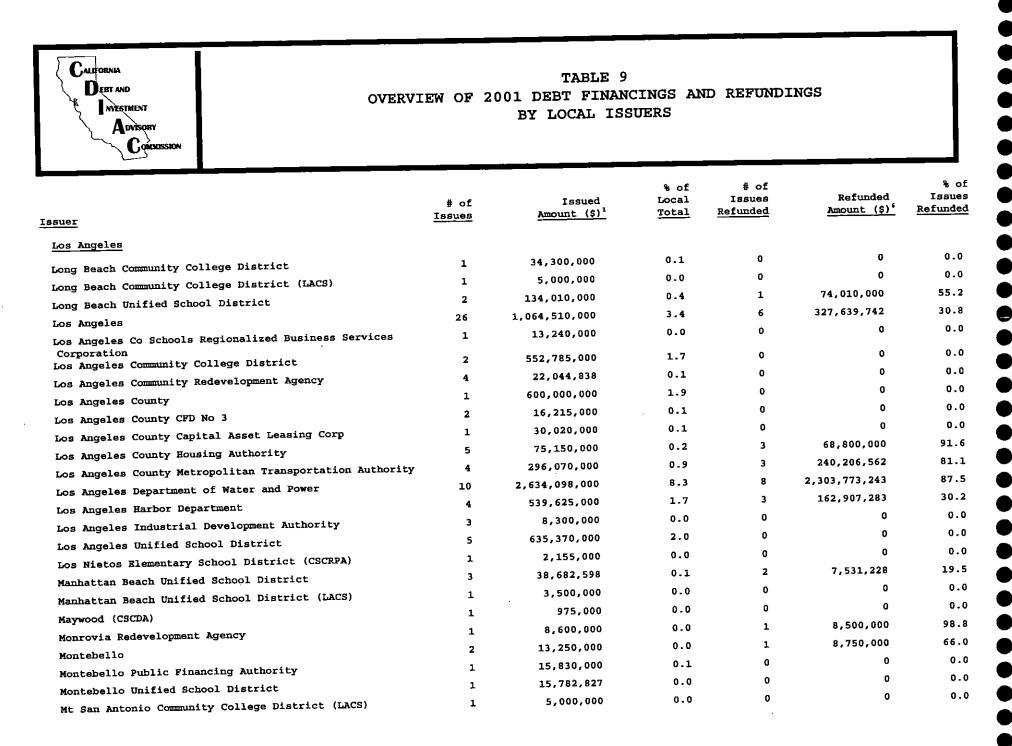
ssuer	# of Issues	Issued Amount (\$) <sup>1</sup>	% of Local <u>Total</u>	# of Issues Refunded	Refunded Amount (\$)	۶ of Issues <u>Refunded</u>
Los Angeles						
California State Los Angeles University Auxiliary Services	1	30,405,000	0.1	0	0	0.0
Inc. Carson	1	32,195,000	0.1	0	0	0.0
Carson Redevelopment Agency	1	28,625,000	0.1	1	28,625,000	100.0
Castaic Lake Water Agency	1	80,000,000	0.3	0	0	0.0
Centinela Valley Union High School District	2	30,105,000	0.1	1	20,105,000	66.8
Cerritos Community College District (CCCFA)	1	4,880,000	0.0	0	0	0.0
Charter Oak Unified School District	1	2,000,000	0.0	0	0	0.0
Charter Oak Unified School District (LACS)	1	2,700,000	0.0	0	0	0.0
Citrus Community College District (LACS)	1	5,000,000	0.0	0	0	0.0
Claremont Redevelopment Agency	1	8,610,000	0.0	1	7,188,874	83.5
Claremont Unified School District	1	13,000,000	0.0	O	0	0.0
Claremont Unified School District (CSCRPA)	1	5,660,000	0.0	0	0	0.0
Culver City Unified School District (CSCRPA)	1	5,000,000	0.0	0	0	0.0
Downey Unified School District	1	9,500,000	0.0	D	0	0.0
Downey Unified School District (CSCRPA)	1	495,000	0.0	0	0	0.0
Duarte	2	6,000,000	0.0	2	5,593,740	93.2
Duarte Unified School District	1	5,807,604	0_0	0	0	0.0
Duarte Unified School District (CSCRPA)	1	3,950,000	0.0	0	0	0.0
Eastside Union School District	1	3,500,000	0.0	0	0	0.0
Eastside Union School District (CSCRPA)	1	690,000	0.0	0	0	0.0
El Camino Community College District (CCCFA)	1	3,695,000	0.0	0	0	0.0
El Monte	1	52,760,000	0 - 2	0	0	0.0
El Monte City School District (LACS)	1	4,000,000	. <b>0.</b> 0	0	0	0.0
El Monte Union High School District (LACS)	1	5,000,000	0.0	0	0	0.0
El Monte Water Authority	1	5,380,000	0.0	0	0	0.0
_						

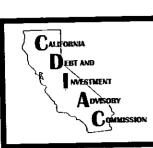


•

lacksquare

Issuer	# of <u>Issues</u>	Issued Amount (\$) <sup>1</sup>	% of Local Total	# of Issues <u>Refunded</u>	Refunded Amount (\$) <sup>6</sup>	ہ of Issues <u>Refunded</u>
Los Angeles						
El Segundo Unified School District	2	25,786,650	0.1	0	0	0.0
El Segundo Unified School District (LACS)	1	3,500,000	0.0	0	0	0.0
Gardena	1	4,600,000	0.0	0	0	0.0
Garvey Elementary School District	1	7,999,903	0.0	0	0	0.0
Garvey Elementary School District (CSCRPA)	1	2,000,000	0.0	0	D	. 0.0
Glendale Community College District (LACS)	1	4,000,000	0.0	0	D	0.0
Glendale Unified School District	1	40,000,000	0.1	0	0	0.0
Hawthorne Community Redevelopment Agency	1	4,535,000	0.0	1	4,535,000	100.0
Hawthorne Elementary School District (LACS)	1	3,500,000	0.0	0	0	0.0
Industry	1	61,935,000	0.2	1	61,463,479	99.2
Irwindale	1	8,820,000	0.0	1	1,905,120	21.6
Reppel Union School District CFD No 91-1	1	3,935,000	0.0	1	3,759,585	95.5
La Canada Unified School District (LACS)	1	3,000,000	0-0	0	0	0.0
La Mirada Redevelopment Agency	1	17,310,000	0.1	1	15,596,000	90.1
Lancaster	1	11,700,000	0.0	1	11,700,000	100.0
Lancaster Elementary School District	1	11,500,262	0.0	0	0	0.0
Lancaster Elementary School District (CSCRPA)	1	7,720,000	0.0	0	0	0.0
Lancaster Redevelopment Agency	3	21,530,000	0.1	1	13,330,000	61.9
Las Virgenes Unified School District	1	18,492,813	0.1	0	0	0.0
Las Virgenes Unified School District (CSCRPA)	1	4,455,000	0.0	0	0	0.0
Lawndale Blementary School District	1	13,500,000	0.0	0	0	0.0
Lawndale Elementary School District (CSCRPA)	1	3,720,000	0.0	0	0	0.0
Lennox Blementary School District (CSCRPA)	1	5,600,000	0.0	0	0	0.0
Little Lake City School District (LACS)	1	1,000,000	0.0	0	0	0.0
Long Beach	1	13,500,000	0.0	0	0	0.0
Long Beach Bond Finance Authority	2	141,020,000	0.4	1	127,520,000	90.4





•

lacksquare

lacksquare

TABLE 9 OVERVIEW OF 2001 DEBT FINANCINGS AND REFUNDINGS BY LOCAL ISSUERS

Issuer	# of <u>Issues</u>	Issued Amount (\$) <sup>1</sup>	۴ of Local Total	# of Issues <u>Refunded</u>	Refunded Amount (\$)	t of Issues <u>Refunded</u>
Los Angeles						
Newhall Elementary School District (CSCRPA)	1	5,000,000	0.0	0	0	0.0
Norwalk Community Facilities Financing Authority	1	12,795,000	0.0	1	8,755,000	68.4
Pacific Housing and Finance Agency	2	22,295,000	0.1	0	0	0.0
Palmdale (CSCDA)	1	1,155,000	0.0	0	0	0.0
Palmdale Community Redevelopment Agency	2	5,200,000	0.0	2	5,200,000	100.0
Palmdale School District (LACS)	1	7,000,000	0.0	0	0	. 0.0
Palos Verdes Estates (CSCDA)	1	1,265,000	0.0	0	0	0.0
Palos Verdes Peninsula Unified School District (LACS)	1	5,000,000	0.0	0	. 0	0.0
Paramount Unified School District	2	31,000,720	0.1	2	18,500,720	59.7
Paramount Unified School District (LACS)	1	10,500,000	0.0	0	0	0.0
Pasadena	2	31,210,000	0.1	1	21,210,000	68.0
Pasadena Unified School District	1	70,000,000	0.2	0	0	0.0
Pasadena Unified School District (LACS)	1	8,000,000	0.0	0	0	0.0
Pico Rivera Redevelopment Agency	1	40,710,000	0.1	1	40,710,000	100.0
Pico Rivera Water Authority	1	40,710,000	0.1	0	0	0.0
Pomona Public Financing Authority	1	39,165,000	0.1	1	20,501,477	52.3
Pomona Valley Educational Joint Powers Authority	1	11,225,000	0.0	0	0	0.0
Redondo Beach (CSCDA)	1	3,905,000	0.0	0	0	0.0
Redondo Beach Public Financing Authority	1	2,965,000	0.0	1	2,750,000	92.7
Redondo Beach Fubile Financing Administry	1	12,000,000	0.0	0	0	0.0
Redondo Beach Unified School District (LACS)	1	3,000,000	0.0	0	0	0.0
	1	83,715,000	0.3	1	81,310,000	97.1
Regional Airports Improvement Corporation	1	3,000,000	0.0	0	0	0.0
Rio Hondo Community College District (LACS)	1	8,000,000	0.0	0	0	0.0
Rosemead Elementary School District	1	5,600,000	0.0	0	0	0.0
Rowland Unified School District (CSCRPA) San Gabriel Unified School District (LACS)	1	3,500,000	0.0	0	0	0.0

56

.



Issuer	# of <u>Issues</u>	Issued Amount (\$) <sup>1</sup>	% of Local <u>Total</u>	# of Issues <u>Refunded</u>	Refunded Amount (\$) <sup>6</sup>	۶ of Issues Refunded
Los Angeles						
San Gabriel Valley Council of Governments	1	30,000,000	0.1	0	0	0.0
San Marino Unified School District	1	6,535,000	0.0	1	6,535,000	100.0
San Marino Unified School District (CSCRPA)	1	3,360,000	0.0	0	0	0.0
Santa Clarita	1	3,200,000	0.0	0	0	0.0
Santa Clarita Community College District	l	3,805,000	0.0	0	0	0.0
Santa Pe Springs	1	2,315,000	0.0	0	0	0.0
Santa Fe Springs Community Development Commission	1	28,845,000	0.1	l	4,764,944	16.5
Santa Monica Community College District	1	36,995,000	0.1	0	0	0.0
Santa Monica Community College District (LACS)	1	5,000,000	0.0	0	0	0.0
Santa Monica-Malibu Unified School District	3	23,956,501	0.1	0	0	0.0
Santa Monica-Malibu Unified School District (LACS)	1	5,000,000	0.0	0	0	0.0
Saugus Union Elementary School District (CSCRPA)	1	5,000,000	0.0	0	0	0.0
Signal Hill Redevelopment Agency	1	13,880,000	0.0	l	12,427,123	89.5
South Bay Regional Public Communications Authority	3	9,540,000	0.0	0	0	0.0
South Gate	2	11,145,000	0.0	2	11,145,000	100.0
South Gate Utility Authority	1	30,965,451	0.1	0	0	0.0
South Pasadena Unified School District	1	2,200,890	0.0	0	0	0.0
South Pasadena Unified School District (CSCRPA)	1	3,865,000	0.0	0	0	0.0
Southern California Public Power Authority	2	104,480,000	0.3	2	104,480,000	100.0
Southgate (CSCDA)	1	1,050,000	0.0	0	0	0.0
Southgate Park and Recreation District (CSCDA)	1	1,025,000	0.0	0	0	0.0
Sulphur Springs Union Elementary School District (CSCRPA)	1	3,910,000	0.0	0	0	0.0
Temple City Unified School District	1	5,406,501	0.0	0	C	0.0
Temple City Unified School District (CSCRPA)	1	3,960,000	0.0	0	0	0.0
Torrance	1	65,000,000	0.2	1	23,130,703	35.6
Torrance Redevelopment Agency	1	2,470,143	0.0	1	2,470,143	100.0



#### % of % of # of Refunded Issues Issues Local # of Issued Refunded Amount (\$) Refunded Amount (\$)1 Total Issues Issuer Los Angeles D 0.0 0.0 0 1 12,499,152 Torrance Unified School District 0.0 D 0 0.0 10,885,000 1 Torrance Unified School District (CSCRPA) n 0.0 0 7.000.000 0.0 1 Walnut Valley Unified School District n 0.0 0.0 ۵ 1 2,500,000 Walnut Valley Unified School District (CSCRPA) 0.0 0 ٨ 11,275,000 0.0 1 West Covina Redevelopment Agency 20,410,000 67.1 1 0.1 2 30,410,000 West Covina Unified School District 0.0 0 n 0.0 3,800,718 1 Westside Union School District 0.0 0 0 3,500,000 0.0 1 Westside Union School District (LACS) 0.0 ٥ £ 0.0 5,000,000 1 Whittier City School District 0.0 Ð a 0.0 3,000,000 1 Whittier City School District (LACS) Δ 0.0 n 0.1 1 20,000,000 Whittier Union High School District 0 0.0 0.0 a 6,000,000 William S Hart Union High School District (CSCRPA) 1 0.0 0 ۵ 1,880,000 0.0 1 Wilsona School District (CSCRPA) 0.0 ۵ n 0.0 11,181,598 1 Wiseburn Elementary School District 0 0.0 0.0 n 2,045,000 1 Wiseburn Elementary School District (CSCRPA) 3,961,741,455 45.0 67 8,794,952,669 42.5 243 Subtotal Los Angeles County Madera 0 0.0 0 0.0 Alview-Dairyland Union Elementary School District (CSCRPA) 260,000 1 0 0.0 0 40,850 0.0 1 Bass Lake Joint Union Elementary School District ٥ 0.0 ۵ 1,665,000 0.0 1 Bass Lake Joint Union School District (CSCRPA) D 0.0 0.0 0 915,000 1 Chawanakee Joint Elementary School District (CSCRPA) 0 0.0 0 0.0 1,382,883 2 Chowchilla 0.0 0 0 0.0 1,150,000 Chowchilla Union High School District (CSCRPA) 1 0 0.0 0 0.0 1,000,000 1 Coarsegold Union School District (CSCRPA) 0.0 0 a 0.0 2 9,720,690 Golden Valley Unified School District

TABLE 9

OVERVIEW OF 2001 DEBT FINANCINGS AND REFUNDINGS

BY LOCAL ISSUERS



Issuer	# of <u>Issues</u>	Issued Amount (\$) <sup>1</sup>	% of Local Total	# of Issues <u>Refunded</u>	Refunded Amount (\$) <sup>6</sup>	۴ of Issues <u>Refunded</u>
Madera						
Golden Valley Unified School District (CSCRPA)	1	275,000	0.0	0	0	0.0
Madera County Board of Education (CSCRPA)	1	3,200,000	0.0	0	0	0.0
Madera Unified School District (CSCRPA)	1	4,920,000	0.0	0	0	0.0
Yosemite Community College District (CCCFA)	1	4,880,000	0.0	0	0	0.0
Yosemite Union High School District (CSCRPA)	1	2,100,000	0.0	0	0	0.0
Subtotal Madera County	15	31,509,423	42.6	0	0	0.0
Marin						
Dixie Elementary School District (CSCRPA)	1	3,500,000	0.0	0	0	0.0
Fairfax (CSCDA)	1	1,175,000	0.0	0	0	0.0
Kentfield Elementary School District (CSCRPA)	1	2,500,000	0.0	0	0	0.0
Lagunitas Elementary School District (CSCRPA)	1	895,000	0.0	0	0	0.0
Marin Community College District (CCCFA)	1	7,915,000	0.0	. 0	0	0.0
Marin County	2	32,600,000	0.1	0	0	0_0
Novato (CSCDA)	1	4,600,000	0.0	0	0	0.0
Novato Unified School District (CSCRPA)	1	13,850,000	0.0	0	0	0.0
Reed Union Blementary School District (CSCRPA)	1	2,370,000	0.0	0	0	0.0
Ross Valley School District	1	9,999,424	0.0	0	0	0.0
San Anselmo (CSCDA)	1	925,000	0.0	0	0	0.0
San Rafael City Elementary School District (CSCRPA)	1	5,000,000	0.0	0	0	0.0
San Rafael City High School District (CSCRPA)	1	5,000,000	0.0	0	0	0.0
San Rafael Redevelopment Agency	4	9,150,000	0.0	0	0	0.0
San Rafael Sanitation District	l	4,710,000	0.0	1	4,710,000	100.0
Sausalito (CSCDA)	1	1,125,000	0.0	0	0	0.0
Shoreline Unified School District	1	3,370,000	0.0	O	0	0.0
Shoreline Unified School District (CSCRPA)	1	2,000,000	0.0	0	0	0.0



Ŏ

lacksquare

•

•

Issuer	# of <u>Issues</u>	Issued Amount (\$) <sup>1</sup>	% of Local Total	# of Issues <u>Refunded</u>	Refunded Amount (\$)	۴ of Issues Refunded
Marin						
Tamalpais Union High School District	1	20,820,000	0.1	0	0	0.0
Tamalpais Union High School District (CSCRPA)	1	4,950,000	0.0	0	0	0.0
Tiburon	1	1,465,500	0.0	0	0	0.0
Subtotal Marin County	25	137,919,924	43.0	1	4,710,000	3.4
Mariposa						
Mariposa County Unified School District (CSCRPA)	1	4,500,000	0.0	0	0	0.0
Subtotal Mariposa County	1	4,500,000	43.0	0	0	0.0
Mendocino						
Anderson Valley Unified School District (CSCRPA)	1	415,000	0.0	0	0	0.0
Arena Union Elementary School District (CSCRPA)	1	700,000	0.0	0	0	0.0
Fort Bragg Unified School District (CSCRPA)	1	3,000,000	0.0	0	0	0.0
Laytonville Unified School District (CSCRPA)	1	920,000	0.0	0	0	0.0
Leggett Valley Unified School District (CSCRPA)	1	325,000	0.0	0	0	0.0
Mendocino Coast Health Care District	2	5,499,638	0.0	0	0	0.0
Mendocino County	1	7,965,000	0.0	1	7,965,000	100.0
Mendocino County (CSCDA)	1	20,920,000	0.1	0	0	0.0
Mendocino County Board of Education (CSCRPA)	1	3,655,000	0.0	0	0	0.0
Mendocino Unified School District (CSCRPA)	1	1,800,000	0.0	0	0	0.0
Mendocino-Lake Community College District (CCCFA)	1	2,115,000	0.0	0	0	0.0
Point Arena Joint Union High School District (CSCRPA)	1	700,000	0.0	0	0	0.0
Potter Valley Unified School District (CSCRPA)	1	375,000	0.0	0	0	0.0
Round Valley Unified School District (CSCRPA)	1	600,000	0.0	0	0	0.0
Ukiah Unified School District	1	5,999,085	0.0	0	0	0.0
Ukiah Unified School District (CSCRPA)	1	4,000,000	0.0	0	0	0.0
Willits Unified School District	1	55,624	0.0	0	0	0.0



-

Issuer	# of Issu <b>es</b>	Issued Amount (\$) <sup>1</sup>	۶ of Local <u>Total</u>	# of Issues <u>Refunded</u>	Refunded Amount (\$) <sup>6</sup>	۶ of Issues <u>Refunded</u>
Mendocino						
Willits Unified School District (CSCRPA)	l	3,225,000	0.0	0	0	0.0
Subtotal Mendocino County	19	62,269,347	43.2	1	7,965,000	12.8
Merced						
Ballico-Cressey Elementary School District (CSCRPA)	1	400,000	0.0	0	0	0.0
	2	7,810,000	0.0	0	0	0.0
Gustine Unified School District Hilmar Unified School District (CSCRPA)	-	1,000,000	0.0	0	G	0.0
	1	250,000	0.0	0	0	0.0
Le Grand Union Elementary School District (CSCRPA)	- 1	385,000	0.0	0	0	0.0
Le Grand Union High School District (CSCRPA)	1	6,938,000	0.0	0	0	0.0
Livingston	1	1,080,000	0.0	D	0	0.0
Livingston Union School District	1	9,540,000	0.0	1	2,788,704	29.2
Los Banos Redevelopment Agency		1,620,000	0.0	0	0	0.0
Los Banos Unified School District	1	• -	0.0	0	0	0.0
Los Banos Unified School District (CSCRPA)	1	6,000,000	•	-	9	0.0
McSwain Union Elementary School District (CSCRPA)	1	455,000	0.0	0	_	
Merced City School District (CSCRPA)	1	6,000,000	0.0	0	0	0.0
Merced Community College District (CCCFA)	1	3,905,000	0.0	0	0	0.0
Merced County	2	815,797	0.0	0	0	0.0
Merced County Board of Education (CSCRPA)	1	5,500,000	0.0	0	0	0.0
Merced Irrigation District	2	67,385,000	0.2	2	57,102,609	84.7
Merced Redevelopment Agency	1	2,400,000	0.0	0	0	0.0
Merced River Union Elementary School District (CSCRPA)	1	95,000	0.0	0	0	0.0
Merced Union High School District (CSCRPA)	1	5,000,000	0.0	0	0	0.0
Planada Blementary School District (CSCRPA)	1	995,000	0.0	0	0	0.0
Weaver Union Elementary School District (CSCRPA)	1	920,000	0.0	0	0	0.0
Subtotal Merced County	24	128,493,797	43.6	3	59,891,313	46.6



•

 ${}^{\bullet}$ 

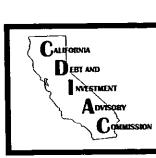
lacksquare

Issuer	# of Iss <u>u</u> es	Issued Amount (\$) <sup>1</sup>	۴ of Local <u>Total</u>	# of Issues <u>Refunded</u>	Refunded Amount (\$) <sup>5</sup>	۶ of Issues <u>Refunded</u>
Mono					D	0.0
Eastern Sierra Unified School District (CSCRPA)	1	1,750,000	0.0	0	-	
June Lake Public Financing Authority	1	1,560,000	0.0	1	600,000	38.5
June Lake Public Utility District	1	927,925	0.0	0	0	0.0
Mammoth Unified School District	1	3,059,848	0.0	0	0	0.0
Mammoth Unified School District (CSCRPA)	1	2,000,000	0.0	0	0	0.0
Mono County	1	5,125,000	0.0	0	0	0.0
Mono County Board of Education (CSCRPA)	1	575,000	0.0	0	0	0.0
Subtotal Mono County	7	14,997,773	43.7	1	600,000	4.0
Monterey						
Alisal Union Elementary (CSCRPA)	1	5,000,000	0.0	0	0	0.0
Carmel Unified School District (CSCRPA)	1	6,930,000	0.0	0	0	0.0
Carmel Valley Fire Protection Distrist (CSCDA)	1	325,000	0.0	0	0	0.0
Carmel-By-The-Sea	1	9,900,000	0.0	0	0	0.0
Chualar Union Elementary School District	1	920,000	0.0	0	0	0.0
Chualar Union Elementary School District (CSCRPA)	1	475,000	0.0	0	0	0.0
Del Rey Oaks (CSCDA)	1	175,000	0.0	0	0	0.0
Gonzales Unified School District (CSCRPA)	1	2,665,000	0.0	0	0	0.0
Greenfield Union Elementary School District	1	1,855,258	0.0	0	0	0.0
Greenfield Union Elementary School District (CSCRPA)	1	2,330,000	0.0	0	0	0.0
Hartnell Community College District (CSCRPA)	1	6,000,000	0.0	0	0	0.0
King City Joint Union High School District	2	231,873	0.0	0	0	0.0
King City Joint Union High School District (CSCRPA)	1	1,995,000	0.0	0	0	0.0
King City Union Elementary School District	1	3,625,899	0.0	0	0	0.0
King City Union Elementary School District (CSCRPA)	1	2,000,000	0.0	0	0	0.0
Marina	1	1,718,000	0.0	1	1,718,000	100.0



<

Issuer	# of <u>Issues</u>	Issued Amount (\$) <sup>1</sup>	۴ of Local <u>Total</u>	# of Issues <u>Refunded</u>	Refunded Amount (\$) <sup>6</sup>	२ of Issues <u>Refunded</u>
Monterey						
Monterey County	l	79,320,000	0.3	0	0	0.0
Monterey County Board of Education (CSCRPA)	1	5,200,000	0.0	0	0	0.0
Monterey Peninsula Community College District (CCCFA)	1	2,925,000	0.0	0	0	0.0
Monterey Peninsula Unified School District (CSCRPA)	1	5,000,000	0.0	0	0	0.0
North Monterey County Unified School District (CSCRPA)	1	5,000,000	0.0	0	0	0.0
Pacific Grove Unified School District	1	4,000,000	0.0	0	0	0.0
Pacific Grove Unified School District (CSCRPA)	1	5,000,000	0.0	0	0	0.0
Salinas City Elementary School District (CSCRPA)	1	5,000,000	. 0.0	0	. 0	0.0
Salinas Union High School District (CSCRPA)	1	6,000,000	0.0	0	0	0.0
San Antonio Union Elementary School District (CSCRPA)	1	35,000	0.0	0	0	0.0
Santa Rita Union Elementary School District	1	1,835,000	0.0	ĊO	0	0.0
Seaside Redevelopment Agency	1	3,175,000	0.0	1	3,175,000	100.0
Soledad Unified School District (CSCRPA)	1	3,110,000	0.0	0	0	0.0
Washington Union Elementary School District (CSCRPA)	1	1,500,000	0.0	0	0	0.0
Washington Union School District	1	2,500,000	0.0	ο	0	0.0
Subtotal Monterey County	32	175,746,030	44.2	2	4,893,000	2.8
Napa						
American Canyon	1	6,935,000	0.0	O	0	0.0
Calistoga Joint Unified School District (CSCRPA)	1	1,500,000	0.0	0	0	0.0
Napa	1	10,580,000	0.0	1	10,580,000	100.0
Napa County Board of Education	1	3,785,000	0.0	0	0	0.0
Napa County Board of Education (CSCRPA)	1	1,605,000	0.0	0	0	0.0
Napa Housing Authority	3	17,715,000	0.1	0	0	0.0
Napa Valley Community College District (CCCFA)	1	4,880,000	0.0	0	0	0.0
Napa Valley Unified School District	1	4,700,000	0.0	0	0	0.0



•

lacksquare

lacksquare

lacksquare

 $\bullet$ 

•

## TABLE 9 OVERVIEW OF 2001 DEBT FINANCINGS AND REFUNDINGS BY LOCAL ISSUERS

Issuer	# of Issues	Issued Amount (\$) <sup>1</sup>	% of Local <u>Total</u>	# of Issues <u>Refunded</u>	Refunded Amount (\$)	۴ of Issues Refunded
Napa						
Napa Valley Unified School District (CSCRPA)	1	5,000,000	0.0	D	0	0.0
St Helena Unified School District (CSCRPA)	1	3,490,000	0.0	0	0	0.0
Subtotal Napa County	12	60,190,000	44.4	1	10,580,000	17.6
Nevada						
Chicago Park Elementary School District (CSCRPA)	1	135,000	0.0	O	0	0.0
Clear Creek Elementary School District (CSCRPA)	1	100,000	0.0	0	0	0.0
Grass Valley	2	4,371,000	0.0	2	4,371,000	100.0
Grass Valley Capital Improvements Authority	2	5,404,000	0.0	0	0	0.0
Grass Valley Elementary School District (CSCRPA)	1	2,620,000	0.0	0	0	0.0
Nevada City School District (CSCRPA)	1	2,200,000	0.0	0	0	0.0
Nevada County	1	21,385,000	0.1	1	21,385,000	100.0
Nevada County (CSCDA)	1	4,880,000	0.0	0	0	0.0
Nevada County Superintendent of Schools (CSCRPA)	1	1,500,000	0.0	0	0	0.0
Nevada Joint Union High School District (CSCRPA)	1	5,600,000	0.0	D	0	0.0
Pleasant Valley Elementary School District (CSCRPA)	2	3,500,000	0.0	0	0	0.0
Ready Springs Union School District (CSCRPA)	1	595,000	0.0	0	0	0.0
Truckee Donner Public Utility District	4	5,435,000	0.0	0	0	0.0
Truckee Fire Protection District (CSCDA)	1	975,000	0.0	0	0	0.0
Twin Ridges Elementary School District (CSCRPA)	1	1,925,000	0.0	0	0	0.0
Subtotal Nevada County	21	60,625,000	44.6	3	25,756,000	42.5
Orange						
Anaheim City School District (SCLE)	1	5,000,000	0.0	0	0	0.0
Anaheim Housing Authority	1	8,200,000	0.0	0	0	0.0
Anaheim Union High School District (SCLE)	1	5,000,000	. 0.0	0	0	0.0
Brea Redevelopment Agency	2	61,430,000	0.2	2	61,430,000	100.0

.



Issuer	# of <u>Issues</u>	Issued Amount (\$) <sup>1</sup>	% of Local <u>Total</u>	# of Issues <u>Refunded</u>	Refunded Amount (\$)	۴ of Issues Refunded
Orange						
Buena Park School District	1 .	2,957,083	0.0	0	0	0.0
Capistrano Unified School District	1	29,999,930	0.1	0	0	0.0
Capistrano Unified School District (SCLR)	1	16,640,000	0.1	0	0	0.0
Capistrano Unified School District CFD No 90-2	1	23,050,000	0.1	0	0	0.0
Coast Community College District (CCCFA)	1	10,785,000	0.0	0	0	0.0
Fountain Valley Elementary School District (CSCRPA)	1	5,480,000	0.0	0	0	0.0
Fullerton (CSCDA)	1	4,715,000	0.0	0	0	0.0
Fullerton School District CFD No 2000-1	1	1,195,000	0.0	0	0	0.0
Fullerton School District CFD No 2001-1	2	19,450,000	0.1	0	0	0.0
Huntington Beach CFD No 1990-1	1	2,155,000	0.0	1	1,881,470	87.3
Huntington Beach CFD No 2000-1	1	16,000,000	0.1	0	0	0.0
Huntington Beach City Elementary School District (SCLE)	1	3,725,000	0.0	0	0	0.0
Huntington Beach Public Financing Authority	2	62,455,000	0.2	1	30,856,794	49.4
Irvine	6	141,470,000	0.4	0	0	0.0
Irvine Unified School District (SCLE)	1	8,500,000	0.0	0	0	0.0
La Habra City School District	1	2,267,884	0.0	0	0	0.0
La Palma Community Development Commission	1	6,200,000	0.0	1	5,995,898	96.7
Laguna Beach	1	12,870,000	0.0	1	12,870,000	100.0
Laguna Beach Unified School District	l	22,300,000	0.1	0	0	0.0
Laguna Hills	1	19,000,000	0.1	1	9,600,000	50.5
Los Alamitos Unified School District (CSCRPA)	1	5,500,000	0.0	0	0	0.0
Magnolia Elementary School District (SCLE)	1	3,905,000	0.0	0	0	0.0
Magnolia School District	1	4,850,000	0.0	0	0	0.0
Mission Viejo Community Development Finance Authority	1	17,450,000	0.1	0	0	0.0
Newport Beach	1	1,215,134	0.0	0	0	0.0
Newport Beach Special ID No 95-1	1	15,495,000	0.0	1	15,495,000	100.0



•

lacksquare

TABLE 9 OVERVIEW OF 2001 DEBT FINANCINGS AND REFUNDINGS BY LOCAL ISSUERS

Issuer	# of Issues	Issued Amount (\$) <sup>1</sup>	۶ of Local <u>Total</u>	# of Issues <u>Refunded</u>	Refunded Amount (\$) <sup>6</sup>	۴ of Issues <u>Refunded</u>
Orange						
Newport-Mesa Unified School District	1	40,000,000	0.1	0	0	0.0
Newport-Mesa Unified School District (SCLE)	1	12,840,000	0.0	0	· 0	0.0
Orange County	9	79,358,000	0.3	. 2	26,785,000	33.8
Orange County CFD No 86-2	1	8,005,000	0.0	1	8,005,000	100.0
Orange County Department of Education (SCLE)	1	13,000,000	0.0	0	0	0.0
Orange County Development Agency	1	26,160,000	0.1	1	26,160,000	100.0
Orange County Financing Authority	l	10,330,000	0.0	0	0	0.0
Orange County Fire Authority	1	28,060,000	0.1	<b>0</b> .	0	0.0
Orange County Fire Authority (CSCDA)	1	23,605,000	0.1	0	0	0.0
Orange County Local Transportation Authority	2	67,335,000	0.2	2	67,335,000	100.0
Orange Unified School District (SCLE)	1	5,000,000	0.0	0	0	0.0
Placentia	2	9,100,000	0.0	0	0	0.0
Placentia Public Financing Authority	1	5,715,000	0.0	1	5,715,000	100.0
Rancho Santiago Community College District (CCCFA)	1	4,880,000	0.0	0	0	0.0
Saddleback Valley Unified School District (SCLE)	1	18,000,000	0.1	0	0	0.0
Santa Ana Housing Authority	5	14,965,657	0.0	0	0	0.0
Santa Ana Unified School District (SCLE)	1	15,000,000	0.0	0	· 0	0.0
South Orange County Community College District (CCCFA)	1	9,370,000	0.0	0	0	0.0
South Orange County Public Financing Authority	1	10,785,000	0.0	0	0	0.0
	1	1,320,000	0.0	1	1,320,000	100.0
Trabuco Canyon Water District	1	2,245,000	0.0	1	2,245,000	100.0
Tustin	-	2,245,000	0.0	0	0	0.0
Tustin Public Finance Authority	1	7,975,000	0.0	0	0	0.0
Tustin Unified School District	1	3,000,000	0.0	0	0	0.0
Tustin Unified School District (SCLE)	1	2,220,000	0.0	o	0	0.0
Westminster Subtotal Orange County	77	959,773,688	47.7	17	275,694,162	28.7

CALIFORMA DEBT AND NVESTMENT ADVISORY COMMISSION TABLE 9 OVERVIEW OF 2001 DEBT FINANCINGS AND REFUNDINGS BY LOCAL ISSUERS								
ssuer	# of Issues	Issued Amount (\$) <sup>1</sup>	۶ of Local Total	# of Issues Refunded	Refunded Amount (\$)	۴ of Issues <u>Refunded</u>		
Placer								
Auburn Union Elementary School District (CSCRPA)	1	2,870,000	0.0	0	0	0.0		
Dry Creek Joint Elementary School District	1	1,900,000	0.0	0	0	0.0		
•	1	15,550,000	0.0	0	. 0	0.0		
Lincoln Lincoln Public Finance Authority	1	15,550,000	0.0	0	0	0.0		
Loomis Union Elementary School District	1	1,000,000	0.0	0	0	0.0		
North Tahoe Fire Protection District (CSCDA)	1	1,380,000	0.0	0	0	0.0		
Northstar Community Services District (CSCDA)	1	1,170,000	0.0	0	0	0.0		
Placer County	1	1,522,479	0.0	0	0	0.0		
Placer County CFD No 2001-1	1	20,000,000	0.1	0	0	0.0		
Placer County Office of Education	1	2,500,000	0.0	O	0	0.0		
Placer Hills Union Elementary School District (CSCRPA)	1	980,000	0.0	0	0	0.0		
Placer Union High School District	1	4,950,000	0.0	C	0	0.0		
Rocklin Stanford Ranch CFD No 3	1	5,185,000	0.0	1	5,185,000	100.0		
Rocklin Unified School District	1	5,000,000	0.0	0	0	0.0		
Rocklin Unified School District CFD No 1	1	11,498,773	0.0	1	2,076,394	18.3		
Roseville CFD No 1	1	16,000,000	0.1	0	0	0.0		
Roseville City School District	1	4,200,000	0.0	0	O	0.0		
Roseville Joint Union High School District	2	15,175,000	0.0	0	0	0.0		
Roseville Stoneridge West CFD No 1	1	12,995,000	0.0	0	0	0.0		
Sierra Joint Community College District (CCCFA)	1	4,880,000	0.0	0	0	0.0		
Tahoe City Public Utility District	2	1,874,071	0.0	1	1,661,348	88.6		
Western Placer Unified School District	2	18,998,108	0.1	0	0	0.0		
Subtotal Placer County	25	165,178,431	48.2	3	8,922,742	5.4		
Plumas								
Plumas County Board of Education (CSCRPA)	1	975,000	0.0	0	0	0.0		



•

lacksquare

lacksquare

•

Issuer -	# of <u>Issues</u>	Issued Amount (\$) <sup>1</sup>	% of Local Total	# of Issues <u>Refunded</u>	Refunded Amount (\$) <sup>6</sup>	<pre>% of Issues Refunded</pre>
Plumas						
Plumas Unified School District (CSCRPA)	1	5,170,000	0.0	0	0	0.0
Portola	1	202,422	0.0	0	0	0.0
Subtotal Plumas County	3	6,347,422	48.2	0	0	0.0
Riverside						
Banning Unified School District (CSCRPA)	1	2,000,000	0.0	0	0	0.0
Beaumont (CSCDA)	1	875,000	0.0	0	0	0.0
Beaumont Unified School District (CSCRPA)	1	3,000,000	0.0	0	0	0.0
Beaumont Utility Authority	1	9,790,000	0.0	1	8,100,000	82.7
Beaumont-Cherry Valley Water District	1	1,400,000	0.0	0	0	0.0
Blythe Financing Authority	1	1,275,000	0.0	0	0	0.0
Cathedral City	1	3,085,000	0.0	0	0	0.0
Coachella Valley Recreation and Park District	1	5,105,000	0.0	1	5,105,000	100.0
Corona Public Financing Authority	1	9,810,000	0.0	1	9,474,012	96.6
Corona-Norco Unified School District	2	61,105,139	0.2	1	34,115,125	55.8
Desert Community College District (CCCFA)	1	4,750,000	0.0	0	0	0.0
Desert Sands Unified School District	1	10,000,000	0.0	0	0	0.0
Bastern Municipal Water District	3	134,090,000	0.4	2	82,720,000	61.7
Hemet CFD No 1999-1	1	7,000,000	0.0	0	0	0.0
Hemet Unified School District (CSCRPA)	1	6,500,000	0.0	0	0	0.0
Idyllwild Fire Protection District (CSCDA)	1	185,000	0.0	0	0	0.0
-	1	4,840,143	0.0	0	0	0.0
Indio Jurupa Unified School District (CSCRPA)	1	4,885,000	0.0	0	0	0.0
	1	48,000,000	0.2	0	0	0.0
La Quinta Redevelopment Agency	1	5,400,000	0.0	D	0	0.0
Lake Elsinore Unified School District Lake Elsinore Unified School District (CSCRPA)	1	6,000,000	0.0	0	0	0.0

DEBT AND NVESTMENT ADVISORY COMMISSION TABLE 9 OVERVIEW OF 2001 DEBT FINANCINGS AND REFUNDINGS BY LOCAL ISSUERS								
auer	# of Issues	Issued Amount (\$) <sup>1</sup>	۶ of Local <u>Total</u>	<pre># of Issues Refunded</pre>	Refunded Amount (\$) <sup>6</sup>	۴ of Issues <u>Refunde</u> d		
Riverside								
Lake Elsinore Unified School District CFD No 2001-01	2	7,995,000	0.0	O	0	0.0		
Lake Elsinore Unified School District (CSCRPA) Menifee Union Blementary School District (CSCRPA)	1	3,000,000	0.0	0	0	0.0		
Menifee Union School District CFD No 99-1	2	1,930,000	0.0	0	0	0.0		
Mission Springs Water District	1	1,500,000	0.0	0	0	0.0		
Moreno Valley Unified School District	3	45,000,000	0.1	0	0	0.0		
Mt San Jacinto Community College District (CCCFA)	1	4,880,000	0.0	0	0	0.0		
Murrieta	1	7,540,000	0.0	0	0	0.0		
Murrieta CFD No 2000-1	1	15,785,000	0.0	0	0	0.0		
Murrieta CFD No 2001-1	1	18,360,000	0.1	0	0	0.0		
Murrieta Valley Unified School District	2	21,009,326	0.1	0	0	0.0		
Murrieta Valley Unified School District (CSCRPA)	1	3,070,000	0.0	0	0	0.0		
Murrieta Valley Unified School District CFD No 2000-1	1	9,260,000	0.0	0	0	0.0		
Murrieta Valley Unified School District CFD No 2001-1	2	2,965,000	0.0	0	0	0.0		
Murrieta Valley Unified School District CFD No 2001-2	2	2,795,000	0.0	0	0	0.0		
Norco Redevelopment Agency	3	44,475,000	0.1	3	27,216,846	61.3		
Palm Desert Financing Authority	1	15,695,000	0.0	0	0	0.0		
Palm Springs	1	2,345,000	0.0	0	0	0.0		
Palm Springs Community Redevelopment Agency	1	5,805,000	0.0	1	5,805,000	100.		
Palm Springs Financing Authority	1	28,540,000	0.1	1	28,540,000	100.		
Palm Springs Unified School District	4	54,510,000	0.2	1	19,510,000	35.		
Palm Springs Unified School District (CSCRPA)	1	7,425,000	0.0	0	0	0.		
Palo Verde Unified School District (CSCRPA)	1	1,935,000	0.0	0	0	0.		
Perris Public Financing Authority	2	12,025,000	0.0	1	9,007,413	74.		
Perris Union High School District	1	3,900,000	0.0	0	0	0.		
Rancho California Water District	2	4,381,261	0.0	0	0	0.		
Rancho California Water District Financing Authority	1	66,280,000	0.2	1	34,989,778	52.		



•

۲

lacksquare

•

Isauer	# of <u>Issues</u>	Issued Amount (\$) <sup>1</sup>	% of Local <u>Total</u>	# of Issues <u>Refunded</u>	Refunded	۴ of Issues <u>Refunded</u>
Riverside	·	_				
	2	40,000,000	0.1	O	0	0.0
Rancho Mirage Joint Powers Financing Authority	2	50,835,000	0.2	3	9,330,565	18.4
Rancho Mirage Redevelopment Agency	-	77,413,078	0.2	0	0	0.0
Riverside	3			2	18,350,000	100.0
Riverside CFD No 86-1	2	18,350,000	0.1	-		
Riverside CFD No 90-1	1	14,325,000	0.0	1	14,325,000	100.0
Riverside Community College District	1	12,680,000	0.0	1	9,728,310	76.7
Riverside County	5	69,900,000	0.2	3	28,205,000	40.4
Riverside County (CSCDA)	1	229,485,000	0.7	0	0	0.0
Riverside County Board of Education (CSCRPA)	1	5,000,000	0.0	0	0	0.0
Riverside County CFD No 89-1	2	19,900,000	0.1	1	7,549,435	37.9
Riverside County Housing Authority	1	9,000,000	0.0	1	9,000,000	100.0
Riverside County Industrial Development Authority	3	11,050,000	0.0	1	2,750,000	24.9
Riverside County Public Financing Authority	2	24,835,000	0.1	0	0	0.0
Riverside County Redevelopment Agency	1	90,025,000	0.3	0	0	0.0
Riverside Industrial Development Authority	1	7,000,000	0.0	0	0	0.0
Riverside Public Financing Authority	2	18,350,000	0.1	0	D	0.0
Riverside Unified School District	1	15,735,000	0.0	1	14,324,559	91.0
Riverside Unified School District (CSCRPA)	1	19,780,000	0.1	0	0	0.0
Riverside Unified School District CFD No 9	3	7,220,000	0.0	0	0	0.0
Riverside-San Bernardino Housing and Finance Agency	2	71,700,000	0.2	0	0	0.0
Temecula	1	6,465,000	0.0	1	4,008,253	62.0
Temecula Industrial Development Authority	1	3,545,000	0.0	1	3,545,000	100.0
Temecula Valley Unified School District (CSCRPA)	1	5,000,000	0.0	0	0	0.0
Val Verde Unified School District	2	55,745,000	0.2	0	0	0.0
Subtotal Riverside County	111	1,604,838,947	53.3	30	385,699,296	24.0



 $\langle \cdot \rangle$ 

Issuer	# of Issues	Issued Amount (\$) <sup>1</sup>	۴ of Local <u>Total</u>	# of Issues Refunded	Refunded Amount (\$)	۴ of Issues Refunded
Sacramento						
CSDA Finance Corporation	1	9,390,000	0.0	0	0	0.0
California Community College Financing Authority	1	11,845,000	0.0	0	0	0.0
California Rural Home Mortgage Finance Authority	15	715,456,000	2.3	2	69,950,427	9.8
California Special District Association Finance	2	4,015,000	0.0	0	C	0.0
Corporation Center Unified School District	2	5,204,411	0.0	1	1,780,000	34.2
Blk Grove	1	4,150,000	0.0	0	0	0.0
Elk Grove Unified School District CFD No 1	2	21,343,383	0.1	0	0	0.0
Elverta Joint Elementary School District (CSCRPA)	1	145,000	0.0	0	0	0.0
Folsom	1	3,750,000	0.0	0	0	0.0
Folsom (CSCDA)	1	2,925,000	0.0	0	0	0.0
Folsom-Cordova Unified School District	2	459,013	0.0	0	0	0.0
Galt	1	4,830,000	0.0	0	C	0.0
Galt Joint Union High School District (CSCRPA)	1	955,000	0.0	0	0	0.0
Grant Joint Union High School District	3	18,616,609	0.1	D	0	0.0
Grant Joint Union High School District (CSCRPA)	1	10,000,000	0.0	0	0	0.0
Los Rios Community College District	1	23,000,000	0.1	0	0	0.0
Natomas Unified School District	2	13,170,000	0.0	0	0	0.0
Natomas Unified School District (CSCRPA)	1	7,605,000	0.0	0	0	0.0
North Sacramento Elementary School District (CSCRPA)	1	4,000,000	0.0	0	0	0.0
North Sacramento School District	1	5,000,000	0.0	0	0	0.0
Northern California Tobacco Securitization Authority	2	199,620,000	0.6	0	0	0.0
Northridge Water District	1	16,075,000	0.1	1	9,284,691	57.8
Rio Linda Union Elementary School District (CSCRPA)	1	5,000,000	0.0	0	0	0.0
River Delta Unified School District (CSCRPA)	1	1,785,000	0.0	0	0	0.0
Robla Elementary School District (CSCRPA)	1	2,000,000	0.0	0	O	0.0



•

 ${\color{black}\bullet}$ 

lacksquare

•

Issuer	# of <u>Issues</u>	Issued Amount (\$) <sup>1</sup>	% of Local <u>Total</u>	# of Issues <u>Refunded</u>	Refunded Amount (\$) <sup>6</sup>	% of Issues <u>Refunded</u>
Sacramento						
Sacramento City Financing Authority	1	206,780,000	0.7	0	0	0.0
Sacramento City Unified School District	4	160,890,000	0.5	2	82,310,000	51.2
Sacramento County	1	240,000,000	0.8	0	0	0.0
Sacramento County Board of Education	1	18,000,000	0.1	0	0	0.0
Sacramento County Housing Authority	8	79,500,000	0.3	6	64,150,000	80.7
Sacramento County Sanitation Districts Financing Authority	1	124,010,000	0.4	1	124,010,000	100.0
Sacramento Granite Park CFD No 2001-01	1	8,860,000	0.0	0	0	0.0
Sacramento Housing Authority	2	12,350,000	0.0	0	0	0.0
Sacramento Metropolitan Fire District (CSCDA)	1	21,510,000	0.1	0	0	0.0
Sacramento North Natomas CFD No 4	1	12,750,000	0.0	0	0	0.0
Sacramento North Natomas Westlake CFD No 2000-01	1	11,890,000	0.0	0	0	0.0
San Juan Unified School District	3	87,747,897	0.3	0	0	0.0
Subtotal Sacramento County	72	2,074,627,313	59.8	13	351,485,118	16.9
San Benito						
Aromas-San Juan Unified School District (CSCRPA)	1	2,500,000	0.0	0	0	0.0
San Benito High School District (CSCRPA)	1	4,000,000	0.0	0	0	0.0
Subtotal San Benito County	2	6,500,000	59.8	0	. 0	0.0
San Bernardino						
Adelanto Public Financing Authority	l	9,185,000	0.0	1	8,205,245	89.3
Apple Valley	2	13,135,000	0.0	2	11,695,235	89.0
Apple Valley Fire Protection District (CSCDA)	1	1,550,000	0.0	0	0	0.0
Apple Valley Unified School District (CSCRPA)	1	5,600,000	0.0	0	0	0.0
Barstow Unified School District (CSCRPA)	1	5,365,000	0.0	0	0	0.0
California Communities Housing & Finance Agency	2	27,825,000	0.1	0	0	0.0
Chaffey Community College District (CCCFA)	1	4,110,000	0.0	0	0	0.0



Ξ

-,

San Barnardine           Chino Basin Regional Pinancing Authority         1         56,955,000         0.2         0         0         0.0           Chino Redevelopment Agency         1         28,610,000         0.1         1         15,200,000         53.1           Chino Valley Undified School District (CSCDA)         1         4,370,000         0.0         0         0         0           Chino Valley Unified School District         1         30,550,000         0.1         1         30,550,000         0.0         0	Issuer	# of Issues	Issued Amount (\$) <sup>1</sup>	% of Local Total	# of Issues <u>Refunded</u>	Refunded Amount (\$)'	% of Issues <u>Refunded</u>
Chino Bash Megacha Financing ALLINTY       1       28,610,000       0.1       1       15,200,000       53.1         Chino Valley Independent Fire District (CSCDA)       1       4,370,000       0.0       0       0       0.0         Chino Valley Unified School District       1       30,550,000       0.1       1       30,550,000       100.0         Chino Valley Unified School District       1       5,000,000       0.0       0       0       0.0         Colton Joint Unified School District       1       15,000,000       0.0       0       0       0.0         Colton Joint Unified School District       2       129,540,000       0.0       0       0       0.0         Colton Sedevelopment Agency       1       6,550,000       0.0       1       6,555,000       100.0         Counsenge County Water District       2       129,540,000       0.4       1       25,515,224       19.7         Rast Valley Water District       1       12,000,000       0.0       1       6,232,533       52.4         Reiwanda School District (CSCPA)       1       53,250,000       0.0       0       0.0         Fontana Public Financing Authority       1       5,250,000       0.0       0       0.0	San Bernardino						
Chino Madewingmant Agency       1       1,1,1,0,00       0.1       1       0.0       0       0       0         Chino Valley Unified School District       1       30,550,000       0.1       1       30,550,000       100.0         Chino Valley Unified School District       1       5,000,000       0.0       0       0       0.0         Colton Joint Unified School District       1       15,000,000       0.0       0       0       0.0         Colton Redevelopment Agency       1       6,550,000       0.0       1       6,550,000       100.0         Colton Redevelopment Agency       1       6,550,000       0.0       1       6,550,000       100.0         Copper Hountain Community College District (CCCFA)       1       485,000       0.0       1       6,292,593       52.4         Stiwanda School District FD N0 7       1       13,675,000       0.0       0       0.0       0.0         Fontana Public Financing Authority       1       5,250,000       0.0       0       0.0       0.0         Highland CFD No 2001-1       1       5,655,000       0.0       1       3,330,544       50.0         Highland CFD No 90-1       2       9,800,000       0.0       1       <	Chino Basin Regional Financing Authority	1	56,965,000	0.2	0	0	0.0
Chino Valley Unified School District (CSCRPA)       1       30,550,000       0.1       1       30,550,000         Chino Valley Unified School District (CSCRPA)       1       5,000,000       0.0       0       0       0.0         Colton Joint Unified School District       1       15,000,000       0.0       0       0       0.0         Colton Redevalopment Agency       1       6,550,000       0.0       1       6,550,000       100.0         Coper Nouthic Community College District (CCCPA)       1       650,000       0.0       0<	Chino Redevelopment Agency	1	28,610,000	0.1	1	15,200,000	53.1
Chino Valley Unified School District (CSCRPA)       1       5,,55,000       0.0       0       0       0.0         Colton Joint Unified School District       1       15,000,000       0.0       0       0       0.0         Colton Joint Unified School District       1       6,550,000       0.0       0       0       0.0         Colton Redevelopment Agency       1       6,550,000       0.0       0 </td <td>Chino Valley Independent Fire District (CSCDA)</td> <td>1</td> <td>4,370,000</td> <td>0.0</td> <td>0</td> <td>0</td> <td>0.0</td>	Chino Valley Independent Fire District (CSCDA)	1	4,370,000	0.0	0	0	0.0
Colton Valley Unified School District       1       15,000,000       0.0       0       0.0         Colton Joint Unified School District       1       15,000,000       0.0       1       6,550,000       100.0         Colton Redevelopment Agency       1       6,550,000       0.0       0       0       0.0         Cucamonga County Water District       2       129,540,000       0.4       1       25,515,224       19.7         Bast Valley Water District       1       12,000,000       0.0       1       6,232,593       52.4         Etiwanda School District CFD N0 7       1       13,675,000       0.0       0       0.0         Fontana Unified School District       1       12,000,000       0.0       0       0.0         Hesperia Unified School District (CSCRPA)       1       52,50,000       0.0       0       0.0         Highland CFD No 30-1       2       9,800,000       0.0       2       9,800,000       100.0         Kontalair Redevelopment Agency       1       53,50,00       0.0       1       19,430,000       100.0         Montalair Niew School District       2       9,324,740       0.0       0       0.0       0.0         Ontario Redevelopment Agency	Chino Valley Unified School District	1	30,550,000	0.1	1	30,550,000	100.0
Colton Bedevelopment Agency       1       1       1       1       6,550,000       0	Chino Valley Unified School District (CSCRPA)	1	5,000,000	0.0	0	0	0.0
Colton Redevolopment Agency       1       0.050,000       0.0       0       0.0         Copper Mountain Community College District (CCCFA)       1       485,000       0.0       1       25,515,224       19.7         East Valley Water District       1       12,000,000       0.0       1       6,292,593       52.4         Etiwanda School District CFD No 7       1       13,675,000       0.0       0       0       0.0         Fontana Public Financing Authority       1       59,215,000       0.2       1       50,457,559       85.2         Fontana Unified School District       1       12,000,000       0.0       0       0       0.0         Highland CFD No 2001-1       1       5,655,000       0.0       1       3,330,544       50.0         Loma Linda       1       19,430,000       0.0       0       0       0.0         Mountain View School District       2       9,800,000       0.0       1       19,430,000       100.0         Mountain View School District       2       9,124,740       0.0       0       0.0         Mountain View School District       1       6,895,000       0.0       0.0       0.0         Ontario Redevelopment Agency       1	Colton Joint Unified School District	1	15,000,000	0.0	0	0	0.0
Cicpper Mountain Community College District (CCCA)       1	Colton Redevelopment Agency	1	6,550,000	0.0	1	6,550,000	100.0
Cuckamonga County Water District       1       11,1,40,00       0.1       2       6,292,593       52.4         Bast Valley Water District CFD No 7       1       13,675,000       0.0       0       0       0.0         Fontana Public Financing Authority       1       59,215,000       0.2       1       50,457,559       85.2         Fontana Unified School District       1       12,000,000       0.0       0       0       0.0         Hesperia Unified School District (CSCRPA)       1       5,250,000       0.0       0       0       0.0         Highland CFD No 2001-1       1       6,655,000       0.0       1       3,330,544       50.0         Highland CFD No 201-1       1       6,655,000       0.0       1       3,330,544       50.0         Kontclair Redevelopment Agency       1       19,430,000       0.1       1       19,430,000       100.0         Mountain View School District       2       9,324,740       0.0       0       0.0       0.0         Ontario Redevelopment Agency       1       31,705,000       0.1       1       5,690,000       0.0         Ontario Redevelopment Agency       1       31,705,000       0.1       0       0.0       0.0 <td>Copper Mountain Community College District (CCCFA)</td> <td>1</td> <td>485,000</td> <td>0.0</td> <td>0</td> <td>C</td> <td>0.0</td>	Copper Mountain Community College District (CCCFA)	1	485,000	0.0	0	C	0.0
Rast Valley water histrict       1       11,00,000       0.0       0       0       0         Etiwanda School District CFD No 7       1       13,675,000       0.0       0       0       0       0         Fontana Public Financing Authority       1       59,215,000       0.2       1       50,457,559       85.2         Fontana Unified School District       1       12,000,000       0.0       0       0       0       0         Highland CFD No 2001-1       1       5,250,000       0.0       1       3,330,544       50.0         Highland CFD No 90-1       2       9,800,000       0.0       2       9,800,000       100.0         Loma Linda       1       19,430,000       0.1       1       19,430,000       100.0         Mountain View School District       2       9,324,740       0.0       0       0       0         Ontario Redevelopment Agency       1       6,895,000       0.0       0       0       0       0         Ontario Redevelopment Financing Authority       1       31,705,000       0.1       1       5,690,000       19.8         Ontario-Montclair School District       1       9,895,000       0.0       0       0.0       0.0	Cucamonga County Water District	2	129,540,000	0.4	1	25,515,224	19.7
Extwanda School District CBO NO /       1       1       10,00,000       0.0       1       50,457,559       85.2         Fontana Public Financing Authority       1       59,215,000       0.0       0       0       0.0         Hesperia Unified School District (CSCRPA)       1       5,250,000       0.0       0       0       0.0         Highland CFD No 2001-1       1       6,655,000       0.0       1       3,330,544       50.0         Highland CFD No 90-1       2       9,800,000       0.0       2       9,800,000       100.0         Loma Linda       1       19,430,000       0.1       1       19,430,000       100.0         Montclair Redevelopment Agency       1       9,350,000       0.0       1       5,030,069       53.8         Mountain View School District       2       9,324,740       0.0       0       0.0       0.0         Ontario Redevelopment Agency       1       31,705,000       0.1       1       5,690,000       1.8         Ontario-Montclair School District       1       28,700,000       0.1       1       5,690,000       1.9.8         Ontario-Montclair School District (CSCRPA)       1       9,895,000       0.0       0       0.0	Rast Valley Water District	1	12,000,000	0.0	1	6,292,593	52.4
Fontana public Pinancing Muthority       1       1,00,000       0.0       0       0       0.0         Fontana Unified School District       1       12,000,000       0.0       0       0       0.0         Hesperia Unified School District (CSCRPA)       1       5,250,000       0.0       0       0       0.0         Highland CFD No 2001-1       1       6,655,000       0.0       1       3,330,544       50.0         Highland CFD No 90-1       2       9,800,000       0.0       2       9,800,000       100.0         Loma Linda       1       19,430,000       0.1       1       19,430,000       100.0         Montclair Redevelopment Agency       1       9,350,000       0.0       0       0       0.0         Mountain View School District       2       9,324,740       0.0       0       0       0.0         Ontario Redevelopment Agency       1       6,895,000       0.0       0       0       0.0         Ontario Redevelopment Financing Authority       1       31,705,000       0.1       1       5,690,000       19.8         Ontario-Montclair School District       1       28,700,000       0.1       1       5,690,000       19.8         Ontari	Etiwanda School District CFD No 7	1	13,675,000	0.0	0	C	0.0
Pontana Unified School District       1       1,000,000       0.0       0       0.0         Hesperia Unified School District (CSCRPA)       1       5,250,000       0.0       0       0       0.0         Highland CFD No 2001-1       1       6,655,000       0.0       1       3,330,544       50.0         Highland CFD No 90-1       2       9,800,000       0.0       2       9,800,000       100.0         Loma Linda       1       19,430,000       0.1       1       19,430,000       100.0         Montclair Redevelopment Agency       1       9,350,000       0.0       1       5,030,069       53.8         Mountain View School District       2       9,324,740       0.0       0       0       0.0         Ontario Redevelopment Agency       1       6,895,000       0.0       0       0.0       0.0         Ontario Redevelopment Financing Authority       1       31,705,000       0.1       1       5,690,000       19.8         Ontario-Montclair School District       1       9,895,000       0.0       0       0.0         Rancho Cucamonga CFD No 2001-01       2       15,175,000       0.0       0       0.0       0.0         Rancho Cucamonga Fire Protection Distri	Fontana Public Financing Authority	1	59,215,000	0.2	1	50,457,559	85.2
Hesperia Unified School District (CSCRPA)       1       5,250,000       0.0       1       3,330,544       50.0         Highland CFD No 2001-1       1       6,655,000       0.0       1       3,330,544       50.0         Highland CFD No 90-1       2       9,800,000       0.0       2       9,800,000       100.0         Loma Linda       1       19,430,000       0.1       1       19,430,000       100.0         Montclair Redevelopment Agency       1       9,350,000       0.0       1       5,030,069       53.8         Mountain View School District       2       9,324,740       0.0       0       0       0.0         Ontario Redevelopment Agency       1       6,895,000       0.0       0       0.0       0.0         Ontario Redevelopment Financing Authority       1       31,705,000       0.1       1       5,690,000       19.8         Ontario-Montclair School District (CSCRPA)       1       9,895,000       0.0       0       0.0         Rancho Cucamonga CFD No 2001-01       2       15,175,000       0.0       0       0.0       0.0         Rancho Cucamonga Fire Protection District (CSCDA)       1       1,240,000       0.0       0.0       0.0 <td>Fontana Unified School District</td> <td>1</td> <td>12,000,000</td> <td>0.0</td> <td>0</td> <td>0</td> <td>0.0</td>	Fontana Unified School District	1	12,000,000	0.0	0	0	0.0
Highland CFD No 2001-1       1       0,055,000       0.0       2       9,800,000       100.0         Highland CFD No 90-1       2       9,800,000       0.0       2       9,800,000       100.0         Loma Linda       1       19,430,000       0.1       1       19,430,000       100.0         Montclair Redevelopment Agency       1       9,350,000       0.0       1       5,030,069       53.8         Mountain View School District       2       9,324,740       0.0       0       0       0.0         Ontario Redevelopment Agency       1       6,895,000       0.0       0       0.0       0.0         Ontario Redevelopment Financing Authority       1       31,705,000       0.1       0       0.0       0.0         Ontario-Montclair School District       1       28,700,000       0.1       1       5,690,000       19.8         Ontario-Montclair School District (CSCRPA)       1       9,895,000       0.0       0       0.0         Rancho Cucamonga CFD No 2001-01       2       15,175,000       0.0       0       0.0         Rancho Cucamonga Fire Protection District (CSCDA)       1       1,240,000       0.0       0.0       0.0	Hesperia Unified School District (CSCRPA)	1	5,250,000	0.0	0	0	0.0
Highland CFD No 90-1       1       19,430,000       0.1       1       19,430,000       100.0         Loma Linda       1       19,430,000       0.1       1       19,430,000       100.0         Montclair Redevelopment Agency       1       9,350,000       0.0       1       5,030,069       53.8         Mountain View School District       2       9,324,740       0.0       0       0       0.0         Ontario Redevelopment Agency       1       6,895,000       0.0       0       0       0.0         Ontario Redevelopment Financing Authority       1       31,705,000       0.1       0       0       0.0         Ontario-Montclair School District       1       28,700,000       0.1       1       5,690,000       19.8         Ontario-Montclair School District (CSCRPA)       1       9,895,000       0.0       0       0.0         Rancho Cucamonga CFD No 2001-01       2       15,175,000       0.0       0       0.0       0.0         Rancho Cucamonga Fire Protection District (CSCDA)       1       1,240,000       0.0       0.0       0.0	Highland CFD No 2001-1	1	6,655,000	0.0	1	3,330,544	50.0
Loma Linda       1       19,450,000       0.1       1       19,100,000       10         Montclair Redevelopment Agency       1       9,350,000       0.0       1       5,030,069       53.8         Mountain View School District       2       9,324,740       0.0       0       0       0.0         Ontario Redevelopment Agency       1       6,895,000       0.0       0       0       0.0         Ontario Redevelopment Financing Authority       1       31,705,000       0.1       0       0       0.0         Ontario-Montclair School District       1       28,700,000       0.1       1       5,690,000       19.8         Ontario-Montclair School District (CSCRPA)       1       9,895,000       0.0       0       0.0         Rancho Cucamonga CFD No 2001-01       2       15,175,000       0.0       0       0.0         Rancho Cucamonga Fire Protection District (CSCDA)       1       1,240,000       0.0       0       0.0	Highland CFD No 90-1	2	9,800,000	0.0	2	9,800,000	100.0
Montclair Redevelopment Agency       1       9,334,740       0.0       0       0       0.0         Mountain View School District       2       9,324,740       0.0       0       0       0.0         Ontario Redevelopment Agency       1       6,895,000       0.0       0       0       0.0         Ontario Redevelopment Financing Authority       1       31,705,000       0.1       0       0.0         Ontario-Montclair School District       1       28,700,000       0.1       1       5,690,000       19.8         Ontario-Montclair School District (CSCRPA)       1       9,895,000       0.0       0       0.0         Rancho Cucamonga CFD No 2001-01       2       15,175,000       0.0       0       0.0         Rancho Cucamonga Fire Protection District (CSCDA)       1       1,240,000       0.0       0.0       0.0	Loma Linda	1	19,430,000	0.1	1	19,430,000	100.0
Mountain View School District       2       5,524,710       0.0       0       0       0.0         Ontario Redevelopment Agency       1       6,895,000       0.0       0       0       0.0         Ontario Redevelopment Financing Authority       1       31,705,000       0.1       0       0.0         Ontario-Montclair School District       1       28,700,000       0.1       1       5,690,000       19.8         Ontario-Montclair School District (CSCRPA)       1       9,895,000       0.0       0       0.0         Rancho Cucamonga CFD No 2001-01       2       15,175,000       0.0       0       0.0         Rancho Cucamonga Fire Protection District (CSCDA)       1       1,240,000       0.0       0       0.0	Montclair Redevelopment Agency	1	9,350,000	0.0	1	5,030,069	53.8
Ontario Redevelopment Agency       1       0,053,000       0.0       0       0.0         Ontario Redevelopment Financing Authority       1       31,705,000       0.1       0       0       0.0         Ontario-Montclair School District       1       28,700,000       0.1       1       5,690,000       19.8         Ontario-Montclair School District (CSCRPA)       1       9,895,000       0.0       0       0       0.0         Rancho Cucamonga CFD No 2001-01       2       15,175,000       0.0       0       0       0.0         Rancho Cucamonga Fire Protection District (CSCDA)       1       1,240,000       0.0       0       0.0	Mountain View School District	2	9,324,740	0.0	0	0	0.0
Ontario Redevelopment Financing Authority       1       31,703,000       01       1       5,690,000       19.8         Ontario-Montclair School District (CSCRPA)       1       28,700,000       0.1       1       5,690,000       19.8         Ontario-Montclair School District (CSCRPA)       1       9,895,000       0.0       0       0       0.0         Rancho Cucamonga CFD No 2001-01       2       15,175,000       0.0       0       0       0.0         Rancho Cucamonga Fire Protection District (CSCDA)       1       1,240,000       0.0       0       0.0	Ontario Redevelopment Agency	1	6,895,000	0.0	0	0	0.0
Ontario-Montclair School DistrictCSCRPA19,895,0000.0000.0Ontario-Montclair School District19,895,0000.0000.0Rancho Cucamonga CFD No 2001-01215,175,0000.0000.0Rancho Cucamonga Fire Protection District11,240,0000.0000.0	Ontario Redevelopment Financing Authority	1	31,705,000	0.1	0	0	0.0
Ontario-Montclair School District (CSCRPA)         1         9,895,000         0.0         0         0         0.0           Rancho Cucamonga CFD No 2001-01         2         15,175,000         0.0         0         0         0.0           Rancho Cucamonga Fire Protection District (CSCDA)         1         1,240,000         0.0         0         0         0.0	Ontario-Montclair School District	1	28,700,000	0.1	1	5,690,000	19.8
Rancho Cucamonga CFD No 2001-01         2         15,175,000         0.0         0         0         0.0 <th< td=""><td></td><td>1</td><td>9,895,000</td><td>0.0</td><td>0</td><td>0</td><td>0.0</td></th<>		1	9,895,000	0.0	0	0	0.0
Rancho Cucamonga Fire Protection District (CSCDA) 1 1,240,000 0.0 0 0 0.0 0 0.0		2	15,175,000	0.0	0	O	0.0
	Rancho Cucamonga Fire Protection District (CSCDA)	1	1,240,000	0.0	0	0	0.0
	Rancho Cucamonga Redevelopment Agency	1	74,080,000	0.2	o	0	0.0



•

lacksquare

lacksquare

Issuer	# of Issues	Issued Amount (\$) <sup>1</sup>	۴ of Local <u>Total</u>	# of Issues <u>Refunded</u>	Refunded Amount (\$)	۴ of Issues Refunded
San Bernardino						
Rancho Etiwanda Public Facilities CFD No 1	2	18,940,000	0.1	0	0	0.0
Redlands (CSCDA)	1	2,925,000	0.0	0	0	0.0
Redlands CFD No 2001-1	1	9,255,000	0.0	0	0	0.0
Redlands Unified School District (CSCRPA)	1	6,500,000	0.0	0	0	0.0
Rim of the World Unified School District (CSCRPA)	1	5,000,000	0.0	0	0	0.0
San Bernardino (CSCDA)	1	3,905,000	0.0	0	0	0.0
San Bernardino City Unified School District	1	29,000,000	0.1	0	0	0.0
San Bernardino Community College District (CCCFA)	1	3,610,000	0.0	0	0	0.0
San Bernardino County	9	320,912,790	1.0	4	130,091,153	40.5
San Bernardino County Housing Authority	5	20,575,000	0.1	4	16,396,000	79.7
San Bernardino County Transportation Authority	2	132,020,000	0.4	1	47,020,000	35.6
San Bernardino Valley Municipal Water District	. 1	3,000,000	0.0	0	0	0.0
Southern California Logistics Airport Authority	1	13,560,000	0.0	0	0	0.0
Upland Community Redevelopment Agency	1	6,400,000	0.0	0	0	0.0
Upland Unified School District	2	18,864,914	0.1	1	2,865,000	15.2
Victor Valley Community College District (CCCFA)	1	4,880,000	0.0	0	0	0 - 0
Victor Valley Union High School District	1	4,155,000	0.0	0	0	0.0
Yucaipa Redevelopment Agency	2	6,375,000	0.0	0	0	0.0
Yucaipa-Calimesa Joint Unified School District	1	13,135,000	0.0	1	8,128,510	61.9
Subtotal San Bernardino County	74	1,291,242,444	63.9	26	402,247,132	31.2
<u>San Diego</u>						
Bonsall Union School District (SDALG)	1	1,500,000	0.0	0	0	0.0
Cajon Valley Union School District	1	7,500,000	0.0	0	0	0.0
Cajon Valley Union School District (SDALG)	1	5,000,000	0.0	0	0	0.0
California Mobilehome Park Financing Authority	5	33,640,000	0.1	0	0	0.0



Ξ.

Issuer	# of Issues	Issued Amount (\$) <sup>1</sup>	% of Local <u>Total</u>	# of Issues <u>Refunded</u>	Refunded Amount (\$) <sup>6</sup>	¥ of Issues Refunded
San_Diego						
California School Boards Association Finance Corp	1	1,070,000	0.0	0	0	0.0
Carlshad Unified School District	1	24,000,000	0.1	0	0	0.0
Carlsbad Unified School District (SDALG)	1	3,035,000	0.0	0	0	0.0
Chula Vista	2	30,150,000	0.1	2	30,150,000	100.0
Chula Vista CFD No 99-1	1	19,000,000	0.1	0	0	0.0
Chula Vista Elementary School District	3	23,380,000	0.1	1	5,880,000	25.1
Chula Vista Elementary School District (SDALG)	1	16,660,000	0.1	0	0	0.0
Chula Vista Housing Authority	1	15,384,000	0.0	0	0	0.0
Chula Vista Public Financing Authority	2	30,150,000	0.1	0	0	0.0
Del Mar Union School District (SDALG)	1	5,000,000	0.0	0	0	0.0
Encinitas Public Financing Authority	1	22,645,000	0.1	0	0	0.0
Encinitas Union School District (SDALG)	1	5,000,000	0.0	0	0	0.0
Kscondido CFD No 2000-01	1	3,085,000	0.0	0	0	0.0
Escondido Joint Powers Financing Authority	2	28,720,000	0.1	1	22,420,000	78.1
Escondido Union High School District (SDALG)	1	4,915,000	0.0	0	0	0.0
Escondido Union School District	1	5,900,000	0.0	o	0	0.0
Escondido Union School District (SDALG)	1	5,000,000	0.0	0	0	0.0
Fallbrook Union High School District (SDALG)	1	2,050,000	0.0	0	0	0.0
Grossmont-Cuyamaca Community College District (CCCFA)	1	4,880,000	0.0	0	0	0.0
Jamul-Dulzura Union Elementary School District (SDALG)	1	1,185,000	0.0	0	0	0.0
La Mesa	1	1,271,819	0.0	0	0	0.0
La Mesa (CSCDA)	1	1,005,000	0.0	0	0	0.0
Lakeside Fire Protection District (CSCDA)	1	1,950,000	0.0	0	0	0.0
Lemon Grove	1	5,455,000	0.0	1	5,455,000	100.0
MiraCosta Community College District (CCCFA)	1	4,880,000	0.0	0	0	0.0
Mountain Empire Unified School District (SDALG)	1	500,000	0.0	0	0	0_0

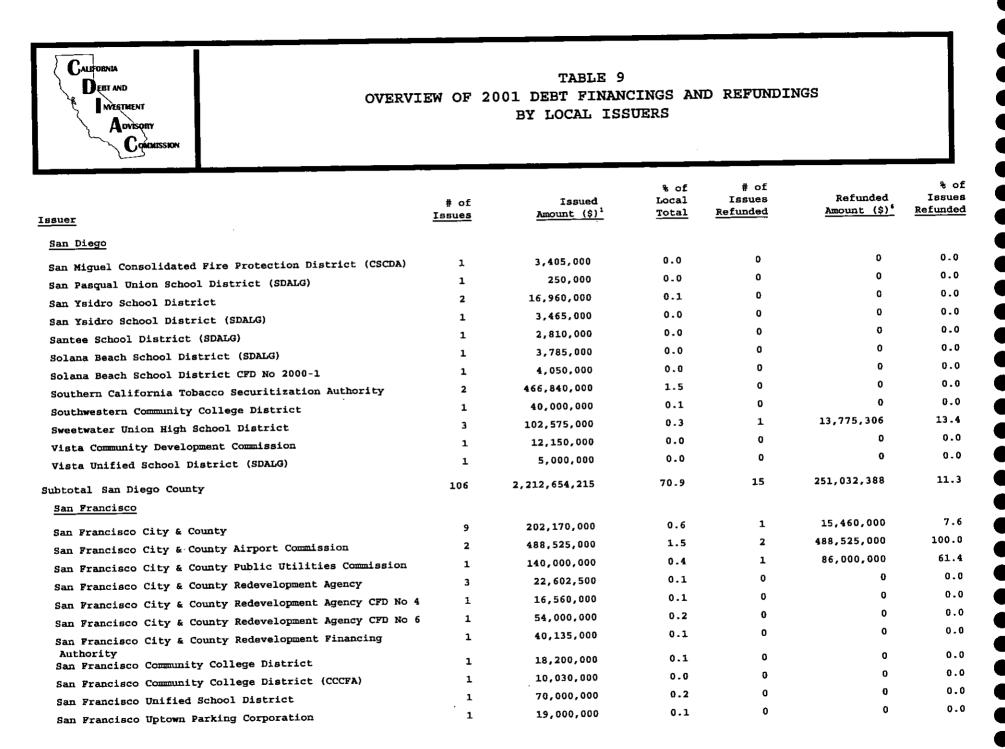


•

lacksquare

lacksquare

Issuer	# of Issues	Issued Amount (\$) <sup>1</sup>	% of Local <u>Total</u>	# of Issues <u>Refunded</u>	Refunded Amount (\$)	۴ of Issues Refunded
San Diego						
National City (CSCDA)	1	1,460,000	0.0	0	0	olo
National City Community Development Commission	2	38,500,000	0.1	1	26,900,000	69.9
North County Fire Protection District (CSCDA)	1	1,645,000	0.0	0	0	0.0
Oceanside Community Development Commission	1	13,325,000	0.0	1	13,325,000	100.0
Oceanside Unified School District	1	20,000,000	0.1	0	0	0.0
Palomar Community College District (CCCFA)	1	1,900,000	0.0	0	0	0.0
Poway	l	290,350	0.0	0	0	0.0
Poway Redevelopment Agency	1	76,395,000	0.2	1	8,005,801	10.5
Poway Unified School District (SDALG)	1	10,000,000	0.0	0	0	0.0
Poway Unified School District CFD No 10	2	16,045,000	0.1	0	0 .	0.0
Ramona Municipal Water District	1	9,163,234	0.0	1	9,163,234	100.0
San Diego	1	73,000,000	0.2	0	0	0.0
San Diego Community College District (CCCFA)	1	14,270,000	0.0	0	0	0.0
San Diego County	5	137,386,000	0.4	2	55,360,000	40.3
San Diego County (SDALG)	1	150,000,000	0.5	0	0	0.0
San Diego County Housing Authority	1	4,438,000	0.0	0	0	0.0
San Diego Housing Authority	10	52,625,000	0.2	0	0	0.0
San Diego Housing and Finance Agency	2	82,595,000	0.3	0	0	0.0
San Diego Redevelopment Agency	1	58,425,100	0.2	0	0	0.0
San Diego Unified School District	2	369,995,712	1.2	0	0	0.0
San Marcos CFD No 99-01	7	15,590,000	0.0	0	0	0.0
San Marcos Public Facilities Authority	3	69,645,000	0.2	1	52,918,047	76.0
San Marcos School Financing Authority	1	10,380,000	0.0	0	0	0.0
San Marcos Unified School District CFD No 1	1	3,850,000	0.0	1	3,850,000	100.0
San Marcos Unified School District CFD No 2	1	3,830,000	0.0	1	3,830,000	100.0
San Marcos Unified School District CFD No 3	1	2,700,000	0.0	0	0	0.0





•

lacksquare

lacksquare

### TABLE 9 OVERVIEW OF 2001 DEBT FINANCINGS AND REFUNDINGS BY LOCAL ISSUERS

Issuer	# of Issues	Issued Amount (\$) <sup>1</sup>	۶ of Local Total	f of Issues <u>Refunded</u>	Refunded Amount (\$) <sup>6</sup>	% of Issues Refunded
San Francisco						
Subtotal San Francisco County	22	1,081,222,500	74.3	4	589,985,000	54.6
San Joaquin						
Delta Farms Reclamation District No 2042 CFD No 2001-1	1	8,245,000	0.0	1	3,890,840	47.2
Escalon Unified School District (CSCRPA)	1	2,590,000	0.0	0	0	0.0
Jefferson Elementary School District (CSCRPA)	1	660,000	0.0	0	0	0.0
Lammersville Elementary School District (CSCRPA)	1	270,000	0.0	0	0	0.0
Lathrop	1	14,785,000	0.0	1	14,785,000	100.0
Lincoln Unified School District (CSCRPA)	1	5,000,000	0.0	0	. 0	0.0
Linden Unified School District (CSCRPA)	1	3,030,000	0.0	0	0	0.0
Lodi Financing Corporation	4	4,875,000	0.0	0	0	0.0
Lodi Unified School District (CVSFA)	1	14,000,000	0.0	0	0	0.0
Manteca Unified School District (CSCRPA)	1	6,000,000	0.0	0	0	0.0
Manteca Unified School District CFD No 1989-1	1	14,995,866	0.0	0	0	0.0
Manteca Unified School District CFD No 1989-2	1	24,180,000	0.1	0	0	0.0
New Hope Elementary School District (CSCRPA)	1	65,000	0.0	0	0	0.0
Oak View Union Elementary School District (CSCRPA)	1	220,000	0.0	0	0	0.0
Ripon Unified School District (CSCRPA)	1	860,000	0.0	0	0	0.0
San Joaquin County	1	60,421	0.0	0	0	0.0
San Joaquin County Board of Education (CSCRPA)	1	5,365,000	0.0	0	0	0.0
San Joaquin County Housing Authority	2	4,860,000	0.0	0	0	0.0
San Joaquin Delta Community College District (CCCFA)	1	4,010,000	0.0	0	0	0.0
Stockton	2	12,899,000	0.0	1	1,989,000	15.4
Stockton (CSCDA)	1	5,435,000	0.0	0	0	0.0
Stockton CFD No 1	1	3,220,000	0.0	0	0	0.0
Stockton CFD No 2001-1	1	6,180,000	0.0	1	6,029,494	97.6

.



Issuer	# of Issues	Issued Amount (\$) <sup>1</sup>	۶ of Local <u>Total</u>	<pre># of Issues Refunded</pre>	Refunded Amount (\$) <sup>6</sup>	% of Issues Refunded
San Joaquin						
Stockton Unified School District	1	22,800,000	0.1	0	0	0.0
Stockton Unified School District (CVSFA)	1	14,000,000	0.0	0	0	0.0
Tracy CFD No 2000-1	1	6,710,000	0.0	0	0	0.0
Tracy CFD No 98-1	1	29,000,000	0.1	0	0	0.0
Tracy Community Development Agency	1	15,000,000	0.0	1	15,000,000	100.0
Tracy Joint Unified School District (CSCRPA)	1	6,500,000	0.0	0	0	0.0
Subtotal San Joaquin County	34	235,815,287	75.1	5	41,694,334	17.7
San Luis Obispo						
El Paso De Robles	1	6,999,603	0.0	0	0	0.0
Grover Beach Improvement Agency	1	2,000,000	0.0	0	0	0.0
Lucia Mar Unified School District	2	4,263,720	0.0	0	0	0.0
Pismo Beach Redevelopment Agency	1	1,795,000	0.0	1	1,795,000	100.0
San Luis Coastal Unified School District	1	5,000,000	0.0	0	0	0.0
San Luis Obispo Capital Improvement Board	1	12,415,000	0.0	1	12,415,000	100.0
San Luis Obispo County (CSCDA)	1	5,855,000	0.0	0	0	0.0
San Luis Obispo County Office of Education	1	20,065,000	0.1	0	0	0.0
Subtotal San Luis Obispo County	9	58,393,323	75.3	2	14,210,000	24.3
San Mateo						
Bayshore Elementary School District (CSCRPA)	1	700,000	0.0	0	0	0.0
Belmont Joint Powers Financing Authority	1	7,500,000	0.0	0	0	0.0
Belmont-Redwood Shores School District (CSCRPA)	1	4,100,000	0.0	0	0	0.0
Brisbane	2	14,425,000	0.0	2	14,425,000	100.0
Brisbane Elementary School District (CSCRPA)	1	1,300,000	0.0	0	· 0	0.0
Brisbane Public Financing Authority	2	35,235,000	0.1	0	0	0.0
Brisbane Redevelopment Agency	1	15,000,000	0.0	1	7,970,419	53.1



•

•

Issuer	# of Issues	Issued Amount (\$) <sup>1</sup>	% of Local <u>Total</u>	# of Issues <u>Refunded</u>	Refunded Amount (\$) <sup>6</sup>	۴ of Issues <u>Refunded</u>
San Mateo						
Burlingame Elementary School District (CSCRPA)	1	5,000,000	0.0	0	0	0.0
Burlingame Financing Authority	1	15,000,000	0.0	0	0	0.0
Cabrillo Unified School District (CSCRPA)	1	5,000,000	0.0	0	0	0.0
Daly City	1	1,184,477	0.0	0	0	0.0
Foster City Community Development Agency	1	27,010,000	0.1	1	27,010,000	100.0
Hillsborough City School District	1	4,000,000	0.0	0	D	0.0
Jefferson Union High School District (CSCRPA)	1	5,000,000	0.0	0	0	0.0
La Honda-Pescadero Unified School District (CSCRPA)	1	1,250,000	0.0	0	0	0.0
Laguna Salada Union Elementary School District (CSCRPA)	1	5,000,000	0.0	0	0	0.0
Las Lomitas Elementary School District	1	6,000,000	0.0	0	0	0.0
Las Lomitas Elementary School District (CSCRPA)	1	2,750,000	0.0	0	0	0.0
Menlo Park City Elementary School District (CSCRPA)	1	2,475,000	0.0	0	0	0.0
Millbrae	1	10,600,000	0.0	0	0	0.0
Millbrae Elementary School District (CSCRPA)	1	3,500,000	0.0	0	0	0.0
Portola Valley Elementary School District (CSCRPA)	1	1,600,000	0.0	0	0	0.0
Portola Valley School District	1	11,000,000	0.0	0	0	0.0
Ravenswood City School District	2 <sup>.</sup>	6,500,000	· 0.0	0	. 0	0.0
Redwood City Elementary School District	1	1,213,519	0.0	0	0	0.0
Redwood City Elementary School District (CSCRPA)	1	5,000,000	0.0	0	0	0.0
Redwood Shores CFD No 99-1	1	5,045,000	0.0	0	0	0.0
San Bruno Park Elementary School District (CSCRPA)	1	4,500,000	0.0	0	0	0.0
San Mateo County Board of Education (CSCRPA)	1	4,000,000	0.0	0	0	0.0
San Mateo County Community College District (CCCFA)	1	14,645,000	0.0	0	0	0.0
San Mateo County Joint Powers Financing Authority	1	32,890,000	0.1	0	0	0.0
San Mateo Redevelopment Agency	1	42,570,000	0.1	0	0	0.0
San Mateo Union High School District	1	60,000,000	0.2	0	0	0.0



Issuer	# of Issues	Issued Amount (\$) <sup>1</sup>	۶ of Local <u>Total</u>	# of Issues <u>Refunded</u>	Refunded Amount (\$) <sup>6</sup>	% of Issues Refunded
San Mateo						
San Mateo Union High School District (CSCRPA)	1	11,870,000	0.0	0	0	0.0
San Mateo-Foster City School District	1	16,000,000	0.1	0	0	0.0
San Mateo-Foster City School District (CSCRPA)	1	6,930,000	0.0	0	0 ·	0.0
Sequoia Union High School District (CSCRPA)	1	7,500,000	0.0	0	0	0.0
South San Francisco Unified School District (CSCRPA)	1	5,940,000	0.0	0	0	0.0
Woodside	1	959,000	0.0	1	959,000	100.0
Woodside Elementary School District (CSCRPA)	1	1,325,000	0.0	0	0	0.0
Subtotal San Mateo County	43	411,516,996	76.6	5	50,364,419	12.2
Santa Barbara						
Buellton Union Elementary School District	2	7,425,000	0.0	1	3,261,650	43.9
Buellton Union Elementary School District (CSCRPA)	1	485,000	0.0	0	0	0.0
Carpinteria Unified School District (CSCRPA)	1	4,500,000	0.0	0	0	0.0
Cold Spring Elementary School District (CSCRPA)	1	500,000	0.0	0	0	0.0
College Elementary School District (CSCRPA)	1	640,000	0.0	0	0	0.0
Goleta Union Elementary School District (SBSFA)	1	5,000,000	0.0	0	0	0.0
Lompoc Unified School District (CSCRPA)	1	4,500,000	0.0	0	0	0.0
Orcutt Union Elementary School District	1	5,000,000	0.0	0	0	0.0
Orcutt Union Elementary School District (CSCRPA)	1	4,080,000	0.0	0	0	0.0
Santa Barbara County	2	68,425,000	0.2 '	0	0	0.0
Santa Barbara Elementary School District (SBSFA)	1	4,200,000	0.0	0	0	0.0
Santa Barbara High School District (SBSFA)	l	8,200,000	0.0	0	0	. 0.0
Santa Barbara Housing Authority	2	3,665,000	0.0	0	0	0.0
Santa Barbara Redevelopment Agency	1	38,855,000	0.1	0	0	0.0
Santa Maria-Bonita School District	1	9,435,000	0.0	0	0	0.0
Santa Maria-Bonita School District (CSCRPA)	1	565,000	0.0	0	0	0.0



•

lacksquare

•

•

•

Issuer	# of Issues	Issued Amount (\$) <sup>1</sup>	% of Local Total	# of Issues <u>Refunded</u>	Refunded Amount (\$) <sup>6</sup>	s of Issues <u>Refunded</u>
Santa Barbara						
Santa Ynez Valley Union High School District (CSCRPA)	1	1,410,000	0.0	0	0	0.0
Solvang	1	3,000,000	0.0	0	0	0.0
Subtotal Santa Barbara County	21	169,885,000	77.1	1	3,261,650	1.9
Santa Clara						
Allan Hancock Joint Community College District (CCCFA)	1	4,880,000	0.0	0	0	0.0
Berryessa Union Elementary School District	1	17,999,707	0.1	0	0	0.0
Berryessa Union Elementary School District (CSCRPA)	1	6,000,000	0.0	0	0	0.0
Cambrian School District	1	1,930,000	0.0	0	0	0.0
Campbell Union Elementary School District	1	7,500,000	0.0	0	0	0.0
Campbell Union High School District	1	35,000,000	0.1	0	0	0.0
Campbell Union High School District (CSCRPA)	1	2,650,000	0.0	0	0	0.0
Cupertino	1	1,600,000	0.0	0	· 0	0.0
Cupertino Union School District	2	37,500,000	0.1	0	0	0.0
East Side Union High School District	1	12,700,000	0.0	0	0	0.0
Foothill-De Anza Community College District (CSCRPA)	1	5,500,000	0.0	0	0	0.0
Franklin-McKinley Elementary School District	1	8,999,326	0.0	0	0	0.0
Franklin-McRinley School District (CSCRPA)	1	3,270,000	0.0	0	0	0.0
Fremont Union High School District	l	11,000,000	0.0	0	0	0.0
Gavilan Joint Community College District (CCCFA)	1	2,680,000	0.0	0	0	0.0
Gilroy Unified School District	1	31,250,000	0.1	1	20,663,202	66.1
Gilroy Unified School District (CSCRPA)	1	2,950,000	0.0	0	0	0.0
Loma Prieta Joint Union Elementary School District (CSCRPA)	1	1,405,000	0.0	0	0	0.0
Los Altos School District	3	51,199,049	0.2	0	0	0.0
Los Gatos Union School District	1	35,000,000	0.1	0	0	0.0
Los Gatos Union School District (CSCRPA)	1	1,500,000	0.0	0	0	0.0



Issuer	# of Issues	Issued Amount (\$) <sup>1</sup>	% of Local <u>Total</u>	# of Issues <u>Refunded</u>	Refunded Amount (\$) <sup>6</sup>	۴ of Issues Refunded
Santa Clara						
Los Gatos-Saratoga Joint Union High School District	1	4,990,000	0.0	0	0	0.0
Los Gatos-Saratoga Joint Union High School District (CSCRPA)	l	5,000,000	0.0	0	0	0.0
Luther Burbank School District (CSCRPA)	1	440,000	0.0	0	0	0.0
Milpitas Unified School District	2	20,250,000	0.1	1	17,250,000	85.2
Moreland School District	3	10,799,768	0.0	0	0	0.0
Morgan Hill Unified School District (CSCRPA)	1	7,690,000	0.0	0	0	0.0
Mountain View	1	10,720,000	0.0	1	10,404,169	97.1
Mountain View Shoreline Regional Park Community	1	17,520,000	0.1	1	17,419,503	99.4
Mountain View-Los Altos Union High School District	1	3,000,000	0.0	0	0	0.0
Mountain View-Whisman School District	2	9,180,000	0.0	0	0	0.0
Mt Pleasant Elementary School District	1	4,800,000	0.0	0	0	0.0
Mt Pleasant Elementary School District (CSCRPA)	1	4,955,000	0.0	0	0	0.0
Oak Grove School District	1	15,000,000	0.0	0	0	0.0
Orchard School District	1	15,999,913	0.1	0	0	0.0
Orchard School District (CSCRPA)	1	1,500,000	0.0	. 0	0	0.0
Palo Alto	1	9,135,000	0.0	1	3,209,387	35.1
Palo Alto Unified School District (CSCRPA)	1	8,000,000	0.0	0	0	0.0
San Jose	1.2	317,840,000	1.0	0	0	0.0
San Jose CFD No 6	1	12,200,000	0.0	0	0	0.0
San Jose Financing Authority	7	311,315,000	1.0	5	227,468,620	73.1
San Jose Unified School District	4	144,440,000	0.5	1	19,343,217	13.4
Santa Clara County	1	3,609,250	0.0	0	Ó	0.0
Santa Clara County Housing Authority	4	25,335,000	0.1	0	0	0.0
Santa Clara Unified School District	2	19,575,000	0.1	0	0	0.0
Santa Clara Valley Transportation Authority	1	200,000,000	0.6	0	0	0.0



•

lacksquare

lacksquare

•

(

## TABLE 9 OVERVIEW OF 2001 DEBT FINANCINGS AND REFUNDINGS BY LOCAL ISSUERS

Issuer	# of Issues	Issued Amount(\$) <sup>1</sup>	% of Local Total	# of Issues <u>Refunded</u>	Refunded Amount(\$) <sup>*</sup>	۴ of Issues <u>Refunded</u>
Santa Clara						
Santa Maria Joint Union High School District (SBSFA)	1	5,000,000	0.0	0	0	0.0
Saratoga	1	15,000,000	0.0	0	0	0.0
Saratoga Union Elementary School District (CSCRPA)	1	2,300,000	0_0	0	0	0.0
Saratoga Union School District	1	8,000,000	0.0	0	0	0.0
Sunnyvale	1	18,710,000	0.1	0	Ð	0.0
Sunnyvale CFD No 1	1	36,000,000	0.1	1	13,358,161	37.1
Sunnyvale Elementary School District	1	5,000,000	0.0	0	0	0.0
Sunnyvale Financing Authority	1	32,115,000	0.1	1	19,050,788	59.3
Union Elementary School District	1	29,481,172	0.1	0	0	0.0
Union Elementary School District (CSCRPA)	1	5,600,000	0.0	0	0	0.0
West Valley-Mission Community College District (CCCFA)	1	4,880,000	0.0	0	0	0.0
Subtotal Santa Clara County	88	1,627,893,185	82.2	13	348,167,047	21.4
Santa Cruz						
Cabrillo Community College District	1	20,002,009	0.1	0	0	0.0
Cabrillo Community College District (CCCFA)	1	4,880,000	0.0	0	0	0.0
San Lorenzo Valley Unified School District	1	8,700,921	0.0	0	0	0 - 0
Santa Cruz	2	11,915,000	0.0	0	0	0.0
Santa Cruz City Elementary School District	1	5,598,116	0.0	0	0	0.0
Santa Cruz City High School District	1	11,997,434	0.0	0	0	0.0
Santa Cruz County	1	16,000,000	0.1	0	0	0.0
Santa Cruz County Board of Education	1	33,510,000	0.1	0	0	0.0
Santa Cruz County Public Financing Authority	1	11,900,000	0.0	0	0	0.0
Scotts Valley Unified School District	1	4,200,000	0.0	0	0	0.0
Soquel Union School District (CSCRPA)	1	2,830,000	0.0	C	0	0.0
Subtotal Santa Cruz County	12	131,533,480	82.6	0	0	0.0



Issuer	# of Issues	Issued Amount(\$) <sup>1</sup>	۴ of Local <u>Total</u>	# of Issues <u>Refunded</u>	Refunded Amount(\$) <sup>6</sup>	۴ of Issues <u>Refunded</u>
Shasta						(
Anderson	2	2,308,570	0.0	0	0	0.0
Anderson Union High School District	1	13,735,000	0.0	1	13,735,000	100.0
Cascade Union Elementary School District (CSCRPA)	1	1,980,000	0.0	0	0	0.0
Cottonwood Union School District	1	90,000	0.0	0	0	0.0
Enterprise Elementary School District (CSCRPA)	1	2,920,000	0.0	0	0	0.0
Enterprise School District	1	4,765,000	0.0	1	4,765,000	100.0
Fall River Joint Unified School District (CSCRPA)	1	1,835,000	0.0	0	0	0.0
Feather River Community College District (CCCFA)	1	830,000	0.0	0	0	0.0
Gateway Unified School District (CSCRPA)	1	5,600,000	0.0	0	0	0.0
Happy Valley Union Elementary School District (CSCRPA)	1	535,000	0.0	0	0	0.0
Junction Elementary School District (CSCRPA)	1	675,000	0.0	0	0	0.0
Mountain Union Elementary School District (CSCRPA)	1	220,000	0.0	• 0	0	0.0
Pacheco Union Elementary School District (CSCRPA)	1	1,000,000	0.0	0	0	0.0
Redding Elementary School District (CSCRPA)	1	4,500,000	0.0	0	0	0.0
Redding Redevelopment Agency	3	14,890,000	0.0	0	0	0.0
Shasta County (CSCDA)	l	4,880,000	0.0	0	, O	0.0
Shasta County Office of Education (CSCRPA)	1	3,000,000	0.0	0	0	0.0
Shasta Union Elementary School District (CSCRPA)	l	265,000	0.0	0	0	0.0
Shasta Union High School District (CSCRPA)	1	5,500,000	. 0.0	0	0	0.0
Subtotal Shasta County	22	69,528,570	82.9	2	18,500,000	26.6
<u>Sierra</u>						
Sierra County (CSCDA)	1	920,000	0.0	0	0	0.0
Subtotal Sierra County	1	920,000	82.9	0	0	0.0
Siskiyou						
Siskiyou County (CSCDA)	1	4,880,000	0.0	0	0	0.0



•

lacksquare

lacksquare


lacksquare

•

Issuer	# of Issues	Issued Amount (\$) <sup>1</sup>	% of Local Total	# of Issues <u>Refunded</u>	Refunded Amount (\$) <sup>6</sup>	% of Issues <u>Refunded</u>
Siskiyou			-			
Siskiyou Joint Community College District (CCCPA)	1	1,635,000	0.0	0	0	0.0
Subtotal Siskiyou County	2	6,515,000	82.9	Ð	0	0.0
Solano						
Benicia Unified School District	1	3,744,994	0.0	0	0	0.0
Benicia Unified School District (CSCRPA)	1	4,455,000	0.0	0	0	0.0
Dixon Unified School District	1	5,695,000	0.0	0	0	0.0
Dixon Unified School District (CSCRPA)	1	4,000,000	0.0	0	0	0.0
Fairfield	1	5,410,000	0.0	0	0	0.0
Fairfield Redevelopment Agency	1	3,890,000	0.0	0	0	0.0
Fairfield-Suisun Sewer District	1	21,370,000	0.1	1	21,370,000	100.0
Fairfield-Suisun Unified School District	1	5,000,000	0.0	0	0	0.0
Marine World Joint Powers Authority	2	24,000,000	0.1	0	0	0.0
Solano County	1	21,285,000	0.1	1	21,285,000	100.0
Solano County (CSCDA)	1	20,675,000	0.1	0	0	0.0
Solano County Board of Education (CSCRPA)	1	5,000,000	0.0	0	0	. 0.0
Solano County Community College District (CCCFA)	l	4,880,000	0.0	D	0	0.0
Travis Unified School District (CSCRPA)	1	3,275,000	0.0	0	0	0.0
Vacaville Public Financing Authority	1	31,980,000	0.1	1	15,855,248	49.6
Vacaville Unified School District	1	5,000,000	0.0	0	0	0.0
Vallejo	4	51,175,000	0.2	1	8,350,000	16.3
Vallejo City Unified School District	1	12,200,000	0.0	0	0	0.0
Vallejo City Unified School District CFD No 2	1	19,305,000	0.1	1	8,478,369	43.9
Vallejo Redevelopment Agency	1	5,410,000	0.0	1	425,000	7.9
Subtotal Solano County	24	257,749,994	83.7	6	75,763,617	29.4



Issuer	# of Issues	Issued Amount(\$) <sup>1</sup>	% of Local Total	# of Issues <u>Refunded</u>	Refunded Amount (\$) <sup>6</sup>	۴ of Issues <u>Refunded</u>
Sonoma						
Alexander Valley Union Elementary School District (CSCRPA)	1	85,000	0.0	0	0	0.0
Bellevue Union Elementary School District (CSCRPA)	1	2,200,000	0.0	0	0	0.0
Bennett Valley Union Elementary School District (CSCRPA)	1	1,300,000	0.0	0	0	0.0
Cinnabar Elementary School District (CSCRPA)	l	360,000	0.0	0	0	0.0
Cloverdale Unified School District	1	2,000,000	0.0	0	0	0.0
Cloverdale Unified School District (CSCRPA)	1	2,750,000	0.0	0	0	0.0
Cotati	1	5,875,000	0.0	0	0	0.0
Cotati Community Redevelopment Agency	2	8,128,740	0.0	1	240,532	3.0
Cotati-Rohnert Park Unified School District	3	33,640,000	0.1	2	25,888,946	77.0
Cotati-Robnert Park Unified School District (CSCRPA)	1	2,380,000	0.0	0	0	0.0
Dunham Elementary School District (CSCRPA)	1	200,000	0.0	0	0	0.0
Forestville County Sanitation District	3	2,838,300	0.0	0	0	0.0
Forestville Union Elementary School District (CSCRPA)	1	720,000	0.0	0	Ο.	0.0
Geyserville Unified School District (CSCRPA)	1	515,000	0.0	0	0	0.0
- Gravenstein Union Elementary School District (CSCRPA)	1	590,000	0.0	0	0	0.0
Guerneville School District (CSCRPA)	1	700,000	0.0	0	0	0.0
Harmony Union Elementary School District (CSCRPA)	1	375,000	0.0	0	0	0.0
Healdsburg Unified School District (CSCRPA)	1	4,500,000	0.0	0	0	0.0
Horicon Elementary School District (CSCRPA)	1	260,000	0.0	0	0	0.0
Kenwood Elementary School District (CSCRPA)	l	400,000	0.0	0	0	0.0
Liberty Elementary School District (CSCRPA)	1	105,000	0.0	0	0	0.0
Mark West Union School District (CSCRPA)	1	770,000	0.0	0	0	0.0
Oak Grove Union Elementary School District (CSCRPA)	1	725,000	0.0	0	0	0.0
Old Adobe Union Elementary School District (CSCRPA)	1	3,000,000	0.0	0	0	0.0
Petaluma	3	14,371,184	0.0	2	7,503,933	52.2
Petaluma City Elementary School District	1	3,225,000	0.0	0	0	0.0



•••••

 ${ } \bullet$ 

•

# TABLE 9 OVERVIEW OF 2001 DEBT FINANCINGS AND REFUNDINGS BY LOCAL ISSUERS

Issuer	# of <u>Issues</u>	Issued Amount(\$) <sup>1</sup>	% of Local <u>Total</u>	# of Issues <u>Refunded</u>	Refunded Amount (\$)	۴ of Issues <u>Refunded</u>
Sonoma						
Petaluma Community Development Commission	1	4,025,000	0.0	1	4,025,000	100.0
Piner-Olivet Union School District (CSCRPA)	1	1,965,000	0.0	0	0	0.0
Rincon Valley Union Blementary School District (CSCRPA)	l	3,710,000	0.0	0	0	0.0
Rohnert Park	1	1,825,000	0.0	1	1,825,000	100.0
Rohnert Park Community Development Commission	1	8,200,000	0.0	1	8,200,000	100.0
Rohnert Park Housing Financing Authority	2	5,375,000	0.0	0	0	0.0
Roseland Elementary School District (CSCRPA)	1	1,465,000	0.0	0	0	0.0
Santa Rosa	2	41,970,000	0.1	0	0	0.0
Santa Rosa High School District	1	15,985,000	0.1	0	0	0.0
Santa Rosa School District/Santa Rosa High School Distric	st 1	11,000,000	0.0	0	0	0.0
Sebastopol Union Elementary School District	3	6,529,828	0.0	1	3,330,000	51.0
Sebastopol Union Elementary School District (CSCRPA)	1	1,605,000	0.0	0	0	0.0
Sonoma County	1	43,000,000	0.1	0	0	0.0
Sonoma County Board of Education (CSCRPA)	1	5,150,000	0.0	O	0	0.0
Sonoma Public Financing Authority	·1	2,250,000	0.0	0	0	0.0
Sonoma Valley Unified School District	1	3,400,000	0.0	0	0	0.0
Twin Hills Union Elementary School District (CSCRPA)	1	1,080,000	0.0	0	0	0.0
West Sonoma County Union High School District (CSCRPA)	1	2,000,000	0.0	0	C	0.0
Wilmar Union Elementary School District (CSCRPA)	1	280,000	0.0	0	0	0.0
Windsor Joint Powers Financing Authority	1	6,785,000	0.0	1	6,385,000	94.1
Windsor Unified School District (CSCRPA)	1	5,000,000	0.0	0	0	0.0
Wright Elementary School District (CSCRPA)	1	1,600,000	0.0	0	0	0.0
Subtotal Sonoma County	59	266,213,052	84.5	10	57,398,411	21.6
Stanislaus						
Ceres Unified School District	1	2,355,000	0.0	0	0	0.0

88



	# of	Issued Amount (\$) <sup>1</sup>	<b>% of</b> Local Total	<b>#</b> of Issues Refund <u>ed</u>	Refunded Amount (\$) <sup>6</sup>	% of Issues <u>Refunded</u>
Issuer	Issues	<u>1980 (17)</u>			_	
Stanislaus						
Denair Unified School District	1 ·	65,608	0.0	0	0	0.0
Empire Union School District	1	6,840,000	0.0	1	1,553,738	22.7
Empire Union School District CFD No 1987-1	1	2,641,013	0.0	0	0	0.0
Hart-Ransom Union Elementary School District (CSCRPA)	1	275,000	0.0	0	0	0.0
M-S-R Public Power Agency	1 <sup>,</sup>	64,230,000	0.2	1	64,230,000	100.0
Modesto City Schools	1	7,260,000	0.0	O	0	0.0
Newman-Crows Landing Unified School District	1	7,000,000	0.0	0	0	0.0
Patterson	1	2,735,000	0.0	0	0	0.0
Patterson Joint Unified School District	1	16,349,596	0.1	0	0	0.0
Patterson Public Financing Authority	1	651,000	0.0	0	0	0.0
Riverbank Public Financing Authority	1	1,700,000	0.0	1	1,700,000	100.0
Salida Union School District	2	5,000,000	0.0	0	0	0.0
Salida Union School District (CSCRPA)	1	2,000,000	0.0	0	0	0.0
Stanislaus County Office of Education	1	35,030,000	0.1	C	0	0.0
Stanislaus County Redevelopment Agency	1	4,525,000	0.0	0	0	0.0
Stanislaus Union School District	1	5,505,000	0.0	1	5,432,703	98.7
Turlock Irrigation District	1	40,900,000	0.1	1	15,178,484	37.1
Turlock Joint Union High School District	1	2,300,000	0.0	0	0	0.0
Western Hills Water District Diablo Grande CFD No 1	1	21,000,000	0.1	0	0	0.0
Subtotal Stanislaus County	21	228,362,217	85.3	5	88,094,925	38.6
Sutter						
Yuba City	2	5,079,000	0.0	0	0	0.0
Yuba City Unified School District (CVSFA)	1	6,300,000	0.0	0	0	0.0
Subtotal Sutter County	3	11,379,000	85.3	0	0	0.0



•

lacksquare

lacksquare

TABLE 9 OVERVIEW OF 2001 DEBT FINANCINGS AND REFUNDINGS BY LOCAL ISSUERS

Issuer	# of Issues	Issued Amount (\$) <sup>1</sup>	۴ of Local <u>Total</u>	f of Issues Refunded	Refunded Amount (\$) <sup>6</sup>	۴ of Issues <u>Refunded</u>
Tehama						
Corning Union Elementary School District	1	815,000	0.0	1	811,995	99.6
Corning Union Blementary School District (CSCRPA)	1	1,295,000	0.0	0	0	0.0
Corning Union High School District (CSCRPA)	1	735,000	0.0	0	0	0.0
Evergreen Union Elementary School District	1	1,980,000	0.0	1	1,980,000	100.0
Evergreen Union Elementary School District (CSCRPA)	1	740,000	0.0	0	0	0.0
Flournoy Union Elementary School District (CSCRPA)	1	75,000	0.0	0	0	0.0
Gerber Union Elementary School District (CSCRPA)	1	445,000	0.0	0	0	0.0
Los Molinos Unified School District (CSCRPA)	1	645,000	0.0	0	0	0.0
Manton Joint Union Elementary School District (CSCRPA)	1	80,000	0.0	0	0	0.0
Red Bluff Joint Union High School District (CSCRPA)	1	3,000,000	0.0	0	0	0.0
Red Bluff Union Elementary School District	1	155,907	0.0	0	0	0.0
Red Bluff Union Blementary School District (CSCRPA)	1	2,500,000	0.0	0	0	0.0
Subtotal Tehama County	12	12,465,907	85.3	2	2,791,995	22.4
Trinity						
Mountain Valley Unified School District (CSCRPA)	1	1,200,000	0.0	0	0	0.0
Trinity County (CSCDA)	1	1,485,000	0.0	0	0	0.0
Trinity County Board of Education (CSCRPA)	1	725,000	0.0	0	0	0.0
Trinity Union High School District (CSCRPA)	1	1,000,000	0.0	0	0	0.0
Subtotal Trinity County	4	4,410,000	85.4	0	0	0.0
Tulare						
Burton Elementary School District (CSCRPA)	. 1	1,245,000	0.0	0	0	0.0
Cutler-Orosi Unified School District (CSCRPA)	1	4,000,000	0.0	0	0	.0.0
Dinuba Redevelopment Agency	1	13,000,000	0.0	1	8,445,474	65.0
Dinuba Unified School District (CSCRPA)	1	2,885,000	0.0	0	. 0	0.0
Exeter Union Elementary School District (CSCRPA)	1	955,000	0.0	0	0	0.0



Ð

Issuer	# of Issues	Issued Amount (\$) <sup>1</sup>	% of Local Total	# of Issues <u>Refunded</u>	Refunded Amount (\$) <sup>6</sup>	۴ of Issues <u>Refunded</u>
Tulare						
Exeter Union High School District	1	4,249,828	0.0	0	0	0.0
Exeter Union High School District (CSCRPA)	1	1,340,000	0.0	0	0	0.0
Farmersville Unified School District (CSCRPA)	1	1,305,000	0.0	0	0	0.0
Liberty Elementary School District	1	1,200,000	0.0	0	0	0.0
Lindsay Unified School District (CSCRPA)	1	2,950,000	0.0	0	0	0.0
Pixley Union Blementary School District	1	1,010,000	0.0	0	0	0.0
Porterville	1	1,300,000	0.0	0	0	0.0
Forterville Unified School District (CSCRPA)	1	6,000,000	0.0	0	0	0.0
Sequoias Community College District (CCCFA)	1	4,680,000	0.0	0	0	0.0
Strathmore Union High School District (CSCRPA)	1	185,000	0.0	0	0	0.0
Terra Bella Union Elementary School District (CSCRPA)	1	1,010,000	0.0	0	0	0.0
Tulare	1	20,000,000	0.1	0	0	0.0
Tulare (CSCDA)	1	1,165,000	0.0	0	0	0.0
Tulare City Elementary School District (CSCRPA)	1	5,600,000	0.0	0	0	0.0
Tulare County (CSCDA)	1	17,085,000	0.1	0	0	0.0
Tulare Joint Union High School District (CSCRPA)	1	4,320,000	0.0	0	0	0.0
Visalia	1	637,000	0.0	1	637,000	100.0
Visalia Unified School District	1	612,200	0.0	0	0	0.0
Visalia Unified School District (CVSPA)	1	15,000,000	0.0	0	0	0.0
Woodlake (CSCDA)	1	195,000	0.0	0	0	0.0
Woodlake Union Elementary School District (CSCRPA)	1	1,895,000	0.0	0	0	0.0
Woodlake Union Elementary and Union High School District	1	2,600,000	0.0	0	0	0.0
Woodlake Union High School District (CSCRPA)	1	1,105,000	0.0	0	0	0.0
Woodville Elementary School District (CSCRPA)	1	740,000	0.0	0	0	0.0
Subtotal Tulare County	29	118,469,028	85.7	2	9,082,474	7.7



•

lacksquare

•

•

Issuer	# of Issues	Issued Amount (\$) <sup>1</sup>	¥ of Local <u>Total</u>	# of Issues Refunded	Refunded Amount (\$) <sup>6</sup>	<pre>% of Issues Refunded</pre>
Tuolumie						
Belleview Elementary School District (CSCRPA)	1	140,000	0.0	0	0	0.0
Big Oak Flat-Groveland Unified School District (CSCRPA)	1	1,470,000	0.0	0	0	0.0
Curtis Creek Elementary School District (CSCRPA)	1	1,195,000	0.0	0	0	0.0
Jamestown Elementary School District (CSCRPA)	l	455,000	0.0	0	0	0.0
Sonora School District (CSCRPA)	1	1,500,000	0.0	0	0	0.0
Sonora Union High School District (CSCRPA)	1	3,240,000	0.0	0	0	0.0
Soulsbyville Elementary School District (CSCRPA)	1	400,000	0.0	0	0	0.0
Summerville Union High School District (CSCRPA)	1	1,150,000	0.0	0	0	0.0
Tuolumne County Board of Education (CSCRPA)	1	1,980,000	0.0	0	0	0.0
Subtotal Tuolumne County	9	11,530,000	85.8	D	0	0.0
Ventura						
Briggs Elementary School District	l	1,250,000	0.0	0	0	0.0
Briggs Elementary School District (CSCRPA)	1	130,000	0.0	0	0	0.0
Camarillo	1	2,800,000	0.0	1	2,800,000	100.0
Camrosa Water District	1	11,700,000	0.0	1	11,700,000	100.0
Conejo Valley Unified School District	1	10,120,000	0.0	0	0	0.0
Fillmore Public Financing Authority	1	9,610,000	0.0	1	3,005,000	31.3
Fillmore Unified School District (CSCRPA)	1	2,170,000	0.0	0	0	0.0
Hueneme Elementary School District (CSCRPA)	1	4,525,000	0.0	0	0	0.0
Mesa Union Elementary School District (CSCRPA)	1	480,000	0.0	0	0	0.0
Moorpark Redevelopment Agency	1	11,625,000	0.0	0	0	0.0
Moorpark Unified School District	1	4,125,000	0.0	0	0	0.0
Oak Park Unified School District (CSCRPA)	1	4,000,000	0.0	0	0	0.0
Ocean View Elementary School District (CSCRPA)	1	2,200,000	0.0	0	0	0.0
Ojai Unified School District	1	2,250,000	0.0	0	0	0.0



Issuer	# of Issues	Issued Amount (\$) <sup>1</sup>	% of Local Total	# of Issues <u>Refunded</u>	Refunded Amount (\$)	% of Issues Refunded
Ventura						I
Ojai Unified School District (CSCRPA)	1	5,000,000	0.0	0	· 0	0.0
Oxnard Financing Authority	1	12,410,000	0.0	1	8,596,265	69.3
Oxmard School District	5	61,375,000	0.2	1	10,655,000	17.4
Pleasant Valley School District	1	12,600,000	0.0	0	0	0.0
Rio Elementary School District	1	94,370	0.0	0	0	0.0
Rio Blementary School District (CSCRPA)	1	3,300,000	0.0	0	0	0.0
San Buenaventura	2	19,270,000	0.1	1	2,906,000	15.1
Santa Paula Elementary School District (CSCRPA)	1	2,000,000	0.0	0	0	0.0
Santa Paula Union High School District (CSCRPA)	1	645,000	0.0	0	0	0.0
Simi Valley Unified School District (CSCRPA)	1	7,500,000	0.0	0	0	0.0
Somis Union Elementary School District (CSCRPA)	1	265,000	0.0	0	0	0.0
Ventura County	2	155,975,000	0.5	1	20,840,000	13.4
Ventura County Community College District (CCCFA)	1	9,955,000	0.0	0	0	0.0
Ventura Unified School District	1	12,500,000	0.0	0	0	0.0
Ventura Unified School District (CSCRPA)	1	5,000,000	0.0	0	0	0.0
Subtotal Ventura County	35	374,874,370	87.0	7	60,502,265	16.1
Yolo						
Davis Joint Unified School District	1	8,000,000	0.0	0	• 0	0.0
Davis Joint Unified School District CFD No 1	1	4,943,630	0.0	0	0	0.0
Davis Joint Unified School District CFD No 2	1	14,500,000	0.0	0	0	0.0
Esparto Unified School District (CSCRPA)	1	1,460,000	0.0	0	0	0.0
Washington Unified School District	1	10,070,000	0.0	0	0	0.0
West Sacramento CFD No 10	1	8,360,000	0.0	0	0	0.0
West Sacramento CFD No 11	1	1,700,000	0.0	0	0	0.0
West Sacramento CFD No 14	1	3,860,000	0.0	1	303,882	7.9



•

lacksquare

•

•

•

Issuer	# of <u>lssues</u>	Issued	% of Local <u>Total</u>	# of Issues <u>Refunded</u>	Refunded Amount (\$) <sup>6</sup>	% of Issues Refunded
Yolo						
West Sacramento CFD No 8	1	15,500,000	0.0	0	0	0.0
Winters Joint Unified School District	1	1,650,000	0.0	0	0	0.0
Winters Joint Unified School District (CSCRPA)	1	1,220,000	0.0	0	0	0.0
Woodland	1	12,399,000	0.0	1	12,399,000	100.0
Woodland (CSCDA)	1	1,535,000	0.0	0	0	0.0
Woodland CFD No 1	1	7,045,000	0.0	1	7,016,348	99.6
Woodland Finance Authority	1	12,795,000	0.0	0	0	0.0
Woodland Joint Unified School District	1	10,500,000	0.0	0	0	0.0
Yolo County (CSCDA)	1	4,880,000	0.0	0	0	0.0
Yolo County Board of Education (CSCRPA)	1	4,200,000	0.0	0	0	0.0
Yolo County Housing Authority	1	1,217,000	0.0	0	0	0.0
Subtotal Yolo County	19	125,834,630	87.3	3	19,719,230	15.7
Yuba						
Marysville Joint Unified School District	1	4,000,000	0.0	0	0	0.0
Wheatland	1	1,981,030	0.0	1	335,000	16.9
Wheatland Elementary School District (CSCRPA)	1	2,500,000	0.0	0	0	0.0
Wheatland Union High School District (CSCRPA)	1	385,000	-0.0	0	O	0.0
Yuba Community College District	1	4,950,000	0.0	0	0	0.0
Yuba County	1	12,500,000	0.0	0	0	0.0
Subtotal Yuba County	6	26,316,030	87.4	1	335,000	1.3
Multiple						
ABAG Finance Authority For Nonprofit Corporations	17	177,120,000	0.6	2	9,245,000	5.2
Alameda-Contra Costa Transit District	1	23,800,000	0.1	1	23,800,000	100.0
California Cities Home Ownership Authority	1	60,750,000	0.2	0	0	0.0
California Statewide Communities Development Authority	125	1,792,710,942	5.7	16	235,844,856	13.2

DEBT AND
ADVISORY
COMMISSION

Issuer	# of <u>Issues</u>	Issued Amount (\$) <sup>1</sup>	۶ of Local <u>Total</u>	# of Issues <u>Refund</u> ed	Refunded Amount(\$) <sup>6</sup>	% of Issues Refunded
Multiple						
East Bay Municipal Utility District	1	250,000,000	0.8	1	15,000,000	6.0
Livermore Valley Joint Unified School District	2	26,000,000	0.1	0	0	0.0
Metropolitan Water District of Southern California	6	793,420,000	2.5	4	584,488,511	73.7
Modesto Irrigation District	1	98,600,000	0.3	0	0	0.0
Peninsula Corridor Joint Powers Board	2	23,000,000	0.1	0	0	0.0
Sacramento Municipal Utility District	4	378,610,000	1.2	3	196,350,000	51.9
Sacramento-Yolo Port District	1	13,165,000	0.0	1	11,292,169	85.8
San Francisco Bay Area Rapid Transit District	1	168,650,000	0.5	1	42,550,100	25.2
San Luis Obispo County Community College District	1	13,000,000	0.0	0	0	0.0
Santa Maria Joint Union High School District	1	18,000,000	0.1	0	0	0.0
Shasta-Tehama-Trinity Joint Community College District	1	2,925,000	0.0	0	0	0.0
(CCCFA) Southern California Home Financing Authority	4	101,630,000	0.3	4	101,630,000	100.0
Tahoe-Truckee Unified School District	3	37,170,843	0.1	2	36,990,000	99.5
Subtotal Multiple County	172	3,978,551,785	100.0	35	1,257,190,636	31.6
TOTAL LOCAL ISSUES	1,845	31,654,554,169	100.0	342	9,774,266,355	30.9



# TABLE 10 SUMMARY OF 2001 LOCAL DEBT FINANCINGS BY TYPE OF DEBT INSTRUMENT (AGGREGATE \$ AMOUNT ISSUED AND NUMBER OF ISSUES<sup>1</sup>)

	NOTES/ COMMERCIAL PAPER		GENERAL OBLIGATION BONDS		LES/LTD TAX DELIGATION BONDS	PUBLIC LEASE/ ENTERPRISE/ REVENUE BONDS		CONDUIT REVENUE BONDS
ISSUER								
Alameda County								
Alameda City Unified School District	7,000,000	1						
Alameda County								
Alameda County Board Of Education	22,700,000	1						
Alameda County Industrial Development Authority								5,125,000
Albany (CSCDA)	3,800,000	1						
Albany Unified School District			11,390,000	1				
Association of Bay Area Governments						29,465,000	2	
Bay Area Toll Authority						400,000,000	2	
Berkeley	15,000,000	1						
Berkeley Unified School District	16,980,000	1	17,000,000	1				
Castro Valley Unified School District			8,100,000	I				
Chabot-Las Positas Community College District (CCCFA)	3,160,000	1					_	
Emeryville Public Financing Authority						26,420,000	2	
Fremont	9,500,000	1						
Fremont CFD No 1					30,000,000	1		
Fremont-Newark Community College District (CCCFA)	2,880,000	1						6,450,000
Hayward								0,450,000
Hayward Unified School District		_						
Hayward Unified School District (CSCRPA)	9,895,000	1						29,800,000
Livermore Redevelopment Agency						140 000 000		29,800,000
Livermore-Amador Valley Water Management Agency						142,385,000	1	
New Haven Unified School District	4,500,000	1						
Oakland	65,000,000	1						
Oakland Joint Powers Financing Authority						134,890,000	1	25,600,000
Oakland Unified School District	40,000,000	1	100,215,000	1				•
Peralta Community College District			54,770,000	4				
Peralta Community College District (CCCFA)	5,630,000	1						

CALEORNIA Debt and Investment Advisory Commission	TABLE 10 SUMMARY OF 2001 LOCAL DEBT FINANCINGS BY TYPE OF DEBT INSTRUMENT (AGGREGATE \$ AMOUNT ISSUED AND NUMBER ISSUES <sup>1</sup> )									
ISSUER	SPECIAL ASSESSMENT BONDS	TAX ALLOCATION BONDS	OTHER BONDS	CERTIFICATES OF PARTICIPATION AND LEASES		OTHER				
Alameda County										
Alameda City Unified School District										
- Alameda County				148,455,000	1					
Alameda County Board Of Education										
Alameda County Industrial Development Authority										
Albany (CSCDA)										
Albany Unified School District										
Association of Bay Area Governments			485,350,000	1						
Bay Area Toll Authority										
Berkeley										
Berkeley Unified School District										
Castro Valley Unified School District										
Chabot-Las Positas Community College District (CCCFA) Emeryville Public Financing Authority										
Fremont				44,915,000	2					
Fremont CFD No 1										
Fremont-Newark Community College District										
(CCCFA)										
Hayward				5,030,000						
Hayward Unified School District				18,004,580	2					
Hayward Unified School District (CSCRPA)										
Livermore Redevelopment Agency		36,775,000	1							
Livermore-Amador Valley Water Management Agency										
New Haven Unified School District										
Oakland			195,636,449	1 11,333,324	1					
Oakland Joint Powers Financing Authority										
Oakland Unified School District										
Peralta Community College District										



# TABLE 10SUMMARY OF 2001 LOCAL DEBT FINANCINGSBY TYPE OF DEBT INSTRUMENT(AGGREGATE \$ AMOUNT ISSUED AND NUMBER OF ISSUES<sup>1</sup>)

T AGUER	NOTES/ COMMERCIAL <u>PAPER</u>		GENERAL OBLIGATION <u>BONDS</u>		ALES/LTD TAX OBLIGATION BONDS		UBLIC LEASE/ ENTERPRISE/ EVENUE BONDS		CONDUIT REVENUE BONDS	
ISSUBR						_				
Alameda County				_					•	
Piedmont Unified School District			17,225,000	1					03 353 000	
Pleasanton		_							23,357,000	
Pleasanton Unified School District	6,000,000	1								
San Leandro		-								
San Leandro Unified School District	7,200,000	1						•		
San Lorenzo Unified School District										
Sunol Glen Unified School District (CSCRPA)	375,000	1								
Union City Community Redevelopment Agency						_				
Total, Alameda County	219,620,000	16	208,700,000	9	30,000,000	1	733,160,000	8	90,332,000	
Amador County										
Amador County Office of Education (CSCRPA)	1,285,000	1								
Amador County Unified School District (CSCRPA)	5,040,000	1								
Total, Amador County	6,325,000	2								
Butte County										
Affordable Housing Agency							24,870,000	1		
Biggs										
Butte County (CSCDA)	4,880,000	1								
Butte County Board of Education	23,900,000	1								
Butte County Housing Authority									5,100,000	
Butte-Glenn Community College District (CCCFA).	4,405,000	1								
Chico Public Financing Authority										
Gridley										
Gridley (CSCDA)	585,000	1								
Paradise (CSCDA)	975,000	1								
Paradise Irrigation District							9,855,000	1		
Total, Butte County	34,745,000	5					34,725,000	2	5,100,000	
Calaveras County										
Bret Harte Union High School District (CSCRPA)	2,500,000	1								



•

lacksquare

# TABLE 10 SUMMARY OF 2001 LOCAL DEBT FINANCINGS BY TYPE OF DEBT INSTRUMENT (AGGREGATE \$ AMOUNT ISSUED AND NUMBER ISSUES<sup>1</sup>)

ISSUER	SPECIAL ASSESSMENT <u>BONDS</u>	TAX ALLOCATION <u>BONDS</u>		OTHER BONDS		RTIFICATES OF PARTICIPATION AND LEASES		OTHER
Alameda County								
Piedmont Unified School District								
Pleasanton								
Pleasanton Unified School District								
San Leandro						5,020,000	1	
San Leandro Unified School District								
San Lorenzo Unified School District						10,750,000	1	
Sunol Glen Unified School District (CSCRPA)								
Union City Community Redevelopment Agency		25,065,000	2					
Total, Alameda County		61,840,000	3	680,986,449	2	243,507,904	9	
Amador County								
Amador County Office of Education (CSCRPA)								
Amador County Unified School District (CSCRPA)								
Total, Amador County								
Butte County								
Affordable Housing Agency								
Biggs						300,000	1	
Butte County (CSCDA)								
Butte County Board of Education								
Butte County Housing Authority								
Butte-Glenn Community College District (CCCPA)								
Chico Public Financing Authority		32,060,000	1					
Gridley						1,487,670	1	
Gridley (CSCDA)								
Paradise (CSCDA)								
Paradise Irrigation District								
Total, Butte County		32,060,000	1			1,787,670	2	
Calaveras County								
Bret Harte Union High School District (CSCRPA)								



	NOTES/ COMMERCIAL PAPER		GENERAL OBLIGATION BONDS		ES/LTD TAX BLIGATION BONDS	EN	DLIC LEASE/ TERPRISE/ VENUE BONDS	CONDUIT REVENUE BONDS
ISSUER								
Calaveras County								
Calaveras County (CSCDA)	4,880,000	1						
Calaveras County Board Of Education (CSCRPA)	55,000	1						
Calaveras County CFD No 2					7,220,000	1		
Calaveras County Water District								
Calaveras Public Utility District								
Calaveras Unified School District (CSCRPA)	4,950,000	1						
Mark Twain Union Elementary School District (CSCRPA)	1,165,000	1						
Vallecito Union Rlementary School District (CSCRPA)	1,750,000	1						
Total, Calaveras County	15,300,000	6			7,220,000	1		
Colusa County								
Colusa County (CSCDA)	3,415,000	1						
Colusa County Board of Education (CSCRPA)	580,000	1						
Colusa Unified School District (CSCRPA)	1,505,000	1						
Maxwell Unified School District (CSCRPA)	600,000	1						
Pierce Joint Unified School District								
Pierce Joint Unified School District (CSCRPA)	1,800,000	1						
Williams Unified School District (CSCRPA)	1,180,000	1						
Total, Colusa County	9,080,000	6						
Contra Costa County								
Acalanes Union High School District	6,000,000	1						
Alameda-Contra Costa Schools Financing Authority					36,105,000	1		
Antioch Area Public Facilities Financing Agency CFD No 1989-1	0 500 000	-			,103,000	-		
Antioch Unified School District	9,500,000	1					32,080,000	1
Brentwood Infrastructure Financing Authority							52,000,000	-
Brentwood Redevelopment Agency				2				
Brentwood Union School District			7,996,669	2				

CALEGORNA DEBT AND INVESTMENT Advisory Commission	SUM (AGGREGA						
ISSUER	SPECIAL ASSESSMENT BONDS		TAX ALLOCATION BONDS	OTHER BONDS	CERTIFICATES OF PARTICIPATION AND LEASES	•	OTHER
Calaveras_County							
Calaveras County (CSCDA)							
Calaveras County Board Of Education (CSCRPA)							
Calaveras County CFD No 2							
Calaveras County Water District	7,135,000	1					
Calaveras Public Utility District					392,500	1	
Calaveras Unified School District (CSCRPA)							
Mark Twain Union Elementary School District (CSCRPA) Vallecito Union Elementary School District (CSCRPA)							
Total, Calaveras County	7,135,000	1			392,500	1	
Colusa County							
Colusa County (CSCDA)							
Colusa County Board of Education (CSCRPA)							
Colusa Unified School District (CSCRPA)							
Maxwell Unified School District (CSCRPA)					-		
Pierce Joint Unified School District					3,550,710	1	
Pierce Joint Unified School District (CSCRPA)							
Williams Unified School District (CSCRPA)							•
Total, Colusa County					3,550,710	1	
Contra Costa County							
Acalanes Union High School District							
Alameda-Contra Costa Schools Financing Authority Antioch Area Public Facilities Financing Agency CFD No 1989-1 Antioch Unified School District					9,450,000	1	
Brentwood Infrastructure Financing Authority							
Brentwood Redevelopment Agency			21,415,000	1			
Brentwood Union School District							



ISSUER	NOTES/ COMMERCIAL PAPER		GENERAL OBLIGATION BONDS	SALES/LTD TAX OBLIGATION <u>BONDS</u>	PUBLIC LEASE/ ENTERPRISE/ <u>REVENUE BONDS</u>		CONDUIT REVENUE BONDS
Contra Costa County							
	1 185 000						
Byron Union School District (CSCRPA)	1,175,000	1					4,125,000
Concord					D E80 000	1	4,125,000
Concord Joint Powers Financing Authority					9,580,000	Ŧ	
Contra Costa Community College District (CCCFA)	12,690,000	1					
Contra Costa County	70,000,000	1					35,500,000
Contra Costa County CFD No 2001-1				7,220,000	1		
Contra Costa County Office of Education	27,600,000	1					
Contra Costa County Public Financing Authority					48,380,000	3	
Contra Costa Water District					113,045,000	1	
Danville							
Danville Financing Authority					3,570,000	1	
Delta Diablo Sanitation District		•					
Hercules							
Hercules Redevelopment Agency							•
Lafayette Blementary School District			26,570,000	.1 -	······································		
Liberty Union High School District			19,360,000	1			
Martinez Unified School District			30,045,000	1			
Moraga Blementary School District (CSCRPA)	3,000,000	1					
Orinda Union School District			12,700,000	1			
Orinda Union School District (CSCRPA)	4,250,000	1					
Pittsburg							
Pittsburg Unified School District							
Pleasant Hill Redevelopment Agency							10,355,000
Richmond (CSCDA)	8,280,000	1					
Richmond Joint Powers Financing Authority					29,205,000	1	
San Pablo Joint Powers Financing Authority							
San Pablo Redevelopment Agency							
San Ramon							
San Ramon Valley Unified School District	21,000,000	1					

CALFORNIA DEBT AND NVESTMENT ADVISORY COMPRESSION	SUM (AGGREGA								
ISSUER	SPECIAL ASSESSMENT BONDS		TAX ALLOCATION BONDS		OTHER BONDS	PA	TIFICATES OF RTICIPATION AND LEASES		OTHER
Contra Costa County									
Byron Union School District (CSCRPA)									
Concord Joint Powers Financing Authority									
Contra Costa Community College District (CCCFA)							-		
Contra Costa County	6,280,582	1			107,005,000	1			
Contra Costa County CFD No 2001-1									
Contra Costa County Office of Education									
Contra Costa County Public Financing Authority									
Contra Costa Water District									
Danville							6,700,000	1	
Danville Financing Authority								_	
Delta Diablo Sanitation District							10,505,000	1	
Hercules	9,810,000	1		_					
Hercules Redevelopment Agency			6,500,000	1					
Lafayette Elementary School District									
Liberty Union High School District									
Martinez Unified School District									
Moraga Elementary School District (CSCRPA)									
Orinda Union School District									
Orinda Union School District (CSCRPA)		•							
Pittsburg	10,260,000	4					3,000,000	1	
Pittsburg Unified School District							3,000,000	-	
Pleasant Hill Redevelopment Agency									
Richmond (CSCDA)									
Richmond Joint Powers Financing Authority San Pablo Joint Powers Financing Authority			12,997,670	1					
San Pablo Joint Powers Financing Authority San Pablo Redevelopment Agency			12,997,670						
San Ramon			,_,,,,,,,,	-			13,970,000	1	
								1	



ISSUER	NOTES/ COMMERCIAL PAPER		GENERAL OBLIGATION BONDS	9	BALES/LTD TAX OBLIGATION BONDS		PUBLIC LEASE/ ENTERPRISE/ REVENUE BONDS		CONDUIT REVENUE BONDS
Contra Costa County									
School Project For Utility Rate Reduction	3,100,000	1							
Walnut Creek Blementary School District (CSCRPA)	4,455,000	1							
West Contra Costa Unified School District	23,000,000	1	53,865,000	3					•
Total, Contra Costa County	194,050,000	13	150,536,669	9	43,325,000	2	235,860,000	8	49,980,000
Del Norte County									
Del Norte County (CSCDA)	4,880,000	1							
Del Norte County Unified School District (CSCRPA)	5,600,000	1							
Total, Del Norte County	10,480,000	2							
El Dorado County									
Black Oak Mine Unified School District (CSCRPA)	3,000,000	1							
Buckeye Union Elementary School District (CSCRPA)	3,925,000	1							
California Tahoe Emergency Services Operation Authority									
Camino Union Blementary School District (CSCRPA)	725,000	1							
Bl Dorado County (CSCDA)	11,925,000	1							
El Dorado County Board of Education (CSCRPA)	5,050,000	1							
El Dorado Irrigation District									
El Dorado Union High School District									
El Dorado Union High School District (CSCRPA)	4,800,000	1							
Gold Oak Union School District (CSCRPA)	380,000	1							
Gold Trail Union School District (CSCRPA)	700,000	1							
Lake Tahoe Unified School District			8,099,486	1					
Meeks Bay Fire Protection District (CSCDA)	145,000	1							
Mother Lode Union Elementary School District (CSCRPA)	2,015,000	1							
Placerville Union Elementary School District (CSCRPA)	490,000	1							

CALLFORMIA DEBT AND I NVESTMENT Advisory Commission	SUM								
ISSUER	SPECIAL ASSESSMENT BONDS		TAX ALLOCATION BONDS		OTHER BONDS		CERTIFICATES OF PARTICIPATION AND LEASES		OTHER
Contra Costa County									
School Project For Utility Rate Reduction									
Walnut Creek Elementary School District (CSCRPA)									
West Contra Costa Unified School District	06 354 F#4		E3 010 340	E	107 005 000	1	<i></i>	_	
Total, Contra Costa County	26,350,582	4	53,910,340	5	107,005,000	T	64,495,000	6	
Del Norte County									
Del Norte County (CSCDA)									
Del Norte County Unified School District (CSCRPA)				-					
Total, Del Norte County									
El Dorado County									
Black Oak Mine Unified School District (CSCRPA)									
Buckeye Union Elementary School District (CSCRPA)									
California Tahoe Emergency Services Operation							381,363	1	
Authority Camino Union Elementary School District (CSCRPA)									
El Dorado County (CSCDA)									
El Dorado County Board of Education (CSCRPA)									
Bl Dorado Irrigation District							15,000,000	1	
El Dorado Union High School District							4,970,000	1	
Bl Dorado Union High School District (CSCRPA)									
Gold Oak Union School District (CSCRPA)									
Gold Trail Union School District (CSCRPA)									
Lake Tahoe Unified School District									
Meeks Bay Fire Protection District (CSCDA)									
Mother Lode Union Elementary School District (CSCRPA)									
Placerville Union Elementary School District (CSCRPA)									



ISSUER	NOTES/ COMMERCIAL <u>PAPER</u>		GENERAL OBLIGATION BONDS		LES/LTD TAX OBLIGATION <u>BONDS</u>		UBLIC LEASE/ ENTERPRISE/ EVENUE BONDS		CONDUIT REVENUE BONDS
El Dorado County									
Pollock Pines Elementary School District (CSCRPA)	845,000	1							
Rescue Union Elementary School District									
Rescue Union Elementary School District (CSCRPA)	2,000,000	1							
South Lake Tahoe									
South Lake Tahoe Recreation Facilities Joint Powers Authority CFD No 2000-1					5,815,000	1		_	
South Tahoe Public Utility District							7,850,000	1	
South Tahoe Redevelopment Agency CFD No 2001-1					6,870,000	1			
Total, El Dorado County	36,000,000	13	8,099,486	1	12,685,000	2	7,850,000	1	
Fresno County									
American Union Elementary School District (CSCRPA)	210,000	1							
Caruthers Unified School District (CSCRPA)	265,000	1							
Central California Joint Powers Health Financing Authority									
Central Unified School District (CSCRPA)	6,000,000	1							
Clovis Public Financing Authority					15,000,000	1	19,755,000	1	
Clovis Unified School District	33,000,000	1	49,996,471	1					
Coalinga/Huron Joint Unified School District (CSCRPA)	3,405,000	1							
Firebaugh-Las Deltas Unified School District (CSCRPA)	3,370,000	1							
Fowler Unified School District (CSCRPA)	895,000	1							
Fresno	40,000,000	1							29,440,000
Fresno CFD No 5					1,400,000	1			
Fresno County	72,000,000	1							
Fresno County Board of Education (CSCRPA)	5,600,000	1							
Fresno Joint Powers Financing Authority							45,850,000	2	
Fresno Unified School District	25,000,000	1	72,220,000	3					
Huron					•				

CALEFORNIA DEET AND MVESTMENT Advisory Conduession	TABLE 10 SUMMARY OF 2001 LOCAL DEBT FINANCINGS BY TYPE OF DEBT INSTRUMENT (AGGREGATE \$ AMOUNT ISSUED AND NUMBER ISSUES <sup>1</sup> )									
SSUER	SPECIAL ASSESSMENT BONDS	TAX ALLOCATION BONDS	OTHER BONDS	CERTIFICATES OF PARTICIPATION AND LEASES	OTHER					
El Dorado County										
Collock Pines Elementary School District (CSCRPA)										
Rescue Union Elementary School District				16,605,000	1					
Rescue Union Elementary School District										
(CSCRPA) South Lake Tahoe				12,681,409	3					
South Lake Tahoe Recreation Facilities Joint Powers Authority CFD No 2000–1 South Tahoe Public Utility District				12,001,105	-					
South Tahoe Redevelopment Agency CFD No 2001-1										
Total, El Dorado County				49,637,772	7					
				49,037,772	,					
Fresno County										
American Union Elementary School District (CSCRPA)										
Caruthers Unified School District (CSCRPA)										
Central California Joint Powers Health Financing Authority Central Unified School District (CSCRPA)				68,000,000	1					
Clovis Public Financing Authority										
Clovis Unified School District										
Coalinga/Huron Joint Unified School District (CSCRPA)										
Firebaugh-Las Deltas Unified School District (CSCRPA)										
Fowler Unified School District (CSCRPA)										
Fresno										
Fresno CFD No 5										
Fresno County										
Fresno County Board of Education (CSCRPA)			-							
Fresno Joint Powers Financing Authority Fresno Unified School District		10,000,000	1	10,655,000	1					



	NOTES/ COMMERCIAL PAPER		GENERAL OBLIGATION BONDS		ALES/LTD TAX OBLIGATION BONDS	E	BLIC LEASE/ NTERPRISE/ VENUE BONDS		CONDUIT REVENUE BONDS
ISSUER					DORDS	<u></u>	TENDE DONDO		REVENUE BONDS
Fresno County									
Kerman Unified School District (CSCRPA)	2,975,000	1							
Kings Canyon Joint Unified School District (CSCRPA)	2,055,000	1							
Kingsburg Joint Union Elementary School District			3,620,000	1					
Kingsburg Joint Union Elementary School District (CSCRPA)	1,565,000	1							
Kingsburg Joint Union High School District (CSCRPA)	1,500,000	1							
Laton Joint Unified School District (CSCRPA)	900,000	1							
Parlier Unified School District (CSCRPA)	4,000,000	1							
Reedley Public Financing Authority							1,950,000	1	
Riverdale Unified School District (CSCRPA)	1,595,000	1							
Sanger Unified School District									
Sanger Unified School District (CVSFA)	3,000,000	1							
Selma	2,000,000	1							
Selma Public Financing Authority							6,850,000	2	
Selma Unified School District									
Selma Unified School District (CSCRPA)	2,030,000	1							
Southwest Public Schools Transportation Authority									
State Center Community College District (CCCFA)	4,880,000	1							
West Hills Community College District (CSCRPA)	3,525,000	1							
Westside Elementary School District (CSCRPA)	500,000	1							
Total, Fresno County	220,270,000	24	125,836,471	5	16,400,000	2	74,405,000	6	29,440,000
<u>Glenn</u> County									
Capay Joint Union Elementary School District (CSCRPA)	120,000	1							
Glenn County (CSCDA)	4,390,000	1							
Hamilton Union Blementary School District (CSCRPA)	340,000	1							
Hamilton Union High School District (CSCRPA)	370,000	1							

CALIFORNIA DEBT AND INVESTMENT ADVISORY COMMISSION	TABLE 10 SUMMARY OF 2001 LOCAL DEBT FINANCINGS BY TYPE OF DEBT INSTRUMENT (AGGREGATE \$ AMOUNT ISSUED AND NUMBER ISSUES <sup>1</sup> )									
ISSUER	SPECIAL ASSESSMENT <u>BONDS</u>		TAX ALLOCATION BONDS		OTHER BONDS	CERTIFICATES OF PARTICIPATION AND LEASES		OTHER		
Fresno County					<u> </u>					
Kerman Unified School District (CSCRPA)										
Kings Canyon Joint Unified School District (CSCRPA) Kingsburg Joint Union Elementary School District Kingsburg Joint Union Rlementary School District (CSCRPA) Kingsburg Joint Union High School District										
(CSCRPA)										
Laton Joint Unified School District (CSCRPA)										
Parlier Unified School District (CSCRPA)										
Reedley Public Financing Authority										
Riverdale Unified School District (CSCRPA)						CO 741	•			
Sanger Unified School District Sanger Unified School District (CVSFA)						69,741	1			
Selma	3,561,899	,								
Selma Public Financing Authority	3,301,033	-								
Selma Unified School District						6,235,000	1			
Selma Unified School District (CSCRPA)						0,233,000	-			
Southwest Public Schools Transportation Authority						66,940	1			
State Center Community College District (CCCFA)										
West Hills Community College District (CSCRPA)										
Westside Elementary School District (CSCRPA)										
Total, Fresno County	3,561,899	1	10,000,000	1		86,012,681	6			
Glenn County						·····	-			
Capay Joint Union Blementary School District (CSCRPA)										
Glenn County (CSCDA)										
Hamilton Union Elementary School District (CSCRPA)										
Hamilton Union High School District (CSCRPA)										

-



3)

	NOTES/ Commercial Paper		GENERAL OBLIGATION BONDS	SALES/LTD TAX OBLIGATION BONDS	FUBLIC LEASE/ ENTERPRISE/ REVENUE BONDS	CONDUIT REVENUE BONDS
ISSUER				<u></u>		
<u>Glenn County</u>						
Willows Unified School District (CSCRPA)	800,000	1				
Total, Glenn County	6,020,000	5				
Humboldt County						
Arcata Elementary School District			2,399,952	1		
Bridgeville Elementary School District (CSCRPA)	105,000	1				
Eureka City Unified School District	5,000,000	1				
Fieldbrook Elementary School District			450,000	1		
Fortuna Union Elementary School District (CSCRPA)	795,000	1				
Freshwater Elementary School District			1,300,000	1		
Rumboldt County Board of Education (CSCRPA)	2,290,000	1				
Jacoby Creek Elementary (CSCRPA)	450,000	1				
McKinleyville Union Elementary (CSCRPA)	2,000,000	1				
Northern Humboldt Union High School District (CSCRPA)	3,500,000	1				
Redwoods Community College District (CSCRPA)	4,605,000	1				
Southern Humboldt Joint Unified (CSCRPA)	1,960,000	1				
Total, Humboldt County	20,705,000	9	4,149,952	3		
Imperial County	•					
Brawley Union High School District (CSCRPA)	2,405,000	1				
Calexico Special Financing Authority				8,375,000	1	
Calexico Unified School District (CSCRPA)	5,285,000	1				
Calipatria Unified School District (CSCRPA)	1,925,000	1				
Central Union High School District						
Central Union High School District (CSCRPA)	5,000,000	1				
Bl Centro Blementary School District (CSCRPA)	3,845,000	1				
El Centro Financing Authority					39,300,000	1
Heber Elementary School District (CSCRPA)	720,000	1				
Holtville Unified School District (CSCRPA)	1,660,000	1				

CALIFORNIA Debt and Investment Advisory Condission	TABLE 10 SUMMARY OF 2001 LOCAL DEBT FINANCINGS BY TYPE OF DEBT. INSTRUMENT (AGGREGATE \$ AMOUNT ISSUED AND NUMBER ISSUES <sup>1</sup> )								
ISSUER	SPECIAL ASSESSMENT <u>BONDS</u>	TAX ALLOCATION BONDS	OTHER BONDS	CERTIFICATES OF PARTICIPATION AND LEASES	OTHER				
Glenn County									
Willows Unified School District (CSCRPA)									
Total, Glenn County									
Humboldt County									
Arcata Elementary School District									
Bridgeville Elementary School District (CSCRPA)									
Rureka City Unified School District									
Fieldbrook Elementary School District									
Fortuna Union Elementary School District (CSCRPA)									
Freshwater Elementary School District Humboldt County Board of Education (CSCRPA)									
Jacoby Creek Elementary (CSCRPA)									
McKinleyville Union Elementary (CSCRPA)									
Northern Humboldt Union High School District (CSCRPA) Redwoods Community College District (CSCRPA)									
Southern Humboldt Joint Unified (CSCRPA)									
Total, Humboldt County									
Imperial County									
Brawley Union High School District (CSCRPA) Calexico Special Financing Authority									
Calexico Special Financing Authority Calexico Unified School District (CSCRPA)									
Calipatria Unified School District (CSCRPA)									
Central Union High School District		•		1,399,780 1					
Central Union High School District (CSCRPA)									
El Centro Elementary School District (CSCRPA)									
El Centro Financing Authority									
Heber Elementary School District (CSCRPA)									
Holtville Unified School District (CSCRPA)									



	NOTES/ COMMERCIAL PAPER		GENERAL OBLIGATION BONDS	SALES/LTD TAX OBLIGATION BONDS	PUBLIC LEASE/ ENTERPRISE/ REVENUE BONDS	CONDUIT REVENUE BONDS
ISSUER					<u></u>	
Imperial County						
Imperial						
Imperial County (CSCDA)	4,880,000	1				
Imperial County Board of Education (CSCRPA)	5,000,000	1				
Imperial Irrigation District						
Imperial Valley Community College District (CCCFA)	3,835,000	1				
San Pasqual Valley Unified School District (CSCRPA)	1,065,000	1				
Westmorland Redevelopment Agency	700,000	1				
Westmorland Union Elementary School District			1,495,000	1		
Westmorland Union Elementary School District (CSCRPA)	325,000	1				
Total, Imperial County	36,645,000	13	1,495,000	1 8,375,000	1 39,300,000	1
Inyo County						
Big Pine Unified School District (CSCRPA)	360,000	1				
Bishop Joint Union High School District (CSCRPA)	855,000	1				
Bishop Union Elementary School District (CSCRPA)	1,520,000	1				
Death Valley Unified School District (CSCRPA)	220,000	1				
Inyo County Board of Education (CSCRPA)	1,135,000	1				
Lone Pine Unified School District (CSCRPA)	1,450,000	1				
Owens Valley Unified School District (CSCRPA)	215,000	1				
Total, Inyo County	5,755,000	7				
Kern County						
Arvin Union Elementary School District (CSCRPA)	750,000	1				•
Bakersfield			4,930,000	1		
Bakersfield City School District			17,573,840	1		
Beardsley Elementary School District			4,000,000	1		
Buttonwillow Union Elementary (CSCRPA)	400,000	1				

CALEGORNIA DEET AND NVESTMENT Advisory Commission	TABLE 10 SUMMARY OF 2001 LOCAL DEBT FINANCINGS BY TYPE OF DEBT INSTRUMENT (AGGREGATE \$ AMOUNT ISSUED AND NUMBER ISSUES <sup>1</sup> )							
SUBR	SPECIAL ASSESSMENT BONDS	TAX ALLOCATION <u>BONDS</u>	OTHER BONDS	CERTIFICATES OF PARTICIPATION AND LEASES	OTHER			
Imperial County								
Imperial				19,070,000	2			
Imperial County (CSCDA)								
Imperial County Board of Education (CSCRPA)								
Imperial Irrigation District			75,000,000	1				
Imperial Valley Community College District (CCCFA)								
San Pasqual Valley Unified School District (CSCRPA) Westmorland Redevelopment Agency								
Westmorland Union Blementary School District								
Westmorland Union Elementary School District (CSCRPA)								
Total, Imperial County			75,000,000	1 20,469,780	3			
Inyo County								
Big Pine Unified School District (CSCRPA)								
Bishop Joint Union High School District (CSCRPA)								
Bishop Union Elementary School District (CSCRPA)								
Death Valley Unified School District (CSCRPA)								
Inyo County Board of Education (CSCRPA)								
Lone Pine Unified School District (CSCRPA)								
Owens Valley Unified School District (CSCRPA)								
Total, Inyo County								
Kern County								
Arvin Union Elementary School District (CSCRPA)								
Bakersfield	2,460,000	1						
Bakersfield City School District								
Beardsley Elementary School District								
Buttonwillow Union Elementary (CSCRPA)								



ISSUER	NOTES/ COMMERCIAL <u>PAPER</u>		GENERAL OBLIGATION BONDS		LES/LTD TAX DBLIGATION BONDS	PUBLIC LEASE/ ENTERPRISE/ REVENUE BONDS	CONDUIT REVENUE BONDS
Kern County							
Delano Joint Union High School District (CSCRPA)	1,815,000	1					
Delano Union Elementary School District			4,500,000	1			
Delano Union Elementary School District (CSCRPA)	3,750,000	1					
Edison Elementary School District (CSCRPA)	750,000	1					
Elk Hills Elementary School District (CSCRPA)	150,000	1					
Fruitvale School District			14,245,000	2			
Golden Empire Schools Financing Authority						51,600,000	1
Kern Community College District (CCCFA)	8,585,000	1					
Kern County	60,000,000	1					
Kern County Board of Education (CSCRPA)	10,885,000	1					
Kern High School District	21,000,000	1					
Kernville Union Elementary School District (CSCRPA)	1,260,000	1					
Lakeside Joint School District (CSCRPA)	300,000	1					
Lakeside Union Elementary School District (CSCRPA)	645,000	1					
Lamont School District (CSCRPA)	2,670,000	1					
Lost Hills Union Elementary (CSCRPA)	500,000	1					
Lost Hills Union School District			3,425,000	1			
McFarland							
Mojave Unified School District (CSCRPA)	2,500,000	1					
RNR School Financing Authority CFD No 92-1					6,165,000	1	
Rio Bravo-Greeley Union Elementary (CSCRPA)	1,200,000	1					
Southern Kern Unified School District (CSCRPA)	2,200,000	1					
Standard School District (CSCRPA)	1,395,000	1					
Taft City Elementary School District			11,499,922	1			
Tehachapi Unified School District			6,000,000	1			
Tehachapi Unified School District (CSCRPA)	4,000,000	1					
Vineland Elementary School District (CSCRPA)	400,000	1					

CALEFORNIA DEBT AND INVESTMENT ADVISORY COMMISSION	TABLE 10 SUMMARY OF 2001 LOCAL DEBT FINANCINGS BY TYPE OF DEBT INSTRUMENT (AGGREGATE \$ AMOUNT ISSUED AND NUMBER ISSUES <sup>1</sup> )							
LSSUER	SPECIAL ASSESSMENT <u>BONDS</u>	TAX ALLOCATION BONDS	OTHER BONDS	CERTIFICATES OF PARTICIPATION AND LEASES	OTHER			
Kern County								
Delano Joint Union High School District (CSCRPA) Delano Union Elementary School District								
Delano Union Elementary School District (CSCRPA) Edison Elementary School District (CSCRPA)								
Elk Hills Elementary School District (CSCRPA)								
Fruitvale School District					•			
Golden Empire Schools Financing Authority								
Kern Community College District (CCCFA)								
Kern County	237,550	1		14,165,000	1			
Kern County Board of Education (CSCRPA)								
Kern High School District								
Kernville Union Elementary School District (CSCRPA) Lakeside Joint School District (CSCRPA)								
Lakeside Union Elementary School District (CSCRPA) Lamont School District (CSCRPA)								
Lost Hills Union Elementary (CSCRPA)								
Lost Hills Union School District								
McFarland				1,370,000	1			
Mojave Unified School District (CSCRPA)								
RNR School Financing Authority CFD No 92-1								
Rio Bravo-Greeley Union Elementary (CSCRPA)								
Southern Kern Unified School District (CSCRPA)								
Standard School District (CSCRPA)								
Taft City Elementary School District								
Tehachapi Unified School District								
Tehachapi Unified School District (CSCRPA)								



ISSUER	NOTES/ COMMERCIAL <u>PAPER</u>		GENERAL OBLIGATION BONDS	£	SALES/LTD TAX OBLIGATION BONDS		PUBLIC LEASE/ ENTERPRISE/ REVENUE BONDS	·	CONDUIT REVENUE BONDS
Kern County						-			<u> </u>
Wasco Union School District			3,914,215	1					
West Kern Community College District (CCCFA)	1,260,000	1		_					
West Kern Water District									
Total, Kern County	126,415,000	22	70,087,977	10	6,165,000	1	51,600,000	1	
Kings County									
Central Union Elementary School District (CSCRPA)	1,955,000	1							
Corcoran Unified School District (CSCRPA)	1,125,000	1							
Delta View Joint Union Elementary School District (CSCRPA) Hanford	50,000	1							
Hanford Blementary School District (CSCRPA)	2,780,000	1							
Hanford Joint Union High School District (CSCRPA)	3,800,000	1							
Island Union School District (CSCRPA)	70,000	1							
Kings County Board of Education (CSCRPA)	3,500,000	1							
Kings County Housing Authority									15,710,000
Kings River-Hardwick Union Blementary School District (CSCRPA)	380,000	1							
Lemoore Financing Authority							6,600,000	1	
Lemoore Union Elementary School District (CSCRPA) Lemoore Union High School District	1,490,000	1							
Lemoore Union High School District (CSCRPA)	2,250,000	-							
Pioneer Union School District (CSCRPA)	120,000	1 1							
Reef-Sunset Unified School District	120,000	-					700,000	1	
Reef-Sunset Unified School District (CSCRPA)	1,815,000	1					,,	-	
Total, Kings County	19,335,000	12					7,300,000	2	15,710,000
Lake County								_	
Clearlake (CSCDA)		_							
Clearlake (CSCDA) Clearlake Public Financing Authority	910,000	1					C 075 000	4	
clearlane rubile financing Authority							6,825,000	1	

CALIFORNIA
DEBT AND
NVESTMENT
Аругари
COMMISSION

ISSUER	SPECIAL ASSESSMENT <u>BONDS</u>	TAX ALLOCATION BONDS	OTHER BONDS	CERTIFICATES OF PARTICIPATION AND LEASES	OTHER
Kern County					
Wasco Union School District					
West Kern Community College District (CCCFA)					
West Kern Water District				17,820,000	1
Total, Kern County	2,697,550	2		33,355,000	3
Kings County					
Central Union Elementary School District (CSCRPA)					
Corcoran Unified School District (CSCRPA)					
Delta View Joint Union Elementary School District (CSCRPA) Hanford				3,175,000	1
Hanford Elementary School District (CSCRPA)				5,2,5,000	-
Hanford Joint Union High School District (CSCRPA)					
Island Union School District (CSCRPA)					
Kings County Board of Education (CSCRPA)					
Kings County Housing Authority					
Kings River-Hardwick Union Elementary School District (CSCRPA)					
Lemoore Financing Authority					
Lemoore Union Blementary School District (CSCRPA)					
Lemoore Union High School District				4,010,000	1
Lemoore Union High School District (CSCRPA)					
Pioneer Union School District (CSCRPA)					
Reef-Sunset Unified School District					
Reef-Sunset Unified School District (CSCRPA)					
Total, Kings County				7,185,000	2
Lake County					
Clearlake (CSCDA)					
Clearlake Public Financing Authority					



D

	NOTES/ COMMERCIAL		GENERAL OBLIGATION	SALES/LTD TAX OBLIGATION	PUBLIC LEASE/ ENTERPRISE/ REVENUE BONDS	CONDUIT
ISSUER	PAPER		BONDS	BONDS	REVENCE BONDS	REVENUE BONDS
Lake County						
Kelseyville Unified School District (CSCRPA)	2,320,000	1				
Konocti County Water District	2,000,000	1				
Konocti Unified School District (CSCRPA)	3,860,000	1				
Lake County (CSCDA)	4,880,000	1				
Lake County Board of Education (CSCRPA)	2,715,000	1				
Lakeport Unified School District (CSCRPA)	1,895,000	1				
Lucerne Elementary School District (CSCRPA)	285,000	1				
Middletown Unified School District (CSCRPA)	1,845,000	1				
Upper Lake Union Elementary School District (CSCRPA)	300,000	1				
Upper Lake Union High School District (CSCRPA)	750,000	1				
Total, Lake County	21,760,000	11			6,825,000	1
Lassen County						
Lassen County (CSCDA)	975,000	1		*		
Lassen Union High School District (CSCRPA)	1,475,000	1				
Susanville						
Total, Lassen County	2,450,000	2				
Los Angeles County						
ABC Unified School District	10,000,000	1	14,000,042	1		
Acton-Agua Dulce Unified School District (LACS)	1,250,000	1				
Alhambra City High School District (LACS)	5,000,000	1				
Alhambra City School District (LACS)	5,000,000	1				
Arcadia			8,000,000	1		
Arcadia Redevelopment Agency						
Arcadia Unified School District (LACS)	4,800,000	1				
Azusa Unified School District						
Azusa Unified School District (CSCRPA)	5,000,000	1				
Baldwin Park						

CALIFORNIA Debit and NVESTMENT Advisory Commission		ARY OF 2001 BY TYPE OF	TABLE 10 1 LOCAL DEBT FINANCINGS OF DEBT INSTRUMENT T ISSUED AND NUMBER ISSUES <sup>1</sup> )						
ISSUER	SPRCIAL ASSESSMENT BONDS	TAX ALLOCATION BONDS	OTHER BONDS	CERTIFICATES OF PARTICIPATION • <u>AND LEASES</u>	OTHER				
Lake County									
Kelseyville Unified School District (CSCRPA)									
Konocti County Water District									
Konocti Unified School District (CSCRPA)									
Lake County (CSCDA)									
Lake County Board of Education (CSCRPA)									
Lakeport Unified School District (CSCRPA)									
Lucerne Elementary School District (CSCRPA)	•								
Middletown Unified School District (CSCRPA)									
Upper Lake Union Elementary School District (CSCRPA) Upper Lake Union High School District (CSCRPA)									
Total, Lake County									
-									
Lassen County									
Lassen County (CSCDA)									
Lassen Union High School District (CSCRPA) Susanville					<b>,</b>				
				22,250,000					
Total, Lassen County				22,250,000	3				
Los Angeles County									
ABC Unified School District									
Acton-Agua Dulce Unified School District (LACS)									
Alhambra City High School District (LACS)									
Alhambra City School District (LACS)									
Arcadia									
Arcadia Redevelopment Agency		20,895,000	2						
Arcadia Unified School District (LACS)									
Azusa Unified School District	~			4,400,000	1				
Azusa Unified School District (CSCRPA)									
Baldwin Park	215,458	2		1,000,000	1				



ISSUER	NOTES/ Commercial <u>Paper</u>		GENERAL OBLIGATION BONDS	OBLI	LTD TAX GATION ONDS	PUBLIC LEASE/ ENTERPRISE/ REVENUE BONDS		CONDUIT REVENUE BONDS
				_				<u></u>
Los Angeles County								
Baldwin Park Unified School District	•		9,120,000	1				
Baldwin Park/Monrovia School Facilities Grant Financing Authority						12,000,000	1	
Bell (CSCDA)	1,070,000	1						
Bellflower Unified School District (CSCRPA)	3,600,000	1						
Beverly Hills Public Financing Authority						10,680,000	1	
Beverly Hills Unified School District			13,600,000	1				
Bonita Unified School District (LACS)	5,000,000	1						
Burbank						54,745,000	1	
Burbank Unified School District (LACS)	7,000,000	1						
Calabasas CFD No 2001-1				28	,645,000	1		
California State Los Angeles University Auxiliary Services Inc. Carson						30,405,000	1	
Carson Redevelopment Agency								
Castaic Lake Water Agency								
Centinela Valley Union High School District			30,105,000	2				
Cerritos Community College District (CCCFA)	4,880,000	1						
Charter Oak Unified School District			2,000,000	1				
Charter Oak Unified School District (LACS)	2,700,000	1						
Citrus Community College District (LACS)	5,000,000	1						
Claremont Redevelopment Agency								
Claremont Unified School District								
Claremont Unified School District (CSCRPA)	5,660,000	1						
Culver City Unified School District (CSCRPA)	5,000,000	1						
Downey Unified School District			9,500,000	1				
Downey Unified School District (CSCRPA)	495,000	1						
Duarte	·							
Duarte Unified School District			5,807,604	1				
Duarte Unified School District (CSCRPA)	3,950,000	1						

CALLFORMA Debt and Investment Advisory Commission		TABLE 10 SUMMARY OF 2001 LOCAL DEBT FINANCINGS BY TYPE OF DEBT INSTRUMENT (AGGREGATE \$ AMOUNT ISSUED AND NUMBER ISSUES <sup>1</sup> )							
ISSUER	SPECIAL ASSESSMENT BONDS	TAX ALLOCATION BONDS	OTHER BONDS	CERTIFICATES OF PARTICIPATION AND LEASES		OTHER			
Los Angeles County									
Baldwin Park Unified School District									
Baldwin Fark/Monrovia School Facilities Grant Financing Authority Bell (CSCDA)									
Bellflower Unified School District (CSCRPA)									
Beverly Hills Public Financing Authority									
Beverly Hills Unified School District									
Bonita Unified School District (LACS)									
Burbank									
Burbank Unified School District (LACS)									
Calabasas CFD No 2001-1									
California State Los Angeles University Auxiliary Services Inc. Carson	32,195,000	1							
Carson Redevelopment Agency		28,625,000	1						
Castaic Lake Water Agency				80,000,000	1				
Centinela Valley Union High School District			-						
Cerritos Community College District (CCCFA)									
Charter Oak Unified School District									
Charter Oak Unified School District (LACS)									
Citrus Community College District (LACS)									
Claremont Redevelopment Agency		8,610,000	1						
Claremont Unified School District				13,000,000	1				
Claremont Unified School District (CSCRPA)									
Culver City Unified School District (CSCRPA)									
Downey Unified School District									
Downey Unified School District (CSCRPA)									
Duarte				6,000,000	2				
Duarte Unified School District									
Duarte Unified School District (CSCRPA)									



ISSUBR	NOTES/ COMMERCIAL PAPER		GENERAL OBLIGATION BONDS	SALES/LTD TAX OBLIGATION BONDS	PUBLIC LEASE/ ENTERPRISE/ REVENUE BONDS	CONDUIT REVENUE BONDS
						ABTANCA DONDD
Los Angeles County						
Bastside Union School District						
Eastside Union School District (CSCRPA)	690,000	1				
El Camino Community College District (CCCFA)	3,695,000	1				
El Monte						
El Monte City School District (LACS)	4,000,000	1				
El Monte Union High School District (LACS)	5,000,000	1				
El Monte Water Authority	5,380,000	1				
Bl Segundo Unified School District			21,001,650	1		4
El Segundo Unified School District (LACS)	3,500,000	1				
Gardena	4,600,000	1				
Garvey Elementary School District			7,999,903	1		
Garvey Elementary School District (CSCRPA)	2,000,000	1				
Glendale Community College District (LACS)	4,000,000	1				
Glendale Unified School District		•	40,000,000	1		
Hawthorne Community Redevelopment Agency						
Hawthorne Elementary School District (LACS)	3,500,000	1				
Industry			61,935,000	1		
Irwindale						
Keppel Union School District CFD No 91-1				3,935,000	1	
La Canada Unified School District (LACS)	3,000,000	1				
La Mirada Redevelopment Agency						
Lancaster						11,700,000
Lancaster Rlementary School District			11,500,262	1		
Lancaster Elementary School District (CSCRPA)	7,720,000	1				
Lancaster Redevelopment Agency						21,530,000
Las Virgenes Unified School District			18,492,813	1		• • • • • • • •
Las Virgenes Unified School District (CSCRPA)	4,455,000	1				
Lawndale Elementary School District						
Lawndale Elementary School District (CSCRPA)	3,720,000	1				
-						

CALEORINIA Debt and Minestment Advisory Commission	TABLE 10 SUMMARY OF 2001 LOCAL DEBT FINANCINGS BY TYPE OF DEBT INSTRUMENT (AGGREGATE \$ AMOUNT ISSUED AND NUMBER ISSUES <sup>1</sup> )								
ISSUER	SPECIAL Assessment <u>Bonds</u>	TAX ALLOCATION BONDS	OTHER BONDS	CERTIFICATES OF PARTICIPATION AND LEASES		OTHE			
Los Angeles County									
Eastside Union School District				3,500,000	1				
Bastside Union School District (CSCRPA)				-					
Bl Camino Community College District (CCCFA)									
El Monte				52,760,000	1				
Bl Monte City School District (LACS)									
El Monte Union High School District (LACS)									
El Monte Water Authority									
El Segundo Unified School District				4,785,000	1				
El Segundo Unified School District (LACS)									
Gardena									
Garvey Elementary School District									
Garvey Elementary School District (CSCRPA)									
Glendale Community College District (LACS)									
Glendale Unified School District									
Hawthorne Community Redevelopment Agency		4,535,000	1						
Hawthorne Elementary School District (LACS)									
Industry									
Irwindale				8,820,000	1				
Reppel Union School District CFD No 91-1									
La Canada Unified School District (LACS)									
La Mirada Redevelopment Agency		17,310,000	1						
Lancaster									
Lancaster Elementary School District				-					
Lancaster Blementary School District (CSCRPA)									
Lancaster Redevelopment Agency									
Las Virgenes Unified School District									
Las Virgenes Unified School District (CSCRPA)									
Lawndale Blementary School District				13,500,000	1				
Lawndale Elementary School District (CSCRPA)									



ISSUER	NOTES/ COMMERCIAL PAPER		GENERAL OBLIGATION BONDS	S	ALES/LTD TAX OBLIGATION BONDS		PUBLIC LEASE/ ENTERPRISE/ REVENUE BONDS		CONDUIT REVENUE BONDS	
Los Angeles County										
Lennox Elementary School District (CSCRPA)	5,600,000	1								
Little Lake City School District (LACS)	1,000,000	1								
Long Beach	13,500,000	1								
Long Beach Bond Finance Authority							141,020,000	2		
Long Beach Community College District										
Long Beach Community College District (LACS)	5,000,000	1								
Long Beach Unified School District			60,000,000	1					•	
Los Angeles	297,100,000	1	201,290,000	1			395,240,000	5	147,140,000	16
Los Angeles Co Schools Regionalized Business Services Corporation										
Los Angeles Community College District			525,000,000	1						_
Los Angeles Community Redevelopment Agency									18,044,838	2
Los Angeles County	600,000,000	1								
Los Angeles County CFD No 3					16,215,000	2				
Los Angeles County Capital Asset Leasing Corp							30,020,000	1		_
Los Angeles County Housing Authority									75,150,000	5
Los Angeles County Metropolitan Transportation Authority					246,900,000	2		10		
Los Angeles Department of Water and Power							2,634,098,000	10		
Los Angeles Harbor Department	375,000,000	1					164,625,000	3		-
Los Angeles Industrial Development Authority									8,300,000	3
Los Angeles Unified School District	415,000,000	1								
Los Nietos Elementary School District (CSCRPA)	2,155,000	1								
Manhattan Beach Unified School District			26,662,598	2						
Manhattan Beach Unified School District (LACS)	3,500,000	1								
Maywood (CSCDA)	975,000	1								
Monrovia Redevelopment Agency	. 8,600,000	1								
Montebello	4,500,000	1								
Montebello Public Financing Authority							15,830,000	1		
Montebello Unified School District			15,782,827	1						

CALEGORNIA Debt and Investment Advisory Commission	TABLE 10 SUMMARY OF 2001 LOCAL DEBT FINANCINGS BY TYPE OF DEBT INSTRUMENT (AGGREGATE \$ AMOUNT ISSUED AND NUMBER ISSUES <sup>1</sup> )								
ISSUER	SPECIAL ASSESSMENT <u>BONDS</u>	ALLO	TAX DCATION ONDS	OTHER BONDS	CERTIFICATES OF PARTICIPATION AND LEASES		OTHER		
Los Angeles County									
Lennox Elementary School District (CSCRPA)									
Little Lake City School District (LACS)									
Long Beach									
Long Beach Bond Finance Authority									
Long Beach Community College District					34,300,000	1			
Long Beach Community College District (LACS)									
Long Beach Unified School District					74,010,000	1			
Los Angeles	10,305,000	1			13,435,000	2			
Los Angeles Co Schools Regionalized Business Services Corporation Los Angeles Community College District					13,240,000 27,785,000				
Los Angeles Community Redevelopment Agency		4,	000,000	2					
Los Angeles County									
Los Angeles County CFD No 3									
Los Angeles County Capital Asset Leasing Corp									
Los Angeles County Housing Authority									
Los Angeles County Metropolitan Transportation Authority	49,170,000	2							
Los Angeles Department of Water and Power									
Los Angeles Harbor Department									
Los Angeles Industrial Development Authority					222 222 222	4			
Los Angeles Unified School District					220,370,000	7			
Los Nietos Elementary School District (CSCRPA)					12 020 000	1			
Manhattan Beach Unified School District					12,020,000	-			
Manhattan Beach Unified School District (LACS)									
Naywood (CSCDA)									
Monrovia Redevelopment Agency					8,750,000	1			
Montebello					8,750,000	-			
Montebello Public Financing Authority Montebello Unified School District									




	NOTES/ COMMERCIAL PAPER		GENERAL OBLIGATION BONDS	SALES/LTD TAX OBLIGATION BONDS	PUBLIC LEASE/ ENTERPRISE/ REVENUE BONDS		CONDUIT REVENUE BONDS
ISSUER							
Los Angeles County							
Mt San Antonio Community College District (LACS)	5,000,000	1					
Newhall Elementary School District (CSCRPA)	5,000,000	1					
Norwalk Community Facilities Financing Authority					12,795,000	1	
Pacific Housing and Finance Agency							
Palmdale (CSCDA)	1,155,000	1					5,200,000
Palmdale Community Redevelopment Agency							5,200,000
Palmdale School District (LACS)	7,000,000	1					
Palos Verdes Estates (CSCDA)	1,265,000	1					
Palos Verdes Peninsula Unified School District (LACS)	5,000,000	1					
Paramount Unified School District			5,000,720	1			
Paramount Unified School District (LACS)	10,500,000	1					
Pasadena	10,000,000	1					
Pasadena Unified School District			70,000,000	1			
Pasadena Unified School District (LACS)	8,000,000	1					
Pico Rivera Redevelopment Agency							
Pico Rivera Water Authority					40,710,000	1	
Pomona Public Financing Authority					39,165,000	1	
Pomona Valley Educational Joint Powers Authority					11,225,000	1	
Redondo Beach (CSCDA)	3,905,000	1					
Redondo Beach Public Financing Authority							
Redondo Beach Unified School District			12,000,000	1			
Redondo Beach Unified School District (LACS)	3,000,000	1					
Regional Airports Improvement Corporation							83,715,000
Rio Hondo Community College District (LACS)	3,000,000	1					
Rosemead Elementary School District			8,000,000	1			
Rowland Unified School District (CSCRPA)	5,600,000	1					
San Gabriel Unified School District (LACS)	3,500,000	1					
			•				

Caledria Debt and Nvestment Advisory Commission	TABLE 10 SUMMARY OF 2001 LOCAL DEBT FINANCINGS BY TYPE OF DEBT INSTRUMENT (AGGREGATE \$ AMOUNT ISSUED AND NUMBER ISSUES <sup>1</sup> )								
ISSUER	SPECIAL ASSESSMENT <u>BONDS</u>	TAX ALLOCATION BONDS	OTHER BONDS	CERTIFICATES OF PARTICIPATION AND LEASES	OTHER				
Los Angeles County									
Mt San Antonio Community College District (LACS) Newhall Elementary School District (CSCRPA)									
Norwalk Community Facilities Financing Authority Pacific Housing and Finance Agency				22,295,000	2				
Palmdale (CSCDA)									
Palmdale Community Redevelopment Agency									
Palmdale School District (LACS)									
Palos Verdes Estates (CSCDA)									
Palos Verdes Peninsula Unified School District (LACS)									
Paramount Unified School District				26,000,000	1				
Paramount Unified School District (LACS)									
Pasadena				21,210,000	1				
Pasadena Unified School District									
Pasadena Unified School District (LACS)									
Pico Rivera Redevelopment Agency		40,710,000	1						
Pico Rivera Water Authority									
Pomona Public Financing Authority Pomona Valley Educational Joint Powers Authority Redondo Beach (CSCDA)									
Redondo Beach Public Financing Authority		2,965,000	1						
Redondo Beach Fibile Financing Authority Redondo Beach Unified School District		2,503,000	-						
Redondo Beach Unified School District (LACS)									
Regional Airports Improvement Corporation									
Rio Hondo Community College District (LACS)									
Rosemead Elementary School District									
Rowland Unified School District (CSCRPA)									
San Gabriel Unified School District (LACS)									



	NOTES/ COMMERCIAL PAPER		GENERAL OBLIGATION BONDS	SALES/LTD TAX OBLIGATION BONDS	PUBLIC LEASE/ ENTERPRISE/ REVENUE BONDS		DUIT B BONDS
ISSUER							
Los Angeles County							
San Gabriel Valley Council of Governments	30,000,000	1					
San Marino Unified School District			6,535,000	1			
San Marino Unified School District (CSCRPA)	3,360,000	1					
Santa Clarita							
Santa Clarita Community College District							
Santa Fe Springs							
Santa Fe Springs Community Development Commission							
Santa Monica Community College District		_					
Santa Monica Community College District (LACS)	5,000,000	1		_	•		
Santa Monica-Malibu Unified School District			3,995,000	1			
Santa Monica-Malibu Unified School District (LACS)	5,000,000	1					
Saugus Union Elementary School District (CSCRPA)	5,000,000	1					
Signal Hill Redevelopment Agency					0 540 000	3	
South Bay Regional Public Communications Authority South Gate					9,540,000	2	
South Gate Utility Authority					30,965,451	1	
South Pasadena Unified School District			2,200,890	1			
South Pasadena Unified School District (CSCRPA)	3,865,000	1					
Southern California Public Power Authority					104,480,000	2	
Southgate (CSCDA)	1,050,000	1					
Southgate Park and Recreation District (CSCDA)	1,025,000	1					
Sulphur Springs Union Elementary School District (CSCRPA)	3,910,000	1					
Temple City Unified School District			5,406,501	1			
Temple City Unified School District (CSCRPA)	3,960,000	1					
Torrance						65	,000,000
Torrance Redevelopment Agency							



ISSUER	SPECIAL ASSESSMENT <u>BONDS</u>		TAX ALLOCATION BONDS		OTHER BONDS	CERTIFICATES OF PARTICIPATION <u>AND LEASES</u>		OTHER
Los Angeles County								
San Gabriel Valley Council of Governments		•						
San Marino Unified School District								
San Marino Unified School District (CSCRPA)								
Santa Clarita						3,200,000	1	
Santa Clarita Community College District						3,805,000	1	
Santa Fe Springs	2,315,000	1						
Santa Fe Springs Community Development Commission			28,845,000	1				
Santa Monica Community College District						36,995,000	1	
Santa Monica Community College District (LACS)								
Santa Monica-Malibu Unified School District						19,961,501	2	
Santa Monica-Malibu Unified School District (LACS)								
Saugus Union Blementary School District (CSCRPA)								
Signal Hill Redevelopment Agency			13,880,000	1				
South Bay Regional Public Communications Authority							_	
South Gate						11,145,000	2	
South Gate Utility Authority								
South Pasadena Unified School District								
South Pasadena Unified School District (CSCRPA)								
Southern California Public Power Authority								
Southgate (CSCDA)								
Southgate Park and Recreation District (CSCDA)								
Sulphur Springs Union Elementary School District (CSCRPA)								
Temple City Unified School District								
Temple City Unified School District (CSCRPA)								•
Torrance								
Torrance Redevelopment Agency			2,470,143	1				



8

	NOTES/ COMMERCIAL PAPER		GENERAL OBLIGATION BONDS	<b>S</b>	ALES/LTD TAX OBLIGATION BONDS	PUBLIC LEASE/ ENTERPRISE/ REVENUE BONDS	CONDUIT REVENUE BONDS
ISSUER							
Los Angeles County							
Torrance Unified School District			12,499,152	1			
Torrance Unified School District (CSCRPA)	10,885,000	1					
Walnut Valley Unified School District			7,000,000	1			
Walnut Valley Unified School District (CSCRPA)	2,500,000	1					
West Covina Redevelopment Agency							
West Covina Unified School District			30,410,000	2			
Westside Union School District			3,800,718	1			
Westside Union School District (LACS)	3,500,000	1					
Whittier City School District			5,000,000	1			
Whittier City School District (LACS)	3,000,000	1					
Whittier Union High School District			20,000,000	1			
William S Hart Union High School District (CSCRPA)	6,000,000	1					
Wilsona School District (CSCRPA)	1,880,000	1					
Wiseburn Elementary School District			11,181,598	1			
Wiseburn Elementary School District (CSCRPA)	2,045,000	1					
Total, Los Angeles County	2,026,500,000	75	1,284,827,278	37	295,695,000	6 3,737,543,451	36 435,779,838 34
Madera County							
Alview-Dairyland Union Elementary School District (CSCRPA)	260,000	1					
Bass Lake Joint Union Elementary School District							
Bass Lake Joint Union School District (CSCRPA)	1,665,000	1					
Chawanakee Joint Elementary School District (CSCRPA)	915,000	1					_
Chowchilla						268,325	1
Chowchilla Union High School District (CSCRPA)	1,150,000	1					
Coarsegold Union School District (CSCRPA)	1,000,000	1					
Golden Valley Unified School District			3,720,690	1			
Golden Valley Unified School District (CSCRPA)	275,000	1					
Madera County Board of Education (CSCRPA)	3,200,000	1					



•

 $\bullet$ 

ISSUER	SPECIAL ASSESSMENT BONDS	TAX ALLOCATION <u>BONDS</u>	OTHER BONDS	CERTIFICATES OF PARTICIPATION AND LEASES	OTHER
Los Angeles County					
Torrance Unified School District					
Torrance Unified School District (CSCRPA)					
Walnut Valley Unified School District					
Walnut Valley Unified School District (CSCRPA)					
West Covina Redevelopment Agency		11,275,000	1		
West Covina Unified School District					
Westside Union School District					
Westside Union School District (LACS)					
Whittier City School District					
Whittier City School District (LACS)					
Whittier Union High School District					
William S Hart Union High School District (CSCRPA)					
Wilsona School District (CSCRPA)					
Wiseburn Elementary School District					
Wiseburn Blementary School District (CSCRPA)					
Total, Los Angeles County	94,200,458	7 184,120,143	14	736,286,501 34	
Madera County					
Alview-Dairyland Union Elementary School District (CSCRPA)					
Bass Lake Joint Union Elementary School District				40,850 1	
Bass Lake Joint Union School District (CSCRPA)					
Chawanakee Joint Elementary School District (CSCRPA)					
Chowchilla				1,114,558 1	
Chowchilla Union High School District (CSCRPA)					
Coarsegold Union School District (CSCRPA)					
Golden Valley Unified School District				6,000,000 1	
Golden Valley Unified School District (CSCRPA)					
Madera County Board of Education (CSCRPA)					




ISSUER	NOTES/ COMMERCIAL PAPER		GENERAL OBLIGATION BONDS	SALES/LTD TAX OBLIGATION BONDS	PUBLIC LEASE/ ENTERPRISE/ <u>REVENUE BONDS</u>	CONDUIT REVENUE BONDS
Madera County						,
Madera Unified School District (CSCRPA)	4,920,000	1				
Yosemite Community College District (CCCFA)	4,880,000	1				
Yosemite Union High School District (CSCRPA)	2,100,000	1				-
Total, Madera County	20,365,000	10	3,720,690	1	268,325	1
Marin County						
Dixie Elementary School District (CSCRPA)	3,500,000	1				
Fairfax (CSCDA)	1,175,000	1				
Kentfield Elementary School District (CSCRPA)	2,500,000	1				
Lagunitas Elementary School District (CSCRPA)	895,000	1				
Marin Community College District (CCCFA)	7,915,000	1				
Marin County	18,500,000	1				
Novato (CSCDA)	4,600,000	1				
Novato Unified School District (CSCRPA)	13,850,000	1				
Reed Union Elementary School District (CSCRPA)	2,370,000	1				-
Ross Valley School District			9,999,424	1		
San Anselmo (CSCDA)	925,000	1				
San Rafael City Elementary School District (CSCRPA)	5,000,000	1				
San Rafael City High School District (CSCRPA)	5,000,000	1				
San Rafael Redevelopment Agency						9,150,000
San Rafael Sanitation District						
Sausalito (CSCDA)	1,125,000	1				
Shoreline Unified School District			3,370,000	1		
Shoreline Unified School District (CSCRPA)	2,000,000	1				
Tamalpais Union High School District			20,820,000	1		
Tamalpais Union High School District (CSCRPA)	4,950,000	1				
Tiburon						
Total, Marin County	74,305,000	15	34,189,424	3		9,150,000

CALEFORNIA DEBT AND NVESTMENT Advisory Commission	TABLE 10 SUMMARY OF 2001 LOCAL DEBT FINANCINGS BY TYPE OF DEBT INSTRUMENT (AGGREGATE \$ AMOUNT ISSUED AND NUMBER ISSUES <sup>1</sup> )								
LSSUER	SPECIAL ASSESSMENT <u>BONDS</u>	TAX ALLOCATION BONDS	OTHER BONDS	CERTIFICATES OF PARTICIPATION AND LEASES	OTHER				
Madera County									
Madera Unified School District (CSCRPA)									
Tosemite Community College District (CCCFA)									
Yosemite Union High School District (CSCRPA)									
Total, Madera County				7,155,408	3				
Marin County									
Dixie Elementary School District (CSCRPA)									
Fairfax (CSCDA)									
Kentfield Blementary School District (CSCRPA)									
Lagunitas Elementary School District (CSCRPA)									
Marin Community College District (CCCFA)									
Marin County				14,100,000	1				
Novato (CSCDA)									
Novato Unified School District (CSCRPA)									
Reed Union Elementary School District (CSCRPA)									
Ross Valley School District									
San Anselmo (CSCDA)									
San Rafael City Blementary School District (CSCRPA)									
San Rafael City High School District (CSCRPA)									
San Rafael Redevelopment Agency				,					
San Rafael Sanitation District				4,710,000	Ŧ				
Sausalito (CSCDA)									
Shoreline Unified School District									
Shoreline Unified School District (CSCRPA)									
Tamalpais Union High School District Tamalpais Union High School District (CSCRPA)									
	1,465,500	1							
Tiburon	T'402'200	±							



ISSUER	NOTES/ Commercial <u>Paper</u>		GENERAL OBLIGATION BONDS	SALES/LTD TAX OBLIGATION <u>BONDS</u>	PUBLIC LEASE/ ENTERPRISE/ REVENUE BONDS	CONDUIT <u>REVENUE BONDS</u>
— Mariposa County						
Mariposa County Unified School District (CSCRPA)	4,500,000	1				
Total, Mariposa County	4,500,000	1				
Mendocino County						
Anderson Valley Unified School District (CSCRPA)	415,000	1				
Arena Union Elementary School District (CSCRPA)	700,000	1				
Fort Bragg Unified School District (CSCRPA)	3,000,000	1				
Laytonville Unified School District (CSCRPA)	920,000	1				
Leggett Valley Unified School District (CSCRPA)	325,000	1				
Mendocino Coast Health Care District			5,499,638	2		
Mendocino County						
Mendocino County (CSCDA)	20,920,000	1				
Mendocino County Board of Education (CSCRPA)	3,655,000	1				
Mendocino Unified School District (CSCRPA)	1,800,000	1				
Mendocino-Lake Community College District (CCCFA)	2,115,000	1				
Point Arena Joint Union High School District (CSCRPA)	700,000	1				
Potter Valley Unified School District (CSCRPA)	375,000	1				
Round Valley Unified School District (CSCRPA)	600,000	1				
Ukiah Unified School District			5,999,085	1		
Ukiah Unified School District (CSCRPA)	4,000,000	1				
Willits Unified School District						
Willits Unified School District (CSCRPA)	3,225,000	1				
Total, Mendocino County	42,750,000	14	11,498,723	3		
Merced County						
Ballico-Cressey Elementary School District (CSCRPA) Gustine Unified School District	400,000	1				



•

•

0

•

ISSUER	SPECIAL ASSESSMENT <u>BONDS</u>	TAX ALLOCATION BONDS	OTHER BONDS	CERTIFICATES OF PARTICIPATION AND LEASES	OTHER
Mariposa County					
Mariposa County Unified School District (CSCRPA)					
Total, Mariposa County					
Mendocino County					
Anderson Valley Unified School District (CSCRPA)					
Arena Union Elementary School District (CSCRPA)					
Fort Bragg Unified School District (CSCRPA)					
Laytonville Unified School District (CSCRPA)					
Leggett Valley Unified School District (CSCRPA)					
Mendocino Coast Health Care District					
Mendocino County				7,965,000	1
Mendocino County (CSCDA)					
Mendocino County Board of Education (CSCRPA)					
Mendocino Unified School District (CSCRPA)					
Mendocino-Lake Community College District (CCCFA)					
Point Arena Joint Union High School District (CSCRPA)					
Potter Valley Unified School District (CSCRPA)					
Round Valley Unified School District (CSCRPA)					
Ukiah Unified School District					
Ukiah Unified School District (CSCRPA)					
Willits Unified School District				55,624	1
Willits Unified School District (CSCRPA)					
Total, Mendocino County				8,020,624	2
Merced County					
Ballico-Cressey Elementary School District (CSCRPA)					
Gustine Unified School District			1,610,000	1 6,200,000	1



Ð

	NOTES/ COMMERCIAL PAPER		GENERAL OBLIGATION BONDS	SALES/LTD TAX OBLIGATION BONDS	PUBLIC LEASE/ ENTERPRISE/ REVENUE BONDS	CONDUIT REVENUE BONDS
ISSUER			<u></u>			<u></u>
Merced County						
Hilmar Unified School District (CSCRPA)	1,000,000	1				
Le Grand Union Elementary School District (CSCRPA)	250,000	1				
Le Grand Union High School District (CSCRPA)	385,000	1				
Livingston						
Livingston Union School District						
Los Banos Redevelopment Agency						
Los Banos Unified School District						
Los Banos Unified School District (CSCRPA)	6,000,000	1				
McSwain Union Elementary School District (CSCRPA)	455,000	1				
Merced City School District (CSCRPA)	6,000,000	1				
Merced Community College District (CCCFA)	3,905,000	1				
Merced County					. ,	
Merced County Board of Education (CSCRPA)	5,500,000	1				
Merced Irrigation District					57,605,000	1
Merced Redevelopment Agency						
Merced River Union Elementary School District (CSCRPA)	95,000	1				
Merced Union High School District (CSCRPA)	5,000,000	1				
Planada Elementary School District (CSCRPA)	995,000	1				
Weaver Union Blementary School District (CSCRPA)	920,000	1				
Total, Merced County	30,905,000	13			57,605,000	1
Mono County						
Bastern Sierra Unified School District (CSCRPA)	1,750,000	1				
June Lake Fublic Financing Authority					1,560,000	1
June Lake Public Utility District						
Mammoth Unified School District			3,059,848	1		
Mammoth Unified School District (CSCRPA)	2,000,000	1				

Calfornia Debt and Myestikent Advisory Cokidssion	TABLE 10 SUMMARY OF 2001 LOCAL DEBT FINANCINGS BY TYPE OF DEBT INSTRUMENT (AGGREGATE \$ AMOUNT ISSUED AND NUMBER ISSUES <sup>1</sup> )												
ISSUER	SPECIAL ASSESSMENT <u>BONDS</u>		TAX ALLOCATION BONDS		OTHER BONDS	PA	TIFICATES OF ARTICIPATION AND LEASES	,					
Merced County													
Hilmar Unified School District (CSCRPA)													
Le Grand Union Elementary School District (CSCRPA)													
Le Grand Union High School District (CSCRPA)													
Livingston						_	6,938,000	:					
Livingston Union School District					1,080,000	1							
Los Banos Redevelopment Agency			9,540,000	1									
Los Banos Unified School District							1,620,000	3					
Los Banos Unified School District (CSCRPA)													
McSwain Union Blementary School District (CSCRPA) Merced City School District (CSCRPA)													
Merced Community College District (CCCFA)													
Nerced County							815,797	:					
Merced County Board of Education (CSCRPA)													
Merced Irrigation District							9,780,000	J					
Merced Redevelopment Agency			2,400,000	1									
Merced River Union Elementary School District (CSCRPA)													
Merced Union High School District (CSCRPA)													
Planada Elementary School District (CSCRPA)													
Weaver Union Elementary School District (CSCRPA)			11 040 000	2	2 600 000	2							
Total, Merced County			11,940,000	2	2,690,000	4	25,353,797						
Mono County													
Bastern Sierra Unified School District (CSCRPA)													
June Lake Public Financing Authority													
June Lake Public Utility District	927,925	1											
Mammoth Unified School District													
Manacht Maified Cabaal Distaict (CCCDD)													

Mammoth Unified School District (CSCRPA)

 OTHER



	NOTES/ COMMERCIAL		GENERAL OBLIGATION	SALES/LTD TAX OBLIGATION	PUBLIC LEASE/ ENTERPRISE/		CONDUIT
ISSUER	PAPER		BONDS	BONDS	REVENUE BONDS		REVENUE BONDS
Mono County							
Mono County							
Mono County Board of Education (CSCRPA)	575,000	1					
Total, Mono County	4,325,000	3	3,059,848	1	1,560,000	1	
Monterey County							
Alisal Union Elementary (CSCRPA)	5,000,000	1					
Carmel Unified School District (CSCRPA)	6,930,000	1					
Carmel Valley Fire Protection Distrist (CSCDA)	325,000	1					
Carmel-By-The-Sea							
Chualar Union Elementary School District			920,000	1			
Chualar Union Elementary School District (CSCRPA)	475,000	1					
Del Rey Oaks (CSCDA)	175,000	1					
Gonzales Unified School District (CSCRPA)	2,665,000	1					•
Greenfield Union Elementary School District							
Greenfield Union Elementary School District (CSCRPA)	2,330,000	1					
Hartnell Community College District (CSCRPA)	6,000,000	1					
King City Joint Union High School District							
King City Joint Union High School District (CSCRPA)	1,995,000	1					
King City Union Elementary School District							
King City Union Elementary School District (CSCRPA)	2,000,000	1					
Marina							
Monterey County							
Monterey County Board of Education (CSCRPA)	5,200,000	1					
Monterey Peninsula Community College District (CCCFA)	2,925,000	1					
Monterey Peninsula Unified School District (CSCRPA)	5,000,000	1					
North Monterey County Unified School District (CSCRPA)	5,000,000	1					

DEBT AND
NVESTMENT
ADVESORY

•

ISSUER	SPECIAL ASSESSMENT <u>BONDS</u>		TAX ALLOCATION <u>BONDS</u>	OTHER BONDS	CERTIFICATES OF PARTICIPATION AND LEASES		OTHER
Mono County							
Mono County					5,125,000	1	
Mono County Board of Education (CSCRPA)							
Total, Mono County	927,925	1			5,125,000	1	
Monterey County							
Alisal Union Elementary (CSCRPA)							
Carmel Unified School District (CSCRPA)							
Carmel Valley Fire Protection Distrist (CSCDA)							
Carmel-By-The-Sea					9,900,000	1	
Chualar Union Rlementary School District							
Chualar Union Elementary School District (CSCRPA)							
Del Rey Oaks (CSCDA)							
Gonzales Unified School District (CSCRPA)							
Greenfield Union Elementary School District					1,855,258	1	
Greenfield Union Elementary School District (CSCRPA)							
Hartnell Community College District (CSCRPA)							
King City Joint Union High School District					231,873	2	
King City Joint Union High School District (CSCRPA)							
King City Union Elementary School District					3,625,899	1	
King City Union Elementary School District (CSCRPA)							
Marina	1,718,000	1					
Monterey County					79,320,000	1	
Monterey County Board of Education (CSCRPA)							
Monterey Peninsula Community College District (CCCFA)							
Monterey Peninsula Unified School District (CSCRPA)							
North Monterey County Unified School District (CSCRPA)							



ISSUER	NOTES/ COMMERCIAL PAPER		GENERAL OBLIGATION BONDS	SALES/LTD TAX OBLIGATION <u>BONDS</u>	PUBLIC LEASE/ ENTERPRISE/ REVENUE BONDS	CONDUIT REVENUE BONDS	
Monterey County							
Pacific Grove Unified School District			4,000,000	1			
Pacific Grove Unified School District (CSCRPA)	5,000,000	1					
Salinas City Elementary School District (CSCRPA)	5,000,000	1					
Salinas Union High School District (CSCRPA)	6,000,000	1					
San Antonio Union Elementary School District (CSCRPA)	35,000	1					
Santa Rita Union Elementary School District							
Seaside Redevelopment Agency							
Soledad Unified School District (CSCRPA)	3,110,000	1					
Washington Union Elementary School District (CSCRPA)	1,500,000	1					
Washington Union School District			2,500,000	1			
Total, Monterey County	66,665,000	20	7,420,000	3			
Napa_County							
American Canyon							
Calistoga Joint Unified School District (CSCRPA)	1,500,000	1					
Napa					10,580,000	1	
Napa County Board of Education							
Napa County Board of Education (CSCRPA)	1,605,000	1					
Napa Housing Authority						17,715,000	:
Napa Valley Community College District (CCCFA)	4,880,000	1					
Napa Valley Unified School District			4,700,000	1			
Napa Valley Unified School District (CSCRPA)	5,000,000	1					
St Helena Unified School District (CSCRPA)	3,490,000	1					
Total, Napa County	16,475,000	5	4,700,000	1	10,580,000	1 17,715,000	
Nevada County					•		
Chicago Park Elementary School District (CSCRPA)	135,000	1					

Calfornia Dert and * Investment Advisory Commession	TABLE 10 SUMMARY OF 2001 LOCAL DEBT FINANCINGS BY TYPE OF DEBT INSTRUMENT (AGGREGATE \$ AMOUNT ISSUED AND NUMBER ISSUES <sup>1</sup> )										
SSUER	SPECIAL ASSESSMENT BONDS	1	TAX ALLOCATION BONDS		OTHER BONDS	CERTIFICATES OF PARTICIPATION AND LEASES		OTHER			
Monterey County											
Pacific Grove Unified School District											
Pacific Grove Unified School District (CSCRPA)											
Salinas City Elementary School District (CSCRPA) Salinas Union High School District (CSCRPA)											
San Antonio Union Elementary School District (CSCRPA) Santa Rita Union Elementary School District						1,835,000	1				
Seaside Redevelopment Agency			3,175,000	1							
Soledad Unified School District (CSCRPA)											
Washington Union Elementary School District (CSCRPA) Washington Union School District											
	1,718,000	1	3,175,000	1		96,768,030	7				
Total, Monterey County											
Napa County											
American Canyon Calistoga Joint Unified School District	6,935,000	1									
(CSCRPA)											
Napa Napa County Board of Education						3,785,000	1				
Napa County Board of Education (CSCRPA)											
Napa Housing Authority											
Napa Valley Community College District (CCCFA)											
Napa Valley Unified School District											
Napa Valley Unified School District (CSCRPA)											
St Helena Unified School District (CSCRPA)											
Total, Napa County	6,935,000	1				3,785,000	1				
Nevada County											
Chicago Park Elementary School District (CSCRPA) Clear Creek Elementary School District (CSCRPA)											



ISSUER	NOTES/ COMMERCIAL <u>PAPER</u>		GENERAL OBLIGATION <u>BONDS</u>		LES/LTD TAX OBLIGATION BONDS	ENTER	LEASE/ PRISE/ E BONDS		CONDUIT REVENUE BONDS
Nevada County									
Clear Creek Elementary School District (CSCRPA)	100,000	1							
Grass Valley									
Grass Valley Capital Improvements Authority						5,	,404,000	2	
Grass Valley Elementary School District (CSCRPA)	2,620,000	1							
Nevada City School District (CSCRPA)	2,200,000	г,							
Nevada County					-				
Nevada County (CSCDA)	4,880,000	1							
Nevada County Superintendent of Schools (CSCRPA)	1,500,000	1							
Nevada Joint Union High School District (CSCRPA)	5,600,000	1							
Pleasant Valley Elementary School District (CSCRPA)	3,500,000	2							
Ready Springs Union School District (CSCRPA)	595,000	1							
Truckee Donner Public Utility District	5,435,000	4							
Truckee Fire Protection District (CSCDA)	975,000	1							
Twin Ridges Blementary School District (CSCRPA)	1,925,000	1							
Total, Nevada County	29,465,000	16				5	,404,000	2	
Orange County									
Anaheim City School District (SCLE)	5,000,000	1							
Anaheim Housing Authority									8,200,000
Anaheim Union High School District (SCLE)	5,000,000	1							
Brea Redevelopment Agency									
Buena Park School District			2,957,083	1					
Capistrano Unified School District			29,999,930	1					
Capistrano Unified School District (SCLE)	16,640,000	1							
Capistrano Unified School District CFD No 90-2					23,050,000	1			
Coast Community College District (CCCFA)	10,785,000	1							

CALFORNIA Debt and Investment Advisory Commession	TABLE 10 SUMMARY OF 2001 LOCAL DEBT FINANCINGS BY TYPE OF DEBT INSTRUMENT (AGGREGATE \$ AMOUNT ISSUED AND NUMBER ISSUES <sup>1</sup> )										
ISSUER	SPECIAL ASSESSMENT BONDS		TAX ALLOCATION BONDS	OTHER BONDS	CERTIFICATES OF PARTICIPATION AND_LEASES	OTHER					
District (CSCRPA)											
Grass Valley	4,371,000	2									
Grass Valley Capital Improvements Authority											
Grass Valley Elementary School District (CSCRPA)											
Nevada City School District (CSCRPA)					21,385,000	-					
Nevada County Nevada County (CSCDA)					21,365,000	-					
Nevada County Superintendent of Schools (CSCRPA) Nevada Joint Union High School District											
(CSCRPA) Pleasant Valley Elementary School District (CSCRPA)											
Ready Springs Union School District (CSCRPA)											
Truckee Donner Public Utility District											
Truckee Fire Protection District (CSCDA)											
Twin Ridges Elementary School District (CSCRPA)											
Total, Nevada County	4,371,000	2			Ż1,385,000	1					
Orange County											
Anaheim City School District (SCLE)											
Anaheim Housing Authority											
Anaheim Union High School District (SCLE)											
Brea Redevelopment Agency			61,430,000	2							
Buena Park School District											
Capistrano Unified School District											
Capistrano Unified School District (SCLE)											
Capistrano Unified School District CFD No 90-2 Coast Community College District (CCCFA)											

.

s



	NOTES/ COMMERCIAL PAPER		GENERAL OBLIGATION BONDS		LES/LTD TAX DBLIGATION BONDS		UBLIC LEASE/ ENTERPRISE/ EVENUE BONDS		CONDUIT REVENUE BONDS
ISSUER						_			
Orange County									
Fountain Valley Blementary School District (CSCRPA)	5,480,000	1							
Fullerton (CSCDA)	4,715,000	1							
Fullerton School District CFD No 2000-1					1,195,000	1			
Fullerton School District CFD No 2001-1					19,450,000	2			
Huntington Beach CFD No 1990-1					2,155,000	1			
Huntington Beach CFD No 2000-1					16,000,000	1			
Huntington Beach City Elementary School District (SCLE) Huntington Beach Public Financing Authority	3,725,000	1					62,455,000	2	
Irvine									
Irvine Unified School District (SCLE)	8,500,000	1							
La Habra City School District			2,267,884	1					
La Palma Community Development Commission									
Laguna Beach			12,870,000	ı					
Laguna Beach Unified School District			22,300,000	1					
Laguna Hills									
Los Alamitos Unified School District (CSCRPA)	5,500,000	1							
Magnolia Elementary School District (SCLE)	3,905,000	1							
Magnolia School District			4,850,000	1					
Mission Viejo Community Development Finance Authority Newport Beach							17,450,000	1	
Newport Beach Special ID No 95-1					15,495,000	1			
Newport-Mesa Unified School District			40,000,000	1					
Newport-Mesa Unified School District (SCLE)	12,840,000	1							
Orange County									68,573,000
Orange County CFD No 86-2					8,005,000	1			
Orange County Department of Education (SCLE)	13,000,000	1							
Orange County Development Agency									
Orange County Financing Authority							10,330,000	1	

CALEFORNIA Dert and Investment Advisory Commission	TABLE 10 SUMMARY OF 2001 LOCAL DEBT FINANCINGS BY TYPE OF DEBT INSTRUMENT (AGGREGATE \$ AMOUNT ISSUED AND NUMBER ISSUES <sup>1</sup> )										
SSUER	SPECIAL ASSESSMENT BONDS	TAX ALLOCATION <u>BONDS</u>	OTHER BONDS	CERTIFICATES OF PARTICIPATION AND LEASES	OTHER						
Orange_County											
Fountain Valley Elementary School District (CSCRPA) Fullerton (CSCDA)											
Fullerton School District CFD No 2000-1											
Fullerton School District CFD No 2001-1											
Huntington Beach CFD No 1990-1 Huntington Beach CFD No 2000-1											
Huntington Beach City Elementary School District (SCLE) Huntington Beach Public Financing Authority											
Irvine	141,470,000	6									
Irvine Unified School District (SCLE)											
La Habra City School District											
La Palma Community Development Commission		6,200,000	1								
Laguna Beach											
Laguna Beach Unified School District											
Laguna Hills				19,000,000 1							
Los Alamitos Unified School District (CSCRPA)											
Magnolia Elementary School District (SCLE)											
Magnolia School District											
Mission Viejo Community Development Finance Authority Newport Beach	1,215,134	1									
Newport Beach Special ID No 95-1											
Newport-Mesa Unified School District											
Newport-Mesa Unified School District (SCLE)											
Orange County	10,785,000	1									
Orange County CFD No 86-2	-										
Orange County Department of Education (SCLE)											
Orange County Development Agency		26,160,000	1								
Orange County Financing Authority											



9

14 (

TAGTER	NOTES/ COMMERCIAL PAPER		GENERAL OBLIGATION BONDS	S	ALES/LTD TAX OBLIGATION BONDS		UBLIC LEASE/ ENTERPRISE/ EVENUE BONDS		CONDUIT REVENUE BONDS
ISSUER						_			MITHING BOMBO
Orange County									
Orange County Fire Authority							28,060,000	1	
Orange County Fire Authority (CSCDA)	23,605,000	1							
Orange County Local Transportation Authority					67,335,000	2			
Orange Unified School District (SCLE)	5,000,000	1							
Placentia	4,600,000	1							
Placentia Public Financing Authority							5,715,000	1	
Rancho Santiago Community College District (CCCFA)	4,880,000	1							
Saddleback Valley Unified School District (SCLE)	18,000,000	1							
Santa Ana Housing Authority									14,965,657
Santa Ana Unified School District (SCLE)	15,000,000	1							
South Orange County Community College District (CCCFA)	9,370,000	1							
South Orange County Public Financing Authority							10,785,000	1	
Trabuco Canyon Water District									
Tustin									
Tustin Public Finance Authority							2,245,000	1	
Tustin Unified School District									
Tustin Unified School District (SCLE)	3,000,000	1							
Westminster									
Total, Orange County	178,545,000	20	115,244,897	7	152,685,000	10	137,040,000	8	91,738,657
Placer County									
Auburn Union Elementary School District (CSCRPA)	2,870,000	1							
Dry Creek Joint Elementary School District	1,900,000	1							
Lincoln									
Lincoln Public Finance Authority							15,550,000	1	
Loomis Union Elementary School District	1,000,000	1							
North Tahoe Fire Protection District (CSCDA)	1,380,000	1							
Northstar Community Services District (CSCDA)	1,170,000	1							

California Debt and Advisory Commission	TABLE 10 SUMMARY OF 2001 LOCAL DEBT FINANCINGS BY TYPE OF DEBT INSTRUMENT (AGGREGATE \$ AMOUNT ISSUED AND NUMBER ISSUES <sup>1</sup> )									
ISSUER	SPECIAL ASSESSMENT <u>BONDS</u>		TAX ALLOCATION BONDS	ō	THER BONDS	CERTIFICATES OF PARTICIPATION AND LEASES		<u>other</u>		
Orange County										
Drange County Fire Authority										
Drange County Fire Authority (CSCDA)										
Orange County Local Transportation Authority										
Orange Unified School District (SCLE)										
Placentia						4,500,000	1			
Placentia Public Financing Authority										
Rancho Santiago Community College District (CCCFA) Saddleback Valley Unified School District (SCLE) Santa Ana Housing Authority										
Santa Ana Unified School District (SCLE)										
South Grange County Community College District (CCCFA) South Grange County Public Financing Authority										
Trabuco Canyon Water District	1,320,000	1								
Tustin	2,245,000									
Tustin Public Finance Authority										
Tustin Unified School District						7,975,000	1			
Tustin Unified School District (SCLE)										
Westminster						2,220,000	1			
Total, Orange County	157,035,134	10	93,790,000	4		33,695,000	4			
Placer County										
Auburn Union Elementary School District (CSCRPA)										
Dry Creek Joint Blementary School District										
Lincoln	15,550,000	1								
Lincoln Public Finance Authority					•					
Loomis Union Elementary School District										
North Tahoe Fire Protection District (CSCDA)										




ISSUBR	NOTES/ COMMERCIAL <u>PAPER</u>		GENERAL OBLIGATION <u>BONDS</u>		ALES/LTD TAX OBLIGATION BONDS		PUBLIC LEASE/ ENTERPRISE/ REVENUE BONDS		CONDUIT REVENUE BONDS
Placer County									
Placer County									
Placer County CFD No 2001-1					20,000,000	1			
Placer County Office of Education	2,500,000	1				_			
Placer Hills Union Elementary School District (CSCRPA)	980,000	1							
Placer Union High School District	4,950,000	1							
Rocklin Stanford Ranch CFD No 3					5,185,000	1			
Rocklin Unified School District	5,000,000	1							
Rocklin Unified School District CFD No 1					11,498,773	1			
Roseville CFD No 1					16,000,000	1			
Roseville City School District	4,200,000	1							
Roseville Joint Union High School District	5,000,000	1	10,175,000	1					
Roseville Stoneridge West CFD No 1					12,995,000	1			
Sierra Joint Community College District (CCCFA)	4,880,000	1							
Tahoe City Public Utility District							1,661,348	1	-
Western Placer Unified School District	4,000,000	1							
Total, Placer County	39,830,000	13	10,175,000	1	65,678,773	5	17,211,348	2	
Plumas County									
Plumas County Board of Education (CSCRPA)	975,000	1							
Plumas Unified School District (CSCRPA)	5,170,000	1							
Portola									
Total, Plumas County	6,145,000	2							
Riverside County									
Banning Unified School District (CSCRPA)	2,000,000	1							
Beaumont (CSCDA)	875,000	1							
Beaumont Unified School District (CSCRPA)	3,000,000	1							
Beaumont Utility Authority							9,790,000	1	
Beaumont-Cherry Valley Water District									

CALFORNIA Debt and Mydestment Advisoby Commission	TABLE 10 SUMMARY OF 2001 LOCAL DEBT FINANCINGS BY TYPE OF DEBT INSTRUMENT (AGGREGATE \$ AMOUNT ISSUED AND NUMBER ISSUES <sup>1</sup> )									
ISSUER	SPECIAL ASSESSMENT <u>BONDS</u>	TAX ALLOCATION <u>BONDS</u>	OTHER BONDS	CERTIFICATES OF PARTICIPATION AND LEASES		OTHER				
Placer County										
Placer County				1,522,479	1					
Placer County CFD No 2001-1										
Placer County Office of Education										
Placer Hills Union Elementary School District (CSCRPA)										
Placer Union High School District										
Rocklin Stanford Ranch CFD No 3										
Rocklin Unified School District										
Rocklin Unified School District CFD No 1										
Roseville CFD No 1										
Roseville City School District										
Roseville Joint Union High School District										
Roseville Stoneridge West CFD No 1										
Sierra Joint Community College District (CCCFA)			•							
Tahoe City Public Utility District	212,723	1								
Western Placer Unified School District				14,998,108	1					
Total, Placer County	15,762,723	2		16,520,587	2					
Plumas County										
Plumas County Board of Education (CSCRPA)										
Plumas Unified School District (CSCRPA)										
Portola				202,422	1					
Total, Plumas County				202,422	1					
Riverside County										
Banning Unified School District (CSCRPA)					•					
Beaumont (CSCDA)										
Beaumont Unified School District (CSCRPA)										
Beaumont Utility Authority										
Beaumont-Cherry Valley Water District				1,400,000	1					



	NOTES/ COMMERCIAL PAPER		GENERAL OBLIGATION BONDS		LES/LTD TAX OBLIGATION BONDS	PUBLIC LEASE/ ENTERPRISE/ REVENUE BONDS		CONDUIT
ISSUER			<u></u>		BONDA	REVENUE BUNDS		REVENUE BONDS
Riverside County								
Blythe Financing Authority						1,275,000	1	
Cathedral City								
Coachella Valley Recreation and Park District								
Corona Public Financing Authority						9,810,000	1	
Corona-Norco Unified School District			. 23,000,139	1				
Desert Community College District (CCCFA)	4,750,000	1						
Desert Sands Unified School District	10,000,000	1						
Eastern Municipal Water District								
Hemet CFD No 1999-1					7,000,000	1		
Hemet Unified School District (CSCRPA)	6,500,000	1			•			
Idyllwild Fire Protection District (CSCDA)	185,000	1						
Indio								
Jurupa Unified School District (CSCRPA)	4,885,000	1						
La Quinta Redevelopment Agency								
Lake Elsinore Unified School District								
Lake Elsinore Unified School District (CSCRPA)	6,000,000	1						
Lake Elsinore Unified School District CFD No 2001-01					7,995,000	2		
Menifee Union Elementary School District (CSCRPA)	3,000,000	1						
Menifee Union School District CFD No 99-1					1,930,000	2		
Mission Springs Water District								
Moreno Valley Unified School District	18,000,000	1						
Mt San Jacinto Community College District (CCCFA) Murrieta	4,880,000	1						
Murrieta CFD No 2000-1					15,785,000	1		
Murrieta CFD No 2001-1					18,360,000	1		
Murrieta Valley Unified School District			11,499,326	1		-		
Murrieta Valley Unified School District (CSCRPA)	3,070,000	1	12, 000, 520	-				



0

biverside county           Bithe Financing Authority         3.085.000         1           Conchella Valley Recreation and Park District         5.105.000         1           Concone Fubile Financing Authority         3.087.000         1           Corona-Fubile Financing Authority         3.087.000         1           Desert Communicy College District (CCCPA)         3.34,090.000         3           Bastern Municipal Nathority District (CSCRPA)         134,090.000         3           Indio         4.840.143         1           Indio School District (CSCRPA)         1         1           La Quinta Redevelopment Agency         48,000.000         1           Lake Stainore Unified School District (CSCRPA)         5,400.000         1           Lake Stainore Unified School District (CSCRPA)         1         1           Lake Stainore Unified School District (CSCRPA)         1         1           Intelse Dianority College District (CSCRPA)         1         1           Nenifee Union Elementary School District         2         3 <t< th=""><th>ISSUER</th><th>SPECIAL ASSESSMENT BONDS</th><th></th><th>TAX ALLOCATION <u>BONDS</u></th><th></th><th>OTHER BONDS</th><th>CERTIFICATES OF PARTICIPATION AND LEASES</th><th></th><th>OTHER</th></t<>	ISSUER	SPECIAL ASSESSMENT BONDS		TAX ALLOCATION <u>BONDS</u>		OTHER BONDS	CERTIFICATES OF PARTICIPATION AND LEASES		OTHER
Cathedral City         3,085,000         1           Coachalla Valley Recreation and Park District         5,105,000         1           Corona-Norco Unified School District         5,105,000         1           Corona-Norco Unified School District         36,105,000         1           Desert Samado Unified School District         36,105,000         1           Desert Samado Unified School District         134,090,000         3           Hemet CFD No 1999-1         134,090,000         3           Hemet CFD No 1999-1         134,090,000         3           Indio         4,840,143         1           Jurupa Thified School District (SCRPA)         1         1           Lake Sisinore Unified School District (SCRPA)         1 <td>Riverside_County</td> <td></td> <td></td> <td></td> <td></td> <td></td> <td></td> <td></td> <td></td>	Riverside_County								
Coachella Valley Recreation and Park District 5,105,000 1 Corona Fublic Financing Authority Corona Fublic Financing Authority Desert Community College District (CCCPA) Desert Sands Unified School District (CSCRPA) Indio 4,840,143 1 Jurupa Unified School District (CSCRPA) Lake Elsinore Unified School District (CSCRPA) Merrifea Union School District (CSCRPA) Murrieta (CSCRPA) Murrieta (CSCRPA) Murrieta (CSCRPA) Murrieta (CSCRPA) Murrieta Valley Unified School District (CSCRPA) Murrieta Valley Unified School District (CSCRPA) Murrieta Valley Unified School District (SCRPA) Murrieta Valley Unified School Distri	Blythe Financing Authority								
Corona Fublic Financing AuthorityICorona-Norco Unified School District38,105,0001Desert Community College District (CCCFA)134,090,0003Hemet Unified School District (CSCRPA)134,090,0003Hemet Unified School District (CSCRPA)134,090,0003Idylwild Fire Protection District (CSCRPA)4,840,1431Jurupe Unified School District (CSCRPA)4,840,1431Idylwild Fire Protection District (CSCRPA)11Lake Risinore Unified School District CFD No201-01Mentifee Union School District CFD No201-01Mentifee Union School District CFD No201-01Mentifee Union School District CFD No201-01Murrista7,500,0001Murrista CFD No 2000-11Murrista CFD No 2000-11Murrista CFD No 2000-19,510,0001Murrista CFD No 2000-19,510,0001Mur	Cathedral City	3,085,000	1						
Corona-Norco Unified School District       38,105,000       1         Desert Community College District (CCCPA)	Coachella Valley Recreation and Park District	5,105,000	1						
Desert Community College District (CCCPA) Desert Sands Unified School District Restern Municipal Water District Restern Municipal Water District (CCCPA) Hemet CFD No 1999-1 Hemet Unified School District (CSCRPA) Tdyllwild Fire Protection District (CSCRPA) Tdyllwild Fire Protection District (CSCRPA) Tdyllwild School District (CSCRPA) La Quinta Redevelopment Agency 48,000,000 1 Lake Risinore Unified School District Lake Risinore Unified School District (CSCRPA) Lake Risinore Unified School District (CSCRPA) Lake Risinore Unified School District (CSCRPA) Lake Risinore Unified School District (CSCRPA) Menifee Union Elementary School District (CSCRPA) Menifee Union Elementary School District Morseno Valley Unified School District Murrieta Murrieta CFD No 2000-1 Murrieta Valley Unified School District (CSCRPA) Murrieta Valley Unified School District Murrieta Valley Unified School District Murrieta Valley Unified School District (CSCRPA) Murrieta Valley Unified School District (CSCRPA) Murrieta Valley Unified School District Murrieta Valley Unified School District (CSCRPA) Murrieta Valley Unified School District (CSCRPA) Murrieta Valley Unified School District Murrieta Valley Unified School District	Corona Public Financing Authority								
Desert Sands Unified School District       134,090,000       3         Hemet CPD No 1999-1       134,090,000       3         Hemet Unified School District (CSCRPA)       1       3         Idyllwild Pire Protection District (CSCRPA)       4,840,143       1         Jurupa Unified School District (CSCRPA)       1       3         La Quinta Redevelopment Agency       48,000,000       1         Lake Risinore Unified School District (CSCRPA)       5,400,000       1         Lake Risinore Unified School District (CSCRPA)       1       3         Lake Risinore Unified School District (CSCRPA)       1       3         Lake Risinore Unified School District (CSCRPA)       1       3         Menifee Union Riementary School District (PD No 2000-1       1       3         Menifee Union School District CPD No 99-1       1       3         Mission School District CPD No 99-1       1       3         Mission School District CPD No 99-1       1       3         Murrieta       1,500,000       1         Murrieta CPD No 2000-1       1       3         Murrieta CPD No 2000-1       3       3         Murrieta Valley Unified School District       9,510,000       1         Murrieta Valley Unified School District       9,510,000 <td>Corona-Norco Unified School District</td> <td></td> <td></td> <td></td> <td></td> <td></td> <td>38,105,000</td> <td>1</td> <td></td>	Corona-Norco Unified School District						38,105,000	1	
Restern Municipal Water District134,090,0003Hemet CFD No 1999-1Hemet Unified School District (CSCRPA)IIdyllwild Fire Protection District (CSCRPA)1IJurupa Unified School District (CSCRPA)48,000,0001Lake Risinore Unified School District (CSCRPA)5,400,0001Lake Risinore Unified School District (CSCRPA)5,400,0001Lake Risinore Unified School District (CSCRPA)5,400,0001Lake Risinore Unified School District (CSCRPA)IILake Risinore Unified School District (CSCRPA)IIMarriets Union School District CFD No 99-1IIMission Springs Water District (CCCRA)IIMurriets CTD No 2000-1IIMurriets CFD No 2000-1IIMurriets CFD No 2000-1IIMurriets CFD No 2000-1IIMurriets CPI No 2000-1IIMurriets Valley Unified School DistrictIIMurriets Valley Unified School DistrictIIMurriets Valley Unified School DistrictIIMurriets Valley Unified School DistrictIIMurriets Valley Unified School DistrictII </td <td>Desert Community College District (CCCFA)</td> <td></td> <td></td> <td></td> <td></td> <td></td> <td></td> <td></td> <td></td>	Desert Community College District (CCCFA)								
Hemet CPD No 1999-1 Hemet Unified School District (CSCRPA) Idyllwild Fire Protection District (CSCRPA) Indio 4,840,143 1 Jurupa Unified School District (CSCRPA) La Quinta Redevelopment Agency 48,000,000 1 Lake Elsinore Unified School District (CSCRPA) Lake Elsinore Unified School District (CSCRPA) Lake Elsinore Unified School District CFD No 2001-01 Menifee Union Elementary School District (CSCRPA) Menifee Union School District CFD No 99-1 Mission Springs Water District (CCCCPA) Murrieta CFD No 2000-1 Murrieta CFD No 2000-1 Murrieta CFD No 2000-1 Murrieta CFD No 2001-1 Murrieta Valley Unified School District (CSCRPA) Murrieta Valley Unified School District (CSCRPA) Murrieta Valley Unified School District (CSCRPA) Murrieta Valley Unified School District (CSCRPA)	Desert Sands Unified School District								
Hemet Unified School District (CSCRPA)         Idyllwild Pire Protection District (CSCRDA)         Indio       4,840,143         Jurupa Unified School District (CSCRPA)         La Quinta Redevelopment Agency       48,000,000         Lake Elsinore Unified School District       5,400,000         Lake Elsinore Unified School District (CSCRPA)          Lake Elsinore Unified School District (CSCRPA)          Nenifee Union Elementary School District (CPD No          Nenifee Union School District CPD No 99-1          Mission Springs Water District       1,500,000         Noreno Valley Unified School District       7,500,000         Murrieta CPD No 2000-1          Nurrieta CPD No 2000-1          Nurrieta CPD No 2000-1          Nurrieta Valley Unified School District       9,510,000         Nurrieta Valley Unified School District       9,510,000	Bastern Municipal Water District						134,090,000	3	
Idylwild Fire Protection District (CSCRA)         Indio       4,840,143 1         Jurupa Unified School District (CSCRA)       Ide School District (CSCRA)         Lake Elsinore Unified School District (CSCRA)       5,400,000 1         Lake Elsinore Unified School District (CSCRA)       5,400,000 1         Lake Elsinore Unified School District (CSCRA)       Ide School District (CSCRA)         Menifee Union Elementary School District CPD No 2001-01       Ide School District CPD No 99-1         Menifee Union School District CPD No 99-1       Ide School District CPD No 99-1         Mission Springs Water District       1,500,000 1         Moreno Valley Unified School District       27,000,000 1         Murrieta CPD No 2000-1       Nurrieta CPD No 2001-1         Murrieta CPD No 2001-1       9,510,000 1         Murrieta Valley Unified School District       9,510,000 1	Hemet CFD No 1999-1								
Indio4,840,143 1Jurupa Unified School District (CSCRPA)48,000,000 1La Quinta Redevelopment Agency48,000,000 1Lake Elsinore Unified School District5,400,000 1Lake Elsinore Unified School District (CSCRPA)1Lake Elsinore Unified School District (CPD No 2001-011Menifee Union School District CPD No 99-11,500,000 1Morene Valley Unified School District1,500,000 1Morene Valley Unified School District27,000,000 2Mt San Jacinto Community College District7,540,000 1Murrieta CPD No 2000-11Murrieta CPD No 2001-19,510,000 1Murrieta Valley Unified School District9,510,000 1	Hemet Unified School District (CSCRPA)								
Jurupa Unified School District (CSCRPA) La Quinta Redevelopment Agency 48,000,000 1 Lake Elsinore Unified School District (CSCRPA) Lake Elsinore Unified School District (CSCRPA) Lake Elsinore Unified School District CFD No 2001-01 Menifee Union Elementary School District (CSCRPA) Menifee Union School District CFD No 99-1 Mission Springs Water District CFD No 99-1 Mission Springs Water District (CCCPA) Murrieta CFD No 2000-1 Murrieta CFD No 2000-1 Murrieta CFD No 2000-1 Murrieta Valley Unified School District (CSCRPA) Murrieta Valley Unified School District Murrieta Valley Unified School District	Idyllwild Fire Protection District (CSCDA)								
La Quinta Redevelopment Agency48,000,000 1Lake Elsinore Unified School District5,400,000 1Lake Elsinore Unified School District (CSCRPA)	Indio	4,840,143	1						
Lake Sisinore Unified School District5,400,0001Lake Sisinore Unified School District (CSCRPA)	Jurupa Unified School District (CSCRPA)								
Lake Elsinore Unified School District (CSCRPA)         Lake Elsinore Unified School District CFD No         2001-01         Menifee Union Elementary School District         (CSCRPA)         Menifee Union School District CFD No 99-1         Mission Springs Water District         Moreno Valley Unified School District         (CCCFA)         Murrieta         Murrieta CFD No 2000-1         Murrieta CFD No 2001-1         Murrieta Valley Unified School District         Murrieta Valley Unified School District	La Quinta Redevelopment Agency			48,000,000	1				
Lake Risinore Unified School District CFD No 2001-01Menifee Union Elementary School District (CSCRPA)Menifee Union School District CFD No 99-1Mission Springs Water District1,500,000Moreno Valley Unified School District27,000,000Mt San Jacinto Community College District (CCCFA)7,540,000Murrieta7,540,000Murrieta CFD No 2000-19,510,000Murrieta Valley Unified School District9,510,000	Lake Elsinore Unified School District						5,400,000	1	
2001-01Menifee Union Elementary School District(CSCRPA)Menifee Union School District CFD No 99-1Mission Springs Water District1,500,000Mission Springs Water District27,000,000Moreno Valley Unified School District27,000,000Mt San Jacinto Community College District7,540,000(CCCFA)7,540,000Murrieta7,540,000Murrieta CFD No 2000-19,510,000Murrieta Valley Unified School District9,510,000Murrieta Valley Unified School District9,510,000	Lake Elsinore Unified School District (CSCRPA)								
(CSCRPA)Menifee Union School District CFD No 99-1Mission Springs Water District1,500,000Moreno Valley Unified School District27,000,000Mt San Jacinto Community College District (CCCFA)7,540,000Murrieta7,540,000Murrieta CFD No 2000-1	2001-01								
Menifee Union School District CFD No 99-11,500,0001Mission Springs Water District1,500,0002Moreno Valley Unified School District27,000,0002Mt San Jacinto Community College District (CCCFA)7,540,0001Murrieta7,540,0001Murrieta CFD No 2000-19,510,0001Murrieta Valley Unified School District9,510,0001Murrieta Valley Unified School District9,510,0001	=								
Mission springs water District Moreno Valley Unified School District (CCCFA) Murrieta Murrieta CFD No 2000-1 Murrieta CFD No 2001-1 Murrieta Valley Unified School District (CSCRPA)									
Moteno valley unified School District (CCCFA) Murrieta Murrieta CFD No 2000-1 Murrieta CFD No 2001-1 Murrieta Valley Unified School District (CSCRPA)	Mission Springs Water District						1,500,000	1	
(CCCFA)7,540,0001Murrieta7,540,0001Murrieta CFD No 2000-19,510,0001Murrieta Valley Unified School District9,510,0001Murrieta Valley Unified School District9,510,0001	Moreno Valley Unified School District						27,000,000	2	
Murrieta CFD No 2000-1 Murrieta CFD No 2001-1 Murrieta Valley Unified School District Murrieta Valley Unified School District (CSCRPA)									
Murrieta CFD No 2001-1 Murrieta Valley Unified School District 9,510,000 1 Murrieta Valley Unified School District (CSCRPA)	Murrieta						7,540,000	1	
Murrieta Valley Unified School District Murrieta Valley Unified School District (CSCRPA)	Murrieta CFD No 2000-1								
Murrieta Valley Unified School District (CSCRPA)	Murrieta CFD No 2001-1					•			
(CSCRPA)	Murrieta Valley Unified School District						9,510,000	1	
•	-								



ISSUER	NOTES/ COMMERCIAL <u>PAPER</u>		GENERAL OBLIGATION BONDS	SALES/LTD TAX OBLIGATION <u>BONDS</u>	PUBLIC LEASE/ ENTERPRISE/ REVENUE BONDS	RI	CONDUIT SVENUE BONDS	
Riverside County						_		
Murrieta Valley Unified School District CFD No 2000-1				9,260,000	1			
Murrieta Valley Unified School District CFD No 2001-1				2,965,000	2			
Murrieta Valley Unified School District CFD No 2001-2				2,795,000	2			
Norco Redevelopment Agency	3,375,000	1						
Palm Desert Financing Authority								
Palm Springs								
Palm Springs Community Redevelopment Agency								
Palm Springs Financing Authority					28,540,000	1		
Palm Springs Unified School District	5,000,000	1	49,510,000	3				
Palm Springs Unified School District (CSCRPA)	7,425,000	1						
Palo Verde Unified School District (CSCRPA)	1,935,000	1						
Perris Public Financing Authority								
Perris Union High School District	3,900,000	1						
Rancho California Water District								
Rancho California Water District Financing Authority					66,280,000	1		
Rancho Mirage Joint Powers Financing Authority							40,000,000	2
Rancho Mirage Redevelopment Agency								
Riverside					67,215,000	2		
Riverside CFD No 86-1				18,350,000	2			
Riverside CFD No 90-1				14,325,000	1			
Riverside Community College District								
Riverside County								
Riverside County (CSCDA)	229,485,000	1						
Riverside County Board of Education (CSCRPA)	5,000,000	1						
Riverside County CFD No 89-1			-	19,900,000	2			
Riverside County Housing Authority							9,000,000	1
Riverside County Industrial Development Authority							11,050,000	3



ISSUER	SPECIAL ASSESSMENT <u>BONDS</u>		TAX ALLOCATION BONDS		OTHER BONDS	CERTIFICATES OF PARTICIPATION AND LEASES	OTHER
Riverside County							
Murrieta Valley Unified School District CFD No 2000-1							
Murrieta Valley Unified School District CFD No 2001-1							
Murrieta Valley Unified School District CFD No 2001-2							
Norco Redevelopment Agency			41,100,000	2			
Palm Desert Financing Authority			15,695,000	1			
Palm Springs	2,345,000	1					۰. ۲
Palm Springs Community Redevelopment Agency			5,805,000	1			
Palm Springs Financing Authority							
Palm Springs Unified School District							
Palm Springs Unified School District (CSCRPA)							
Palo Verde Unified School District (CSCRPA)							
Perris Public Financing Authority			12,025,000	2			
Perris Union High School District							
Rancho California Water District	4,381,261	2				•	
Rancho California Water District Financing Authority Rancho Mirage Joint Powers Financing Authority							
Rancho Mirage Redevelopment Agency			50,835,000	7			
Riverside	10,198,078	1	20/020/000				
Riverside CFD No 86-1	10,190,070	-					
Riverside CFD No 90-1							
Riverside Community College District						12,680,000	1
Riverside County	31,825,000	4					1
Riverside County (CSCDA)	51,010,000	-					
Riverside County Board of Education (CSCRPA)							
Riverside County CFD No 89-1							
Riverside County Housing Authority							
Riverside County Housing Authority Riverside County Industrial Development Authority							



ISSUER	NOTES/ COMMERCIAL PAPER		GENERAL OBLIGATION <u>BONDS</u>	S	SALES/LTD TAX OBLIGATION BONDS		PUBLIC LEASE/ ENTERPRISE/ REVENUE BONDS		CONDUIT <u>REVENUE BONDS</u>	
Riverside County										
Riverside County Public Financing Authority							24,835,000	2		
Riverside County Redevelopment Agency								-		
Riverside Industrial Development Authority									7,000,000	:
Riverside Public Financing Authority							18,350,000	2		
Riverside Unified School District										
Riverside Unified School District (CSCRPA)	19,780,000	1								
Riverside Unified School District CFD No 9					7,220,000	3				
Riverside-San Bernardino Housing and Finance Agency Temecula										
Temecula Industrial Development Authority									3,545,000	:
Temecula Valley Unified School District (CSCRPA)	5,000,000	1								
Val Verde Unified School District	6,000,000	1								
Total, Riverside County	354,045,000	23	84,009,465	5	125,885,000	20	226,095,000	11	70,595,000	I
Sacramento County										
CSDA Finance Corporation										
California Community College Financing							11,845,000	1		
Authority										
California Rural Home Mortgage Finance Authority	37,456,000	7	•						678,000,000	
California Special District Association Finance Corporation										
Center Unified School District			1,848,632	1						
Elk Grove	•									
Elk Grove Unified School District CFD No 1					21,343,383	2				
Elverta Joint Elementary School District (CSCRPA) Folsom	145,000	1								
Folsom (CSCDA)	2,925,000	1								
Folsom-Cordova Unified School District										
Galt	•								•	

•	
$\bullet$	
$\bullet$	_
	:
$\bullet$	÷

CALEFORNIA

DEBT AND

NVEGTMENT

ADVISORY

SSUER	SPECIAL ASSESSMENT BONDS	TAX ALLOCATION BONDS		OTHER BONDS	CERTIFICATES OF PARTICIPATION AND LEASES	OTHER
Riverside County						
Riverside County Public Financing Authority						
Riverside County Redevelopment Agency		90,025,000	1			
Riverside Industrial Development Authority						
Riverside Public Financing Authority						
Riverside Unified School District					15,735,000	1
Riverside Unified School District (CSCRPA)						
Riverside Unified School District CFD No 9						
Riverside-San Bernardino Housing and Finance					71,700,000	2
Agency Temecula					6,465,000	1
Temecula Industrial Development Authority						
Temecula Valley Unified School District (CSCRPA)						_
Val Verde Unified School District					49,745,000	1
Total, Riverside County	61,779,482 11	263,485,000	15		418,945,000	18
Sacramento County						
CSDA Finance Corporation					9,390,000	1
California Community College Financing Authority California Rural Home Mortgage Finance						
Authority California Special District Association Finance					4,015,000	2
Corporation Center Unified School District					3,355,779	1
Elk Grove					4,150,000	1
Blk Grove Unified School District CFD No 1						
Elverta Joint Elementary School District (CSCRPA)						
Folsom					3,750,000	1
Folsom (CSCDA)						
Folsom-Cordova Unified School District					459,013	2
Galt					4,830,000	1



ISSUER	NOTES/ COMMERCIAL <u>PAPER</u>		GENERAL OBLIGATION BONDS		LES/LTD TAX DBLIGATION BONDS	1	JELIC LEASE/ ENTERPRISE/ EVENUE BONDS	:	CONDUIT REVENUE BONDS	(
Sacramento County										(
Galt Joint Union High School District (CSCRPA)	955,000	1								(
Grant Joint Union High School District										
Grant Joint Union High School District (CSCRPA)	10,000,000	1								(
Los Rios Community College District	23,000,000	1								
Natomas Unified School District	*37000,000	-	7,170,000	1						(
Natomas Unified School District (CSCRPA)	7,605,000	1								
North Sacramento Elementary School District										•
(CSCRPA)	4,000,000	1								
North Sacramento School District			5,000,000	1						(
Northern California Tobacco Securitization Authority										
Northridge Water District										6
Rio Linda Union Elementary School District (CSCRPA)	5,000,000	1								
River Delta Unified School District (CSCRPA)	1,785,000	1								
Robla Elementary School District (CSCRPA)	2,000,000	1								
Sacramento City Financing Authority							206,780,000	1		
Sacramento City Unified School District	20,000,000	1	97,310,000	2						
Sacramento County	240,000,000	1								
Sacramento County Board of Education	18,000,000	1								(
Sacramento County Housing Authority									79,500,000	8
Sacramento County Sanitation Districts							124,010,000	1		
Financing Authority Sacramento Granite Park CFD No 2001–01					8,860,000	1				
Sacramento Housing Authority					.,,	-			12,350,000	2
Sacramento Metropolitan Fire District (CSCDA)	21,510,000	1								
Sacramento North Natomas CFD No 4	21,510,000	-			12,750,000	1				
Sacramento North Natomas Crb No 4 Sacramento North Natomas Westlake CFD No					11,890,000	1				
2000- 01										
San Juan Unified School District	35,000,000	1	46,997,897	1						
Total, Sacramento County	429,381,000	22	158,326,529	6	54,843,383	5	342,635,000	3	769,850,000	18

CALEORNIA Deht and Investment Advesory Commession	TABLE 10 SUMMARY OF 2001 LOCAL DEBT FINANCINGS BY TYPE OF DEBT INSTRUMENT (AGGREGATE \$ AMOUNT ISSUED AND NUMBER ISSUES <sup>1</sup> )									
	SPECIAL ASSESSMENT BONDS	TAX ALLOCATION BONDS	OTHER BONDS	CERTIFICATES OF PARTICIPATION AND LEASES	OTHER					
			<u></u>							
Sacramento County										
Galt Joint Union High School District (CSCRPA)				10 616 600	3					
Grant Joint Union High School District				18,616,609	3					
Grant Joint Union High School District (CSCRPA)										
Los Rios Community College District										
Natomas Unified School District				6,000,000	1					
Natomas Unified School District (CSCRPA)										
North Sacramento Elementary School District (CSCRPA)										
North Sacramento School District			199,620,000	2						
Northern California Tobacco Securitization Authority Northridge Water District			199,820,000	16,075,000	1					
Rio Linda Union Elementary School District (CSCRPA)										
River Delta Unified School District (CSCRPA)										
Robla Elementary School District (CSCRPA)										
Sacramento City Financing Authority				43,580,000	1					
Sacramento City Unified School District				43,300,000	-					
Sacramento County										
Sacramento County Board of Education										
Sacramento County Housing Authority										
Sacramento County Sanitation Districts Financing Authority Sacramento Granite Park CFD No 2001-01										
Sacramento Housing Authority										
Sacramento Metropolitan Fire District (CSCDA)										
Sacramento North Natomas CFD No 4										
Sacramento North Natomas Westlake CFD No 2000- 01				5,750,000	1					
San Juan Unified School District				5,750,000	-					



			X		
	NOTES/ COMMERCIAL PAPER	GENERAL OBLIGATION <u>BONDS</u>	SALES/LTD TAX OBLIGATION <u>BONDS</u>	PUBLIC LEASE/ ENTERPRISE/ <u>REVENUE BONDS</u>	CONDUIT REVENUE BONDS
ISSUER					
San Benito County					
Aromas-San Juan Unified School District (CSCRPA)	2,500,000	1			
San Benito High School District (CSCRPA)	4,000,000	1	•		
Total, San Benito County	6,500,000	2			
San Bernardino County					
Adelanto Public Financing Authority				9,185,000	1
Apple Valley					
Apple Valley Fire Protection District (CSCDA)	1,550,000	1			
Apple Valley Unified School District (CSCRPA)	5,600,000	1			
Barstow Unified School District (CSCRPA)	5,365,000	1			
California Communities Housing & Finance Agency					
Chaffey Community College District (CCCFA)	4,110,000	1			
Chino Basin Regional Financing Authority				56,965,000	1
Chino Redevelopment Agency					
Chino Valley Independent Fire District (CSCDA)	4,370,000	1			
Chino Valley Unified School District					
Chino Valley Unified School District (CSCRPA)	5,000,000	1			
Colton Joint Unified School District					
Colton Redevelopment Agency					
Copper Mountain Community College District (CCCFA)	485,000	1			
Cucamonga County Water District					
East Valley Water District					
Etiwanda School District CFD No 7			13,675,000	1	
Fontana Public Financing Authority					
Fontana Unified School District	12,000,000	1			
Hesperia Unified School District (CSCRPA)	5,250,000	1		_	
Highland CFD No 2001-1			6,655,000	1	
Highland CFD No 90-1			9,800,000	2	



•

ISSUER	SPECIAL ASSESSMENT <u>BONDS</u>	TAX ALLOCATION <u>BONDS</u>	OTHER BONDS	CERTIFICATES OF PARTICIPATION AND LEASES	OTHER
San Benito County					
Aromas-San Juan Unified School District (CSCRPA) San Benito High School District (CSCRPA)					
Total, San Benito County					
San Bernardino County		-			
Adelanto Public Financing Authority				12 125 000	2
Apple Valley				13,135,000	2
Apple Valley Fire Protection District (CSCDA)					-
Apple Valley Unified School District (CSCRPA)					
Barstow Unified School District (CSCRPA)					_
California Communities Housing & Finance Agency				27,825,000	2
Chaffey Community College District (CCCFA)					
Chino Basin Regional Financing Authority					
Chino Redevelopment Agency		28,610,000	1		
Chino Valley Independent Fire District (CSCDA)					
Chino Valley Unified School District				30,550,000	1
Chino Valley Unified School District (CSCRPA)					
Colton Joint Unified School District				15,000,000	1
Colton Redevelopment Agency		6,550,000	1		
Copper Mountain Community College District (CCCFA)					
Cucamonga County Water District				129,540,000	2
Rast Valley Water District				12,000,000	1
Btiwanda School District CFD No 7					
Fontana Public Financing Authority		59,215,000	1		
Fontana Unified School District					
Hesperia Unified School District (CSCRPA)					
Highland CFD No 2001-1					
Highland CFD No 90-1					



	NOTES/ COMMERCIAL PAPER		GENERAL OBLIGATION BONDS	SALES/LTD TAX OBLIGATION BONDS	PUBLIC LEASE/ ENTERPRISE/ REVENUE BONDS	CONDUIT REVENUE BONDS
ISSUER						
San Bernardino_County						
Loma Linda	•					19,430,000
Montclair Redevelopment Agency						
Mountain View School District			9,324,740	2		
Ontario Redevelopment Agency						_
Ontario Redevelopment Financing Authority					31,705,000	1
Ontario-Montclair School District						
Ontario-Montclair School District (CSCRPA)	9,895,000	1				
Rancho Cucamonga CFD No 2001-01				15,175,000	2	
Rancho Cucamonga Fire Protection District (CSCDA)	1,240,000	1				
Rancho Cucamonga Redevelopment Agency					2	
Rancho Etiwanda Public Facilities CFD No 1				18,940,000	4	
Redlands (CSCDA)	2,925,000	1				
Redlands CFD No 2001-1				9,255,000	1	
Redlands Unified School District (CSCRPA)	6,500,000	1				
Rim of the World Unified School District (CSCRPA)	5,000,000	1				
San Bernardino (CSCDA)	3,905,000	1				
San Bernardino City Unified School District						
San Bernardino Community College District (CCCFA)	3,610,000	1				50,992,790
San Bernardino County	175,000,000	2				20,575,000
San Bernardino County Housing Authority					•	20,575,000
San Bernardino County Transportation Authority				132,020,000	2	
San Bernardino Valley Municipal Water District	3,000,000	1				
Southern California Logistics Airport Authority						
Upland Community Redevelopment Agency	6,400,000	1		_		
Upland Unified School District			15,999,914	1		
Victor Valley Community College District (CCCFA)	4,880,000	1				
Victor Valley Union High School District	4,155,000	1				

( CALIFORNIA
NVESTMENT
ADVISORY
- Ogeneration

	SPECIAL ASSESSMENT BONDS	TAX ALLOCATION BONDS		OTHER BONDS	CERTIFICATES OF PARTICIPATION AND LEASES	OTHER
SSUER				UTHER BORDS		
San Bernardino County						
Loma Linda						
Montclair Redevelopment Agency		9,350,000	1			
Mountain View School District						
Ontario Redevelopment Agency		6,895,000	1			
Ontario Redevelopment Financing Authority						_
Ontario-Montclair School District					28,700,000	1
Ontario-Montclair School District (CSCRPA)						
Rancho Cucamonga CFD No 2001-01						
Rancho Cucamonga Fire Protection District (CSCDA)						
Rancho Cucamonga Redevelopment Agency		74,080,000	1			
Rancho Etiwanda Public Facilities CFD No 1						
Redlands (CSCDA)						
Redlands CFD No 2001-1						
Redlands Unified School District (CSCRPA)						
Rim of the World Unified School District (CSCRPA)						
San Bernardino (CSCDA)						1
San Bernardino City Unified School District					29,000,000	T
San Bernardino Community College District						
(CCCFA) San Bernardino County					94,920,000	1
San Bernardino County Housing Authority						
San Bernardino County Transportation Authority						
San Bernardino Valley Municipal Water District						
Southern California Logistics Airport Authority		13,560,000	1			
Upland Community Redevelopment Agency						<u>.</u>
Upland Unified School District					2,865,000	T
Victor Valley Community College District (CCCFA)						
Victor Valley Union High School District						



•

	NOTES/ COMMERCIAL PAPER		GENERAL OBLIGATION BONDS	S	ALES/LTD TAX OBLIGATION BONDS		PUBLIC LEASE/ ENTERPRISE/ REVENUE BONDS		CONDUIT REVENUE BONDS	(
ISSUER										
San Bernardino County									<	2
Yucaipa Redevelopment Agency									6,375,000	1
Yucaipa-Calimesa Joint Unified School District										
Total, San Bernardino County	270,240,000	22	25,324,654	3	205,520,000	11	97,855,000	3	97,372,790	14
San Diego County										
Bonsall Union School District (SDALG)	1,500,000	1								
Cajon Valley Union School District			7,500,000	1						
Cajon Valley Union School District (SDALG)	5,000,000	1								
California Mobilehome Park Financing Authority									33,640,000	5
California School Boards Association Finance Corp Carlsbad Unified School District										
Carlsbad Unified School District (SDALG)	3,035,000	1								
Chula Vista										
Chula Vista CFD No 99-1					19,000,000	1				
Chula Vista Elementary School District			7,500,000	1						
Chula Vista Elementary School District (SDALG)	16,660,000	1								
Chula Vista Housing Authority									15,384,000	1
Chula Vista Public Financing Authority							30,150,000	2		
Del Mar Union School District (SDALG)	5,000,000	1								
Encinitas Public Financing Authority							22,645,000	1		
Encinitas Union School District (SDALG)	5,000,000	1								
Escondido CFD No 2000-01					3,085,000	1				
Escondido Joint Powers Financing Authority							28,720,000	2		
Escondido Union High School District (SDALG)	4,915,000	1								
Escondido Union School District			•							
Escondido Union School District (SDALG)	5,000,000	1	•							
Fallbrook Union High School District (SDALG)	2,050,000	1								
Grossmont-Cuyamaca Community College District (CCCFA)	4,880,000	1								

NVESTMENT
ADVISOBY

(

ISSUER	SPECIAL ASSESSMENT <u>BONDS</u>	TAX ALLOCATION BONDS	OTHER BONDS	CERTIFICATES OF PARTICIPATION AND LEASES	OTHER
San Bernardino County					
Yucaipa Redevelopment Agency					
Yucaipa-Calimesa Joint Unified School District				13,135,000 1	
Total, San Bernardino County		198,260,000	7	396,670,000 14	
San Diego County					
Bonsall Union School District (SDALG)					
Cajon Valley Union School District					
Cajon Valley Union School District (SDALG)					
California Mobilehome Park Financing Authority					
California School Boards Association Finance				1,070,000 1	
Corp Carlsbad Unified School District				24,000,000 1	
Carlsbad Unified School District (SDALG)					
Chula Vista	30,150,000	2			
Chula Vista CFD No 99-1	· · · ·				
Chula Vista Elementary School District				15,880,000 2	
Chula Vista Elementary School District (SDALG)					
Chula Vista Housing Authority					
Chula Vista Public Financing Authority					
Del Mar Union School District (SDALG)					
Encinitas Public Financing Authority					
Encinitas Union School District (SDALG)					
Escondido CFD No 2000-01					
Escondido Joint Powers Financing Authority					
Escondido Union High School District (SDALG)					
Escondido Union School District				5,900,000 1	
Escondido Union School District (SDALG)					
Fallbrook Union High School District (SDALG)					
Grossmont-Cuyamaca Community College District (CCCFA)					



1

	NOTES/ COMMERCIAL PAPER		GENERAL OBLIGATION BONDS		LES/LTD TAX OBLIGATION BONDS	PUBLIC LEASE/ ENTERPRISE/ REVENUE BONDS	CONDUIT REVENUE BONDS
ISSUER							
San Diego County							
Jamul-Dulzura Union Elementary School District (SDALG) La Mesa	1,185,000	1					
La Mesa (CSCDA)	1,005,000	1					
Lakeside Fire Protection District (CSCDA)	1,950,000	1					
Lemon Grove							5,455,000
MiraCosta Community College District (CCCFA)	4,880,000	1					
Mountain Empire Unified School District (SDALG)	500,000	1					
National City (CSCDA)	1,460,000	1					
National City Community Development Commission							
North County Fire Protection District (CSCDA)	1,645,000	1					
Oceanside Community Development Commission							13,325,000
Oceanside Unified School District			20,000,000	1			
Palomar Community College District (CCCFA)	1,900,000	1					
Poway							
Poway Redevelopment Agency							
Poway Unified School District (SDALG)	10,000,000	1					
Poway Unified School District CFD No 10					16,045,000	2	
Ramona Municipal Water District							
San Diego	73,000,000	1					
San Diego Community College District (CCCFA)	14,270,000	1					
San Diego County	45,156,000	2					
San Diego County (SDALG)	150,000,000	1					
San Diego County Housing Authority							4,438,000
San Diego Housing Authority	21,500,000	2					31,125,000
San Diego Housing and Finance Agency							
San Diego Redevelopment Agency							
San Diego Unified School District	170,000,000	1	199,995,712	1			
San Marcos CFD No 99-01					15,590,000	7	

CALIFORNIA Debt and Nivestment Advisory Cornession	TABLE 10 SUMMARY OF 2001 LOCAL DEBT FINANCINGS BY TYPE OF DEBT INSTRUMENT (AGGREGATE \$ AMOUNT ISSUED AND NUMBER ISSUES <sup>1</sup> )							
	SPECIAL	TAX ALLOCATION		CERTIFICATES OF PARTICIPATION				
ISSUBR	BONDS	BONDS	OTHER BONDS	AND LEASES	OTHER			
San Diego County								
Jamul-Dulzura Union Elementary School District (SDALG) La Mesa				1,271,819	1			
La Mesa (CSCDA)								
Lakeside Fire Protection District (CSCDA)								
Lemon Grove MiraCosta Community College District (CCCFA)								
Miracosta Community College District (CCCFA) Mountain Empire Unified School District (SDALG)								
National City (CSCDA)		38,500,000	2					
National City Community Development Commission		30,300,000	-					
North County Fire Protection District (CSCDA)								
Oceanside Community Development Commission Oceanside Unified School District								
Palomar Community College District (CCCFA)								
Poway	290,350	L _						
Poway Redevelopment Agency		76,395,000	1					
Poway Unified School District (SDALG)								
Poway Unified School District CFD No 10								
Ramona Municipal Water District				9,163,234	1			
San Diego								
San Diego Community College District (CCCFA)								
San Diego County				92,230,000	3			
San Diego County (SDALG)								
San Diego County Housing Authority								
San Diego Housing Authority								
				82,595,000	2			
San Diego Housing and Finance Agency								
-		58,425,100	1					
San Diego Housing and Finance Agency		58,425,100	1					



ISSUER	NOTES/ COMMERCIAL <u>PAPER</u>		GENERAL OBLIGATION <u>EONDS</u>		ALES/LTD TAX OBLIGATION BONDS		UBLIC LEASE/ ENTERPRISE/ EVENUE BONDS		CONDUIT REVENUE BONDS	
San Diego County										
San Marcos Public Facilities Authority							69,645,000	3		
San Marcos School Financing Authority							10,380,000	1		
San Marcos Unified School District CFD No 1					3,850,000	1	10,000,000	-		
San Marcos Unified School District CFD No 1					3,830,000	1				
San Marcos Unified School District CFD No 3					2,700,000	1				
San Marcos Unified School District CFD NO 3 San Miguel Consolidated Fire Protection District (CSCDA)	3,405,000	1			2,,,00,000	-				
San Pasqual Union School District (SDALG)	250,000	1							•	
San Ysidro School District			9,885,000	1						
San Ysidro School District (SDALG)	3,465,000	l								
Santee School District (SDALG)	2,810,000	1								
Solana Beach School District (SDALG)	3,785,000	1								
Solana Beach School District CFD No 2000-1					4,050,000	l				
Southern California Tobacco Securitization Authority										
Southwestern Community College District	•		40,000,000	1			-			
Sweetwater Union High School District			38,000,000	1						
Vista Community Development Commission										
Vista Unified School District (SDALG)	5,000,000	1								
Total, San Diego County	570,206,000	33	322,880,712	7	68,150,000	15	161,540,000	9	103,367,000 1	.7
San Francisco County							×			
San Francisco City & County			88,785,000	5						
San Francisco City & County Airport Commission							488,525,000	2		
San Francisco City & County Public Utilities Commission							140,000,000	1		
San Francisco City & County Redevelopment Agency									22,602,500	3
San Francisco City & County Redevelopment Agency CFD No 4					16,560,000	1				
San Francisco City & County Redevelopment Agency CFD No 6					54,000,000	1				

California Dert and Anvestigent Agivisory Commession	SUM (AGGREGA								
ISSUKR	SPECIAL ASSESSMENT BONDS		TAX ALLOCATION BONDS		OTHER BONDS	-	ERTIFICATES OF PARTICIPATION AND LEASES		OTHER
San Diego County									
San Marcos Public Facilities Authority									
San Marcos School Financing Authority									
San Marcos Unified School District CFD No 1									
San Marcos Unified School District CFD No 2									
San Marcos Unified School District CFD No 3									
San Miguel Consolidated Fire Protection District (CSCDA) San Pasqual Union School District (SDALG)									
San Ysidro School District							7,075,000	1	
San Ysidro School District (SDALG)									
Santee School District (SDALG)			•						
Solana Beach School District (SDALG)									
Solana Beach School District CFD No 2000-1									
Southern California Tobacco Securitization Authority Southwestern Community College District					466,840,000	2			
Sweetwater Union High School District							64,575,000	2	
Vista Community Development Commission			12,150,000	1					
Vista Unified School District (SDALG)					•				
Total, San Diego County	30,440,350	3	185,470,100	5	466,840,000	2	303,760,053	15	
San Francisco County					CA 855 000			-	
San Francisco City & County					60,755,000	1	52,630,000	3	
San Francisco City & County Airport Commission									
San Francisco City & County Public Utilities Commission San Francisco City & County Redevelopment Agency San Francisco City & County Redevelopment Agency CFD No 4									
San Francisco City & County Redevelopment Agency CFD No 6			40,135,000	1					



* 8 6 1 1 1	NOTES/ COMMERCIAL PAPER		GENERAL OBLIGATION BONDS	s	ALES/LTD TAX OBLIGATION BONDS		PUBLIC LEASE/ ENTERPRISE/ REVENUE BONDS		CONDUIT REVENUE BONDS
ISSUER						-			
San Francisco County									
San Francisco City & County Redevelopment Financing Authority San Francisco Community College District									
San Francisco Community College District									
(CCCFA)	10,030,000	1							
San Francisco Unified School District	70,000,000	1							
San Francisco Uptown Parking Corporation							19,000,000	1	
Total, San Francisco County	80,030,000	2	88,785,000	5	70,560,000	2	647,525,000	4	22,602,500
San Joaquin County									
Delta Farms Reclamation District No 2042 CFD No 2001-1					8,245,000	1			
Escalon Unified School District (CSCRPA)	2,590,000	1							
Jefferson Elementary School District (CSCRPA)	660,000	1							
Lammersville Elementary School District (CSCRPA) Lathrop	270,000	1	(						
Lincoln Unified School District (CSCRPA)	5,000,000	1							
Linden Unified School District (CSCRPA)	3,030,000	1							
Lodi Financing Corporation	-,	-							
Lodi Unified School District (CVSFA)	14,000,000	1							
Manteca Unified School District (CSCRPA)	6,000,000	1							
Manteca Unified School District CFD No 1989-1	-,				14,995,866	1			
Manteca Unified School District CFD No 1989-2					24,180,000	1			
New Hope Elementary School District (CSCRPA)	65,000	1							
Oak View Union Elementary School District (CSCRPA)	220,000	1							
Ripon Unified School District (CSCRPA)	860,000	1							
San Joaquin County									
San Joaquin County Board of Education (CSCRPA)	5,365,000	1							-
San Joaquin County Housing Authority									4,860,000
San Joaquin Delta Community College District (CCCFA)	4,010,000	1							

2 🔍

CALFORNIA Dert and Investment Advisory Commission	SUMM				
ISSUER	SPECIAL ASSESSMENT BONDS	TAX ALLOCATION BONDS	OTHER BONDS	CERTIFICATES OF PARTICIPATION AND LEASES	OTHER
San Francisco County					
San Francisco City & County Redevelopment Financing Authority San Francisco Community College District				18,200,000	1
San Francisco Community College District (CCCFA) San Francisco Unified School District					
San Francisco Uptown Parking Corporation					
Total, San Francisco County		40,135,000	1 60,755,000	1 70,830,000	4
San Joaquin County					
Delta Farms Reclamation District No 2042 CFD No 2001-1					
Escalon Unified School District (CSCRPA)					
Jefferson Elementary School District (CSCRPA)					
Lammersville Elementary School District (CSCRPA)	14,785,000	•			
Lathrop	14,705,000	T			
Lincoln Unified School District (CSCRPA)					
Linden Unified School District (CSCRPA)				4,875,000	4
Lodi Financing Corporation				1,070,000	
Lodi Unified School District (CVSFA)					
Manteca Unified School District (CSCRPA)					
Manteca Unified School District CFD No 1989-1					
Manteca Unified School District CFD No 1989-2					
New Hope Elementary School District (CSCRPA)					
Oak View Union Elementary School District (CSCRPA) Ripon Unified School District (CSCRPA)					
San Joaquin County				60,421	1
San Joaquin County Board of Education (CSCRPA)				•	
San Joaquin County Housing Authority					
our conders comel more was seenered					



Ð,

	NOTES/ COMMERCIAL PAPER		GENERAL OBLIGATION BONDS		LES/LTD TAX OBLIGATION BONDS	PUBLIC LEASE/ ENTERPRISE/ REVENUE BONDS	I	CONDUIT REVENUE BONDS
ISSUER						·····	-	
San Joaquin County								·
Stockton								10,910,000
Stockton (CSCDA)	5,435,000	1						
Stockton CFD No 1					3,220,000	1		
Stockton CFD No 2001-1								
Stockton Unified School District			22,800,000	1				
Stockton Unified School District (CVSFA)	14,000,000	1						
Tracy CFD No 2000-1					6,710,000	1		
Tracy CFD No 98-1					29,000,000	1		
Tracy Community Development Agency								
Tracy Joint Unified School District (CSCRPA)	6,500,000	1						
Total, San Joaquin County	68,005,000	15	22,800,000	1	86,350,866	6		15,770,000
San Luis Obispo County								
El Paso De Robles			6,999,603	1				
Grover Beach Improvement Agency	2,000,000	1						
Lucia Mar Unified School District	4,000,000	1						
Pismo Beach Redevelopment Agency								
San Luis Coastal Unified School District	5,000,000	1						
San Luis Obispo Capital Improvement Board						12,415,000	1	
San Luis Obispo County (CSCDA)	5,855,000	1						
San Luis Obispo County Office of Education	20,065,000	1						
Total, San Luis Obispo County	36,920,000	5	6,999,603	1		12,415,000	1	
San Mateo County								
Bayshore Elementary School District (CSCRPA)	700,000	1						
Belmont Joint Powers Financing Authority						7,500,000	1	
Belmont-Redwood Shores School District (CSCRPA)	4,100,000	1						
Brisbane								
Brisbane Elementary School District (CSCRPA)	1,300,000	1						
Brisbane Public Financing Authority						35,235,000	2	

¥ ■	
NVESTMENT	
A DVISORY	
V <del>y</del>	

•

lacksquare

ISSUER	SPECIAL ASSESSMENT <u>BONDS</u>		TAX ALLOCATION <u>BONDS</u>		OTHER BONDS	CERTIFICATES OF PARTICIPATION AND LEASES		OTHER	
San Joaquin County									
Stockton	1,989,000	1							
Stockton (CSCDA)									
Stockton CFD No 1									
Stockton CFD No 2001-1								6,180,000	1
Stockton Unified School District									
Stockton Unified School District (CVSFA)									
Tracy CFD No 2000-1									
Tracy CFD No 98-1									
Tracy Community Development Agency			15,000,000	1					
Tracy Joint Unified School District (CSCRPA)									
Total, San Joaquin County	16,774,000	2	15,000,000	1		4,935,421	5	6,180,000	1
San Luis Obispo County									
El Paso De Robles									
Grover Beach Improvement Agency									
Lucia Mar Unified School District						263,720	1		
Pigmo Beach Redevelopment Agency			1,795,000	1					
San Luis Coastal Unified School District									
San Luis Obispo Capital Improvement Board									
San Luis Obispo County (CSCDA)									
San Luis Obispo County Office of Education									
Total, San Luis Obispo County			1,795,000	1		263,720	1		
San Mateo County									
Bayshore Elementary School District (CSCRPA)									
Belmont Joint Powers Financing Authority									
Belmont-Redwood Shores School District (CSCRPA)									
Brisbane	14,425,000	2							
Brisbane Elementary School District (CSCRPA)									
Brisbane Public Financing Authority									



	NOTES/ COMMERCIAL PAPER		GENERAL OBLIGATION BONDS		LES/LTD TAX OBLIGATION	E	BLIC LEASE/ INTERPRISE/ IVENUE BONDS		CONDUIT REVENUE BONDS
ISSUER	PAPER		BONDS		BONDS	<u>rc</u>	VENDE BONDS		REVENUE BONDS
San Mateo County									
Brisbane Redevelopment Agency									
Burlingame Elementary School District (CSCRPA)	5,000,000	1							
Burlingame Financing Authority							15,000,000	1	
Cabrillo Unified School District (CSCRPA)	5,000,000	1							
Daly City									
Foster City Community Development Agency									
Hillsborough City School District	4,000,000	1							
Jefferson Union High School District (CSCRPA)	5,000,000	1							
La Honda-Pescadero Unified School District (CSCRPA)	1,250,000	1							
Laguna Salada Union Elementary School District (CSCRPA)	5,000,000	1							
Las Lomitas Elementary School District			6,000,000	1					
Las Lomitas Elementary School District (CSCRPA)	2,750,000	1							
Menlo Park City Elementary School District ·(CSCRPA)	2,475,000	1							
Millbrae			10,600,000	1					
Millbrae Elementary School District (CSCRPA)	3,500,000	1							
Portola Valley Elementary School District (CSCRPA)	1,600,000	1		•					
Portola Valley School District	-		11,000,000	1					
Ravenswood City School District	4,000,000	1	2,500,000	1					
Redwood City Elementary School District									
Redwood City Elementary School District (CSCRPA)	5,000,000	1							
Redwood Shores CFD No 99-1					5,045,000	1			
San Bruno Park Elementary School District (CSCRPA)	4,500,000	1							
San Mateo County Board of Education (CSCRPA)	4,000,000	1							
San Mateo County Community College District (CCCFA)	14,645,000	1							
San Mateo County Joint Powers Financing Authority							32,890,000	1	

CALEFORNIA DEBT AND K INVESTMENT

ISSUER	SPECIAL ASSESSMENT <u>BONDS</u>	TAX ALLOCATION BONDS		OTHER BONDS	CERTIFICATES OF PARTICIPATION AND LEASES	OTHER
San Mateo County						
Brisbane Redevelopment Agency		15,000,000	1			
Burlingame Elementary School District (CSCRPA)						
Burlingame Financing Authority						
Cabrillo Unified School District (CSCRPA)						
Daly City					1,184,477	1
Foster City Community Development Agency		27,010,000	1			
Hillsborough City School District						
Jefferson Union High School District (CSCRPA)						
La Honda-Pescadero Unified School District (CSCRPA)						
Laguna Salada Union Elementary School District (CSCRPA)						
Las Lomitas Elementary School District						
Las Lomitas Elementary School District (CSCRPA)						
Menlo Park City Elementary School District (CSCRPA)						
Millbrae						
Millbrae Elementary School District (CSCRPA)						
Portola Valley Elementary School District (CSCRPA)						
Portola Valley School District						
Ravenswood City School District						
Redwood City Elementary School District	•				1,213,519	1
Redwood City Elementary School District (CSCRPA)						
Redwood Shores CFD No 99-1						
San Bruno Park Elementary School District (CSCRPA)						
San Mateo County Board of Education (CSCRPA)						
San Mateo County Community College District (CCCFA)						
San Mateo County Joint Powers Financing Authority						



ISSUER	NOTES/ COMMERCIAL <u>PAPER</u>		GENERAL OBLIGATION BONDS		ALES/LTD TAX OBLIGATION BONDS		UBLIC LEASE/ ENTERPRISE/ EVENUE BONDS		CONDUIT <u>REVENUE BONDS</u>
San Mateo County									
San Mateo Redevelopment Agency									
San Mateo Union High School District			60,000,000	1				-	
San Mateo Union High School District (CSCRPA)	11,870,000	1	,,	-					
San Mateo-Foster City School District		-	16,000,000	1					
San Mateo-Foster City School District (CSCRPA)	6,930,000	1							
Sequoia Union High School District (CSCRPA)	7,500,000	1							
South San Francisco Unified School District (CSCRPA) Woodside	5,940,000	1							
Woodside Elementary School District (CSCRPA)	1,325,000	1							
Total, San Mateo County	107,385,000	23	106,100,000	6	5,045,000	1	90,625,000	5	
Santa Barbara County									
Buellton Union Elementary School District			3,365,000	1					
Buellton Union Elementary School District (CSCRPA)	485,000	1							
Carpinteria Unified School District (CSCRPA)	4,500,000	1							
Cold Spring Elementary School District (CSCRPA)	500,000	1							
College Elementary School District (CSCRPA)	640,000	1							
Goleta Union Elementary School District (SBSFA)	5,000,000	1							
Lompoc Unified School District (CSCRPA)	4,500,000	1							
Orcutt Union Elementary School District			5,000,000	1					
Orcutt Union Elementary School District (CSCRPA)	4,080,000	1							
Santa Barbara County	37,000,000	1							
Santa Barbara Elementary School District (SBSFA)	4,200,000	1							
Santa Barbara High School District (SBSFA)	8,200,000	1							
Santa Barbara Housing Authority	3,665,000	2							
Santa Barbara Redevelopment Agency									
Santa Maria-Bonita School District									

$\bullet$	
$\bullet$	
•	
$\bullet$	тес
$\bullet$	185
$\bullet$	Sar
	Sar

CALIFORNIA

DEBT AND

NVESTMENT

ADVISORY

Connession

ISSUER	SPECIAL ASSESSMENT <u>BONDS</u>	TAX ALLOCATION BONDS	OTHER	CERTIFICATES OF PARTICIPATION BONDS AND LEASES	OTHER
San Mateo County					
San Mateo Redevelopment Agency		42,570,000	1		
San Mateo Union High School District					
San Mateo Union High School District (CSCRPA)					
San Mateo-Foster City School District					
San Mateo-Foster City School District (CSCRPA)					
Sequoia Union High School District (CSCRPA)					
South San Francisco Unified School District (CSCRPA)					
Woodside				959,000	1
Woodside Elementary School District (CSCRPA)					
Total, San Mateo County	14,425,000	2 84,580,000	3	3,356,996	3
Santa Barbara County					
Buellton Union Elementary School District				4,060,000	1
Buellton Union Elementary School District (CSCRPA)					
Carpinteria Unified School District (CSCRPA)					
Cold Spring Elementary School District (CSCRPA)				-	
College Elementary School District (CSCRPA)					
Goleta Union Elementary School District (SBSFA)					
Lompoc Unified School District (CSCRPA)					
Orcutt Union Elementary School District					
Orcutt Union Elementary School District (CSCRPA)					
Santa Barbara County				31,425,000	1
Santa Barbara Elementary School District (SESFA)					
Santa Barbara High School District (SBSFA)					
Santa Barbara Housing Authority					
Santa Barbara Redevelopment Agency		38,855,000	1		
Santa Maria-Bonita School District				9,435,000	1



.

### TABLE 10 SUMMARY OF 2001 LOCAL DEBT FINANCINGS BY TYPE OF DEBT INSTRUMENT (AGGREGATE \$ AMOUNT ISSUED AND NUMBER OF ISSUES<sup>1</sup>)

	NOTES/ COMMERCIAL PAPER		GENERAL OBLIGATION BONDS	SALES/LTD TAX OBLIGATION BONDS	PUBLIC LEASE/ ENTERPRISE/ REVENUE BONDS	CONDUIT REVENUE BONDS
ISSUBR						
Santa Barbara County						
Santa Maria-Bonita School District (CSCRPA)	565,000	1				
Santa Ynez Valley Union High School District (CSCRPA)	1,410,000	1				
Solvang				•		
Total, Santa Barbara County	74,745,000	14	8,365,000	2		
Santa Clara County						
Allan Hancock Joint Community College District (CCCFA)	4,880,000	1				
Berryessa Union Elementary School District			17,999,707	1	-	
Berryessa Union Elementary School District (CSCRPA)	6,000,000	1				
Cambrian School District	1,930,000	1				
Campbell Union Elementary School District	7,500,000	1				
Campbell Union High School District			35,000,000	1		
Campbell Union High School District (CSCRPA)	2,650,000	1				
Cupertino			•			1,600,000
Cupertino Union School District	7,500,000	1	30,000,000	1		
East Side Union High School District	12,700,000	1				
Foothill-De Anza Community College District (CSCRPA)	5,500,000	1				
Franklin-McKinley Elementary School District			8,999,326	1		
Franklin-McKinley School District (CSCRPA)	3,270,000	1				
Fremont Union High School District	11,000,000	1				
Gavilan Joint Community College District (CCCFA)	2,680,000	1				
Gilroy Unified School District						
Gilroy Unified School District (CSCRPA)	2,950,000	1				
Loma Prieta Joint Union Elementary School District (CSCRPA)	1,405,000	1		_		
Los Altos School District	4,500,000	1	46,699,049	2		
Los Gatos Union School District			35,000,000	1		
Los Gatos Union School District (CSCRPA)	1,500,000	1				

CALIFORNIA Debt and Invegtment Advisory Conimession	SUMMA				
SSUER	SPECIAL ASSESSMENT BONDS	TAX ALLOCATION BONDS	OTHER BONDS	CERTIFICATES OF PARTICIPATION AND LEASES	OTHER
Santa Barbara County					
Janta Maria-Bonita School District (CSCRPA)		•			
Santa Ynez Valley Union High School District (CSCRPA) Solvang			·	3,000,000	1
Total, Santa Barbara County		38,855,000	1	47,920,000	4
Santa Clara County					
Allan Hancock Joint Community College District (CCCFA)					
Serryessa Union Blementary School District					
Berryessa Union Elementary School District (CSCRPA)					
Cambrian School District					
Campbell Union Elementary School District					
Campbell Union High School District					
Campbell Union High School District (CSCRPA)					
Cupertino Cupertino Union School District					
Rast Side Union High School District					
Foothill-De Anza Community College District (CSCRPA)					
Franklin-McKinley Blementary School District					
Franklin-McKinley School District (CSCRPA)					
Fremont Union High School District					
Gavilan Joint Community College District (CCCFA)					
Gilroy Unified School District				31,250,000	T
Gilroy Unified School District (CSCRPA)					
Loma Prieta Joint Union Elementary School District (CSCRPA) Los Altos School District					
Los Gatos Union School District					



ISSUER	NOTES/ COMMERCIAL <u>PAPER</u>		GENERAL OBLIGATION BONDS		ALES/LTD TAX OBLIGATION BONDS		UBLIC LEASE/ ENTERPRISE/ EVENUE BONDS	R	CONDUIT EVENUE BONDS
Santa Clara County									
Los Gatos-Saratoga Joint Union High School									
District			•						
Los Gatos-Saratoga Joint Union High School District (CSCRPA)	5,000,000	1							
Luther Burbank School District (CSCRPA)	440,000	1							
Milpitas Unified School District	3,000,000	1	17,250,000	1					
Moreland School District	2,800,000	1	7,999,768	2					
Morgan Hill Unified School District (CSCRPA)	7,690,000	1							
Mountain View									
Mountain View Shoreline Regional Park Community									
Mountain View-Los Altos Union High School District	3,000,000	1							,
Mountain View-Whisman School District	4,180,000	1	5,000,000	1					
Mt Pleasant Elementary School District			4,800,000	1					
Mt Pleasant Elementary School District (CSCRPA)	4,955,000	1							
Oak Grove School District			15,000,000	1					
Orchard School District			15,999,913	1					
Orchard School District (CSCRPA)	1,500,000	1							
Palo Alto									
Palo Alto Unified School District (CSCRPA)	8,000,000	1							
San Jose			71,000,000	1			158,455,000	1	60,790,000
San Jose CFD No 6					12,200,000	1			
San Jose Financing Authority							311,315,000	7	
San Jose Unified School District	40,000,000	1	87,820,000	2					
Santa Clara County									
Santa Clara County Housing Authority									25,335,000
Santa Clara Unified School District	12,000,000	1							
Santa Clara Valley Transportation Authority					200,000,000	1			
Santa Maria Joint Union High School District (SBSFA)	5,000,000	1							

CALEDENIA Debt and Investment Advisory Condussion	SUMA (AGGREGA					
ISSUER	SPECIAL ASSESSMENT <u>BONDS</u>	TAX ALLOCATION BONDS	OTHER BONDS	CERTIFICATES OF PARTICIPATION AND LEASES		OTHER
Santa Clara County						
Los Gatos-Saratoga Joint Union High School District Los Gatos-Saratoga Joint Union High School District (CSCRPA) Luther Burbank School District (CSCRPA)				4,990,000	1	
Milpitas Unified School District						
Moreland School District						
Morgan Hill Unified School District (CSCRPA)						
Mountain View				10,720,000	1	
Mountain View Shoreline Regional Park Community		17,520,000	1			
Mountain View-Los Altos Union High School District Mountain View-Whisman School District						
Mt Pleasant Elementary School District						
Mt Pleasant Elementary School District (CSCRPA)						
Oak Grove School District						
Orchard School District						
Orchard School District (CSCRPA)						
Palo Alto	9,135,000	1				
Palo Alto Unified School District (CSCRPA)						
San Jose	27,595,000	l				
San Jose CFD No 6						
San Jose Financing Authority						
San Jose Unified School District				16,620,000	1	
Santa Clara County				3,609,250	1	
Santa Clara County Housing Authority						
Santa Clara Unified School District				7,575,000	1	
Santa Clara Valley Transportation Authority						
Santa Maria Joint Union High School District (SBSFA)						



Đ

ISSUER	NOTES/ COMMERCIAL <u>PAPER</u>		GENERAL OBLIGATION BONDS	S	ALES/LTD TAX OBLIGATION BONDS		PUBLIC LEASE/ ENTERPRISE/ REVENUE BONDS		CONDUIT REVENUE BONDS
Santa Clara County									
Saratoga			15,000,000	1					
Saratoga Union Elementary School District (CSCRPA) Saratoga Union School District	2,300,000	1							
Sunnyvale									
Sunnyvale CFD No 1					36,000,000	1			
Sunnyvale Elementary School District	5,000,000	1							
Sunnyvale Financing Authority							32,115,000	1	
Union Elementary School District			29,481,172	1					
Union Elementary School District (CSCRPA)	5,600,000	1							
West Valley-Mission Community College District (CCCFA)	4,880,000	1							
Total, Santa Clara County	191,310,000	32	443,048,935	19	248,200,000	3	501,885,000	9	87,725,000 14
Santa Cruz County									
Cabrillo Community College District			20,002,009	1					
Cabrillo Community College District (CCCFA)	4,880,000	1							
San Lorenzo Valley Unified School District			8,700,921	1					
Santa Cruz									
Santa Cruz City Elementary School District			5,598,116	1					
Santa Cruz City High School District			11,997,434	1					
Santa Cruz County	16,000,000	1							
Santa Cruz County Board of Education	33,510,000	1							
- Santa Cruz County Public Financing Authority							11,900,000	1	
Scotts Valley Unified School District									
Soquel Union School District (CSCRPA)	2,830,000	1							
Total, Santa Cruz County	57,220,000	4	46,298,480	4			11,900,000	1	
Shasta County									

Anderson

Anderson Union High School District

CALFORNIA Debit and R Investment Advisory Commission	TABLE 10 SUMMARY OF 2001 LOCAL DEBT FINANCINGS BY TYPE OF DEBT INSTRUMENT (AGGREGATE \$ AMOUNT ISSUED AND NUMBER ISSUES <sup>1</sup> )								
SSUER	SPECIAL ASSESSMENT BONDS	TAX ALLOCATION BONDS	OTHER BONDS	CERTIFICATES OF PARTICIPATION AND LEASES	OTHER				
Santa Clara County									
Saratoga									
Saratoga Union Elementary School District (CSCRPA) Saratoga Union School District Sunnyvale				8,000,000 18,710,000					
Sunnyvale CFD No 1				,					
Sunnyvale Elementary School District									
Sunnyvale Financing Authority									
Union Elementary School District									
Union Blementary School District (CSCRPA)									
West Valley-Mission Community College District (CCCFA)									
Total, Santa Clara County	36,730,000	2 17,520,000	1	101,474,250	8				
Santa Cruz County									
Cabrillo Community College District									
Cabrillo Community College District (CCCFA)									
San Lorenzo Valley Unified School District									
Santa Cruz				11,915,000	2				
Santa Cruz City Elementary School District									
Santa Cruz City High School District									
Santa Cruz County									
Santa Cruz County Board of Education									
Santa Cruz County Public Financing Authority					_				
Scotts Valley Unified School District				4,200,000	1				
Soquel Union School District (CSCRPA)									
Total, Santa Cruz County				16,115,000	3				
Shasta County									
Anderson	2,076,000	1		232,570	1				
Anderson Union High School District	• • • • • •			13,735,000	1				



	NOTES/ COMMERCIAL PAPER		GENERAL OBLIGATION BONDS	SALES/LTD TAX OBLIGATION BONDS	PUBLIC LEASE/ ENTERPRISE/ REVENUE BONDS	CONDUIT REVENUE BONDS
ISSUER				<u> </u>		
Shasta County						
Cascade Union Elementary School District (CSCRPA)	1,980,000	1				
Cottonwood Union School District						
Enterprise Elementary School District (CSCRPA)	2,920,000	1				
Enterprise School District			4,765,000	1		
Fall River Joint Unified School District (CSCRPA)	1,835,000	1				
Feather River Community College District (CCCFA)	830,000	1				
Gateway Unified School District (CSCRPA)	5,600,000	1				
Happy Valley Union Elementary School District (CSCRPA)	535,000	l		·		
Junction Elementary School District (CSCRPA)	675,000	1				
Mountain Union Blementary School District (CSCRPA)	220,000	1				
Pacheco Union Elementary School District (CSCRPA)	1,000,000	1				
Redding Elementary School District (CSCRPA)	4,500,000	1				
Redding Redevelopment Agency					5,390,000	1
Shasta County (CSCDA)	4,880,000	1				
Shasta County Office of Education (CSCRPA)	3,000,000	1				
Shasta Union Elementary School District (CSCRPA)	265,000	1				
Shasta Union High School District (CSCRPA)	5,500,000	1				
Total, Shasta County	33,740,000	14	4,765,000	1	5,390,000	1
Sierra County						
Sierra County (CSCDA)	920,000	1				
Total, Sierra County	920,000	1				
Siskiyou County						
Siskiyou County (CSCDA)	4,880,000	1				
Siskiyou Joint Community College District (CCCFA)	1,635,000	1				

CALLFORNIA DEET AND NVESTMENT Advisory Condicession	TABLE 10 SUMMARY OF 2001 LOCAL DEBT FINANCINGS BY TYPE OF DEBT INSTRUMENT (AGGREGATE \$ AMOUNT ISSUED AND NUMBER ISSUES <sup>1</sup> )									
ISSUER	SPECIAL ASSESSMENT BONDS	TAX ALLOCATION BONDS	OTHER BONDS	CERTIFICATES OF PARTICIPATION AND LEASES	OTHER					
Shasta_County										
Cascade Union Elementary School District (CSCRPA)										
Cottonwood Union School District				90,000 1						
Enterprise Elementary School District (CSCRPA)										
Enterprise School District										
Fall River Joint Unified School District (CSCRPA)										
Feather River Community College District (CCCFA) Gateway Unified School District (CSCRPA)										
Happy Valley Union Elementary School District (CSCRPA) Junction Elementary School District (CSCRPA)										
Mountain Union Elementary School District (CSCRPA) Pacheco Union Elementary School District (CSCRPA)										
Redding Elementary School District (CSCRPA)										
Redding Redevelopment Agency		9,500,000	2							
Shasta County (CSCDA)										
Shasta County Office of Education (CSCRPA)										
Shasta Union Elementary School District (CSCRPA)										
Shasta Union High School District (CSCRPA) Total, Shasta County	2,076,000	1 9,500,000	2	14,057,570 3						
Sierra County										
Sierra County (CSCDA)										
Total, Sierra County										
Siskiyou County										
Siskiyou County (CSCDA)										
Siskiyou Joint Community College District										



1

· ·	NOTES/ COMMERCIAL		GENERAL OBLIGATION		LES/LTD TAX OBLIGATION	R	BLIC LEASE/ NTERPRISE/		CONDUIT
ISSUER	PAPER		BONDS		BONDS	RE	VENUE BONDS		REVENUE BONDS
Siskiyou County									
Total, Siskiyou County	6,515,000	2							
Solano County									
Benicia Unified School District			3,744,994	1					
Benicia Unified School District (CSCRPA)	4,455,000	1							
Dixon Unified School District									
Dixon Unified School District (CSCRPA)	4,000,000	1							
Fairfield	5,410,000	1							
Fairfield Redevelopment Agency	3,890,000	1							
Fairfield-Suisun Sewer District							21,370,000	1	
Fairfield-Suisun Unified School District	5,000,000	1							
Marine World Joint Powers Authority	24,000,000	2							
Solano County									
Solano County (CSCDA)	20,675,000	1							
Solano County Board of Education (CSCRPA)	5,000,000	1							
Solano County Community College District (CCCPA)	4,880,000	1							
Travis Unified School District (CSCRPA)	3,275,000	1							
Vacaville Public Financing Authority									
Vacaville Unified School District	5,000,000	1							
Vallejo							23,075,000	1	10,600,000
Vallejo City Unified School District	12,200,000	1							
Vallejo City Unified School District CFD No 2					19,305,000	1			
Vallejo Redevelopment Agency									
Total, Solano County	97,785,000	13	3,744,994	1	19,305,000	1	44,445,000	2	10,600,000
Sonoma County									
Alexander Valley Union Elementary School District (CSCRPA)	85,000	1							
Bellevue Union Elementary School District (CSCRPA)	2,200,000	1							

Calefornia Debt and NVESTMENT Advisory Commession	TABLE 10 SUMMARY OF 2001 LOCAL DEBT FINANCINGS BY TYPE OF DEBT INSTRUMENT (AGGREGATE \$ AMOUNT ISSUED AND NUMBER ISSUES <sup>1</sup> )									
	SPECIAL ASSESSMENT BONDS	TAX ALLOCATION BONDS	OTHER BONDS	CERTIFICATES OF PARTICIPATION AND LEASES	OTHER					
ISSUER			<u></u>							
Siskiyou County										
Total, Siskiyou County										
Solano County										
Benicia Unified School District										
Benicia Unified School District (CSCRPA)										
Dixon Unified School District				5,695,000	1					
Dixon Unified School District (CSCRPA)										
Fairfield										
Fairfield Redevelopment Agency		-								
Fairfield-Suisun Sewer District										
Fairfield-Suisun Unified School District										
Marine World Joint Powers Authority					,					
Solano County				21,285,000	Ŧ					
Solano County (CSCDA)										
Solano County Board of Education (CSCRPA)										
Solano County Community College District (CCCFA)										
Travis Unified School District (CSCRPA)										
Vacaville Public Financing Authority		31,980,000	1							
Vacaville Unified School District										
Vallejo				17,500,000	2					
Vallejo City Unified School District										
Vallejo City Unified School District CFD No 2										
Vallejo Redevelopment Agency		5,410,000	1							
Total, Solano County		37,390,000	2	44,480,000	4					
Sonoma County										
Alexander Valley Union Elementary School District (CSCRPA) Bellevue Union Elementary School District (CSCRPA)										



ISSUER	NOTES/ COMMERCIAL PAPER		GENERAL OBLIGATION BONDS	SALES/LTD TAX OBLIGATION BONDS	PUBLIC LEASE/ ENTERPRISE/ REVENUE BONDS	CONDUIT REVENUE BONDS
Sonoma_County						
Bennett Valley Union Elementary School District (CSCRPA)	1,300,000	1.				
Cinnabar Blementary School District (CSCRPA)	360,000	1				
Cloverdale Unified School District			2,000,000	1		
Cloverdale Unified School District (CSCRPA)	2,750,000	1				
Cotati						
Cotati Community Redevelopment Agency						
Cotati-Rohnert Park Unified School District			33,640,000	3		
Cotati-Rohnert Park Unified School District (CSCRPA)	2,380,000	1				
Dunham Blementary School District (CSCRPA)	200,000	1				
Forestville County Sanitation District						
Forestville Union Elementary School District (CSCRPA)	720,000	1				
Geyserville Unified School District (CSCRPA)	515,000	1				
Gravenstein Union Elementary School District (CSCRPA)	590,000	1				
Guerneville School District (CSCRPA)	700,000 ·	1				
Harmony Union Elementary School District (CSCRPA)	375,000	1				
Healdsburg Unified School District (CSCRPA)	4,500,000	1				
Horicon Elementary School District (CSCRPA)	260,000	1				
Kenwood Blementary School District (CSCRPA)	400,000	1				
Liberty Elementary School District (CSCRPA)	105,000	1				
Mark West Union School District (CSCRPA)	770,000	1				
Oak Grove Union Elementary School District (CSCRPA)	725,000	1				
Old Adobe Union Elementary School District (CSCRPA)	3,000,000	1				
Petaluma					10,165,000	1
Petaluma City Elementary School District	3,225,000	1				
Petaluma Community Development Commission						
Piner-Olivet Union School District (CSCRPA)	1,965,000	1				

CALEFORNIA Debt and Nvestment Advisory Commission		RY OF 2001 : BY TYPE OF	ABLE 10 LOCAL DEBT FI DEBT INSTRUME ISSUED AND NU	INT	
ISSUER	SPECIAL ASSESSMENT BONDS	TAX ALLOCATION BONDS	OTHER BONDS	CERTIFICATES OF PARTICIPATION AND LEASES	OTHER
Sonoma County			•		
Bennett Valley Union Elementary School District (CSCRPA) Cinnabar Elementary School District (CSCRPA)					
Cloverdale Unified School District					
Cloverdale Unified School District (CSCRPA)					
Cotati	5,875,000 1				
Cotati Community Redevelopment Agency		8,128,740	2		
Cotati-Rohnert Park Unified School District					
Cotati-Rohnert Park Unified School District (CSCRPA) Dunham Elementary School District (CSCRPA)					
Forestville County Sanitation District				2,838,300 3	
Forestville Union Elementary School District (CSCRPA)					
Geyserville Unified School District (CSCRPA)					
Gravenstein Union Elementary School District (CSCRPA) Guerneville School District (CSCRPA)					
Harmony Union Elementary School District (CSCRPA)					
Healdsburg Unified School District (CSCRPA)					
Horicon Elementary School District (CSCRPA)					
Kenwood Elementary School District (CSCRPA)					
Liberty Elementary School District (CSCRPA)					
Mark West Union School District (CSCRPA)					
Oak Grove Union Elementary School District (CSCRPA) Old Adobe Union Elementary School District					
(CSCRPA)	4,206,184	>			
Petaluma Petaluma City Elementary School District	4,200,104	<b>L</b>			
Petaluma City Elementary School District Petaluma Community Development Commission		4,025,000	1		
Piner-Olivet Union School District (CSCRPA)		1,020,000	-		



ISSUER	NOTES/ COMMERCIAL <u>PAPER</u>		GENERAL OBLIGATION BONDS	SALES/LTD TAX OBLIGATION BONDS	PUBLIC LEASE/ ENTERPRISE/ REVENUE BONDS		CONDUIT REVENUE BONDS
Sonoma County							
Rincon Valley Union Elementary School District (CSCRFA) Rohnert Park	3,710,000	1					
Rohnert Park Community Development Commission							
Rohnert Park Housing Financing Authority							5,375,000
Roseland Elementary School District (CSCRPA)	1,465,000	1					
Santa Rosa	• •				41,970,000	2	
Santa Rosa High School District			15,985,000	1			
Santa Rosa School District/Santa Rosa High School District	11,000,000	1					
Sebastopol Union Blementary School District			6,529,828	3			
Sebastopol Union Blementary School District (CSCRPA)	1,605,000	1					
Sonoma County	43,000,000	1					
Sonoma County Board of Education (CSCRPA)	5,150,000	1					
Sonoma Public Financing Authority					2,250,000	1	
Sonoma Valley Unified School District	3,400,000	1					
Twin Hills Union Blementary School District (CSCRPA)	1,080,000	1					
West Sonoma County Union High School District (CSCRPA)	2,000,000	1					
Wilmar Union Elementary School District (CSCRPA)	280,000	1					
Windsor Joint Powers Financing Authority					6,785,000	1	
Windsor Unified School District (CSCRPA)	5,000,000	1					
Wright Elementary School District (CSCRPA)	1,600,000	1					
Total, Sonoma County	106,415,000	33	58,154,828	8	61,170,000	5	5,375,000
Stanislaus County							
Ceres Unified School District							
Denair Unified School District							
Empire Union School District							
Empire Union School District CFD No 1987-1				2,641,013	1		

Calefornia Debt and Nvestment Advisory Commission		ву ту	2001 PE OF	DEB:	10 L DEBT FIN I INSTRUME ED AND NUM	NT	JES <sup>1</sup> )		
SSUER	SPECIAL ASSESSMENT BONDS	ALLO	CATION ONDS		OTHER BONDS	CERTIFICA PARTICIP AND LE	ATION		OTHER
Sonoma County									
Rincon Valley Union Elementary School District (CSCRPA)									
Rohnert Park	1,825,000								
Rohnert Park Community Development Commission		8,2	200,000	1					
Rohnert Park Housing Financing Authority									
Roseland Elementary School District (CSCRPA)									
Santa Rosa									
Santa Rosa High School District									
Santa Rosa School District/Santa Rosa High School District									
Sebastopol Union Elementary School District Sebastopol Union Elementary School District (CSCRPA)									
Sonoma County									
Sonoma County Board of Education (CSCRPA)									
Sonoma Public Financing Authority									
Sonoma Valley Unified School District Twin Hills Union Elementary School District (CSCRPA)									
West Sonoma County Union High School District (CSCRPA)									
Wilmar Union Elementary School District (CSCRPA)									
Windsor Joint Powers Financing Authority									
Windsor Unified School District (CSCRPA)									
Wright Elementary School District (CSCRPA)	11 000 100		753 740	,				_	
Total, Sonoma County	11,906,184	4 20,	353,740	4		2,8	38,300	3	
Stanislaus County									
Ceres Unified School District							55,000	1	
Denair Unified School District							65,608	1	
Empire Union School District						6,8	40,000	1	



ł

### TABLE 10 SUMMARY OF 2001 LOCAL DEBT FINANCINGS BY TYPE OF DEBT INSTRUMENT (AGGREGATE \$ AMOUNT ISSUED AND NUMBER OF ISSUES<sup>1</sup>)

.

ISSUER	NOTES/ COMMERCIAL <u>PAPER</u>		GENERAL OBLIGATION BONDS		ALES/LTD TAX OBLIGATION BONDS	PUBLIC LEAS ENTERPRISE REVENUE BON	i i	CONDUIT REVENUE BONDS
Stanislaus County								
Hart-Ransom Union Elementary School District (CSCRPA)	275,000	1						
M-S-R Public Power Agency						64,230,	000	1
Modesto City Schools								
Newman-Crows Landing Unified School District			7,000,000	1				
Patterson								
Patterson Joint Unified School District			16,349,596	1				
Patterson Public Financing Authority						651,	000	1
Riverbank Public Financing Authority						1,700,	000	1
Salida Union School District								
Salida Union School District (CSCRPA)	2,000,000	1						
Stanislaus County Office of Education	35,030,000	1						
Stanislaus County Redevelopment Agency	4,525,000	1						
Stanislaus Union School District			5,505,000	1				
Turlock Irrigation District								
Turlock Joint Union High School District			2,300,000	1				
Western Hills Water District Diablo Grande CFD No 1					21,000,000	1		
Total, Stanislaus County	41,830,000	4	31,154,596	4	23,641,013	2 66,581,	000	3
Sutter County								
Yuba City								
Yuba City Unified School District (CVSFA)	6,300,000	1						
Total, Sutter County	6,300,000	1						
Tehama County								
Corning Union Elementary School District								
Corning Union Elementary School District (CSCRPA)	1,295,000	1					·	
Corning Union High School District (CSCRPA)	735,000	1						
Evergreen Union Elementary School District			1,980,000	1				

CALCORNIA Debt and Investment Advisory Commission	SUMM (AGGREGA				
SSUER	SPECIAL ASSESSMENT BONDS	TAX ALLOCATION BONDS	OTHER BONDS	CERTIFICATES OF PARTICIPATION AND LEASES	OTHER
Stanislaus County					
Hart-Ransom Union Elementary School District (CSCRPA) A-S-R Public Power Agency					
fodesto City Schools				7,260,000	1
Newman-Crows Landing Unified School District					
Patterson	2,735,000	1			
Patterson Joint Unified School District					
Patterson Public Financing Authority					
Riverbank Public Financing Authority					
Salida Union School District				5,000,000	2
Salida Union School District (CSCRPA)					
Stanislaus County Office of Education					
Stanislaus County Redevelopment Agency					
Stanislaus Union School District					
Turlock Irrigation District				40,900,000	1
Turlock Joint Union High School District					
Western Hills Water District Diablo Grande CFD No 1					
Total, Stanislaus County	2,735,000	1		62,420,608	7
Sutter County			1		
Yuba City	79,000	1		5,000,000	1
Yuba City Unified School District (CVSFA)					
Total, Sutter County	79,000	1		5,000,000	1
Tehama County					
Corning Union Elementary School District				815,000	1
Corning Union Blementary School District (CSCRPA) Corning Union High School District (CSCRPA)					



ISSUER	NOTES/ COMMERCIAL <u>PAPER</u>	•	GENERAL OBLIGATION BONDS	SALES/LTD TAX OBLIGATION <u>BONDS</u>	PUBLIC LEASE/ ENTERPRISE/ REVENUE BONDS	CONDUIT <u>REVENUE BONDS</u>
Tehama County						
Evergreen Union Elementary School District (CSCRPA)	740,000	1				
Flournoy Union Elementary School District (CSCRPA)	75,000	1				
Gerber Union Elementary School District (CSCRPA)	445,000	1				
Los Molinos Unified School District (CSCRPA)	645,000	1				
Manton Joint Union Blementary School District (CSCRPA)	80,000	1				
Red Bluff Joint Union High School District (CSCRPA)	3,000,000	1				
Red Bluff Union Elementary School District						
Red Bluff Union Elementary School District (CSCRPA)	2,500,000	1				
Total, Tehama County	9,515,000	9	1,980,000	1		
Trinity County						
Mountain Valley Unified School District (CSCRPA)	1,200,000	1				
Trinity County (CSCDA)	1,485,000	1				
Trinity County Board of Education (CSCRPA)	725,000	1				
Trinity Union High School District (CSCRPA)	1,000,000	1				
Total, Trinity County	4,410,000	4				
Tulare County						
Burton Elementary School District (CSCRPA)	1,245,000	1				
Cutler-Orosi Unified School District (CSCRPA)	4,000,000	1				
Dinuba Redevelopment Agency						
Dinuba Unified School District (CSCRPA)	2,885,000	1				
Exeter Union Elementary School District (CSCRPA)	955,000	1				
Exeter Union High School District			4,249,828	1		
Exeter Union High School District (CSCRPA)	1,340,000	1				
Farmersville Unified School District (CSCRPA)	1,305,000	1				

Calefornia Debt and R Investment Advisory Condession	TABLE 10 SUMMARY OF 2001 LOCAL DEBT FINANCINGS BY TYPE OF DEBT INSTRUMENT (AGGREGATE \$ AMOUNT ISSUED AND NUMBER ISSUES <sup>1</sup> )							
SSUER	SPECIAL ASSESSMENT BONDS	TAX ALLOCATION BONDS	OTHER BONDS	CERTIFICATES OF PARTICIPATION AND LEASES	OTHER			
Tehama County			· <u> </u>					
Svergreen Union Elementary School District (CSCRPA)								
Courney Union Elementary School District (CSCRPA)								
Gerber Union Elementary School District (CSCRPA)								
Los Molinos Unified School District (CSCRPA)					•			
Manton Joint Union Elementary School District (CSCRPA)								
Red Bluff Joint Union High School District (CSCRPA)								
Red Bluff Union Elementary School District				155,907	1			
Red Bluff Union Elementary School District (CSCRPA)								
Total, Tehama County				970,907	2			
Trinity County								
Mountain Valley Unified School District (CSCRPA)								
Trinity County (CSCDA)								
Trinity County Board of Education (CSCRPA)								
Trinity Union High School District (CSCRPA)								
Total, Trinity County								
Tulare County								
Burton Elementary School District (CSCRPA)								
Cutler-Orosi Unified School District (CSCRPA)								
Dinuba Redevelopment Agency		13,000,000	1					
Dinuba Unified School District (CSCRPA)								
Exeter Union Elementary School District (CSCRPA)								
Exeter Union High School District								
Exeter Union High School District (CSCRPA)								



	NOTES/ COMMERCIAL PAPER		GENERAL OBLIGATION BONDS	SALES/LTD TAX OBLIGATION BONDS	PUBLIC LEASE/ ENTERPRISE/ REVENUE BONDS	CONDUIT REVENUE BONDS
ISSUER				<u> </u>	<del></del>	
Tulare County						
Liberty Elementary School District			1,200,000	1		
Lindsay Unified School District (CSCRPA)	2,950,000	1				
Pixley Union Elementary School District	1,010,000	1				
Porterville	1,300,000	1				
Porterville Unified School District (CSCRPA)	6,000,000	1				
Sequoias Community College District (CCCFA)	4,880,000	1				
Strathmore Union High School District (CSCRPA)	185,000	1				
Terra Bella Union Elementary School District (CSCRPA)	1,010,000	1				
Tulare					20,000,000	1
Tulare (CSCDA)	1,165,000	1				
Tulare City Elementary School District (CSCRPA)	5,600,000	1				
Tulare County (CSCDA)	17,085,000	1				
Tulare Joint Union High School District (CSCRPA)	4,320,000	1				
Visalia	637,000	1				
Visalia Unified School District		_				
Visalia Unified School District (CVSFA)	15,000,000	1				
Woodlake (CSCDA)	195,000	1				
Woodlake Union Elementary School District (CSCRPA)	1,895,000	1				
Woodlake Union Elementary and Union High School District						
Woodlake Union High School District (CSCRPA)	1,105,000	1				
Woodville Elementary School District (CSCRPA)	740,000	1				
Total, Tulare County	76,807,000	23	5,449,828	2	20,000,000	1
Tuolumne County						
Belleview Elementary School District (CSCRPA)	140,000	1				
Big Oak Flat-Groveland Unified School District (CSCRPA)	1,470,000	1				

CALEORNIA Debt and NVESTMENT Advisory Compassion	TABLE 10 SUMMARY OF 2001 LOCAL DEBT FINANCINGS BY TYPE OF DEBT INSTRUMENT (AGGREGATE \$ AMOUNT ISSUED AND NUMBER ISSUES <sup>1</sup> )								
ISSURR	SPECIAL ASSESSMENT <u>BONDS</u>	TAX ALLOCATION BONDS	OTHER BONDS	CERTIFICATES OF PARTICIPATION AND LEASES	OTHER				
Tulare County									
Liberty Elementary School District									
Lindsay Unified School District (CSCRPA)									
Pixley Union Elementary School District									
Porterville									
Porterville Unified School District (CSCRPA)									
Sequoias Community College District (CCCFA)									
Strathmore Union High School District (CSCRPA)									
Terra Bella Union Elementary School District (CSCRPA)									
Tulare									
Tulare (CSCDA)									
Tulare City Elementary School District (CSCRPA)									
Tulare County (CSCDA)									
Tulare Joint Union High School District (CSCRPA)									
Visalia				<b>CAR DO</b>	1				
Visalia Unified School District				612,200	T				
Visalia Unified School District (CVSFA)									
Woodlake (CSCDA)									
Woodlake Union Elementary School District (CSCRPA)			•						
Woodlake Union Blementary and Union High School District				2,600,000	1				
Woodlake Union High School District (CSCRPA)									
Woodville Elementary School District (CSCRPA)									
Total, Tulare County		13,000,000	1	3,212,200	2				
Tuolumne_County									
Belleview Elementary School District (CSCRPA)									



Tastan	NOTES/ COMMERCIAL PAPER		GENERAL OBLIGATION BONDS	SALES/LTD TH OBLIGATION BONDS	X PUBLIC LEASE/ ENTERPRISE/ REVENUE BONDS	CONDUIT REVENUE BONDS
ISSUER						
Tuolumne County						
Curtis Creek Elementary School District (CSCRPA)	1,195,000	1				
Jamestown Blementary School District (CSCRPA)	455,000	1				
Sonora School District (CSCRPA)	1,500,000	1				
Sonora Union High School District (CSCRPA)	3,240,000	1				
Soulsbyville Elementary School District (CSCRPA)	400,000	1				
Summerville Union High School District (CSCRPA)	1,150,000	1				
Tuolumne County Board of Education (CSCRPA)	1,980,000	1				
Total, Tuolumne County	11,530,000	9				
Ventura County						
Briggs Elementary School District			1,250,000	1		
Briggs Elementary School District (CSCRPA)	130,000	1				
Camarillo	2,800,000	1				
Camrosa Water District					11,700,000	1
Conejo Valley Unified School District	10,120,000	1				
Fillmore Public Financing Authority					9,610,000	1
Fillmore Unified School District (CSCRPA)	2,170,000	1				
Hueneme Elementary School District (CSCRPA)	4,525,000	1				
Mesa Union Elementary School District (CSCRPA)	480,000	1				
Moorpark Redevelopment Agency						
Moorpark Unified School District	4,125,000	1				
Oak Park Unified School District (CSCRPA)	4,000,000	1				
Ocean View Elementary School District (CSCRPA)	2,200,000	1				
Ojai Unified School District			2,250,000	1		
Ojai Unified School District (CSCRPA)	5,000,000	1				
Oxnard Financing Authority						
Oxnard School District	7,000,000	1	54,375,000	· 4		
Pleasant Valley School District			12,600,000	1		

CALEGORNIA Debt and Advisory Concression	TABLE 10 SUMMARY OF 2001 LOCAL DEBT FINANCINGS BY TYPE OF DEBT INSTRUMENT (AGGREGATE \$ AMOUNT ISSUED AND NUMBER ISSUES <sup>1</sup> )									
SUER	SPECIAL ASSESSMENT BONDS	TAX ALLOCATION BONDS	OTHER BONDS	CERTIFICATES OF PARTICIPATION AND LEASES	OTHER					
Tuolumne County										
Curtis Creek Elementary School District (CSCRPA) Jamestown Elementary School District (CSCRPA)										
Sonora School District (CSCRPA)										
Sonora Union High School District (CSCRPA)										
Soulsbyville Elementary School District (CSCRPA) Summerville Union High School District (CSCRPA)										
Fuolumne County Board of Education (CSCRPA)										
Total, Tuolumne County										
Ventura County										
Briggs Elementary School District										
Briggs Elementary School District (CSCRPA)										
Camarillo										
Camrosa Water District										
Conejo Valley Unified School District										
Fillmore Public Financing Authority										
Fillmore Unified School District (CSCRPA)										
Hueneme Elementary School District (CSCRPA)										
Mesa Union Elementary School District (CSCRPA)										
Moorpark Redevelopment Agency		11,625,000	1							
Moorpark Unified School District										
Oak Park Unified School District (CSCRPA)										
Ocean View Elementary School District (CSCRPA)										
Ojai Unified School District										
Ojai Unified School District (CSCRPA)										
Oxnard Financing Authority				12,410,000 1						
Ownard School District										



	NOTES/ Commercial Paper		GENERAL OBLIGATION BONDS	OBL	S/LTD TAX IGATION SONDS	PUBLIC LEASE/ ENTERPRISE/ REVENUE BONDS	CONDUIT REVENUE BONDS
ISSUER				=			
Ventura County							
Rio Elementary School District							
Rio Elementary School District (CSCRPA)	3,300,000	1					
San Buenaventura							
Santa Paula Elementary School District (CSCRPA)	2,000,000	1					
Santa Paula Union High School District (CSCRPA)	645,000	1					
Simi Valley Unified School District (CSCRPA)	7,500,000	1					
Somis Union Elementary School District (CSCRPA)	265,000	1					
Ventura County	80,000,000	1					
Ventura County Community College District (CCCFA)	9,955,000	1					
Ventura Unified School District			12,500,000	1			
Ventura Unified School District (CSCRPA)	5,000,000	1					
Total, Ventura County	151,215,000	19	82,975,000	8		21,310,000	2
Yolo County							
Davis Joint Unified School District	8,000,000	1					
Davis Joint Unified School District CFD No 1					4,943,630	1	
Davis Joint Unified School District CFD No 2				1	4,500,000	1	
Esparto Unified School District (CSCRPA)	1,460,000	1					
Washington Unified School District			10,070,000	1			
West Sacramento CFD No 10					8,360,000	1	
West Sacramento CFD No 11					1,700,000	1	
West Sacramento CFD No 14					3,860,000	1	
West Sacramento CFD No 8				1	5,500,000	1	
Winters Joint Unified School District							
Winters Joint Unified School District (CSCRPA)	1,220,000	1					
Woodland							
Woodland (CSCDA)	1,535,000	1					
Woodland CFD No 1					7,045,000	1	

California Debt and Anvestment Advisory Commission	TABLE 10 SUMMARY OF 2001 LOCAL DEBT FINANCINGS BY TYPE OF DEBT INSTRUMENT (AGGREGATE \$ AMOUNT ISSUED AND NUMBER ISSUES <sup>1</sup> )								
ISSUER	SPECIAL ASSESSMENT <u>BONDS</u>	TAX ALLOCATION BONDS	OTHER BONDS	CERTIFICATES OF PARTICIPATION <u>AND LEASES</u>		OTHER			
Ventura County									
Rio Elementary School District				94,370	1				
Rio Elementary School District (CSCRPA)									
San Buenaventura				19,270,000	2				
Santa Paula Elementary School District (CSCRPA)									
Santa Paula Union High School District (CSCRPA)									
Simi Valley Unified School District (CSCRPA)									
Somis Union Elementary School District (CSCRPA)									
					_				
Ventura County				75,975,000	T				
Ventura County Community College District (CCCFA)									
Ventura Unified School District									
Ventura Unified School District (CSCRPA)									
Total, Ventura County		11,625,000	1	107,749,370	5				
Yolo County									
Davis Joint Unified School District									
Davis Joint Unified School District CFD No 1									
Davis Joint Unified School District CFD No 2									
Esparto Unified School District (CSCRPA)									
Washington Unified School District									
West Sacramento CFD No 10									
West Sacramento CFD No 11									
West Sacramento CFD No 14									
West Sacramento CFD No 8									
Winters Joint Unified School District				1,650,000	1				
Winters Joint Unified School District (CSCRPA)									
Woodland	12,399,000	1							
Woodland (CSCDA)									
Woodland CFD No 1									



	NOTES/ COMMERCIAL PAPER		GENERAL OBLIGATION BONDS		ALES/LTD TAX OBLIGATION BONDS	:	UBLIC LEASE/ ENTERPRISE/ EVENUE BONDS		CONDUIT REVENUE BONDS
ISSUER	PAPER		BONDS		BONDS	<u> </u>	BUBING BONDS		KAVANOB DOMDS
Yolo County									(
Woodland Finance Authority							12,795,000	1	
Woodland Joint Unified School District			10,500,000	1					
Yolo County (CSCDA)	4,880,000	1							
Yolo County Board of Education (CSCRPA)	4,200,000	1							(
Yolo County Housing Authority	1,217,000	1							
Total, Yolo County	22,512,000	7	20,570,000	2	55,908,630	7	12,795,000	1	
Yuba County									
Marysville Joint Unified School District	4,000,000	1							
Wheatland									
Wheatland Elementary School District (CSCRPA)	2,500,000	1		•					
Wheatland Union High School District (CSCRPA)	385,000	1							
Yuba Community College District	4,950,000	1							
Yuba County	12,500,000	1			·				
Total, Yuba County	24,335,000	5							
Multiple County									
ABAG Finance Authority For Nonprofit Corporations Alameda-Contra Costa Transit District									165,120,000 15
California Cities Home Ownership Authority									
California Statewide Communities Development Authority	29,611,116	11					82,440,000	4	1,667,564,261 107
East Bay Municipal Utility District							250,000,000	1	
Livermore Valley Joint Unified School District	6,000,000	1	20,000,000	1					
Metropolitan Water District of Southern California			172,950,000	2			620,470,000	4	
Modesto Irrigation District									
Peninsula Corridor Joint Powers Board	23,000,000	2							
Sacramento Municipal Utility District							378,610,000	4	
Sacramento-Yolo Port District						_	13,165,000	1	
San Francisco Bay Area Rapid Transit District					168,650,000	1			
					•				

Calefornia Debt and I mvertment Advisory Commission		RY OF 2001 L BY TYPE OF I	BLE 10 OCAL DEBT FIN DEBT INSTRUME SSUED AND NUM	INT	
ISSUER	SPECIAL ASSESSMENT BONDS	TAX ALLOCATION BONDS	OTHER BONDS	CERTIFICATES OF PARTICIPATION AND LEASES	OTHER
Yolo County					
Woodland Finance Authority Woodland Joint Unified School District		•			
Woodiand Joint Unified School District	-				
Yolo County Coscoa) Yolo County Board of Education (CSCRPA)					
Yolo County Housing Authority					
Total, Yolo County	12,399,000			1,650,000	1
Yuba County					
Marysville Joint Unified School District					
Wheatland				1,981,030	1
Wheatland Blementary School District (CSCRPA)					
Wheatland Union High School District (CSCRPA)					-
Yuba Community College District					
Yuba County					
Total, Yuba County				1,981,030	1
Multiple County					
ABAG Finance Authority For Nonprofit Corporations				12,000,000	2
Alameda-Contra Costa Transit District		•		23,800,000	1
California Cities Home Ownership Authority				60,750,000	1
California Statewide Communities Development Authority				13,095,565	3
East Bay Municipal Utility District					
Livermore Valley Joint Unified School District					
Metropolitan Water District of Southern California Modesto Irrigation District				98,600,000	1
Peninsula Corridor Joint Powers Board				-	
Sacramento Municipal Utility District					
Sacramento-Yolo Port District					
San Francisco Bay Area Rapid Transit District					



ISSUER	NOTES/ COMMERCIAL PAPER		GENERAL OBLIGATION BONDS	5	ALES/LTD TAX OBLIGATION BONDS	PUBLIC LEASE/ ENTERPRISE/ REVENUE BONDS		CONDUIT REVENUE BONDS
Multiple County								
San Luis Obispo County Community College District	13,000,000	1		_				
Santa Maria Joint Union High School District			18,000,000	1				
Shasta-Tehama-Trinity Joint Community College District (CCCFA)	2,925,000	1						
Southern California Home Financing Authority								101,630,000
Tahoe-Truckee Unified School District			36,990,000	2				
Total, Multiple County	74,536,116	16	247,940,000	6	168,650,000	1 1,344,685,000	14	1,934,314,261 120

Calefornia Debt and Mindestment Advisory Commission	TABLE 10 SUMMARY OF 2001 LOCAL DEBT FINANCINGS BY TYPE OF DEBT INSTRUMENT (AGGREGATE \$ AMOUNT ISSUED AND NUMBER ISSUES <sup>1</sup> )							
SSUER	SPECIAL ASSESSMENT BONDS	TAX ALLOCATION BONDS	OTHER BONDS	CERTIFICATES OF PARTICIPATION AND LEASES		OTHER		
<u>Multiple County</u> San Luis Obispo County Community College District Santa Maria Joint Union High School District								
Shasta-Tehama-Trinity Joint Community College District (CCCFA) Southern California Home Financing Authority								
Tahoe-Truckee Unified School District				180,843	1			

.

•

۰.



TABLE 11 SUMMARY OF 2001 LOCAL DEBT FINANCINGS BY PURPOSE OF THE FINANCING (AGGREGATE \$ AMOUNT ISSUED AND NUMBER OF ISSUES<sup>1</sup>)

2

ISSUBR	INTERIM FINANCE		EDUCATION		HOUSING		COMMERCIAL/ INDUSTRIAL <u>DEVELOPMENT</u>	
Alameda County								
Alameda City Unified School District	7,000,000	1						
Alameda County								
Alameda County Board Of Education	22,700,000	1						
Alameda County Industrial Development Authority							5,125,000	:
Albany (CSCDA)	3,800,000	1						
Albany Unified School District			11,390,000	1				
Association of Bay Area Governments								
Bay Area Toll Authority								
Berkeley	15,000,000	1						
Berkeley Unified School District	16,980,000	1	17,000,000	1				
Castro Valley Unified School District			8,100,000	1				
Chabot-Las Positas Community College District (CCCFA)	3,160,000	1						
Emeryville Public Financing Authority					3,420,000	1		
Fremont	9,500,000	1						
Fremont CFD No 1								
Fremont-Newark Community College District (CCCFA)	2,880,000	1						
Hayward					6,450,000	1		
Hayward Unified School District			18,004,580	2				
Hayward Unified School District (CSCRPA)	9,895,000	1						
Livermore Redevelopment Agency					29,800,000	1		
Livermore-Amador Valley Water Management Agency								
New Haven Unified School District	4,500,000	1						
Oakland	65,000,000	1						
Oakland Joint Powers Financing Authority					19,800,000	1		
Oakland Unified School District	40,000,000	1	100,215,000	1				
Peralta Community College District			54,770,000	4				
Peralta Community College District (CCCFA)	5,630,000	1						
Piedmont Unified School District			17,225,000	1				
Pleasanton					23,357,000	2		
Pleasanton Unified School District	6,000,000	1						



•

#### TABLE 11 SUMMARY OF 2001 LOCAL DEBT FINANCINGS BY PURPOSE OF THE FINANCING (AGGREGATE \$ AMOUNT ISSUED AND NUMBER ISSUES<sup>1</sup>)

	HOSPITALS/		CAPITAL IMPROVEMENTS/					
ISSUER	HEALTH CARE		PUBLIC WORKS		REDEVELOPMENT		OTHER	
Alameda County								
Alameda City Unified School District Alameda County			148,455,000	1				
-			140,433,000	-				
Alameda County Board Of Education								
Alameda County Industrial Development Authority Albany (CSCDA)			•					
Albany Unified School District								
Association of Bay Area Governments			514,815,000	3				
-			400,000,000	2				
Bay Area Toll Authority Berkeley			400,000,000	2				
Berkeley Unified School District								
Castro Valley Unified School District								
Chabot-Las Positas Community College District								
(CCCFA)								
Emeryville Public Financing Authority					23,000,000	1		
Fremont			44,915,000	2				
Fremont CFD No 1			30,000,000	1				
Fremont-Newark Community College District (CCCFA)								
Hayward			5,030,000	1				
Hayward Unified School District								
Hayward Unified School District (CSCRPA)								
Livermore Redevelopment Agency					36,775,000	1		
Livermore-Amador Valley Water Management Agency			142,385,000	1				
New Haven Unified School District								
Oakland			11,333,324	1			195,636,449	1
Oakland Joint Powers Financing Authority	5,800,000	1	134,890,000	1				
Oakland Unified School District								
Peralta Community College District								
Peralta Community College District (CCCFA)								
Piedmont Unified School District								
Pleasanton								
Pleasanton Unified School District								



TABLE 11 SUMMARY OF 2001 LOCAL DEBT FINANCINGS BY PURPOSE OF THE FINANCING (AGGREGATE \$ AMOUNT ISSUED AND NUMBER OF ISSUES<sup>1</sup>)

2

ISSUER	INTERIM FINANCE		EDUCATION		HOUSING		COMMERCIAL/ INDUSTRIAL DEVELOPMENT	
Alameda County								
San Leandro								
San Leandro Unified School District	7,200,000	1						
San Lorenzo Unified School District			10,750,000	1				
Sunol Glen Unified School District (CSCRPA)	375,000	1						
Union City Community Redevelopment Agency								
Total, Alameda County	219,620,000	16	237,454,580	12	82,827,000	6	5,125,000	2
Amador County								
Amador County Office of Education (CSCRPA)	1,285,000	1						
Amador County Unified School District (CSCRPA)	5,040,000	1						
Total, Amador County	6,325,000	2						
Butte County								
Affordable Housing Agency					24,870,000	l		
Biggs								
Butte County (CSCDA)	4,880,000	1						
Butte County Board of Education	23,900,000	1						
Butte County Housing Authority					5,100,000	1		
Butte-Glenn Community College District (CCCFA)	4,405,000	1						
Chico Public Financing Authority								
Gridley								
Gridley (CSCDA)	585,000	1						
Paradise (CSCDA)	975,000	1						
Paradise Irrigation District								
Total, Butte County	34,745,000	5			29,970,000	2		
Calaveras County								
Bret Harte Union High School District (CSCRPA)	2,500,000	1						
Calaveras County (CSCDA)	4,880,000	1						
Calaveras County Board Of Education (CSCRPA)	55,000	1						
Calaveras County CFD No 2								
Calaveras County Water District								
Calaveras Public Utility District								

CALEFORNIA Debt and Advisory Concession	TABLE 11 SUMMARY OF 2001 LOCAL DEBT FINANCINGS BY PURPOSE OF THE FINANCING (AGGREGATE \$ AMOUNT ISSUED AND NUMBER ISSUES <sup>1</sup> )								
ISSUER	HOSPITALS/ HEALTH CARE	CAPITAL IMPROVEMENTS/ <u>PUBLIC WORKS</u>		REDEVELOPMENT	OTHER				
Alameda County									
San Leandro				5,020,000	1				
San Leandro Unified School District									
San Lorenzo Unified School District									
Sunol Glen Unified School District (CSCRPA)									
Union City Community Redevelopment Agency				25,065,000	2				
Total, Alameda County	5,800,000	1 1,431,823,324	13	89,860,000	5	195,636,449	1		
Amador County									
Amador County Office of Education (CSCRPA)									
Amador County Unified School District (CSCRPA)									
Total, Amador County									
Butte County									
Affordable Housing Agency									
Biggs		300,000	1						
Butte County (CSCDA)									
Butte County Board of Education									
Butte County Housing Authority									
Butte-Glenn Community College District (CCCFA)									
Chico Public Financing Authority				32,060,000	1				
Gridley		1,487,670	1						
Gridley (CSCDA)									
Paradise (CSCDA)									
Paradise Irrigation District		9,855,000	1						
Total, Butte County		11,642,670	3	32,060,000	1				
Calaveras County									
Bret Harte Union High School District (CSCRPA)									
Calaveras County (CSCDA)									
Calaveras County Board Of Education (CSCRPA)									
Calaveras County CFD No 2		7,220,000	1						
Calaveras County Water District		7,135,000	1						
Calaveras Public Utility District		392,500	1						



	INTERIM						COMMERCIAL/ INDUSTRIAL
ISSUER	FINANCE		EDUCATION		HOUSING		DEVELOPMENT
Calaveras County							
Calaveras Unified School District (CSCRPA)	4,950,000	1				•	
Mark Twain Union Elementary School District (CSCRPA)	1,165,000	1					
Vallecito Union Blementary School District (CSCRPA)	1,750,000	1	-				
Total, Calaveras County	15,300,000	6					
Colusa County							
Colusa County (CSCDA)	3,415,000	l					
Colusa County Board of Education (CSCRPA)	580,000	1					
Colusa Unified School District (CSCRPA)	1,505,000	1					
Maxwell Unified School District (CSCRPA)	600,000	1					
Pierce Joint Unified School District			3,550,710	1			
Pierce Joint Unified School District (CSCRPA)	1,800,000	1					
Williams Unified School District (CSCRPA)	1,180,000	1					
Total, Colusa County	9,080,000	6	3,550,710	1			
Contra Costa County							
Acalanes Union High School District	6,000,000	1					
Alameda-Contra Costa Schools Financing Authority			9,450,000	1			
Antioch Area Public Facilities Financing Agency CFD No 1989-1			36,105,000	1			
Antioch Unified School District	9,500,000	1					
Brentwood Infrastructure Financing Authority							
Brentwood Redevelopment Agency							
Brentwood Union School District			7,996,669	2			
Byron Union School District (CSCRPA)	1,175,000	1					
Concord					4,125,000	1	
Concord Joint Powers Financing Authority					-		
Contra Costa Community College District (CCCFA)	12,690,000	1					
Contra Costa County	70,000,000	1			35,500,000	3	
Contra Costa County CFD No 2001-1							
Contra Costa County Office of Education	27,600,000	1					
Contra Costa County Public Financing Authority							

California Debt and Investment Advisory Condission	TABLE 11 SUMMARY OF 2001 LOCAL DEBT FINANCINGS BY PURPOSE OF THE FINANCING (AGGREGATE \$ AMOUNT ISSUED AND NUMBER ISSUES <sup>1</sup> )									
SSUER	HOSPITALS/ HEALTH CARE	CAPITAL IMPROVEMENTS/ PUBLIC WORKS	RI	EDEVELOPMENT	OTHER					
Calaveras County										
Calaveras Unified School District (CSCRPA) Mark Twain Union Elementary School District (CSCRPA) Vallecito Union Elementary School District										
(CSCRPA)		14,747,500	3							
Total, Calaveras County										
Colusa County										
Colusa County (CSCDA)										
Colusa County Board of Education (CSCRPA)										
Colusa Unified School District (CSCRPA)										
Maxwell Unified School District (CSCRPA)										
Pierce Joint Unified School District										
Pierce Joint Unified School District (CSCRPA)										
Williams Unified School District (CSCRPA)										
Total, Colusa County					•					
Contra Costa County										
Acalanes Union High School District										
Alameda-Contra Costa Schools Financing Authority										
Antioch Area Public Facilities Financing Agency CFD No 1989-1										
Antioch Unified School District Brentwood Infrastructure Financing Authority				32,080,000	1					
Brentwood Infrastructure Financing Authority Brentwood Redevelopment Agency				21,415,000						
Brentwood Union School District										
Byron Union School District (CSCRPA)										
Concord										
Concord Joint Powers Financing Authority		9,580,000	1							
Contra Costa Community College District (CCCFA)										
Contra Costa County		6,280,582	1		107,005,000	1				
Contra Costa County CFD No 2001-1		7,220,000	1							
Contra Costa County Office of Education										
Contra Costa County Public Financing Authority		24,605,000	2		23,775,000	1				



ISSUER	INTERIM FINANCE		EDUCATION		HOUSING	COMMERCIAL/ INDUSTRIAL DEVELOPMENT
Contra Costa County						
Contra Costa Water District						
Danville						
Danville Financing Authority						
Delta Diablo Sanitation District						
Hercules						
Hercules Redevelopment Agency						
Lafayette Elementary School District			26,570,000	1		
Liberty Union High School District			19,360,000	1		
Martinez Unified School District			30,045,000	1		
Moraga Elementary School District (CSCRPA)	3,000,000	1				
Orinda Union School District			12,700,000	1		
Orinda Union School District (CSCRPA)	4,250,000	1				
Pittsburg						
Pittsburg Unified School District			3,000,000	1		
Pleasant Hill Redevelopment Agency					10,355,000	1,
Richmond (CSCDA)	8,280,000	1				
Richmond Joint Powers Financing Authority						
San Pablo Joint Powers Financing Authority						
San Pablo Redevelopment Agency				•		
San Ramon						
San Ramon Valley Unified School District	21,000,000	1	20,870,000	1		
School Project For Utility Rate Reduction	3,100,000	1				
Walnut Creek Elementary School District (CSCRPA)	4,455,000	1				
West Contra Costa Unified School District	23,000,000	1	53,865,000	3		
Total, Contra Costa County	194,050,000	13	219,961,669	13	49,980,000	5
Del Norte County						
Del Norte County (CSCDA)	4,880,000	1				
Del Norte County Unified School District (CSCRPA)	5,600,000	1				
Total, Del Norte County	10,480,000	2				



•

lacksquare

•

TABLE 11 SUMMARY OF 2001 LOCAL DEBT FINANCINGS BY PURPOSE OF THE FINANCING (AGGREGATE \$ AMOUNT ISSUED AND NUMBER ISSUES<sup>1</sup>)

ISSUER	HOSPITALS/ HEALTH CARE	CAPITAL IMPROVEMENTS/ PUBLIC WORKS		REDEVELOPMENT		OTHER	
Contra Costa County							
Contra Costa Water District		113,045,000	1				
Danville		6,700,000	1				
Danville Financing Authority				3,570,000	1		
Delta Diablo Sanitation District		10,505,000	1				
Hercules		9,810,000	1				
Hercules Redevelopment Agency				6,500,000	1		
Lafayette Elementary School District							
Liberty Union High School District							
Martinez Unified School District							
Moraga Elementary School District (CSCRPA)							
Orinda Union School District							
Orinda Union School District (CSCRPA)							
Pittsburg		10,260,000	2				
Pittsburg Unified School District							
Pleasant Hill Redevelopment Agency							
Richmond (CSCDA)							
Richmond Joint Powers Financing Authority		29,205,000	1				
San Pablo Joint Powers Financing Authority				12,997,670	1		
San Pablo Redevelopment Agency				12,997,670	2		
San Ramon		13,970,000	1				
San Ramon Valley Unified School District							
School Project For Utility Rate Reduction							
Walnut Creek Elementary School District (CSCRPA)							
West Contra Costa Unified School District							
Total, Contra Costa County		241,180,582	13	89,560,340	7	130,780,000	2
Del Norte County							
Del Norte County (CSCDA)							
Del Norte County Unified School District (CSCRPA)							
Total, Del Norte County							



T daman	INTERIM Finance		RDUCATION		HOUSING	COMMERCIAL/ INDUSTRIAL <u>DEVELOPMENT</u>
ISSUER						
El Dorado County						
Black Oak Mine Unified School District (CSCRPA)	3,000,000	1				
Buckeye Union Elementary School District (CSCRPA)	3,925,000	1				
California Tahoe Emergency Services Operation Authority						
Camino Union Elementary School District (CSCRPA)	725,000	1				
El Dorado County (CSCDA)	11,925,000	1				
El Dorado County Board of Education (CSCRPA)	5,050,000	1				
El Dorado Irrigation District						
El Dorado Union High School District			4,970,000	1		
El Dorado Union High School District (CSCRPA)	4,800,000	1				
Gold Oak Union School District (CSCRPA)	380,000	1				
Gold Trail Union School District (CSCRPA)	700,000	1				
Lake Tahoe Unified School District			8,099,486	1		
Meeks Bay Fire Protection District (CSCDA)	145,000	1				
Mother Lode Union Elementary School District (CSCRPA)	2,015,000	1				
Placerville Union Elementary School District (CSCRPA)	490,000	1				
Pollock Pines Elementary School District (CSCRPA)	845,000	1				
Rescue Union Rlementary School District			16,605,000	1		
Rescue Union Elementary School District (CSCRPA)	2,000,000	1				
South Lake Tahoe						
South Lake Tahoe Recreation Facilities Joint Powers Authority CFD No 2000–1 South Tahoe Public Utility District						
South Tahoe Redevelopment Agency CFD No 2001-1						
Total, El Dorado County	36,000,000	13	29,674,486	3		
Fresno County						
American Union Elementary School District (CSCRPA)	210,000	1				
Caruthers Unified School District (CSCRPA)	265,000	1				
Central California Joint Powers Health Financing Authority						
Central Unified School District (CSCRPA)	6,000,000	1				

CALEORNIA Debt and Minyestment Advisory Commission	SUMMAR B (AGGREGATE	)						
ISSUER	HOSPITALS/ HEALTH CARE		CAPITAL IMPROVEMENTS/ PUBLIC WORKS		REDEVELOPMENT		OTHER	
					· · · · · · · · · · · · · · · · · · ·			
El Dorado County								
Black Oak Mine Unified School District (CSCRPA)								
Buckeye Union Elementary School District (CSCRPA)								
California Tahoe Emergency Services Operation Authority Camino Union Elementary School District (CSCRPA)	381,363	1						
El Dorado County (CSCDA)								
El Dorado County Board of Education (CSCRPA)								
Bl Dorado Irrigation District			15,000,000	1				
El Dorado Union High School District								
El Dorado Union High School District (CSCRPA)								
Gold Oak Union School District (CSCRPA)								
Gold Trail Union School District (CSCRPA)								
Lake Tahoe Unified School District								
Meeks Bay Fire Protection District (CSCDA)								
Mother Lode Union Elementary School District (CSCRPA) Placerville Union Elementary School District								
(CSCRPA)								
Pollock Pines Elementary School District (CSCRPA)				•				
Rescue Union Elementary School District								
Rescue Union Blementary School District (CSCRPA)		-						
South Lake Taboe	12,681,409	3	5 915 AAA	1				
South Lake Tahoe Recreation Facilities Joint Powers Authority CFD No 2000-1			5,815,000	1				
South Tahoe Public Utility District			1,000,000	-	6,870,000	1		
South Tahoe Redevelopment Agency CFD No 2001-1	13 063 375		28,665,000	3	6,870,000	1		
Total, El Dorado County	13,062,772	4	20,003,000	3	0,070,000	-		
Fresno County								
American Union Elementary School District (CSCRPA)								
Caruthers Unified School District (CSCRPA)								
Central California Joint Powers Health Financing Authority Central Unified School District (CSCRPA)	68,000,000	1						



-----

ISSUER	INTERIM Finance		EDUCATION		HOUSING		COMMERCIAL/ INDUSTRIAL DEVELOPMENT
Fresno County							
Clovis Public Financing Authority							
Clovis Unified School District	33,000,000	1	49,996,471	1			
Coalinga/Huron Joint Unified School District (CSCRPA)	3,405,000	1					
Firebaugh-Las Deltas Unified School District (CSCRPA)	3,370,000	1					
Fowler Unified School District (CSCRPA)	895,000	1					
Fresno	40,000,000	1			29,440,000	3	
Fresno CFD No 5							
Fresno County	72,000,000	1					
Fresno County Board of Education (CSCRPA)	5,600,000	1					
Fresno Joint Powers Financing Authority					•		
Fresno Unified School District	25,000,000	1	82,875,000	4			
Huron							
Kerman Unified School District (CSCRPA)	2,975,000	1					
Kings Canyon Joint Unified School District (CSCRPA)	2,055,000	1					
Kingsburg Joint Union Elementary School District			3,620,000	1			
Kingsburg Joint Union Elementary School District (CSCRPA)	1,565,000	1					
Kingsburg Joint Union High School District (CSCRPA)	1,500,000	1					
Laton Joint Unified School District (CSCRPA)	900,000	1					
Parlier Unified School District (CSCRPA)	4,000,000	1					
Reedley Public Financing Authority							
Riverdale Unified School District (CSCRPA)	1,595,000	1					
Sanger Unified School District			69,741	1			
Sanger Unified School District (CVSFA)	3,000,000	1					
Selma	2,000,000	1					3,561,899
Selma Public Financing Authority							
Selma Unified School District			6,235,000	1			
Selma Unified School District (CSCRPA)	2,030,000	1					
Southwest Public Schools Transportation Authority			66,940	1			

California Debt and Investment Advisory Commission	TABLE 11 SUMMARY OF 2001 LOCAL DEBT FINANCINGS BY PURPOSE OF THE FINANCING (AGGREGATE \$ AMOUNT ISSUED AND NUMBER ISSUES <sup>1</sup> )								
SSUER	HOSPITALS/ HEALTH CARE	CAPITAL IMPROVEMENTS/ PUBLIC WORKS		REDEVELOPMENT		OTHER			
Fresno County									
Clovis Public Financing Authority		34,755,000	2						
Clovis Juffied School District		,,	. –						
Coolinga/Huron Joint Unified School District (CSCRPA) Firebaugh-Las Deltas Unified School District (CSCRPA)									
Fowler Unified School District (CSCRPA)									
resno									
Fresno CFD No 5		1,400,000	1						
Fresno County									
Fresno County Board of Education (CSCRPA)									
Fresno Joint Powers Financing Authority		45,850,000	2	10,000,000	1				
Fresno Unified School District									
Huron		986,000	1						
Kerman Unified School District (CSCRPA)									
Kings Canyon Joint Unified School District (CSCRPA)									
Kingsburg Joint Union Elementary School District									
Kingsburg Joint Union Elementary School District (CSCRPA)									
Kingsburg Joint Union High School District (CSCRPA)									
Laton Joint Unified School District (CSCRPA)									
Parlier Unified School District (CSCRPA)		1,950,000	1						
Reedley Public Financing Authority		1,330,000	-						
Riverdale Unified School District (CSCRPA)									
Sanger Unified School District									
Sanger Unified School District (CVSFA)									
Selma		4,100,000	1	2,750,000	1				
Selma Public Financing Authority		4,100,000	-	2,730,000	-				
Selma Unified School District									
Selma Unified School District (CSCRPA) Southwest Public Schools Transportation Authority									



ISSUER	INTERIM FINANCE		EDUCATION		HOUSING		COMMERCIAL/ INDUSTRIAL DEVELOPMENT
Fresno County							
State Center Community College District (CCCFA)	4,880,000	1					
West Hills Community College District (CSCRPA)	3,525,000	1					
Westside Elementary School District (CSCRPA)	500,000	1					
Total, Fresno County	220,270,000	24	142,863,152	9	29,440,000	3	3,561,899
Glenn County							
Capay Joint Union Elementary School District (CSCRPA)	120,000	1					•
Glenn County (CSCDA)	4,390,000	1					
Hamilton Union Elementary School District (CSCRPA)	340,000	1					
Hamilton Union High School District (CSCRPA)	370,000	1					
Willows Unified School District (CSCRPA)	800,000	1					
Total, Glenn County	6,020,000	5					
Humboldt County							
Arcata Elementary School District			2,399,952	1			
Bridgeville Elementary School District (CSCRPA)	105,000	1					
Eureka City Unified School District	5,000,000	1					
Fieldbrook Blementary School District			450,000	l			
Fortuna Union Elementary School District (CSCRPA)	795,000	1					
Freshwater Elementary School District			1,300,000	1			
Humboldt County Board of Education (CSCRPA)	2,290,000	1					
Jacoby Creek Elementary (CSCRPA)	450,000	1					
McKinleyville Union Elementary (CSCRPA)	2,000,000	1					
Northern Humboldt Union High School District (CSCRPA)	3,500,000	1					
Redwoods Community College District (CSCRPA)	4,605,000	1					
Southern Humboldt Joint Unified (CSCRPA)	1,960,000	1					
Total, Humboldt County	20,705,000	9	4,149,952	3			
Imperial County							
Brawley Union High School District (CSCRPA)	2,405,000	1					
Calexico Special Financing Authority							
Calexico Unified School District (CSCRPA)	5,285,000	1					

California Debt and R Investment Advisory Commission	TABLE 11 SUMMARY OF 2001 LOCAL DEBT FINANCINGS BY PURPOSE OF THE FINANCING (AGGREGATE \$ AMOUNT ISSUED AND NUMBER ISSUES <sup>1</sup> )									
SSUER	HOSPITALS/ HRALTH CARE		CAPITAL IMPROVEMENTS/ PUBLIC WORKS		REDEVELOPMENT			OTHER		
Fresno County										
State Center Community College District (CCCFA)										
West Hills Community College District (CSCRPA)										
Westside Elementary School District (CSCRPA)										
Total, Fresno County	68,000,000	1	89,041,000	8	12,750,000	2				
Glenn County										
Capay Joint Union Elementary School District (CSCRPA) Glenn County (CSCDA)										
Hamilton Union Elementary School District (CSCRPA)										
Hamilton Union High School District (CSCRPA)										
Willows Unified School District (CSCRPA)										
Total, Glenn County										
Humboldt County										
Arcata Elementary School District										
Bridgeville Blementary School District (CSCRPA)										
Bureka City Unified School District										
Fieldbrook Elementary School District										
Fortuna Union Elementary School District (CSCRPA)										
Freshwater Elementary School District										
Humboldt County Board of Education (CSCRPA)										
Jacoby Creek Elementary (CSCRPA)										
McKinleyville Union Elementary (CSCRPA) Northern Humboldt Union High School District (CSCRPA)										
Redwoods Community College District (CSCRPA)										
Southern Humboldt Joint Unified (CSCRPA)										
Total, Humboldt County										
Imperial County										
Brawley Union High School District (CSCRPA)										
Calexico Special Financing Authority	8,375,000	1								

•



						COMMERCIAL/ INDUSTRIAL
ISSUER	INTERIM FINANCE		EDUCATION		HOUSING	DEVELOPMENT
Imperial County	<u> </u>					
Calipatria Unified School District (CSCRPA)	1,925,000	1	1 200 700	1		
Central Union High School District			1,399,780	1		
Central Union High School District (CSCRPA)	5,000,000	1				
El Centro Elementary School District (CSCRPA)	3,845,000	1				
El Centro Financing Authority	720 000	-				
Heber Elementary School District (CSCRPA)	720,000	1				
Holtville Unified School District (CSCRPA)	1,660,000	1				
Imperial	4 888 888	•				
Imperial County (CSCDA)	4,880,000	1				
Imperial County Board of Education (CSCRPA)	5,000,000	1				
Imperial Irrigation District		-				
Imperial Valley Community College District (CCCFA)	3,835,000	1				
San Pasqual Valley Unified School District (CSCRPA)	1,065,000	1				
Westmorland Redevelopment Agency						
Westmorland Union Blementary School District			1,495,000	1		
Westmorland Union Elementary School District (CSCRPA)	325,000	1				
Total, Imperial County	35,945,000	12	2,894,780	2		
Inyo County						
Big Pine Unified School District (CSCRPA)	360,000	1				
Bishop Joint Union High School District (CSCRPA)	855,000	1				
Bishop Union Elementary School District (CSCRPA)	1,520,000	1				
Death Valley Unified School District (CSCRPA)	220,000	1				
Inyo County Board of Education (CSCRPA)	1,135,000	1				
Lone Pine Unified School District (CSCRPA)	1,450,000	1				
Owens Valley Unified School District (CSCRPA)	215,000	1				
Total, Inyo County	5,755,000	7				
Kern County						
Arvin Union Elementary School District (CSCRPA)	750,000	1				
Bakersfield						

CALIFORNIA Debit and NVESTMENT Advisory Condession	TABLE 11 SUMMARY OF 2001 LOCAL DEBT FINANCINGS BY PURPOSE OF THE FINANCING (AGGREGATE \$ AMOUNT ISSUED AND NUMBER ISSUES <sup>1</sup> )										
	HOSPITALS/ HEALTH CARE		CAPITAL IMPROVEMENTS/ PUBLIC WORKS		REDEVELOPMENT		OTHER				
SSUER											
Imperial County											
Calipatria Unified School District (CSCRPA)											
Central Union High School District											
Central Union High School District (CSCRPA)											
81 Centro Elementary School District (CSCRPA) 81 Centro Financing Authority	39,300,000	1									
I Centro Financing Authority Heber Elementary School District (CSCRPA)	111201000	-									
Joltville Unified School District (CSCRPA)											
Imperial			19,070,000	2							
Imperial County (CSCDA)											
Imperial County Board of Education (CSCRPA)											
Imperial Irrigation District							75,000,000	1			
Imperial Valley Community College District (CCCFA)											
San Pasqual Valley Unified School District (CSCRPA)						_					
Westmorland Redevelopment Agency					700,000	1					
Westmorland Union Elementary School District											
Westmorland Union Elementary School District (CSCRPA)											
Total, Imperial County	47,675,000	2	19,070,000	2	700,000	1	75,000,000	1			
Inyo County											
Big Pine Unified School District (CSCRPA)											
Bishop Joint Union High School District (CSCRPA)											
Bishop Union Elementary School District (CSCRPA)											
Death Valley Unified School District (CSCRPA)											
Inyo County Board of Education (CSCRPA)											
Lone Pine Unified School District (CSCRPA)											
Owens Valley Unified School District (CSCRPA)											
Total, Inyo County											
Kern County											
Arvin Union Elementary School District (CSCRPA)											
Bakersfield			7,390,000	2							



						COMMERCIAL/ INDUSTRIAL
ISSUER	INTERIM FINANCE		EDUCATION		HOUSING	DEVELOPMENT
Kern County						•
Bakersfield City School District			17,573,840	1		
Beardsley Elementary School District			4,000,000	1		
Buttonwillow Union Elementary (CSCRPA)	400,000	1	4,000,000	1		
Delano Joint Union High School District (CSCRPA)	1,815,000	1				
Delano Union Elementary School District	1,013,000	-	4,500,000	1		
Delano Union Elementary School District (CSCRPA)	3,750,000	1	4,500,000	1		
Edison Elementary School District (CSCRPA)	750,000	1				
Elk Hills Elementary School District (CSCRPA)	150,000	1				
Fruitvale School District	150,000	-	14,245,000	2		
Golden Empire Schools Financing Authority			51,600,000	1		
Kern Community College District (CCCFA)	8,585,000	1	51/000/000	-		
Kern County	60,000,000	1				
Kern County Board of Education (CSCRPA)	10,885,000	1				
Rern High School District	21,000,000	1				
Kernville Union Elementary School District (CSCRPA)	1,260,000	1				
Lakeside Joint School District (CSCRPA)	300,000	1				
Lakeside Union Elementary School District (CSCRPA)	645,000	1				
Lamont School District (CSCRPA)	2,670,000	1				
Lost Hills Union Elementary (CSCRPA)	500,000	1				
Lost Hills Union School District			3,425,000	1		
McFarland						
Mojave Unified School District (CSCRPA)	2,500,000	1				
RNR School Financing Authority CFD No 92-1			6,165,000	1		
Rio Bravo-Greeley Union Elementary (CSCRPA)	1,200,000	1				
Southern Kern Unified School District (CSCRPA)	2,200,000	1				
Standard School District (CSCRPA)	1,395,000	1				
Taft City Elementary School District			11,499,922	1		
Tehachapi Unified School District			6,000,000	1		
Tehachapi Unified School District (CSCRPA)	4,000,000	1				
Vineland Elementary School District (CSCRPA)	400,000	1				

Calfornia Debt and Nivestment Advesory Commission	BY	PURPOSE OF TH	DEBT FINANCINGS	2S <sup>1</sup> )
ISSUER	HOSPITALS/ HEALTH CARE	CAPITAL IMPROVEMENTS/ PUBLIC WORKS	REDEVELOPMENT	OTHER
Kern County				
Bakersfield City School District				
Beardsley Elementary School District				
Buttonwillow Union Elementary (CSCRPA)				
Delano Joint Union High School District (CSCRPA)				
Delano Union Elementary School District				
Delano Union Blementary School District (CSCRPA)				
Edison Elementary School District (CSCRPA)				
Elk Hills Elementary School District (CSCRPA)				
Fruitvale School District				
Golden Empire Schools Financing Authority				
Kern Community College District (CCCFA)				
Kern County		14,402,550	2	
Kern County Board of Education (CSCRPA)				
Kern High School District				
Kernville Union Elementary School District (CSCRPA)				
Lakeside Joint School District (CSCRPA)				
Lakeside Union Elementary School District (CSCRPA)				
Lamont School District (CSCRPA)				
Lost Hills Union Elementary (CSCRPA)				
Lost Hills Union School District			•	
McFarland		1,370,000	1	
Mojave Unified School District (CSCRPA)				
RNR School Financing Authority CFD No 92-1				
Rio Bravo-Greeley Union Elementary (CSCRPA)				
Southern Kern Unified School District (CSCRPA)				
Standard School District (CSCRPA)				
Taft City Elementary School District				
Tehachapi Unified School District				
Tehachapi Unified School District (CSCRPA)				



ISSUER	INTERIM Finance		RDUCATION		HOUSING		COMMERCIAL/ INDUSTRIAL DEVELOPMENT
Kern County							
Wasco Union School District			3,914,215	1			
West Kern Community College District (CCCFA)	1,260,000	1					
West Kern Water District							
Total, Kern County	126,415,000	22	122,922,977	11			
Kings County							
Central Union Elementary School District (CSCRPA)	1,955,000	1					
Corcoran Unified School District (CSCRPA)	1,125,000	1					
Delta View Joint Union Elementary School District (CSCRPA)	50,000	1					
Hanford							
Hanford Elementary School District (CSCRPA)	2,780,000	1					
Hanford Joint Union High School District (CSCRPA)	3,800,000	1					
Island Union School District (CSCRPA)	70,000	1					
Kings County Board of Education (CSCRPA)	3,500,000	1					
Kings County Housing Authority					15,710,000	1	
Kings River-Hardwick Union Elementary School District (CSCRPA)	380,000	1 ·				-	
Lemoore Financing Authority							
Lemoore Union Elementary School District (CSCRPA)	1,490,000	1		_			
Lemoore Union High School District		_	4,010,000	1			
Lemoore Union High School District (CSCRPA)	2,250,000	1					
Pioneer Union School District (CSCRPA)	120,000	1		_			
Reef-Sunset Unified School District	•	-	700,000	1			
Reef-Sunset Unified School District (CSCRPA)	1,815,000	1		-			
Total, Kings County	19,335,000	12	4,710,000	2	15,710,000	1	
Lake County							
Clearlake (CSCDA)	910,000	1					
Clearlake Public Financing Authority							
Kelseyville Unified School District (CSCRPA)	2,320,000	1					
Konocti County Water District	2,000,000	1					÷
Konocti Unified School District (CSCRPA)	3,860,000	1					

DEET AND INVESTMENT ADVISORY COMMESSION	SUMMARY OF 2001 LOCAL DEBT FINANCINGS BY PURPOSE OF THE FINANCING (AGGREGATE \$ AMOUNT ISSUED AND NUMBER ISSUES <sup>1</sup> ) CAPITAL							
ISSUER	HOSPITALS/ HEALTH CARE	CAPITAL IMPROVEMENTS/ PUBLIC WORKS	REDEVELOPMENT	OTHER				
Kern County								
Wasco Union School District								
West Kern Community College District (CCCFA)								
West Kern Water District		17,820,000	1					
Total, Kern County		40,982,550	6					
Kings County								
Central Union Elementary School District (CSCRPA)								
Corcoran Unified School District (CSCRPA)								
Delta View Joint Union Elementary School District								
(CSCRPA)		3,175,000	1					
Hanford		372/27000	-					
Hanford Elementary School District (CSCRPA) Hanford Joint Union High School District (CSCRPA)								
Island Union School District (CSCRPA)								
Kings County Board of Education (CSCRPA)								
Kings County Housing Authority								
Kings River-Hardwick Union Elementary School								
District (CSCRPA) Lemoore Financing Authority		6,600,000	1					
Lemoore Union Elementary School District (CSCRPA)								
Lemoore Union High School District								
Lemoore Union High School District (CSCRPA)								
Pioneer Union School District (CSCRPA)								
Reef-Sunset Unified School District								
Reef-Sunset Unified School District (CSCRPA)								
Total, Kings County		9,775,000	2					
Lake County								
Clearlake (CSCDA)								
Clearlake Public Financing Authority			6,825,000 1					
Kelseyville Unified School District (CSCRPA)								
Konocti County Water District								

-

.



6

•

					ERCIAL/ USTRIAL
T 0 0112D	INTERIM FINANCE		EDUCATION		LOPMENT
ISSUER			<u> </u>		
Lake County					
Lake County (CSCDA)	4,880,000	1			
Lake County Board of Education (CSCRPA)	2,715,000	1			
Lakeport Unified School District (CSCRPA)	1,895,000	1			
Lucerne Elementary School District (CSCRPA)	285,000	1			
Middletown Unified School District (CSCRPA)	1,845,000	1			
Upper Lake Union Elementary School District (CSCRPA)	300,000	1			
Upper Lake Union High School District (CSCRPA)	750,000	1			
Total, Lake County	21,760,000	11			
Lassen County					
Lassen County (CSCDA)	975,000	1			
Lassen Union High School District (CSCRPA)	1,475,000	1			
Susanville					
Total, Lassen County	2,450,000	2			
Los Angeles County					
ABC Unified School District	_ 10,000,000	1	14,000,042	1 ··· ·· ·· ·· ··· ···	
Acton-Agua Dulce Unified School District (LACS)	1,250,000	1			
Alhambra City High School District (LACS)	5,000,000	1			
Alhambra City School District (LACS)	5,000,000	1			
Arcadia					
Arcadia Redevelopment Agency					
Arcadia Unified School District (LACS)	4,800,000	1			
Azusa Unified School District			4,400,000	1	
Azusa Unified School District (CSCRPA)	5,000,000	1			
Baldwin Park					
Baldwin Park Unified School District			9,120,000	1	
Baldwin Park/Monrovia School Facilities Grant Financing Authority			12,000,000	1	
Bell (CSCDA)	1,070,000	1			
Bellflower Unified School District (CSCRPA)	3,600,000	1			
Beverly Hills Public Financing Authority					

CALEOBNIA Debt and NVESTMENT Advesory Commission	BY	PURPOSE OF TH	L DEBT FINANCI	_
	HOSPITALS/	CAPITAL IMPROVEMENTS/		
SSUER	HEALTH CARE	PUBLIC WORKS	REDEVELOPMENT	OTHER
Lake County				
Lake County (CSCDA)				
Lake County (CSCDA)				
ake county Board of Education (CSCRPA) akeport Unified School District (CSCRPA)				
Sucerne Elementary School District (CSCRPA)				
Aiddletown Unified School District (CSCRPA)				
Joper Lake Union Elementary School District (CSCRPA) Joper Lake Union High School District (CSCRPA)				
-			6,825,000	1 .
Total, Lake County				
Lassen County				
Lassen County (CSCDA)				
Lassen Union High School District (CSCRPA)		22 250 000	3	
Susanville		22,250,000	3	
Total, Lassen County		22,250,000	ۍ	
Los Angeles County				
ABC Unified School District				
Acton-Agua Dulce Unified School District (LACS)				-
Alhambra City High School District (LACS)				
Alhambra City School District (LACS)				
Arcadia		8,000,000	1	2
Arcadia Redevelopment Agency			20,895,000	2
Arcadia Unified School District (LACS)				
Azusa Unified School District				
Azusa Unified School District (CSCRPA)				
Baldwin Park		1,215,458	3	
Baldwin Park Unified School District				
Baldwin Park/Monrovia School Facilities Grant Financing Authority Bell (CSCDA)				
Bellflower Unified School District (CSCRPA)				
Beverly Hills Public Financing Authority		10,680,000	1	



	INTERIM					COMMERCIAL/ INDUSTRIAL DEVELOPMENT
ISSUBR	FINANCE		EDUCATION		HOUSING	
Los Angeles County						
Beverly Hills Unified School District			13,600,000	1		
Bonita Unified School District (LACS)	5,000,000	1				
Burbank						
Burbank Unified School District (LACS)	7,000,000	1				
Calabasas CFD No 2001-1						
California State Los Angeles University Auxiliary Services Inc. Carson	·		30,405,000	1		
Carson Redevelopment Agency						
Castaic Lake Water Agency						
Centinela Valley Union High School District			30,105,000	2		
Cerritos Community College District (CCCFA)	4,880,000	1				
Charter Oak Unified School District			2,000,000	1		
Charter Oak Unified School District (LACS)	2,700,000	1				
Citrus Community College District (LACS)	5,000,000	1				-
Claremont Redevelopment Agency						. –
Claremont Unified School District			13,000,000	1		
Claremont Unified School District (CSCRPA)	5,660,000	1				
Culver City Unified School District (CSCRPA)	5,000,000	1				
Downey Unified School District			9,500,000	1		
Downey Unified School District (CSCRPA)	495,000	1				
Duarte						
Duarte Unified School District			5,807,604	1		
Duarte Unified School District (CSCRPA)	3,950,000	1				
Eastside Union School District			3,500,000	1		
Eastside Union School District (CSCRPA)	690,000	1				
El Camino Community College District (CCCFA)	3,695,000	1				
El Monte						
El Monte City School District (LACS)	4,000,000	1				
El Monte Union High School District (LACS)	5,000,000	1				
El Monte Water Authority						



•

۲

#### TABLE 11 SUMMARY OF 2001 LOCAL DEBT FINANCINGS BY PURPOSE OF THE FINANCING (AGGREGATE \$ AMOUNT ISSUED AND NUMBER ISSUES<sup>1</sup>)

ISSUER	HOSPITALS/ HEALTH CARE	CAPITAL IMPROVEMENTS/ PUBLIC WORKS		REDEVELOPMENT	OTHER
Los Angeles County					
Beverly Hills Unified School District					
Bonita Unified School District (LACS)					
Burbank		54,745,000	1		
Burbank Unified School District (LACS)					
Calabasas CFD No 2001-1		28,645,000	1		
California State Los Angeles University Auxiliary Services Inc.					
Carson		32,195,000	1		
Carson Redevelopment Agency				28,625,000	1
Castaic Lake Water Agency		80,000,000	1		
Centinela Valley Union High School District					
Cerritos Community College District (CCCPA)					
Charter Oak Unified School District					
Charter Oak Unified School District (LACS)					
Citrus Community College District (LACS)					
Claremont Redevelopment Agency				8,610,000	1
Claremont Unified School District					
Claremont Unified School District (CSCRPA)					
Culver City Unified School District (CSCRPA)					
Downey Unified School District					
Downey Unified School District (CSCRPA)					
Duarte		6,000,000	2		
Duarte Unified School District					
Duarte Unified School District (CSCRPA)					
Eastside Union School District					
Eastside Union School District (CSCRPA)					
El Camino Community College District (CCCFA)					
El Monte		52,760,000	1		
El Monte City School District (LACS)					
El Monte Union High School District (LACS)					
El Monte Water Authority		5,380,000	1		



ISSUER	INTERIM FINANCE		EDUCATION		HOUSING		COMMERCIAL/ INDUSTRIAL <u>DEVELOPMENT</u>
Los Angeles County							
El Segundo Unified School District			25,786,650	2			
El Segundo Unified School District (LACS)	3,500,000	1					
Gardena	4,600,000	1					
Garvey Blementary School District			7,999,903	1			
Garvey Elementary School District (CSCRPA)	2,000,000	1					
Glendale Community College District (LACS)	4,000,000	1					
Glendale Unified School District			40,000,000	1			
Hawthorne Community Redevelopment Agency							
Hawthorne Elementary School District (LACS)	3,500,000	1					
Industry							
Irwindale							
Keppel Union School District CFD No 91-1			3,935,000	1			
La Canada Unified School District (LACS)	3,000,000	1					
La Mirada Redevelopment Agency							
Lancaster					11,700,000	1	
Lancaster Elementary School District			11,500,262	1			· -
Lancaster Elementary School District (CSCRPA)	7,720,000	1					
Lancaster Redevelopment Agency					21,530,000	3	
Las Virgenes Unified School District			18,492,813	1			
Las Virgenes Unified School District (CSCRPA)	4,455,000	1.					• •
Lawndale Elementary School District			13,500,000	1			
Lawndale Elementary School District (CSCRPA)	3,720,000	1					
Lennox Elementary School District (CSCRPA)	5,600,000	1					
Little Lake City School District (LACS)	1,000,000	1					
Long Beach	13,500,000	1					
Long Beach Bond Finance Authority							
Long Beach Community College District			34,300,000	1			
Long Beach Community College District (LACS)	5,000,000	1					
Long Beach Unified School District			134,010,000	2			
Los Angeles	297,100,000	1	10,000,000	1	147,140,000	16	
Los Angeles Co Schools Regionalized Business Services Corporation			13,240,000	1			

Los Nageles County         CANTAL IMPROVEMENTS/ PERLIC MORNER         REDEVISIONENT         OTHER           Los Angeles County         IS Segundo Unified School District IS Segundo Unified School District (LACS)         IS Segundo Unified Sc	CALEFORNIA DEET AND INVESTMENT ADVISORY COMMISSION	BY	PURPOSE OF TH	DEBT FINANCI	_	
Ioo Angeles County         Is segundo Unified School District           Ri Segundo Unified School District (LACS)         Item of the school District (SCRPA)           Garvey Blementary School District (SCRPA)         Item of the school District (SCRPA)           Glendale Unified School District (SCRPA)         Item of the school District (SCRPA)           Glendale Community College District (LACS)         Item of the school District (SCRPA)           Glendale Unified School District (LACS)         Item of the school District (LACS)           Industry         \$1,935,000         1           Havekhorne Elementary School District (LACS)         Item of the school District (LACS)           Industry         \$1,935,000         1           Inveindale         \$820,000         1           Karpene Unified School District (LACS)         Item of the school District (LACS)           Ia Kirada Redevelopment Agency         17,310,000         1           Lancaster Blementary School District         Item of the school District         Item of the school District           Lancaster Blementary School District (CSCRPA)         Item of the school District         Item of the school District           Lancaster Blementary School District (CSCRPA)         Item of the school District         Item of the school District           Lawndale Elementary School District (CSCRPA)         Item of the school District	SSUER		IMPROVEMENTS/	REDEVELOPMENT	OTHER	
al Segundo Unified School District El Segundo Unified School District (LAGS) Gardena Garvey Elementary School District (CSCRPA) Glendale Community College District (LAGS) Glendale Onified School District (LAGS) Glendale Onified School District (LAGS) Glendale Onified School District (LAGS) Glendale Onified School District (LAGS) Hawthore Elementary School District (LAGS) Industry 61,935,000 1 Hawthore Elementary School District (LAGS) Industry 61,935,000 1 Keppel Taion School District (CDG No 91-1 La Canada Unified School District (LAGS) Lancaster Lancaster Elementary School District (CSCRPA) Lancaster Elementary School District (SCCRPA) Lancaster Elementary School District (SCCRPA) Lancaster School District (SCCRPA) Lancaster School District (SCCRPA) Lawads Elementary School Distri						
Bisgundo Unified School District (LACS)   Gardena   Garvey Blementary School District   Garvey Blementary School District (CSCRPA)   Olendale Ommunity College District (LACS)   Gindale Trified School District (LACS)   Bawthorne Elementary School District (LACS)   Industry   Gindale District (LACS)   Industry   Gindale District (LACS)   Industry   Gindale District (LACS)   Invindale   School District (LACS)   Invindale   Keppel Union School District (LACS)   La Canada Unitied School District (LACS)   La Canada Unitied School District (LACS)   La Kirada Redevelopment Agency   La Nirada Redevelopment Agency   Lancaster   Benentary School District   Lancaster Elementary School District   Lancaster Resentary School District   Lancaster Resentary School District   Lancaster School District (CSCRPA)   Long Beach Community College						
Glendale Unified School District       4,535,000       1         Hawthorne Community Redevelopment Agency       61,935,000       1         Hawthorne Elementary School District (LACS)       8,820,000       1         Irwindale       8,820,000       1         Keppel Union School District (LACS)       17,310,000       1         La Canada Unified School District (LACS)       17,310,000       1         Lancaster Elementary School District       17,310,000       1         Lancaster Elementary School District (CSCRPA)       1       1         Lancaster Elementary School District       1       1         Law Virgenes Unified School District       1       1         Law Virgenes Unified School District (CSCRPA)       1       1         Law Virgenes Unified School District (CSCRPA)       1       1         Lawndale Elementary School District (CSCRPA)       1       1         Lawndale Elementary School District (CSCRPA)       1       129,520,000       1         Lawndale Elementary School District (LACS)       1       129,520,000       1         Long Beach Elementary School District (LACS)       1       129,520,000       1         Long Beach Elementary School District (LACS)       1       129,520,000       1         Long Beach Ele	SI Segundo Unified School District (LACS) Gardena Garvey Blementary School District Garvey Elementary School District (CSCRPA)					
Hawthorne Community Redevelopment Agency       4,535,000       1         Hawthorne Elementary School District (LACS)       61,935,000       1         Invindale       8,820,000       1         Keppel Union School District CPD No \$1-1       1       1         La Mirada Redevelopment Agency       17,310,000       1         La Mirada Redevelopment Agency       17,310,000       1         Lancaster       17,310,000       1         Lancaster Elementary School District (CSCRPA)       1       1         Lancaster Riementary School District (CSCRPA)       1       1         Lawdale Elementary School District (CSCRPA)       1       1         Long Beach Elementary School District (LACS)       1       1         Long Beach Community College District       1       1         Long Beach Community College District	Hendale Community College District (LACS)					
Hawinorie Community Recoveryment Agency Industry 61,935,000 1 Industry 61,935,000 1 Respel Union School District (LACS) La Canada Unified School District (LACS) La Canada Redevelopment Agency 17,310,000 1 Lancaster Lancaster Elementary School District Lancaster Rementary School District (CSCRPA) Lancaster Redevelopment Agency Las Virgenes Unified School District Las Virgenes Unified School District Las Virgenes Unified School District Las Virgenes Unified School District Lawndale Elementary School District Lawndale Elementary School District (CSCRPA) Lencos Elementary School District (CSCRPA) Lencos Elementary School District (CSCRPA) Lencos Elementary School District (CSCRPA) Little Lake City School District (LACS) Long Beach Bond Finance Authority 11,500,000 1 129,520,000 1 Long Beach Community College District Long Beach Community College District Long Beach Community College District Long Beach Community College District Los Angeles 610,270,000 8	Hendale Unified School District					
Industry61,935,0001Irwindale8,820,0001Keppel Dnion School District CFD No 91-15,820,0001La Canada Unified School District (LACS)17,310,0001La Nirada Redevelopment Agency17,310,0001Lancaster17,310,0001Lancaster Elementary School District11Lancaster Redevelopment Agency11Lancaster Redevelopment Agency11Lancaster Redevelopment Agency11Lancaster Redevelopment Agency11Las Virgenes Unified School District11Lawndale Elementary School District1129,520,0001Lawndale Elementary School District (LACS)1129,520,0001Long Beach Bond Finance Authority11,500,0001129,520,0001Long Beach Community College District1129,520,0001Long Beach Community College District1129,520,0001Long Beach Community College District1129,520,0001Long Beach Community College District1129,520,0001Long Beach Community College District111Long Beach Community College District111L	Hawthorne Community Redevelopment Agency			4,535,000	1	
Invinds8,820,0001Keppel Union School District CFD No 91-1 La Canada Unified School District (LACS)17,310,0001La Mirada Redevelopment Agency17,310,0001LancasterImmediate17,310,0001Lancaster Elementary School DistrictLancaster C(SCRPA) Las Virgenes Unified School District (CSCRPA)ImmediateImmediateLas Virgenes Unified School DistrictLSCRPA) Lawndale Elementary School District (CSCRPA) Lawndale Elementary School District (CSCRPA) Lawndale Elementary School District (CSCRPA) Lawndale Elementary School District (CSCRPA) Lancaster CCSCRPA) Long Beach Long Beach Long Beach Community College District (LACS) Long Beach Unified School District (LACS) Long Beach Unified School District (LACS) Long Beach Community College District Long Beach Unified School District (LACS) Long Beach Unified School	Hawthorne Elementary School District (LACS)					
Repel Union School District CPD No 91-1       Intervention of the school District (LACS)         La Canada Unified School District (LACS)       I7,310,000       I         Lancaster       Intervention of the school District (LACS)       Intervention of the school District (CSCRPA)         Lancaster Relementary School District       Lancaster Redevelopment Agency       Las Virgenes Unified School District         Las Virgenes Unified School District       Las Virgenes Unified School District       Intervention of the school District         Lawndale Elementary School District       Lawndale Elementary School District (CSCRPA)       Intervention of the school District         Lawndale Elementary School District (CSCRPA)       Intervention of the school District (CSCRPA)       Intervention of the school District (CSCRPA)         Lewndale Elementary School District (CSCRPA)       Intervention of the school District (CSCRPA)       Intervention of the school District (CSCRPA)         Little Lake City School District (LACS)       Intervention of the school of the school District (LACS)       Intervention of the school Dist	_					
La Canada Unified School District (LACS) La Mirada Redevelopment Agency Lancaster Lancaster Elementary School District Lancaster Redevelopment Agency Las Virgenes Unified School District Las Virgenes Unified School District Lavadale Elementary School District Lavadale Elementary School District (CSCRPA) Lavadale Elementary School District (CSCRPA) Lavadale Elementary School District (CSCRPA) Lavadale Elementary School District (CSCRPA) Lavadale Elementary School District (CSCRPA) Little Lake City School District (CSCRPA) Little Lake City School District (LACS) Long Beach Long Beach Bond Finance Authority Long Beach Community College District (LACS) Long Beach Unified School District (LACS) Long Beach Community College District (LACS) Long Beach Unified School District (LACS) Long Beach Community College District (LACS) Long Beach Unified School District (LACS) Long Beach Community College District (LACS) Long Beach Unified School District (LACS) Long Beach Unified S			8,820,000	1		
A Mirada Redevelopment Agency       17,310,000       1         Lancaster       Lancaster       Lancaster         Lancaster Rlementary School District (CSCRPA)       Intervention       Intervention         Lancaster Redevelopment Agency       Intervention       Intervention       Intervention         Lancaster Redevelopment Agency       Intervention       Intervention       Intervention       Intervention         Lancaster Redevelopment Agency       Lancaster Redevelopment Agency       Intervention       Interventin       Intervention       I						
La Rairada Reneveropularit Agency Lancaster Lancaster Lancaster Elementary School District Lancaster Redevelopment Agency Las Virgenes Unified School District Las Virgenes Unified School District (CSCRPA) Lawrdale Elementary School District (CSCRPA) Lawrdale Elementary School District (CSCRPA) Lawrdale Elementary School District (CSCRPA) Little Lake City School District (CSCRPA) Little Lake City School District (LACS) Long Beach Long Beach Community College District Long Beach Community College District Long Beach Unified School District (LACS) Long Beach Community College District Long Beach Unified School District (LACS) Long Beach Unified School District Long Beach Unified School District (LACS) Long Beach Unified School District Long Angeles 610,270,000 8				17 210 000		
Lancaster Elementary School District Lancaster Elementary School District (CSCRPA) Lancaster Redevelopment Agency Las Virgenes Unified School District Las Virgenes Unified School District (CSCRPA) Lawndale Elementary School District (CSCRPA) Lawndale Elementary School District (CSCRPA) Lemnox Elementary School District (CSCRPA) Lennox Elementary School District (CSCRPA) Little Lake City School District (LACS) Long Beach Long Beach Community College District Long Beach Community College District (LACS) Long Beach Unified School District (LACS) Long Beach Unified School District (LACS)	La Mirada Redevelopment Agency			17,310,000	Ŧ	
Lancaster Rlementary School District (CSCRPA) Lancaster Redevelopment Agency Las Virgenes Unified School District Las Virgenes Unified School District (CSCRPA) Lawndale Elementary School District (CSCRPA) Lawndale Elementary School District (CSCRPA) Lemnox Elementary School District (CSCRPA) Little Lake City School District (LACS) Long Beach Long Beach Bond Finance Authority 11,500,000 1 129,520,000 1 Long Beach Community College District Long Beach Community College District (LACS) Long Beach Unified School District (LACS) Long Beach Unified School District (LACS)						
Lancaster Redevelopment Agency Las Virgenes Unified School District Las Virgenes Unified School District (CSCRPA) Lawndale Elementary School District (CSCRPA) Lewndale Elementary School District (CSCRPA) Lennor Elementary School District (CSCRPA) Little Lake City School District (LACS) Long Beach Long Beach Bond Finance Authority 11,500,000 1 129,520,000 1 Long Beach Community College District Long Beach Unified School District (LACS) Long Beach Unified School District (LACS) Long Beach Unified School District (LACS)						
Las Virgenes Unified School District Las Virgenes Unified School District (CSCRPA) Lawndale Elementary School District Lawndale Elementary School District (CSCRPA) Lennox Elementary School District (CSCRPA) Little Lake City School District (LACS) Long Beach Long Beach Bond Finance Authority 11,500,000 1 129,520,000 1 Long Beach Community College District Long Beach Community College District (LACS) Long Beach Unified School District (LACS) Long Beach Unified School District (LACS)	-					
Las Virgenes Unified School District (CSCRPA) Lawndale Elementary School District Lawndale Elementary School District (CSCRPA) Lennox Elementary School District (CSCRPA) Little Lake City School District (LACS) Long Beach Long Beach Bond Finance Authority 11,500,000 1 129,520,000 1 Long Beach Community College District Long Beach Community College District (LACS) Long Beach Unified School District Los Angeles 610,270,000 8	_					
Lawndale Elementary School District Lawndale Elementary School District (CSCRPA) Lennox Elementary School District (CSCRPA) Little Lake City School District (LACS) Long Beach Long Beach Bond Finance Authority 129,520,000 1 129,520,000 1 Long Beach Community College District Long Beach Community College District (LACS) Long Beach Unified School District Los Angeles 610,270,000 8						
Lawndale Elementary School District (CSCRPA) Lennox Elementary School District (CSCRPA) Little Lake City School District (LACS) Long Beach Long Beach Bond Finance Authority 11,500,000 1 129,520,000 1 Long Beach Community College District Long Beach Community College District (LACS) Long Beach Unified School District Los Angeles 610,270,000 8						
Lennox Blementary School District (CSCRPA) Little Lake City School District (LACS) Long Beach Long Beach Bond Finance Authority 11,500,000 1 129,520,000 1 Long Beach Community College District Long Beach Community College District (LACS) Long Beach Unified School District Los Angeles 610,270,000 8						
Little Lake City School District (LACS) Long Beach Long Beach Bond Finance Authority 11,500,000 1 129,520,000 1 Long Beach Community College District Long Beach Community College District (LACS) Long Beach Unified School District Los Angeles 610,270,000 8						
Long Beach11,500,0001129,520,0001Long Beach Community College District1129,520,0001Long Beach Community College District (LACS)111Long Beach Unified School District510,270,0008	-					
Long Beach Bond Finance Authority11,500,0001129,520,0001Long Beach Community College DistrictLong Beach Community College District (LACS)Long Beach Unified School DistrictLos Angeles610,270,000						
Long Beach Community College District Long Beach Community College District (LACS) Long Beach Unified School District Los Angeles 610,270,000 8	-		11 500 000	,	120 520 000	1
Long Beach Community College District (LACS) Long Beach Unified School District Los Angeles 610,270,000 8			TT'200'000	1	123,320,000	-
Long Beach Unified School District Los Angeles 610,270,000 8						
Los Angeles 610,270,000 8	-					
TOR WIGHTER	-		610 320 000	<b>a</b>		
	-		010,210,000	~		



ISSUER	înterim Finance		EDUCATION		HOUSING		COMMERCIAL/ INDUSTRIAL DEVELOPMENT
			<u> </u>				
Los Angeles County							
Los Angeles Community College District			552,785,000	2			
Los Angeles Community Redevelopment Agency					18,044,838	2	
Los Angeles County	600,000,000	1					
Los Angeles County CFD No 3			10,198,860	1			
Los Angeles County Capital Asset Leasing Corp							
Los Angeles County Housing Authority					75,150,000	5	
Los Angeles County Metropolitan Transportation Authority							
Los Angeles Department of Water and Power							
Los Angeles Harbor Department							
Los Angeles Industrial Development Authority							8,300,000 3
Los Angeles Unified School District	415,000,000	1	220,370,000	4			
Los Nietos Elementary School District (CSCRPA)	2,155,000	1					
Manhattan Beach Unified School District			38,682,598	3			
Manhattan Beach Unified School District (LACS)	3,500,000	1				• =- ·	
Maywood (CSCDA) -	975,000	1		-	_ `		
Monrovia Redevelopment Agency							
Montebello	4,500,000	1					
Montebello Public Financing Authority							
Montebello Unified School District			15,782,827	1			
Mt San Antonio Community College District (LACS)	5,000,000	1					
Newhall Elementary School District (CSCRPA)	5,000,000	1					
Norwalk Community Facilities Financing Authority				•			
Pacific Housing and Finance Agency					22,295,000	2	
Palmdale (CSCDA)	1,155,000	1					
Palmdale Community Redevelopment Agency					5,200,000	2	
Palmdale School District (LACS)	7,000,000	1					
Palos Verdes Estates (CSCDA)	1,265,000	1					
Palos Verdes Peninsula Unified School District (LACS)	5,000,000	1					
Paramount Unified School District			31,000,720	2			

CALFORNIA Debt and Investment Advisory Commission	BY	TABLE 11 SUMMARY OF 2001 LOCAL DEBT FINANCINGS BY PURPOSE OF THE FINANCING (AGGREGATE \$ AMOUNT ISSUED AND NUMBER ISSUES <sup>1</sup> )							
SURR	HOSPITALS/ HEALTH CARE	CAPITAL IMPROVEMENTS/ PUBLIC WORKS		REDEVELOPMENT		OTHER			
Los Angeles County									
Services Corporation									
os Angeles Community College District									
os Angeles Community Redevelopment Agency				4,000,000	2				
os Angeles County									
os Angeles County CFD No 3		6,016,140	1						
os Angeles County Capital Asset Leasing Corp		30,020,000	1						
os Angeles County Housing Authority									
os Angeles County Metropolitan Transportation Authority		296,070,000	4						
los Angeles Department of Water and Power		2,634,098,000	10						
los Angeles Harbor Department		539,625,000	4						
los Angeles Industrial Development Authority									
los Angeles Unified School District									
los Nietos Elementary School District (CSCRPA)									
Canhattan Beach Unified School District									
(anhattan Beach Unified School District (LACS)									
(aywood (CSCDA)									
Conrovia Redevelopment Agency				8,600,000	1				
Montebello		8,750,000	1						
Montebello Public Financing Authority						15,830,000	1		
Montebello Unified School District									
Mt San Antonio Community College District (LACS)									
Newhall Elementary School District (CSCRPA)									
Norwalk Community Facilities Financing Authority		12,795,000	1						
Pacific Housing and Finance Agency									
Palmdale (CSCDA)									
Palmdale Community Redevelopment Agency									
Palmdale School District (LACS)									
Palos Verdes Estates (CSCDA) Palos Verdes Peninsula Unified School District									



						COMMERCIAL/
						INDUSTRIAL
	INTERIM FINANCE		BDUCATION		HOUSING	DEVELOPMENT
ISSUER			bounton		<u></u>	
Los Angeles County						
Paramount Unified School District (LACS)	10,500,000	1				
Pasadena						
Pasadena Unified School District			70,000,000	1		
Pasadena Unified School District (LACS)	8,000,000	1				
Pico Rivera Redevelopment Agency						
Pico Rivera Water Authority						
Pomona Public Financing Authority						
Pomona Valley Educational Joint Powers Authority			11,225,000	1		
Redondo Beach (CSCDA)	3,905,000	1				
Redondo Beach Public Financing Authority						
Redondo Beach Unified School District			12,000,000	1		
Redondo Beach Unified School District (LACS)	3,000,000	1				
Regional Airports Improvement Corporation						
Rio Hondo Community College District (LACS)	3,000,000	1				
Rosemead Elementary School District			8,000,000	1		
Rowland Unified School District (CSCRPA)	5,600,000	1				
San Gabriel Unified School District (LACS)	3,500,000	1				
San Gabriel Valley Council of Governments	30,000,000	1				
San Marino Unified School District			6,535,000	1		
San Marino Unified School District (CSCRPA)	3,360,000	1				
Santa Clarita						
Santa Clarita Community College District			3,805,000	1		
Santa Fe Springs						
Santa Fe Springs Community Development Commission						
Santa Monica Community College District			36,995,000	1		
Santa Monica Community College District (LACS)	5,000,000	1.		_		
Santa Monica-Malibu Unified School District			23,956,501	3		
Santa Monica-Malibu Unified School District (LACS)	5,000,000	1				
Saugus Union Elementary School District (CSCRPA)	5,000,000	1				•
Signal Hill Redevelopment Agency						
South Bay Regional Public Communications Authority						



•

۲

•

#### TABLE 11 SUMMARY OF 2001 LOCAL DEBT FINANCINGS BY PURPOSE OF THE FINANCING (AGGREGATE \$ AMOUNT ISSUED AND NUMBER ISSUES<sup>1</sup>)

ISSUER	HOSPITALS/ HEALTH CARE		CAPITAL IMPROVEMENTS/ PUBLIC WORKS		REDEVELOPMENT	OTHER
Los Angeles County						
Paramount Unified School District (LACS)						
Pasadena	10,000,000	1	21,210,000	1		
Pasadena Unified School District						
Pasadena Unified School District (LACS)						
Pico Rivera Redevelopment Agency					40,710,000	1
Pico Rivera Water Authority					40,710,000	1
Pomona Public Financing Authority					39,165,000	1
Pomona Valley Educational Joint Powers Authority						
Redondo Beach (CSCDA)						
Redondo Beach Public Financing Authority					2,965,000	1
Redondo Beach Unified School District						
Redondo Beach Unified School District (LACS)						
Regional Airports Improvement Corporation			83,715,000	1		
Rio Hondo Community College District (LACS)						
Rosemead Elementary School District						
Rowland Unified School District (CSCRPA)						
San Gabriel Unified School District (LACS)						
San Gabriel Valley Council of Governments						
San Marino Unified School District						
San Marino Unified School District (CSCRPA)						
Santa Clarita			3,200,000	1		
Santa Clarita Community College District						
Santa Fe Springs			2,315,000	1		
Santa Fe Springs Community Development Commission					28,845,000	1
Santa Monica Community College District						
Santa Monica Community College District (LACS)						
Santa Monica-Malibu Unified School District						
Santa Monica-Malibu Unified School District (LACS)						
Saugus Union Elementary School District (CSCRPA)						
Signal Hill Redevelopment Agency					13,880,000	1
South Bay Regional Public Communications Authority			9,540,000	3		



ISSUER	INTERIM Finance		EDUCATION		HOUSING		COMMERCIAL/ INDUSTRIAL DEVELOPMENT	
Los Angeles County								
South Gate								
South Gate Utility Authority								
South Pasadena Unified School District			2,200,890	1				
South Pasadena Unified School District (CSCRPA)	3,865,000	1						
Southern California Public Power Authority								
Southgate (CSCDA)	1,050,000	1						
Southgate Park and Recreation District (CSCDA)	1,025,000	1						
Sulphur Springs Union Elementary School District (CSCRPA)	3,910,000	1						
Temple City Unified School District			5,406,501	1				
Temple City Unified School District (CSCRPA)	3,960,000	1						
Torrance								
Torrance Redevelopment Agency								
Torrance Unified School District			12,499,152	1				
Torrance Unified School District (CSCRPA)	10,885,000	1						
Walnut Valley Unified School District			7,000,000	1				
-Walnut Valley Unified School District (CSCRPA)	2,500,000	1						
West Covina Redevelopment Agency					11,275,000	1		
West Covina Unified School District			30,410,000	2				
Westside Union School District			3,800,718	1				
Westside Union School District (LACS)	3,500,000	1						
Whittier City School District			5,000,000	1				
Whittier City School District (LACS)	3,000,000	1						
Whittier Union High School District			20,000,000	1				
William S Hart Union High School District (CSCRPA)	6,000,000	1						
Wilsona School District (CSCRPA)	1,880,000	1						
Wiseburn Elementary School District			11,181,598	1				
Wiseburn Elementary School District (CSCRPA)	2,045,000	1						
Total, Los Angeles County	1,627,520,000	71	1,599,037,639	59	312,334,838	32	8,300,000	3
Madera County								
Alview-Dairyland Union Elementary School District (CSCRPA)	260,000	1						
		224						

TABLE 11 SUMMARY OF 2001 LOCAL DEBT FINANCINGS BY PURPOSE OF THE FINANCING (AGGREGATE \$ AMOUNT ISSUED AND NUMBER ISSUES <sup>1</sup> )										
/	REDEVELOPMENT		OTHER							
0 1			8,500,000	1						
1 1										
0 2			N							
	2,470,143	1								
				2						
9 57	261,320,143	16	123,820,000	3						
3	49 57	49 57 261,320,143	49 57 261,320,143 16	<b>49 57 261,320,14</b> 3 16 153,850,000						



	INTERIM					COMMERCIAL/ INDUSTRIAL
ISSUER	FINANCE		EDUCATION		HOUSING	DEVELOPMENT
Madera County						
Bass Lake Joint Union Blementary School District			40,850	1		
Bass Lake Joint Union School District (CSCRPA)	1,665,000	1		-		
Chawanakee Joint Elementary School District (CSCRPA) Chowchilla	915,000	1				
Chowchilla Union High School District (CSCRPA)	1,150,000	1				
Coarsegold Union School District (CSCRPA)	1,000,000	1				
Golden Valley Unified School District	2,000,000	-	9,720,690	2		
Golden Valley Unified School District (CSCRPA)	275,000	1		-		
Madera County Board of Education (CSCRPA)	3,200,000	1				
Madera Unified School District (CSCRPA)	4,920,000	1				
Yosemite Community College District (CCCFA)	4,880,000	1				
Yosemite Union High School District (CSCRPA)	2,100,000	1				
Total, Madera County	20,365,000	10	9,761,540	3		
Marin County				-		
Dixie Elementary School District (CSCRPA)	3,500,000	1				
Fairfax (CSCDA)	1,175,000	1		- ·		
Kentfield Elementary School District (CSCRPA)	2,500,000	1				
Lagunitas Elementary School District (CSCRPA)	895,000	1				
Marin Community College District (CCCFA)	7,915,000	1				
Marin County	18,500,000	1				
Novato (CSCDA)	4,600,000	1				
Novato Unified School District (CSCRPA)	13,850,000	1				
Reed Union Elementary School District (CSCRPA)	2,370,000	1				
Ross Valley School District	2,5,0,000	-	9,999,424	1		
San Anselmo (CSCDA)	925,000	1	*****	-		
San Rafael City Blementary School District	5,000,000	1				
(CSCRPA) San Rafael City High School District (CSCRPA)	5,000,000	1				
San Rafael Redevelopment Agency	-,,000	-			9,150,000	4
San Rafael Sanitation District						
Sausalito (CSCDA)	1,125,000	1				
	_,,					

California Debt and Investment Advisory Commission	TABLE 11 SUMMARY OF 2001 LOCAL DEBT FINANCINGS BY PURPOSE OF THE FINANCING (AGGREGATE \$ AMOUNT ISSUED AND NUMBER ISSUES <sup>1</sup> )									
SSUER	HOSPITALS/ HEALTH CARE	CAPITAL IMPROVEMENTS/ <u>PUBLIC WORKS</u>	REDEVBLOPMENT	OTHER						
Madera County										
Bass Lake Joint Union Elementary School District			-							
Bass Lake Joint Union School District (CSCRPA)										
Thawanakee Joint Blementary School District (CSCRA) (CSCRPA) Chowchilla		1,382,883	2							
Chowchilla Union High School District (CSCRPA)										
Coarsegold Union School District (CSCRPA)										
Golden Valley Unified School District										
Golden Valley Unified School District (CSCRPA)										
adera County Board of Education (CSCRPA)										
(adera Unified School District (CSCRPA)										
Cosemite Community College District (CCCFA)										
Yosemite Union High School District (CSCRPA)										
Total, Madera County		1,382,883	2							
Marin County										
Dixie Elementary School District (CSCRPA)										
Fairfax (CSCDA)										
Kentfield Elementary School District (CSCRPA)										
Lagunitas Elementary School District (CSCRPA)										
Marin Community College District (CCCFA)										
Marin County		14,100,000	1							
Novato (CSCDA)										
Novato Unified School District (CSCRPA)										
Reed Union Elementary School District (CSCRPA)										
Ross Valley School District										
San Anselmo (CSCDA)										
San Rafael City Elementary School District (CSCRPA) San Rafael City High School District (CSCRPA)										
San Rafael City High School District (CSCRPA)										
San Rafael Redevelopment Agency San Rafael Sanitation District		4,710,000	1							

.



3

	INTERIM						COMMERCIAL/ INDUSTRIAL DEVELOPMENT
ISSUER	FINANCE		EDUCATION		HOUSING		
Marin County							
Shoreline Unified School District			3,370,000	1			
Shoreline Unified School District (CSCRPA)	2,000,000	1					
Tamalpais Union High School District			20,820,000	1			٠
Tamalpais Union High School District (CSCRPA)	4,950,000	1					
Tiburon							
Total, Marin County	74,305,000	15	34,189,424	3	9,150,000	4	
Mariposa County							
Mariposa County Unified School District (CSCRPA)	4,500,000	1					
Total, Mariposa County	4,500,000	1					
Mendocino County							
Anderson Valley Unified School District (CSCRPA)	415,000	1					
Arena Union Elementary School District (CSCRPA)	700,000	1					
Fort Bragg Unified School District (CSCRPA)	3,000,000	1					
Laytonville Unified School District (CSCRPA)	920,000	1					
Leggett Valley Unified School District (CSCRPA)	325,000	1					-
Mendocino Coast Health Care District			-				
Mendocino County							
Mendocino County (CSCDA)	20,920,000	1					
Mendocino County Board of Education (CSCRPA)	3,655,000	1					
Mendocino Unified School District (CSCRPA)	1,800,000	1					
Mendocino-Lake Community College District (CCCFA)	2,115,000	1					
Point Arena Joint Union High School District (CSCRPA)	700,000	1					
Potter Valley Unified School District (CSCRPA)	375,000	1					
Round Valley Unified School District (CSCRPA)	600,000	1					
Ukiah Unified School District			5,999,085	1			
Ukiah Unified School District (CSCRPA)	4,000,000	1					
Willits Unified School District			55,624	1			
Willits Unified School District (CSCRPA).	3,225,000	1					
Total, Mendocino County	42,750,000	14	6,054,709	2			

CALFORNIA Debt and MVESTMENT Advesory Condession	B	TABLE 11 SUMMARY OF 2001 LOCAL DEBT FINANCINGS BY PURPOSE OF THE FINANCING (AGGREGATE \$ AMOUNT ISSUED AND NUMBER ISSUES <sup>1</sup> )									
ISSUKR	HOSPITALS/ HEALTH CARE	CAPITAL IMPROVEMENTS/ PUBLIC WORKS	REDEVELOPMENT	OTHER							
Marin County											
Shoreline Unified School District											
Shoreline Unified School District (CSCRPA)											
Tamalpais Union High School District											
Tamalpais Union High School District (CSCRPA)											
Tiburon				1,465,500	1						
Total, Marin County		18,810,000	2.	1,465,500	1						
Mariposa County											
Mariposa County Unified School District (CSCRPA)		-									
Total, Mariposa County											
Mendocino County											
Anderson Valley Unified School District (CSCRPA) Arena Union Blementary School District (CSCRPA)											
Fort Bragg Unified School District (CSCRPA)											
Laytonville Unified School District (CSCRPA)											
Leggett Valley Unified School District (CSCRPA)											
Mendocino Coast Health Care District	5,499,638	2									
Mendocino County		7,965,000	1								
Mendocino County (CSCDA)											
Mendocino County Board of Education (CSCRPA)											
Mendocino Unified School District (CSCRPA)											
Mendocino-Lake Community College District (CCCFA)											
Point Arena Joint Union High School District (CSCRPA)											
Potter Valley Unified School District (CSCRPA)											
Round Valley Unified School District (CSCRPA)											
Ukiah Unified School District											
Ukiah Unified School District (CSCRPA)											
Willits Unified School District											
Willits Unified School District (CSCRPA)											
Total, Mendocino County	5,499,638	2 7,965,000	1								



ISSUER	INTERIM FINANCE		EDUCATION		HOUSING	COMMERCIAL/ INDUSTRIAL DEVELOPMENT
Merced County						
Ballico-Cressey Elementary School District (CSCRPA)	400,000	1				
Gustine Unified School District			7,810,000	2		
Hilmar Unified School District (CSCRPA)	1,000,000	1				
Le Grand Union Elementary School District (CSCRPA)	250,000	1				
Le Grand Union High School District (CSCRPA)	385,000	1				
Livingston						
Livingston Union School District			1,080,000	1		
Los Banos Redevelopment Agency						
Los Banos Unified School District			1,620,000	1		
Los Banos Unified School District (CSCRPA)	6,000,000	1				
McSwain Union Elementary School District (CSCRPA)	455,000	1				
Merced City School District (CSCRPA)	6,000,000	1				
Merced Community College District (CCCFA)	3,905,000	1			•	
Merced County						
Merced County Board of Education (CSCRPA)	5,500,000	l				
Merced Irrigation District	-					
Merced Redevelopment Agency						
Merced River Union Elementary School District (CSCRPA)	95,000	1				
Merced Union High School District (CSCRPA)	5,000,000	1				
Planada Elementary School District (CSCRPA)	995,000	1			•	•
Weaver Union Elementary School District (CSCRPA)	920,000	1				
Total, Merced County	30,905,000	13	10,510,000	4		
Mono County						
Rastern Sierra Unified School District (CSCRPA)	1,750,000	1				
June Lake Public Financing Authority						
June Lake Public Utility District						
Mammoth Unified School District			3,059,848	1		
Mammoth Unified School District (CSCRPA)	2,000,000	1				
Mono County						
Mono County Board of Education (CSCRPA)	575,000	1				
		240				

CALFORNIA Debt and Investment Advisory Commission	BY	TABLE OF 2001 LOCAI PURPOSE OF TH AMOUNT ISSUE	debi He fin	IANCING		
SSUER	HOSPITALS/ HEALTH CARE	CAPITAL IMPROVEMENTS/ PUBLIC WORKS	RE	DEVELOPMENT		OTHER
Merced County						
Callico-Cressey Elementary School District (CSCRPA) Austine Unified School District						
Rilmar Unified School District (CSCRPA)						
e Grand Union Elementary School District (CSCRPA)						
e Grand Union High School District (CSCRPA)						
ivingston		6,938,000	1			
divingston Union School District						
os Banos Redevelopment Agency				9,540,000	1	
Los Banos Unified School District						
os Banos Unified School District (CSCRPA)						
CSwain Union Blementary School District (CSCRPA)						
ferced City School District (CSCRPA)						
Merced Community College District (CCCFA)						
ferced County		815,797	2			
ferced County Board of Education (CSCRPA)						
Merced Irrigation District		67,385,000	2			
Merced Redevelopment Agency				2,400,000	1	
Merced River Union Elementary School District (CSCRPA)						
Merced Union High School District (CSCRPA)						
Planada Elementary School District (CSCRPA)						
Weaver Union Elementary School District (CSCRPA)			_		•	
Total, Merced County		75,138,797	5	11,940,000	2	
Mono County		•				
Bastern Sierra Unified School District (CSCRPA)	•					
June Lake Public Financing Authority		1,560,000	1			
June Lake Public Utility District		927,925	1			
Mammoth Unified School District						
Mammoth Unified School District (CSCRPA)						
Mono County		5,125,000	1			



ISSUER	INTERIM Finance		BDUCATION		HOUSING	COMMERCIAL/ INDUSTRIAL <u>DEVELOPMENT</u>
Mono County						
Total, Mono County	4,325,000	3	3,059,848	1		
Monterey County						•
Alisal Union Elementary (CSCRPA)	5,000,000	1				
Carmel Unified School District (CSCRPA)	6,930,000	1				
Carmel Valley Fire Protection Distrist (CSCDA)	325,000	1				
Carmel-By-The-Sea						
Chualar Union Elementary School District			920,000	1		
Chualar Union Elementary School District (CSCRPA)	475,000	1				
Del Rey Oaks (CSCDA)	175,000	1				
Gonzales Unified School District (CSCRPA)	2,665,000	1				
Greenfield Union Elementary School District			1,855,258	1		
Greenfield Union Elementary School District (CSCRPA)	2,330,000	1				
Hartnell Community College District (CSCRPA)	6,000,000	1				
King City Joint Union High School District			231,873	2		
King City Joint Union High School District	1,995,000	.1 .				
King City Union Elementary School District			3,625,899	1		
King City Union Elementary School District (CSCRPA)	2,000,000	1				
Marina						
Monterey County	5,200,000	1				
Monterey County Board of Education (CSCRPA) Monterey Peninsula Community College District						
(CCCFA)	2,925,000	1				
Monterey Peninsula Unified School District (CSCRPA)	5,000,000	1				
North Monterey County Unified School District (CSCRPA)	5,000,000	1				
Pacific Grove Unified School District			4,000,000	1		
Pacific Grove Unified School District (CSCRPA)	5,000,000	1				
Salinas City Elementary School District (CSCRPA)	5,000,000	1				
Salinas Union High School District (CSCRPA)	6,000,000	1				

California Debt and Mintestigent Advisory Cornassion	BY	PURPOSE OF T	L DI HE I	EBT FINANCINGS FINANCING ND NUMBER ISSU	3S <sup>1</sup> )
SUER	HOSPITALS/ HRALTH CARE	CAPITAL IMPROVEMENTS/ PUBLIC WORKS		REDEVELOPMENT	OTHER
Mono County					
Total, Mono County		7,612,925	3		
Monterey County					
lisal Union Elementary (CSCRPA)					
Carmel Unified School District (CSCRPA)					
Carmel Valley Fire Protection Distrist (CSCDA)					
Carmel-By-The-Sea		9,900,000	1		
Chualar Union Elementary School District					
Chualar Union Elementary School District (CSCRPA)					
Del Rey Oaks (CSCDA)					
Gonzales Unified School District (CSCRPA)					
Greenfield Union Elementary School District					
Greenfield Union Elementary School District (CSCRPA) Hartnell Community College District (CSCRPA)					
King City Joint Union High School District					
King City Joint Union High School District (CSCRPA)					
King City Union Elementary School District					
King City Union Elementary School District (CSCRPA)			_		
Marina		1,718,000	1		
Monterey County		79,320,000	1		
Monterey County Board of Education (CSCRPA)					
Monterey Peninsula Community College District (CCCFA) Monterey Peninsula Unified School District					
(CSCRPA) North Monterey County Unified School District					
(CSCRPA)					
Pacific Grove Unified School District					
Pacific Grove Unified School District (CSCRPA)					
Salinas City Elementary School District (CSCRPA)					

.



ISSUER	INTERIM FINANCE		EDUCATION		HOUSING		COMMERCIAL/ INDUSTRIAL DEVELOPMENT
Monterey County							
San Antonio Union Elementary School District (CSCRPA)	35,000	1					
Santa Rita Union Elementary School District			1,835,000	1			
Seaside Redevelopment Agency				-			
Soledad Unified School District (CSCRPA)	3,110,000	1					
Washington Union Elementary School District (CSCRPA)	1,500,000	1					
Washington Union School District			2,500,000	1			
Total, Monterey County	66,665,000	20	14,968,030	8			
Napa County							
American Canyon							
Calistoga Joint Unified School District (CSCRPA)	1,500,000	1					
Napa							
Napa County Board of Education			3,785,000	1			
Napa County Board of Education (CSCRPA)	1,605,000	l					
Napa Housing Authority					17,715,000	3	
Napa Valley Community College District (CCCFA)	4,880,000	1					
Napa Valley Unified School District			4,700,000	1			
Napa Valley Unified School District (CSCRPA)	5,000,000	1					
St Helena Unified School District (CSCRPA)	3,490,000	1					
Total, Napa County	16,475,000	5	8,485,000	2	17,715,000	3	
Nevada County							
Chicago Park Elementary School District (CSCRPA)	135,000	1					
Clear Creek Elementary School District (CSCRPA)	100,000	1					
Grass Valley							
Grass Valley Capital Improvements Authority							
Grass Valley Elementary School District (CSCRPA)	2,620,000	1					
Nevada City School District (CSCRPA)	2,200,000	1					
Nevada County							
Nevada County (CSCDA)	4,880,000	1					
Nevada County Superintendent of Schools (CSCRPA)	1,500,000	1					

Caledobnia Debt and Nestment Advisory Commission	TABLE 11 SUMMARY OF 2001 LOCAL DEBT FINANCINGS BY PURPOSE OF THE FINANCING (AGGREGATE \$ AMOUNT ISSUED AND NUMBER ISSUES <sup>1</sup> )								
SUER	HOSPITALS/ HEALTH CARE	CAPITAL IMPROVEMENTS/ PUBLIC WORKS		REDEVELOPMENT		OTHER			
Monterey County									
an Antonio Union Elementary School District (CSCRPA)									
Santa Rita Union Elementary School District									
Seaside Redevelopment Agency				3,175,000	• 1				
Soledad Unified School District (CSCRPA)									
Washington Union Elementary School District (CSCRPA)									
Mashington Union School District		90,938,000	3	3,175,000	1				
Total, Monterey County		20,220,000	-	0,200,000	-				
Napa County			_						
American Canyon		6,935,000	1						
Calistoga Joint Unified School District (CSCRPA)		10 500 000	1						
		10,580,000	Т						
Napa County Board of Education									
Napa County Board of Education (CSCRPA)									
Napa Housing Authority									
Napa Valley Community College District (CCCFA)									
Napa Valley Unified School District Napa Valley Unified School District (CSCRPA)									
St Helena Unified School District (CSCRPA)									
		17,515,000	2						
Total, Napa County									
Nevada County									
Chicago Park Elementary School District (CSCRPA)									
Clear Creek Elementary School District (CSCRPA)		4,371,000	2						
Grass Valley		5,404,000	2						
Grass Valley Capital Improvements Authority Grass Valley Elementary School District (CSCRPA)		3,101,000	~						
Grass Valley Elementary School District (CSCRPA) Nevada City School District (CSCRPA)									
Nevada County		21,385,000	1						
Nevada County Nevada County (CSCDA)		,200,000	-						



Normal         Normal           Nevada County         5,600,000         1           Pleasant Valley Elementary School District (SCEPA)         5,600,000         2           Ready Springs Union School District (SCEPA)         595,000         1           Truckes Points Fubile Utility District         5,435,000         4           Truckes Firs Protection District (SCEPA)         975,000         1           Truckes Elementary School District (SCEPA)         395,000         1           Truckes Elementary School District (SCEPA)         29,465,000         1           Naheim Elys School District (SCEPA)         5,000,000         1           Naheim Housing Authority         8,200,000         1           Anaheim Housing Authority         16,640,000         1         2,957,083         1           Capistrano Unified School District (SCEPA)         10,785,000         1         2,050,000         1           Fullerton School Dis	ISSUER	INTERIM Finance		EDUCATION		HOUSING	COMMERCIAL/ INDUSTRIAL <u>DEVELOPMENT</u>
Newada Joint Union High School District (SCEPA)       5,600,000       1         Pleasant Valley Elementary School District (SCEPA)       595,000       1         Truckee Donner Public Utility District (SCEPA)       595,000       1         Truckee Poiner Public Utility District (SCEPA)       795,000       1         Truckee Poiner Public Utility District (SCEPA)       1,925,000       1         Truckee Poiner Public Utility District (SCEPA)       1,925,000       1         Truckee Poiner Public Utility District (SCEPA)       1,925,000       1         Total, Newada County       29,465,000       16         Orange County       5,000,000       1         Anahein Bousing Authority       8,200,000       1         Anahein Mousing Authority       2,957,083       1         Anahein School District (SCEN)       5,000,000       1         Brea Redevelopment Agency       2,957,083       1         Cepistrano Unified School District (SCEN)       10,785,000       1         Capistrano Unified School District (SCEN)       10,785,000       1         Countain Valley Misensatry School District (SCEN)       1,07,785,000       1         Publerton School District CPD No 2000-1       1,195,000       1         Publerton School District CPD No 2000-1       1,195,000							
Pleasant Valley Blassntary School District       1,500,000       2         (CSCRPA)       595,000       1         Truckse Donner Public Utility District       5,435,000       4         Truckse Protection District (CSCRPA)       375,000       1         Truckse Donner Public Utility District       5,435,000       4         Truckse Protection District (CSCRPA)       1,925,000       1         Total, Nevada County       29,465,000       1         Anaheia City School District (SCRPA)       3,925,000       1         Anaheia Rousing Authority       8,200,000       1         Anaheia Rousing Authority       8,200,000       1         Brea Redevelopment Agency       2,957,083       1         Capistrano Unified School District (SCLR)       16,640,000       1         Capistrano Unified School District (CCPA)       10,785,000       1         Coast Community College District (CCPA)       10,785,000       1         Pullerton School District CPD No 2000-1       1,195,000       1         Pullerton School District CPD No 2000-1       9,725,000       1         Pullerton School District CPD No 2000-1       9,725,000       1         Pullerton School District CPD No 2000-1       9,725,000       1         Pullerton School Distri		F (00 000					
CCSCRPA)       1,3,50,000       1         Truckee Donner Public Utility District       5,435,000       4         Truckee Pine Protection District (CSCRPA)       375,000       1         Truckee Pine Protection District (CSCRPA)       1,752,000       1         Truckee Pine Protection District (CSCRPA)       1,752,000       1         Truckee Pine Protection District (CSCRPA)       1,925,000       1         Orange County       29,465,000       16       1         Anahein Sousing Authority       8,200,000       1       1         Anahein Sousing Authority       8,200,000       1       1         Names Redevelopment Agency       2,957,083       1       1         Strano Unified School District (SCLS)       5,600,000       1       1         Capistrano Unified School District CCDN       10,785,000       1       1         Capistrano Unified School District CCDN 0 90-2       23,050,000       1       1         Coast Community College District (CCDA)       10,785,000       1       1         Pullerton School District CPD No 2000-1       9,725,000       1       1         Pullerton School District CPD No 2000-1       9,725,000       1       1         Pullerton School District CPD No 2000-1       9,725,000	-	5,600,000	T				
Trucke Doamer Public Utility District       5,435,000       4         Truckes Pire Protection District (CSCRA)       375,000       1         Total, Newada County       29,465,000       16         0 Anaheis Elementary School District (SCRA)       39,465,000       16         0 Anaheis City School District (SCRA)       5,000,000       1         Anaheis City School District (SCRA)       5,000,000       1         Anaheis Mussing Authority       8,200,000       1         Anaheis City School District (SCRA)       5,000,000       1       8,200,000       1         Breas Redevelopment Agency       8,2957,083       1         Capistrano Unified School District       25,050,000       1       23,050,000       1         Capistrano Unified School District (CCCRA)       10,785,000       1       23,050,000       1         Coast Community College District (CCCRA)       10,785,000       1       1       1         Pullerton School District CFD No 2000-1       1,195,000       1       1       1         Pullerton School District CFD No 2000-1       9,725,000       1       1       1         Pullerton School District CFD No 2000-1       9,725,000       1       1       1 <td< td=""><td>(CSCRPA)</td><td></td><td>-</td><td></td><td></td><td></td><td></td></td<>	(CSCRPA)		-				
Trackee Fire Frotection District (CSCDA)         975,000         1           Twin Ridges Elementary School District (CSCRFA)         1,925,000         1           Total, Nevada County         23         5           Anahein City School District (SCLR)         5,000,000         1           Anahein Roueing Authority         8,200,000         1           Anahein Roueing Authority         8,200,000         1           Brea Redevelopment Agency         8,200,000         1           Buena Park School District (SCLR)         16,640,000         1         8,200,000         1           Capistrano Unified School District (SCLR)         16,640,000         1         1         1           Const Community College District (SCLR)         16,640,000         1         1         1           Copistrano Unified School District (SCLR)         16,640,000         1         1         1           Copistrano Unified School District (SCLR)         10,785,000         1         1         1           Const Community College District (SCLR)         10,785,000         1         1         1           Pullerton (SCCDA)         4,715,000         1         1         1         1           Pullerton School District CPD No 2000-1         1,195,000         1		÷	_				
Twin Ridges Elementary School District (CSCRPA)       1,925,000       1         Total, Nevada County       23,465,000       16         Orange County	-		-				
Total, Nevada County         29,465,000         16           Orange County         Naheim City School District (SCLE)         5,000,000         1           Anaheim Toics School District (SCLE)         5,000,000         1         8,200,000         1           Anaheim Toinon High School District (SCLE)         5,000,000         1         8,200,000         1           Breas Redevelopment Agency         2,957,083         1         8,200,000         1           Gapistrano Unified School District         20,959,930         1         1           Capistrano Unified School District (SCLE)         16,640,000         1         1           Coapistrano Unified School District (SCLE)         10,785,000         1         1           Coapistrano Unified School District (SCCFA)         10,785,000         1         1           Coapistrano Unified School District (SCCFA)         10,785,000         1         1           Coapistrano Unified School District (SCCFA)         4,715,000         1         1           Pullerton (CSCDA)         4,715,000         1         1         9,725,000         1           Pullerton School District CFD No 2000-1         3,725,000         1         1         1           Runtington Beach CFD No 2000-1         3,725,000         1         <	•		_				
Orange County         Store Reference         Store Refere	Twin Ridges Elementary School District (CSCRPA)	1,925,000	1				
Anaheim City School District (SCLE)       5,000,000       1       8,200,000       1         Anaheim Housing Authority       8,200,000       1         Anaheim Union High School District (SCLE)       5,000,000       1         Brea Redevelopment Agency       2,957,083       1         Buena Park School District       2,957,083       1         Capistrano Unified School District (SCLE)       16,640,000       1         Capistrano Unified School District (SCLE)       16,640,000       1         Coast Community College District (CCCFA)       10,785,000       1         Fountain Valley Rlementary School District       5,480,000       1         Fullerton (SCCDA)       4,715,000       1         Fullerton School District CFD No 200-1       1,195,000       1         Fullerton School District CFD No 2000-1       9,725,000       1         Fullerton School District CFD No 2000-1       9,725,000       1         Fullerton School District CFD No 2000-1       9,725,000       1         Runtington Beach CFD No 2000-1       3,725,000       1         Runtington Beach CFD No 2000-1       3,725,000       1         Runtington Beach CFD No 2000-1       1       1         Runtington Beach Public Financing Authority       1       1 <td>Total, Nevada County</td> <td>29,465,000</td> <td>16</td> <td></td> <td></td> <td></td> <td></td>	Total, Nevada County	29,465,000	16				
Anaheim Housing Authority       8,200,000       1         Anaheim Union High School District (SCLR)       5,000,000       1         Brea Redevelopment Agency       2,957,083       1         Buena Park School District       2,957,083       1         Capistrano Unified School District       22,959,930       1         Capistrano Unified School District CFD No 90-2       23,050,000       1         Capistrano Unified School District CCCFA)       10,785,000       1         Coast Community College District (CCCFA)       10,785,000       1         Fullerton (CSCDA)       4,715,000       1         Fullerton School District CFD No 2000-1       9,725,000       1         Runtington Beach CFD No 2000-1       9,725,000       1         Funtington Beach CFD No 2000-1       9,725,000       1         Runtington Beach CFD No 2000-1       9,725,000       1         Funtington Beach CFD No 2000-1       9,725,000       1         Funtington Beac	Orange County						
Anahein Totining High School District (SCLE) 5,000,000 1 Brea Redevelopment Agency Buena Park School District (SCLE) 5,000,000 1 Capistrano Unified School District (SCLE) 16,640,000 1 Capistrano Unified School District (SCLE) 16,640,000 1 Capistrano Unified School District (SCLE) 10,785,000 1 Coast Community College District (CCCPA) 10,785,000 1 Fountain Valley Elementary School District 5,480,000 1 Fullerton (CSCDA) 4,715,000 1 Fullerton School District CFD No 2000-1 1,195,000 1 Fullerton School District CFD No 2000-1 9,725,000 1 Huntington Beach CFD No 2000-1 9,725,000 1 Huntington Beach City Elementary School District 3,725,000 1 Huntington Beach City Elementary School District (SCLE) 3,725,000 1 Huntington Beach City Elementary School District School District (SCLE) 8,500,000 1 La Habra City School District (SCLE) 8,500,000 1 La Habra City School District (SCLE) 8,500,000 1	Anaheim City School District (SCLE)	5,000,000	1				
Brea Redevelopment AgencyBuena Park School District2,957,0831Capistrano Unified School District16,640,0001Capistrano Unified School District CFD No 90-223,050,0001Coast Community College District (CCCFA)10,785,0001Fountain Valley Elementary School District5,480,0001Fullerton (CSCDA)4,715,0001Fullerton School District CFD No 2000-11,195,0001Fullerton School District CFD No 2000-19,725,0001Fullerton School District CFD No 2000-19,725,0001Funtington Beach CFD No 1990-13,725,0001Funtington Beach City Elementary School District3,725,0001Funtington Beach City Elementary School District2,267,8841	Anaheim Housing Authority					8,200,000	1
Buena Park School District2,957,0831Capistrano Unified School District15,640,0001Capistrano Unified School District CFD No 90-223,050,0001Capistrano Unified School District CFD No 90-223,050,0001Coast Community College District (CCCFA)10,785,0001Fountain Valley Rlementary School District5,480,0001Fullerton (CSCRPA)4,715,0001Fullerton School District CFD No 2000-11,195,0001Fullerton School District CFD No 2000-19,725,0001Fullerton Beach CFD No 1990-13,725,0001Huntington Beach City Rlementary School District (SCLR)3,725,0001Huntington Beach City Rlementary School District (SCLR)8,500,0001Irvine Unified School District (SCLE)8,500,0001La Habra City School District8,500,0001La Habra City School District2,267,8841	Anaheim Union High School District (SCLE)	5,000,000	1				
Capistrano Unified School District29,999,9301Capistrano Unified School District (SCLE)16,640,0001Capistrano Unified School District CFD No 90-223,050,0001Coast Community College District (CCCFA)10,785,0001Fountain Valley Elementary School District5,480,0001(CSCRA)4,715,0001Fullerton (CSCDA)4,715,0001Fullerton School District CFD No 2000-19,725,0001Fullerton School District CFD No 2001-19,725,0001Huntington Beach CFD No 1990-13,725,0001Huntington Beach City Elementary School District3,725,0001ItrvineIrvine Unified School District (SCLE)8,500,0001La Habra City School District8,500,0001La Habra City School District2,267,8841	Brea Redevelopment Agency						
Capitariano Unified School District (SCLE)16,640,0001Capistrano Unified School District CFD No 90-223,050,0001Coast Community College District (CCCFA)10,785,0001Fountain Valley Elementary School District5,480,0001(CSCRPA)4,715,0001Fullerton (CSCDA)4,715,0001Fullerton School District CFD No 2000-11,195,0001Fullerton School District CFD No 2001-19,725,0001Fullerton School District CFD No 2001-19,725,0001Huntington Beach CFD No 2000-13,725,0001Huntington Beach City Elementary School District3,725,0001Huntington Beach Public Financing Authority12,267,8841	Buena Park School District			2,957,083	1		
Capistrano Unified School District CFD No 90-223,050,0001Coast Community College District (CCCFA)10,785,0001Fountain Valley Elementary School District (CSCRFA)5,480,0001Fullerton (CSCDA)4,715,0001Fullerton School District CFD No 2000-11,195,0001Fullerton School District CFD No 2001-19,725,0001Huntington Beach CFD No 2000-13,725,0001Huntington Beach City Elementary School District (SCLE)3,725,0001IrvineIrvine8,500,0001La Habra City School District8,500,0001La Habra City School District2,267,8841	Capistrano Unified School District			29,999,930	1		
Coast Community College District (CCCFA)10,785,0001Fountain Valley Rlementary School District5,480,0001(CSCRPA)4,715,0001Fullerton (CSCDA)4,715,0001Fullerton School District CFD No 2000-11,195,0001Fullerton School District CFD No 2001-19,725,0001Huntington Beach CFD No 1990-13,725,0001Huntington Beach CFD No 2000-11,725,0001Huntington Beach CFD No 2000-11,725,0001Huntington Beach CFD No 2000-11,725,0001Huntington Beach CFD No 2000-11,725,0001Huntington Beach Public Financing Authority11Irvine12,267,8841	Capistrano Unified School District (SCLE)	16,640,000	1	-			· -
Fountain Valley Elementary School District5,480,0001Fullerton (CSCDA)4,715,0001Fullerton School District CFD No 2000-11,195,0001Fullerton School District CFD No 2001-19,725,0001Huntington Beach CFD No 1990-19,725,0001Huntington Beach CfPD No 2000-13,725,0001Huntington Beach City Elementary School District3,725,0001Huntington Beach City Elementary School District11IrvineIrvine2,267,8841	Capistrano Unified School District CFD No 90-2			23,050,000	1		
(CSCRPA)3,400,0001Fullerton (CSCDA)4,715,0001Fullerton School District CFD No 2000-11,195,0001Fullerton School District CFD No 2001-19,725,0001Huntington Beach CFD No 1990-13,725,0001Huntington Beach City Elementary School District3,725,0001Huntington Beach Public Financing Authority3,725,0001IrvineIrvine1Irvine Unified School District (SCLE)8,500,0001La Habra City School District2,267,8841	Coast Community College District (CCCFA)	10,785,000	1				
Fullerton School District CFD No 2000-11,195,0001Fullerton School District CFD No 2001-19,725,0001Huntington Beach CFD No 1990-19,725,0001Huntington Beach CfPD No 2000-13,725,0001Huntington Beach City Elementary School District3,725,0001(SCLE)11Huntington Beach Public Financing Authority1Irvine1Irvine Unified School District (SCLE)8,500,0001La Habra City School District2,267,8841		5,480,000	1				
Fullector School District CFD No 2001-19,725,0001Huntington Beach CFD No 1990-19,725,0001Huntington Beach CFD No 2000-13,725,0001Huntington Beach City Elementary School District3,725,0001Kuntington Beach Public Financing Authority11Irvine12,267,8841	Fullerton (CSCDA)	4,715,000	1				
Huntington Beach CFD No 1990-1 Huntington Beach CFD No 2000-1 Huntington Beach City Elementary School District 3,725,000 1 (SCLE) Huntington Beach Public Financing Authority Irvine Irvine Unified School District (SCLE) 8,500,000 1 La Habra City School District $(2CLE)$ 2,267,884 1	Fullerton School District CFD No 2000-1			1,195,000	1		
Huntington Beach CFD No 2000-1 Huntington Beach City Elementary School District 3,725,000 1 (SCLE) Huntington Beach Public Financing Authority Irvine Irvine Unified School District (SCLE) 8,500,000 1 La Habra City School District . 2,267,884 1	Fullerton School District CFD No 2001-1			9,725,000	1		
Huntington Beach City Elementary School District       3,725,000       1         (SCLR)       Huntington Beach Public Financing Authority         Huntington Beach Public Financing Authority       Irvine         Irvine       8,500,000       1         La Habra City School District       8,500,000       1	Huntington Beach CFD No 1990-1						
(SCLE) Huntington Beach Public Financing Authority Irvine Irvine Unified School District (SCLE) La Habra City School District 2,267,884 1	Huntington Beach CFD No 2000-1						
Irvine8,500,000Irvine Unified School District (SCLE)8,500,000La Habra City School District2,267,884		3,725,000	1				
Irvine Unified School District (SCLE)       8,500,000       1         La Habra City School District       2,267,884       1	Huntington Beach Public Financing Authority						
La Habra City School District 2,267,884 1	Irvine						
	Irvine Unified School District (SCLE)	8,500,000	1				
La Palma Community Development Commission	La Habra City School District			2,267,884	1		
	La Palma Community Development Commission						

CALIFORNIA Debt and Investment Advisory Commession	TABLE 11 SUMMARY OF 2001 LOCAL DEBT FINANCINGS BY PURPOSE OF THE FINANCING (AGGREGATE \$ AMOUNT ISSUED AND NUMBER ISSUES <sup>1</sup> )									
SSUER	HOSPITALS/ HEALTH_CARE	CAPITAL IMPROVEMENTS/ PUBLIC WORKS	REDEVELOPMENT	OTHER						
Nevada County										
Nevada Joint Union High School District (CSCRPA) Pleasant Valley Elementary School District (CSCRPA) Ready Springs Union School District (CSCRPA) Fruckee Donner Public Utility District										
Truckee Fire Protection District (CSCDA)										
Twin Ridges Elementary School District (CSCRPA)										
Total, Nevada County		31,160,000	5							
Orange County										
Anaheim City School District (SCLE)										
Anaheim Housing Authority										
Anaheim Union High School District (SCLB)			61,430,000	2						
Brea Redevelopment Agency			、 <b>/</b>							
Buena Park School District										
Capistrano Unified School District										
Capistrano Unified School District (SCLE) Capistrano Unified School District CFD No 90-2										
Coast Community College District (CCCFA)										
Fountain Valley Elementary School District (CSCRPA)										
Fullerton (CSCDA)										
Fullerton School District CFD No 2000-1										
Fullerton School District CFD No 2001-1		9,725,000	1							
Huntington Beach CFD No 1990-1		2,155,000	1							
Huntington Beach CFD No 2000-1		16,000,000	1							
Huntington Beach City Elementary School District (SCLE)			2							
Huntington Beach Public Financing Authority		62,455,000	2							
Irvine		141,470,000	6							
Irvine Unified School District (SCLE)										
La Habra City School District										



ISSUER	INTERIM FINANCE		EDUCATION		HOUSING	COMMERCIAL/ INDUSTRIAL DEVELOPMENT
Orange County						
Laguna Beach						
Laguna Beach Unified School District			22,300,000	1		
Laguna Hills						
Los Alamitos Unified School District (CSCRPA)	5,500,000	1				
Magnolia Elementary School District (SCLE)	3,905,000	1				
Magnolia School District			4,850,000	1		
Mission Viejo Community Development Finance Authority Newport Beach						
Newport Beach Special ID No 95-1						
Newport-Mesa Unified School District			40,000,000	1		
Newport-Mesa Unified School District (SCLE)	12,840,000	1				
Orange County					68,573,000	8
Orange County CFD No 86-2						
Orange County Department of Education (SCLE)	13,000,000	1				
Orange County Development Agency						
Orange County Financing Authority		-	-			
Orange County Fire Authority						
Orange County Fire Authority (CSCDA)	23,605,000	1				
Orange County Local Transportation Authority						
Orange Unified School District (SCLE)	5,000,000	1	•			
Placentia	4,600,000	1				
Placentia Public Financing Authority						
Rancho Santiago Community College District (CCCFA)	4,880,000	1				
Saddleback Valley Unified School District (SCLE)	18,000,000	1			•	
Santa Ana Housing Authority					14,965,657	5 ·
Santa Ana Unified School District (SCLE)	15,000,000	1				
South Orange County Community College District (CCCFA)	9,370,000	1				
South Orange County Public Financing Authority						
Trabuco Canyon Water District						
Tustin						



lacksquare

•

	HOSPITALS/	CAPITAL IMPROVEMENTS/ PUBLIC WORKS		REDEVELOPMENT	o	HER
ISSUKR	manula Cana	·		<u>Raba Visiot naiti</u>	<u></u>	
Orange County						
Laguna Beach		12,870,000	1			
Laguna Beach Unified School District						
Laguna Hills		19,000,000	1			
Los Alamitos Unified School District (CSCRPA)						
Magnolia Elementary School District (SCLE)						
Nagnolia School District						
Mission Viejo Community Development Finance		17,450,000	1			
Authority		1,215,134	1			
Newport Beach Newport Beach Special ID No 95-1		15,495,000	1			
Newport-Mesa Unified School District						
Newport-Mesa Unified School District (SCLB)						
Orange County		10,785,000	1			
Orange County CFD No 86-2		8,005,000	1			
Orange County Department of Education (SCLE)						
Orange County Development Agency				26,160,000	1	
Orange County Financing Authority		10,330,000	1			
Orange County Fire Authority		28,060,000	1			
Orange County Fire Authority (CSCDA)						
Orange County Local Transportation Authority		67,335,000	2			
Orange Unified School District (SCLE)						•
Placentia		4,500,000	1			
Placentia Public Financing Authority		5,715,000	1			
Rancho Santiago Community College District (CCCFA)						
Saddleback Valley Unified School District (SCLE)						
Santa Ana Housing Authority						
Santa Ana Unified School District (SCLE)						
South Orange County Community College District (CCCFA)						
South Orange County Public Financing Authority		10,785,000	1			
Trabuco Canyon Water District		1,320,000	1			
Tustin		2,245,000	1			



	INTERIM						COMMERCIAL/ INDUSTRIAL
ISSUER	FINANCE		RDUCATION		HOUSING		DEVELOPMENT
Orange County	•						
Tustin Public Finance Authority							
Tustin Unified School District			7,975,000	1			
Tustin Unified School District (SCLE)	3,000,000	1					
Westminster							
Total, Orange County	178,545,000	20	144,319,897	10	91,738,657	14	
Placer County							
Auburn Union Elementary School District (CSCRPA)	2,870,000	1					
Dry Creek Joint Elementary School District	1,900,000	1					
Lincoln							
Lincoln Public Finance Authority							
Loomis Union Elementary School District	1,000,000	1					
North Tahoe Fire Protection District (CSCDA)	1,380,000	l					
Northstar Community Services District (CSCDA)	1,170,000	1					
Placer County							
Placer County CFD No 2001-1							
Placer County Office of Education	2,500,000	1 -			-		
Placer Hills Union Elementary School District (CSCRPA)	980,000	1					
Placer Union High School District	4,950,000	1					
Rocklin Stanford Ranch CFD No 3							
Rocklin Unified School District	5,000,000	1					
Rocklin Unified School District CFD No 1			11,498,773	1			
Roseville CFD No 1							
Roseville City School District	4,200,000	1					
Roseville Joint Union High School District	5,000,000	1	10,175,000	1			
Roseville Stoneridge West CFD No 1							
Sierra Joint Community College District (CCCFA)	4,880,000	1					
Tahoe City Public Utility District				-			
Western Placer Unified School District	4,000,000	1	14,998,108	1			
Total, Placer County	39,830,000	13	36,671,881	3			



•

	HOSPITALS/	CAPITAL IMPROVEMENTS/			
ISSUER	HEALTH CARE	PUBLIC WORKS		REDEVELOPMENT	OTHER
Orange County					
Tustin Public Finance Authority		2,245,000	1		
Tustin Unified School District					
Tustin Unified School District (SCLE)					
Westminster		2,220,000	1		
Total, Orange County		451,380,134	29	93,790,000	4
Placer County					
Auburn Union Elementary School District (CSCRPA)					
Dry Creek Joint Elementary School District					
Lincoln		15,550,000	1		
Lincoln Public Finance Authority		15,550,000	1		
Loomis Union Elementary School District					
North Tahoe Fire Protection District (CSCDA)					
Northstar Community Services District (CSCDA)					
Placer County		1,522,479	1		
Placer County CFD No 2001-1		20,000,000	1		
Placer County Office of Education					
Placer Hills Union Elementary School District (CSCRPA)					
Placer Union High School District					
Rocklin Stanford Ranch CFD No 3		5,185,000	1		
Rocklin Unified School District					
Rocklin Unified School District CFD No 1					
Roseville CFD No 1		16,000,000	1		
Roseville City School District					
Roseville Joint Union High School District					
Roseville Stoneridge West CFD No 1		12,995,000	1		
Sierra Joint Community College District (CCCFA)			-		
Tahoe City Public Utility District		1,874,071	2		
Western Placer Unified School District			_		
Total, Placer County		88,676,550	9		



\_

						COMMERCIAL/ INDUSTRIAL
	INTERIM					DEVELOPMENT
ISSUER	FINANCE		EDUCATION		HOUSING	
Plumas County						
Plumas County Board of Education (CSCRPA)	975,000	1				
Plumas Unified School District (CSCRPA)	5,170,000	1				
Portola						
Total, Plumas County	6,145,000	2				
Riverside County						
Banning Unified School District (CSCRPA)	2,000,000	1				
Beaumont (CSCDA)	875,000	1				
Beaumont Unified School District (CSCRPA)	3,000,000	1	•			
Beaumont Utility Authority						
Beaumont-Cherry Valley Water District						
Blythe Financing Authority						
Cathedral City						
Coachella Valley Recreation and Park District						
Corona Public Financing Authority				_		
Corona-Norco Unified School District			61,105,139	2		-
Desert Community College District (CCCFA)	- 4,750,000 -	1				
Desert Sands Unified School District	10,000,000	1				
Eastern Municipal Water District						
Hemet CFD No 1999-1						
Hemet Unified School District (CSCRPA)	6,500,000	1				
Idyllwild Fire Protection District (CSCDA)	185,000	1				
Indio						
Jurupa Unified School District (CSCRPA)	4,885,000	1				
La Quinta Redevelopment Agency				_		
Lake Elsinore Unified School District			5,400,000	1		
Lake Elsinore Unified School District (CSCRPA)	6,000,000	1				
Lake Elsinore Unified School District CFD No 2001–01			5,048,356	1		
Menifee Union Elementary School District (CSCRPA)	3,000,000	1		-		
Menifee Union School District CFD No 99-1			564,000	1		
Mission Springs Water District						



•

### TABLE 11 SUMMARY OF 2001 LOCAL DEBT FINANCINGS BY PURPOSE OF THE FINANCING (AGGREGATE \$ AMOUNT ISSUED AND NUMBER ISSUES<sup>1</sup>)

Imput         Imput         Imput         Imput         Imput           Plumas County         Nume         Num         Num         Num<		HOSPITALS/ HEALTH CARE	CAPITAL IMPROVEMENTS/ PUBLIC WORKS		REDEVELOPMENT		other
Planas County Baard of Education (CSCEPA)Planas Unified School District (CSCEPA)202,4221Total, Planas County202,4221Tavarida County202,4221Banning Onified School District (CSCEPA)Beaumont Unified School District (CSCEPA)Conceal Valley Recreation and Park District5,105,0001Corona-Norco Unified School DistrictBeater Municipal Nater District (CSCEPA)Beater School District (CSCEPA)Rest CPD No 1999-1Infield School District (CSCEPA)Infield School District (CSCEPA)<	ISSUER	HERDIN CARD			KBDAT BHOT MINT		<u></u>
Planas Unified School District (CSCRPA)         202,422         1           Total, Jumas County         202,422         1           Banning Unified School District (CSCRPA)	Plumas County						
Portola202,4221Total, Plumas County202,4221Total, Plumas County202,4221Banning Ohifide School District (CSCRPA)Beaumont Unified School District (CSCRPA)1Beaumont Unified School District (CSCRPA)1,400.0001Beaumont Unified School District (CSCRPA)1,275,0001Beaumont Unified School District (CSCRPA)3,055,0001Catchedral City3,085,0001Corona-Public Financing Authority9,810,0001Corona-Public Financing Authority9,810,0001Corona-Public Financing Authority9,810,0001Corona-Public Financing Authority134,090,0001Beaser Community College District (CCCPA)134,090,0001Beaser CPD No 1939-17,000,0001Immitigia Kathon District48,000,0001Immitigia Kathon District (CSCRPA)48,000,0001Immitigia Kathon District (CSCRPA)48,000,0001Immitigia Kathon District (CSCRPA)48,000,0001Immitigia Kathon District (CSCRPA)48,000,0001Immitigia Kathon District (CSCRPA)48,000,0001Is Quinta Redevolopmat Agency2,946,64412001-01Nonified School District (CSCRPA)1Ister Relinore Unified School District (CSCRPA)1,366,0001Ister Blainore Unified School District (CSCRPA)1,366,0001Ister Blainore Unified School District (CSCRPA)1,366,0001 <t< td=""><td>Plumas County Board of Education (CSCRPA)</td><td></td><td></td><td></td><td></td><td></td><td></td></t<>	Plumas County Board of Education (CSCRPA)						
Notal         202,422         1           Riverside County         202,422         1           Banning Unified School District (CSCRPA)	Plumas Unified School District (CSCRPA)						
Notation of the second	Portola		-				
Banning Unified School District (CSCRPA) Beaumont (CSCOR) Beaumont Unified School District (CSCRPA) Beaumont Utility Authority 9,790,000 1 Beaumont Utility Authority 9,790,000 1 Beaumont Utility Authority 1,400,000 1 Biythe Financing Authority 1,275,000 1 Cathedral City 0,810,000 1 Coachella Valley Recreation and Park District 5,105,000 1 Coachella Valley Recreation and Park District 5,105,000 1 Corona-Norco Unified School District (CSCRPA) Beaser Community College District (CCCRPA) Desert Sands Unified School District (CSCRPA) Remat CPD No 1999-1 7,000,000 3 Remat CPD No 1999-1 7,000,000 1 Hemat CPD No 1999-1 7,000,000 1 Hemat CPD No 1999-1 7,000,000 1 Hemat CPD No 1999-1 7,000,000 1 Lake Risinore Unified School District (CSCRPA) La Quinta Redevelopment Agency 48,000,000 1 Lake Risinore Unified School District (CSCRPA) Lake Risinore Unified School District (CSCRPA) Lake Risinore Unified School District (CSCRPA) Lake Risinore Unified School District (CSCRPA) Monifee Union Riementary School District (CSCRPA) Monifee Union School District (CSCRPA) Menifee Union School District (CSCRPA) Menifee Union School District (CSCRPA) Menifee Union School District (CSCRPA) Menifee Union School District (CSCRPA)	Total, Plumas County		202,422	1			
Beaumont Unified School District (CSCRPA) Beaumont Utility Authority 9,790,000 1 Beaumont Utility Authority 1,400,000 1 Blythe Financing Authority 1,275,000 1 Cathedral City 3,085,000 1 Cocchells Valley Recreation and Park District 5,105,000 1 Corona Public Financing Authority 9,810,000 1 Corona Norco Unified School District Desert Community College District (CCCFA) Desert Community College District (CCCFA) Desert Community College District (CCCFA) Desert Community College District (CSCRPA) Remet Unified School District (CSCRPA) Remet Unified School District (CSCRPA) Idyllwild Fire Protection District (CSCRPA) Idyluwild Fire Protection District (CSCRPA) La Quinta Redevelopment Agency 48,000,000 1 Lake Elsinore Unified School District (CSCRPA) Lake Elsinore Unified School District (CSCRPA) Hantifee Union School District (CSCRPA) Menifee Union School District (CSCRPA) Menifee Union School District (CSCRPA)	Riverside County						
Beaumont Unified School District (CSCRPA)Beaumont Utility Authority9,790,0001Beaumont-Cherry Valley Water District1,400,0001Blythe Financing Authority1,275,0001Cathedral City3,085,0001Cochella Valley Recreation and Park District5,105,0001Corona Public Financing Authority9,810,0001Corona Public School District5,105,0001Corona Functiong Authority9,810,0001Corona Public School District54,000,0001Desert Community College District (CCCPA)14,009,0001Beame Tufied School District134,090,0001Beame Tufied School District (CSCRPA)11Indio4,840,1431Jurupa Unified School District (CSCRPA)4,840,1431Lake Elsinore Unified School District (CSCRPA)11Lake Elsinore Unified School District (CSCRPA	Banning Unified School District (CSCRPA)						
Beaumont Utility Authority9,790,0001Beaumont -Cherry Valley Water District1,400,0001Blythe Financing Authority1,275,0001Cathedral City3,085,0001Coachella Valley Recreation and Park District5,105,0001Corona Public Financing Authority9,810,0001Corona Public Financing Authority9,810,0001Corona Norco Unified School District	Beaumont (CSCDA)						
Beaumont-Cherry Valley Water District 1,400,000 1 Blythe Financing Authority 1,275,000 1 Cathedral City 3,085,000 1 Coachella Valley Recreation and Park District 5,105,000 1 Corona-Norco Unified School District Desert Community College District (CCCPA) Desert Sands Unified School District (CCCPA) Desert Sands Unified School District (CCCPA) Teastern Wunkicgal Water District (CSCRPA) Hemat CFD No 1999-1 7,000,000 1 Hemat CFD No 1999-1 7,000,000 1 Hemat CFD No 1999-1 7,000,000 1 Hemat Unified School District (CSCRPA) Tdyllwild Fire Protection District (CSCRPA) La Quinta Redevelopment Agency 48,000,000 1 Lake Elsinore Unified School District (CSCRPA) Lake Elsinore Unified School District CFD NO 2,946,644 1 2001-01 Menifee Union School District (CSCRPA) Menifee Union School District (CSCRPA) Menifee Union School District (CSCRPA) And School District	Beaumont Unified School District (CSCRPA)						
Justice Function1,275,0001Cathedral City3,085,0001Cathedral City3,085,0001Cocohella Valley Recreation and Park District5,105,0001Corona Public Financing Authority9,810,0001Corona-Norco Unified School District9,810,0001Desert Community College District (CCCPA)91Desert Community College District (CCCPA)134,090,0003Remet CPD No 1999-17,000,0001Hemet CPD No 1999-17,000,0001Hemet Unified School District (CSCRPA)48,000,0001Jurupa Unified School District (CSCRPA)48,000,0001Jurupa Unified School District (CSCRPA)48,000,0001Lake Elsinore Unified School District (CSCRPA)2,946,6441Lake Elsinore Unified School District (CSCRPA)2,946,6441Jour- Ol11,366,0001	Beaumont Utility Authority		9,790,000	1			
Dryme Financing Authority3,085,0001Cathedral City3,085,0001Coachella Valley Recreation and Park District5,105,0001Corona Public Financing Authority9,810,0001Corona-Norco Unified School District9,810,0001Desert Community College District (CCCFA)11Desert Sands Unified School District134,090,0003Remet CPD No 1999-17,000,0001Hemet CPD No 1999-17,000,0001Hemet Unified School District (CSCRPA)4,840,1431Jurupa Unified School District (CSCRPA)45,000,0001Lak Elsinore Unified School District2,946,6441Lake Elsinore Unified School District CFD No2,946,6441Menifee Union Elementary School District (CSCRPA)1,366,0001Menifee Union School District CFD No 99-11,366,0001	Beaumont-Cherry Valley Water District		1,400,000	1			
Catherial City5,105,000Coachella Valley Recreation and Park District5,105,0001Corona Public Financing Authority9,810,0001Corona-Norco Unified School District9,810,0001Desert Community College District (CCCPA)134,090,0003Desert Sands Unified School District134,090,0001Remet CPD No 1999-17,000,0001Hemet CPD No 1999-17,000,0001Hemet CPD No 1999-14,840,1431Jurupa Unified School District (CSCRPA)48,000,0001Indio4,840,1431Jurupa Unified School District (CSCRPA)48,000,0001Lake Elsinore Unified School District (CSCRPA)48,000,0001Lake Elsinore Unified School District (CSCRPA)2,946,6441Jurupa Unified School District (CSCRPA)1,366,0001	Blythe Financing Authority		1,275,000	1			
Corona Public Financing Authority9,810,000Corona-Norco Unified School District9,810,000Desert Community College District (CCCPA)Desert Sands Unified School DistrictEastern Municipal Water DistrictEastern Municipal Water DistrictRemet CPD No 1999-1Remet CSCRPA)IndioJurupa Unified School District (CSCRPA)La Quinta Redevelopment AgencyLake Elsinore Unified School District (CSCRPA)Lake Elsinore Unified School District (CSCRPA)Menifee Union School District (CSCRPA)Menifee Union School District (CSCRPA)Menifee Union School District CFD No 99-11,366,000	Cathedral City		3,085,000	1			
Corona-Norco Unified School District Desert Community College District (CCCFA) Desert Sands Unified School District Eastern Municipal Water District (CCCFA) Hemet CFD No 1999-1 7,000,000 1 Hemet Unified School District (CSCRPA) Idyllwild Fire Protection District (CSCRPA) Jurupa Unified School District (CSCRPA) La Quinta Redevelopment Agency 48,000,000 1 Lake Elsinore Unified School District (CSCRPA) Lake Elsinore Unified School District (CSCRPA) Menifee Union Elementary School District (CSCRPA) Menifee Union School District CFD No 99-1 1,366,000 1	Coachella Valley Recreation and Park District		5,105,000	1			
Desert Community College District (CCCPA) Desert Sands Unified School District Kastern Municipal Water District 134,090,000 3 Hemet CFD No 1999-1 7,000,000 1 Hemet Unified School District (CSCRPA) Idyllwild Fire Protection District (CSCRPA) Indio 4,840,143 1 Jurupa Unified School District (CSCRPA) La Quinta Redevelopment Agency 48,000,000 1 Lake Elsinore Unified School District (CSCRPA) Lake Elsinore Unified School District (CSCRPA) Menifee Union Elementary School District (CSCRPA) Menifee Union School District CFD No 99-1 1,366,000 1	Corona Public Financing Authority		9,810,000	1			
Desert Sands Unified School DistrictI34,090,0003Rastern Municipal Water District134,090,0001Hemet CFD No 1999-17,000,0001Hemet Unified School District (CSCRPA)	Corona-Norco Unified School District						
Eastern Municipal Water District134,090,0003Hemet CFD No 1999-17,000,0001Hemet Unified School District (CSCRPA)1Idyllwild Fire Protection District (CSCRPA)4,840,1431Jurupa Unified School District (CSCRPA)48,000,0001La Quinta Redevelopment Agency48,000,0001Lake Elsinore Unified School District (CSCRPA)48,000,0001Lake Elsinore Unified School District (CSCRPA)11Lake Elsinore Unified School District (CSCRPA)11Lake Elsinore Unified School District (CSCRPA)11Henifee Union Elementary School District (CSCRPA)1,366,0001	Desert Community College District (CCCFA)						
Hemet CFD No 1999-1     7,000,000     1       Hemet Unified School District (CSCRPA)     -     -       Idyllwild Fire Protection District (CSCRPA)     4,840,143     1       Jurupa Unified School District (CSCRPA)     48,000,000     1       La Quinta Redevelopment Agency     48,000,000     1       Lake Elsinore Unified School District     2,946,644     1       Lake Elsinore Unified School District (CSCRPA)     2,946,644     1       Menifee Union Elementary School District (CSCRPA)     1,366,000     1	Desert Sands Unified School District						
Hemat Cryp No 1999-1       Introduction of the second district (CSCRPA)         Idyllwild Fire Protection District (CSCDA)       4,840,143         Indio       4,840,143         Jurupa Unified School District (CSCRPA)       48,000,000         La Quinta Redevelopment Agency       48,000,000         Lake Elsinore Unified School District       2,946,644         Lake Elsinore Unified School District (CSCRPA)       2,946,644         Lake Elsinore Unified School District (CSCRPA)       1,366,000         Menifee Union Elementary School District (CSCRPA)       1,366,000	Eastern Municipal Water District		134,090,000	3			
Idyllwild Fire Protection District (CSCDA)       4,840,143       1         Indio       4,840,143       1         Jurupa Unified School District (CSCRPA)       48,000,000       1         La Quinta Redevelopment Agency       48,000,000       1         Lake Elsinore Unified School District       2,946,644       1         Lake Elsinore Unified School District (CSCRPA)       2,946,644       1         Menifee Union Elementary School District (CSCRPA)       1,366,000       1	Hemet CFD No 1999-1		7,000,000	1			
Indio4,840,1431Jurupa Unified School District (CSCRPA)48,000,0001La Quinta Redevelopment Agency48,000,0001Lake Elsinore Unified School District2,946,6441Lake Elsinore Unified School District (CSCRPA)2,946,6441Lake Elsinore Unified School District (CSCRPA)1,366,0001	Hemet Unified School District (CSCRPA)						
Jurupa Unified School District (CSCRPA) La Quinta Redevelopment Agency Lake Elsinore Unified School District Lake Elsinore Unified School District (CSCRPA) Lake Elsinore Unified School District CFD No 2001- 01 Menifee Union Elementary School District (CSCRPA) Menifee Union School District CFD No 99-1 1,366,000	Idyllwild Fire Protection District (CSCDA)						
La Quinta Redevelopment Agency       48,000,000       1         Lake Elsinore Unified School District (CSCRPA)       2,946,644       1         Lake Elsinore Unified School District CFD No       2,946,644       1         2001- 01       1       1         Menifee Union Elementary School District (CSCRPA)       1,366,000       1	Indio		4,840,143	1			
Lake Elsinore Unified School District (CSCRPA) Lake Elsinore Unified School District CFD No 2,946,644 1 2001- 01 Menifee Union Elementary School District (CSCRPA) Menifee Union School District CFD No 99-1 1,366,000 1	Jurupa Unified School District (CSCRPA)						
Lake Elsinore Unified School District (CSCRPA)       2,946,644       1         Lake Elsinore Unified School District CFD No       2,946,644       1         2001- 01       1       1         Menifee Union Elementary School District (CSCRPA)       1,366,000       1	•				48,000,000	1	
Lake Elsinore Unified School District CFD No       2,946,644       1         2001- 01       2001       1         Menifee Union Elementary School District (CSCRPA)       1,366,000       1	Lake Elsinore Unified School District						
Account of the sense of provide erg as         2001- 01         Menifee Union Elementary School District (CSCRPA)         Menifee Union School District CFD No 99-1         1,366,000	Lake Elsinore Unified School District (CSCRPA)						
Menifee Union School District CFD No 99-1 1,366,000 1			2,946,644	1			
	Menifee Union Elementary School District (CSCRPA)			_			
Mission Springs Water District 1,500,000 1							
	Mission Springs Water District		1,500,000	1			



ISSUER	INTERIM FINANCE		<u>EDUCATION</u>		HOUSING	COMMERCIAL/ INDUSTRIAL <u>DEVELOPMENT</u>
Riverside County						
Moreno Valley Unified School District	18,000,000	1	27,000,000	2		
Mt San Jacinto Community College District (CCCFA)	4,880,000	1				
Murrieta						
Murrieta CFD No 2000-1						
Murrieta CFD No 2001-1						
Murrieta Valley Unified School District			21,009,326	2		
Murrieta Valley Unified School District (CSCRPA)	3,070,000	1				
Murrieta Valley Unified School District CFD No 2000-1			9,260,000	1		
Murrieta Valley Unified School District CFD No 2001-1			1,482,500	1		
Murrieta Valley Unified School District CFD No 2001-2			1,517,829	1		
Norco Redevelopment Agency						
Palm Desert Financing Authority						
Palm Springs						
Palm Springs Community Redevelopment Agency					5,805,000 1	
Palm Springs Financing Authority	• ··					
Palm Springs Unified School District	5,000,000	1	49,510,000	3		
Palm Springs Unified School District (CSCRPA)	7,425,000	1				
Palo Verde Unified School District (CSCRPA)	1,935,000	1				
Perris Public Financing Authority						
Perris Union High School District	3,900,000	1				
Rancho California Water District						
Rancho California Water District Financing Authority Rancho Mirage Joint Powers Financing Authority						
Rancho Mirage Redevelopment Agency						
Riverside						
Riverside CFD No 86-1						
Riverside CFD No 90-1						
Riverside Community College District			12,680,000	1		
Riverside County						

Calefornia Debt and Nivestment Advisory Commission	TABLE 11 SUMMARY OF 2001 LOCAL DEBT FINANCINGS BY PURPOSE OF THE FINANCING (AGGREGATE \$ AMOUNT ISSUED AND NUMBER ISSUES <sup>1</sup> )							
ISSUER	HOSPITALS/ HEALTH CARE	CAPITAL IMPROVEMENTS/ PUBLIC WORKS		REDEVELOPMENT	-	OTHER		
Riverside County								
Moreno Valley Unified School District								
Mt San Jacinto Community College District (CCCFA)		7,540,000	1					
Murrieta Murrieta CFD No 2000-1		15,785,000	1					
		18,360,000	1					
Murrieta CFD No 2001–1 Murrieta Valley Unified School District		10,500,000	-					
Murrieta Valley Unified School District (CSCRPA)								
Murrieta Valley Unified School District (Cherry) Murrieta Valley Unified School District CFD No 2000-1								
Murrieta Valley Unified School District CFD No 2001-1		1,482,500	1					
Murrieta Valley Unified School District CFD No 2001–2		1,277,171	1					
Norco Redevelopment Agency				44,475,000	3 ·			
Palm Desert Financing Authority			-	15,695,000	1			
Palm Springs		2,345,000	1					
Palm Springs Community Redevelopment Agency								
Palm Springs Financing Authority		28,540,000	1					
Palm Springs Unified School District								
Palm Springs Unified School District (CSCRPA)								
Palo Verde Unified School District (CSCRPA)				13 035 444	7			
Perris Public Financing Authority				12,025,000	2			
Perris Union High School District			~					
Rancho California Water District		4,381,261	2					
Rancho California Water District Financing Authority	40,000,000	66,280,000	1					
Rancho Mirage Joint Powers Financing Authority	2010001000	<b>4</b>		50,835,000	7			
Rancho Mirage Redevelopment Agency		77,413,078	3	30/033/000	•			
Riverside		18,350,000	2					
Riverside CFD No 86-1		14,325,000	1					
Riverside CFD No 90-1		14,323,000	-					
Riverside Community College District								

.



ISSUER	INTERIM FINANCE		BUCATION		HOUSING		COMMERCIAL/ INDUSTRIAL DEVELOPMENT	
Riverside County								
Riverside County (CSCDA)	229,485,000	1						
Riverside County Board of Education (CSCRPA)	5,000,000	1						
Riverside County CFD No 89-1								
Riverside County Housing Authority					9,000,000	1		
Riverside County Industrial Development Authority							11,050,000	3
Riverside County Public Financing Authority								
Riverside County Redevelopment Agency								
Riverside Industrial Development Authority							7,000,000	1
Riverside Public Financing Authority								
Riverside Unified School District			15,735,000	1				
Riverside Unified School District (CSCRPA)	19,780,000	1						
Riverside Unified School District CFD No 9			5,826,000	2				
Riverside-San Bernardino Housing and Finance Agency Temecula					71,700,000	2		
Temecula Industrial Development Authority							3,545,000	1
Temecula Valley Unified School District (CSCRPA)	5,000,000	1			-			
Val Verde Unified School District	6,000,000	1	49,745,000	1				
Total, Riverside County	350,670,000	22	265,883,150	20	86,505,000	4	21,595,000	5
Sacramento County								
CSDA Finance Corporation								
California Community College Financing Authority			11,845,000	1				
California Rural Home Mortgage Finance Authority					715,456,000	15		
California Special District Association Finance Corporation								
Center Unified School District			5,204,411	2	•			
Elk Grove								
Elk Grove Unified School District CFD No 1			21,343,383	2				
Elverta Joint Elementary School District (CSCRPA)	145,000	1						
Folsom								
Folsom (CSCDA)	2,925,000	1						
Folsom-Cordova Unified School District			459,013	2				



ISSUER	HOSPITALS/ HEALTH CARE		CAPITAL IMPROVEMENTS/ PUBLIC WORKS		REDEVELOPMENT	OTHER
Riverside County						
Riverside County (CSCDA)						
Riverside County Board of Education (CSCRPA)						
Riverside County CFD No 89-1			19,900,000	2		
Riverside County Housing Authority						
Riverside County Industrial Development Authority						
Riverside County Public Financing Authority			24,835,000	2		
Riverside County Redevelopment Agency					90,025,000	1
Riverside Industrial Development Authority						
Riverside Public Financing Authority			18,350,000	2		
Riverside Unified School District						
Riverside Unified School District (CSCRPA)						
Riverside Unified School District CFD No 9			1,394,000	1		
Riverside-San Bernardino Housing and Finance						
Agency			6,465,000	ı	•	
Temecula						
Temecula Industrial Development Authority						
Temecula Valley Unified School District (CSCRPA)						
Val Verde Unified School District	40,000,000	2	579,130,797	43	261,055,000	15
Total, Riverside County	40,000,000	-				
Sacramento County						
CSDA Finance Corporation			9,390,000	1		
California Community College Financing Authority						
California Rural Home Mortgage Finance Authority				2		
California Special District Association Finance			4,015,000	2		
Corporation Center Unified School District						
			4,150,000	1		
Elk Grove Elk Grove Unified School District CFD No 1						
Elverta Joint Elementary School District (CSCRPA)						
			3,750,000	1		
Folsom Folsom (CSCDA)						
Folsom (CSCDA) Folsom-Cordova Unified School District						
FOISQM-COLUCYA UNITING DEMOST DIDELLOU						



ISSUER	INTERIM FINANCE		EDUCATION		HOUSING		COMMERCIAL/ INDUSTRIAL DEVELOPMENT
Sacramento County			•				
Galt							
Galt Joint Union High School District (CSCRPA)	955,000	1					
Grant Joint Union High School District			18,616,609	3			
Grant Joint Union High School District (CSCRPA)	10,000,000	1					
Los Rios Community College District	23,000,000	1					
Natomas Unified School District			13,170,000	2			
Natomas Unified School District (CSCRPA)	7,605,000	1					
North Sacramento Elementary School District (CSCRPA)	4,000,000	1					
North Sacramento School District			5,000,000	1			
Northern California Tobacco Securitization Authority							
Northridge Water District							
Rio Linda Union Elementary School District (CSCRPA)	5,000,000	1					
River Delta Unified School District (CSCRPA)	1,785,000	1					
Robla Elementary School District (CSCRPA)	2,000,000	1			-		·
Sacramento City Financing Authority						-	
Sacramento City Unified School District	20,000,000	1	140,890,000	3			
Sacramento County	240,000,000	1					
Sacramento County Board of Education	18,000,000	1					
Sacramento County Housing Authority					79,500,000	8	
Sacramento County Sanitation Districts Financing Authority							
Sacramento Granite Park CFD No 2001-01						-	
Sacramento Housing Authority					12,350,000	2	
Sacramento Metropolitan Fire District (CSCDA)	21,510,000	1					
Sacramento North Natomas CFD No 4							
Sacramento North Natomas Westlake CFD No 2000-01							
San Juan Unified School District	35,000,000	1	52,747,897	2			
Total, Sacramento County	391,925,000	15	269,276,313	18	807,306,000	25	

Calefornia Debt and R Investment Advisory Condession	TABLE 11 SUMMARY OF 2001 LOCAL DEBT FINANCINGS BY PURPOSE OF THE FINANCING (AGGREGATE \$ AMOUNT ISSUED AND NUMBER ISSUES <sup>1</sup> )									
ISSUER	HOSPITALS/ HEALTH CARE	CAPITAL IMPROVEMENTS/ PUBLIC WORKS	REDEVELOPMENT	OTHER						
Sacramento County										
Galt		4,830,000	1							
Galt Joint Union High School District (CSCRPA)										
Grant Joint Union High School District										
Grant Joint Union High School District (CSCRPA)										
Los Rios Community College District										
Natomas Unified School District										
Natomas Unified School District (CSCRPA)										
North Sacramento Elementary School District (CSCRPA)										
North Sacramento School District				199,620,000	2					
Northern California Tobacco Securitization					_					
Authority Northridge Water District		16,075,000	1							
Rio Linda Union Elementary School District (CSCRPA)										
River Delta Unified School District (CSCRPA)										
Robla Elementary School District (CSCRPA)										
Sacramento City Financing Authority		206,780,000	1							
Sacramento City Unified School District										
Sacramento County	•									
Sacramento County Board of Education										
Sacramento County Housing Authority			1							
Sacramento County Sanitation Districts Financing Authority		124,010,000	1							
Sacramento Granite Park CFD No 2001-01		8,860,000	±							
Sacramento Housing Authority										
Sacramento Metropolitan Fire District (CSCDA)		10 550 000	1							
Sacramento North Natomas CFD No 4		12,750,000	1							
Sacramento North Natomas Westlake CFD No 2000–01		11,890,000	1							
San Juan Unified School District		107 500 000	12	199,620,000	2					
Total, Sacramento County		406,500,000	12		-					



ISSUER	INTERIM FINANCE		EDUCATION		HOUSING		COMMERCIAL/ INDUSTRIAL DEVELOPMENT
San Benito County							
Aromas-San Juan Unified School District (CSCRPA)	2,500,000	1					
San Benito High School District (CSCRPA)	4,000,000	1					
Total, San Benito County	6,500,000	2					
San Bernardino County							
Adelanto Public Financing Authority							
Apple Valley							
Apple Valley Fire Protection District (CSCDA)	1,550,000	1					
Apple Valley Unified School District (CSCRPA)	5,600,000	1					
Barstow Unified School District (CSCRPA)	5,365,000	1				-	
California Communities Housing & Finance Agency					27,825,000	2	
Chaffey Community College District (CCCFA)	4,110,000	1					
Chino Basin Regional Financing Authority							
Chino Redevelopment Agency							
Chino Valley Independent Fire District (CSCDA)	4,370,000	1					
Chino Valley Unified School District			30,550,000	1			
Chino Valley_Unified School_District (CSCRPA)	5,000,000	1					
Colton Joint Unified School District			15,000,000	. 1		_	
Colton Redevelopment Agency					6,550,000	1	
Copper Mountain Community College District (CCCFA)	485,000	1					
Cucamonga County Water District							
East Valley Water District							
Etiwanda School District CFD No 7			13,675,000	1			
Fontana Public Financing Authority							
Fontana Unified School District	12,000,000	1					
Hesperia Unified School District (CSCRPA)	5,250,000	1					
Highland CFD No 2001-1							
Highland CFD No 90-1							
Loma Linda					19,430,000	1	
Montclair Redevelopment Agency							
Mountain View School District			9,324,740	2			
Ontario Redevelopment Agency							

	TABLE 11 SUMMARY OF 2001 LOCAL DEBT FINANCINGS BY PURPOSE OF THE FINANCING (AGGREGATE \$ AMOUNT ISSUED AND NUMBER ISSUES <sup>1</sup> )								
HOSPITALS/ HEALTH CARE		CAPITAL IMPROVEMENTS/ PUBLIC WORKS		REDEVELOPMENT		OTHER			
		9,185,000	1						
9.525.000	1	3,610,000	1						
,,,,,,,,,,,,,,,,,,,,,,,,,,,,,,,,,,,,,,,	-								
		56,965,000	1						
				28,610,000	1				
		129,540,000	2						
		12,000,000	1						
					_				
				59,215,000	1				
		9,800,000	2						
				0 350 000	1				
				9,350,000	1				
				£ 005 000	٦				
		HEALTH CARE	HOSPITALS/ HEALTH CARE         IMPROVEMENTS/ PUBLIC WORKS           9,185,000         9,185,000           9,525,000         1           3,610,000         56,965,000           129,540,000         12,000,000           12,000,000         9,800,000	HOSPITALS/ HEALTH CARE 9,185,000 1 9,525,000 1 3,610,000 1 56,965,000 1 129,540,000 2 12,000,000 1 6,655,000 1 9,800,000 2	HOSPITALS/ HEALTH CARE         IMPROVEMENTS/ PUBLIC MORES         REDEVELOPMENT           9,525,000         1         9,185,000         1           9,525,000         1         3,610,000         1           56,965,000         1         28,610,000         1           129,540,000         2         1         59,215,000           6,655,000         1         9,350,000         2           9,350,000         2         9,350,000         1	HOSPITALS/ HEALTH CARE         IMPROVEMENTS/ FUBLIC WORKS         REDEVELOPMENT           9,185,000         1           9,525,000         1           3,610,000         1           56,965,000         1           28,610,000         1           129,540,000         2           12,000,000         1           59,215,000         1           6,655,000         1           9,350,000         1           9,350,000         1           9,350,000         1			



							COMMERCIAL/
	INTERIM						INDUSTRIAL DEVELOPMENT
ISSUER	FINANCE		EDUCATION		HOUSING		DEVELOPMENT
San Bernardino County							
Ontario Redevelopment Financing Authority							
Ontario-Montclair School District			28,700,000	1			
Ontario-Montclair School District (CSCRPA)	9,895,000	1					
Rancho Cucamonga CFD No 2001-01							
Rancho Cucamonga Fire Protection District (CSCDA)	1,240,000	1					
Rancho Cucamonga Redevelopment Agency							
Rancho Etiwanda Public Facilities CFD No 1			4,800,000	1			
Redlands (CSCDA)	2,925,000	1					
Redlands CFD No 2001-1							
Redlands Unified School District (CSCRPA)	6,500,000	1					
Rim of the World Unified School District (CSCRPA)	5,000,000	1					
San Bernardino (CSCDA)	3,905,000	1					
San Bernardino City Unified School District			29,000,000	1			
San Bernardino Community College District (CCCFA)	3,610,000	1					•
San Bernardino County	175,000,000	2			50,992,790	6	
San Bernardino County Housing Authority					20,575,000	5	
San Bernardino County Transportation Authority							
San Bernardino Valley Municipal Water District							
Southern California Logistics Airport Authority							
Upland Community Redevelopment Agency							
Upland Unified School District			18,864,914	2			
Victor Valley Community College District (CCCFA)	4,880,000	1					
Victor Valley Union High School District	4,155,000	1					
Yucaipa Redevelopment Agency					6,375,000	2	
Yucaipa-Calimesa Joint Unified School District			13,135,000	1			
Total, San Bernardino County	260,840,000	20	163,049,654	11	131,747,790	17	
San Diego County							
Bonsall Union School District (SDALG)	1,500,000	1					
Cajon Valley Union School District			7,500,000	1			
Cajon Valley Union School District (SDALG)	5,000,000	1					
California Mobilehome Park Financing Authority					33,640,000	5	



•

ISSUER	HOSPITALS/ HEALTH CARE	CAPITAL IMPROVEMENTS/ PUBLIC WORKS		REDEVELOPMENT	OTHER
San Bernardino County					
Ontario Redevelopment Financing Authority		31,705,000	1		
Ontario Redevelopment Financing Authority Ontario-Montclair School District					
Ontario-Montelair School District (CSCRPA)					
Rancho Cucamonga CFD No 2001-01		15,175,000	2		
Rancho Cucamonga Fire Protection District (CSCDA)					
Rancho Cucamonga File Flotection District (count) Rancho Cucamonga Redevelopment Agency				74,080,000	1
Rancho Etiwanda Public Facilities CFD No 1		14,140,000	1		
Redlands (CSCDA)		9,255,000	1		
Redlands CFD No 2001-1					
Redlands Unified School District (CSCRPA) Rim of the World Unified School District (CSCRPA)					
San Bernardino (CSCDA)					
San Bernardino City Unified School District					
San Bernardino Community College District (CCCFA)		94,920,000	1		
San Bernardino County		•			
San Bernardino County Housing Authority		132,020,000	2		
San Bernardino County Transportation Authority		3,000,000	1		
San Bernardino Valley Municipal Water District				13,560,000	1
Southern California Logistics Airport Authority				6,400,000	1
Upland Community Redevelopment Agency					
Upland Unified School District					
Victor Valley Community College District (CCCFA)					
Victor Valley Union High School District					
Yucaipa Redevelopment Agency					
Yucaipa-Calimesa Joint Unified School District	9,525,000	1 527,970,000	18	198,110,000	7
Total, San Bernardino County	5,525,000	± <u>31</u> ,,,,,,,,,,		• -	
San Diego County					
Bonsall Union School District (SDALG)					
Cajon Valley Union School District					
Cajon Valley Union School District (SDALG)					
California Mobilehome Park Financing Authority					



COMPRETAT./

ISSUER	INTERIM FINANCE		EDUCATION		HOUSING	COMMERCIAL/ INDUSTRIAL DEVELOPMENT
San Diego County						
California School Boards Association Finance Corp			1,070,000	1		
Carlsbad Unified School District			24,000,000	1		
Carlsbad Unified School District (SDALG)	3,035,000	1				•
Chula Vista	2,000,000	-				
Chula Vista CFD No 99-1						
Chula Vista Elementary School District			23,380,000	3		
Chula Vista Elementary School District (SDALG)	16,660,000	1				
Chula Vista Housing Authority					15,384,000 1	
Chula Vista Public Financing Authority						
Del Mar Union School District (SDALG)	5,000,000	1				
Encinitas Fublic Financing Authority						
Encinitas Union School District (SDALG)	5,000,000	1				
Escondido CFD No 2000-01						
Escondido Joint Powers Financing Authority						
Escondido Union High School District (SDALG)	4,915,000	1				
Escondido Union School District			5,900,000	1		<b>-</b> -
Escondido Union School District (SDALG)	5,000,000	1				
Fallbrook Union High School District (SDALG)	2,050,000	1				
Grossmont-Cuyamaca Community College District	4,880,000	1				
(CCCFA)	4,880,000	T				
Jamul-Dulzura Union Elementary School District	1,185,000	1				
(SDALG)						
La Mesa	1,005,000	1				
La Mesa (CSCDA)	1,950,000	1				
Lakeside Fire Protection District (CSCDA) Lemon Grove	1,,,,,,,,,,,,,,,,,,,,,,,,,,,,,,,,,,,,,,	-			5,455,000 1	
MiraCosta Community College District (CCCFA)	4,880,000	1				
• •	500,000	1				
Mountain Empire Unified School District (SDALG)	1,460,000	1				
National City (CSCDA)	2/200/000	-				
National City Community Development Commission	1,645,000	1				
North County Fire Protection District (CSCDA) Oceanside Community Development Commission	1,010,000	-			13,325,000 1	
Oceanside community peveropment commission						



•

•

•

ISSUER	HOSPITALS/ HEALTH CARE	CAPITAL IMPROVEMENTS/ PUBLIC WORKS	<u>1</u>	EDEVELOPMENT		OTHER
San Diego County						
California School Boards Association Finance Corp						
Carlsbad Unified School District						
Carlsbad Unified School District (SDALG)						
Chula Vista		30,150,000	2			
Chula Vista CFD No 99-1		19,000,000	1			
Chula Vista Elementary School District						
Chula Vista Elementary School District (SDALG)						
Chula Vista Housing Authority						
Chula Vista Public Financing Authority		30,150,000	2			
Del Mar Union School District (SDALG)						
Encinitas Public Financing Authority		22,645,000	1			
Encinitas Union School District (SDALG)						
Escondido CFD No 2000-01		3,085,000	1			
Escondido Joint Powers Financing Authority		28,720,000	2			
Escondido Union High School District (SDALG)						
Escondido Union School District						
Escondido Union School District (SDALG)						
Fallbrook Union High School District (SDALG)						
Grossmont-Cuyamaca Community College District (CCCFA)						
Jamul-Dulzura Union Elementary School District (SDALG)			1			
La Mesa		1,271,819	Ŧ			
La Mesa (CSCDA)						
Lakeside Fire Protection District (CSCDA)						
Lemon Grove						
MiraCosta Community College District (CCCFA)						
Mountain Empire Unified School District (SDALG)						
National City (CSCDA)				38,500,000	2	
National City Community Development Commission				30,300,000	-	
North County Fire Protection District (CSCDA)						
Oceanside Community Development Commission						



COMMERCIAL/

	INTERIM				TOUGTNO	INDUSTRIAL DEVELOPMENT
ISSUER	FINANCE		BDUCATION		HOUSING	
San Diego County						
Oceanside Unified School District			20,000,000	1		
Palomar Community College District (CCCFA)	1,900,000	1				
Poway						
Poway Redevelopment Agency						
Poway Unified School District (SDALG)	10,000,000	1				
Poway Unified School District CFD No 10						
Ramona Municipal Water District						
San Diego	73,000,000	1				
San Diego Community College District (CCCFA)	14,270,000	1		•		
San Diego County	45,156,000	2	36,870,000	1		
San Diego County (SDALG)	150,000,000	1				
San Diego County Housing Authority					4,438,000 1	
San Diego Housing Authority	21,500,000	2			31,125,000 8	
San Diego Housing and Finance Agency					82,595,000 2	
San Diego Redevelopment Agency						
San Diego Unified School District	170,000,000	1	199,995,712	1		
San Marcos CFD No 99-01						
San Marcos Public Facilities Authority						
San Marcos School Financing Authority			10,380,000	1		
San Marcos Unified School District CFD No 1			3,850,000	1		
San Marcos Unified School District CFD No 2			3,830,000	1		
San Marcos Unified School District CFD No 3			2,700,000	1		
San Miguel Consolidated Fire Protection District (CSCDA)	3,405,000	1				
San Pasqual Union School District (SDALG)	250,000	1		_		
San Ysidro School District			16,960,000	2		
San Ysidro School District (SDALG)	3,465,000	1				
Santee School District (SDALG)	2,810,000	1				
Solana Beach School District (SDALG)	3,785,000	1		_		
Solana Beach School District CFD No 2000-1			4,050,000	1		
Southern California Tobacco Securitization Authority						

CALEFORNIA Debt and R Investment Advisory Condission	TABLE 11 SUMMARY OF 2001 LOCAL DEBT FINANCINGS BY PURPOSE OF THE FINANCING (AGGREGATE \$ AMOUNT ISSUED AND NUMBER ISSUES <sup>1</sup> )									
SSUER	HOSPITALS/ HEALTH CARE	CAPITAL IMPROVEMENTS/ PUBLIC WORKS		REDEVELOPMENT		OTHER				
San Diego County										
Oceanside Unified School District										
Palomar Community College District (CCCFA)										
Poway		290,350	1							
Poway Redevelopment Agency				76,395,000	1					
Poway Unified School District (SDALG)										
Poway Unified School District CFD No 10		16,045,000	2							
Ramona Municipal Water District		9,163,234	1							
- San Diego										
San Diego Community College District (CCCFA)										
San Diego County		55,360,000	2							
San Diego County (SDALG)										
San Diego County Housing Authority						~				
San Diego Housing Authority										
San Diego Housing and Finance Agency										
San Diego Redevelopment Agency				58,425,100	1					
San Diego Unified School District			_							
San Marcos CFD No 99-01		15,590,000	7							
San Marcos Public Facilities Authority		69,645,000	3							
San Marcos School Financing Authority										
San Marcos Unified School District CFD No 1										
San Marcos Unified School District CFD No 2										
San Marcos Unified School District CFD No 3										
San Miguel Consolidated Fire Protection District (CSCDA)										
San Pasqual Union School District (SDALG)										
San Ysidro School District										
San Ysidro School District (SDALG)										
Santee School District (SDALG)										
Solana Beach School District (SDALG) Solana Beach School District CFD No 2000-1										
PALANA RAAAN RAAAAL UTATTIGT UKU NA ZUUUSI										



	INTERIM FINANCE		EDUCATION		HOUSING		COMMERCIAL/ INDUSTRIAL DEVELOPMENT
ISSUER	<u>r maica</u>		BOURITON				
San Diego County							
Southwestern Community College District			40,000,000	1			
Sweetwater Union High School District			102,575,000	3			
Vista Community Development Commission							
Vista Unified School District (SDALG)	5,000,000	1					
Total, San Diego County	570,206,000	33	503,060,712	21	185,962,000	19	
San Francisco County							
San Francisco City & County					40,000,000	2	
San Francisco City & County Airport Commission							
San Francisco City & County Public Utilities							
Commission San Francisco City & County Redevelopment Agency					15,549,500	2	
San Francisco City & County Redevelopment Agency San Francisco City & County Redevelopment Agency							
CFD No 4							
San Francisco City & County Redevelopment Agency CFD No 6							
San Francisco City & County Redevelopment							
Financing Authority San Francisco Community College District		·	18,200,000	1			
San Francisco Community College District (CCCFA)	10,030,000	1					
San Francisco Unified School District	70,000,000	1					
San Francisco Uptown Parking Corporation							
Total, San Francisco County	80,030,000	2	18,200,000	1	55,549,500	4	
San Joaquin County							
Delta Farms Reclamation District No 2042							
CFD No 2001-1							
Escalon Unified School District (CSCRPA)	2,590,000	1					
Jefferson Elementary School District (CSCRPA)	660,000	1					
Lammersville Elementary School District (CSCRPA)	270,000	1					
Lathrop							
Lincoln Unified School District (CSCRPA)	5,000,000	1					
Linden Unified School District (CSCRPA)	3,030,000	1					
Lodi Financing Corporation							
Lođi Unified School District (CVSFA)	14,000,000	1					
		268					

CALEGORNIA DEBT AND NVESTMENT ADVISORY COMMISSION TABLE 11 SUMMARY OF 2001 LOCAL DEBT FINANCINGS BY PURPOSE OF THE FINANCING (AGGREGATE \$ AMOUNT ISSUED AND NUMBER ISSUES <sup>1</sup> )									
SSUER	HOSPITALS/ HEALTH_CARE		CAPITAL IMPROVEMENTS/ PUBLIC WORKS		REDEVELOPMENT		OTHER		
San Diego County							•		
Southwestern Community College District									
Sweetwater Union High School District									
Vista Community Development Commission					12,150,000	1			
Vista Unified School District (SDALG)									
Total, San Diego County			301,115,403	26	185,470,100	5	466,840,000	2	
San Francisco County									
San Francisco City & County			101,415,000	6			60,755,000	1	
San Francisco City & County Airport Commission			488,525,000	2					
San Francisco City & County Public Utilities Commission			140,000,000	1					
San Francisco City & County Redevelopment Agency	7,053,000	1							
San Francisco City & County Redevelopment Agency CFD No 4			16,560,000	1					
San Francisco City & County Redevelopment Agency CFD No 6			54,000,000	1					
San Francisco City & County Redevelopment Financing Authority					40,135,000	1			
San Francisco Community College District									
San Francisco Community College District (CCCFA)									
San Francisco Unified School District			19,000,000	1					
San Francisco Uptown Parking Corporation	7,053,000	1	819,500,000	12	40,135,000	1	60,755,000	1	
Total, San Francisco County	,,055,000	-	, 300, 030			-	- •		
San Joaquin County			0 D4E 000	-					
Delta Farms Reclamation District No 2042 CFD No 2001-1 Escalon Unified School District (CSCRPA)			8,245,000	1					
Jefferson Elementary School District (CSCRPA)									
Lammersville Elementary School District (CSCRPA)									
Lathrop			14,785,000	1					
Lincoln Unified School District (CSCRPA)									
Linden Unified School District (CSCRPA)									
Lodi Financing Corporation							4,875,000	4	
Lodi Unified School District (CVSFA)									



Ð

ISSUER	INTERIM FINANCE		EDUCATION		HOUSING		COMMERCIAL/ INDUSTRIAL DEVELOPMENT
San Joaquin County							
Manteca Unified School District (CSCRPA)	6,000,000	1					
Manteca Unified School District CFD No 1989-1			14,995,866	1			
Manteca Unified School District CFD No 1989-2			24,180,000	1			
New Hope Elementary School District (CSCRPA)	65,000	1					
Oak View Union Elementary School District (CSCRPA)	220,000	1					
Ripon Unified School District (CSCRPA)	860,000	1					
San Joaquin County							
San Joaquin County Board of Education (CSCRPA)	5,365,000	1				_	
San Joaquin County Housing Authority					4,860,000	2	
San Joaquin Delta Community College District (CCCFA)	4,010,000	1					
Stockton		_					
Stockton (CSCDA)	5,435,000	1	•				•
Stockton CFD No 1							
Stockton CFD No 2001-1				4			
Stockton Unified School District			22,800,000	1	-		. <u> </u>
Stockton Unified School District (CVSFA)	14,000,000	1					
Tracy CFD No 2000-1							
Tracy CFD No 98-1							
Tracy Community Development Agency							
Tracy Joint Unified School District (CSCRPA)	6,500,000	1		3	4,860,000	2	
Total, San Joaquin County	68,005,000	15	61,975,866	3	4,000,000	-	
San Luis Obispo County							
El Paso De Robles							
Grover Beach Improvement Agency							
Lucia Mar Unified School District	4,000,000	1	263,720	1			
Pismo Beach Redevelopment Agency							
San Luis Coastal Unified School District	5,000,000	1					
San Luis Obispo Capital Improvement Board							
San Luis Obispo County (CSCDA)	5,855,000	1					
San Luis Obispo County Office of Education	20,065,000	1					

270

.

CALEFORNIA Debt and R Investment Advisory Commession	1 DEBT FINANCINGS ; FINANCING AND NUMBER ISSUES <sup>1</sup> )							
	HOSPITALS/ HEALTH CARE		CAPITAL IMPROVEMENTS/ PUBLIC WORKS		REDEVELOPMENT		OTHER	
SSUER	<u> </u>				<u></u> ,,			
San Joaquin County							-	
anteca Unified School District (CSCRPA)								
Manteca Unified School District CFD No 1989-1								
anteca Unified School District CFD No 1989-2								
New Hope Elementary School District (CSCRPA)								
ak View Union Elementary School District (CSCRPA)								
tipon Unified School District (CSCRPA)			60,421	1				
an Joaquin County			00,421	-				
San Joaquin County Board of Education (CSCRPA)								
San Joaquin County Housing Authority								
San Joaquin Delta Community College District (CCCFA) Stockton	10,910,000	1	1,989,000	1				
Stockton (CSCDA)								
Stockton CFD No 1			3,220,000	1				
Stockton CFD No 2001-1			6,180,000	1				
Stockton Unified School District								
Stockton Unified School District (CVSFA)								
Tracy CFD No 2000-1			6,710,000	l				
Tracy CFD No 98-1			29,000,000	1				
Tracy Community Development Agency					15,000,000	1		
Tracy Joint Unified School District (CSCRPA)								
Total, San Joaquin County	10,910,000	1	70,189,421	8	15,000,000	1	4,875,000	4
San Luis Obispo County								
El Paso De Robles			6,999,603	1				
Grover Beach Improvement Agency					2,000,000	1		
Lucia Mar Unified School District								
Pismo Beach Redevelopment Agency					1,795,000	1		
San Luis Coastal Unified School District								
San Luis Obispo Capital Improvement Board			12,415,000	1				
San Luis Obispo County (CSCDA)								
San Luis Obispo County (CSCDA) San Luis Obispo County Office of Education								



ISSUER	INTERIM FINANCE		EDUCATION		HOUSING	COMMERCIAL/ INDUSTRIAL DEVELOPMENT
San Luis Obispo County						
Total, San Luis Obispo County	34,920,000	4	263,720	1		
San Mateo County						
Bayshore Elementary School District (CSCRPA)	700,000	1				
Belmont Joint Powers Financing Authority						
Belmont-Redwood Shores School District (CSCRPA)	4,100,000	1				
Brisbane						
Brisbane Elementary School District (CSCRPA)	1,300,000	1				
Brisbane Public Financing Authority						
Brisbane Redevelopment Agency						
Burlingame Elementary School District (CSCRPA)	5,000,000	1				
Burlingame Financing Authority						
Cabrillo Unified School District (CSCRPA)	5,000,000	1				
Daly City						
Foster City Community Development Agency						
Hillsborough City School District	4,000,000	1				
Jefferson Union High School District (CSCRPA)	5,000,000	1.			-	
La Honda-Pescadero Unified School District (CSCRPA)	1,250,000	1				
Laguna Salada Union Elementary School District (CSCRFA)	5,000,000	1				
Las Lomitas Elementary School District			6,000,000	1		
Las Lomitas Elementary School District (CSCRPA)	2,750,000	1				
Menlo Park City Elementary School District (CSCRPA)	2,475,000	1				
Millbrae		_	<b>`</b>			
Millbrae Elementary School District (CSCRPA)	3,500,000	1				
Portola Valley Elementary School District (CSCRPA)	1,600,000	1				
Portola Valley School District			11,000,000	1		
Ravenswood City School District	4,000,000	1	2,500,000	1		
Redwood City Elementary School District		~	1,213,519	1		
Redwood City Elementary School District (CSCRPA)	5,000,000	1				
Redwood Shores CFD No 99-1						



•

	HOSPITALS/	CAPITAL IMPROVEMENTS/					
ISSUER	HEALTH CARE	PUBLIC WORKS		REDEVELOPMENT		OTHER	
San Luis Obispo County							
Total, San Luis Obispo County		19,414,603	2	3,795,000	2		-
San Mateo County							
Bayshore Elementary School District (CSCRPA)							
Belmont Joint Powers Financing Authority		7,500,000	1				
Belmont-Redwood Shores School District (CSCRPA)							
Brisbane		14,425,000	2				
Brisbane Elementary School District (CSCRPA)							
Brisbane Public Financing Authority		8,935,000	1	26,300,000	1		
Brisbane Redevelopment Agency				15,000,000	1		
Burlingame Elementary School District (CSCRPA)							
Burlingame Financing Authority						15,000,000	1
Cabrillo Unified School District (CSCRPA)							
Daly City		1,184,477	1				
Foster City Community Development Agency				27,010,000	1		
Hillsborough City School District							
Jefferson Union High School District (CSCRPA)							
La Honda-Pescadero Unified School District (CSCRPA)							
Laguna Salada Union Elementary School District (CSCRPA)				~			
Las Lomitas Elementary School District							
Las Lomitas Elementary School District (CSCRPA)							
Menlo Park City Elementary School District (CSCRPA)							
Millbrae		10,600,000	1				
Millbrae Elementary School District (CSCRPA)							
Portola Valley Elementary School District (CSCRPA)							
Portola Valley School District							
Ravenswood City School District						•	
Redwood City Elementary School District							
Redwood City Elementary School District (CSCRPA)							
Redwood Shores CFD No 99-1		5,045,000	1				



ISSUER	INTERIM FINANCE		BDUCATION		HOUSING	COMMERCIAL/ INDUSTRIAL <u>DEVELOPMENT</u>
San Mateo County						
San Bruno Park Elementary School District (CSCRPA)	4,500,000	1				
San Mateo County Board of Education (CSCRPA)	4,000,000	1				
San Mateo County Community College District (CCCFA)	14,645,000	1				
San Mateo County Joint Powers Financing Authority						
San Mateo Redevelopment Agency			60 000 000	1		
San Mateo Union High School District		-	60,000,000	T		
San Mateo Union High School District (CSCRPA)	11,870,000	1	16 000 000	1		
San Mateo-Foster City School District			16,000,000	T		
San Mateo-Foster City School District (CSCRPA)	6,930,000	1				
Sequoia Union High School District (CSCRPA)	7,500,000	1				
South San Francisco Unified School District (CSCRPA) Woodside	5,940,000	1				
Woodside Elementary School District (CSCRPA)	1,325,000	1				
Total, San Mateo County	107,385,000	23	96,713,519	6		
-	-					
Santa Barbara County			7,425,000	2		
Buellton Union Elementary School District	405 000	1	7,123,000	-		
Buellton Union Elementary School District (CSCRPA)	485,000	1				
Carpinteria Unified School District (CSCRPA)	4,500,000	-				
Cold Spring Elementary School District (CSCRPA)	500,000	1				
College Elementary School District (CSCRPA)	640,000	1				
Goleta Union Elementary School District (SBSFA)	5,000,000	1				
Lompoc Unified School District (CSCRPA)	4,500,000	1	F 000 000	1		
Orcutt Union Elementary School District			5,000,000	T		
Orcutt Union Blementary School District (CSCRPA)	4,080,000	1				
Santa Barbara County	37,000,000	1				
Santa Barbara Elementary School District (SBSFA)	4,200,000	1				
Santa Barbara High School District (SBSFA)	8,200,000	1			2 665 000	2
Santa Barbara Housing Authority					3,665,000	4
Santa Barbara Redevelopment Agency						
Santa Maria-Bonita School District			9,435,000	1		

California Debt and Investment Advesory Commession	TABLE 11 SUMMARY OF 2001 LOCAL DEBT FINANCINGS BY PURPOSE OF THE FINANCING (AGGREGATE \$ AMOUNT ISSUED AND NUMBER ISSUES <sup>1</sup> )								
SSUER	HOSPITALS/ HEALTH CARE	CAPITAL IMPROVEMENTS/ PUBLIC WORKS	REDEVELOPMENT	OTH	ER				
San Mateo County									
San Bruno Park Elementary School District (CSCRPA)									
San Mateo County Board of Education (CSCRPA)									
San Mateo County Community College District (CCCFA)									
San Mateo County Joint Powers Financing Authority		32,890,000	1 .						
San Mateo Redevelopment Agency			42,570,000	1					
San Mateo Union High School District									
San Mateo Union High School District (CSCRPA)									
San Mateo-Foster City School District									
San Mateo-Foster City School District (CSCRPA)									
Sequoia Union High School District (CSCRPA)				,					
South San Francisco Unified School District (CSCRPA)		050 000	1						
Woodside		959,000	Ŧ						
Woodside Elementary School District (CSCRPA)		01 520 477	9 110,880,000	4 15,000,	000 1				
Total, San Mateo County		81,538,477							
Santa Barbara County									
Buellton Union Elementary School District									
Buellton Union Elementary School District (CSCRPA)									
Carpinteria Unified School District (CSCRPA)									
Cold Spring Elementary School District (CSCRPA)									
College Elementary School District (CSCRPA)									
Goleta Union Elementary School District (SBSFA)									
Lompoc Unified School District (CSCRPA)									
Orcutt Union Elementary School District									
Orcutt Union Elementary School District (CSCRPA)		21 /05 000	•						
Santa Barbara County		31,425,000	1						
Santa Barbara Elementary School District (SBSFA)									
Santa Barbara High School District (SBSFA)									
Santa Barbara Housing Authority				_					
Santa Barbara Redevelopment Agency			38,855,000	1					



	INTERIM						COMMERCIAL/ INDUSTRIAL
ISSUER	FINANCE		EDUCATION		HOUSING		DEVELOPMENT
Santa Barbara County							
Santa Maria-Bonita School District (CSCRPA)	565,000	1					
Santa Ynez Valley Union High School District (CSCRPA)	1,410,000	1					
Solvang			21,860,000	4	3,665,000	2	
Total, Santa Barbara County	71,080,000	12	21,850,000	7	3,003,000	-	
Santa Clara County							
Allan Hancock Joint Community College District (CCCFA)	4,880,000	1					
Berryessa Union Elementary School District			17,999,707	1			
Berryessa Union Elementary School District (CSCRPA)	6,000,000	1					
Cambrian School District	1,930,000	1					
Campbell Union Elementary School District	7,500,000	1					
Campbell Union High School District			35,000,000	1			
Campbell Union High School District (CSCRPA)	2,650,000	1				_	
Cupertino					1,600,000	1	
Cupertino Union School District	7,500,000	1	30,000,000	1			-
<b>East Side Union High School District</b>	12,700,000	1					
Foothill-De Anza Community College District (CSCRPA)	5,500,000	1					
Franklin-McKinley Elementary School District			8,999,326	1			
Franklin-McKinley School District (CSCRPA)	3,270,000	1					
Fremont Union High School District	11,000,000	1					
Gavilan Joint Community College District (CCCFA)	2,680,000	1		_			
Gilroy Unified School District			31,250,000	1			
Gilroy Unified School District (CSCRPA)	2,950,000	1					
Loma Prieta Joint Union Elementary School District (CSCRPA)	1,405,000	1		_			
Los Altos School District	4,500,000	1	46,699,049	2			
Los Gatos Union School District			35,000,000	, 1			
Los Gatos Union School District (CSCRPA)	1,500,000	1		_			
Los Gatos-Saratoga Joint Union High School District			4,990,000	1			

CALEFORNIA Debt and Investment Advisory Commession	TABLE 11 SUMMARY OF 2001 LOCAL DEBT FINANCINGS BY PURPOSE OF THE FINANCING (AGGREGATE \$ AMOUNT ISSUED AND NUMBER ISSUES <sup>1</sup> )								
SUBR	HOSPITALS/ HEALTH CARE	CAPITAL IMPROVEMENTS/ PUBLIC WORKS	REDEVELOPMENT	OTHER					
Santa Barbara County									
Santa Maria-Bonita School District (CSCRPA)									
Santa Ynez Valley Union High School District				-					
(CSCRPA) Solvang		3,000,000	1						
-		34,425,000	2 38,855,000	1					
Total, Santa Barbara County									
Santa Clara County									
Allan Hancock Joint Community College District (CCCFA)									
Berryessa Union Elementary School District									
Berryessa Union Elementary School District (CSCRPA)									
Cambrian School District									
Campbell Union Elementary School District									
Campbell Union High School District									
Campbell Union High School District (CSCRPA)									
Cupertino									
Cupertino Union School District									
Bast Side Union High School District									
Foothill-De Anza Community College District (CSCRPA)									
Franklin-McKinley Elementary School District									
Franklin-McKinley School District (CSCRPA)									
Fremont Union High School District									
Gavilan Joint Community College District (CCCFA)									
Gilroy Unified School District									
Gilroy Unified School District (CSCRPA)									
Loma Prieta Joint Union Elementary School District (CSCRPA)									
Los Altos School District									
Los Gatos Union School District									
Los Gatos Union School District (CSCRPA)									
Los Gatos-Saratoga Joint Union High School									



ISSUER	INTERIM <u>FINANCB</u>		BDUCATION		HOUSING		COMMERCIAL/ INDUSTRIAL DEVELOPMENT
Santa Clara County							
Los Gatos-Saratoga Joint Union High School District (CSCRPA)	5,000,000	1					
Luther Burbank School District (CSCRPA)	440,000	1					
Milpitas Unified School District	3,000,000	1	17,250,000	1			
Moreland School District	2,800,000	1	7,999,768	2			
Morgan Hill Unified School District (CSCRPA)	7,690,000	1					
Mountain View							
Mountain View Shoreline Regional Park Community							
Mountain View-Los Altos Union High School District	3,000,000	1					
Mountain View-Whisman School District	4,180,000	1	5,000,000	1			
Mt Pleasant Elementary School District			4,800,000	1			
Mt Pleasant Elementary School District (CSCRPA)	4,955,000	1					
Oak Grove School District			15,000,000	1			
Orchard School District			15,999,913	1			
Orchard School District (CSCRPA)	1,500,000	1					
Palo Alto						_	
Palo Alto Unified School District (CSCRPA)	8,000,000	1		·			
San Jose					60,790,000	9	
San Jose CFD No 6							
San Jose Financing Authority							
San Jose Unified School District	40,000,000	1	104,440,000	3			
Santa Clara County							
Santa Clara County Housing Authority					25,335,000	4	
Santa Clara Unified School District	12,000,000	1			7,575,000	1	
Santa Clara Valley Transportation Authority							
Santa Maria Joint Union High School District (SBSFA)	5,000,000	1					
Saratoga		-					
Saratoga Union Elementary School District (CSCRPA)	2,300,000	1	0 000 000				
Saratoga Union School District			8,000,000	1			
Sunnyvale						-	
Sunnyvale CFD No 1							

CALLFORNIA Debt and Investment Advisory Cordinasion	TABLE 11 SUMMARY OF 2001 LOCAL DEBT FINANCINGS BY PURPOSE OF THE FINANCING (AGGREGATE \$ AMOUNT ISSUED AND NUMBER ISSUES <sup>1</sup> )							
ISSUER	HOSPITALS/ HEALTH CARE	CAPITAL IMPROVEMENTS/ PUBLIC WORKS	REDEVELOPMENT	OTHER				
Santa Clara County								
Los Gatos-Saratoga Joint Union High School District (CSCRPA) Luther Burbank School District (CSCRPA) Milpitas Unified School District								
Moreland School District Morgan Hill Unified School District (CSCRPA)								
Morgan Hill Unitide School District (CSCNFR) Mountain View		10,720,000	1					
Mountain View Mountain View Shoreline Regional Park Community		· · ·	17,520,000 1					
Mountain View-Los Altos Union High School District								
Mountain View-Whisman School District								
Mt Pleasant Elementary School District								
Mt Pleasant Elementary School District (CSCRPA)								
Oak Grove School District								
Orchard School District								
Orchard School District (CSCRPA)								
Palo Alto		9,135,000	1					
Palo Alto Unified School District (CSCRPA)								
San Jose		257,050,000	3					
San Jose CFD No 6		12,200,000	1					
San Jose Financing Authority		311,315,000	7					
San Jose Unified School District								
Santa Clara County		3,609,250	1					
Santa Clara County Housing Authority								
Santa Clara Unified School District								
Santa Clara Valley Transportation Authority		200,000,000	1					
Santa Maria Joint Union High School District (SBSFA)		15 000 000	1					
Saratoga		15,000,000	1					
Saratoga Union Elementary School District (CSCRPA)								
Saratoga Union School District		10 710 000	3					
Sunnyvale		18,710,000	1 1					
Sunnyvale CFD No 1		36,000,000	<b></b>					



ISSUER	INTERIM FINANCE		EDUCATION		HOUSING		COMMERCIAL/ INDUSTRIAL DEVELOPMENT
Santa Clara County							
Sunnyvale Elementary School District	5,000,000	1					
Sunnyvale Financing Authority							
Union Elementary School District			29,481,172	1			
Union Elementary School District (CSCRPA)	5,600,000	1					
West Valley-Mission Community College District (CCCFA)	4,880,000	1					
Total, Santa Clara County	191,310,000	32	417,908,935	21	95,300,000	15	
Santa Cruz County							
Cabrillo Community College District			20,002,009	1			
Cabrillo Community College District (CCCFA)	4,880,000	1					
San Lorenzo Valley Unified School District			8,700,921	1			
Santa Cruz							
Santa Cruz City Blementary School District			5,598,116	1			
Santa Cruz City High School District			11,997,434	1			
Santa Cruz County	16,000,000	1					
Santa Cruz County Board of Education	33,510,000	1					
Santa Cruz County Public Financing Authority							
Scotts Valley Unified School District			4,200,000	1			
Soquel Union School District (CSCRPA)	2,830,000	1					
Total, Santa Cruz County	57,220,000	4	50,498,480	5			
Shasta County							
Anderson				~			
Anderson Union High School District			13,735,000	1			
Cascade Union Rlementary School District (CSCRPA)	1,980,000	1					
Cottonwood Union School District			90,000	1			
Enterprise Elementary School District (CSCRPA)	2,920,000	1					
Enterprise School District			4,765,000	1			
Fall River Joint Unified School District (CSCRPA)	1,835,000	1					
Feather River Community College District (CCCFA)	830,000	1					
Gateway Unified School District (CSCRPA)	5,600,000	1					
Happy Valley Union Elementary School District (CSCRPA)	535,000	1					



ADVISORY COMMISSION

TABLE 11 SUMMARY OF 2001 LOCAL DEBT FINANCINGS BY PURPOSE OF THE FINANCING (AGGREGATE \$ AMOUNT ISSUED AND NUMBER ISSUES<sup>1</sup>)

	HOSPITALS/	CAPITAL IMPROVEMENTS/			
ISSUER	HEALTH CARE	PUBLIC WORKS		REDEVELOPMENT	OTHER
Santa Clara County					
Sunnyvale Blementary School District					
Sunnyvale Financing Authority		32,115,000	1		
Union Elementary School District					
Union Elementary School District (CSCRPA)					
West Valley-Mission Community College District (CCCFA)					
Total, Santa Clara County		905,854,250	19	17,520,000	1
Santa Cruz County					
Cabrillo Community College District					
Cabrillo Community College District (CCCFA)					
San Lorenzo Valley Unified School District					
Santa Cruz		11,915,000	2		
Santa Cruz City Elementary School District					
Santa Cruz City High School District					
Santa Cruz County					
Santa Cruz County Board of Education					
Santa Cruz County Public Financing Authority		11,900,000	1		
Scotts Valley Unified School District					
Soquel Union School District (CSCRPA)					
Total, Santa Cruz County		23,815,000	3		
Shasta County					
Anderson		2,308,570	2		
Anderson Union High School District					
Cascade Union Elementary School District (CSCRPA)					
Cottonwood Union School District					
Enterprise Elementary School District (CSCRPA)					
Enterprise School District					
Fall River Joint Unified School District (CSCRPA)					
Feather River Community College District (CCCFA)					
Gateway Unified School District (CSCRPA)					
Happy Valley Union Elementary School District					
(CSCRPA)	281				



ISSUER Shasta County	INTERIM FINANCE		EDUCATION		HOUSING		COMMERCIAL/ INDUSTRIAL <u>DEVELOPMENT</u>
Junction Elementary School District (CSCRPA)	675,000	1					
Mountain Union Elementary School District (CSCRPA)	220,000	1					
Pacheco Union Elementary School District (CSCRPA)	1,000,000	1					
Redding Elementary School District (CSCRPA)	4,500,000	1					
Redding Redevelopment Agency					9,500,000	2	
Shasta County (CSCDA)	4,880,000	1					
Shasta County Office of Education (CSCRPA)	3,000,000	1					
Shasta Union Elementary School District (CSCRPA)	265,000	1					
Shasta Union High School District (CSCRPA)	5,500,000	1					
Total, Shasta County	33,740,000	14	18,590,000	3	9,500,000	2	
Sierra County	920,000	1					
Sierra County (CSCDA)	920,000	1					
Total, Sierra County	320,000	-		•			
Siskiyou County							
Siskiyou County (CSCDA)	4,880,000	1					
Siskiyou Joint Community College District (CCCFA)	1,635,000	1					
Total, Siskiyou County	6,515,000	2					
Solano County							
Benicia Unified School District			3,744,994	1			
Benicia Unified School District (CSCRPA)	4,455,000	1					
Dixon Unified School District			5,695,000	1			
Dixon Unified School District (CSCRPA)	4,000,000	1					
Fairfield	5,410,000	1					
Fairfield Redevelopment Agency							
Fairfield-Suisun Sewer District							
Fairfield-Suisun Unified School District	5,000,000	1					
Marine World Joint Powers Authority	24,000,000	2					
Solano County							
Solano County (CSCDA)	20,675,000	1					
-							

CALEFORNIA Defit and Investment Advisory Commission	BY	TABLE 1 OF 2001 LOCAL PURPOSE OF TH S AMOUNT ISSUE	DEBT FINANCI E FINANCING	
ISSUER	HOSPITALS/ HEALTH CARE	CAPITAL IMPROVEMENTS/ PUBLIC WORKS	REDEVELOPMENT	OTHER
Shasta County				
Junction Elementary School District (CSCRPA) Mountain Union Elementary School District (CSCRPA) Pacheco Union Elementary School District (CSCRPA) Redding Elementary School District (CSCRPA) Redding Redevelopment Agency Shasta County (CSCDA) Shasta County Office of Education (CSCRPA) Shasta Union Elementary School District (CSCRPA) Shasta Union High School District (CSCRPA)			5,390,000	1
Total, Shasta County		2,308,570	2 5,390,000	1
Sierra County				
Sierra County (CSCDA)				
Total, Sierra County Siskiyou County Siskiyou County (CSCDA) Siskiyou Joint Community College District (CCCFA)				
Total, Siskiyou County				
Solano County				
Benicia Unified School District				
Benicia Unified School District (CSCRPA)				
Dixon Unified School District				
Dixon Unified School District (CSCRPA)				
Fairfield			3,890,000	1
Fairfield Redevelopment Agency		21,370,000	3,890,000	-
Fairfield-Suisun Sewer District		21,370,000	-	
Fairfield-Suisun Unified School District				
Marine World Joint Powers Authority Solano County		21,285,000	1	
Solano County (CSCDA)		• • •		

.



ISSUER	INTERIM FINANCE		BDUCATION		HOUSING		COMMERCIAL/ INDUSTRIAL DEVELOPMENT
Solano County							
Solano County Board of Education (CSCRPA)	5,000,000	1					
Solano County Community College District (CCCFA)	4,880,000	1					
Travis Unified School District (CSCRPA)	3,275,000	1					
Vacaville Public Financing Authority							
Vacaville Unified School District	5,000,000	1					
Vallejo					10,600,000	1	
Vallejo City Unified School District	12,200,000	1					
Vallejo City Unified School District CFD No 2			19,305,000	1			
Vallejo Redevelopment Agency					5,410,000	1	
Total, Solano County	93,895,000	12	28,744,994	3	16,010,000	2	
Sonoma County							
Alexander Valley Union Elementary School District (CSCRPA)	85,000	1					
Bellevue Union Elementary School District (CSCRPA)	2,200,000	1					
Bennett Valley Union Elementary School District (CSCRPA)	1,300,000	1					
Cinnabar Elementary School District (CSCRPA)	360,000	1				-	
Cloverdale Unified School District			2,000,000	1			
Cloverdale Unified School District (CSCRPA)	2,750,000	1					
Cotati							
Cotati Community Redevelopment Agency							
Cotati-Rohnert Park Unified School District			33,640,000	3			
Cotati-Rohnert Park Unified School District (CSCRPA)	2,380,000	1					
Dunham Elementary School District (CSCRPA)	200,000	1					
Forestville County Sanitation District							
Forestville Union Elementary School District (CSCRPA)	720,000	1					٢
Geyserville Unified School District (CSCRPA)	515,000	1					
Gravenstein Union Blementary School District (CSCRPA)	590,000	1					
Guerneville School District (CSCRPA)	700,000	1					
Harmony Union Elementary School District (CSCRPA)	375,000	1					

CALFORNIA DEBT AND INVESTMENT ADVISORY COMMESSION	BY	TABLE OF 2001 LOCAL PURPOSE OF TH AMOUNT ISSUE	L DE HE F	INANCING		)
SSUER	HOSPITALS/ HEALTH CARE	CAPITAL IMPROVEMENTS/ PUBLIC WORKS		REDEVELOPMENT		OTHER
Solano County						
Solano County Board of Education (CSCRPA)						
Solano County Board of Education (CSCRPA) Solano County Community College District (CCCFA)						
Travis Unified School District (CSCRPA)						
Vacaville Public Financing Authority				31,980,000	1	
Vacaville Unified School District						
Vallejo		40,575,000	3			•
Vallejo City Unified School District						
Vallejo City Unified School District CFD No 2						
Vallejo Redevelopment Agency						
Total, Solano County		83,230,000	5	35,870,000	2	
Sonoma County						
Alexander Valley Union Elementary School District (CSCRPA)						
Bellevue Union Elementary School District (CSCRPA)						
Bennett Valley Union Elementary School District (CSCRPA)						
Cinnabar Elementary School District (CSCRPA)						
Cloverdale Unified School District						
Cloverdale Unified School District (CSCRPA)						
Cotati		5,875,000	1			
Cotati Community Redevelopment Agency				8,128,740	2	
Cotati-Rohnert Park Unified School District						
Cotati-Rohnert Park Unified School District (CSCRPA)						
Dunham Elementary School District (CSCRPA)			~			
Forestville County Sanitation District		2,838,300	3			
Forestville Union Elementary School District (CSCRPA)						
Geyserville Unified School District (CSCRPA)						
Gravenstein Union Elementary School District (CSCRPA)						
Guerneville School District (CSCRPA)						



COMMERCIAL/

B

	INTERIM FINANCE		EDUCATION		HOUSING		INDUSTRIAL DEVELOPMENT
ISSUER							
Sonoma County							
Healdsburg Unified School District (CSCRPA)	4,500,000	1					
Horicon Elementary School District (CSCRPA)	260,000	1					
Kenwood Blementary School District (CSCRPA)	400,000	1					
Liberty Elementary School District (CSCRPA)	105,000	1					
Mark West Union School District (CSCRPA)	770,000	1					
Oak Grove Union Elementary School District (CSCRPA)	725,000	1					
Old Adobe Union Elementary School District (CSCRPA)	3,000,000	1					
Petaluma		_					
Petaluma City Elementary School District	3,225,000	1					
Petaluma Community Development Commission							
Piner-Olivet Union School District (CSCRPA)	1,965,000	1					
Rincon Valley Union Elementary School District (CSCRPA)	3,710,000	1					
Rohnert Park							
Rohnert Park Community Development Commission					5,375,000	2	
Rohnert Park Housing Financing Authority	1,465,000	1					
Roseland Elementary School District (CSCRPA)	1,405,000	-					
Santa Rosa			15,985,000	1			
Santa Rosa High School District			13,303,000	-			
Santa Rosa School District/Santa Rosa High School District	11,000,000	1					
Sebastopol Union Elementary School District			6,529,828	3			
Sebastopol Union Elementary School District (CSCRPA)	1,605,000	1					
Sonoma County	43,000,000	1					
Sonoma County Board of Education (CSCRPA)	5,150,000	1					
Sonoma Public Financing Authority							
Sonoma Valley Unified School District	3,400,000	1					
Twin Hills Union Elementary School District (CSCRPA)	1,080,000	1					
West Sonoma County Union High School District (CSCRPA)	2,000,000	1					

CALCORNIA DEBT AND NVEGTMENT ADVISORY COMMESSION	BY	TABLE 1 OF 2001 LOCAL PURPOSE OF TH AMOUNT ISSUE	DEBT FINANCIN E FINANCING	
ISSUER	HOSPITALS/ HRALTH_CARE	CAPITAL IMPROVEMENTS/ PUBLIC WORKS	REDEVELOPMENT	OTHER
Sonoma County				
Healdsburg Unified School District (CSCRPA)				
Horicon Elementary School District (CSCRPA)				
Kenwood Elementary School District (CSCRPA)				
Liberty Elementary School District (CSCRPA)				
Mark West Union School District (CSCRPA)				
Oak Grove Union Elementary School District (CSCRPA) Old Adobe Union Elementary School District				
(CSCRPA) Petaluma		14,371,184	3	
Petaluma City Elementary School District				
Petaluma Community Development Commission			4,025,000	1
Piner-Olivet Union School District (CSCRPA)				
Rincon Valley Union Elementary School District (CSCRPA)				
Rohnert Park		1,825,000	1	1
Rohnert Park Community Development Commission			8,200,000	I
Rohnert Park Housing Financing Authority				
Roseland Elementary School District (CSCRPA)			_	
Santa Rosa		41,970,000	2	
Santa Rosa High School District				
Santa Rosa School District/Santa Rosa High School District				
Sebastopol Union Elementary School District				
Sebastopol Union Elementary School District (CSCRPA)				
Sonoma County				
Sonoma County Board of Education (CSCRPA)		2,250,000	1	
Sonoma Public Financing Authority		_,,		
Sonoma Valley Unified School District				
Twin Hills Union Elementary School District (CSCRPA)				



ISSUBR	INTERIM FINANCE		- EDUCATION		HOUSING		COMMERCIAL/ INDUSTRIAL DEVELOPMENT
Sonoma County							
Wilmar Union Blementary School District (CSCRPA)	280,000	1					
Windsor Joint Powers Financing Authority							
Windsor Unified School District (CSCRPA)	5,000,000	1					
Wright Elementary School District (CSCRPA)	1,600,000	1					
Total, Sonoma County	106,415,000	33	58,154,828	8	5,375,000	2	
Stanislaus County							
Ceres Unified School District			2,355,000	1			
Denair Unified School District			65,608	1			
Empire Union School District			6,840,000	1			
Empire Union School District CFD No 1987-1			2,641,013	1			
Hart-Ransom Union Elementary School District (CSCRPA)	275,000	1					
M-S-R Public Power Agency				_			
Modesto City Schools			7,260,000	1			
Newman-Crows Landing Unified School District			7,000,000	1			
Patterson							
Patterson Joint Unified School District			16,349,596	1			
Patterson Public Financing Authority							
Riverbank Public Financing Authority				_			
Salida Union School District			5,000,000	2			
Salida Union School District (CSCRPA)	2,000,000	1					
Stanislaus County Office of Education	35,030,000	1					
Stanislaus County Redevelopment Agency				_			
Stanislaus Union School District			5,505,000	1			
Turlock Irrigation District				_			
Turlock Joint Union High School District			2,300,000	1			
Western Hills Water District Diablo Grande CFD No 1		_	FF 316 917	11			
Total, Stanislaus County	37,305,000	3	55,316,217	11			
Sutter County							

Yuba City

CALEFORNIA Dert and Investment Advisory Commession	ВҮ	TABLE OF 2001 LOCA PURPOSE OF T AMOUNT ISSUE	L DE HE F	INANCING		L)	
	HOSPITALS/ HEALTH CARE	CAPITAL IMPROVEMENTS/ PUBLIC_WORKS		REDEVBLOPMENT		OTHER	
ISSUER							
Sonoma County							
Wilmar Union Elementary School District (CSCRPA)		6,785,000	1				
Windsor Joint Powers Financing Authority		•11					
Windsor Unified School District (CSCRPA)							
Wright Elementary School District (CSCRPA)		75,914,484	12	20,353,740	4		
Total, Sonoma County							
Stanislaus County							
Ceres Unified School District							
Denair Unified School District							
Empire Union School District							
Empire Union School District CFD No 1987-1	•						
Hart-Ransom Union Elementary School District (CSCRPA)							
M-S-R Public Power Agency		64,230,000	1				
Modesto City Schools							
Newman-Crows Landing Unified School District			_				
Patterson		2,735,000	1				
Patterson Joint Unified School District		655 AAA					
Patterson Public Financing Authority		651,000	1				
Riverbank Public Financing Authority		1,700,000	1				
Salida Union School District							
Salida Union School District (CSCRPA)							
Stanislaus County Office of Education		4,525,000	1				
Stanislaus County Redevelopment Agency		3,525,000	-				
Stanislaus Union School District		40,900,000	1				
Turlock Irrigation District		40,300,000	-				
Turlock Joint Union High School District		21,000,000	1				
Western Hills Water District Diablo Grande CFD No 1							
Total, Stanislaus County		135,741,000	7				
Sutter County							
succer county		5,079,000	2				

.



۲

ISSUER	INTERIM FINANCE		BDUCATION	-	HOUSING	COMMERCIAL/ INDUSTRIAL DEVELOPMENT -
Sutter County						
Yuba City Unified School District (CVSFA)	6,300,000	1				
Total, Sutter County	6,300,000	1				
Tehama County						
Corning Union Elementary School District			815,000	1		
Corning Union Elementary School District (CSCRPA)	1,295,000	1				
Corning Union High School District (CSCRPA)	735,000	1				
Evergreen Union Elementary School District			1,980,000	1		
Evergreen Union Elementary School District (CSCRPA)	740,000	1				
Flournoy Union Elementary School District (CSCRPA)	75,000	1				
Gerber Union Elementary School District (CSCRPA)	445,000	1				
Los Molinos Unified School District (CSCRPA)	645,000	1				
Manton Joint Union Elementary School District (CSCRPA)	80,000	1				
Red Bluff Joint Union High School District (CSCRPA)	3,000,000	1				
Red Bluff Union Elementary School District			155,907	1		
Red Bluff Union Elementary School District (CSCRPA)	2,500,000	1		_		
Total, Tehama County	9,515,000	9	2,950,907	3		
Trinity County						
Mountain Valley Unified School District (CSCRPA)	1,200,000	1				
Trinity County (CSCDA)	1,485,000	1				
Trinity County Board of Education (CSCRPA)	725,000	1				
Trinity Union High School District (CSCRPA)	1,000,000	1				
Total, Trinity County	4,410,000	4				
Tulare County						
Burton Elementary School District (CSCRPA)	1,245,000	1				
Cutler-Orosi Unified School District (CSCRPA)	4,000,000	1				
Dinuba Redevelopment Agency						
Dinuba Unified School District (CSCRPA)	2,885,000	1				
Exeter Union Elementary School District (CSCRPA)	955,000	1				

ISSUER       HEALTY         Sutter County       Image: Sutter County         Yuba City Unified School District (CVSFA)       Total, Sutter County         Tehama County       Image: School District         Corning Union Elementary School District       CoscRPA)         Corning Union Elementary School District (CSCRPA)       Store CoscRPA)         Flournoy Union Elementary School District (CSCRPA)       School District (CSCRPA)         Flournoy Union Elementary School District (CSCRPA)       School District (CSCRPA)         Gerber Union Elementary School District (CSCRPA)       School District (CSCRPA)         Manton Joint Union Elementary School District (CSCRPA)       School District (CSCRPA)         Red Bluff Joint Union High School District (CSCRPA)       School District (CSCRPA)         Red Bluff Union Elementary School District (CSCRPA)       School District (CSCRPA)         Red Bluff Union Elementary School District (CSCRPA)       School District (CSCRPA)         Total, Tehama County       Trinity County         Mountain Valley Unified School District (CSCRPA)       School District (CSCRPA)	ITALS/ H_CARE	CAPITAL PROVEMENT JBLIC WORE 5,079,0	KS		<u>elopment</u>		OTHER	
Sutter County         Yuba City Unified School District (CVSFA)         Total, Sutter County         Tehama County         Corning Union Elementary School District         Corning Union Elementary School District (CSCRPA)         Corning Union Elementary School District (CSCRPA)         Evergreen Union Elementary School District         (SCRPA)         Flournoy Union Elementary School District (CSCRPA)         Gerber Union Elementary School District (CSCRPA)         Gerber Union Elementary School District (CSCRPA)         Los Molinos Unified School District (CSCRPA)         Nanton Joint Union Elementary School District (CSCRPA)         Red Bluff Joint Union Elementary School District         (CSCRPA)         Red Bluff Union Elementary School District         Red Bluff Union Elementary School District         (CSCRPA)         Red Bluff Union Elementary School District         Total, Tehama County         Trinity County         Mountain Valley Unified School District (CSCRPA)		5,079,0	00 2	2				·
Yuba City Unified School District (CVSFA)         Total, Sutter County         Tehama County         Corning Union Elementary School District         Corning Union Elementary School District (CSCRPA)         Corning Union Elementary School District (CSCRPA)         Evergreen Union Elementary School District         Evergreen Union Elementary School District (CSCRPA)         Flournoy Union Elementary School District (CSCRPA)         Gerber Union Elementary School District (CSCRPA)         Gerber Union Elementary School District (CSCRPA)         Manton Joint Union Elementary School District (CSCRPA)         Nanton Joint Union Elementary School District (CSCRPA)         Red Bluff Joint Union High School District         (CSCRPA)         Red Bluff Union Elementary School District         Red Bluff Union Elementary School District         (CSCRPA)         Red Bluff Union Elementary School District         (SCRPA)         Total, Tehama County <u>Trinity County</u> Mountain Valley Unified School District (CSCRPA)		5,079, <b>0</b>	900 2	2				
Total, Sutter County <u>Tehama County</u> Corning Union Elementary School District Corning Union Elementary School District (CSCRPA) Corning Union Elementary School District Evergreen Union Elementary School District Evergreen Union Elementary School District (CSCRPA) Flournoy Union Elementary School District (CSCRPA) Gerber Union Elementary School District (CSCRPA) Los Molinos Unified School District (CSCRPA) Manton Joint Union Elementary School District (CSCRPA) Red Bluff Joint Union High School District (CSCRPA) Red Bluff Union Elementary School District Red Bluff Union Ele		5,079,0	900 2					
Tehama CountyCorning Union Elementary School DistrictCorning Union Elementary School District (CSCRPA)Corning Union High School District (CSCRPA)Evergreen Union Elementary School DistrictEvergreen Union Elementary School District(CSCRPA)Flournoy Union Elementary School District (CSCRPA)Gerber Union Elementary School District (CSCRPA)Los Molinos Unified School District (CSCRPA)Nanton Joint Union Elementary School District(CSCRPA)Red Bluff Joint Union High School District(CSCRPA)Red Bluff Union Elementary School DistrictRed Bluff Union Elementary School District(CSCRPA)Total, Tehama County <u>Trinity County</u> Mountain Valley Unified School District (CSCRPA)								·
Corning Union Elementary School District Corning Union Elementary School District (CSCRPA) Corning Union High School District (CSCRPA) Evergreen Union Elementary School District (CSCRPA) Flournoy Union Elementary School District (CSCRPA) Gerber Union Elementary School District (CSCRPA) Los Molinos Unified School District (CSCRPA) Manton Joint Union Elementary School District (CSCRPA) Red Bluff Joint Union High School District (CSCRPA) Red Bluff Union Elementary School District (CSCRPA) Red Bluff Union Elementary School District (CSCRPA) Total, Tehama County <u>Trinity County</u> Mountain Valley Unified School District (CSCRPA)								·
Corning Union Elementary School District (CSCRPA) Corning Union High School District (CSCRPA) Evergreen Union Elementary School District (CSCRPA) Flournoy Union Elementary School District (CSCRPA) Gerber Union Elementary School District (CSCRPA) Los Molinos Unified School District (CSCRPA) Manton Joint Union Elementary School District (CSCRPA) Red Bluff Joint Union High School District (CSCRPA) Red Bluff Union Elementary School District (CSCRPA) Red Bluff Union Elementary School District (CSCRPA) Total, Tehama County <u>Trinity County</u> Mountain Valley Unified School District (CSCRPA)								
Corning Union High School District (CSCRPA) Evergreen Union Elementary School District (CSCRPA) Flournoy Union Elementary School District (CSCRPA) Gerber Union Elementary School District (CSCRPA) Los Molinos Unified School District (CSCRPA) Manton Joint Union Elementary School District (CSCRPA) Red Bluff Joint Union High School District (CSCRPA) Red Bluff Union Elementary School District (CSCRPA) Red Bluff Union Elementary School District Red Bluff Union Elementary School District (CSCRPA) Total, Tehama County <u>Trinity County</u> Mountain Valley Unified School District (CSCRPA)								
Evergreen Union Elementary School District Evergreen Union Elementary School District (CSCRPA) Flournoy Union Elementary School District (CSCRPA) Gerber Union Elementary School District (CSCRPA) Los Molinos Unified School District (CSCRPA) Manton Joint Union Elementary School District (CSCRPA) Red Bluff Joint Union High School District (CSCRPA) Red Bluff Union Elementary School District (CSCRPA) Red Bluff Union Elementary School District (CSCRPA) Total, Tehama County <u>Trinity County</u> Mountain Valley Unified School District (CSCRPA)								·
Evergreen Union Elementary School District (CSCRPA) Flournoy Union Elementary School District (CSCRPA) Gerber Union Elementary School District (CSCRPA) Los Molinos Unified School District (CSCRPA) Manton Joint Union Elementary School District (CSCRPA) Red Bluff Joint Union High School District (CSCRPA) Red Bluff Union Elementary School District Red Bluff Union Elementary School District (CSCRPA) Total, Tehama County <u>Trinity County</u> Mountain Valley Unified School District (CSCRPA)								·
Gerber Union Elementary School District (CSCRPA) Los Molinos Unified School District (CSCRPA) Manton Joint Union Elementary School District (CSCRPA) Red Bluff Joint Union High School District (CSCRPA) Red Bluff Union Elementary School District Red Bluff Union Elementary School District (CSCRPA) Total, Tehama County <u>Trinity County</u> Mountain Valley Unified School District (CSCRPA)								•
Los Molinos Unified School District (CSCRPA) Manton Joint Union Elementary School District (CSCRPA) Red Bluff Joint Union High School District (CSCRPA) Red Bluff Union Elementary School District Red Bluff Union Elementary School District (CSCRPA) Total, Tehama County <u>Trinity County</u> Mountain Valley Unified School District (CSCRPA)								
Manton Joint Union Elementary School District (CSCRPA) Red Bluff Joint Union High School District (CSCRPA) Red Bluff Union Elementary School District Red Bluff Union Elementary School District (CSCRPA) Total, Tehama County <u>Trinity County</u> Mountain Valley Unified School District (CSCRPA)								
Red Bluff Joint Union High School District (CSCRPA) Red Bluff Union Elementary School District Red Bluff Union Elementary School District (CSCRPA) Total, Tehama County <u>Trinity County</u> Mountain Valley Unified School District (CSCRPA)								
Red Bluff Union Elementary School District (CSCRPA) Total, Tehama County <u>Trinity County</u> Mountain Valley Unified School District (CSCRPA)								
(CSCRPA) Total, Tehama County <u>Trinity County</u> Mountain Valley Unified School District (CSCRPA)								
Trinity County Mountain Valley Unified School District (CSCRPA)								
Mountain Valley Unified School District (CSCRPA)								
Trinity County (CSCDA)								
Trinity County Board of Education (CSCRPA)								
Trinity Union High School District (CSCRPA)								
Total, Trinity County Tulare County								
Burton Elementary School District (CSCRPA)								
Cutler-Orosi Unified School District (CSCRPA)								
Dinuba Redevelopment Agency				13	,000,000	1		
Dinuba Unified School District (CSCRPA)								



	INTERIM					COMMERCIAL/ INDUSTRIAL DEVELOPMENT
ISSUER -	FINANCE	-	EDUCATION		HOUSING	<u></u>
Tulare County						
Exeter Union High School District			4,249,828	1		
Exeter Union High School District (CSCRPA)	1,340,000	1				
Farmersville Unified School District (CSCRPA)	1,305,000	1				
Liberty Elementary School District			1,200,000	1		
Lindsay Unified School District (CSCRPA)	2,950,000	1				
Pixley Union Elementary School District	1,010,000	1				
Porterville	1,300,000	1				
Porterville Unified School District (CSCRPA)	6,000,000	1				
Sequoias Community College District (CCCFA)	4,880,000	1				
Strathmore Union High School District (CSCRPA)	185,000	1				
Terra Bella Union Blementary School District (CSCRPA)	1,010,000	1				
Tulare						
Tulare (CSCDA)	1,165,000	1				
Tulare City Elementary School District (CSCRPA)	5,600,000	1				
Tulare County (CSCDA)	17,085,000	1				
Tulare Joint Union High School District (CSCRPA)	4,320,000	1				
Visalia						
Visalia Unified School District			612,200	1		
Visalia Unified School District (CVSFA)	15,000,000	1				
Woodlake (CSCDA)	195,000	1				
Woodlake Union Elementary School District (CSCRPA)	1,895,000	1				
Woodlake Union Elementary and Union High School District			2,600,000	1		
Woodlake Union High School District (CSCRPA)	1,105,000	1				
Woodville Elementary School District (CSCRPA)	740,000	1				
Total, Tulare County	76,170,000	22	8,662,028	4		
Tuolumne County						
Belleview Elementary School District (CSCRPA)	140,000	1				,
Big Oak Flat-Groveland Unified School District (CSCRPA)	1,470,000	1				
Curtis Creek Blementary School District (CSCRPA)	1,195,000	1				

CALEGORNIA Debt and NVESTMENT Advisory Commission	SUMMARY By (Aggregate \$	S <sup>1</sup> )		
SJUER	HOSPITALS/ HEALTH CARE	CAPITAL IMPROVEMENTS/ PUBLIC WORKS	REDEVELOPMENT	OTHER
Tulare County				
xeter Union High School District				
xeter Union High School District (CSCRPA)				
Carmersville Unified School District (CSCRPA)				
iberty Elementary School District				
indsay Unified School District (CSCRPA)				
Pixley Union Elementary School District				
Porterville				
Porterville Unified School District (CSCRPA)				
Sequoias Community College District (CCCFA)				
Strathmore Union High School District (CSCRPA)				
Cerra Bella Union Elementary School District (CSCRPA)				
Tulare		20,000,000	1	
Fulare (CSCDA)				
Fulare City Elementary School District (CSCRPA)				
Fulare County (CSCDA)				
Tulare Joint Union High School District (CSCRPA)				
Visalia		637,000	1	
Visalia Unified School District				
Visalia Unified School District (CVSFA)				
Woodlake (CSCDA)				
Woodlake Union Elementary School District (CSCRPA)				
Woodlake Union Elementary and Union High School District Woodlake Union High School District (CSCRPA)				
Woodville Rlementary School District (CSCRPA)				
•		20,637,000	2 13,000,000 1	
Total, Tulare County				
Tuolumne County				
Belleview Elementary School District (CSCRPA) Big Oak Flat-Groveland Unified School District				

.



	INTERIM				INDU
ISSUER .	FINANCE		EDUCATION	HOUSING	DEVEI
Tuolumne County					
Jamestown Elementary School District (CSCRPA)	455,000	1			
Sonora School District (CSCRPA)	1,500,000	1			
Sonora Union High School District (CSCRPA)	3,240,000	l			
Soulsbyville Elementary School District (CSCRPA)	400,000	1			
Summerville Union High School District (CSCRPA)	1,150,000	1			
Tuolumne County Board of Education (CSCRPA)	1,980,000	1			
Total, Tuolumne County	11,530,000	9			
Ventura County					
Briggs Elementary School District			1,250,000	1	
Briggs Elementary School District (CSCRPA)	130,000	1			
Camarillo					
Camrosa Water District					
Conejo Valley Unified School District	10,120,000	1			
Fillmore Public Financing Authority					
Fillmore Unified School District (CSCRPA)	2,170,000	1			
Hueneme Elementary School District (CSCRPA)	4,525,000	1			
Mesa Union Elementary School District (CSCRPA)	480,000	1			
Moorpark Redevelopment Agency					
Moorpark Unified School District	4,125,000	1			
Oak Park Unified School District (CSCRPA)	4,000,000	1			
Ocean View Elementary School District (CSCRPA)	2,200,000	1			
Ojai Unified School District			2,250,000	1	
Ojai Unified School District (CSCRPA)	5,000,000	1			
Oxnard Financing Authority					
Oxnard School District	7,000,000	1	54,375,000	4	
Pleasant Valley School District			12,600,000	1	
Rio Elementary School District			94,370	1	
Rio Elementary School District (CSCRPA)	3,300,000	1			
San Buenaventura					
Santa Paula Elementary School District (CSCRPA)	2,000,000	1			
Santa Paula Union High School District (CSCRPA)	645,000	1			
					-

COMMERCIAL/ INDUSTRIAL DEVELOPMENT

California Debt and & Investment Advesory Commession	BY	PURPOSE OF TH	DEBT FINANCIN	_
ISSUER	HOSPITALS/ HEALTH CARE	CAPITAL IMPROVEMENTS/ PUBLIC WORKS	REDEVBLOPMENT	OTHER
Tuolumne County				
Jamestown Elementary School District (CSCRPA)				
Sonora School District (CSCRPA)				
Sonora Union High School District (CSCRPA)				
Soulsbyville Elementary School District (CSCRPA)				
Summerville Union High School District (CSCRPA)				
Tuolumne County Board of Education (CSCRPA)				
Total, Tuolumne County				
Ventura County				
Briggs Elementary School District				
Briggs Elementary School District (CSCRPA)				
Camarillo		2,800,000	1	
Camrosa Water District		11,700,000	1	
Conejo Valley Unified School District				
Fillmore Public Financing Authority			9,610,000	1
Fillmore Unified School District (CSCRPA)				
Hueneme Elementary School District (CSCRPA)				
Mesa Union Blementary School District (CSCRPA)				
Moorpark Redevelopment Agency			11,625,000	1
Moorpark Unified School District				
Oak Park Unified School District (CSCRPA)				
Ocean View Blementary School District (CSCRPA)				
Ojai Unified School District				
Ojai Unified School District (CSCRPA)				
Oxnard Financing Authority		12,410,000	1	
Oxnard School District				
Pleasant Valley School District				
Rio Elementary School District				
Rio Elementary School District (CSCRPA)		10 050 000	2	
San Buenaventura Santa Paula Elementary School District (CSCRPA)		19,270,000	2	



COMMERCIAL/

-

	INTERIM						INDUSTRIAL
ISSUER	FINANCE		EDUCATION		HOUSING		DEVELOPMENT
Ventura County							
Simi Valley Unified School District (CSCRPA)	7,500,000	1					
Somis Union Elementary School District (CSCRPA)	265,000	1					
Ventura County	80,000,000	1					
Ventura County Community College District (CCCFA)	9,955,000	1					
Ventura Unified School District			12,500,000	1			
Ventura Unified School District (CSCRPA)	5,000,000	1					
Total, Ventura County	148,415,000	18	83,069,370	9			
Yolo County							
Davis Joint Unified School District	8,000,000	1					
Davis Joint Unified School District CFD No 1			4,943,630	1			
Davis Joint Unified School District CFD No 2			14,500,000	1			
Esparto Unified School District (CSCRPA)	1,460,000	1					
Washington Unified School District			10,070,000	1			
West Sacramento CFD No 10							
West Sacramento CFD No 11							
West Sacramento CFD No. 14							•
West Sacramento CFD No 8							
Winters Joint Unified School District			1,650,000	1			
Winters Joint Unified School District (CSCRPA)	1,220,000	1					
Woodland							
Woodland (CSCDA)	1,535,000	1					
Woodland CFD No 1						-	
Woodland Finance Authority							
Woodland Joint Unified School District			10,500,000	1			
Yolo County (CSCDA)	4,880,000	1					
Yolo County Board of Education (CSCRPA)	4,200,000	1				-	
Yolo County Housing Authority					1,217,000	1	
Total, Yolo County	21,295,000	6	41,663,630	5	1,217,000	1	
Yuba County							
Marysville Joint Unified School District	4,000,000	1					

CALFORNIA Debt and Investment Advisory Commission	BY	TABLE OF 2001 LOCAI PURPOSE OF TH AMOUNT ISSUE	dej He fi	INANCING	_	)
SSUR	HOSPITALS/ HEALTH CARE	CAPITAL IMPROVEMENTS/ PUBLIC WORKS		REDEVELOPMENT		OTHER
Ventura County						
Simi Valley Unified School District (CSCRPA)						
Somis Union Blementary School District (CSCRPA)						
Ventura County		75,975,000	1			
Ventura County Community College District (CCCFA)						
Ventura Unified School District						
Ventura Unified School District (CSCRPA)						
Total, Ventura County		122,155,000	6	21,235,000	2	
Yolo County						
Davis Joint Unified School District						
Davis Joint Unified School District CFD No 1						
Davis Joint Unified School District CFD No 2						
Esparto Unified School District (CSCRPA)						
Washington Unified School District						
West Sacramento CFD No 10		8,360,000	l			
West Sacramento CFD No 11		1,700,000	1			
West Sacramento CFD No 14		3,860,000	1			
West Sacramento CFD No 8		15,500,000	1			
Winters Joint Unified School District						
Winters Joint Unified School District (CSCRPA)			-			
Woodland		12,399,000	1			
Woodland (CSCDA)		7 A45 A9A	-			
Woodland CFD No 1		7,045,000	1			
Woodland Finance Authority		12,795,000	Ţ			
Woodland Joint Unified School District						
Yolo County (CSCDA)						
Yolo County Board of Education (CSCRPA)						
Yolo County Housing Authority		61,659,000	7			
Total, Yolo County			-			



ISSUBR	INTBRIM FINANCE		EDUCATION		HOUSING		COMMERCIAL/ INDUSTRIAL DEVELOPMENT
Yuba County							
Wheatland							
Wheatland Elementary School District (CSCRPA)	2,500,000	1					
Wheatland Union High School District (CSCRPA)	385,000	1					
Yuba Community College District	4,950,000	1					
Yuba County	12,500,000	1					
Total, Yuba County	24,335,000	5					
Multiple County							
ABAG Finance Authority For Nonprofit Corporations			25,500,000	4	27,670,000	7	
Alameda-Contra Costa Transit District					60,750,000	1	
California Cities Home Ownership Authority			006 110 731	21	495,249,261	73	11,300,000
California Statewide Communities Development			226,110,731	<b>4</b> ±			
Authority Bast Bay Municipal Utility District							
Livermore Valley Joint Unified School District	6,000,000	1	20,000,000	1			
Metropolitan Water District of Southern California							
Modesto Irrigation District							
Peninsula Corridor Joint Powers Board	23,000,000	2					
Sacramento Municipal Utility District							
Sacramento-Yolo Port District							
San Francisco Bay Area Rapid Transit District							
San Luis Obispo County Community College District			13,000,000	1			
Santa Maria Joint Union High School District			18,000,000	1			
Shasta-Tehama-Trinity Joint Community College	2,925,000	1					
District (CCCFA)	2,525,000	-			101,630,000	4	
Southern California Home Financing Authority				3		-	
Tahoe-Truckee Unified School District			37,170,843	3 31	685,299,261	85	11,300,000
Total, Multiple County	31,925,000	4	339,781,574	31	vv <i>3</i> ,2 <i>3</i> ,2v1		

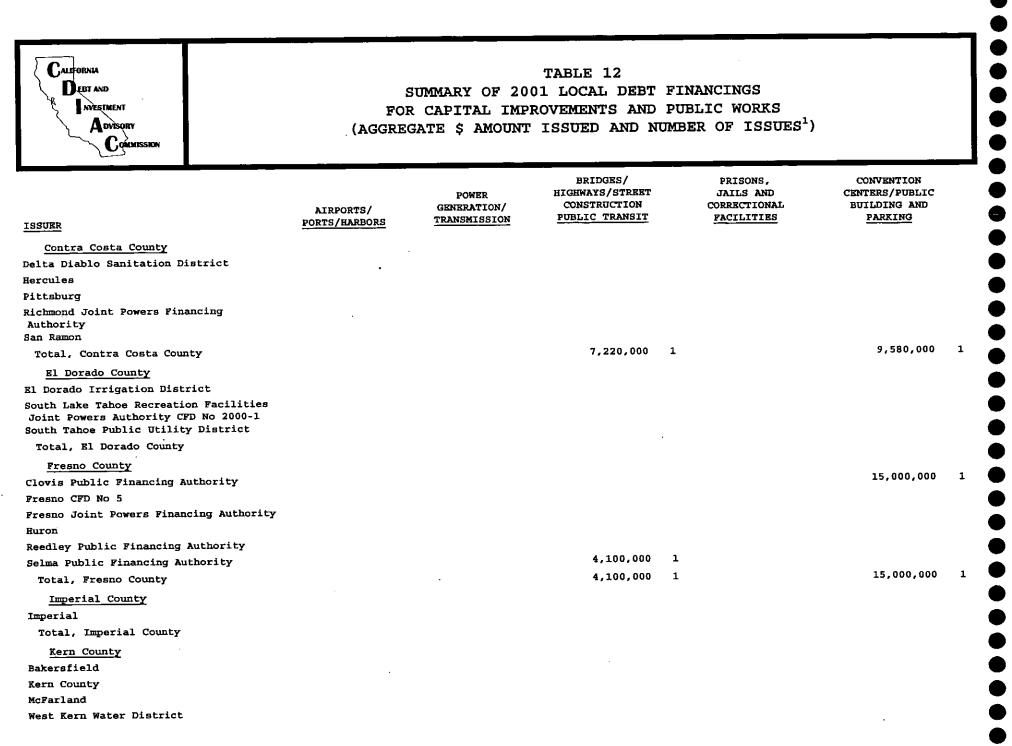
	CAPITAL IMPROVEMENTS/ <u>PUBLIC WORKS</u> 1,981,030 1,981,030 37,810,000 23,800,000	1 1 3 1	<u>REDEVELOPMENT</u>	OTHER	
	1,981,030 37,810,000	1 3			
	1,981,030 37,810,000	1 3			
	37,810,000	3	· · · ·		
	37,810,000	3			
	37,810,000	3			
	37,810,000	3			
	37,810,000	3			
20	23,800,000	1			
20					
20					
	85,440,000	6		7,360,000	1
	250,000,000	1			
	793,420,000	6			
	98,600,000	1			
	378,610,000	4			
	13,165,000				
	168,650,000	1			



## TABLE 12 SUMMARY OF 2001 LOCAL DEBT FINANCINGS FOR CAPITAL IMPROVEMENTS AND PUBLIC WORKS (AGGREGATE \$ AMOUNT ISSUED AND NUMBER OF ISSUES<sup>1</sup>)

ISSUER	AIRPORTS/ PORTS/HARBORS	POWER GENERATION/ TRANSMISSION	BRIDGES/ HIGHWAYS/STREET CONSTRUCTION PUBLIC TRANSIT	PRISONS, JAILS AND CORRECTIONAL FACILITIES	CONVENTION CENTERS/PUBLIC BUILDING AND <u>PARKING</u>	
Alameda County						
Alameda County						
Association of Bay Area Governments			485,350,000	1		
Bay Area Toll Authority			400,000,000	2	10,055,000	1
Fremont					10,035,000	-
Fremont CFD No 1						
Hayward						
Livermore-Amador Valley Water Management Agency Qakland					11,333,324	1
Oakland Joint Powers Financing					134,890,000	1
Authority			885,350,000	3	156,278,324	3
Total, Alameda County			885,350,000	2		
Butte County					300,000	1
Biggs					• • • · · · ·	
Gridley .	-	<u>.</u>			* <b>n</b>	
Paradise Irrigation District					300,000	1
Total, Butte County					,	-
Calaveras County	,					
Calaveras County CFD No 2						
Calaveras County Water District						
Calaveras Public Utility District						
Total, Calaveras County						
Contra Costa County					9,580,000	1
Concord Joint Powers Financing					5,500,000	-
Authority			•			
Contra Costa County Contra Costa County CFD No 2001-1			7,220,000	1		
Contra Costa County Crb No 2001-1 Contra Costa County Public Financing						
Authority						
Contra Costa Water District						
Danville						

CALIFORNIA DEBT AND NVESTMENT Advisoby Commission	FOR CA	PIJ	TAL IMPROVEN	)CA (EN	12 L DEBT FINA TS AND PUBL ED AND NUMBE	IC	WORKS	
ISSUER	MULTIPLE CAPITAL IMPROVEMENTS AND PUBLIC WORKS		WASTEWATER COLLECTION/ TREATMENT/SOLID WASTE RECOVERY		WATER SUPPLY STORAGE AND FLOOD CONTROL/ STORM DRAINAGE		RECREATION AND SPORTS FACILITIES PARKS/OPEN SPACE	ALL OTHER CAPITAL IMPROVEMENTS/ PUBLIC WORKS
Alameda County	148,455,000	1						
Alameda County Association of Bay Area Governments	29,465,000	± 2						
Bay Area Toll Authority	27,105,000	-						
Fremont	34,860,000	1						
Fremont CFD No 1	30,000,000	1			•			
Hayward					5,030,000	1		
Livermore-Amador Valley Water Management Agency Oakland			142,385,000	1				
Oakland Joint Powers Financing Authority								
Total, Alameda	242,780,000	5	142,385,000	1	5,030,000	1		
Butte County								
Biggs								
Gridley			1,487,670	1				
Paradise Irrigation District					9,855,000	1		
Total, Butte			1,487,670	1	9,855,000	1		
Calaveras County								
Calaveras County CFD No 2	7,220,000	1						
Calaveras County Water District	7,135,000	1						
Calaveras Public Utility District	· · · · · · · · · · · · · · · · · · ·				392,500	1		
Total, Calaveras	14,355,000	2			392,500	1		
Contra Costa County								
Concord Joint Powers Financing Authority								
Contra Costa County	6,280,582	1						
Contra Costa County CFD No 2001-1								
Contra Costa County Public Financing Authority Contra Costa Water District	24,605,000	2			113,045,000	1		





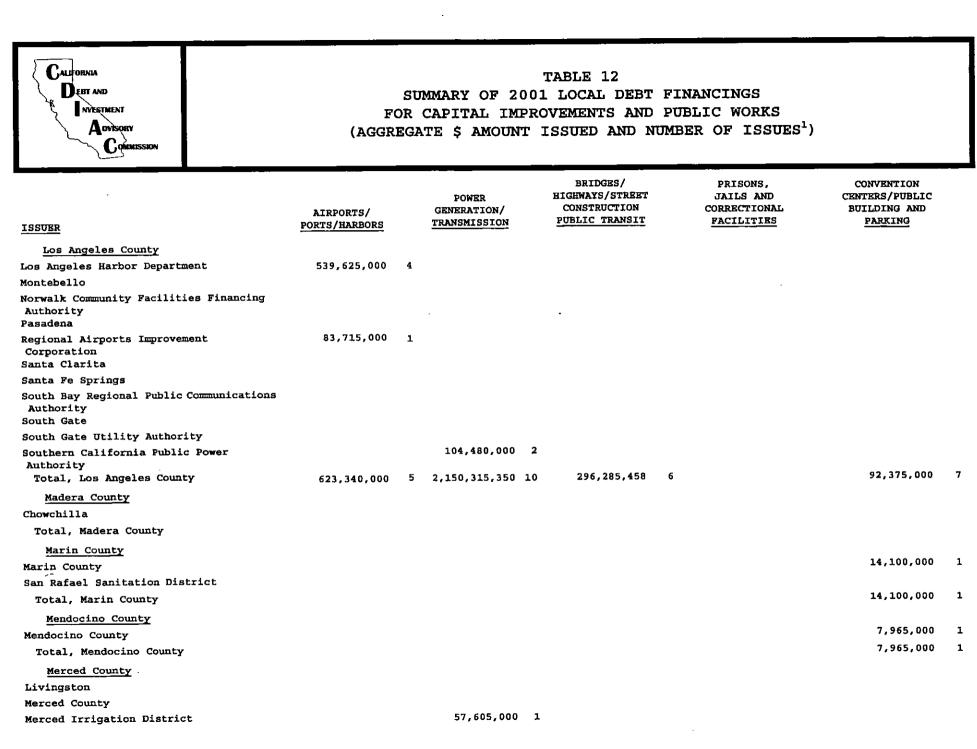
•

### TABLE 12 SUMMARY OF 2001 LOCAL DEBT FINANCINGS FOR CAPITAL IMPROVEMENTS AND PUBLIC WORKS (AGGREGATE \$ AMOUNT ISSUED AND NUMBER ISSUES<sup>1</sup>)

ISSUER	MULTIPLE CAPITAL IMPROVEMENTS AND PUBLIC WORKS		WASTEWATER COLLECTION/ TREATMENT/SOLID WASTE_RECOVERY		WATER SUPPLY STORAGE AND FLOOD CONTROL/ STORM DRAINAGE		RECREATION AND SPORTS FACILITIES PARRS/OPEN SPACE		ALL OTHER CAPITAL IMPROVEMENTS/ PUBLIC WORKS	
Contra Costa County										
Delta Diablo Sanitation District			10,505,000	1						
Hercules	9,810,000	1	20,000,000	-						
Pittsburg	10,260,000	2								
Richmond Joint Powers Financing Authority	• -	-			29,205,000	1				
San Ramon	13,970,000	1								
Total, Contra Costa	71,625,582	8	10,505,000	1	142,250,000	2				
El Dorado County	•									
Bl Dorado Irrigation District	15,000,000	1								
South Lake Tahoe Recreation Facilities Joint Powers Authority CFD No 2000-1							5,815,000	1		
South Tahoe Public Utility District					7,850,000	1				
Total, El Dorado	15,000,000	1			7,850,000	1	5,815,000	1		
Fresno County			•							
Clovis Public Financing Authority									19,755,000	1
Fresno CFD No 5	1,400,000	1								
Fresno Joint Powers Financing Authority							45,850,000	2		
Huron					986,000	1				
Reedley Public Financing Authority			1,950,000	1						
Selma Public Financing Authority										
Total, Fresno	1,400,000	1	1,950,000	1	986,000	1	45,850,000	2	19,755,000	1
Imperial County										
Imperial			7,875,000	1	11,195,000	1				
Total, Imperial			7,875,000	1	11,195,000	1				
Kern County										
Bakersfield	2,460,000	1			4,930,000	1				
Kern County			14,165,000	1	237,550	1				
McFarland			1,370,000	1						
West Kern Water District					17,820,000	1				
Total, Kern County	2,460,000	1	15,535,000	2	22,987,550	3				
			202							

CALIFORNIA DEBT AND INVESTMENT ADVISORY CONDISSION	FOF	SUMMARY OF 200 R CAPITAL IMP GATE \$ AMOUNT	ROVEMENTS AND		
ISSUER	AIRPORTS/ PORTS/HARBORS	POWER GENERATION/ TRANSMISSION	BRIDGES/ HIGHWAYS/STREET CONSTRUCTION PUBLIC TRANSIT	PRISONS, JAILS AND CORRECTIONAL FACILITIES	CONVENTION CENTERS/PUBLIC BUILDING AND <u>PARKING</u>
Kings County					
TTAD COMPT					
lanford					
emoore Financing Authority					
Total, Kings County					
Lassen County					
usanville		13,465,000	2.		
Total, Lassen County		13,465,000	2		
Los Angeles County					
Arcadia					8,000,000
Baldwin Park			215,458	2	
Beverly Hills Public Financing					10,680,000
Authority		54,745,000	1		
Burbank		34,/43,000	<b>-</b>		
alabasas CFD No 2001-1					
Carson					
Castaic Lake Water Agency					6,000,000
Duarte					52,760,000
El Monte					
El Monte Water Authority					
Industry					
Irwindale					11,500,000
Long Beach Bond Finance Authority					3,435,000
Los Angeles					
Los Angeles County CFD No 3 Los Angeles County Capital Asset Leasing Corp Los Angeles County Metropolitan			296,070,000	4	
Transportation Authority Los Angeles Department of Water and Power		1,991,090,350	7		

CALEFORNIA DEBT AND NVESTMENT ADVISORY COMMISSION	SUMM FOR CA (AGGREGA						
ISSUER	MULTIPLE CAPITAL IMPROVEMENTS AND PUBLIC WORKS		WASTEWATER COLLECTION/ TREATMENT/SOLID WASTE RECOVERY	WATER SUPPLY STORAGE AND FLOOD CONTROL/ STORM DRAINAGE	RECREATION AND SPORTS FACILITIES PARKS/OPEN SPACE	ALL OTHER CAPITAL IMPROVEMENTS/ PUBLIC WORKS	
Kings County							
Hanford	3,175,000	1					
Lemoore Financing Authority	6,600,000	1					
Total, Kings	9,775,000	2					
Lassen County							
Susanville						8,785,000	
Total, Lassen						8,785,000	
Los Angeles County							
Arcadia			•				
Baldwin Park	1,000,000	1					
Beverly Hills Public Financing Authority	7						
Burbank							
Calabasas CFD No 2001-1	28,645,000	1					
Carson	32,195,000	1					
Castaic Lake Water Agency				80,000,000	1		
Duarte							
El Monte							
El Monte Water Authority				5,380,000	1		
Industry	61,935,000	1					
Irwindale	8,820,000	1					
Long Beach Bond Finance Authority		_				00 040 000	
Los Angeles	211,595,000			4		86,640,000	
Los Angeles County CFD No 3	6,016,140	1				30,020,000	
Los Angeles County Capital Asset Leasin Corp Los Angeles County Metropolitan Transportation Authority	g					30,020,000	
Los Angeles Department of Water and Pow	er.			643,007,650	3		



CALEGRINA Debt and NVESTMENT Advisory Commission	FOR CA	PIJ	AL IMPROVEN	)CA IEN	12 L DEBT FINA TS AND PUBL ED AND NUMBI	IC	WORKS			
ISSUER	MULTIPLE CAPITAL IMPROVEMENTS AND PUBLIC WORKS		WASTEWATER COLLECTION/ TREATMENT/SOLID WASTE RECOVERY		WATER SUPPLY STORAGE AND FLOOD CONTROL/ STORM DRAINAGE		RECREATION AND SPORTS FACILITIES PARKS/OPEN SPACE		ALL OTHER CAPITAL IMPROVEMENTS/ PUBLIC WORKS	
Los Angeles County										
Los Angeles Harbor Department Montebello							8,750,000	1		
Norwalk Community Facilities Financin	g 12,795,000	1								
Authority										
Pasadena Regional Airports Improvement Corpora	21,210,000	1								
egional Alipoits implovement corport										
Santa Clarita		_					3,200,000	1		
Santa Fe Springs	2,315,000	1							0 540 000	
South Bay Regional Public Communicati Authority	ons								9,540,000	
South Gate	2,645,000	1								
South Gate Utility Authority	30,965,451	1								
Southern California Public Power Auth	ority									
Total, Los Angeles	420,136,591	13	308,600,000	4	728,387,650	5	11,950,000	2	126,200,000	
Madera County										
Chowchilla			268,325	1	1,114,558	1				
Total, Madera			268,325	1	1,114,558	1				
Marin County										
Marin County										
San Rafael Sanitation District			4,710,000	1						
Total, Marin			4,710,000	1						
Mendocino County										
Mendocino County										
Total, Mendocino										
Merced County										
Livingston			6,938,000	1						
Merced County									815,797	
Merced Irrigation District					9,780,000	1				

CALEFORNIA Debt and Nvestment Advisory Commession	FOR	UMMARY OF 20 CAPITAL IMP ATE \$ AMOUNT				
SSUER	AIRPORTS/ PORTS/HARBORS	POWER GENERATION/ TRANSMISSION	BRIDGES/ HIGHWAYS/STREET CONSTRUCTION PUBLIC TRANSIT	PRISONS, JAILS AND CORRECTIONAL FACILITIES	CONVENTION CENTERS/PUBLIC BUILLDING AND <u>PARKING</u>	
Merced County						
Total, Merced County		57,605,000	1			
<u>Mono County</u> Nune Lake Public Financing Authority Nune Lake Public Utility District Mono County Total, Mono County						
Monterey County					0.000.000	-
armel-By-The-Sea					9,900,000	1
arina					79,320,000	1
Conterey County Total, Monterey County					89,220,000	2
Napa County						
merican Canyon						
lapa						
Total, Napa County						
Nevada County						
Grass Valley						
Grass Valley Capital Improvements Authority Nevada County	21,385,000	L				
Total, Nevada County .		- 1				
Orange County	,,					
Fullerton School District CFD No 2001-1						
luntington Beach CFD No 1990-1						
Auntington Beach CFD No 2000-1						
Buntington Beach Public Financing Authority Irvine					31,095,000	1
Laguna Beach						



•

#### TABLE 12 SUMMARY OF 2001 LOCAL DEBT FINANCINGS FOR CAPITAL IMPROVEMENTS AND PUBLIC WORKS (AGGREGATE \$ AMOUNT ISSUED AND NUMBER ISSUES<sup>1</sup>)

ISSUER	MULTIPLE CAPITAL IMPROVEMENTS AND PUBLIC WORKS	WASTEWATER COLLECTION/ TREATMENT/SOLID WASTE RECOVERY		WATER SUPPLY STORAGE AND FLOOD CONTROL/ STORM DRAINAGE		RECREATION AND SPORTS FACILITIES PARKS/OPEN SPACE		ALL OTHER CAPITAL IMPROVEMENTS/ PUBLIC WORKS	
Merced County									
Total, Merced		6,938,000	1	9,780,000	1			815,797	2
Mono County									
June Lake Public Financing Authority				1,560,000	1				
June Lake Public Utility District				927,925	1				
Mono County		5,125,000	1						
Total, Mono		5,125,000	1	2,487,925	2				
Monterey County									
Carmel-By-The-Sea									
Marina	1,718,000	1							
Monterey County									
Total, Monterey	1,718,000	1							
Napa County									
American Canyon	6,935,000	1							
Napa				10,580,000	1				
Total, Napa	6,935,000	1		10,580,000	1				
Nevada County									
Grass Valley	4,371,000	2							
Grass Valley Capital Improvements	5,404,000	2							
Authority									
Nevada County									
Total, Nevada	9,775,000	4							
Orange County						0 775 000	1		
Fullerton School District CFD No 2001-1		-				9,725,000	1		
Huntington Beach CFD No 1990-1	2,155,000	1 ·							
Huntington Beach CFD No 2000-1	16,000,000	1							
Huntington Beach Public Financing Authority	31,360,000	1							
Irvine	141,470,000	6							
Laguna Beach						12,870,000	1		



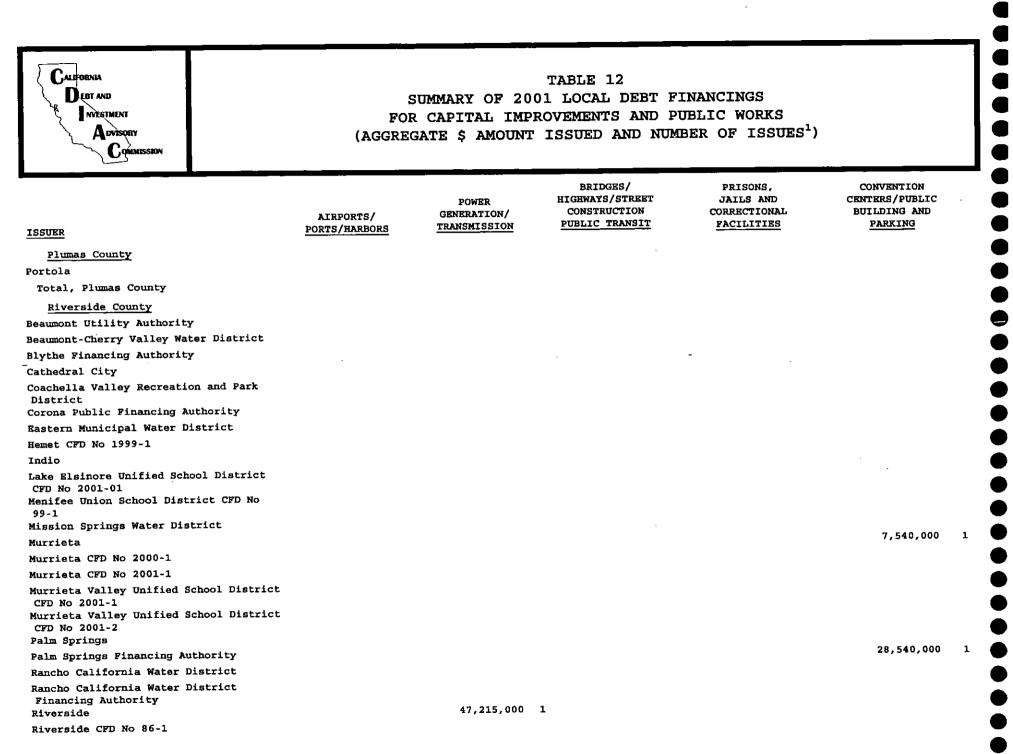
## TABLE 12 SUMMARY OF 2001 LOCAL DEBT FINANCINGS FOR CAPITAL IMPROVEMENTS AND PUBLIC WORKS (AGGREGATE \$ AMOUNT ISSUED AND NUMBER OF ISSUES<sup>1</sup>)

ISSUER	AIRPORTS/ PORTS/HARBORS	POWER GENERATION/ TRANSMISSION	BRIDGES/ HIGHWAYS/STREET CONSTRUCTION PUBLIC_TRANSIT		PRISONS, JAILS AND CORRECTIONAL FACILITIES	CONVENTION CENTERS/PUBLIC BUILDING AND <u>PARKING</u>	
Orange County							
Laguna Hills							
Mission Viejo Community Development Finance Authority						17,450,000	1
Newport Beach							
Newport Beach Special ID No 95-1							
Orange County			8,005,000	1			
Orange County CFD No 86-2			0,000,000	-			
Orange County Financing Authority							
Orange County Fire Authority			67,335,000	2			
Orange County Local Transportation Authority			• -				
Placentia			4,500,000	1			
Placentia Public Financing Authority							
South Orange County Public Financing							
Authority Trabuco Canyon Water District	A 1						
Trableo Canyon Water District							
Tustin Public Finance Authority							
Westminster							
Total, Orange County			79,840,000	4		48,545,000	2
Placer County							
Lincoln							
Lincoln Public Finance Authority							
Placer County							
Placer County CFD No 2001-1 Rocklin Stanford Ranch CFD No 3							
Roseville CFD No 1							
Roseville CrD No 1 Roseville Stoneridge West CFD No 1							
Tahoe City Public Utility District							

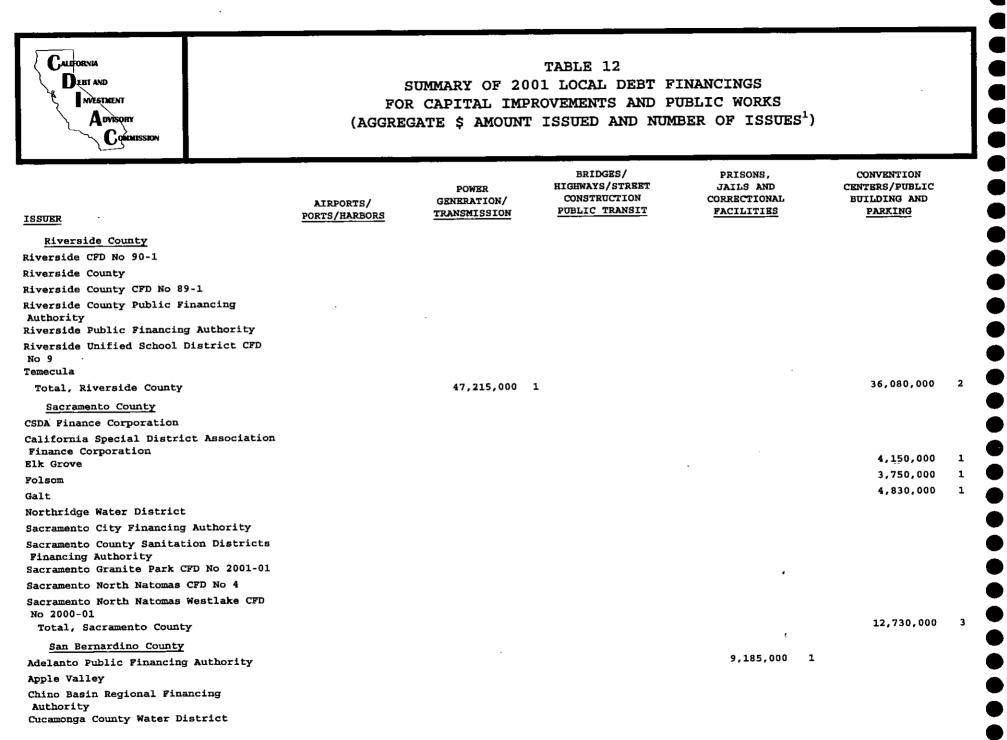
Caleornia Debt and Investment Advisory Commission	FOR CA	PIT	TABLE OF 2001 LOC TAL IMPROVEME \$ AMOUNT ISSU	AL DEBT FINA NTS AND PUBL	IC	WORKS		
ISSUER	MULTIPLE CAPITAL IMPROVEMENTS AND <u>PUBLIC WORKS</u>		WASTEWATER COLLECTION/ TREATMENT/SOLID WASTE RECOVERY	WATER SUPPLY STORAGE AND FLOOD CONTROL/ STORM DRAINAGE		RECREATION AND SPORTS FACILITIES PARKS/OPEN SPACE		ALL OTHER CAPITAL IMPROVEMENTS/ PUBLIC WORKS
Orange County						19,000,000	1	
Laguna Hills Mission Viejo Community Development Finance Authority Newport Beach				1,215,134	1			
Newport Beach Special ID No 95-1	15,495,000	1						
Orange County	10,785,000	1						
Orange County CFD No 86-2								
Orange County Financing Authority								10,330,000
Orange County Fire Authority								28,060,000
Orange County Local Transportation Authority Placentia				、 、				
Placentia Public Financing Authority	5,715,000	1						
South Orange County Public Financing Authority	10,785,000	1						
Trabuco Canyon Water District	1,320,000	1						
Tustin	2,245,000	1						
Tustin Public Finance Authority	2,245,000	1			·			
Westminster				2,220,000	1		-	
Total, Orange	239,575,000	16		3,435,134	2	41,595,000	3	38,390,000
Placer County								
Lincoln	15,550,000	1						
Lincoln Public Finance Authority	15,550,000	1						
Placer County								1,522,479
Placer County CFD No 2001-1	20,000,000	1						
Rocklin Stanford Ranch CFD No 3	5,185,000	1						
Roseville CFD No 1	16,000,000	1						
Roseville Stoneridge West CFD No 1	12,995,000	1						
Tahoe City Public Utility District	1,874,071	2						
Total, Placer	87,154,071	8						1,522,479

.

.



CLEGERIA TABLE 12 DEBT AND SUMMARY OF 2001 LOCAL DEBT FINANCINGS INVESTMENT FOR CAPITAL IMPROVEMENTS AND PUBLIC WORKS ADVISORY (AGGREGATE \$ AMOUNT ISSUED AND NUMBER ISSUES <sup>1</sup> )										
ISSUER	MULTIPLE CAPITAL IMPROVEMENTS AND PUBLIC WORKS		WASTEWATER COLLECTION/ TRRATMENT/SOLID WASTE RECOVERY		WATER SUPPLY STORAGE AND FLOOD CONTROL/ STORM DRAINAGE		RECREATION AND SPORTS FACILITIES PARES/OPEN SPACE		ALL OTHER CAPITAL IMPROVEMENTS/ PUBLIC WORKS	
Plumas County										
Portola									202,422	
Total, Plumas									202,422	
Riverside County										
Beaumont Utility Authority			9,790,000	1						
Beaumont-Cherry Valley Water District			· ·		1,400,000	1				
Blythe Financing Authority			1,275,000	1						
Cathedral City	3,085,000	1								
Coachella Valley Recreation and Park District							5,105,000 9,810,000	1		
Corona Public Financing Authority					134,090,000	3	3,810,000	-		
Bastern Municipal Water District	7,000,000	1			134,090,000	2				
Hemet CFD No 1999-1 Indio	-	1								
Lake Elsinore Unified School District CFD No 2001-01		1			,					
Menifee Union School District CFD No 99-1	1,366,000	1								
Mission Springs Water District			1,500,000	1						
Murrieta										
Murrieta CFD No 2000-1	15,785,000	1								
Murrieta CFD No 2001-1	18,360,000	1								
Murrieta Valley Unified School District CFD No 2001-1	1,482,500	1				_				
Murrieta Valley Unified School District CVD No 2001-2		-			1,277,171	1				
Palm Springs	2,345,000	T								
Palm Springs Financing Authority	A 201 961	•								
Rancho California Water District Rancho California Water District Financin Authority	4,381,261 g	4			66,280,000	1				
Riverside	10,198,078	1			20,000,000	1				
Riverside CFD No 86-1	18,350,000	2								





•

•

•

#### TABLE 12 SUMMARY OF 2001 LOCAL DEBT FINANCINGS FOR CAPITAL IMPROVEMENTS AND PUBLIC WORKS (AGGREGATE \$ AMOUNT ISSUED AND NUMBER ISSUES<sup>1</sup>)

ISSUER	MULTIPLE CAPITAL IMPROVEMENTS AND PUBLIC WORKS		WASTEWATER COLLECTION/ TREATMENT/SOLID WASTE RECOVERY		WATER SUPPLY STORAGE AND FLOOD CONTROL/ STORM DRAINAGE		RECREATION AND SPORTS FACILITIES PARKS/OPEN SPACE		ALL OTHER CAPITAL IMPROVEMENTS/ <u>PUBLIC WORKS</u>	
Riverside County										
Riverside CPD No 90-1	14,325,000	1								
Riverside County	66,280,000	4			3,620,000	1				
Riverside County CFD No 89-1	19,900,000	2			• -					
Riverside County Public Financing Authority	24,835,000	2								
Riverside Public Financing Authority	18,350,000	2								
Riverside Unified School District CFD No	9 1,394,000	1								
Temecula							6,465,000	1		
Total, Riverside	235,223,626	26	12,565,000	3	226,667,171	8	21,380,000	3		
Sacramento County										
CSDA Finance Corporation	9,390,000	1								
California Special District Association Finance Corporation Elk Grove									4,015,000	2
Folsom										
Galt										
Northridge Water District					16,075,000	1				
Sacramento City Financing Authority	206,780,000	1								
Sacramento County Sanitation Districts Financing Authority			124,010,000	1						
Sacramento Granite Park CFD No 2001-01					8,860,000	1				
Sacramento North Natomas CFD No 4					12,750,000	1				
Sacramento North Natomas Westlake CFD No 2000-01					11,890,000	1				
Total, Sacramento	216,170,000	2	124,010,000	1	49,575,000	4			4,015,000	2
San Bernardino County										
Adelanto Public Financing Authority										
Apple Valley	3,610,000	1								
Chino Basin Regional Financing Authority					56,965,000	1				
Cucamonga County Water District					129,540,000	2				

CALIFORNIA Debit and Investment Advisory Conchession	TABLE 12 SUMMARY OF 2001 LOCAL DEBT FINANCINGS FOR CAPITAL IMPROVEMENTS AND PUBLIC WORKS (AGGREGATE \$ AMOUNT ISSUED AND NUMBER OF ISSUES <sup>1</sup> )												
ISSUER	AIRPORTS/ PORTS/HARBORS	POWER GENERATION/ TRANSMISSION	BRIDGES/ HIGHWAYS/STREET CONSTRUCTION PUBLIC TRANSIT	PRISONS, JAILS AND CORRECTIONAL <u>FACILITIES</u>	CONVENTION CENTERS/PUBLIC BUILDING AND <u>PARKING</u>								
San Bernardino_County													
Sast Valley Water District													
lighland CFD No 2001-1													
lighland CFD No 90-1													
Ontario Redevelopment Financing Authority Kancho Cucamonga CFD No 2001-01													
Rancho Etiwanda Public Facilities CFD													
No 1													
Redlands CFD No 2001-1				94,920,000 1									
San Bernardino County			122 020 000	94,920,000 1									
San Bernardino County Transportation Authority San Bernardino Valley Municipal Water			132,020,000	2	3,000,000 1								
District Total, San Bernardino County			132,020,000	2 104,105,000 2	3,000,000 1								
San Diego County													
Thula Vista													
Chula Vista CFD No 99-1													
Chula Vista Public Financing Authority													
Encinitas Public Financing Authority													
Escondido CFD No 2000-01													
Escondido Joint Powers Financing Authority La Mesa					22,420,000 1								
Poway													
Poway Unified School District CFD No 10			16,045,000	2									
Ramona Municipal Water District													
San Diego County					55,360,000 2								
San Marcos CFD No 99-01													
San Marcos Public Facilities Authority			16,045,000		77,780,000 3								



•

### TABLE 12 SUMMARY OF 2001 LOCAL DEBT FINANCINGS FOR CAPITAL IMPROVEMENTS AND PUBLIC WORKS (AGGREGATE \$ AMOUNT ISSUED AND NUMBER ISSUES<sup>1</sup>)

ISSUER	MULTIPLE CAPITAL IMPROVEMENTS AND PUBLIC WORKS	WASTEWATER COLLECTION/ TREATMENT/SOLID WASTE RECOVERY	WATER SUPPLY STORAGE AND FLOOD CONTROL/ STORM DRAINAGE	P	RECREATION AND SPORTS FACILITIES ARKS/OPEN SPACE		ALL OTHER CAPITAL IMPROVEMENTS/ PUBLIC WORKS	
San Bernardino County								
East Valley Water District			12,000,000	1				
Highland CFD No 2001-1	6,655,000	1						
Highland CFD No 90-1	9,800,000	2						
Ontario Redevelopment Financing Authority	31,705,000	1						
Rancho Cucamonga CFD No 2001-01	15,175,000	2						
Rancho Etiwanda Public Facilities CFD No	1 14,140,000	1						
Redlands CFD No 2001-1	9,255,000	1						
San Bernardino County								
San Bernardino County Transportation Authority San Bernardino Valley Municipal Water District								
Total, San Bernardino	90,340,000	9	198,505,000	4				
San Diego County								
Chula Vista	30,150,000	2						
Chula Vista CFD No 99-1	19,000,000	1						
Chula Vista Public Financing Authority	30,150,000	2						
Encinitas Public Financing Authority					22,645,000	1		
Escondido CFD No 2000-01	3,085,000	1						
Escondido Joint Powers Financing Authorit	-y		6,300,000	1				
La Mesa			· ·				1,271,819	1
Poway			290,350	1				
Poway Unified School District CFD No 10								
Ramona Municipal Water District			9,163,234	1				
San Diego County								
San Marcos CFD No 99-01	15,590,000	7						
San Marcos Public Facilities Authority	69,645,000	3						
Total, San Diego	167,620,000	16	15,753,584	3	22,645,000	1	1,271,819	1

California Debt and Investment Advisory Commission	TABLE 12 SUMMARY OF 2001 LOCAL DEBT FINANCINGS FOR CAPITAL IMPROVEMENTS AND PUBLIC WORKS (AGGREGATE \$ AMOUNT ISSUED AND NUMBER OF ISSUES <sup>1</sup> )									
SSUER	AIRPORTS/ PORTS/HARBORS		POWER GENERATION/ TRANSMISSION	BRIDGES/ HIGHWAYS/STREET CONSTRUCTION PUBLIC TRANSIT	PRISONS, JAILS AND CORRECTIONAL FACILITIES	CONVENTION CENTERS/PUBLIC BUILDING AND <u>PARKING</u>				
San Francisco County										
an Francisco City & County						70,295,000	4			
an Francisco City & County Airport Commission an Francisco City & County Public Itilities Commission an Francisco City & County Redevelopment Agency CFD No 4	488,525,000	2								
an_Francisco_City_&_County_Redevelopment_										
Agency CFD No 6 an Francisco Uptown Parking Corporation	400 505 000	2				70,295,000	4			
Total, San Francisco County San Joaquin County	488,525,000	4								
San Joaquin County Welta Farms Reclamation District No 2042 CFD No 2001-1 Mathrop										
an Joaquin County										
tockton										
tockton CFD No 1						6,180,000	1			
tockton CFD No 2001-1						6,180,000	T			
Cracy CFD No 2000-1										
racy CFD No 98-1						6,180,000	1			
Total, San Joaquin County						•,,	_			
San Luis Obispo County										
M Paso De Robles San Luis Obispo Capital Improvement										
Board Total, San Luis Obispo County										
San Mateo County										
Belmont Joint Powers Financing										



ě e

•

•

•

### TABLE 12 SUMMARY OF 2001 LOCAL DEBT FINANCINGS FOR CAPITAL IMPROVEMENTS AND PUBLIC WORKS (AGGREGATE \$ AMOUNT ISSUED AND NUMBER ISSUES<sup>1</sup>)

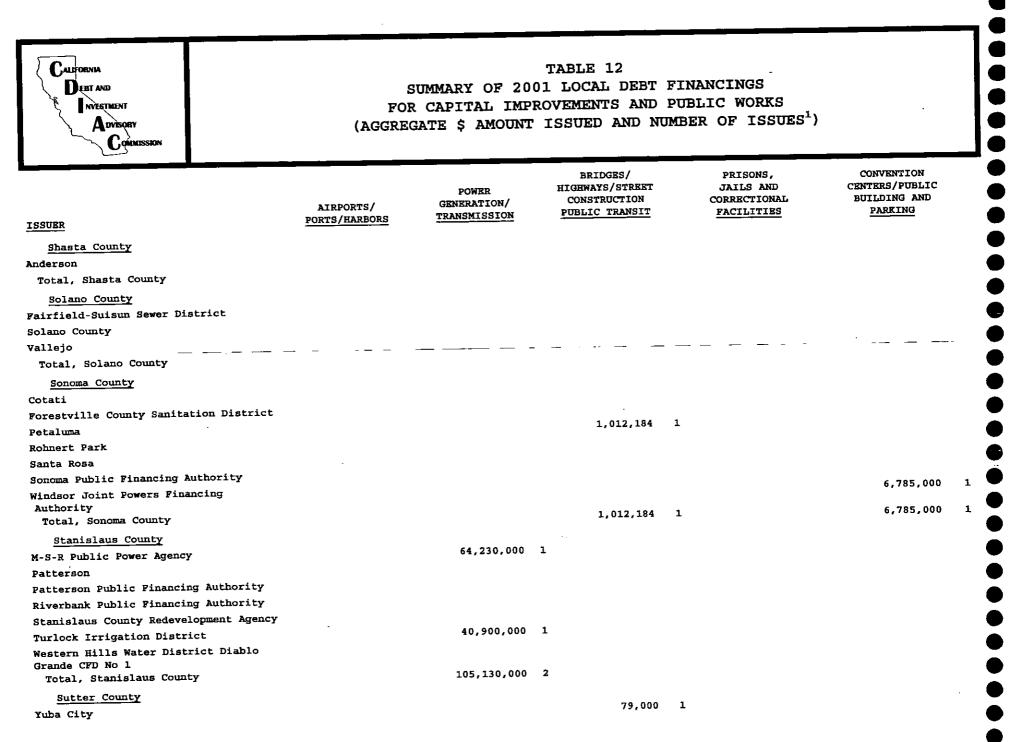
ISSUER	MULTIPLE CAPITAL IMPROVEMENTS AND PUBLIC WORKS		WASTEWATER COLLECTION/ TREATMENT/SOLID WASTE RECOVERY	WATER SUPPLY STORAGE AND FLOOD CONTROL/ STORM DRAINAGE		RECREATION AND SPORTS FACILITIES PARKS/OPEN SPACE	ALL OTHER CAPITAL IMPROVEMENTS/ PUBLIC WORKS	
San Francisco County								
San Francisco City & County	31,120,000	2						
San Francisco City & County Airport								
Commission								
San Francisco City & County Public Utilities Commission				140,000,000	1			
San Francisco City & County Redevelopment Agency CFD No 4	16,560,000	1						
San Francisco City & County Redevelopment Agency CFD No 6	54,000,000	1						
San Francisco Uptown Parking Corporation	19,000,000	1						
Total, San Francisco	120,680,000	5		140,000,000	1			
San Joaquin County								
Delta Farms Reclamation District No 2042 CFD No 2001-1	8,245,000	1						
Lathrop	14,785,000	1						
San Joaquin County							60,421	1
Stockton	1,989,000	1						
Stockton CFD No 1	3,220,000	1						
Stockton CFD No 2001-1								
Tracy CFD No 2000-1	6,710,000	1						
Tracy CFD No 98-1	29,000,000	1						
Total, San Joaquin	63,949,000	6					60,421	1
San Luis Obispo County								
El Paso De Robles	6,999,603	1						
San Luis Obispo Capital Improvement Board	1 12,415,000	1						
Total, San Luis Obispo	19,414,603	2						
San Mateo County								
Belmont Joint Powers Financing Authority			7,500,000	1				
Brisbane	14,425,000	2						
Brisbane Public Financing Authority	8,935,000	1						

Santa Cruz     County       Santa Cruz     4,415,000       Santa Cruz County Public Financing     4,415,000	ALEFORNIA Debt and Investment Advisory Commission	TABLE 12 SUMMARY OF 2001 LOCAL DEBT FINANCINGS FOR CAPITAL IMPROVEMENTS AND PUBLIC WORKS (AGGREGATE \$ AMOUNT ISSUED AND NUMBER OF ISSUES <sup>1</sup> )												
aly City     10, 600,000       till hras     5,045,000     1       an Kateo County Joint Powers Financing     5,045,000     1       ant Kateo County Joint Powers Financing     5,045,000     1       Santa County     5,045,000     1     11,559,000       Total, Santa Kateo County      5,045,000     1     11,559,000       Santa Barbara County      5,045,000     1     11,559,000       Santa Barbara County      5,045,000     1     11,559,000       Santa Barbara County       5,045,000     1     11,425,000       Santa Clara County        5,045,000     1       Santa Clara County        5,045,000     1       Sant Ose Financing Authority        5,045,000     1       Sant Ose Financing Authority			GENERATION/	HIGHWAYS/STREET CONSTRUCTION	JAILS AND CORRECTIONAL	CENTERS/PUBLIC BUILDING AND								
11 brae       10,600,000         edwood Shores CFD No 99-1       5,045,000 1         an Mateo County Joint Powers Financing       959,000         uthority       5,045,000 1         Santa Barbara County	Mateo County													
Santa Barbara County     5,045,000     1       An Mateo County Joint Fowers Financing Authority     959,000     959,000       Santa Barbara County	-						-							
an Matee County Joint Fowers Financing Authority coddide Total, San Matee County Joint Fowers Financing Santa Barbara County anta Barbara County Total, Santa Curty Santa Clara County Santa Crus Santa Crus County Public Financing					1	10,600,000	1							
959,000         959,000           Total, San Mateo County         11,559,000           Santa Barbara County         31,425,000           Santa Barbara County         31,425,000           Olvang         31,425,000           Santa Barbara County         31,425,000           Santa Clara County         31,425,000           Santa Clara County         31,425,000           Santa Clara County         31,425,000           Santa Clara County         10,720,000           an Jose         10,720,000           an Jose         12,200,000           an Jose Financing Authority         281,905,000           anta Clara County         200,000,000         1           Authority         15,000,000         1           Authority         18,710,000         1           Authority         31,470,000         1           Authority         158,455,000         1         212,200,000         1           Nunnyvale CPD No 1         371,470,000         371,470,000         371,470,000           Santa Cruz County         158,455,000         212,200,000         2         371,470,000           Santa Cruz County         158,455,000         212,200,000         2         371,470,000 <tr< td=""><td></td><td></td><td></td><td>5,045,000</td><td>1</td><td></td><td></td></tr<>				5,045,000	1									
boddide     959,000       Total, San Mateo County     11,559,000       Santa Barbara County     31,425,000       olvang     31,425,000       Total, Santa Barbara County     31,425,000       olvang     31,425,000       Total, Santa Barbara County     31,425,000       olvang     31,425,000       Santa Clara County     31,425,000       ountain View     31,425,000       alo Alto     9,135,000       an Jose     158,455,000       an Jose Sinancing Authority     281,905,000       anta Clara County     281,905,000       anta Clara County     11,500,000       anta Clara County     158,455,000     12,200,000       anta Clara County     158,455,000     1212,200,000     2       anta Cruz County     158,455,000     1212,200,000     2       anta Cruz County     158,455,000     212,200,000     2       Santa Cruz County </td <td>-</td> <td></td> <td></td> <td></td> <td></td> <td></td> <td></td>	-													
Total, San Mateo County	-						1							
anta Barbara County 31,425,000 olvang Total, Santa Barbara County 31,425,000 Santa Clara County ountain View alo Alto an Jose 158,455,000 1 an Jose CFD No 6 12,200,000 1 an Jose CFD No 6 12,200,000 1 and See Financing Authority 200,000,000 1 Authority aratoga 15,000,000 1 Authority 31,000 unnyvale CFD No 1 158,455,000 1 212,200,000 2 371,470,000 unnyvale Financing Authority 36,000,000 1 unnyvale Financing Authority 36,000,000 1 unnyvale CFD No 1 212,200,000 2 371,470,000 Santa Clara County 158,455,000 1 212,200,000 2 4,415,000		· ·	<b>.</b> .		ĩ ——	11,559,000	2							
anta Barbara County       31,425,000         iolvang       31,425,000         Santa Clara County       31,425,000         Santa Clara County       10,720,000         iolose       158,455,000       1         ian Jose CFD No 6       12,200,000       1         ian Jose CFD No 6       12,200,000       1         ian Jose CFD No 6       12,200,000       1         ian Jose CFD No 6       12,00,000       1         ian Jose CFD No 6       158,455,000       1         ian Jose CFD No 6       12,200,000       1         ianta Clara County       200,000,000       1         ianta Clara Valley Transportation       200,000,000       1         Authority       36,000,000       1       15,000,000         Sunnyvale       158,455,000       1       212,200,000       2       371,470,000         Sunnyvale Financing Authority       158,455,000       1       212,200,000       2       371,470,000         Santa Cruz County       158,455,000       1       212,200,000       2       371,470,000         Santa Cruz County       Santa Cruz County       Santa Cruz County       4,415,000       36,415,000	ta Barbara County													
olvang Total, Santa Barbara County Santa Clara Valley Transportation Authority Santa Clara Valley Transportation Sannyvale Santa Clara County Santa Cruz County S						31,425,000	1							
Total, Santa Barbara County       31,425,000         Santa Clara County       10,720,000         ountain View       9,135,000         alo Alto       9,135,000         an Jose       158,455,000       1         an Jose CFD No 6       12,200,000       1         an Jose Chancing Authority       281,905,000       281,905,000         anta Clara County       200,000,000       1         anta Clara Valley Transportation       200,000,000       1         Authority       15,000,000       1         anaratoga       15,000,000       1         Sunnyvale       15,000,000       1         Sunnyvale CFD No 1       36,000,000       1         Sunnyvale Financing Authority       36,000,000       371,470,000         Santa Cruz County       158,455,000       212,200,000       2       371,470,000         Santa Cruz County       158,455,000       212,200,000       2       371,470,000         Santa Cruz County       158,455,000       212,200,000       2       371,470,000         Santa Cruz County       158,455,000       4,415,000       34,415,000       34,415,000														
In View       10,720,000         alo Alto       9,135,000         an Jose       158,455,000       1         an Jose CFD No 6       12,200,000       1         an Jose Financing Authority       281,905,000       281,905,000         anta Clara County       200,000,000       1         anta Clara Valley Transportation       200,000,000       1         Authority       15,000,000       1         aratoga       15,000,000       1         Numyvale       15,000,000       1         Santa Clara County       158,455,000       1       212,200,000       2         Santa Cruz County       158,455,000       1       212,200,000       2       371,470,000	-					31,425,000	1							
Nountain View       10,720,000         salo Alto       9,135,000         ian Jose       158,455,000       1         ian Jose Financing Authority       281,905,000         santa Clara County       200,000,000       1         santa Clara County       200,000,000       1         santa Clara Valley Transportation       200,000,000       1         Authority       15,000,000       1         santa Clara Valley Transportation       200,000,000       1         Authority       36,000,000       1         santa Clara County       15,000,000       1         Sunnyvale       36,000,000       36,000,000         Santa Cruz County       158,455,000       1       212,200,000       2       371,470,000         Santa Cruz County Public Financing       4,415,000       3       3       3	ta Clara County													
ala Alto       9,135,000         ian Jose       158,455,000       1         ian Jose CFD No 6       12,200,000       1         ian Jose Financing Authority       281,905,000         santa Clara County       200,000,000       1         santa Clara Valley Transportation       200,000,000       1         Authority       10,000       1         Sanatoga       15,000,000       18,710,000         Sunnyvale       18,710,000       36,000,000         Sunnyvale CFD No 1       36,000,000       36,000,000         Sunnyvale CFD No 1       212,200,000       2         Sunnyvale Cruz County       158,455,000       1       212,200,000       2         Santa Cruz County       158,455,000       1       212,200,000       2       371,470,000         Santa Cruz County       Santa Cruz County Fublic Financing       4,415,000       3       3							1							
ian Jose CFD No 6       12,200,000       1         ian Jose Financing Authority       281,905,000         ianta Clara County       200,000,000       1         ianta Clara Valley Transportation       200,000,000       1         Authority       200,000,000       1         Sunnyvale       15,000,000       15,000,000         Sunnyvale       15,000,000       36,000,000         Sunnyvale CFD No 1       36,000,000       36,000,000         Sunnyvale Financing Authority       36,455,000       1212,200,000       2       371,470,000         Santa Cruz County       158,455,000       14,415,000       34,415,000						9,135,000	1							
an Jose Financing Authority (anta Clara County (anta Clara Valley Transportation Authority (aratoga (anta Cry County (aratoga (anta Cry County Public Financing (aratoga (arat	\$e	158,455,000 1												
an some Financing Authority anta Clara County anta Clara Valley Transportation 200,000,000 1 Authority aratoga Bunnyvale Bunnyvale CFD No 1 Bunnyvale Financing Authority Total, Santa Clara County 158,455,000 1 212,200,000 2 371,470,000 <u>Santa Cruz County</u> Banta Cruz Santa Cruz County Public Financing	se CFD No 6			12,200,000	1									
Image: Santa Clara Valley Transportation     200,000,000     1       Authority     15,000,000       Sunnyvale     18,710,000       Sunnyvale CFD No 1     36,000,000       Sunnyvale Financing Authority     36,000,000       Total, Santa Clara County     158,455,000     1       Santa Cruz County     158,455,000     1       Santa Cruz County     4,415,000	se Financing Authority					281,905,000	5							
Authority Saratoga Sunnyvale Sunnyvale CFD No 1 Sunnyvale Financing Authority Total, Santa Clara County 158,455,000 1 212,200,000 2 371,470,000 Santa Cruz County Santa Cruz County Santa Cruz County Public Financing					_									
Saratoga       15,000,000         Sunnyvale       18,710,000         Sunnyvale CFD No 1       36,000,000         Sunnyvale Financing Authority       36,000,000         Sunnyvale Financing Authority       158,455,000 1       212,200,000 2       371,470,000         Santa Cruz County       158,455,000 1       212,200,000 2       371,470,000         Santa Cruz County       158,455,000 1       4,415,000         Santa Cruz County Public Financing       4,415,000				200,000,000	1									
Sunnyvale       18,710,000         Sunnyvale CFD No 1       36,000,000         Sunnyvale Financing Authority       371,470,000         Total, Santa Clara County       158,455,000 1       212,200,000 2       371,470,000         Santa Cruz County       4,415,000         Santa Cruz County Fublic Financing       4,415,000	-					15,000,000	1							
Sunnyvale CFD No 1 Sunnyvale Financing Authority Total, Santa Clara County 158,455,000 1 212,200,000 2 371,470,000 <u>Santa Cruz County</u> Santa Cruz Santa Cruz County Fublic Financing	-						1							
Sunnyvale Financing Authority Total, Santa Clara County 158,455,000 1 212,200,000 2 371,470,000 <u>Santa Cruz County</u> Santa Cruz Santa Cruz County Fublic Financing							1							
Total, Santa Clara County       158,455,000 1       212,200,000 2       371,470,000         Santa Cruz County         anta Cruz       4,415,000         anta Cruz County Public Financing       4,415,000														
Santa Cruz County     4,415,000       Santa Cruz County Public Financing     4,415,000		158,455,000 1		212,200,000	2	371,470,000	10							
Santa Cruz County Public Financing				-										
Santa Cruz County Public Financing						4,415,000	1							
Authority Total, Santa Cruz County 4,415,000	Cruz County Public Financing rity													

.

CALE DENIA TABLE 12 DEBT AND SUMMARY OF 2001 LOCAL DEBT FINANCINGS INVESTMENT FOR CAPITAL IMPROVEMENTS AND PUBLIC WORKS ADVISORY (AGGREGATE \$ AMOUNT ISSUED AND NUMBER ISSUES <sup>1</sup> )										
ISSUER	MULTIPLE CAPITAL IMPROVEMENTS AND PUBLIC WORKS		WASTEWATER COLLECTION/ TREATMENT/SOLID WASTE RECOVERY		WATER SUPPLY STORAGE AND FLOOD CONTROL/ STORM DRAINAGE	RECREATION AND SPORTS FACILITIES PARKS/OPEN SPACE	ALL OTHER CAPITAL IMPROVEMENTS/ PUBLIC WORKS			
San Mateo County										
Daly City							1,184,477			
Millbrae										
Redwood Shores CFD No 99-1										
San Mateo County Joint Powers Financing Authority Woodside	32,890,000	1								
Total, San Mateo	56,250,000	4	7,500,000	1			1,184,477			
Santa Barbara_County										
Santa Barbara County										
Solvang					3,000,000	1				
Total, Santa Barbara					3,000,000	1				
Santa Clara County										
Mountain View										
Palo Alto										
San Jose	98,595,000	2								
San Jose CFD No 6										
San Jose Financing Authority	10,800,000	1					18,610,000			
Santa Clara County	•						3,609,250			
Santa Clara Valley Transportation Authority Saratoga						-				
Sunnyvale										
Sunnyvale CFD No 1										
Sunnyvale Financing Authority	32,115,000	1								
Total, Santa Clara	141,510,000	4					22,219,250			
Santa Cruz County										
Santa Cruz			7,500,000	1						
Santa Cruz County Public Financing Authority							11,900,000			
Total, Santa Cruz			7,500,000	1			11,900,000			

-



-	-	-
د	4	4



۲

•••••

# TABLE 12SUMMARY OF 2001 LOCAL DEBT FINANCINGSFOR CAPITAL IMPROVEMENTS AND PUBLIC WORKS(AGGREGATE \$ AMOUNT ISSUED AND NUMBER ISSUES<sup>1</sup>)

	MULTIPLE CAPITAL IMPROVEMENTS AND PUBLIC WORKS		WASTEWATER COLLECTION/ TREATMENT/SOLID WASTE RECOVERY		WATER SUPPLY STORAGE AND FLOOD CONTROL/ STORM DRAINAGE		RECREATION AND SPORTS FACILITIES PARES/OPEN SPACE		ALL OTHER CAPITAL IMPROVEMENTS/ PUBLIC WORKS
ISSUER									
Shasta County		-		-					
Anderson	2,076,000			1					
Total, Shasta	2,076,000	1	232,570	1					
Solano County									
Fairfield-Suisun Sewer District			21,370,000	1					
Solano County	21,285,000	1					16,350,000	1	
Vallejo	1,150,000	1			23,075,000	1		1	
Total, Solano	22,435,000	2	21,370,000	1	23,075,000	1	16,350,000	Т	
Sonoma County									
Cotati	5,875,000	1							
Forestville County Sanitation District			2,838,300	3		_			
Petaluma	3,194,000	1			10,165,000	1			
Rohnert Park	1,825,000	1							
Santa Rosa			41,970,000	2					
Sonoma Public Financing Authority					2,250,000	1			
Windsor Joint Powers Financing Authority									
Total, Sonoma	10,894,000	3	44,808,300	5	12,415,000	2			
Stanislaus County									
M-S-R Public Power Agency	0 000 000	-							
Patterson	2,735,000	1							
Patterson Public Financing Authority	651,000	1			•				
Riverbank Public Financing Authority	1,700,000	L			4,525,000	1			
Stanislaus County Redevelopment Agency					1,515,000	_			
Turlock Irrigation District									
Western Hills Water District Diablo Gran	de 21,000,000	1	•						
CFD No l Total, Stanislaus	26,086,000	4	k		4,525,000	1			
Sutter County Yuba City					5,000,000	1			

CALEFORNIA DEBT AND & INVERTMENT ADVISORY COMMISSION	TABLE 12 SUMMARY OF 2001 LOCAL DEBT FINANCINGS FOR CAPITAL IMPROVEMENTS AND PUBLIC WORKS (AGGREGATE \$ AMOUNT ISSUED AND NUMBER OF ISSUES <sup>1</sup> )										
ISSUER	AIRPORTS/ PORTS/HARBORS	POWER GENERATION/ TRANSMISSION	BRIDGES/ HIGHWAYS/STREET CONSTRUCTION <u>PUBLIC TRANSIT</u>	PRISONS, JAILS AND CORRECTIONAL FACILITIES	CONVENTION CENTERS/PUBLIC BUILDING AND <u>PARKING</u>						
Tulare County											
Fulare         Visalia         Total, Tulare County         Ventura County         Camarillo         Camrosa Water District         Oxnard Financing Authority         San Buenaventura         Ventura County         Total, Ventura County         Yolo County         West Sacramento CFD No 10         West Sacramento CFD No 11         West Sacramento CFD No 14         West Sacramento CFD No 8         Woodland         Woodland CFD No 1			·								
Woodland Finance Authority Total, Yolo County <u>Yuba County</u> Wheatland Total, Yuba County <u>Multiple County</u> ABAG Finance Authority For Nonprofit					4,310,000						
Corporations Alameda-Contra Costa Transit District California Statewide Communities	34,590,000	1									

CALEFORNIA Debt and Investment Advisory Commission	TABLE 12 SUMMARY OF 2001 LOCAL DEBT FINANCINGS FOR CAPITAL IMPROVEMENTS AND PUBLIC WORKS (AGGREGATE \$ AMOUNT ISSUED AND NUMBER ISSUES <sup>1</sup> )									
LSSUER	MULTIPLE CAPITAL IMPROVEMENTS AND PUBLIC WORKS		WASTEWATER COLLECTION/ TREATMENT/SOLID WASTE RECOVERY		WATER SUPPLY STORAGE AND FLOOD CONTROL/ STORM DRAINAGE		RECREATION AND SPORTS FACILITIES PARKS/OPEN SPACE	ALL OTHER CAPITAL IMPROVEMENTS PUBLIC WORKS		
Tulare County										
Tulare			20,000,000	1						
Tulare Visalia					637,000	1				
Total, Tulare			20,000,000	1	637,000	1				
Ventura County										
Camarillo	2,800,000	1								
Camrosa Water District			11,700,000	1						
Oxnard Financing Authority					12,410,000	1				
San Buenaventura	19,270,000	2								
Ventura County	75,975,000	1								
Total, Ventura	98,045,000	4	11,700,000	1	12,410,000	1				
Yolo County			•							
West Sacramento CFD No 10	8,360,000	1								
West Sacramento CFD No 11	1,700,000	1								
West Sacramento CFD No 14	3,860,000	1								
West Sacramento CFD No 8	15,500,000	1								
Woodland	12,399,000	1								
Woodland CFD No 1	7,045,000	1								
Woodland Finance Authority	12,795,000	1								
Total, Yolo	61,659,000	7								
Yuba County						-		• •		
Wheatland					1,981,030	1				
Total, Yuba					1,981,030	1				
Multiple County ABAG Finance Authority For Nonprofit	33,500,000	2								
Corporations Alameda-Contra Costa Transit District	23,800,000	1								
California Statewide Communities	22,850,000	2	25,000,000	1				3,000,00		



### TABLE 12 SUMMARY OF 2001 LOCAL DEBT FINANCINGS FOR CAPITAL IMPROVEMENTS AND PUBLIC WORKS (AGGREGATE \$ AMOUNT ISSUED AND NUMBER OF ISSUES<sup>1</sup>)

ISSUER	AIRPORTS/ PORTS/HARBORS		POWER GENERATION/ TRANSMISSION		BRIDGES/ HIGHWAYS/STREET CONSTRUCTION PUBLIC TRANSIT		PRISONS, JAILS AND CORRECTIONAL FACILITIES	CONVENTION CENTERS/PUBLIC BUILDING AND <u>PARKING</u>
Multiple County								
Development Authority							-	
East Bay Municipal Utility District								
Metropolitan Water District of Southern California								
Modesto Irrigation District			98,600,000	1				
Sacramento Municipal Utility District			378,610,000	4				
Sacramento-Yolo Port District	13,165,000	l						
San Francisco Bay Area Rapid Transit					168,650,000	1		
District Total, Multiple County	47,755,000	2	477,210,000	5	168,650,000	1		4,310,000

CALEORNIA Debt and NVESTMENT Advisory Commission	TABLE 12 SUMMARY OF 2001 LOCAL DEBT FINANCINGS FOR CAPITAL IMPROVEMENTS AND PUBLIC WORKS (AGGREGATE \$ AMOUNT ISSUED AND NUMBER ISSUES <sup>1</sup> )											
ISSUER	MULTIPLE CAPITAL IMPROVEMENTS AND PUBLIC WORKS	WASTEWATER COLLECTION/ TREATMENT/SOLID WASTE RECOVERY	WATER SUPPLY STORAGE AND FLOOD CONTROL/ STORM DRAINAGE	RECREATION AND SPORTS FACILITIES PARKS/OPEN SPACE	ALL OTHER CAPITAL IMPROVEMENTS/ PUBLIC WORKS							
Multiple County												
Development Authority East Bay Municipal Utility District			250,000,000	1								
Metropolitan Water District of Southern California Modesto Irrigation District			793,420,000	6								
Sacramento Municipal Utility District												
Sacramento-Yolo Port District												

ADVISORY		
----------	--	--

Issuer	Issued Amount (\$)	Refunded Amount(\$)	Type of Debt	Purpose of Debt
Alameda				
Fremont CFD No 1	30,000,000	0	Limited tax obligation	Multiple capital improvements, public works
Calaveras				
Calaveras County CFD No 2	7,220,000	0	Limited tax obligation	Multiple capital improvements, public works
Calaveras County Water District	7,135,000	7,135,000	Special assessment bond	Multiple capital improvements, public works
Contra Costa				
Antioch Area Public Facilities Financing Agency CFD No 1989–1	36,105,000	0	Limited tax obligation	K-12 school facility
Contra Costa County	6,280,582	6,280,582	Special assessment bond	Multiple capital improvements, public works
Contra Costa County CFD No 2001-1	7,220,000	0	Limited tax obligation	Street construction and improvement
fercules	9,810,000	9,810,000	Special assessment bond	Multiple capital improvements, public works
Pittsburg	10,260,000	0	Special assessment bond	Multiple capital improvements, public works
<u>Bl Dorado</u>				
South Lake Tahoe Recreation Facilities Joint Powers Authority CFD No 2000-1	5,815,000	0	Limited tax obligation	Recreation and sports facilities
South Tahoe Redevelopment Agency CFD No 2001- 1	6,870,000	0	Limited tax obligation	Redevelopment, multiple purposes
Fresno				
Fresno CFD No 5	1,400,000	0	Limited tax obligation	Multiple capital improvements, public works
Selma	3,561,899	2,250,000	Special assessment bond	Industrial development
Kern				
Bakersfield	2,460,000	0	Special assessment bond	Multiple capital improvements, public works
Kern County	237,550	0	Special assessment bond	Water supply, storage, distributi
RNR School Financing Authority CFD No 92-1	6,165,000	0	Limited tax obligation	K-12 school facility

CALIFORNIA DEBT AND INVESTMENT ADVISORY COMMISSION
Commission

.

------

Issuer	Issued Amount(\$)	Refunded Amount(\$)	Type of Debt	Purpose of Debt
Los Angeles				
Baldwin Park	215,458	0	Special assessment bond	Street construction and improvements
Calabasas CFD No 2001-1	28,645,000	28,645,000	Limited tax obligation	Multiple capital improvements, public works
Carson	32,195,000	0	Special assessment bond	Multiple capital improvements, public works
Keppel Union School District CFD No 91-1	3,935,000	3,759,585	Limited tax obligation	K-12 school facility
Los Angeles	10,305,000		Special assessment bond	Multiple capital improvements, public works
Los Angeles County CFD No 3	10,198,860		Limited tax obligation	K-12 school facility
Los Angeles County CFD No 3	6,016,140	0	Limited tax obligation	Multiple capital improvements, public works
Los Angeles County Metropolitan Transportation Authority	49,170,000	48,991,562	Special assessment bond	Public transit
Santa Fe Springs	2,315,000	0	Special assessment bond	Multiple capital improvements, public works
Marin			besegment bond	Other purpose
Tiburon	1,465,500	Ű	Special assessment bond	other purpose
<u>Mono</u> June Lake Public Utility District	927,925	0	Special assessment bond	Water supply, storage, distribution
June have rubite outility bistillet			-	
Monterey Marina	1,718,000	1,718,000	Special assessment bond	Multiple capital improvements, public works
Napa				
American Canyon	6,935,000	0	Special assessment bond	Multiple capital improvements, public works
Nevada				
Grass Valley	4,371,000	4,371,000	Special assessment bond	Multiple capital improvements, public works
Orange				
Capistrano Unified School District CFD No 90-2	23,050,000	0	Limited tax obligation	K-12 school facility
90-2 Fullerton School District CFD No 2000-1	1,195,000	0	Limited tax obligation	Other, multiple educational uses

0 1,881,470 0 0 10,785,000	Type of Limited t Limited t Limited t Special a Special a	Debt ax obligation ax obligation ax obligation ax obligation assessment bond assessment bond	Purpose of Debt K-12 school facility Parks, open space Multiple capital improvements, public works Multiple capital improvements, public works Multiple capital improvements, public works Flood control, storm drainage Multiple capital improvements,
0 1,881,470 0 0 10,785,000	Limited t Limited t Limited t Special a Special a	ax obligation ax obligation ax obligation assessment bond assessment bond	Parks, open space Multiple capital improvements, public works Multiple capital improvements, public works Multiple capital improvements, public works Flood control, storm drainage
0 1,881,470 0 0 10,785,000	Limited t Limited t Limited t Special a Special a	ax obligation ax obligation ax obligation assessment bond assessment bond	Parks, open space Multiple capital improvements, public works Multiple capital improvements, public works Multiple capital improvements, public works Flood control, storm drainage
1,881,470 0 0 10,785,000	Limited t Limited t Special a Special a	ax obligation cax obligation assessment bond assessment bond	Multiple capital improvements, public works Multiple capital improvements, public works Multiple capital improvements, public works Flood control, storm drainage
0 0 0 10,785,000	Limited t Special a Special a	cax obligation assessment bond assessment bond	public works Multiple capital improvements, public works Multiple capital improvements, public works Flood control, storm drainage
0 0 10,785,000	Special a Special a	assessment bond	Multiple capital improvements, public works Multiple capital improvements, public works Flood control, storm drainage
0 10,785,000	Special a	assessment bond	Multiple capital improvements, public works Flood control, storm drainage
10,785,000	-		
	Special a	assessment bond	Multiple capital improvements,
			public works
8,005,000	Limited t	tax obligation	Bridges and highways
1,320,000	Special a	assessment bond	Multiple capital improvements, public works
2,245,000	Special a	assessment bond	Multiple capital improvements, public works
0	Special a	assessment bond	Multiple capital improvements, public works
0	Limited (	tax obligation	Multiple capital improvements, public works
5,185,000	Limited (	tax obligation	Multiple capital improvements, public works
2,076,394	Limited	tax obligation	K-12 school facility
0	Limited	tax obligation	Multiple capital improvements, public works
0	Limited	tax obligation	Multiple capital improvements, public works
0	Special a	assessment bond	Multiple capital improvements, public works
	-		Multiple capital improvements, public works
	Special	assessment bond	Recreation and sports facilitie
	0	0 Special 5,105,000 Special	0 Special assessment bond 5,105,000 Special assessment bond 0 Limited tax obligation



	المراكر محمد ويواحدهم وغذان	
İssuer	Issued Amount(\$)	Refunded <u>Amount(\$) Type of Debt</u> <u>Purpose of Debt</u>
Riverside		
Indio	4,840,143	0 Special assessment bond Multiple capital improvements, public works
Lake Elsinore Unified School District CFD No 2001-01	5,048,356	0 Limited tax obligation $\overline{R}$ -12 school facility
No 2001-01 No 2001-01	2,946,644	0 Limited tax obligation Multiple capital improvements, public works
Menifee Union School District CFD No 99-1	564,000	0 Limited tax obligation K-12 school facility
Menifee Union School District CFD No 99-1	1,366,000	0 Limited tax obligation Multiple capital improvements, public works
Murrieta CFD No 2000-1	15,785,000	0 Limited tax obligation Multiple capital improvements, public works
Murrieta CFD No 2001-1	18,360,000	<pre>0 Limited tax obligation Multiple capital improvements, public works</pre>
Murrieta Valley Unified School District CFD No 2000–1	9,260,000	0 Limited tax obligation K-12 school facility
Murrieta Valley Unified School District CFD No 2001-1	1,482,500	0 Limited tax obligation K-12 school facility 0 Limited tax obligation Multiple capital improvements,
Murrieta Valley Unified School District CFD No 2001-1	1,482,500	public works
Murrieta Valley Unified School District CFD No 2001-2	1,517,829	
Murrieta Valley Unified School District CFD No 2001-2	1,277,171	• • • • • • •
Palm Springs	2,345,000	0 Special assessment bond Multiple capital improvements, public works
Rancho California Water District	4,381,261	0 Special assessment bond Multiple capital improvements, public works
Riverside	10,198,078	0 Special assessment bond Multiple capital improvements, public works
Riverside CFD No 86-1	18,350,000	18,350,000 Limited tax obligation Multiple capital improvements, public works
Riverside CFD No 90-1	14,325,000	14,325,000 Limited tax obligation Multiple capital improvements, public works
Riverside County	3,620,000	0 Special assessment bond Flood control, storm drainage
Riverside County	28,205,000	28,205,000 Special assessment bond Multiple capital improvements, public works
Riverside County CFD No 89-1	19,900,000	7,549,435 Limited tax obligation Multiple capital improvements, public works
Riverside Unified School District CFD No 9	5,826,000	0 Limited tax obligation K-12 school facility

.

CALEFORNIA Debt and NVESTMENT Advisory Commission	TABLE 13 SUMMARY OF 2001 PUBLIC DEBT FINANCINGS LAND-BASED ISSUES				
Issuer	Issued Amount(\$)	Refunded Amount(\$)	Type of Debt	Purpose of Debt	
Riverside Riverside Unified School District CFD No 9	1,394,000	0	Limited tax obligation	Multiple capital improvements, public works	
Sacramento			t-loa on -blicobion	K-12 school facility	
Elk Grove Unified School District CFD No 1	21,343,383		Limited tax obligation	Flood control, storm drainage	
Sacramento Granite Park CFD No 2001-01	8,860,000		-	Flood control, storm drainage	
Sacramento North Natomas CFD No 4	12,750,000		Limited tax obligation	Flood control, storm drainage	
Sacramento North Natomas Westlake CFD No 2000-01	11,890,000	U	Dimited tax obligation	riou control, storm drainings	
San Bernardino					
Etiwanda School District CFD No 7	13,675,000	0	Limited tax obligation	K-12 school facility	
Highland CFD No 2001-1	6,655,000	3,330,544	Limited tax obligation	Multiple capital improvements, public works	
Highland CFD No 90-1	9,800,000	9,800,000	Limited tax obligation	Multiple capital improvements, public works	
Rancho Cucamonga CFD No 2001-01	15,175,000	0	Limited tax obligation	Multiple capital improvements, public works	
Rancho Etiwanda Public Facilities CFD No 1	4,800,000	0	Limited tax obligation	K-12 school facility	
Rancho Btiwanda Public Facilities CFD No 1	14,140,000	0	Limited tax obligation	Multiple capital improvements,	
Redlands CFD No 2001-1	9,255,000	0	Limited tax obligation	public works Multiple capital improvements, public works	
San Diego					
Chula Vista	30,150,000	30,150,000	Special assessment bond	Multiple capital improvements, public works	
Chula Vista CFD No 99-1	19,000,000	o	Limited tax obligation	Multiple capital improvements, public works	
Rscondido CFD No 2000-01	3,085,000	0	Limited tax obligation	Multiple capital improvements, public works	
Poway	290,350	0	Special assessment bond	Water supply, storage, distribut	
Poway Unified School District CFD No 10	16,045,000	0	Limited tax obligation	Street construction and improvement	
San Marcos CFD No 99-01	15,590,000	٥	Limited tax obligation	Multiple capital improvements,	
				public works	



Issuer	Issued Amount(\$)	Refunded Amount(\$)	Type of Debt	Purpose of Debt
San Diego			•	
San Marcos Unified School District CFD No 2	3,830,000	3,830,000	Limited tax obligation	K-12 school facility
San Marcos Unified School District CFD No 3	2,700,000	0	Limited tax obligation	K-12 school facility
Solana Beach School District CFD No 2000-1	4,050,000	0	Limited tax obligation	K-12 school facility
San Francisco				
San Francisco City & County Redevelopment	16,560,000	0	Limited tax obligation	Multiple capital improvements, public works
Agency CFD No 4 San Francisco City & County Redevelopment Agency CFD No 6	54,000,000	0	Limited tax obligation	Multiple capital improvements, public works
San Joaquin				
Delta Farms Reclamation District No 2042 CFD	8,245,000	3,890,840	Limited tax obligation	Multiple capital improvements, public works
No 2001-1 Lathrop	14,785,000	14,785,000	Special assessment bond	Multiple capital improvements, public works
Manteca Unified School District CFD No 1989-1	14,995,866	0	Limited tax obligation	K-12 school facility
Manteca Unified School District CFD No 1989-2	24,180,000	0	Limited tax obligation	K-12 school facility
Stockton	1,989,000	1,989,000	Special assessment bond	Multiple capital improvements, public works
Stockton CFD No 1	3,220,000		Limited tax obligation	Multiple capital improvements, public works
Stockton CFD No 2001-1	6,180,000	6,029,494	Other type of debt	Parking
Tracy CFD No 2000-1	6,710,000	0	Limited tax obligation	Multiple capital improvements, public works
Tracy CFD No 98-1	29,000,000	0	Limited tax obligation	Multiple capital improvements, public works
San Mateo				
Brisbane	14,425,000	14,425,000	Special assessment bond	Multiple capital improvements, public works
Redwood Shores CFD No 99-1	5,045,000	o	Limited tax obligation	Street construction and improvements
Santa Clara				
Palo Alto	9,135,000		Special assessment bond	Parking
San Jose	27,595,000	0	Special assessment bond	Multiple capital improvements, public works

NVESTIGENT
CONDUSSION

Issuer	Issued Amount (\$)	Refunded Amount (\$)	Type of Debt	Purpose of Debt
Santa Clara	12,200,000	0	Limited tax obligation	Street construction and improvements
San Jose CFD No 6 Sunnyvale CFD No 1	36,000,000	13,358,161	Limited tax obligation	Parking
Shasta Anderson	2,076,000	0	Special assessment bond	Multiple capital improvements, public works
<u>Solano</u> Vallejo City Unified School District CFD No 2	19,305,000	8,478,369	Limited tax obligation	K-12 school facility
<u>Sonoma</u> Cotati	5,875,000	0	Special assessment bond	Multiple capital improvements, public works
Petaluma	3,194,000	2,943,120	Special assessment bond	Multiple capital improvements, public works
Petaluma	1,012,184	0	Special assessment bond	Street construction and improvement
Rohnert Park	1,825,000	1,825,000	Special assessment bond	Multiple capital improvements, public works
Stanislaus	2,641,013	0	Limited tax obligation	K-12 school facility
Empire Union School District CFD No 1987-1	2,735,000	-	Special assessment bond	Multiple capital improvements,
Patterson Western Hills Water District Diablo Grande CFD No 1	21,000,000	0	Limited tax obligation	public works Multiple capital improvements, public works
<u>Sutter</u> Yuba City	79,000	٥	Special assessment bond	Street construction and improvement
Yolo			) Limited tax obligation	K-12 school facility
Davis Joint Unified School District CFD No 1	4,943,630		) Limited tax obligation	K-12 school facility
Davis Joint Unified School District CFD No 2	14,500,000 8,360,000	-	) Limited tax obligation	Multiple capital improvements,
West Sacramento CFD No 10 West Sacramento CFD No 11	1,700,000		) Limited tax obligation	public works Multiple capital improvements, public works
				-

CALFORNIA Dert and Investment Advisoriy Commission		SUMMARY	TABLE 13 OF 2001 PUBLIC DEBT FINANCINGS LAND-BASED ISSUES
Issuer		Issued Amount(\$)	Refunded Amount(\$) Type of Debt Purpose of Debt
<u>Yolo</u> West Sacramento CFD No 14		3,860,000	303,882 Limited tax obligation Multiple capital improvements, public works
West Sacramento CFD No 8		15,500,000	0 Limited tax obligation Multiple capital improvements, public works
Woodland		12,399,000	12,399,000 Special assessment bond Multiple capital improvements, public works
Woodland CFD No 1		7,045,000	7,016,348 Limited tax obligation Multiple capital improvements, public works
TOTAL LAND-BASED ISSUES	129	1,434,197,452	359,606,173

•

.

.

.

California Debt and Investment Advisory Corimession	SUMMARY OF 2001	STUDENT LOA	LE 14 N CORPORATION DEB ND PURPOSE	T FINANCINGS
Issuer	Issued Amount (\$)	Refunded Amount (\$)	Type of Debt	Purpose of Debt
Access to Loans for Learning Student Loan	202,200,000	178,500,000	Conduit revenue bond	Student loans
Corporation Chela Financial Inc	42,500,000	0	Conduit revenue bond	Student loans
TOTAL STUDENT LOAN CORPORATION ISSUES	244,700,000	178,500,000		

### TABLE 152001 CALIFORNIA PUBLIC DEBT ISSUANCEBY TYPE AND REFUNDING \*

	4 6	Issued	% of	Refunded	% of Issues
	# of <u>Issues</u>	<u>Amount(\$)</u>	<u>Total</u>	<u>Amount(\$)</u>	Refunded
<u>STATE ISSUES</u>	<del></del>				
Bonds					
Conduit revenue bond	77	3,241,933,567	7.2	1,018,331,395	31.4
General obligation bond	62	3,193,980,000	7.1	593,980,000	18.6 55.7
Public enterprise revenue bond	11	679,740,000	1.4	361,706,881	79.8
Public lease revenue bond	5	204,540,000	.5 .1	163,140,000 0	,0
Revenue bond (Pool)	1 156	49,460,000 7, <b>369,653,567</b>	16.3	2,137,158,276	29.0
Subtotal Bonds	2	350,000,000	.8	2,127,120,210	.0
Commercial Paper	2	330,000,000	0		
Notes	2	4,300,000	.0	0	.0
Bond anticipation note Other note	1	4,720,000	.0	0	.0
Revenue anticipation note	2	5,700,000,000	12.6	0	.0
Subtotal Notes	5	5,709,020,000	12.6	0	.0
	163	13,428,673,567	29.6	2,137,158,276	15.9
TOTAL STATE ISSUES	103	13,420,073,307	29.0	2,107,100,270	
LOCAL ISSUES					
Bonds Conduit more band	279	3,862,517,046	8.5	866,892,881	22.4
Conduit revenue bond General obligation bond	187	3,813,414,039	8.4	734,084,017	19.3
Limited tax obligation bond**	95	932,007,665	2.1	159,130,028	17.1
Other bond	11	1,592,896,449	3.5	501,903,126	31.5
Public enterprise revenue bond	68	6,888,473,124	15.2	4,577,913,604	66.5
Public lease revenue bond	50	1,257,440,000	2.8	725,226,328	57.7
Revenue bond (Pool)	39	681,175,000	1.5	62,164,662	9.1
Sales tax revenue bond	10	838,280,000	1.9	356,495,100	42.5
Special assessment bond	61	511,504,787	1.1	209,941,651	41.0
Tax allocation bond	76	1,387,804,323	3.1	515,956,404	37.2
Subtotal Bonds	876	21,765,512,433	48.1	8,709,707,801	40.0
Certificates of Participation/Leases	235	3,442,484,889	7.6	1,043,505,433	30.3
Commercial Paper	3	420,156,000	.9	0	.0
Notes	0	37,315,000	.1	0	.0
Bond anticipation note	8 4	66,000,000	.1	ů	.0
Grant anticipation note	28	105,511,116	.2	11,937,000	11.3
Other note	4	29,100,000		0	.0
Revenue anticipation note Tax allocation note	5	16,365,000	.0	3,086,627	18.9
Tax and revenue anticipation note	679	5,692,635,000	12.6	0	.0
Tax anticipation note	1	73,000,000	.2	0	.0
Subtotal Notes	729	6,019,926,116	13.3	15,023,627	.2
Other Debt	1	6,180,000	.0	6,029,494	97.6
TOTAL LOCAL ISSUES	1,844	31,654,259,438	69.9	9,774,266,355	30.9
STUDENT LOAN CORP ISSUES					
Bonds					<b>50</b> A
Conduit revenue bond	5	244,700,000	.5	178,500,000	72.9
TOTAL STUDENT LOAN CORP ISSUES	5	244,700,000	.5	178,500,000	72.9
TOTAL CALIFORNIA PUBLIC DEBT ISSUES	2,012	45,297,522,736	100.0	12,089,924,631	26.7

\*Totals may include taxable debt issuances. \*\*Consists primarily of Mello-Roos issues. Totals may not add due to rounding.

## TABLE 162001 CALIFORNIA PUBLIC DEBT ISSUANCEBY PURPOSE AND REFUNDING\*

	# of <u>Issues</u>	Issued <u>Amount(\$)</u>	% of <u>Total</u>	Refunded <u>Amount(S)</u>	% of Issues <u>Refunded</u>
STATE ISSUES					
Capital Improvements and Public Works					
Multiple capital improvements, public	2	138,500,000	0.3	0	0.0
works Parks, open space	1	100,000,000	0.2	0	0.0
Ports, marinas	1	10,000,000	0.0	0	0.0
Prisons, jails, correctional facilities	8	169,240,000	0.4	149,370,000	88.3
Public building	3	1,865,000	0,0	835,000	44.8
Public transit	5	160,750,000	0.4	58,750,000	36.5
Recreation and sports facilities	1	37,000,000	0.1	3,290,000	8.9
Seismic safety, improvements, repairs	7	222,800,000	0.5	34,800,000	15.6
Solid waste recovery facilities	15	164,310,000	0.4	0	0.0
Water supply, storage, distribution	8	437,540,000	1.0	270,640,000	61.9
Subtotal Capital Improvements and Public Works	51	1,442,005,000	3.2	517,685,000	35.9
Commercial and Industrial Development					
Industrial development	2	4,365,000	0.0	0	0.0
Pollution control	3	33,225,000	0.1	13,995,000	42.1
Subtotal Commercial and Industrial Development	5	37,590,000	0.1	13,995,000	37.2
Education					
College, university facility	27	1,790,294,126	4.0	391,002,076	21.8
K-12 school facility	15	760,270,000	1.7	204,770,000	26.9
Other, multiple educational uses	4	603,400,000	1.3	55,026,068	9.1
Student Loans	1	45,000,000	0.1	5,000,000	11.1
Subtotal Education	47	3,198,964,126	7.1	655,798,144	20.5
Hospital and Health Care Facilities					
Health care facilities	- 8	469,810,000	1.0	0	0.0
Hospital	1	37,270,000	0.1	0	0.0
Other, multiple health care purposes	1	4,720,000	0.0	0	0.0 <b>0.0</b>
Subtotal Hospital and Health Care Facilities	10	511,800,000	1.1	0	0.0
Housing			• •	24 840 000	18.5
College, university housing	6	133,960,000	0.3	24,840,000 80,970,000	30.2
Multifamily housing	9	268,415,000	0.6	843,870,132	47.6
Single-family housing	27	1,773,614,441	3.9 <b>4.8</b>	949,680,132	43.6
Subtotal Housing	42	2,175,989,441	4.0	545,000,152	4510
Interim Financing	-	<b>5 5</b> 00 000 000	10.0	0	0.0
Cash flow, interim financing	2	5,700,000,000	12.6 0.8	0	0.0
Project, interim financing	4	354,300,000	13.4	0	0.0
Subtotal Interim Financing	б	6,054,300,000		U	
Other Purpose	2	8,025,000	0.0	0	0.0
TOTAL STATE ISSUES	163	13,428,673,567	29.6	2,137,158,276	15.9
LOCAL ISSUES					
Capital Improvements and Public Works					<b></b>
Airport	6	786,670,000	1.7	591,220,000	75.2
Bridges and highways	6	560,340,000	1.2	75,340,000	13.4

## TABLE 162001 CALIFORNIA PUBLIC DEBT ISSUANCEBY PURPOSE AND REFUNDING\*

•

	# of [ssues	Issued <u>Amount(\$)</u>	% of <u>Total</u>	Refunded <u>Amount(\$)</u>	% of Issues <u>Refunded</u>
LOCAL ISSUES (Continued)					
Convention center	6	396,660,000	0.9	371,381,942	93.6
Equipment	15	169,166,665	0.4	16,917,835	10.0
Flood control, storm drainage	9	79,002,134	0.2	637,000	· 0.8
Multiple capital improvements, public	163	2,535,191,473	5.6	727,523,355	28.7
works Other capital improvements, public	8	70,155,000	0.2	0	0.0
works Parking	8	132,709,000	0.3	32,846,940	24.8
Parks, open space	5	58,250,000	0.1	22,344,012	38.4
Ports, marinas	5	552,790,000	1.2	174,199,452	31.5
Power generation/transmission	21	2,850,940,350	6.3	2,427,110,830	85.1
Prisons, jails, correctional facilities -	2	104,105,000	0.2	103,125,245	99.1
Public building	35	540,023,324	1.2	158,489,703	29.3
Public transit	8	1,197,090,000	2.6	629,054,197	52.5
Recreation and sports facilities	8 .	107,335,000	0.2	35,813,253	33.4
Solid waste recovery facilities	4	51,790,000	0.1	0	0.0
Street construction and improvements	11	50,416,642	0.1	4,100,000	8.1
Wastewater collection, treatment	27	728,274,865	1.6	497,526,412	68.3
Water supply, storage, distribution	50	2,614,292,968	5.8	1,345,017,706	51.4
Subtotal Capital Improvements and Public Works	397	13,585,202,421	30.0	7,212,647,882	53.1
Commercial and Industrial Development Industrial development	15	49,881,899	0.1	8,545,000	17.1
Education					2.0
College, university facility	22	925,462,009	2.0	18,498,310	2.0
K-12 school facility	274	3,830,595,254	8.5	777,420,704	20.3
Other, multiple educational uses	42	354,401,908	0.8	88,751,725	25.0
Subtotal Education	338	5,110,459,171	11.3	884,670,739	17.3
Hospital and Health Care Facilities					
Health care facilities	27	1,094,694,409	2.4	78,381,016	7.2
Hospital	6	213,769,638	0.5	66,372,112	31.0
Other, multiple health care purposes	7	27,452,313	0.1	0	0.0
Subtotal Hospital and Health Care Facilities	40	1,335,916,360	2.9	144,753,128	10.8
Housing			0.0	0	0.0
College, university housing	1	20,250,000	3.3	421,179,000	28.3
Multifamily housing	201	1,486,783,256	2.7	211,152,322	17.3
Single-family housing Subtotal Housing	48 250	1,220,128,790 <b>2,727,162,046</b>	6.0	632,331,322	23.2
Interim Financing	(00	6 701 626 000	12.9	0	0.0
Cash flow, interim financing	682	5,781,635,000	12.8 0.3	0	0.0
Project, interim financing	15	147,191,000		0	0.0
Subtotal Interim Financing	697	5,928,826,000	13.1	Ŭ	0.0
Other			~ ~	211 125 501	54.7
Insurance and pension funds	4	386,141,449	0.9	211,125,591	13.8
Other purpose	15	925,040,500	2.0	127,520,000	12.0

### TABLE 16 2001 CALIFORNIA PUBLIC DEBT ISSUANCE BY PURPOSE AND REFUNDING\*

.

LOCAL ISSUES (Continued)	# of <u>Issues</u>	Issued <u>Amount(\$)</u>	% of <u>Total</u>	Refunded <u>Amount(\$)</u>	% of Issues <u>Refunded</u>
LOCAL ISSUES (Communica)			• •	000 (16 60)	25.0
Subtotal Other	19	1,311,181,949	2.9	338,645,591	25.8
Redevelopment, Multiple Purposes	88	1,575,519,323	3.5	552,672,693	35.1
TOTAL LOCAL ISSUES	1,844	31,624,149,169	69.8	9,774,266,355	30.9
STUDENT LOAN CORP ISSUES			÷		
Education					
Student loans	5	244,700,000	0.5	178,500,000	72.9
TOTAL STUDENT LOAN CORP ISSUES	5	244,700,000	0.5	178,500,000	72.9
TOTAL CALIFORNIA PUBLIC DEBT ISSUES	2,012	45,297,522,736	100.0	12,089,924,631	26.7

\*Totals may include taxable debt issuances. Totals may not add due to rounding.

## TABLE 172001 CALIFORNIA PUBLIC DEBT ISSUANCEBY COUNTY OF ORIGIN AND REFUNDING\*

		# of <u>Issues</u>	Issued <u>Amount(\$)</u>	% of <u>Total</u>	Refunded <u>Amount(\$)</u>	% of Issues <u>Refunded</u>
<u>STAT</u>	TE ISSUERS					
	State of California	163	13,428,673,567	29.6	2,137,158,276	15.9
SUBT	TOTAL STATE ISSUERS	163	13,428,673,567	29.6	2,137,158,276	15.9
LOC	AL ISSUERS					
01	Alameda	56	2,268,146,353	5.0	824,077,324	36.3
03	Amador	2	6,325,000	0.0	0.0	0
04	Butte	11	108,417,670	0.2	27,593,424	25.5
05	Calaveras	9	30,047,500	0.1	7,135,000	23.7
06	Colusa	7	12,630,710	0.0	0.0	0
07	Contra Costa	53	925,512,591	2.0	341,214,997	36.9
08	Del Norte	2	10,480,000	0.0	0.0	0
09	El Dorado	24	114,272,258	0.3	17,707,721	15.5
10	Fresno	48	565,926,051	1.2	48,529,204	8.6
11	Glenn	5	6,020,000	0.0	0.0	0
12	Humboldt	12	24,854,952	0.1	0.0	0
13	Imperial	20	181,284,780	0.4	25,894,297	14.3
14	Inyo	7	5,755,000	0.0	0.0	0
15	Kern	39	290,320,527	0.6	65,461,299	22.5
16	Kings	17	49,530,000	0.1	22,310,000	45.0
17	Lake	12	28,585,000	0.1	6,064,480	21.2
18	Lassen	5	24,700,000	0.1	0.0	0
19	Los Angeles	242	8,764,547,669	19.3	3,961,741,455	45.2
20	Madera	15	31,509,423	0.1	0.0	0
21	Marin	25	137,919,924	0.3	4,710,000	3.4
22	Mariposa	1	4,500,000	0.0	0.0	0
23	Mendocino	19	62,269,347	0.1	7,965,000	12.8
24	Merced	24	128,493,797	0.3	59,891,313	46.6
26	Mono	7	14,997,773	0.0	600,000	4.0
27	Monterey	32	175,746,030	0.4	4,893,000	2.8
28	Napa	12	60,190,000	0.1	10,580,000	17.6
29	Nevada	21	60,625,000	0.1	25,756,000	42.5
30	Orange	77	959,773,688	2.1	275,694,162	28.7
31	Placer	25	165,178,431	0.4	8,922,742	5.4
32	Plumas	3	6,347,422	0.0	0.0	0
33	Riverside	111	1,604,838,947	3.5	385,699,296	24.0
34	Sacramento	72	2,074,627,313	4.6	351,485,118	16.9
35	San Benito	2	6,500,000	0.0	0.0	0
36	San Bernardino	74	1,291,242,444	2.9	402,247,132	31.2
55			·			

341

### **TABLE 17** 2001 CALIFORNIA PUBLIC DEBT ISSUANCE BY COUNTY OF ORIGIN AND REFUNDING\*

		# of <u>Issues</u>	Issued <u>Amount(\$)</u>	% of <u>Total</u>	Refunded <u>Amount(\$)</u>	% of Issues <u>Refunded</u>
<u>LOC</u> /	AL ISSUERS (Continued)					11.3
37	San Diego	106	2,212,654,215	4.9	251,032,388	54.6
38	San Francisco	22	1,081,222,500	2.4	589,985,000	
39	San Joaquin	34	235,815,287	0.5	41,694,334	17.7
40	San Luis Obi <b>s</b> po	. 9	58,393,323	0.1	14,210,000	24.3
41	San Mateo	43	411,516,996	0.9	50,364,419	12.2
42	Santa Barbara	21	169,885,000	0.4	3,261,650	1.9
43	Santa Clara	88	1,627,893,185	3.6	348,167,047	21.4
44	Santa Cruz	12	131,533,480	0.3	0.0	0
45	Shasta	22	69,528,570	0.2	18,500,000	26.6
46	Sierra	1	920,000	0.0	0.0	0
47	Siskiyou	2	6,515,000	0.0	0.0	0
48	Solano	24	257,749,994	0.6	75,763,617	29.4
49	Sonoma	59	266,213,052	0.6	57,398,411	21.6
50	Stanislaus	21	228,362,217	0.5	88,094,925	38.6
51	Sutter	3	11,379,000	0.0	0.0	0
52	Tehama	12	12,465,907	0.0	2,791,995	22.4
53	Trinity	4	4,410,000	0.0	0.0	0
54	Tulare	29	118,469,028	0.3	9,082,474	7.7
55	Tuolumne	9	11,530,000	0.0	0.0	0
56	Ventura	35	374,874,370	0.8	60,502,265	16.1
57	Yolo	19	125,834,630	0.3	19,719,230	15.7
58	Yuba	6	26,316,030	0.1	335,000	1.3
М	Multiple	1 <b>72</b>	3,978,551,785	8.8	1,257,190,636	31.6
SUB'	TOTAL LOCAL ISSUERS	1,844	31,624,149,169	69 <b>.8</b>	9,774,266,355	30.9
<u>stu</u>	DENT LOAN CORP ISSUERS					
	Statewide NPC	5	244,700,000	0.5	178,500,000	72.9
SUB	TOTAL STUDENT LOAN CORP ISSUERS	5	244,700,000	0.5	178,500,000	72.9
тот	AL CALIFORNIA PUBLIC DEBT ISSUES	2,012	45,297,522,736	100.0	12,089,924,631	26.7

,

\*Totals may include taxable debt issuances. Source: California Debt and Investment Advisory Commission

### REFERENCE NOTES

- 1. Totals include long-term debt, short-term debt, taxable debt, and debt issued to refund existing indebtedness. Amounts are reported to the California Debt and Investment Advisory Commission under Section 8855(g) of the Government Code. Figures may not add due to rounding. All percentage comparisons in the report are based on the actual figures, not the rounded versions thereof.
- 2. The type of issuer was determined through a review of the official statement for the financing, publications made available by the State Controller's office, and/or other sources.
- 3. Total debt issuance for 2001 was \$45,297,522,736. This is the figure used to calculate percentages of total debt issuance. Amounts are rounded, and therefore may not add to the total due to rounding.
- 4. Includes the Los Angeles Department of Water and Power, airport commissions, parking authorities, TRANs pools, as well as certain assessment and improvement districts.
- 5. Includes districts created under the provisions of the Mello-Roos Community Facilities District Act of 1982, as amended.
- 6. Refunding amounts are taken from reports filed with the California Debt and Investment Advisory Commission, official statements for issues, and other available information.

### ABBREVIATIONS

ABAG AD Admin Apts Assoc Ave Bch Bd Bldg Bus CCD CCCFA CDB CFD CLD Co Corp CSCDA CSCRPA CSD CSCRPA CSD CSU Ct/Ctr Cty CVSFA Dist Dr E Ed Ed ES/ESD FA Fac FGIC	Association of Bay Area Governments Assessment District Administration Apartments Association/Associates Avenue Beach Board Building Business Community College District California Community College Financing Authority Community Development Bank Community Development Bank Community Facilities District Community Lending Division County/Company Corporation California Statewide Communities Development Authority California Statewide Communities Development Authority California Statewide Communities Development Authority California State University Court/Center City Central Valley Schools Financing Authority District Drive East Education Elementary School/District Financing Authority Facilities Financial Guaranty Insurance Company	HS/HSD Hwy IA ID/Imp Inc Indus Ins Intl IRD Jr LA LACS LID MBIA Mort N No Natl PFA/PFFA Pk PUD Rec Red/Redev Reg Rehab RCOSFA Rd RDA ReAD S SBSFA SCLE SD/USD/UnSD SDALG Ser/Sr Sq St Sub TRAN UC/Univ	High School/District Highway Improvement Area Improvement District/Improvement Incorporated Industrial Insurance International Irrigation District Junior Los Angeles County Schools Local Improvement District Municipal Bond Investors Assurance Corporation Mortgage North Number National Public Financing Authority/Facilities Financing Authority Park/Parkway Point Public District Recreation Reduction/Redevelopment Regional Rehabilitation Riverside County Schools Financing Authority Road Redevelopment Agency Re-Assessment District South Santa Barbara Schools Financing Authority South Coast Local Education Agencies School District/Union School District/Unified School District Santa Barbara Schools Financing Authority South Coast Local Education Agencies School District/Union School District/Unified School District Santa Barbara Actional School District/Unified School District Santa Diego Area Local Government Series/Senior Square Street Subordinate Tax and Revenue Anticipation Notes University of California/University
			Street
	- · · · · · · · · · · · · · · · · · · ·		
		• • • • • • •	University of California/University
Fin	Finance	UnESD/UnHSD	Union Elementary School/Union High School District
FNMA	Federal National Mortgage Association	Vly W	Valley West
FSA	Financial Security Assurance	WD/WA	West Water District/Agency
	Full Service Bank	Wtr	Water
FSB			
GNMA	Government National Mortgage Association		

California Debt and Investment Advisory Commission 915 Capitol Mall, Room 400 P.O. Box 942809 Sacramento, CA 94209-0001 (916) 653-3269

۵