



CALIFORNIA DEBT AND INVESTMENT ADVISORY COMMISSION I CDIAC NO. 16.15



RESULTS OF THE 2016 PRIMARY ELECTION

BOND AND TAX MEASURES APPEARING ON THE 2016 PRIMARY BALLOTS JUNE 7, 2016

CALIFORNIA DEBT AND INVESTMENT ADVISORY COMMISSION
CALIFORNIA STATE TREASURER, JOHN CHANG, CHAIR
O c t o b e r 2 0 1 6 | C D | A C # 1 6 . 1 5



CALIFORNIA DEBT AND INVESTMENT ADVISORY COMMISSION

The California Debt and Investment Advisory Commission (CDIAC) provides information, education, and technical assistance on debt issuance and public fund investments to local public agencies and other public finance professionals. CDIAC was created to serve as the state's clearinghouse for public debt issuance information and to assist state and local agencies with the monitoring, issuance, and management of public debt.

COMMISSION MEMBERS

JOHN CHIANG
California State Treasurer and Chairman

EDMOND G. BROWN JR. Governor

BETTY T. YEE State Controller

CAROL LIU State Senator

MATTHEW M. DABABNEH State Assembly Member


DAVID BAUM Finance Director City of San Leandro

JOSÉ CISNEROS Treasurer and Tax Collector City and County of San Francisco

EXECUTIVE DIRECTOR MARK B. CAMPBELL

Additional information concerning this report or CDIAC programs may be obtained by contacting CDIAC directly via phone (916) 653-3269, fax (916) 654-7440, e-mail (cdiac@treasurer.ca.gov) or by visiting CDIAC's website: www.treasurer.ca.gov/cdiac.

All rights reserved. No part of the *Bond and Tax Measures Appearing on the 2016 Primary Ballots:* Results of the 2016 Primary Election may be reproduced without written credit given to CDIAC. Permission to reprint with written credit given to CDIAC is hereby granted.




CONTENTS

INTRODU	ICTION	1
JUNE 20	16 PRIMARY ELECTION RESULTS	3
Sur	nmary	3
Ge	neral Obligation Bond Measures	4
Tax	Measures	5
Res	sults by Region	6
COMPAR	ISON OF THE 2014 AND 2016 PRIMARY ELECTIONS	7
Summar	ý	9
FIGURES		
Figure 1	Measure Type and Threshold	1
Figure 2	Summary of Results for Fiscal Measures by Type, Primary Election, June 7, 2016	3
Figure 3	GO Bond Measures by Number and Volume, Results of the Primary Election, June 7, 2016	4
Figure 4	GO Bond Measures by Purpose, Results of Primary Election, June 7, 2016	4
Figure 5	Tax Measures, Results of the Primary Election, June 7, 2016	5
Figure 6	Tax Measures by Purpose, Results of the Primary Election, June 7, 2016	5
Figure 7	Counties Included in Region	6
Figure 8	Local Election Results by Region, 2016 Primary Election	6
Figure 9	Election Results by Vote Requirement, 2014 and 2016 Primary Elections	8

Figure 10	Election Results by Type of Measure, 2014 and 2016 Primary Elections	8
Figure 11	Local Election Results by Region, 2014 and 2016 Primary Elections	9
Figure 12	Election Results by Purpose, 2014 and 2016 Primary Elections	9
APPENDICE	ES CONTRACTOR OF THE PROPERTY	
Appendix A	Summary of Local Government Bond and Tax Measures, by County, Primary Election, June 7, 2016	11
Appendix B		24
Appendix C	Summary of Local Government Bond and Tax Measures, by Type of Tax, Primary Election, June 7, 2016	37
Appendix D	Summary of Local Government Bond and Tax Measures, by Purpose, Primary Election, June 7, 2016	50

ACKNOWLEDGEMENT

Abigail Lim and Nova Edwards of the Research and Policy Analysis Unit compiled the data and prepared the analysis. Angelica Hernandez reviewed and edited the report.




INTRODUCTION

Constitutional and statutory provisions require voters to authorize general obligation (GO) bonds issued by state and local governments. For bonds issued by the state, the authorization must be made through a statewide election. Local bonds must be approved by voters within the jurisdiction authorizing the bond. The state and local governments must also seek voter approval for levies of certain revenue exactions and taxes. For both state and local measures, the voter approval threshold depends on the type and purpose of the bond or tax (see Figure 1).

After each statewide election, the California Debt and Investment Advisory Commission (CDIAC) publishes a statistical summary and review of bond and tax measures appearing on state and local ballots. This report, the 30th in the series, summarizes the results of bond and tax measures on the June 7, 2016 Primary Election ballot. This report also contains appendices which summarize the measures by county, region, type of tax and purpose.

FIGURE 1
MEASURE TYPE AND THRESHOLD

BALLOT MEASURE	REQUIREMENT FOR PASSAGE
Local GO- Education (Prop. 39 limits)	55 percent
Local GO- Education (without Prop. 39 limits)	Two-thirds
Local GO- Non-Education	Two-thirds
Local Special Tax	Two-thirds
Local General Tax	Majority
State Bond and Tax	Majority



JUNE 2016 PRIMARY ELECTION RESULTS

SUMMARY

- Total measures Voters considered 89 local fiscal measures. One local measure contained a special tax and GO bond combination. (Figure 2).
- Approved measures –Voters approved 70 (77.8 percent) of the measures: 46 local GO bond measures, 14 special tax measures and 10 general tax measures.
- Passage rates GO bond measures received the greatest support from voters with a 90.2 percent approval rate. (Figure 2).

FIGURE 2 SUMMARY OF RESULTS FOR FISCAL MEASURES BY TYPE* PRIMARY ELECTION, JUNE 7, 2016

,	,			
RESULT	GENERAL TAX	GO BONDS	SPECIAL TAX	TOTAL
Fail	3	5	12	20
Pass	10	46	14	70
TOTAL	13	51	26	90
APPROVAL RATE	76.9%	90.2%	53.89%	77.8%

^{*}Includes a local measure that is a special tax and GO bond combination.

GENERAL OBLIGATION BOND MEASURES

- Strong support for GO bond measures
 Voters approved 90 percent of these measures.
- Volume of approved measures Voters approved approximately \$3.5 billion in GO bond measures.
- K-12 educational focus 82.0 percent of the GO bond measures were for K-12 education (Figure 4).
- Strong support for K-12 educational GO bonds – Voters approved 90.2 percent (approximately \$2.7 billion) of K-12 education GO bond measures.

 Strong support for community college GO bonds – Voters approved 83.3 percent (approximately \$2.8 billion) on community college GO bond measures.

FIGURE 3

GO BOND MEASURES BY NUMBER AND AUTHORIZED VOLUME (IN MILLIONS)* RESULTS OF THE PRIMARY ELECTION JUNE 7, 2016

RESULT	NUMBER	VOLUME	PERCENT OF GO BOND MEASURES (BY NUMBER)
Fail	5	\$498	10.0%
Pass	45	\$3,541	90.0%
TOTAL	50	\$4,039	100.0%

^{*}Includes a local measure that is a special tax and GO bond combination.

FIGURE 4
GO BOND MEASURES BY PURPOSE*
RESULTS OF THE PRIMARY ELECTION, JUNE 7, 2016

	, , -			
	TOTA	L PROPOSED	PA	SSED
	М	MEASURES		SURES
PURPOSE	NUMBER	PERCENT OF MEASURES	NUMBER	PASSAGE RATE
College, University Facility	6	12.0%	5	83.3%
Fire, Police Protection/Emergency Medical	1	2.0%	1	100.0%
Flood Control, Storm Drainage	1	2.0%	1	100.0%
K-12 School Facility	41	82.0%	37	90.2%
Other Purpose	1	2.0%	1	100.0%
TOTAL	50	100.00%	45	90.0%

^{*}Includes a local measure that is a special tax and GO bond combination.

TAX MEASURES

- Support for tax measures Voters approved 62.5 percent of tax measures (Figure 5).
- Support for general tax measures General tax measures were supported (76.9 percent passage rate).
- Majority vs. two-thirds voting requirement – The general tax measures only needed a majority of the vote to pass. If these measures had a two-thirds voting requirement, only 28.6 percent would have passed. In contrast, special tax measures, which
- require two-thirds voter approval to pass, were less supported (55.6 percent passage rate). If these measures required a majority vote, 88.9 percent of the measures would have passed.
- Purpose of taxes Most of the tax measures were special taxes for various purposes, such as fire, police protection/emergency medical and K-12 school facilities. The remaining measures were for other purposes and capital improvements (Figure 6).

FIGURE 5
TAX MEASURES*
RESULTS OF THE PRIMARY ELECTION, JUNE 7, 2016

TYPE OF TAX	TOTAL NUMBER	PERCENT OF MEASURES	PASSED	PASSAGE RATE
General Tax	13	32.5%	10	76.9%
Special Tax	27	67.5%	15	55.6%
TOTAL	40	100.0%	25	62.5%

^{*}Includes a local measure that is a special tax and GO bond combination.

FIGURE 6
TAX MEASURES BY PURPOSE*
RESULTS OF THE PRIMARY ELECTION, JUNE 7, 2016

PURPOSE	TOTAL NUMBER	PERCENT OF MEASURES	PASSED	PASSAGE RATE
Fire, Police Protection/Emergency Medical	10	25.0%	5	50.0%
K-12 School Facility	4	10.0%	3	75.0%
Other Capital Improvements, Public Works	1	2.5%	1	100.0%
Other Purpose	21	52.5%	15	71.4%
Other, Multiple Educational Uses (Equipment, etc.) Other, Multiple Health Care Purposes (Equipment,	1	2.5%	0	0.0%
etc.)	1	2.5%	0	0.0%
Prisons, Jails, Correctional Facilities	1	2.5%	0	0.0%
Public Building	1	2.5%	1	100.0%
TOTAL	40	100.0%	25	62.5%

 $[\]mbox{{}^{*}}\mbox{Includes}$ a local measure that is a special tax and GO bond combination.

RESULTS BY REGION

The election results are divided into five regions: Bay Area, Central Valley, Los Angeles, San Diego/Inland Empire, and Other (Figure 7).

- Approved Measures Bay Area Region voters were presented with the most measures (35) and they approved the most measures (32). San Diego/Inland Empire voters approved the least measures (1).
- Passage Rates The Bay Area Region also had the highest passage for GO bond and tax measures (91.4 percent). The San Diego/Inland Empire had the lowest passage rate (33.3 percent).

Figure 8 shows the number and percentage of measures that were approved by region.

FIGURE 7 COUNTIES INCLUDED IN REGION

BAY AREA	Alameda, Contra Costa, Marin, Napa, San Francisco, San Mateo, Santa Clara, Solano, and Sonoma Counties.
CENTRAL VALLEY	Butte, Colusa, El Dorado, Fresno, Glenn, Kern, Kings, Madera, Merced, Placer, Sacramento, San Joaquin, Shasta, Sutter, Stanislaus, Tehama, Tulare, Yolo, and Yuba Counties.
LOS ANGELES	Los Angeles, Orange, and Ventura Counties.
SAN DIEGO/ INLAND EMPIRE	Imperial, San Diego, Riverside, and San Bernardino Counties.
OTHER	Alpine, Amador, Calaveras, Del Norte, Humboldt, Inyo, Lake, Lassen, Mariposa, Mendocino, Modoc, Mono, Monterey, Nevada, Plumas, San Benito, San Luis Obispo, Santa Barbara, Santa Cruz, Sierra, Siskiyou, Trinity, and Tuolumne Counties. Also includes measures that overlap multiple county boundaries.

FIGURE 8
LOCAL ELECTION RESULTS BY REGION
2016 PRIMARY ELECTION

REGION	TOTAL PROPSED	PASSED	PASSAGE RATE
Bay Area	35	32	91.4%
Central Valley	27	19	70.4%
Los Angeles	10	9	90.0%
Multiple*	2	1	50.0%
Other	12	7	58.3%
San Diego/Inland Empire	3	1	33.3%
TOTAL	89	69	77.5%

^{*}Multiple regions include a ballot measure that covers counties in the Bay Area and Other and another that covers counties in Los Angeles and Other.

COMPARISON OF THE 2014 AND 2016 PRIMARY ELECTIONS

- Comparative passage rates The passage rate of bond and tax measures during the 2016 Primary election (77.5 percent) was the same as the 2014 Primary Election passage rate (77.5 percent).
- Comparative number of approved measures – The number of approved measures (69) in 2016 was the same as approved measures (69) in 2014.
- General government measure passage rates – General government measures had a lower passage rate in 2016 (72.7 percent) than 2014 (100 percent).
- Special tax measure passage rates The passage rate for special tax measures was lower in 2016 (53.89 percent) than 2014 (72.4 percent).
- Regional passage rates Excluding the "Multiple" region category, in the 2016 and 2014 Primary Elections, the Bay Area region had the highest passage rates (91.4 percent and 90.9 percent, respectively).
- Passage rates by purpose In 2016, the passage rates for education was the highest (88 percent). In 2014, capital improvements and general government measures had the highest passage rate (100 percent).

 Comparative number of proposed local measures – In both elections, the highest percentage of proposed local measures was for educational use. The lowest percentage of proposed local measures was for capital improvements in both elections.

Figure 9 provides a summary of the passage requirements for the bond and tax measures appearing on the 2014 Primary Election and the 2016 Primary Election ballots.

Figure 10 provides a summary of the types of bond and tax measures on the primary election ballots.

A summary of votes by regions is provided in Figure 11.

Figure 12 summarizes the types of projects appearing on the Primary Election ballots. Projects that comprise the miscellaneous category include the following: abandoned vehicle program, charter amendment for taxes, fees. and bonds. community center modernization, lake maintenance, library services, open space, parks/park and recreation facilities, trails and natural space, and veteran's housing.

FIGURE 9
ELECTION RESULTS BY VOTE REQUIREMENTS
2014 AND 2016 PRIMARY ELECTIONS

		2014			2016	
VOTE REQUIREMENT	TOTAL PROPOSED	PASSED	PASSAGE RATE	TOTAL PROPOSED	PASSED	PASSAGE RATE
Majority*	12	11	91.7%	46	41	89.1%
55%	43	33	76.7%	13	10	76.9%
Two-thirds	34	25	73.5%	30	18	60.0%
TOTAL	89	69	77.5%	89	69	77.5%

^{*}Includes one state measure for 2014.

FIGURE 10 ELECTION RESULTS BY TYPE OF MEASURE 2014 AND 2016 PRIMARY ELECTIONS

	2014				2016		
MEASURE TYPE	TOTAL PROPOSED	PASSED	PASSAGE RATE	TOTAL PROPSED	PASSED	PASSAGE RATE	
LOCAL							
General Tax	8	8	100.0%	13	10	76.9%	
GO Bond	48	37	77.1%	49	44	89.8%	
GO Bond/Special Tax	0	0	N/A	1	1	100.0%	
Special Tax	29	21	72.4%	26	14	53.9%	
Miscellaneous*	3	2	66.7%	0	0	N/A	
State							
GO Bond	1	1	100.0%	0	0	N/A	
TOTAL	89	69	77.5%	89	69	77.5%	

^{*2014:} Includes a charter amendment, municipal fee initiative and a parking tax measure.

FIGURE 11
LOCAL ELECTION RESULTS BY REGION
2014 AND 2016 PRIMARY ELECTIONS

		2014		2016				
REGION	TOTAL PROPOSED	PASSED	PASSAGE RATE	TOTAL PROPOSED	PASSED	PASSAGE RATE		
Bay Area	33	30	90.9%	35	32	91.4%		
Central Valley	28	21	75.0%	27	19	70.4%		
Los Angeles	3	2	66.7%	10	9	90.0%		
San Diego/Inland Empire	7	4	57.1%	3	1	33.3%		
Other	16	10	62.5%	12	7	58.3%		
Multiple*	1	0	100	2	1	50.0%		
TOTAL	88	68	77.3%	89	69	77.5%		

^{*}Multiple in 2014 consist of one measure from Bay Area and Other; in 2016 it consists of one measure from Los Angeles and Other and another measure from Bay Area and Other


FIGURE 12
ELECTION RESULTS BY PURPOSE
2014 AND 2016 PRIMARY ELECTIONS

		2014			2016	
PURPOSE	TOTAL PROPOSED	PASSED	PASSAGE RATE	TOTAL PROPOSED	PASSED	PASSAGE RATE
Education	49	39	79.6%	50	44	88.0%
General Government	8	8	100.0%	22	16	72.7%
Public Health and Safety	14	9	64.3%	13	6	46.2%
Capital Improvements	3	3	100.0%	4	3	75.0%
Miscellaneous	15	10	66.7%	0	0	N/A
TOTAL	89	69	77.5%	89	69	77.5%

SUMMARY

The passage rate of bond and tax measures for the 2014 Primary Election and the 2016 Primary Election were the same, 77.5 percent. However, there were more general tax and GO bond measures approved in the 2016 Primary Election. In the 2014 and the 2016 elections, general

government measures received significant voter approval. In addition, for both elections, the highest percentage of proposed local measures was for educational use, and the lowest percentage of proposed local measures was for capital improvements.



Appendix A

SUMMARY OF LOCAL GOVERNMENT BOND AND TAX MEASURES BY COUNTY

TABLE A SUMMARY OF LOCAL GOVERNMENT BOND AND TAX MEASURES BY COUNTY, PRIMARY ELECTION, JUNE 7, 2016

COUNTY	REGION	AGENCY NAME	TYPE OF TAX/DEBT	AMOUNT OF TAX	PURPOSE	MEASURE	% YES	% NO	RESULT	THRESHOLD
Alameda	Bay Area	Albany Unified School District	GO Bond	\$70,000,000	K-12 School Facility	В	69.0	31.0	Pass	Two-thirds
Alameda	Bay Area	Albany Unified School District	GO Bond	\$25,000,000	K-12 School Facility	E	73.6	26.4	Pass	55%
Alameda	Bay Area	Castro Valley Unified School District	GO Bond	\$123,000,000	K-12 School Facility	G	69.2	30.9	Pass	55%
Alameda	Bay Area	Dublin Unified School District	GO Bond	\$283,000,000	K-12 School Facility	Н	60.2	39.8	Pass	55%
Alameda	Bay Area	Fremont Unified School District	Special Tax	Parcel Tax: \$73 per parcel per year for 9 years.	K-12 School Facility	I	70.3	29.7	Pass	Two-thirds
Alameda	Bay Area	Hayward	Special Tax	Utility User Tax: Renew existing UTT of 5.5% for 20 years.	Fire, Police Protection/Emergency Medical	D	73.3	26.7	Pass	Two-thirds
Alameda	Bay Area	Lammersville Joint Unified School District	GO Bond	\$56,000,000	K-12 School Facility	L	61.9	38.2	Pass	55%
Alameda	Bay Area	Piedmont	Special Tax	Parcel Tax: Increase in maximum parcel tax.	Fire, Police Protection/Emergency Medical	F	70.0	30.0	Pass	Two-thirds

TABLE A
SUMMARY OF LOCAL GOVERNMENT BOND AND TAX MEASURES BY COUNTY, PRIMARY ELECTION, JUNE 7, 2016

COUNTY	REGION	AGENCY NAME	TYPE OF TAX/DEBT	AMOUNT OF TAX	PURPOSE	MEASURE	% YES	% NO	RESULT	THRESHOLD
Alameda, Contra Costa	Bay Area	Chabot-Las Positas Community College District	GO Bond	\$950,000,000	College, University Facility	А	64.5	35.5	Pass	55%
Alameda, Contra Costa	Bay Area	Livermore Valley Joint Unified School District	GO Bond	\$245,000,000	K-12 School Facility	J	66.8	33.2	Pass	55%
Alameda, Contra Costa, Marin, Napa, San Francisco, San Mateo, Santa Clara, Solano, Sonoma	Bay Area	San Francisco Bay Restoration Authority	Special Tax	Parcel Tax: \$12 per year per parcel for 20 years.	Other Purpose	AA	70.6	29.4	Pass	Two-thirds
Contra Costa	Bay Area	Brentwood Union School District	GO Bond	\$158,000,000	K-12 School Facility	В	57.3	42.7	Pass	55%
Contra Costa	Bay Area	Clayton Community Facility District 2007-1 (Trails and Landscape Maintenance District)	Special Tax	Parcel Tax: \$234.84 per year per parcel for 10 years	Other Purpose	Н	79.2	20.8	Pass	Two-thirds

TABLE A
SUMMARY OF LOCAL GOVERNMENT BOND AND TAX MEASURES BY COUNTY, PRIMARY ELECTION, JUNE 7, 2016

COUNTY	REGION	AGENCY NAME	TYPE OF TAX/DEBT	AMOUNT OF TAX	PURPOSE	MEASURE	% YES	% NO	RESULT	THRESHOLD
Contra Costa	Bay Area	Lafayette Elementary School District	GO Bond	\$70,000,000	K-12 School Facility	С	73.8	26.2	Pass	55%
Contra Costa	Bay Area	Oakley	Special Tax	Parcel Tax: \$7.75 per month per parcel for 30 years.	Other, Multiple Educational Uses (Equipment, etc.)	К	54.7	45.3	Fail	Two-thirds
Contra Costa	Bay Area	Orinda	GO Bond	\$25,000,000	Flood Control, Storm Drainage	L	68.5	31.5	Pass	Two-thirds
Contra Costa	Bay Area	Pittsburg	General Tax	Sales Tax: Extend 0.5% tax for 18 years.	Other Capital Improvements, Public Works	М	81.6	18.4	Pass	Majority
Contra Costa	Bay Area	Walnut Creek School District	GO Bond	\$60,000,000	K-12 School Facility	D	73.1	26.9	Pass	55%
El Dorado	Central Valley	Camino Union Elementary School District	GO Bond	\$4,000,000	K-12 School Facility	Н	71.3	28.7	Pass	55%
El Dorado	Central Valley	Mother Lode Union Elementary School District	GO Bond	\$7,500,000	K-12 School Facility	С	58.1	41.9	Pass	55%
Fresno, Kings, Tulare	Central Valley	Kings Canyon Joint Unified School District	GO Bond	\$10,000,000	K-12 School Facility	А	66.0	34.0	Pass	55%

TABLE A
SUMMARY OF LOCAL GOVERNMENT BOND AND TAX MEASURES BY COUNTY, PRIMARY ELECTION, JUNE 7, 2016

COUNTY	REGION	AGENCY NAME	TYPE OF TAX/DEBT	AMOUNT OF TAX	PURPOSE	MEASURE	% YES	% NO	RESULT	THRESHOLD
Fresno, Kings, Tulare	Central Valley	Kingsburg Elementary Charter School District	GO Bond	\$10,000,000	K-12 School Facility	А	66.0	34.0	Pass	55%
Fresno, Tulare	Central Valley	Cutler-Orosi Joint Unified School District	GO Bond	\$16,000,000	K-12 School Facility	E	68.9	31.1	Pass	55%
Humboldt, Trinity	Other	Klamath- Trinity Joint Unified School District	GO Bond	\$6,500,000	K-12 School Facility	D	61.1	38.9	Pass	55%
Imperial	San Diego/Inland Empire	Central Union High School District	GO Bond	\$30,000,000	K-12 School Facility	К	70.2	29.8	Pass	55%
Kern	Central Valley	Bear Valley Community Services District	Special Tax	Parcel Tax: \$247 per parcel	Fire, Police Protection/Emergency Medical	G	58.9	41.1	Fail	Two-thirds
Kern	Central Valley	Beardsley School District	GO Bond	\$12,000,000	K-12 School Facility	А	62.7	37.3	Pass	55%
Kern	Central Valley	Fairfax Elementary School District	GO Bond	\$19,000,000	K-12 School Facility	В	69.9	30.1	Pass	55%
Kern	Central Valley	General Shafter School District	GO Bond	\$40,000,000	K-12 School Facility	С	54.4	45.6	Fail	55%

TABLE A
SUMMARY OF LOCAL GOVERNMENT BOND AND TAX MEASURES BY COUNTY, PRIMARY ELECTION, JUNE 7, 2016

COUNTY	REGION	AGENCY NAME	TYPE OF TAX/DEBT	AMOUNT OF TAX	PURPOSE	MEASURE	% YES	% NO	RESULT	THRESHOLD
Kern	Central Valley	Kern County	Special Tax	Sales Tax: Increase tax by 1/8% for 8 years.	Other Purpose	F	51.7	48.3	Fail	Two-thirds
Kern	Central Valley	Wasco Union School District	GO Bond	\$9,700,000	K-12 School Facility	D	68.6	31.4	Pass	55%
Kern	Central Valley	Wasco Union School District	GO Bond	\$9,400,000	K-12 School Facility	Е	67.3	32.7	Pass	55%
Kings	Central Valley	Kings County	Special Tax	Sales Tax: Increase sales tax by 0.25%	Fire, Police Protection/Emergency Medical	К	66.3	33.7	Fail	Two-thirds
Kings	Central Valley	Pioneer Union Elementary School District	GO Bond	\$7,000,000	K-12 School Facility	Р	50.9	49.1	Fail	55%
Kings, Tulare, Fresno, Madera	Central Valley	State Center Community College District	GO Bond	\$485,000,000	College, University Facility	С	66.0	34.1	Pass	55%
Lake	Other	Kelseyville Unified School District	GO Bond	\$24,000,000	K-12 School Facility	U	61.7	38.3	Pass	55%
Los Angeles	Los Angeles	Carson	General Tax	Utility User Tax: Extend 2% UUT for 7 years.	Other Purpose	С	69.5	30.5	Pass	Majority
Los Angeles	Los Angeles	Compton	General Tax	Sales Tax: Increase by 1%.	Other Purpose	Р	50.8	49.2	Pass	Majority
Los Angeles	Los Angeles	Glendale	General Tax	Utility User Tax: Repeal UUT	Other Purpose	N	28.5	71.5	Fail	Majority

TABLE A SUMMARY OF LOCAL GOVERNMENT BOND AND TAX MEASURES BY COUNTY, PRIMARY ELECTION, JUNE 7, 2016

COUNTY	REGION	AGENCY NAME	TYPE OF TAX/DEBT	AMOUNT OF TAX	PURPOSE	MEASURE	% YES	% NO	RESULT	THRESHOLD
Los Angeles	Los Angeles	Hermosa Beach City School District	GO Bond	\$59,000,000	K-12 School Facility	S	59.7	40.3	Pass	55%
Los Angeles	Los Angeles	Long Beach	General Tax	Sales Tax: Increase sales tax by 1% for 6 years.	Other Purpose	А	60.3	39.7	Pass	Majority
Los Angeles	Los Angeles	Long Beach Community College District	GO Bond	\$850,000,000	College, University Facility	LB	64.5	35.5	Pass	55%
Los Angeles	Los Angeles	Montebello Unified School District	GO Bond	\$300,000,000	K-12 School Facility	GS	78.0	22.0	Pass	55%
Los Angeles	Los Angeles	Santa Clarita Community College District	GO Bond	\$230,000,000	College, University Facility	Е	58.5	41.5	Pass	55%
Marin	Bay Area	Marin Community College District	GO Bond	\$265,000,000	College, University Facility	В	64.0	36.0	Pass	55%
Marin	Bay Area	San Rafael	Special Tax	Parcel Tax: Increase to \$59 per parcel per year for 9 years.	Public Building	D	69.1	30.9	Pass	Two-thirds
Merced	Central Valley	Ballico- Cressey Elementary School District	GO Bond	\$6,500,000	K-12 School Facility	U	61.3	38.7	Pass	55%

TABLE A SUMMARY OF LOCAL GOVERNMENT BOND AND TAX MEASURES BY COUNTY, PRIMARY ELECTION, JUNE 7, 2016

COUNTY	REGION	AGENCY NAME	TYPE OF TAX/DEBT	AMOUNT OF TAX	PURPOSE	MEASURE	% YES	% NO	RESULT	THRESHOLD
Modoc	Other	Alturas	General Tax	Business Tax: Levy 10% tax on gross receipts for marijuana collective or cooperative	Other Purpose	G	81.7	18.3	Pass	Majority
Mono	Other	Mammoth Unified School District	Special Tax	Parcel Tax: Extend \$59 parcel tax for 5 years.	K-12 School Facility	G	79.7	20.4	Pass	Two-thirds
Monterey	Other	San Antonio Union Elementary School District	GO Bond	\$2,100,000	K-12 School Facility	A	63.4	35.6	Pass	55%
Monterey, San Benito, Santa Cruz	Other	Cabrillo Community College District	GO Bond	\$310,000,000	College, University Facility	Q	53.6	46.4	Fail	55%
Napa	Bay Area	Fairfield- Suisun Unified School District	GO Bond	\$249,000,000	K-12 School Facility	J	56.4	43.6	Pass	55%
Napa	Bay Area	Napa County	General Tax	Sales Tax: Increase by 0.25%	Other Purpose	Υ	45.5	58.5	Fail	Majority
Napa	Bay Area	Napa Valley Unified School District	GO Bond	\$269,000,000	K-12 School Facility	Н	56.0	44.0	Pass	55%
Napa	Bay Area	Pope Valley Union Elementary School District	GO Bond	\$4,000,000	K-12 School Facility	А	59.1	40.9	Pass	55%

TABLE A
SUMMARY OF LOCAL GOVERNMENT BOND AND TAX MEASURES BY COUNTY, PRIMARY ELECTION, JUNE 7, 2016

COUNTY	REGION	AGENCY NAME	TYPE OF TAX/DEBT	AMOUNT OF TAX	PURPOSE	MEASURE	% YES	% NO	RESULT	THRESHOLD
Orange	Los Angeles	Irvine	GO Bond	\$319,000,000	K-12 School Facility	E	60.2	39.8	Pass	55%
Placer	Central Valley	Placer Union High School District	GO Bond	\$135,000,000	K-12 School Facility	С	50.9	49.2	Fail	55%
Riverside	San Diego/ Inland Empire	Hemet	Special Tax	Sales Tax: Impose 1% sales tax for 10 years.	Fire, Police Protection/Emergency Medical	E	63.1	36.9	Fail	Two-thirds
Sacramento	Central Valley	Isleton	Special Tax	Sales Tax: Increase sales tax by 1/2 % for 5 years.	Fire, Police Protection/Emergency Medical	В	72.3	27.7	Pass	Two-thirds
Sacramento	Central Valley	Sacramento	Special Tax	Parcel Tax: Extend city's library parcel tax for 10 years at an initial rate of \$31.53 per parcel and remove cap.	Other Purpose	X	79.1	20.9	Pass	Two-thirds
Sacramento	Central Valley	Sacramento	Special Tax	Marijuana Cultivation Tax: Increasing tax from 4% to 5%.	Other Purpose	Υ	65.9	34.1	Fail	Two-thirds
San Benito	Other	San Benito County	Special Tax	Sales Tax: Impose an additional sales tax of 1/2% for 30 years for road repair/maintenance, relieve congestion, improve traffic flow, bicycle/pedestrian safety, transit for youth/seniors/disabled.	Other Purpose	Р	59.8	40.2	Fail	Two-thirds

TABLE A
SUMMARY OF LOCAL GOVERNMENT BOND AND TAX MEASURES BY COUNTY, PRIMARY ELECTION, JUNE 7, 2016

COUNTY	REGION	AGENCY NAME	TYPE OF TAX/DEBT	AMOUNT OF TAX	PURPOSE	MEASURE	% YES	% NO	RESULT	THRESHOLD
San Bernardino	San Diego/Inland Empire	Morongo Valley Community Services District	Special Tax	Parcel Tax: Replace the district's 3% benefit assessment property tax with an annual \$350 parcel tax beginning 2016-2017 to continue indefinitely.	Fire, Police Protection/Emergency Medical	E	39.5	60.5	Fail	Two-thirds
San Francisco	Bay Area	San Francisco City & County	GO Bond	\$350,000,000	Fire, Police Protection/Emergency Medical	А	79.3	20.7	Pass	Two-thirds
San Luis Obispo	Other	Cayucos Fire Protection District	Special Tax	Parcel Tax: Increase parcel tax to \$125 per unit.	Fire, Police Protection/Emergency Medical	C-16	36.1	63.9	Fail	Two-thirds
San Mateo	Bay Area	Jefferson Union High School District	Special Tax	Parcel Tax: Extend and increase parcel tax to \$60 per parcel for 10 years.	Other Purpose	E	74.2	25.8	Pass	Two-thirds
San Mateo	Bay Area	Pacifica School District	Special Tax	Parcel Tax: Increase parcel tax to \$118 per parcel for 10 years.	Other Purpose	D	77.5	22.5	Pass	Two-thirds
San Mateo	Bay Area	Ravenswood City School District	GO Bond	\$26,000,000	K-12 School Facility	н	86.7	13.3	Pass	55%
San Mateo	Bay Area	San Mateo County	Special Tax	Parcel Tax: Extend parcel tax of \$65 per parcel for 4 years.	Fire, Police Protection/Emergency Medical	G	76.2	23.8	Pass	Two-thirds

TABLE A SUMMARY OF LOCAL GOVERNMENT BOND AND TAX MEASURES BY COUNTY, PRIMARY ELECTION, JUNE 7, 2016

COUNTY	REGION	AGENCY NAME	TYPE OF TAX/DEBT	AMOUNT OF TAX	PURPOSE	MEASURE	% YES	% NO	RESULT	THRESHOLD
Santa Clara	Bay Area	Alum Rock Union Elementary School District	GO Bond	\$140,000,000	K-12 School Facility	I	78.8	21.3	Pass	55%
Santa Clara	Bay Area	Franklin- McKinley School District	GO Bond	\$67,400,000	K-12 School Facility	н	78.2	21.8	Pass	55%
Santa Clara	Bay Area	Gilroy Unified School District	GO Bond	\$170,000,000	K-12 School Facility	E	60.9	39.1	Pass	55%
Santa Clara	Bay Area	Moreland School District	Special Tax	Parcel Tax: Extend and increase parcel tax to \$142 a year.	Other Purpose	G	73.7	26.3	Pass	Two-thirds
Santa Clara	Bay Area	San Jose	General Tax	Sales Tax: Increase sales tax by 0.25% for 15 years	Other Purpose	В	61.4	38.6	Pass	Majority
Santa Clara, Santa Cruz	Bay Area, Other	Lakeside Joint School District	Special Tax	Parcel Tax: \$820 per parcel for 10 years.	K-12 School Facility	J	65.3	34.7	Fail	Two-thirds
Santa Cruz	Other	Live Oak School District	Special Tax	Parcel Tax: \$98 per parcel for 12 years	Other Purpose	R	80.1	19.9	Pass	Two-thirds
Santa Cruz	Other	Santa Cruz Library Facilities Financing Authority Community Facilities District No 2016-1	GO Bond, Special Tax	General Obligation Bond: \$67,000,000. Parcel Tax: \$49.50 per residential unit and \$86 per commercial, agricultural and recreational parcel for 30 years.	Other Purpose	S	70.4	29.6	Pass	Two-thirds

TABLE A
SUMMARY OF LOCAL GOVERNMENT BOND AND TAX MEASURES BY COUNTY, PRIMARY ELECTION, JUNE 7, 2016

COUNTY	REGION	AGENCY NAME	TYPE OF TAX/DEBT	AMOUNT OF TAX	PURPOSE	MEASURE	% YES	% NO	RESULT	THRESHOLD
Shasta	Central Valley	Black Butte Union Elementary School District	GO Bond	\$4,000,000	K-12 School Facility	В	62.5	37.5	Pass	55%
Shasta	Central Valley	Junction Elementary School District	GO Bond	\$3,500,000	K-12 School Facility	А	62.7	37.3	Pass	55%
Siskiyou	Other	Siskiyou County	Special Tax	Sales Tax: Increase by 0.5%	Prisons, Jails, Correctional Facilities	S	52.1	47.9	Fail	Two-thirds
Siskiyou	Other	Siskiyou County Service Area No 6	Special Tax	Parcel Tax: \$5 per legal secured parcel	Other, Multiple Health Care Purposes (Equipment, etc.)	R	51.4	48.6	Fail	Two-thirds
Solano	Bay Area	Solano County	General Tax	Sales Tax: Increase 1/2 of 1% for 5 years	Other Purpose	Н	44.3	55.7	Fail	Majority
Tehama	Central Valley	Corning	General Tax	Sales Tax: Increase 1/2 of 1%	Fire, Police Protection/Emergency Medical	Α	64.5	35.5	Pass	Majority
Tulare	Central Valley	Burton Elementary School District	GO Bond	\$6,500,000	K-12 School Facility	В	51.7	48.4	Fail	55%
Ventura	Los Angeles	Santa Paula Unified School District	GO Bond	\$39,600,000	K-12 School Facility	Р	60.6	39.5	Pass	55%
Ventura, Santa Barbara	Los Angeles, Other	Cuyama Joint Unified School District	GO Bond	\$6,000,000	K-12 School Facility	Q	74.4	25.6	Pass	55%

TABLE A SUMMARY OF LOCAL GOVERNMENT BOND AND TAX MEASURES BY COUNTY, PRIMARY ELECTION, JUNE 7, 2016

COUNTY	REGION	AGENCY NAME	TYPE OF TAX/DEBT	AMOUNT OF TAX	PURPOSE	MEASURE	% YES	% NO	RESULT	THRESHOLD
Yolo	Central Valley	Davis	General Tax	Transient Occupancy Tax: Increase TOT to 12%	Other Purpose	В	63.8	36.2	Pass	Majority
Yolo	Central Valley	Davis	General Tax	Business License Tax: Up to 10% on gross receipts of marijuana businesses	Other Purpose	С	78.9	21.1	Pass	Majority
Yuba	Central Valley	Marysville	General Tax	Sales Tax: Increase by 1% for 10 years.	Other Purpose	С	54.7	45.3	Pass	Majority

Appendix B

SUMMARY OF LOCAL GOVERNMENT BOND AND TAX MEASURES BY REGIONS

TABLE B
SUMMARY OF LOCAL GOVERNMENT BOND AND TAX MEASURES BY REGIONS, PRIMARY ELECTION, JUNE 7, 2016

COUNTY	REGION	AGENCY NAME	TYPE OF TAX/DEBT	AMOUNT OF TAX	PURPOSE	MEASURE	% YES	% NO	RESULT	THRESHOLD
Alameda	Bay Area	Albany Unified School District	GO Bond	\$70,000,000	K-12 School Facility	В	69.0	31.0	Pass	Two-thirds
Alameda	Bay Area	Hayward	Special Tax	Utility User Tax: Renew existing UTT of 5.5% for 20 years.	Fire, Police Protection/Emergency Medical	D	73.3	26.7	Pass	Two-thirds
Alameda	Bay Area	Albany Unified School District	GO Bond	\$25,000,000	K-12 School Facility	E	73.6	26.4	Pass	55%
Alameda	Bay Area	Piedmont	Special Tax	Parcel Tax: Increase in maximum parcel tax.	Fire, Police Protection/Emergency Medical	F	70.0	30.0	Pass	Two-thirds
Alameda	Bay Area	Castro Valley Unified School District	GO Bond	\$123,000,000	K-12 School Facility	G	69.2	30.9	Pass	55%
Alameda	Bay Area	Dublin Unified School District	GO Bond	\$283,000,000	K-12 School Facility	Н	60.2	39.8	Pass	55%
Alameda	Bay Area	Fremont Unified School District	Special Tax	Parcel Tax: \$73 per parcel per year for 9 years.	K-12 School Facility	I	70.3	29.7	Pass	Two-thirds
Alameda	Bay Area	Lammersville Joint Unified School District	GO Bond	\$56,000,000	K-12 School Facility	L	61.9	38.2	Pass	55%

TABLE B
SUMMARY OF LOCAL GOVERNMENT BOND AND TAX MEASURES BY REGIONS, PRIMARY ELECTION, JUNE 7, 2016

COUNTY	REGION	AGENCY NAME	TYPE OF TAX/DEBT	AMOUNT OF TAX	PURPOSE	MEASURE	% YES	% NO	RESULT	THRESHOLD
Alameda, Contra Costa	Bay Area	Chabot-Las Positas Community College District	GO Bond	\$950,000,000	College, University Facility	А	64.5	35.5	Pass	55%
Alameda, Contra Costa	Bay Area	Livermore Valley Joint Unified School District	GO Bond	\$245,000,000	K-12 School Facility	J	66.8	33.2	Pass	55%
Alameda, Contra Costa, Marin, Napa, San Francisco, San Mateo, Santa Clara, Solano, Sonoma	Bay Area	San Francisco Bay Restoration Authority	Special Tax	Parcel Tax: \$12 per year per parcel for 20 years.	Other Purpose	AA	70.6	29.4	Pass	Two-thirds
Contra Costa	Bay Area	Brentwood Union School District	GO Bond	\$158,000,000	K-12 School Facility	В	57.3	42.7	Pass	55%
Contra Costa	Bay Area	Lafayette Elementary School District	GO Bond	\$70,000,000	K-12 School Facility	С	73.8	26.2	Pass	55%
Contra Costa	Bay Area	Walnut Creek School District	GO Bond	\$60,000,000	K-12 School Facility	D	73.1	26.9	Pass	55%

TABLE B
SUMMARY OF LOCAL GOVERNMENT BOND AND TAX MEASURES BY REGIONS, PRIMARY ELECTION, JUNE 7, 2016

COUNTY	REGION	AGENCY NAME	TYPE OF TAX/DEBT	AMOUNT OF TAX	PURPOSE	MEASURE	% YES	% NO	RESULT	THRESHOLD
Contra Costa	Bay Area	Clayton Community Facility District 2007-1 (Trails and Landscape Maintenance District)	Special Tax	Parcel Tax: \$234.84 per year per parcel for 10 years	Other Purpose	Н	79.2	20.8	Pass	Two-thirds
Contra Costa	Bay Area	Oakley	Special Tax	Parcel Tax: \$7.75 per month per parcel for 30 years.	Other, Multiple Educational Uses (Equipment, etc.)	К	54.7	45.3	Fail	Two-thirds
Contra Costa	Bay Area	Orinda	GO Bond	\$25,000,000	Flood Control, Storm Drainage	L	68.5	31.5	Pass	Two-thirds
Contra Costa	Bay Area	Pittsburg	General Tax	Sales Tax: Extend 0.5% tax for 18 years.	Other Capital Improvements, Public Works	M	81.6	18.4	Pass	Majority
Marin	Bay Area	Marin Community College District	GO Bond	\$265,000,000	College, University Facility	В	64.0	36.0	Pass	55%
Marin	Bay Area	San Rafael	Special Tax	Parcel Tax: Increase to \$59 per parcel per year for 9 years.	Public Building	D	69.1	30.9	Pass	Two-thirds
Napa	Bay Area	Pope Valley Union Elementary School District	GO Bond	\$4,000,000	K-12 School Facility	А	59.1	40.9	Pass	55%

TABLE B
SUMMARY OF LOCAL GOVERNMENT BOND AND TAX MEASURES BY REGIONS, PRIMARY ELECTION, JUNE 7, 2016

COUNTY	REGION	AGENCY NAME	TYPE OF TAX/DEBT	AMOUNT OF TAX	PURPOSE	MEASURE	% YES	% NO	RESULT	THRESHOLD
Napa	Bay Area	Napa Valley Unified School District	GO Bond	\$269,000,000	K-12 School Facility	Н	56.0	44.0	Pass	55%
Napa	Bay Area	Fairfield- Suisun Unified School District	GO Bond	\$249,000,000	K-12 School Facility	J	56.4	43.6	Pass	55%
Napa	Bay Area	Napa County	General Tax	Sales Tax: Increase by 0.25%	Other Purpose	Υ	45.5	58.5	Fail	Majority
San Francisco	Bay Area	San Francisco City & County	GO Bond	\$350,000,000	Fire, Police Protection/Emergency Medical	А	79.3	20.7	Pass	Two-thirds
San Mateo	Bay Area	Pacifica School District	Special Tax	Parcel Tax: Increase parcel tax to \$118 per parcel for 10 years.	Other Purpose	D	77.5	22.5	Pass	Two-thirds
San Mateo	Bay Area	Jefferson Union High School District	Special Tax	Parcel Tax: Extend and increase parcel tax to \$60 per parcel for 10 years.	Other Purpose	E	74.2	25.8	Pass	Two-thirds
San Mateo	Bay Area	San Mateo County	Special Tax	Parcel Tax: Extend parcel tax of \$65 per parcel for 4 years.	Fire, Police Protection/Emergency Medical	G	76.2	23.8	Pass	Two-thirds
San Mateo	Bay Area	Ravenswood City School District	GO Bond	\$26,000,000	K-12 School Facility	Н	86.7	13.3	Pass	55%
Santa Clara	Bay Area	San Jose	General Tax	Sales Tax: Increase sales tax by 0.25% for 15 years	Other Purpose	В	61.4	38.6	Pass	Majority

TABLE B
SUMMARY OF LOCAL GOVERNMENT BOND AND TAX MEASURES BY REGIONS, PRIMARY ELECTION, JUNE 7, 2016

COUNTY	REGION	AGENCY NAME	TYPE OF TAX/DEBT	AMOUNT OF TAX	PURPOSE	MEASURE	% YES	% NO	RESULT	THRESHOLD
Santa Clara	Bay Area	Gilroy Unified School District	GO Bond	\$170,000,000	K-12 School Facility	Е	60.9	39.1	Pass	55%
Santa Clara	Bay Area	Moreland School District	Special Tax	Parcel Tax: Extend and increase parcel tax to \$142 a year.	Other Purpose	G	73.7	26.3	Pass	Two-thirds
Santa Clara	Bay Area	Franklin- McKinley School District	GO Bond	\$67,400,000	K-12 School Facility	Н	78.2	21.8	Pass	55%
Santa Clara	Bay Area	Alum Rock Union Elementary School District	GO Bond	\$140,000,000	K-12 School Facility	I	78.8	21.3	Pass	55%
Solano	Bay Area	Solano County	General Tax	Sales Tax: Increase 1/2 of 1% for 5 years	Other Purpose	Н	44.3	55.7	Fail	Majority
Santa Clara, Santa Cruz	Bay Area, Other	Lakeside Joint School District	Special Tax	Parcel Tax: \$820 per parcel for 10 years.	K-12 School Facility	J	65.3	34.7	Fail	Two-thirds
El Dorado	Central Valley	Mother Lode Union Elementary School District	GO Bond	\$7,500,000	K-12 School Facility	С	58.1	41.9	Pass	55%
El Dorado	Central Valley	Camino Union Elementary School District	GO Bond	\$4,000,000	K-12 School Facility	Н	71.3	28.7	Pass	55%

TABLE B
SUMMARY OF LOCAL GOVERNMENT BOND AND TAX MEASURES BY REGIONS, PRIMARY ELECTION, JUNE 7, 2016

COUNTY	REGION	AGENCY NAME	TYPE OF TAX/DEBT	AMOUNT OF TAX	PURPOSE	MEASURE	% YES	% NO	RESULT	THRESHOLD
Fresno, Kings, Tulare	Central Valley	Kings Canyon Joint Unified School District	GO Bond	\$10,000,000	K-12 School Facility	А	66.0	34.0	Pass	55%
Fresno, Kings, Tulare	Central Valley	Kingsburg Elementary Charter School District	GO Bond	\$10,000,000	K-12 School Facility	A	66.0	34.0	Pass	55%
Fresno, Tulare	Central Valley	Cutler-Orosi Joint Unified School District	GO Bond	\$16,000,000	K-12 School Facility	Е	68.9	31.1	Pass	55%
Kern	Central Valley	Beardsley School District	GO Bond	\$12,000,000	K-12 School Facility	A	62.7	37.3	Pass	55%
Kern	Central Valley	Fairfax Elementary School District	GO Bond	\$19,000,000	K-12 School Facility	В	69.9	30.1	Pass	55%
Kern	Central Valley	General Shafter School District	GO Bond	\$40,000,000	K-12 School Facility	С	54.4	45.6	Fail	55%
Kern	Central Valley	Wasco Union School District	GO Bond	\$9,700,000	K-12 School Facility	D	68.6	31.4	Pass	55%
Kern	Central Valley	Wasco Union School District	GO Bond	\$9,400,000	K-12 School Facility	E	67.3	32.7	Pass	55%

TABLE B
SUMMARY OF LOCAL GOVERNMENT BOND AND TAX MEASURES BY REGIONS, PRIMARY ELECTION, JUNE 7, 2016

COUNTY	REGION	AGENCY NAME	TYPE OF TAX/DEBT	AMOUNT OF TAX	PURPOSE	MEASURE	% YES	% NO	RESULT	THRESHOLD
Kern	Central Valley	Kern County	Special Tax	Sales Tax: Increase tax by 1/8% for 8 years.	Other Purpose	F	51.7	48.3	Fail	Two-thirds
Kern	Central Valley	Bear Valley Community Services District	Special Tax	Parcel Tax: \$247 per parcel	Fire, Police Protection/Emergency Medical	G	58.9	41.1	Fail	Two-thirds
Kings	Central Valley	Kings County	Special Tax	Sales Tax: Increase sales tax by 0.25%	Fire, Police Protection/Emergency Medical	К	66.3	33.7	Fail	Two-thirds
Kings	Central Valley	Pioneer Union Elementary School District	GO Bond	\$7,000,000	K-12 School Facility	Р	50.9	49.1	Fail	55%
Kings, Tulare, Fresno, Madera	Central Valley	State Center Community College District	GO Bond	\$485,000,000	College, University Facility	С	66.0	34.1	Pass	55%
Merced	Central Valley	Ballico- Cressey Elementary School District	GO Bond	\$6,500,000	K-12 School Facility	U	61.3	38.7	Pass	55%
Placer	Central Valley	Placer Union High School District	GO Bond	\$135,000,000	K-12 School Facility	С	50.9	49.2	Fail	55%
Sacramento	Central Valley	Isleton	Special Tax	Sales Tax: Increase sales tax by 1/2 % for 5 years.	Fire, Police Protection/Emergency Medical	В	72.3	27.7	Pass	Two-thirds

TABLE B
SUMMARY OF LOCAL GOVERNMENT BOND AND TAX MEASURES BY REGIONS, PRIMARY ELECTION, JUNE 7, 2016

COUNTY	REGION	AGENCY NAME	TYPE OF TAX/DEBT	AMOUNT OF TAX	PURPOSE	MEASURE	% YES	% NO	RESULT	THRESHOLD
Sacramento	Central Valley	Sacramento	Special Tax	Parcel Tax: Extend city's library parcel tax for 10 years at an initial rate of \$31.53 per parcel and remove cap.	Other Purpose	X	79.1	20.9	Pass	Two-thirds
Sacramento	Central Valley	Sacramento	Special Tax	Marijuana Cultivation Tax: Increasing tax from 4% to 5%.	Other Purpose	Υ	65.9	34.1	Fail	Two-thirds
Shasta	Central Valley	Junction Elementary School District	GO Bond	\$3,500,000	K-12 School Facility	А	62.7	37.3	Pass	55%
Shasta	Central Valley	Black Butte Union Elementary School District	GO Bond	\$4,000,000	K-12 School Facility	В	62.5	37.5	Pass	55%
Tehama	Central Valley	Corning	General Tax	Sales Tax: Increase 1/2 of 1%	Fire, Police Protection/Emergency Medical	A	64.5	35.5	Pass	Majority
Tulare	Central Valley	Burton Elementary School District	GO Bond	\$6,500,000	K-12 School Facility	В	51.7	48.4	Fail	55%
Yolo	Central Valley	Davis	General Tax	Transient Occupancy Tax: Increase TOT to 12%	Other Purpose	В	63.8	36.2	Pass	Majority
Yolo	Central Valley	Davis	General Tax	Business License Tax: Up to 10% on gross receipts of marijuana businesses	Other Purpose	С	78.9	21.1	Pass	Majority
Yuba	Central Valley	Marysville	General Tax	Sales Tax: Increase by 1% for 10 years.	Other Purpose	С	54.7	45.3	Pass	Majority
Los Angeles	Los Angeles	Long Beach	General Tax	Sales Tax: Increase sales tax by 1% for 6 years.	Other Purpose	А	60.3	39.7	Pass	Majority

TABLE B
SUMMARY OF LOCAL GOVERNMENT BOND AND TAX MEASURES BY REGIONS, PRIMARY ELECTION, JUNE 7, 2016

COUNTY	REGION	AGENCY NAME	TYPE OF TAX/DEBT	AMOUNT OF TAX	PURPOSE	MEASURE	% YES	% NO	RESULT	THRESHOLD
Los Angeles	Los Angeles	Carson	General Tax	Utility User Tax: Extend 2% UUT for 7 years.	Other Purpose	С	69.5	30.5	Pass	Majority
Los Angeles	Los Angeles	Santa Clarita Community College District	GO Bond	\$230,000,000	College, University Facility	Е	58.5	41.5	Pass	55%
Los Angeles	Los Angeles	Montebello Unified School District	GO Bond	\$300,000,000	K-12 School Facility	GS	78.0	22.0	Pass	55%
Los Angeles	Los Angeles	Long Beach Community College District	GO Bond	\$850,000,000	College, University Facility	LB	64.5	35.5	Pass	55%
Los Angeles	Los Angeles	Glendale	General Tax	Utility User Tax: Repeal UUT	Other Purpose	N	28.5	71.5	Fail	Majority
Los Angeles	Los Angeles	Compton	General Tax	Sales Tax: Increase by 1%.	Other Purpose	P	50.8	49.2	Pass	Majority
Los Angeles	Los Angeles	Hermosa Beach City School District	GO Bond	\$59,000,000	K-12 School Facility	S	59.7	40.3	Pass	55%
Orange	Los Angeles	Irvine	GO Bond	\$319,000,000	K-12 School Facility	Е	60.2	39.8	Pass	55%

TABLE B
SUMMARY OF LOCAL GOVERNMENT BOND AND TAX MEASURES BY REGIONS, PRIMARY ELECTION, JUNE 7, 2016

COUNTY	REGION	AGENCY NAME	TYPE OF TAX/DEBT	AMOUNT OF TAX	PURPOSE	MEASURE	% YES	% NO	RESULT	THRESHOLD
Ventura	Los Angeles	Santa Paula Unified School District	GO Bond	\$39,600,000	K-12 School Facility	Р	60.6	39.5	Pass	55%
Ventura, Santa Barbara	Los Angeles, Other	Cuyama Joint Unified School District	GO Bond	\$6,000,000	K-12 School Facility	Q	74.4	25.6	Pass	55%
Humboldt, Trinity	Other	Klamath- Trinity Joint Unified School District	GO Bond	\$6,500,000	K-12 School Facility	D	61.1	38.9	Pass	55%
Lake	Other	Kelseyville Unified School District	GO Bond	\$24,000,000	K-12 School Facility	U	61.7	38.3	Pass	55%
Modoc	Other	Alturas	General Tax	Business Tax: Levy 10% tax on gross receipts for marijuana collective or cooperative	Other Purpose	G	81.7	18.3	Pass	Majority
Mono	Other	Mammoth Unified School District	Special Tax	Parcel Tax: Extend \$59 parcel tax for 5 years.	K-12 School Facility	G	79.7	20.4	Pass	Two-thirds
Monterey	Other	San Antonio Union Elementary School District	GO Bond	\$2,100,000	K-12 School Facility	A	63.4	35.6	Pass	55%

TABLE B
SUMMARY OF LOCAL GOVERNMENT BOND AND TAX MEASURES BY REGIONS, PRIMARY ELECTION, JUNE 7, 2016

COUNTY	REGION	AGENCY NAME	TYPE OF TAX/DEBT	AMOUNT OF TAX	PURPOSE	MEASURE	% YES	% NO	RESULT	THRESHOLD
Monterey, San Benito, Santa Cruz	Other	Cabrillo Community College District	GO Bond	\$310,000,000	College, University Facility	Q	53.6	46.4	Fail	55%
San Benito	Other	San Benito County	Special Tax	Sales Tax: Impose an additional sales tax of 1/2% for 30 years for road repair/maintenance, relieve congestion, improve traffic flow, bicycle/pedestrian safety, transit for youth/seniors/disabled.	Other Purpose	P	59.8	40.2	Fail	Two-thirds
San Luis Obispo	Other	Cayucos Fire Protection District	Special Tax	Parcel Tax: Increase parcel tax to \$125 per unit.	Fire, Police Protection/Emergency Medical	C-16	36.1	63.9	Fail	Two-thirds
Santa Cruz	Other	Live Oak School District	Special Tax	Parcel Tax: \$98 per parcel for 12 years	Other Purpose	R	80.1	19.9	Pass	Two-thirds
Santa Cruz	Other	Santa Cruz Library Facilities Financing Authority Community Facilities District No 2016-1	GO Bond, Special Tax	General Obligation Bond: \$67,000,000. Parcel Tax: \$49.50 per residential unit and \$86 per commercial, agricultural and recreational parcel for 30 years.	Other Purpose	S	70.4	29.6	Pass	Two-thirds
Siskiyou	Other	Siskiyou County Service Area No 6	Special Tax	Parcel Tax: \$5 per legal secured parcel	Other, Multiple Health Care Purposes (Equipment, etc.)	R	51.4	48.6	Fail	Two-thirds

TABLE B
SUMMARY OF LOCAL GOVERNMENT BOND AND TAX MEASURES BY REGIONS, PRIMARY ELECTION, JUNE 7, 2016

COUNTY	REGION	AGENCY NAME	TYPE OF TAX/DEBT	AMOUNT OF TAX	PURPOSE	MEASURE	% YES	% NO	RESULT	THRESHOLD
Siskiyou	Other	Siskiyou County	Special Tax	Sales Tax: Increase by 0.5%	Prisons, Jails, Correctional Facilities	S	52.1	47.9	Fail	Two-thirds
Imperial	San Diego/ Inland Empire	Central Union High School District	GO Bond	\$30,000,000	K-12 School Facility	К	70.2	29.8	Pass	55%
Riverside	San Diego/ Inland Empire	Hemet	Special Tax	Sales Tax: Impose 1% sales tax for 10 years.	Fire, Police Protection/Emergency Medical	Е	63.1	36.9	Fail	Two-thirds
San Bernardino	San Diego/ Inland Empire	Morongo Valley Community Services District	Special Tax	Parcel Tax: Replace the district's 3% benefit assessment property tax with an annual \$350 parcel tax beginning 2016-2017 to continue indefinitely.	Fire, Police Protection/Emergency Medical	E	39.5	60.5	Fail	Two-thirds

Appendix C

SUMMARY OF LOCAL GOVERNMENT BOND AND TAX MEASURES BY TYPE OF TAX

TABLE C
SUMMARY OF LOCAL GOVERNMENT BOND AND TAX MEASURES BY TYPE OF TAX, PRIMARY ELECTION, JUNE 7, 2016

				•	·					
COUNTY	REGION	AGENCY NAME	TYPE OF TAX/DEBT	AMOUNT OF TAX	PURPOSE	MEASURE	% YES	% NO	RESULT	THRESHOLD
Yolo	Central Valley	Davis	General Tax	Business License Tax: Up to 10% on gross receipts of marijuana businesses	Other Purpose	С	78.9	21.1	Pass	Majority
Modoc	Other	Alturas	General Tax	Business Tax: Levy 10% tax on gross receipts for marijuana collective or cooperative	Other Purpose	G	81.7	18.3	Pass	Majority
Contra Costa	Bay Area	Pittsburg	General Tax	Sales Tax: Extend 0.5% tax for 18 years.	Other Capital Improvements, Public Works	М	81.6	18.4	Pass	Majority
Tehama	Central Valley	Corning	General Tax	Sales Tax: Increase 1/2 of 1%	Fire, Police Protection/Emergency Medical	Α	64.5	35.5	Pass	Majority
Solano	Bay Area	Solano County	General Tax	Sales Tax: Increase 1/2 of 1% for 5 years	Other Purpose	Н	44.3	55.7	Fail	Majority
Napa	Bay Area	Napa County	General Tax	Sales Tax: Increase by 0.25%	Other Purpose	Y	45.5	58.5	Fail	Majority
Los Angeles	Los Angeles	Compton	General Tax	Sales Tax: Increase by 1%.	Other Purpose	Р	50.8	49.2	Pass	Majority
Yuba	Central Valley	Marysville	General Tax	Sales Tax: Increase by 1% for 10 years.	Other Purpose	С	54.7	45.3	Pass	Majority
Santa Clara	Bay Area	San Jose	General Tax	Sales Tax: Increase sales tax by 0.25% for 15 years	Other Purpose	В	61.4	38.6	Pass	Majority
Los Angeles	Los Angeles	Long Beach	General Tax	Sales Tax: Increase sales tax by 1% for 6 years.	Other Purpose	А	60.3	39.7	Pass	Majority
Yolo	Central Valley	Davis	General Tax	Transient Occupancy Tax: Increase TOT to 12%	Other Purpose	В	63.8	36.2	Pass	Majority
Los Angeles	Los Angeles	Carson	General Tax	Utility User Tax: Extend 2% UUT for 7 years.	Other Purpose	С	69.5	30.5	Pass	Majority

TABLE C
SUMMARY OF LOCAL GOVERNMENT BOND AND TAX MEASURES BY TYPE OF TAX, PRIMARY ELECTION, JUNE 7, 2016

COUNTY	REGION	AGENCY NAME	TYPE OF TAX/DEBT	AMOUNT OF TAX	PURPOSE	MEASURE	% YES	% NO	RESULT	THRESHOLD
Los Angeles	Los Angeles	Glendale	General Tax	Utility User Tax: Repeal UUT	Other Purpose	N	28.5	71.5	Fail	Majority
Monterey	Other	San Antonio Union Elementary School District	GO Bond	\$2,100,000	K-12 School Facility	Α	63.4	35.6	Pass	55%
Shasta	Central Valley	Junction Elementary School District	GO Bond	\$3,500,000	K-12 School Facility	А	62.7	37.3	Pass	55%
El Dorado	Central Valley	Camino Union Elementary School District	GO Bond	\$4,000,000	K-12 School Facility	Н	71.3	28.7	Pass	55%
Napa	Bay Area	Pope Valley Union Elementary School District	GO Bond	\$4,000,000	K-12 School Facility	A	59.1	40.9	Pass	55%
Shasta	Central Valley	Black Butte Union Elementary School District	GO Bond	\$4,000,000	K-12 School Facility	В	62.5	37.5	Pass	55%
Ventura, Santa Barbara	Los Angeles, Other	Cuyama Joint Unified School District	GO Bond	\$6,000,000	K-12 School Facility	Q	74.4	25.6	Pass	55%

TABLE C
SUMMARY OF LOCAL GOVERNMENT BOND AND TAX MEASURES BY TYPE OF TAX, PRIMARY ELECTION, JUNE 7, 2016

COUNTY	REGION	AGENCY NAME	TYPE OF TAX/DEBT	AMOUNT OF TAX	PURPOSE	MEASURE	% YES	% NO	RESULT	THRESHOLD
Humboldt, Trinity	Other	Klamath- Trinity Joint Unified School District	GO Bond	\$6,500,000	K-12 School Facility	D	61.1	38.9	Pass	55%
Merced	Central Valley	Ballico- Cressey Elementary School District	GO Bond	\$6,500,000	K-12 School Facility	U	61.3	38.7	Pass	55%
Tulare	Central Valley	Burton Elementary School District	GO Bond	\$6,500,000	K-12 School Facility	В	51.7	48.4	Fail	55%
Kings	Central Valley	Pioneer Union Elementary School District	GO Bond	\$7,000,000	K-12 School Facility	Р	50.9	49.1	Fail	55%
El Dorado	Central Valley	Mother Lode Union Elementary School District	GO Bond	\$7,500,000	K-12 School Facility	С	58.1	41.9	Pass	55%
Kern	Central Valley	Wasco Union School District	GO Bond	\$9,400,000	K-12 School Facility	E	67.3	32.7	Pass	55%
Kern	Central Valley	Wasco Union School District	GO Bond	\$9,700,000	K-12 School Facility	D	68.6	31.4	Pass	55%

TABLE C
SUMMARY OF LOCAL GOVERNMENT BOND AND TAX MEASURES BY TYPE OF TAX, PRIMARY ELECTION, JUNE 7, 2016

COUNTY	REGION	AGENCY NAME	TYPE OF TAX/DEBT	AMOUNT OF TAX	PURPOSE	MEASURE	% YES	% NO	RESULT	THRESHOLD
Fresno, Kings, Tulare	Central Valley	Kings Canyon Joint Unified School District	GO Bond	\$10,000,000	K-12 School Facility	А	66.0	34.0	Pass	55%
Fresno, Kings, Tulare	Central Valley	Kingsburg Elementary Charter School District	GO Bond	\$10,000,000	K-12 School Facility	А	66.0	34.0	Pass	55%
Kern	Central Valley	Beardsley School District	GO Bond	\$12,000,000	K-12 School Facility	А	62.7	37.3	Pass	55%
Fresno, Tulare	Central Valley	Cutler-Orosi Joint Unified School District	GO Bond	\$16,000,000	K-12 School Facility	Е	68.9	31.1	Pass	55%
Kern	Central Valley	Fairfax Elementary School District	GO Bond	\$19,000,000	K-12 School Facility	В	69.9	30.1	Pass	55%
Lake	Other	Kelseyville Unified School District	GO Bond	\$24,000,000	K-12 School Facility	U	61.7	38.3	Pass	55%
Alameda	Bay Area	Albany Unified School District	GO Bond	\$25,000,000	K-12 School Facility	Е	73.6	26.4	Pass	55%
Contra Costa	Bay Area	Orinda	GO Bond	\$25,000,000	Flood Control, Storm Drainage	L	68.5	31.5	Pass	Two-thirds

TABLE C
SUMMARY OF LOCAL GOVERNMENT BOND AND TAX MEASURES BY TYPE OF TAX, PRIMARY ELECTION, JUNE 7, 2016

COUNTY	REGION	AGENCY NAME	TYPE OF TAX/DEBT	AMOUNT OF TAX	PURPOSE	MEASURE	% YES	% NO	RESULT	THRESHOLD
San Mateo	Bay Area	Ravenswood City School District	GO Bond	\$26,000,000	K-12 School Facility	Н	86.7	13.3	Pass	55%
Imperial	San Diego/Inland Empire	Central Union High School District	GO Bond	\$30,000,000	K-12 School Facility	К	70.2	29.8	Pass	55%
Ventura	Los Angeles	Santa Paula Unified School District	GO Bond	\$39,600,000	K-12 School Facility	Р	60.6	39.5	Pass	55%
Kern	Central Valley	General Shafter School District	GO Bond	\$40,000,000	K-12 School Facility	С	54.4	45.6	Fail	55%
Alameda	Bay Area	Lammersville Joint Unified School District	GO Bond	\$56,000,000	K-12 School Facility	L	61.9	38.2	Pass	55%
Los Angeles	Los Angeles	Hermosa Beach City School District	GO Bond	\$59,000,000	K-12 School Facility	S	59.7	40.3	Pass	55%
Contra Costa	Bay Area	Walnut Creek School District	GO Bond	\$60,000,000	K-12 School Facility	D	73.1	26.9	Pass	55%
Santa Clara	Bay Area	Franklin- McKinley School District	GO Bond	\$67,400,000	K-12 School Facility	Н	78.2	21.8	Pass	55%

TABLE C
SUMMARY OF LOCAL GOVERNMENT BOND AND TAX MEASURES BY TYPE OF TAX, PRIMARY ELECTION, JUNE 7, 2016

COUNTY	REGION	AGENCY NAME	TYPE OF TAX/DEBT	AMOUNT OF TAX	PURPOSE	MEASURE	% YES	% NO	RESULT	THRESHOLD
Alameda	Bay Area	Albany Unified School District	GO Bond	\$70,000,000	K-12 School Facility	В	69.0	31.0	Pass	Two-thirds
Contra Costa	Bay Area	Lafayette Elementary School District	GO Bond	\$70,000,000	K-12 School Facility	С	73.8	26.2	Pass	55%
Alameda	Bay Area	Castro Valley Unified School District	GO Bond	\$123,000,000	K-12 School Facility	G	69.2	30.9	Pass	55%
Placer	Central Valley	Placer Union High School District	GO Bond	\$135,000,000	K-12 School Facility	С	50.9	49.2	Fail	55%
Santa Clara	Bay Area	Alum Rock Union Elementary School District	GO Bond	\$140,000,000	K-12 School Facility	I	78.8	21.3	Pass	55%
Contra Costa	Bay Area	Brentwood Union School District	GO Bond	\$158,000,000	K-12 School Facility	В	57.3	42.7	Pass	55%
Santa Clara	Bay Area	Gilroy Unified School District	GO Bond	\$170,000,000	K-12 School Facility	E	60.9	39.1	Pass	55%

TABLE C
SUMMARY OF LOCAL GOVERNMENT BOND AND TAX MEASURES BY TYPE OF TAX, PRIMARY ELECTION, JUNE 7, 2016

COUNTY	REGION	AGENCY NAME	TYPE OF TAX/DEBT	AMOUNT OF TAX	PURPOSE	MEASURE	% YES	% NO	RESULT	THRESHOLD
Los Angeles	Los Angeles	Santa Clarita Community College District	GO Bond	\$230,000,000	College, University Facility	E	58.5	41.5	Pass	55%
Alameda, Contra Costa	Bay Area	Livermore Valley Joint Unified School District	GO Bond	\$245,000,000	K-12 School Facility	J	66.8	33.2	Pass	55%
Napa	Bay Area	Fairfield- Suisun Unified School District	GO Bond	\$249,000,000	K-12 School Facility	J	56.4	43.6	Pass	55%
Marin	Bay Area	Marin Community College District	GO Bond	\$265,000,000	College, University Facility	В	64.0	36.0	Pass	55%
Napa	Bay Area	Napa Valley Unified School District	GO Bond	\$269,000,000	K-12 School Facility	Н	56.0	44.0	Pass	55%
Alameda	Bay Area	Dublin Unified School District	GO Bond	\$283,000,000	K-12 School Facility	Н	60.2	39.8	Pass	55%
Los Angeles	Los Angeles	Montebello Unified School District	GO Bond	\$300,000,000	K-12 School Facility	GS	78.0	22.0	Pass	55%

TABLE C
SUMMARY OF LOCAL GOVERNMENT BOND AND TAX MEASURES BY TYPE OF TAX, PRIMARY ELECTION, JUNE 7, 2016

COUNTY	REGION	AGENCY NAME	TYPE OF TAX/DEBT	AMOUNT OF TAX	PURPOSE	MEASURE	% YES	% NO	RESULT	THRESHOLD
Monterey, San Benito, Santa Cruz	Other	Cabrillo Community College District	GO Bond	\$310,000,000	College, University Facility	Q	53.6	46.4	Fail	55%
Orange	Los Angeles	Irvine	GO Bond	\$319,000,000	K-12 School Facility	Е	60.2	39.8	Pass	55%
San Francisco	Bay Area	San Francisco City & County	GO Bond	\$350,000,000	Fire, Police Protection/Emergency Medical	А	79.3	20.7	Pass	Two-thirds
Kings, Tulare, Fresno, Madera	Central Valley	State Center Community College District	GO Bond	\$485,000,000	College, University Facility	С	66.0	34.1	Pass	55%
Los Angeles	Los Angeles	Long Beach Community College District	GO Bond	\$850,000,000	College, University Facility	LB	64.5	35.5	Pass	55%
Alameda, Contra Costa	Bay Area	Chabot-Las Positas Community College District	GO Bond	\$950,000,000	College, University Facility	А	64.5	35.5	Pass	55%
Santa Cruz	Other	Santa Cruz Library Facilities Financing Authority Community Facilities District No 2016-1	GO Bond, Special Tax	General Obligation Bond: \$67,000,000. Parcel Tax: \$49.50 per residential unit and \$86 per commercial, agricultural and recreational parcel for 30 years.	Other Purpose	S	70.4	29.6	Pass	Two-thirds

TABLE C
SUMMARY OF LOCAL GOVERNMENT BOND AND TAX MEASURES BY TYPE OF TAX, PRIMARY ELECTION, JUNE 7, 2016

COUNTY	REGION	AGENCY NAME	TYPE OF TAX/DEBT	AMOUNT OF TAX	PURPOSE	MEASURE	% YES	% NO	RESULT	THRESHOLD
Sacramento	Central Valley	Sacramento	Special Tax	Marijuana Cultivation Tax: Increasing tax from 4% to 5%.	Other Purpose	Y	65.9	34.1	Fail	Two-thirds
Alameda	Bay Area	Fremont Unified School District	Special Tax	Parcel Tax: \$73 per parcel per year for 9 years.	K-12 School Facility	I	70.3	29.7	Pass	Two-thirds
Alameda	Bay Area	Piedmont	Special Tax	Parcel Tax: Increase in maximum parcel tax.	Fire, Police Protection/Emergency Medical	F	70.0	30.0	Pass	Two-thirds
Alameda, Contra Costa, Marin, Napa, San Francisco, San Mateo, Santa Clara, Solano, Sonoma	Bay Area	San Francisco Bay Restoration Authority	Special Tax	Parcel Tax: \$12 per year per parcel for 20 years.	Other Purpose	AA	70.6	29.4	Pass	Two-thirds
Contra Costa	Bay Area	Clayton Community Facility District 2007-1 (Trails and Landscape Maintenance District)	Special Tax	Parcel Tax: \$234.84 per year per parcel for 10 years	Other Purpose	Н	79.2	20.8	Pass	Two-thirds

TABLE C
SUMMARY OF LOCAL GOVERNMENT BOND AND TAX MEASURES BY TYPE OF TAX, PRIMARY ELECTION, JUNE 7, 2016

COUNTY	REGION	AGENCY NAME	TYPE OF TAX/DEBT	AMOUNT OF TAX	PURPOSE	MEASURE	% YES	% NO	RESULT	THRESHOLD
Contra Costa	Bay Area	Oakley	Special Tax	Parcel Tax: \$7.75 per month per parcel for 30 years.	Other, Multiple Educational Uses (Equipment, etc.)	К	54.7	45.3	Fail	Two-thirds
Kern	Central Valley	Bear Valley Community Services District	Special Tax	Parcel Tax: \$247 per parcel	Fire, Police Protection/Emergency Medical	G	58.9	41.1	Fail	Two-thirds
Marin	Bay Area	San Rafael	Special Tax	Parcel Tax: Increase to \$59 per parcel per year for 9 years.	Public Building	D	69.1	30.9	Pass	Two-thirds
Mono	Other	Mammoth Unified School District	Special Tax	Parcel Tax: Extend \$59 parcel tax for 5 years.	K-12 School Facility	G	79.7	20.4	Pass	Two-thirds
Sacramento	Central Valley	Sacramento	Special Tax	Parcel Tax: Extend city's library parcel tax for 10 years at an initial rate of \$31.53 per parcel and remove cap.	Other Purpose	Х	79.1	20.9	Pass	Two-thirds
San Bernardino	San Diego/Inland Empire	Morongo Valley Community Services District	Special Tax	Parcel Tax: Replace the district's 3% benefit assessment property tax with an annual \$350 parcel tax beginning 2016-2017 to continue indefinitely.	Fire, Police Protection/Emergency Medical	Е	39.5	60.5	Fail	Two-thirds

TABLE C
SUMMARY OF LOCAL GOVERNMENT BOND AND TAX MEASURES BY TYPE OF TAX, PRIMARY ELECTION, JUNE 7, 2016

COUNTY	REGION	AGENCY NAME	TYPE OF TAX/DEBT	AMOUNT OF TAX	PURPOSE	MEASURE	% YES	% NO	RESULT	THRESHOLD
San Luis Obispo	Other	Cayucos Fire Protection District	Special Tax	Parcel Tax: Increase parcel tax to \$125 per unit.	Fire, Police Protection/Emergency Medical	C-16	36.1	63.9	Fail	Two-thirds
San Mateo	Bay Area	Jefferson Union High School District	Special Tax	Parcel Tax: Extend and increase parcel tax to \$60 per parcel for 10 years.	Other Purpose	E	74.2	25.8	Pass	Two-thirds
San Mateo	Bay Area	Pacifica School District	Special Tax	Parcel Tax: Increase parcel tax to \$118 per parcel for 10 years.	Other Purpose	D	77.5	22.5	Pass	Two-thirds
San Mateo	Bay Area	San Mateo County	Special Tax	Parcel Tax: Extend parcel tax of \$65 per parcel for 4 years.	Fire, Police Protection/Emergency Medical	G	76.2	23.8	Pass	Two-thirds
Santa Clara	Bay Area	Moreland School District	Special Tax	Parcel Tax: Extend and increase parcel tax to \$142 a year.	Other Purpose	G	73.7	26.3	Pass	Two-thirds
Santa Clara, Santa Cruz	Bay Area, Other	Lakeside Joint School District	Special Tax	Parcel Tax: \$820 per parcel for 10 years.	K-12 School Facility	J	65.3	34.7	Fail	Two-thirds
Santa Cruz	Other	Live Oak School District	Special Tax	Parcel Tax: \$98 per parcel for 12 years	Other Purpose	R	80.1	19.9	Pass	Two-thirds
Siskiyou	Other	Siskiyou County Service Area No 6	Special Tax	Parcel Tax: \$5 per legal secured parcel	Other, Multiple Health Care Purposes (Equipment, etc.)	R	51.4	48.6	Fail	Two-thirds
Alameda	Bay Area	Hayward	Special Tax	Utility User Tax: Renew existing UTT of 5.5% for 20 years.	Fire, Police Protection/Emergency Medical	D	73.3	26.7	Pass	Two-thirds
Kern	Central Valley	Kern County	Special Tax	Sales Tax: Increase tax by 1/8% for 8 years.	Other Purpose	F	51.7	48.3	Fail	Two-thirds

TABLE C
SUMMARY OF LOCAL GOVERNMENT BOND AND TAX MEASURES BY TYPE OF TAX, PRIMARY ELECTION, JUNE 7, 2016

COUNTY	REGION	AGENCY NAME	TYPE OF TAX/DEBT	AMOUNT OF TAX	PURPOSE	MEASURE	% YES	% NO	RESULT	THRESHOLD
Kings	Central Valley	Kings County	Special Tax	Sales Tax: Increase sales tax by 0.25%	Fire, Police Protection/Emergency Medical	К	66.3	33.7	Fail	Two-thirds
Riverside	San Diego/ Inland Empire	Hemet	Special Tax	Sales Tax: Impose 1% sales tax for 10 years.	Fire, Police Protection/Emergency Medical	E	63.1	36.9	Fail	Two-thirds
Sacramento	Central Valley	Isleton	Special Tax	Sales Tax: Increase sales tax by 1/2 % for 5 years.	Fire, Police Protection/Emergency Medical	В	72.3	27.7	Pass	Two-thirds
San Benito	Other	San Benito County	Special Tax	Sales Tax: Impose an additional sales tax of 1/2% for 30 years for road repair/maintenance, relieve congestion, improve traffic flow, bicycle/pedestrian safety, transit for youth/seniors/disabled.	Other Purpose	Р	59.8	40.2	Fail	Two-thirds
Siskiyou	Other	Siskiyou County	Special Tax	Sales Tax: Increase by 0.5%	Prisons, Jails, Correctional Facilities	S	52.1	47.9	Fail	Two-thirds

Appendix D

SUMMARY OF LOCAL GOVERNMENT BOND AND TAX MEASURES BY PURPOSE

TABLE D
SUMMARY OF LOCAL GOVERNMENT BOND AND TAX MEASURES BY PURPOSE, PRIMARY ELECTION, JUNE 7, 2016

COUNTY	REGION	AGENCY NAME	TYPE OF TAX/DEBT	AMOUNT OF TAX	PURPOSE	MEASURE	% YES	% NO	RESULT	THRESHOLD
Alameda, Contra Costa	Bay Area	Chabot-Las Positas Community College District	GO Bond	\$950,000,000	College, University Facility	А	64.5	35.5	Pass	55%
Kings, Tulare, Fresno, Madera	Central Valley	State Center Community College District	GO Bond	\$485,000,000	College, University Facility	С	66.0	34.1	Pass	55%
Los Angeles	Los Angeles	Long Beach Community College District	GO Bond	\$850,000,000	College, University Facility	LB	64.5	35.5	Pass	55%
Los Angeles	Los Angeles	Santa Clarita Community College District	GO Bond	\$230,000,000	College, University Facility	Е	58.5	41.5	Pass	55%
Marin	Bay Area	Marin Community College District	GO Bond	\$265,000,000	College, University Facility	В	64.0	36.0	Pass	55%
Monterey, San Benito, Santa Cruz	Other	Cabrillo Community College District	GO Bond	\$310,000,000	College, University Facility	Q	53.6	46.4	Fail	55%
Alameda	Bay Area	Hayward	Special Tax	Utility User Tax: Renew existing UTT of 5.5% for 20 years.	Fire, Police Protection/Emergency Medical	D	73.3	26.7	Pass	Two-thirds
Alameda	Bay Area	Piedmont	Special Tax	Parcel Tax: Increase in maximum parcel tax.	Fire, Police Protection/Emergency Medical	F	70.0	30.0	Pass	Two-thirds

TABLE D
SUMMARY OF LOCAL GOVERNMENT BOND AND TAX MEASURES BY PURPOSE, PRIMARY ELECTION, JUNE 7, 2016

COUNTY	REGION	AGENCY NAME	TYPE OF TAX/DEBT	AMOUNT OF TAX	PURPOSE	MEASURE	% YES	% NO	RESULT	THRESHOLD
Kern	Central Valley	Bear Valley Community Services District	Special Tax	Parcel Tax: \$247 per parcel	Fire, Police Protection/Emergency Medical	G	58.9	41.1	Fail	Two-thirds
Kings	Central Valley	Kings County	Special Tax	Sales Tax: Increase sales tax by 0.25%	Fire, Police Protection/Emergency Medical	К	66.3	33.7	Fail	Two-thirds
Riverside	San Diego/ Inland Empire	Hemet	Special Tax	Sales tax: Impose 1% sales tax for 10 years.	Fire, Police Protection/Emergency Medical	Е	63.1	36.9	Fail	Two-thirds
Sacramento	Central Valley	Isleton	Special Tax	Sales Tax: Increase sales tax by 1/2 % for 5 years.	Fire, Police Protection/Emergency Medical	В	72.3	27.7	Pass	Two-thirds
San Bernardino	San Diego/Inland Empire	Morongo Valley Community Services District	Special Tax	Parcel Tax: Replace the district's 3% benefit assessment property tax with an annual \$350 parcel tax beginning 2016-2017 to continue indefinitely.	Fire, Police Protection/Emergency Medical	E	39.5	60.5	Fail	Two-thirds
San Francisco	Bay Area	San Francisco City & County	GO Bond	\$350,000,000	Fire, Police Protection/Emergency Medical	А	79.3	20.7	Pass	Two-thirds
San Luis Obispo	Other	Cayucos Fire Protection District	Special Tax	Parcel Tax: Increase parcel tax to \$125 per unit.	Fire, Police Protection/Emergency Medical	C-16	36.1	63.9	Fail	Two-thirds
San Mateo	Bay Area	San Mateo County	Special Tax	Parcel Tax: Extend parcel tax of \$65 per parcel for 4 years.	Fire, Police Protection/Emergency Medical	G	76.2	23.8	Pass	Two-thirds

TABLE D
SUMMARY OF LOCAL GOVERNMENT BOND AND TAX MEASURES BY PURPOSE, PRIMARY ELECTION, JUNE 7, 2016

COUNTY	REGION	AGENCY NAME	TYPE OF TAX/DEBT	AMOUNT OF TAX	PURPOSE	MEASURE	% YES	% NO	RESULT	THRESHOLD
Tehama	Central Valley	Corning	General Tax	Sales Tax: Increase 1/2 of 1%	Fire, Police Protection/Emergency Medical	А	64.5	35.5	Pass	Majority
Contra Costa	Bay Area	Orinda	GO Bond	\$25,000,000	Flood Control, Storm Drainage	L	68.5	31.5	Pass	Two-thirds
Alameda	Bay Area	Albany Unified School District	GO Bond	\$70,000,000	K-12 School Facility	В	69.0	31.0	Pass	Two-thirds
Alameda	Bay Area	Albany Unified School District	GO Bond	\$25,000,000	K-12 School Facility	Е	73.6	26.4	Pass	55%
Alameda	Bay Area	Castro Valley Unified School District	GO Bond	\$123,000,000	K-12 School Facility	G	69.2	30.9	Pass	55%
Alameda	Bay Area	Dublin Unified School District	GO Bond	\$283,000,000	K-12 School Facility	Н	60.2	39.8	Pass	55%
Alameda	Bay Area	Fremont Unified School District	Special Tax	Parcel Tax: \$73 per parcel per year for 9 years.	K-12 School Facility	I	70.3	29.7	Pass	Two-thirds
Alameda	Bay Area	Lammersville Joint Unified School District	GO Bond	\$56,000,000	K-12 School Facility	L	61.9	38.2	Pass	55%

TABLE D
SUMMARY OF LOCAL GOVERNMENT BOND AND TAX MEASURES BY PURPOSE, PRIMARY ELECTION, JUNE 7, 2016

COUNTY	REGION	AGENCY NAME	TYPE OF TAX/DEBT	AMOUNT OF TAX	PURPOSE	MEASURE	% YES	% NO	RESULT	THRESHOLD
Alameda, Contra Costa	Bay Area	Livermore Valley Joint Unified School District	GO Bond	\$245,000,000	K-12 School Facility	J	66.8	33.2	Pass	55%
Contra Costa	Bay Area	Brentwood Union School District	GO Bond	\$158,000,000	K-12 School Facility	В	57.3	42.7	Pass	55%
Contra Costa	Bay Area	Lafayette Elementary School District	GO Bond	\$70,000,000	K-12 School Facility	С	73.8	26.2	Pass	55%
Contra Costa	Bay Area	Walnut Creek School District	GO Bond	\$60,000,000	K-12 School Facility	D	73.1	26.9	Pass	55%
El Dorado	Central Valley	Camino Union Elementary School District	GO Bond	\$4,000,000	K-12 School Facility	Н	71.3	28.7	Pass	55%
El Dorado	Central Valley	Mother Lode Union Elementary School District	GO Bond	\$7,500,000	K-12 School Facility	С	58.1	41.9	Pass	55%
Fresno, Kings, Tulare	Central Valley	Kings Canyon Joint Unified School District	GO Bond	\$10,000,000	K-12 School Facility	А	66.0	34.0	Pass	55%

TABLE D
SUMMARY OF LOCAL GOVERNMENT BOND AND TAX MEASURES BY PURPOSE, PRIMARY ELECTION, JUNE 7, 2016

COUNTY	REGION	AGENCY NAME	TYPE OF TAX/DEBT	AMOUNT OF TAX	PURPOSE	MEASURE	% YES	% NO	RESULT	THRESHOLD
Fresno, Kings, Tulare	Central Valley	Kingsburg Elementary Charter School District	GO Bond	\$10,000,000	K-12 School Facility	А	66.0	34.0	Pass	55%
Fresno, Tulare	Central Valley	Cutler-Orosi Joint Unified School District	GO Bond	\$16,000,000	K-12 School Facility	E	68.9	31.1	Pass	55%
Humboldt, Trinity	Other	Klamath- Trinity Joint Unified School District	GO Bond	\$6,500,000	K-12 School Facility	D	61.1	38.9	Pass	55%
Imperial	San Diego/Inland Empire	Central Union High School District	GO Bond	\$30,000,000	K-12 School Facility	К	70.2	29.8	Pass	55%
Kern	Central Valley	Beardsley School District	GO Bond	\$12,000,000	K-12 School Facility	А	62.7	37.3	Pass	55%
Kern	Central Valley	Fairfax Elementary School District	GO Bond	\$19,000,000	K-12 School Facility	В	69.9	30.1	Pass	55%
Kern	Central Valley	General Shafter School District	GO Bond	\$40,000,000	K-12 School Facility	С	54.4	45.6	Fail	55%
Kern	Central Valley	Wasco Union School District	GO Bond	\$9,700,000	K-12 School Facility	D	68.6	31.4	Pass	55%

TABLE D
SUMMARY OF LOCAL GOVERNMENT BOND AND TAX MEASURES BY PURPOSE, PRIMARY ELECTION, JUNE 7, 2016

COUNTY	REGION	AGENCY NAME	TYPE OF TAX/DEBT	AMOUNT OF TAX	PURPOSE	MEASURE	% YES	% NO	RESULT	THRESHOLD
Kern	Central Valley	Wasco Union School District	GO Bond	\$9,400,000	K-12 School Facility	E	67.3	32.7	Pass	55%
Kings	Central Valley	Pioneer Union Elementary School District	GO Bond	\$7,000,000	K-12 School Facility	Р	50.9	49.1	Fail	55%
Lake	Other	Kelseyville Unified School District	GO Bond	\$24,000,000	K-12 School Facility	U	61.7	38.3	Pass	55%
Los Angeles	Los Angeles	Hermosa Beach City School District	GO Bond	\$59,000,000	K-12 School Facility	S	59.7	40.3	Pass	55%
Los Angeles	Los Angeles	Montebello Unified School District	GO Bond	\$300,000,000	K-12 School Facility	GS	78.0	22.0	Pass	55%
Merced	Central Valley	Ballico- Cressey Elementary School District	GO Bond	\$6,500,000	K-12 School Facility	U	61.3	38.7	Pass	55%
Mono	Other	Mammoth Unified School District	Special Tax	Parcel Tax: Extend \$59 parcel tax for 5 years.	K-12 School Facility	G	79.7	20.4	Pass	Two-thirds
Monterey	Other	San Antonio Union Elementary School District	GO Bond	\$2,100,000	K-12 School Facility	А	63.4	35.6	Pass	55%

TABLE D
SUMMARY OF LOCAL GOVERNMENT BOND AND TAX MEASURES BY PURPOSE, PRIMARY ELECTION, JUNE 7, 2016

COUNTY	REGION	AGENCY NAME	TYPE OF TAX/DEBT	AMOUNT OF TAX	PURPOSE	MEASURE	% YES	% NO	RESULT	THRESHOLD
Napa	Bay Area	Fairfield- Suisun Unified School District	GO Bond	\$249,000,000	K-12 School Facility	J	56.4	43.6	Pass	55%
Napa	Bay Area	Napa Valley Unified School District	GO Bond	\$269,000,000	K-12 School Facility	Н	56.0	44.0	Pass	55%
Napa	Bay Area	Pope Valley Union Elementary School District	GO Bond	\$4,000,000	K-12 School Facility	А	59.1	40.9	Pass	55%
Orange	Los Angeles	Irvine	GO Bond	\$319,000,000	K-12 School Facility	E	60.2	39.8	Pass	55%
Placer	Central Valley	Placer Union High School District	GO Bond	\$135,000,000	K-12 School Facility	С	50.9	49.2	Fail	55%
San Mateo	Bay Area	Ravenswood City School District	GO Bond	\$26,000,000	K-12 School Facility	Н	86.7	13.3	Pass	55%
Santa Clara	Bay Area	Alum Rock Union Elementary School District	GO Bond	\$140,000,000	K-12 School Facility	I	78.8	21.3	Pass	55%
Santa Clara	Bay Area	Franklin- McKinley School District	GO Bond	\$67,400,000	K-12 School Facility	Н	78.2	21.8	Pass	55%

TABLE D
SUMMARY OF LOCAL GOVERNMENT BOND AND TAX MEASURES BY PURPOSE, PRIMARY ELECTION, JUNE 7, 2016

COUNTY	REGION	AGENCY NAME	TYPE OF TAX/DEBT	AMOUNT OF TAX	PURPOSE	MEASURE	% YES	% NO	RESULT	THRESHOLD
Santa Clara	Bay Area	Gilroy Unified School District	GO Bond	\$170,000,000	K-12 School Facility	E	60.9	39.1	Pass	55%
Santa Clara, Santa Cruz	Bay Area, Other	Lakeside Joint School District	Special Tax	Parcel Tax: \$820 per parcel for 10 years.	K-12 School Facility	J	65.3	34.7	Fail	Two-thirds
Shasta	Central Valley	Black Butte Union Elementary School District	GO Bond	\$4,000,000	K-12 School Facility	В	62.5	37.5	Pass	55%
Shasta	Central Valley	Junction Elementary School District	GO Bond	\$3,500,000	K-12 School Facility	А	62.7	37.3	Pass	55%
Tulare	Central Valley	Burton Elementary School District	GO Bond	\$6,500,000	K-12 School Facility	В	51.7	48.4	Fail	55%
Ventura	Los Angeles	Santa Paula Unified School District	GO Bond	\$39,600,000	K-12 School Facility	Р	60.6	39.5	Pass	55%
Ventura, Santa Barbara	Los Angeles, Other	Cuyama Joint Unified School District	GO Bond	\$6,000,000	K-12 School Facility	Q	74.4	25.6	Pass	55%
Contra Costa	Bay Area	Pittsburg	General Tax	Sales Tax: Extend 0.5% tax for 18 years.	Other Capital Improvements, Public Works	M	81.6	18.4	Pass	Majority

TABLE D
SUMMARY OF LOCAL GOVERNMENT BOND AND TAX MEASURES BY PURPOSE, PRIMARY ELECTION, JUNE 7, 2016

COUNTY	REGION	AGENCY NAME	TYPE OF TAX/DEBT	AMOUNT OF TAX	PURPOSE	MEASURE	% YES	% NO	RESULT	THRESHOLD
Alameda, Contra Costa, Marin, Napa, San Francisco, San Mateo, Santa Clara, Solano, Sonoma	Bay Area	San Francisco Bay Restoration Authority	Special Tax	Parcel Tax: \$12 per year per parcel for 20 years.	Other Purpose	AA	70.6	29.4	Pass	Two-thirds
Contra Costa	Bay Area	Clayton Community Facility District 2007-1 (Trails and Landscape Maintenance District)	Special Tax	Parcel Tax: \$234.84 per year per parcel for 10 years	Other Purpose	Н	79.2	20.8	Pass	Two-thirds
Kern	Central Valley	Kern County	Special Tax	Transaction and Use Tax: Increase tax by 1/8% for 8 years.	Other Purpose	F	51.7	48.3	Fail	Two-thirds
Los Angeles	Los Angeles	Carson	General Tax	Utility User Tax: Extend 2% UUT for 7 years.	Other Purpose	С	69.5	30.5	Pass	Majority
Los Angeles	Los Angeles	Compton	General Tax	Sales Tax: Increase by 1%.	Other Purpose	Р	50.8	49.2	Pass	Majority
Los Angeles	Los Angeles	Glendale	General Tax	Utility User Tax: Repeal UUT	Other Purpose	N	28.5	71.5	Fail	Majority
Los Angeles	Los Angeles	Long Beach	General Tax	Sales Tax: Increase sales tax by 1% for 6 years.	Other Purpose	Α	60.3	39.7	Pass	Majority

TABLE D
SUMMARY OF LOCAL GOVERNMENT BOND AND TAX MEASURES BY PURPOSE, PRIMARY ELECTION, JUNE 7, 2016

COUNTY	REGION	AGENCY NAME	TYPE OF TAX/DEBT	AMOUNT OF TAX	PURPOSE	MEASURE	% YES	% NO	RESULT	THRESHOLD
Modoc	Other	Alturas	General Tax	Business Tax: Levy 10% tax on gross receipts for marijuana collective or cooperative	Other Purpose	G	81.7	18.3	Pass	Majority
Napa	Bay Area	Napa County	General Tax	Sales Tax: Increase by 0.25%	Other Purpose	Υ	45.5	58.5	Fail	Majority
Sacramento	Central Valley	Sacramento	Special Tax	Parcel Tax: Extend city's library parcel tax for 10 years at an initial rate of \$31.53 per parcel and remove cap.	Other Purpose	X	79.1	20.9	Pass	Two-thirds
Sacramento	Central Valley	Sacramento	Special Tax	Marijuana Cultivation Tax: Increasing tax from 4% to 5%.	Other Purpose	Y	65.9	34.1	Fail	Two-thirds
San Benito	Other	San Benito County	Special Tax	Sales Tax: Impose an additional sales tax of 1/2% for 30 years for road repair/maintenance, relieve congestion, improve traffic flow, bicycle/pedestrian safety, transit for youth/seniors/disabled.	Other Purpose	Р	59.8	40.2	Fail	Two-thirds
San Mateo	Bay Area	Jefferson Union High School District	Special Tax	Parcel Tax: Extend and increase parcel tax to \$60 per parcel for 10 years.	Other Purpose	E	74.2	25.8	Pass	Two-thirds
San Mateo	Bay Area	Pacifica School District	Special Tax	Parcel Tax: Increase parcel tax to \$118 per parcel for 10 years.	Other Purpose	D	77.5	22.5	Pass	Two-thirds

TABLE D
SUMMARY OF LOCAL GOVERNMENT BOND AND TAX MEASURES BY PURPOSE, PRIMARY ELECTION, JUNE 7, 2016

COUNTY	REGION	AGENCY NAME	TYPE OF TAX/DEBT	AMOUNT OF TAX	PURPOSE	MEASURE	% YES	% NO	RESULT	THRESHOLD
Santa Clara	Bay Area	Moreland School District	Special Tax	Parcel Tax: Extend and increase parcel tax to \$142 a year.	Other Purpose	G	73.7	26.3	Pass	Two-thirds
Santa Clara	Bay Area	San Jose	General Tax	Sales Tax: Increase sales tax by 0.25% for 15 years	Other Purpose	В	61.4	38.6	Pass	Majority
Santa Cruz	Other	Live Oak School District	Special Tax	Parcel Tax: \$98 per parcel for 12 years	Other Purpose	R	80.1	19.9	Pass	Two-thirds
Santa Cruz	Other	Santa Cruz Library Facilities Financing Authority Community Facilities District No 2016-1	GO Bond, Special Tax	General Obligation Bond: \$67,000,000. Parcel Tax: \$49.50 per residential unit and \$86 per commercial, agricultural and recreational parcel for 30 years.	Other Purpose	S	70.4	29.6	Pass	Two-thirds
Solano	Bay Area	Solano County	General Tax	Sales Tax: Increase 1/2 of 1% for 5 years	Other Purpose	Н	44.3	55.7	Fail	Majority
Yolo	Central Valley	Davis	General Tax	Transient Occupancy Tax: Increase TOT to 12%	Other Purpose	В	63.8	36.2	Pass	Majority
Yolo	Central Valley	Davis	General Tax	Business License Tax: Up to 10% on gross receipts of marijuana businesses	Other Purpose	С	78.9	21.1	Pass	Majority
Yuba	Central Valley	Marysville	General Tax	Sales Tax: Increase by 1% for 10 years.	Other Purpose	С	54.7	45.3	Pass	Majority
Contra Costa	Bay Area	Oakley	Special Tax	Parcel Tax: \$7.75 per month per parcel for 30 years.	Other, Multiple Educational Uses (Equipment, etc.)	K	54.7	45.3	Fail	Two-thirds

TABLE D
SUMMARY OF LOCAL GOVERNMENT BOND AND TAX MEASURES BY PURPOSE, PRIMARY ELECTION, JUNE 7, 2016

COUNTY	REGION	AGENCY NAME	TYPE OF TAX/DEBT	AMOUNT OF TAX	PURPOSE	MEASURE	% YES	% NO	RESULT	THRESHOLD
Siskiyou	Other	Siskiyou County Service Area No 6	Special Tax	Parcel Tax: \$5 per legal secured parcel	Other, Multiple Health Care Purposes (Equipment, etc.)	R	51.4	48.6	Fail	Two-thirds
Siskiyou	Other	Siskiyou County	Special Tax	Sales Tax: Increase by 0.5%	Prisons, Jails, Correctional Facilities	S	52.1	47.9	Fail	Two-thirds
Marin	Bay Area	San Rafael	Special Tax	Parcel Tax: Increase to \$59 per parcel per year for 9 years.	Public Building	D	69.1	30.9	Pass	Two-thirds