


CALIFORNIA DEBT AND INVESTMENT ADVISORY COMMISSION I CDIAC NO. 17.02



# RESULTS OF THE 2016 GENERAL ELECTION BOND AND TAX MEASURES APPEARING ON THE 2016 GENERAL BALLOTS NOVEMBER 8, 2016

CALIFORNIA DEBT AND INVESTMENT ADVISORY COMMISSION
CALIFORNIA STATE TREASURER, JOHN CHIANG, CHAIR
February 2017 | CDIAC # 17.02



### CALIFORNIA DEBT AND INVESTMENT ADVISORY COMMISSION

The California Debt and Investment Advisory Commission (CDIAC) provides information, education, and technical assistance on debt issuance and public fund investments to local public agencies and other public finance professionals. CDIAC was created to serve as the state's clearinghouse for public debt issuance information and to assist state and local agencies with the monitoring, issuance, and management of public debt.

#### **COMMISSION MEMBERS**

JOHN CHIANG
California State Treasurer and Chairman

EDMOND G. BROWN JR. Governor

BETTY T. YEE State Controller

MATTHEW M. DABABNEH State Assembly Member


DAVID BAUM Finance Director City of San Leandro

JOSÉ CISNEROS Treasurer and Tax Collector City and County of San Francisco

EXECUTIVE DIRECTOR MARK B. CAMPBELL

Additional information concerning this report or CDIAC programs may be obtained by contacting CDIAC directly via phone (916) 653-3269, fax (916) 654-7440, e-mail (cdiac@treasurer.ca.gov) or by visiting CDIAC's website: www.treasurer.ca.gov/cdiac.

All rights reserved. No part of the *Bond and Tax Measures Appearing on the 2016 General Ballots:* Results of the 2016 General Election may be reproduced without written credit given to CDIAC. Permission to reprint with written credit given to CDIAC is hereby granted.




## **CONTENTS**

INTRODU	JCTION	1
NOVEMB	SER 2016 GENERAL ELECTION RESULTS	3
Sui	mmary	3
Ge	neral Obligation Bond Measures	4
Tax	Measures	5
Res	sults by Region	6
COMPAR	ISON OF THE 2014 AND 2016 GENERAL ELECTIONS	8
Summar	y	10
FIGURES		
Figure 1	Measure Type and Threshold	1
Figure 2	Summary of Results for Fiscal Measures by Type, General Election, November 8, 2016	3
Figure 3	GO Bond Measures by Number and Volume, Results of the General Election, November 8, 2016	4
Figure 4	GO Bond Measures by Purpose, Results of General Election, November 8, 2016	4
Figure 5	Tax Measures, Results of the General Election, November 8, 2016	5
Figure 6	Tax Measures by Purpose, Results of the General Election, November 8, 2016	6
Figure 7	Counties Included in Region	6
Figure 8	Local Election Results by Region, 2016 General Election	7
Figure 9	Election Results by Vote Requirement, 2014 and 2016 General Elections	9

Figure 10	Election Results by Type of Measure, 2014 and 2016 General Elections	9
Figure 11	Local Election Results by Region, 2014 and 2016 General Elections	10
Figure 12	Election Results by Purpose, 2014 and 2016 General Elections	10
APPENDICE	ES	
Appendix A	Summary of Statewide Fiscal Measures, General Election, November 8, 2016	A-1
Appendix B	Summary of Local Government Bond and Tax Measures, by County, General Election, November 8, 2016	B-1
Appendix C	Summary of Local Government Bond and Tax Measures, by Region, General Election, November 8, 2016	C-1
Appendix D		D-1
Appendix E		E-1

## **ACKNOWLEDGEMENT**

Nova Edwards of the Research and Policy Analysis Unit compiled the data and prepared the analysis. Angelica Hernandez reviewed and edited the report.



## **INTRODUCTION**

Constitutional and statutory provisions require voters to authorize general obligation (GO) bonds issued by state and local governments. For bonds issued by the state, the authorization must be made through a statewide election. Local bonds must be approved by voters within the jurisdiction authorizing the bond. The state and local governments must also seek voter approval for levies of certain revenue exactions and taxes. For both state and local measures, the voter approval threshold depends on the type and purpose of the bond or tax (see Figure 1).

After each statewide election, the California Debt and Investment Advisory Commission (CDIAC) publishes a statistical summary and review of bond and tax measures appearing on state and local ballots. This report, the 31st in the series, summarizes the results of bond and tax measures on the November 8, 2016 General Election ballot. This report also contains appendices which summarize the measures by county, region, type of tax and purpose.

FIGURE 1
MEASURE TYPE AND THRESHOLD

BALLOT MEASURE	REQUIREMENT FOR PASSAGE
Local GO- Education (Prop. 39 limits)	55 percent
Local GO- Education (without Prop. 39 limits)	Two-thirds
Local GO- Non-Education	Two-thirds
Local Special Tax	Two-thirds
Local General Tax	Majority
State Bond and Tax	Majority



# NOVEMBER 2016 GENERAL ELECTION RESULTS

#### **SUMMARY**

- *Total measures* Voters considered seven statewide and 425 local fiscal measures. One local measure contained a special tax and GO bond combination.
- Approved measures –Voters approved 357 (82.6 percent) of the measures of which five were statewide measures and 352 local measures.
- Passage rates Local GO bond measures received the greatest support from voters with a 94.8 percent approval rate. (Figure 2)

FIGURE 2 SUMMARY OF RESULTS FOR FISCAL MEASURES BY TYPE GENERAL ELECTION. NOVEMBER 8, 2016

FISCAL MEASURE TYPE	TOTAL NUMBER	PASSED	PASSAGE RATE
STATE			
Carry Out Bag Charge Proceeds*	1	0	0.0%
Cigarette Tax	1	1	100.0%
Marijuana Legalization and Tax	1	1	100.0%
Medi-Cal Hospital Fee	1	1	100.0%
Personal Income Tax Extension	1	1	100.0%
Revenue Bonds	1	0	0.0%
K-14 School GO Bond	1	1	100.0%
LOCAL			
General Tax	135	113	83.7%
GO Bond	194	184	94.8%
Special Tax	95	55	57.9%
Special Tax/GO Bond	1	0	0.0%
TOTAL	432	357	82.6%

<sup>\*</sup> This charge would have required stores to deposit bag sale proceeds into a special fund for certain environmental projects.

## GENERAL OBLIGATION BOND MEASURES

- Strong support for GO bond measures
   Voters approved 94.4 percent of these measures. (Figure 3)
- Volume of approved measures Voters approved approximately \$40.3 billion in GO bond measures.
- K-12 educational focus 85.2 percent of the GO bond measures were for K-12 education. (Figure 4)
- Strong support for K-12 educational GO bonds – Voters approved 95.8 percent (approximately \$23.5 billion) of K-12 education GO bond measures.

 Strong support for community college GO bonds – Voters approved 92.9 percent (approximately \$7.5 billion) of community college GO bond measures.

#### FIGURE 3

GO BOND MEASURES BY NUMBER AND AUTHORIZED VOLUME (IN MILLIONS)\* RESULTS OF THE GENERAL ELECTION NOVEMBER 8, 2016

RESULT	NUMBER	VOLUME	PERCENT OF GO BOND MEASURES (BY NUMBER)
Fail	11	\$1,746	5.6%
Pass	185	\$40,008	94.4%
TOTAL	196	\$41,754	100.0%

<sup>\*</sup>Includes a local measure that is a special tax and GO bond combination.

FIGURE 4
GO BOND MEASURES BY PURPOSE\*
RESULTS OF THE GENERAL ELECTION, NOVEMBER 8, 2016

	TOTAL PROPOSED		PA	SSED
	М	MEASURES		SURES
PURPOSE	NUMBER	PERCENT OF MEASURES	NUMBER	PASSAGE RATE
College, University Facility	14	7.1%	13	92.9%
Fire, Police Protection/Emergency Medical	2	1.0%	2	100.0%
K-12 School Facility	167	85.2%	160	95.8%
Other Purpose	13	6.6%	10	76.9%
TOTAL	196	100.00%	185	94.4%

<sup>\*</sup>Includes a local measure that is a special tax and GO bond combination.

#### TAX MEASURES

- Support for tax measures Voters approved 72.9 percent of state and local (general and special) tax measures. (Figure 5)
- Support for local general tax measures

   Local general tax measures were greatly supported (83.7 percent passage rate).
- Majority vs. two-thirds voting requirement – The general tax measures only needed a majority of the vote to pass. If these measures had a two-thirds voting requirement, only 39.3 percent would have passed. In
- contrast, special tax measures, which require two-thirds voter approval to pass, were less supported (57.3 percent passage rate). If these measures required a majority vote, 89.6 percent of the measures would have passed.
- Purpose of taxes Most of the tax measures were general taxes for various general government purposes. The remaining measures were for other purposes such as capital improvements, public health and safety, and education. (Figure 6)

FIGURE 5
TAX MEASURES\*
RESULTS OF THE GENERAL ELECTION, NOVEMBER 8, 2016

TYPE OF TAX	TOTAL NUMBER	PERCENT OF MEASURES	PASSED	PASSAGE RATE
STATE				
Carry Out Bag Charge**	1	0.4%	1	100.0%
Cigarette Tax	1	0.4%	0	0.0%
Marijuana Legalization and Tax	1	0.4%	1	100.0%
Medi-Cal Hospital Fee	1	0.4%	1	100.0%
Personal Income Tax Extension	1	0.4%	1	100.0%
LOCAL				
Special Tax	96	40.7%	55	57.3%
General Tax	135	57.2%	113	83.7%
TOTAL	236	100.0%	172	72.9%

 $<sup>\</sup>mbox{{}^{\star}}\mbox{Includes}$  a local measure that is a special tax and GO bond combination.

<sup>\*\*</sup> This charge would have required stores to deposit bag sale proceeds into a special fund for certain environmental projects.

FIGURE 6
TAX MEASURES BY PURPOSE\*
RESULTS OF THE GENERAL ELECTION, NOVEMBER 8, 2016

PURPOSE	TOTAL NUMBER	PERCENT OF MEASURES	PASSED	PASSAGE RATE
Capital Improvements	27	11.4%	15	55.6%
Education	23	9.7%	17	73.9%
General Government	135	57.2%	113	83.7%
Miscellaneous**	24	10.2%	12	50.0%
Public Health and Safety	27	11.4%	15	55.6%
TOTAL	236	100.0%	172	72.9%

<sup>\*</sup>Includes a local measure that is a special tax and GO bond combination.

#### **RESULTS BY REGION**

The election results are divided into five regions: Bay Area, Central Valley, Los Angeles, San Diego/Inland Empire, and Other. (Figure 7)

 Approved Measures – Bay Area region voters were presented with the most measures (107). Voters in multiple regions were presented with the least measures (nine).  Passage Rates – The Los Angeles region had the highest passage for GO bond and tax measures (89.6 percent). The Central Valley region had the lowest passage rate (73.0 percent).

Figure 8 shows the number and percentage of measures that were approved by region.

FIGURE 7
COUNTIES INCLUDED IN REGION

000::::20:::02	
BAY AREA	Alameda, Contra Costa, Marin, Napa, San Francisco, San Mateo, Santa Clara, Solano, and Sonoma Counties.
CENTRAL VALLEY	Butte, Colusa, El Dorado, Fresno, Glenn, Kern, Kings, Madera, Merced, Placer, Sacramento, San Joaquin, Shasta, Sutter, Stanislaus, Tehama, Tulare, Yolo, and Yuba Counties.
LOS ANGELES	Los Angeles, Orange, and Ventura Counties.
SAN DIEGO/ INLAND EMPIRE	Imperial, San Diego, Riverside, and San Bernardino Counties.
OTHER	Alpine, Amador, Calaveras, Del Norte, Humboldt, Inyo, Lake, Lassen, Mariposa, Mendocino, Modoc, Mono, Monterey, Nevada, Plumas, San Benito, San Luis Obispo, Santa Barbara, Santa Cruz, Sierra, Siskiyou, Trinity, and Tuolumne Counties. Also includes measures that overlap multiple county boundaries.

<sup>\*\*</sup>Includes affordable housing, environmental programs, libraries, license plate readers, a parking district, police services, community facilities, sidewalks, graffiti abatement, parks and open space, public transit, youth programs, and environmental protection.

FIGURE 8 LOCAL ELECTION RESULTS BY REGION 2016 GENERAL ELECTION

REGION	TOTAL PROPSED	PASSED	PASSAGE RATE
Bay Area	107	90	84.1%
Central Valley	100	73	73.0%
Other	84	72	85.7%
Los Angeles	67	60	89.6%
San Diego/Inland Empire	58	48	82.8%
Multiple*	9	9	100.0%
TOTAL	425	352	82.8%

 $<sup>{}^{\</sup>star}\mathsf{Multiple}$  includes regions with measures that overlap multiple county boundaries.

## COMPARISON OF THE 2014 AND 2016 GENERAL ELECTIONS

- Comparative passage rates The passage rate of bond and tax measures during the 2016 General Election was 82.6 percent, whereas the 2014 General Election passage rate was 70.6 percent.
- Comparative number of approved measures The number of approved measures in 2016 was 357 and the number of approved measures in 2014 was 180. It is important to note that the number of total measures in the 2016 General Election (432) is 1.7 times greater than in the 2014 General Election (255).
- General government measure passage rates – General government measures had a lower passage rate in 2014 (62.5 percent) than 2016 (83.7 percent).
- Special tax measure passage rates The passage rate for special tax measures was lower in 2016 (57.9 percent) than 2014 (60.0 percent).
- Regional passage rates Excluding the "Multiple" region category, in the 2014 General Election, the Bay Area region had the highest passage rate in 2014 (82.4)

- percent), but the Los Angeles region had the highest passage rate (89.6 percent) in 2016.
- Passage rates by purpose In 2014 and 2016, the passage rate for education was the highest (82.6 percent and 93.1 percent, respectively).
- Comparative number of proposed local measures – In both elections, the highest percentage of proposed local measures was for educational use. The lowest percentage of proposed local measures was for capital improvements in 2014 and public health and safety measures in 2016.

Figure 9 provides a summary of the passage requirements for the bond and tax measures appearing on the 2014 General Election and the 2016 General Election ballots.

Figure 10 provides a summary of the types of bond and tax measures on the General Election ballots.

A summary of votes by regions is provided in Figure 11.

Figure 12 summarizes the types of projects appearing on the General Election ballots.

FIGURE 9
ELECTION RESULTS BY VOTE REQUIREMENTS
2014 AND 2016 GENERAL ELECTIONS

	2014				2016	
VOTE REQUIREMENT	TOTAL PROPOSED	PASSED	PASSAGE RATE	TOTAL PROPOSED	PASSED	PASSAGE RATE
Majority	81	53	63.0%	142	118	83.1%
55%	113	92	81.4%	174	168	96.6%
Two-thirds	61	37	60.7%	116	71	61.2%
TOTAL	255	180	70.6%	432	357	82.6%

FIGURE 10
ELECTION RESULTS BY TYPE OF MEASURE
2014 AND 2016 GENERAL ELECTIONS

		2014			2016	
MEASURE TYPE	TOTAL PROPOSED	PASSED	PASSAGE RATE	TOTAL PROPSED	PASSED	PASSAGE RATE
STATE						
Carry Out Bag Charge Proceeds*	0	0	0.0%	1	0	0.0%
Cigarette Tax	0	0	0.0%	1	1	100.0%
GO Bond	1	1	100.0%	1	1	100.0%
Marijuana Legalization and Tax	0	0	0.0%	1	1	100.0%
Medi-Cal Hospital Fee	0	0	0.0%	1	1	100.0%
Personal Income Tax Extension	0	0	0.0%	1	1	100.0%
Revenue Bonds	0	0	0.0%	1	0	0.0%
LOCAL						
GO Bond	117	94	80.3%	194	184	94.8%
General Tax	80	50	62.5%	135	113	83.7%
Special Tax	55	33	60.0%	95	55	57.9%
Charge	1	1	100.0%	0	0	0.0%
Revenue Bond	1	1	100.0%	0	0	0.0%
Special Tax/GO Bond	0	0	100.0%	1	0	0.0%
TOTAL	255	180	70.6%	432	357	82.6%

<sup>\*</sup> This charge would have required stores to deposit bag sale proceeds into a special fund for certain environmental projects.

FIGURE 11 LOCAL ELECTION RESULTS BY REGION 2014 AND 2016 GENERAL ELECTIONS

		2014			2016	
REGION	TOTAL PROPOSED	PASSED	PASSAGE RATE	TOTAL PROPOSED	PASSED	PASSAGE RATE
Bay Area	74	61	82.4%	107	90	84.1%
Central Valley	46	29	63.0%	100	73	73.0%
Los Angeles	36	24	66.7%	67	60	89.6%
San Diego/Inland Empire	37	22	59.5%	58	48	82.8%
Other	57	40	70.2%	84	72	85.7%
Multiple*	4	3	75.0%	9	9	100.0%
TOTAL	254	179	70.5%	425	352	82.8%

<sup>\*</sup>Multiple includes regions with measures that overlap multiple county boundaries.

FIGURE 12
ELECTION RESULTS BY PURPOSE
2014 AND 2016 GENERAL ELECTIONS

		2014			2016	
PURPOSE	TOTAL PROPOSED	PASSED	PASSAGE RATE	TOTAL PROPOSED	PASSED	PASSAGE RATE
Education	121	100	82.6%	204	190	93.1%
General Government	80	50	62.5%	135	113	83.7%
Capital Improvements	11	6	54.5%	34	19	55.9%
Public Health and Safety	25	16	64.0%	29	17	58.6%
Miscellaneous*	18	8	44.4%	30	18	60.0%
TOTAL	255	180	70.6%	432	357	82.6%

<sup>\*</sup>Includes affordable housing, environmental programs, libraries, license plate readers, a parking district, police services, community facilities, sidewalks, graffiti abatement, parks and open space, public transit, youth programs, and environmental protection.

#### **SUMMARY**

The 2016 General Election presented voters with 432 bond and tax measures, the most since CDIAC began tracking state and local elections in 1986. The record number of measures can be attributed to the large number of education measures (204), comprised mostly of K-14 GO bond measures (181). The largest K-14 GO bond measure was Proposition 51, the statewide measure, for \$9.0 billion. In addition, there were 39 cannabis tax measures proposed in anticipation of the passage of Proposition 64, the statewide measure to approve the legalization of marijuana for non-medicinal use for adults over 21. Furthermore, the approval rate of the 2016 General Election measures (82.6 percent) was far greater than the approval rate of the 2014 General Election (70.6 percent), with education measures receiving the greatest voter support in both elections.

## Appendix A

SUMMARY OF STATEWIDE FISCAL MEASURES





TABLE A SUMMARY OF STATEWIDE FISCAL MEASURES GENERAL ELECTION, NOVEMBER 8, 2016

DESCRIPTION	PURPOSE	PROPOSITION	% YES	% NO	RESULT
GO Bond - \$9,000,000,000	New construction and modernization of K- 12 public school facilities, provide funds for charter schools, vocational facilities, and community college facilities.	51	55.2	44.8	Pass
Medi-Cal Hospital Fee	Extends indefinitely an existing statute that imposes fees on hospitals to fund Medi-Cal health care services, care for uninsured patients, and children's health coverage.	52	70.1	29.9	Pass
Revenue Bonds	Would have required statewide voter approval before any revenue bonds could be issued or sold by the state for certain projects if the bond amount exceeded \$2 billion.	53	49.4	50.6	Fail
Personal Income Tax Extension for Education and Health Care	Extends by twelve years the temporary personal income tax increases enacted in 2012 on earnings over \$250,000, with revenues allocated to K-12 schools, California Community Colleges, and, in certain years, healthcare.	55	63.3	36.7	Pass
Cigarette Tax	Increases cigarette tax by \$2.00 per pack, with equivalent increase on other tobacco products and electronic cigarettes containing nicotine.	56	64.5	35.5	Pass
Marijuana Legalization and Tax	Legalizes marijuana for adults 21 or older and imposes state taxes on sales and cultivation.	64	57.2	42.8	Pass
Carry Out Bag Charge Proceeds	Would have required grocery/retail stores to deposit bag sale proceeds in a new state fund to support certain environmental programs.	65	46.1	53.9	Fail



## Appendix B

SUMMARY OF LOCAL GOVERNMENT BOND AND TAX MEASURES BY COUNTY



TABLE B
SUMMARY OF LOCAL GOVERNMENT BOND AND TAX MEASURES BY COUNTY, GENERAL ELECTION, NOVEMBER 8, 2016

County	Region	Agency	Type of Tax/Deb	t Amount of Bond/Tax	Purpose	Measure	% Yes	% No	Result	Threshold
Alameda	Bay Area	Alameda	General Tax	Utility Users Tax: Continue annual transfer of \$3,700,000 from Alameda Municipal Power to the city and to update the utility users tax to include modern technologies.	General Government	K1	72.92	27.08	Pass	Majority
Alameda	Bay Area	Alameda County	GO Bond	\$580,000,000	Affordable Housing	A1	73.30	29.61	Pass	Two-thirds
Alameda	Bay Area	Alameda County	GO Bond	\$3,500,000	Public Transit	RR	71.31	28.69	Pass	Two-thirds
Alameda	Bay Area	Alameda Unified School District	Special Tax	Parcel Tax: Continue the district's parcel tax at 32 cents/building sq. ft. (NTE \$7,999 per parcel).	K-12 School Facilities	B1	74.25	25.75	Pass	Two-thirds
Alameda	Bay Area	Albany	General Tax	Soda/Sugary Beverage Tax: Enact a permanent \$0.01/oz. tax on the distribution of sugar-sweetened beverages and the added-calorie sweeteners used to make them. Tax would be payable by the distributor, not the customer.	General Government	01	71.66	28.34	Pass	Majority
Alameda	Bay Area	Albany	Special Tax	Parcel Tax: Establish an annual \$38.65/parcel tax for 10 years to fund sidewalk maintenance.	Sidewalk Maintenance	P1	78.60	21.40	Pass	Two-thirds
Alameda	Bay Area	Berkeley	General Tax	Business License Tax: Increase gross receipts tax on owners of three or more residential rental units from 1.081% to 1.5%. This measure competes with Measure U1.	General Government	DD	29.05	70.95	Fail	Majority
Alameda	Bay Area	Berkeley	GO Bond	\$100,000,000	Multiple Capital Improvements	T1	86.60	13.40	Pass	Two-thirds
Alameda	Bay Area	Berkeley	General Tax	Business Tax: Permanent increase gross receipts tax on owners of five or more residential rental units from 1.081% to 2.880%.	General Government	U1	74.93	25.07	Pass	Majority
Alameda	Bay Area	Berkeley Unified School District	Special Tax	Parcel Tax: Replace an expired parcel tax w/an annual tax of \$.37/sq. ft. for taxable buildings for eight years.		E1	88.86	11.14	Pass	Two-thirds
Alameda	Bay Area	Hayward	General Tax	Marijuana Tax: Establish a general tax of no more than 15% of gross receipts for cannabis distribution and use.	General Government	EE	60.63	39.37	Pass	Majority
Alameda	Bay Area	Hayward Area Recreation & Park District	GO Bond	\$250,000,000	Park Maintenance	F1	78.88	21.12	Pass	Two-thirds

TABLE B
SUMMARY OF LOCAL GOVERNMENT BOND AND TAX MEASURES BY COUNTY, GENERAL ELECTION, NOVEMBER 8, 2016

County	Region	Agency	Type of Tax/Debt	t Amount of Bond/Tax	Purpose	Measure	% Yes	% No	Result	Threshold
Alameda	Bay Area	Newark	General Tax	Sales Tax: Establish a one half-cent sales tax to fund general city services.	General Government	GG	61.00	39.00	Pass	Majority
Alameda	Bay Area	Oakland	General Tax	Soda/Sugary Beverage Tax: Establish a \$.01/oz. tax on sugar sweetened beverages.	. General Government	НН	61.35	38.65	Pass	Majority
Alameda	Bay Area	Oakland	GO Bond	\$600,000,000	Street/Sidewalks Repairs/ Affordable Housing/ Recreation Centers/ Playgrounds/Library Improvements	KK	82.11	17.89	Pass	Two-thirds
Alameda	Bay Area	Oakland Unified School District	Special Tax	Parcel Tax: \$120 per parcel for 12 years.	K-12 School Facilities	G1	82.24	17.76	Pass	Two-thirds
Alameda	Bay Area	Piedmont Unified School District	GO Bond	\$66,000,000	K-12 School Facilities	H1	73.21	26.79	Pass	55%
Alameda	Bay Area	Pleasanton Unified School District	GO Bond	\$270,000,000	K-12 School Facilities	l1	69.10	30.90	Pass	55%
Alameda	Bay Area	San Leandro	General Tax	Marijuana Tax: Establish a general tax up to 10% of gross receipts for cannabis distribution and use.	General Government	NN	75.23	24.77	Pass	Majority
Alameda	Bay Area	San Leandro	General Tax	Parking Lot and Business Tax: Establish 10% tax on gross receipts for parking lots and a business tax of \$100/1,000 sq. ft. of warehouse.	General Government	00	65.88	34.12	Pass	Majority
Alameda	Bay Area	San Leandro	General Tax	Transient Occupancy Tax: Increase tax from 10% to 14%.	General Government	PP	68.92	31.08	Pass	Majority
Alameda	Bay Area	San Leandro Unified School District	I GO Bond	\$104,000,000	K-12 School Facilities	J1	74.80	25.20	Pass	55%
Alameda	Bay Area	Union City	Special Tax	Parcel Tax: Extend an existing parcel tax of \$123 per residential parcel for four years without increasing taxes.	Public Safety	QQ	78.16	21.84	Pass	Two-thirds
Alameda/ Contra Costa	Bay Area	Alameda-Contra Costa Transit District	Special Tax	Parcel Tax: Extend the district's parcel tax of \$96 per parcel for 20 years.	Public Transit	C1	82.11	17.89	Pass	Two-thirds

TABLE B
SUMMARY OF LOCAL GOVERNMENT BOND AND TAX MEASURES BY COUNTY, GENERAL ELECTION, NOVEMBER 8, 2016

County	Region	Agency	Type of Tax/Debt	t Amount of Bond/Tax	Purpose	Measure	% Yes	% No	Result	Threshold
Alameda/ Contra Costa/ San Francisco	Bay Area	San Francisco Bay Area Rapid Transit District	GO Bond	\$3,500,000,000	Public Transit	RR	70.53	29.47	Pass	Two-thirds
Butte	Central Valley	Biggs	Special Tax	Parcel Tax: Extend existing special parcel tax of \$70/residential unit for 10 years for Orchard Hospital.	Hospital	M2	40.73	59.27	Fail	Two-thirds
Butte	Central Valley	Butte County	Special Tax	Parcel Tax: Extend existing special parcel tax of \$70/residential unit for 10 years for Orchard Hospital.	Hospital	M1	50.45	49.55	Fail	Two-thirds
Butte	Central Valley	Chico Unified School District	GO Bond	\$152,000,000	K-12 School Facilities	К	71.01	28.99	Pass	55%
Butte	Central Valley	Gridley	Special Tax	Parcel Tax: Extend existing special parcel tax of \$70/residential unit for 10 years for Orchard Hospital.	Hospital	M3	52.15	47.85	Fail	Two-thirds
Butte	Central Valley	Oroville	General Tax	Sales Tax: Implement additional 1% sales tax, increasing the city sales tax rate to 8.5%.	General Government	R	43.40	56.60	Fail	Majority
Butte/Glenn	Central Valley	Butte-Glenn Community College District	GO Bond	\$190,000,000	Community College Facilities	J	67.00	33.00	Pass	55%
Butte/Glenn/ Lake/Placer/ Sutter/Yolo/ Yuba	Multiple	Yuba Community College District	GO Bond	\$33,565,000	Community College Facilities	Q	60.23	39.77	Pass	55%
Calaveras	Other	Calaveras Consolidated Fire Protection District	Special Tax	Parcel Tax: Impose parcel tax of \$96/residential unit for fire protection and emergency services.	Fire Protection/Emergency Services	В	45.03	54.97	Fail	Two-thirds
Calaveras	Other	Calaveras County	General Tax	Marijuana Tax: Impose tax of \$2/sq. ft. (increasing to \$45/lb. of dried flower and \$10/lb. of dried trim at a later date) and of \$5/sq. ft. (increasing to \$70/lb. of dried flower and \$15/lb. of dried trim at a later date) on outdoor marijuana cultivators; and a 7% tax on gross proceeds of marijuana manufacturers and dispensaries.	General Government	С	67.14	32.86	Pass	Majority

TABLE B
SUMMARY OF LOCAL GOVERNMENT BOND AND TAX MEASURES BY COUNTY, GENERAL ELECTION, NOVEMBER 8, 2016

County	Region	Agency	Type of Tax/Debt	t Amount of Bond/Tax	Purpose	Measure	% Yes	% No	Result	Threshold
Calaveras	Other	Middle River Community Service District	Special Tax	Parcel Tax: Increase parcel tax on developed parcels \$100 - \$200/parcel per year, and increase the parcel tax on undeveloped parcels \$75 - \$100/parcel per year.	Street Construction/Improvements	E	51.02	48.98	Fail	Two-thirds
Colusa	Central Valley	Colusa	General Tax	Sales Tax: Increase tax from 7.5% to 8.25% for 7 years.	General Government	Α	40.92	59.08	Fail	Majority
Colusa	Central Valley	Williams Unified School District	GO Bond	\$11,000,000	K-12 School Facilities	С	72.20	27.80	Pass	55%
Colusa/Yuba	Central Valley	Pierce Joint Unified School District	GO Bond	\$15,000,000	K-12 School Facilities	В	69.21	30.79	Pass	55%
Contra Costa	Bay Area	Brentwood	General Tax	Utility Users Tax: Increase tax on telecommunications, electricity, gas, and cable television to 3% in 2017 and 6% in 2018.	General Government	Z	39.13	60.87	Fail	Majority
Contra Costa	Bay Area	Contra Costa County	Special Tax	Sales Tax: Increase sales tax by an additional 0.5% for 30 years.	Public Transit	Х	63.45	36.55	Fail	Two-thirds
Contra Costa	Bay Area	El Cerrito	GO Bond	\$30,000,000	Library Improvements/Repairs	В	62.96	37.04	Fail	Two-thirds
Contra Costa	Bay Area	John Swett Unified School District	GO Bond	\$40,200,000	K-12 School Facilities	Р	62.13	37.87	Pass	55%
Contra Costa	Bay Area	John Swett Unified School District	GO Bond	\$22,000,000	K-12 School Facilities	Q	65.86	34.14	Pass	55%
Contra Costa	Bay Area	Lafayette	General Tax	Sales Tax: Increase sales tax by an additional 1% for 29 years.	General Government	С	41.81	58.19	Fail	Majority
Contra Costa	Bay Area	Liberty Union High School District	GO Bond	\$122,000,000	K-12 School Facilities	U	61.04	38.96	Pass	55%
Contra Costa	Bay Area	Martinez	Special Tax	Sales Tax: Increase tax by an additional 0.5% for 15 years to fund road projects.	Street Construction/Improvements	D	71.96	28.04	Pass	Two-thirds
Contra Costa	Bay Area	Martinez Unified School District	GO Bond	\$120,000,000	K-12 School Facilities	R	67.72	32.28	Pass	55%
Contra Costa	Bay Area	Moraga School District	GO Bond	\$33,000,000	K-12 School Facilities	V	72.70	27.30	Pass	55%

TABLE B
SUMMARY OF LOCAL GOVERNMENT BOND AND TAX MEASURES BY COUNTY, GENERAL ELECTION, NOVEMBER 8, 2016

County	Region	Agency	Type of Tax/Debt	Amount of Bond/Tax	Purpose	Measure	% Yes	% No	Result	Threshold
Contra Costa	Bay Area	Oakley	General Tax	Utility Users Tax: Establish a 3.5% tax on electricity, water, sewer, gas, and cabletelevision services for general city services.	General Government	Е	32.95	67.05	Fail	Majority
Contra Costa	Bay Area	Oakley Union Elementary School District	GO Bond	\$31,000,000	K-12 School Facilities	W	64.76	35.24	Pass	55%
Contra Costa	Bay Area	Pittsburg	General Tax	Marijuana Business Tax: Establish a 10% tax on the gross receipts of marijuana businesses for general city services.	General Government	J	68.27	31.73	Pass	Majority
Contra Costa	Bay Area	Pittsburg Unified School District	Special Tax	Parcel Tax: Establish annual parcel tax of \$91/parcel, adjusted for inflation, for 7 years to fund art, music, athletics, and attract teachers and staff.	K-12 School Facilities	S	67.97	32.03	Pass	Two-thirds
Contra Costa	Bay Area	Pleasant Hill	General Tax	Sales Tax: Implement a 0.5% sales tax for 20 years for general city services.	General Government	К	67.09	32.91	Pass	Majority
Contra Costa	Bay Area	Richmond	General Tax	Real Estate Transfer Tax: Increase tax from 0.7% to 1% for property sold for less than \$400,000 and 1.5% for property sold for \$400,000 or more for general city services.	General Government	М	28.59	71.41	Fail	Majority
Contra Costa	Bay Area	Rodeo-Hercules Fire Protection District	Special Tax	Parcel Tax: Replace an expiring property assessment with an \$18 monthly parcel tax.	Fire Protection/Emergency Services	0	78.15	21.85	Pass	Two-thirds
Contra Costa	Bay Area	West Contra Costa Unified School District	Special Tax	Parcel Tax: Extend the district's parcel tax at 7.2 cents per sq. ft. for 8 additional years to provide funding for schools.	K-12 School Facilities	Т	76.33	23.67	Pass	Two-thirds
Del Norte	Other	Crescent City	General Tax	Utility Users Tax: Increase sewer rates for all customer classes by 5% per year for the next three fiscal years.	General Government	Q	42.97	57.03	Fail	Majority
El Dorado	Central Valley	Cameron Estates Community Services District	Special Tax	Parcel Tax: Increase the district's parcel tax by \$150/parcel per year totaling \$400 per year.	Street Construction/Improvements	К	59.09	40.91	Fail	Two-thirds
El Dorado	Central Valley	Hickok Road Community Services District	Special Tax	Parcel Tax: Increase parcel tax by \$100/parcel per year from \$200 to \$300 for maintaining, upgrading, and improving roads.	Street Construction/Improvements	М	42.11	57.89	Fail	Two-thirds

TABLE B
SUMMARY OF LOCAL GOVERNMENT BOND AND TAX MEASURES BY COUNTY, GENERAL ELECTION, NOVEMBER 8, 2016

County	Region	Agency	Type of Tax/Debt	Amount of Bond/Tax	Purpose	Measure	% Yes	% No	Result	Threshold
El Dorado	Central Valley	Marble Mountain Community Services District	Special Tax	Parcel Tax: Increase the district's parcel tax by \$300/parcel per year, from \$100 to \$400.	Road Improvements	N	65.45	34.55	Fail	Two-thirds
El Dorado	Central Valley	/ Placerville	Special Tax	Sales Tax: Increase tax by 0.5% for 20 years.	Repair/Maintain Roads, Water, Sewer and Storm Drain Systems	L	75.70	24.30	Pass	Two-thirds
El Dorado	Central Valley	South Lake Tahoe	Special Tax	Transient Occupancy Tax: Increase tax by 2% to 14% in the city's redevelopment area & 12% in other areas of the city.	Recreation/Sports Facilities	Р	68.70	31.30	Pass	Two-thirds
El Dorado	Central Valley	South Lake Tahoe	Special Tax	Sales Tax: Increase tax from 0.5% to 1% for purpose determined by companion advisory vote.	Other	U	42.96	57.04	Fail	Two-thirds
Fresno	Central Valley	Caruthers Unified School District	GO Bond	\$6,000,000	K-12 School Facilities	V	70.02	29.98	Pass	55%
Fresno	Central Valley	Central Unified School District	GO Bond	\$87,300,000	K-12 School Facilities	С	71.32	29.68	Pass	55%
Fresno	Central Valley	/ Coalinga	General Tax	Marijuana Tax: Implement annual tax (for general fund) of \$25/sq. ft. for the first 3,000 sq. ft. and \$10/sq. ft. for the remaining space for commercial marijuana operations.	General Government	E	61.49	38.51	Pass	Majority
Fresno	Central Valley	/ Coalinga	General Tax	Marijuana Tax: Establish a general tax of 10% of gross receipts for cannabis distribution and use. This measure also will authorize one marijuana dispensary.	General Government	G	53.75	46.25	Pass	Majority
Fresno	Central Valley	Coalinga-Huron Recreation and Park District	GO Bond	\$14,900,000	Repair/Construct Park Facilities	N	69.82	30.18	Pass	Two-thirds
Fresno	Central Valley	/ Firebaugh	General Tax	Utility Users Tax: Modify existing tax to add a 5% tax on wireless communication devices for general government purposes.	General Government	W	18.21	81.79	Fail	Majority
Fresno	Central Valley	Fowler Unified School District	GO Bond	\$42,000,000	K-12 School Facilities	J	78.18	21.82	Pass	55%

TABLE B
SUMMARY OF LOCAL GOVERNMENT BOND AND TAX MEASURES BY COUNTY, GENERAL ELECTION, NOVEMBER 8, 2016

County	Region	Agency	Type of Tax/Debt	Amount of Bond/Tax	Purpose	Measure	% Yes	% No	Result	Threshold
Fresno	Central Valley	Fresno Unified School District	GO Bond	\$225,000,000	K-12 School Facilities	Х	66.80	33.20	Pass	55%
Fresno	Central Valley	Kerman	Special Tax	Sales Tax: Implement addition 0.75% special sales tax for 15 years, increasing the rate to 8.975%.	Multiple Capital Improvements	М	63.29	36.71	Fail	Two-thirds
Fresno	Central Valley	Kerman Unified School District	GO Bond	\$27,000,000	K-12 School Facilities	K	76.92	23.08	Pass	55%
Fresno	Central Valley	Parlier	Special Tax	Parcel Tax: Levy parcel tax for 5 years at an annual rate of \$120/parcel for single-family residences and varying rates for other parcel types for police services.	Public Safety	Q	66.99	33.01	Pass	Two-thirds
Fresno	Central Valley	Sanger	Special Tax	Sales Tax: Extend the 0.75% public safety sales tax for 10 years to expire on 6/30/2028 instead of 6/30/2018.	Public Safety	S	76.22	23.78	Pass	Two-thirds
Fresno	Central Valley	Sanger Unified School District	GO Bond	\$60,000,000	K-12 School Facilities	Α	73.61	26.39	Pass	55%
Fresno	Central Valley	Selma	GO Bond	\$4,000,000	Update 911 Police Dispatch	Р	66.70	33.30	Pass	Two-thirds
Fresno	Central Valley	Selma Unified School District	GO Bond	\$30,800,000	K-12 School Facilities	0	70.00	30.00	Pass	55%
Fresno/Madera	Central Valley	Firebaugh-Las Deltas Unified School District	GO Bond	\$15,000,000	K-12 School Facilities	Н	82.09	17.91	Pass	55%
Fresno/ Monterey/ San Benito	Multiple	Coalinga-Huron Joint Unified School District	GO Bond	\$39,000,000	K-12 School Facilities	R	64.97	35.03	Pass	55%
Humboldt	Other	Arcata	General Tax	Utility Users Tax: Continue 3% tax for 8 years for general city services.	General Government	F	51.73	48.27	Pass	Majority
Humboldt	Other	Arcata Elementary School District	Special Tax	Parcel Tax: Levy parcel tax for 8 years at an annual rate of \$59/parcel for education funding.	K-12 School Facilities	Н	79.69	20.31	Pass	Two-thirds
Humboldt	Other	Arcata Elementary School District	GO Bond	\$3,400,000	K-12 School Facilities	1	74.78	25.22	Pass	55%

TABLE B
SUMMARY OF LOCAL GOVERNMENT BOND AND TAX MEASURES BY COUNTY, GENERAL ELECTION, NOVEMBER 8, 2016

County	Region	Agency	Type of Tax/Deb	ot Amount of Bond/Tax	Purpose	Measure	% Yes	% No	Result	Threshold
Humboldt	Other	Ferndale Unified School District	GO Bond	\$4,800,000	K-12 School Facilities	L	46.21	53.79	Fail	55%
Humboldt	Other	Fortuna	General Tax	Sales Tax: Establish a \$0.75 sales tax for 8 years for city services.	General Government	E	58.38	41.62	Pass	Majority
Humboldt	Other	Humboldt County	General Tax	Marijuana Tax: Establish a marijuana cultivation tax of \$1 to \$3 per sq. ft. for county services.	General Government	S	65.80	34.20	Pass	Majority
Humboldt	Other	Humboldt County	Special Tax	Sales Tax: Establish an additional half-cent sales tax for 20 years for transportation.	Public Transit	U	48.83	51.17	Fail	Two-thirds
Humboldt	Other	Jacoby Creek School District	GO Bond	\$2,700,000	K-12 School Facilities	K	58.15	41.85	Pass	55%
Humboldt	Other	Mattole Unified School District	GO Bond	\$2,000,000	K-12 School Facilities	М	77.16	22.84	Pass	55%
Humboldt	Other	South Bay Union School District	GO Bond	\$4,000,000	K-12 School Facilities	N	57.26	42.74	Pass	55%
Humboldt	Other	Trinidad	General Tax	Sales Tax: Continue a \$0.75 sales tax for 4 years for city services starting on 4/1/2017.	General Government	G	62.63	37.37	Pass	Majority
Humboldt/ Lassen/Modoc/ Shasta/Tehama Trinity	Multiple	Shasta-Tehama- Trinity Joint Community College District	GO Bond	\$139,000,000	Community College Facilities	J	56.27	43.73	Pass	55%
Imperial	San Diego/ Inland Empire	Brawley Elementary School District	GO Bond	\$14,000,000	K-12 School Facilities	М	71.98	28.02	Pass	55%
Imperial	San Diego/ Inland Empire	Calexico Unified School District	GO Bond	\$45,000,000	K-12 School Facilities	V	73.30	26.70	Pass	55%
Imperial	San Diego/ Inland Empire	El Centro	General Tax	Sales Tax: Establish an additional 0.5% sales tax for general city services.	General Government	Р	54.88	45.12	Pass	Majority
Imperial	San Diego/ Inland Empire	El Centro	General Tax	Transient Occupancy Tax: Increase tax from 10% to 13% for general city services.	General Government	Q	42.44	57.56	Fail	Majority
Imperial	San Diego/ Inland Empire	El Centro School District	GO Bond	\$22,100,000	K-12 School Facilities	L	74.83	25.17	Pass	55%

TABLE B
SUMMARY OF LOCAL GOVERNMENT BOND AND TAX MEASURES BY COUNTY, GENERAL ELECTION, NOVEMBER 8, 2016

County	Region	Agency	Type of Tax/Debt	: Amount of Bond/Tax	Purpose	Measure	% Yes	% No	Result	Threshold
Imperial	San Diego/ Inland Empire	Imperial Unified School District	GO Bond	\$40,000,000	K-12 School Facilities	0	71.69	28.31	Pass	55%
Imperial	San Diego/ Inland Empire	Meadows Union Elementary School District	GO Bond	\$6,000,000	K-12 School Facilities	R	84.43	15.57	Pass	Two-thirds
Imperial	San Diego/ Inland Empire	San Pasqual Valley Unified School District	GO Bond	\$8,000,000	K-12 School Facilities	Т	72.33	27.67	Pass	Two-thirds
Imperial	San Diego/ Inland Empire	Seeley Elementary School District	GO Bond	\$6,000,000	K-12 School Facilities	S	85.06	14.94	Pass	Two-thirds
Imperial/ Riverside	San Diego/ Inland Empire	Desert Community College District	GO Bond	\$577,860,000	Community College Facilities	CC	72.66	27.34	Pass	55%
Inyo	Other	Inyo County	General Tax	Marijuana Tax: Impose tax of 5% of gross receipts on commercial marijuana businesses within the unincorporated areas of the county, with a minimum tax of \$1,250 per year for marijuana cultivators and the authority to increase the tax rate to as much as 12.5%.	General Government	I	64.41	35.59	Pass	Majority
Inyo	Other	Southern Inyo Fire Protection District	Special Tax	Parcel Tax: Levy tax ranging from \$3.70 to \$1,000 depending on the property, on taxable property to fund fire and medical services, with an annual cost of living increase.	Fire Protection/Medical Services	F	60.40	39.60	Fail	Two-thirds
Kern	Central Valley	Bakersfield City School District	GO Bond	\$110,000,000	K-12 School Facilities	N	72.37	27.63	Pass	55%
Kern	Central Valley	California City	General Tax	Transient Occupancy Tax: Increase tax from 6% to 10% for general city services.	General Government	Т	39.13	60.87	Fail	Majority
Kern	Central Valley	Delano	General Tax	Sales Tax: Extend the 1% sales tax for an additional 10 years for general city services.	General Government	U	50.42	49.58	Pass	Majority
Kern	Central Valley	Fruitvale School District	GO Bond	\$23,000,000	K-12 School Facilities	0	64.97	35.03	Pass	55%
Kern	Central Valley	General Shafter School District	GO Bond	\$7,500,000	K-12 School Facilities	Р	61.25	38.75	Pass	55%

TABLE B
SUMMARY OF LOCAL GOVERNMENT BOND AND TAX MEASURES BY COUNTY, GENERAL ELECTION, NOVEMBER 8, 2016

County	Region	Agency	Type of Tax/Debt	Amount of Bond/Tax	Purpose	Measure	% Yes	% No	Result	Threshold
Kern	Central Valley	Greenfield Union School District	GO Bond	\$19,000,000	K-12 School Facilities	Q	79.52	20.48	Pass	55%
Kern	Central Valley	Kern High School District	GO Bond	\$280,000,000	K-12 School Facilities	К	66.34	33.66	Pass	55%
Kern	Central Valley	Lost Hills Union School District	GO Bond	\$7,000,000	K-12 School Facilities	r	62.28	37.72	Pass	55%
Kern	Central Valley	McFarland Unified School District	GO Bond	\$110,000,000	K-12 School Facilities	L	47.39	52.61	Fail	Two-thirds
Kern	Central Valley	Ridgecrest	General Tax	Sales Tax: Enact a 1% sales tax for 8 years for general city services.	General Government	V	64.18	35.82	Pass	Majority
Kern	Central Valley	Standard School District	GO Bond	\$33,000,000	K-12 School Facilities	S	67.26	32.74	Pass	55%
Kern	Central Valley	Wasco	General Tax	Sales Tax: Enact an additional 1% sales tax for general city services.	General Government	X	65.18	34.82	Pass	Majority
Kern/ San Bernardino	Multiple	Muroc Joint Unified School District	GO Bond	\$21,000,000	K-12 School Facilities	М	78.61	21.39	Pass	55%
Kern/ San Bernardino/ Tulare	Multiple	Kern Community College District	GO Bond	\$502,821,000	Community College Facilities	J	65.15	34.85	Pass	55%
Kings	Central Valley	Armona Union Elementary School District	GO Bond	\$6,500,000	K-12 School Facilities	V	71.52	28.48	Pass	55%
Kings	Central Valley	Hanford Elementary School District	GO Bond	\$24,000,000	K-12 School Facilities	U	69.15	30.85	Pass	55%
Kings	Central Valley	Kings County	Special Tax	Sales Tax: Impose an additional 0.25% tax to fund public safety services.	Public Safety	К	64.97	35.03	Fail	Two-thirds
Kings	Central Valley	Lemoore Union High School District	GO Bond	\$24,000,000	K-12 School Facilities	L	65.54	34.46	Pass	55%
Kings	Central Valley	Pioneer Union Elementary School District	GO Bond	\$7,000,000	K-12 School Facilities	Υ	56.16	43.84	Pass	55%

TABLE B
SUMMARY OF LOCAL GOVERNMENT BOND AND TAX MEASURES BY COUNTY, GENERAL ELECTION, NOVEMBER 8, 2016

County	Region	Agency	Type of Tax/Debt	Amount of Bond/Tax	Purpose	Measure	% Yes	% No	Result	Threshold
Kings	Central Valley	Reef-Sunset Unified School District	GO Bond	\$12,000,000	K-12 School Facilities	S	81.50	18.50	Pass	55%
Kings/Tulare	Central Valley	Hanford Joint Union High School District	GO Bond	\$33,000,000	K-12 School Facilities	W	63.83	36.17	Pass	55%
Lake	Other	Clearlake	Special Tax	Sales Tax: Impose additional 1% tax to fund road maintenance and improvement.	Street Construction/Improvements	V	68.77	31.23	Pass	Two-thirds
Lake	Other	Konocti Unified School District	GO Bond	\$29,600,000	K-12 School Facilities	Υ	69.15	30.85	Pass	55%
Lake	Other	Lake County	General Tax	Marijuana Tax: Impose a marijuana cultivation tax of \$1/sq. ft. for outdoor, \$2/sq. ft. for mixed light, and \$3/sq. ft. for indoor for general county services.	General Government	С	62.70	37.30	Pass	Majority
Lake	Other	Lakeport	General Tax	Sales Tax: Impose additional 1% tax to fund general city services.	General Government	Z	61.95	38.05	Pass	Majority
Lake	Other	Lucerne Elementary School District	GO Bond	\$4,000,000	K-12 School Facilities	AV	71.16	28.84	Pass	55%
Los Angeles	Los Angeles	Alhambra Unified School District	GO Bond	\$110,000,000	K-12 School Facilities	AE	77.07	22.93	Pass	55%
Los Angeles	Los Angeles	Alhambra Unified School District	GO Bond	\$149,000,000	K-12 School Facilities	HS	76.78	23.22	Pass	55%
Los Angeles	Los Angeles	Avalon	General Tax	Medical Marijuana Initiative: Permit medical marijuana sales/cultivation, require a \$10,000 license fee for marijuana businesses, and tax all medical marijuana sales at 12%.	General Government	Х	36.67	63.33	Fail	Majority
Los Angeles	Los Angeles	Beverly Hills Unified School District	GO Bond	\$260,000,000	K-12 School Facilities	Υ	64.02	35.98	Pass	55%
Los Angeles	Los Angeles	Carson	General Tax	Marijuana Tax: Impose a marijuana cultivation tax of \$25/sq. ft. and 18% of gross proceeds on all business activities.	General Government	KK	64.38	35.62	Pass	Majority
Los Angeles	Los Angeles	Claremont Unified School District	GO Bond	\$58,000,000	K-12 School Facilities	G	67.36	32.64	Pass	55%

TABLE B
SUMMARY OF LOCAL GOVERNMENT BOND AND TAX MEASURES BY COUNTY, GENERAL ELECTION, NOVEMBER 8, 2016

County	Region	Agency	Type of Tax/Debt	Amount of Bond/Tax	Purpose	Measure	% Yes	% No	Result	Threshold
Los Angeles	Los Angeles	Culver City	Special Tax	Parcel Tax: Impose a \$99/single-family parcel, \$69/unit on multi-family properties, and \$1,096/acre of land on non-residential properties for water systems.	Water Systems	CW	74.14	25.86	Pass	Two-thirds
Los Angeles	Los Angeles	Downey	General Tax	Sales Tax: Increase tax by 0.5% for 20 years for general municipal services.	General Government	S	63.06	36.94	Pass	Majority
Los Angeles	Los Angeles	East Whittier City School District	GO Bond	\$70,000,000	K-12 School Facilities	R	73.78	26.22	Pass	55%
Los Angeles	Los Angeles	East Whittier City School District	GO Bond	\$24,000,000	K-12 School Facilities	Z	73.44	26.56	Pass	55%
Los Angeles	Los Angeles	El Rancho Unified School District	GO Bond	\$200,000,000	K-12 School Facilities	ER	69.09	30.91	Pass	55%
Los Angeles	Los Angeles	El Rancho Unified School District	Special Tax	Parcel Tax: Levy parcel tax of \$99/parcel for music education.	K-12 School Facilities	RR	65.85	34.15	Fail	Two-thirds
Los Angeles	Los Angeles	Garvey School District	GO Bond	\$40,000,000	K-12 School Facilities	GA	79.96	20.04	Pass	55%
Los Angeles	Los Angeles	Glendale Community College District	GO Bond	\$325,000,000	Community College Facilities	GC	73.74	26.26	Pass	55%
Los Angeles	Los Angeles	Hacienda La Puente Unified School District	GO Bond	\$148,000,000	K-12 School Facilities	BB	76.96	23.04	Pass	55%
Los Angeles	Los Angeles	Lawndale Elementary School District	GO Bond	\$27,000,000	K-12 School Facilities	L	73.54	26.46	Pass	55%
Los Angeles	Los Angeles	Local Classrooms Funding Authority School Facilities Improvement District No. 2016-1	GO Bond	\$110,000,000	K-12 School Facilities	LP	80.62	19.38	Pass	55%

TABLE B
SUMMARY OF LOCAL GOVERNMENT BOND AND TAX MEASURES BY COUNTY, GENERAL ELECTION, NOVEMBER 8, 2016

County	Region	Agency	Type of Tax/Debt	Amount of Bond/Tax	Purpose	Measure	% Yes	% No	Result	Threshold
Los Angeles	Los Angeles	Long Beach	General Tax	Marijuana Tax: Impose tax on gross receipts of 6% to 8% for medical marijuana dispensaries, 10% to 12% for non-medical dispensaries, 6% to 8% on marijuana manufacturers, and tax of \$12 to \$15 per sq. ft. for marijuana cultivation.	General Government	MA	68.25	31.75	Pass	Majority
Los Angeles	Los Angeles	Long Beach	General Tax	Marijuana Tax: Impose tax of 6% of gross receipts on dispensaries, \$10/sq. ft. on cultivators, and \$1,000/year on all other marijuana businesses.	General Government	MM	60.14	39.86	Pass	Majority
Los Angeles	Los Angeles	Long Beach Unified School District	GO Bond	\$1,500,000,000	K-12 School Facilities	E	74.86	25.14	Pass	55%
Los Angeles	Los Angeles	Los Angeles	GO Bond	\$1,200,000,000	Affordable Housing	ннн	77.14	22.86	Pass	Two-thirds
Los Angeles	Los Angeles	Los Angeles Community College District	GO Bond	\$3,300,000,000	Community College Facilities	CC	75.92	24.08	Pass	55%
Los Angeles	Los Angeles	Los Angeles County	Special Tax	Parcel Tax: Levy parcel tax at an annual rate of 1.5 cents/sq. ft. of improved property. This is a safe, clean neighborhood parks, open space, beaches, rivers protection, and water conservation measure.	Parks and Open Space	Α	74.90	25.10	Pass	Two-thirds
Los Angeles	Los Angeles	Los Angeles County	Special Tax	Sales Tax: Impose an additional 0.5% tax for transportation and indefinitely extend an existing 0.5% sales tax for transportation, originally set to expire in 2039.	Public Transit	М	71.15	28.85	Pass	Two-thirds
Los Angeles	Los Angeles	Lynwood	General Tax	Sales Tax: Impose additional tax of 1% increasing the total combined sales tax rate in Lynwood from 9% to 10% for 10 years.	General Government	PS	75.18	24.82	Pass	Majority
Los Angeles	Los Angeles	Lynwood Unified School District	GO Bond	\$65,000,000	K-12 School Facilities	N	79.65	20.35	Pass	55%
Los Angeles	Los Angeles	Manhattan Beach Unified School District	GO Bond	\$114,000,000	K-12 School Facilities	С	71.44	28.56	Pass	55%

TABLE B
SUMMARY OF LOCAL GOVERNMENT BOND AND TAX MEASURES BY COUNTY, GENERAL ELECTION, NOVEMBER 8, 2016

County	Region	Agency	Type of Tax/Deb	t Amount of Bond/Tax	Purpose	Measure	% Yes	% No	Result	Threshold
Los Angeles	Los Angeles	Manhattan Beach Unified School District	GO Bond	\$39,000,000	K-12 School Facilities	EE	67.38	32.62	Pass	55%
Los Angeles	Los Angeles	Mountain View School District	GO Bond	\$57,000,000	K-12 School Facilities	SS	86.51	13.49	Pass	55%
Los Angeles	Los Angeles	Mountains Recreation and Conservation Authority Area 1	Special Tax	Parcel Tax: Impose annual parcel tax of \$35/parcel primarily for the maintenance of natural areas.	Parks and Open Space	GG	83.68	16.32	Pass	Two-thirds
Los Angeles	Los Angeles	Mountains Recreation and Conservation Authority Area 2	Special Tax	Parcel Tax: Impose annual parcel tax of \$15/parcel primarily for the maintenance of natural areas.	Parks and Open Space	FF	76.99	23.01	Pass	Two-thirds
Los Angeles	Los Angeles	Palmdale School District	GO Bond	\$80,000,000	K-12 School Facilities	PSD	78.76	21.24	Pass	55%
Los Angeles	Los Angeles	Paramount Unified School District	GO Bond	\$106,000,000	K-12 School Facilities	I	84.23	15.77	Pass	55%
Los Angeles	Los Angeles	Pomona Unified School District	GO Bond	\$300,000,000	K-12 School Facilities	Р	77.93	22.07	Pass	55%
Los Angeles	Los Angeles	Santa Monica	General Tax	Sales Tax: Impose additional 0.5% tax for general city services.	General Government	GSH	62.35	37.65	Pass	Majority
Los Angeles	Los Angeles	Santa Monica Community College District	GO Bond	\$345,000,000	Community College Facilities	V	63.90	36.10	Pass	55%
Los Angeles	Los Angeles	South Pasadena Unified School District	GO Bond	\$98,000,000	K-12 School Facilities	SP	75.74	24.26	Pass	55%
Los Angeles	Los Angeles	South Whittier School District	GO Bond	\$29,000,000	K-12 School Facilities	QS	82.66	17.34	Pass	55%
Los Angeles	Los Angeles	Walnut Valley Unified School District	GO Bond	\$152,880,000	K-12 School Facilities	WV	64.93	35.07	Pass	55%

TABLE B
SUMMARY OF LOCAL GOVERNMENT BOND AND TAX MEASURES BY COUNTY, GENERAL ELECTION, NOVEMBER 8, 2016

County	Region	Agency	Type of Tax/Debt	Amount of Bond/Tax	Purpose	Measure	% Yes	% No	Result	Threshold
Los Angeles	Los Angeles	West Covina Unified School District	GO Bond	\$143,000,000	K-12 School Facilities	ES	74.97	25.03	Pass	55%
Los Angeles/ Kern	Multiple	Antelope Valley Community College District	GO Bond	\$350,000,000	Community College Facilities	AV	70.17	29.83	Pass	55%
Madera	Central Valley	Chowchilla Elementary School District	GO Bond	\$13,000,000	K-12 School Facilities	j	69.84	30.16	Pass	55%
Madera	Central Valley	Madera	General Tax	Sales Tax: Impose 0.5% tax for general city services.	General Government	К	80.06	19.94	Pass	Majority
Marin	Bay Area	Fairfax	General Tax	Sales Tax: Continue existing tax of 0.5% and enact an additional tax of 0.25% amounting to 0.75% for 10 years to fund city services.	General Government	С	76.63	23.37	Pass	Majority
Marin	Bay Area	Kentfield School District	Special Tax	Parcel Tax: Levy parcel tax for 10 years of \$1,600/parcel for education.	K-12 School Facilities	В	57.17	42.83	Fail	Two-thirds
Marin	Bay Area	Marin County	Special Tax	Sales Tax: Enact additional 0.25% tax for 9 years for children's education and healthcare services.	K-12 Education and Health	Α	63.26	36.74	Fail	Two-thirds
Marin	Bay Area	Marin County Service Area 17-1	Special Tax	Parcel Tax: Levy parcel tax from \$260 to \$360 per parcel for sheriff deputy patrol services.	Public Safety	М	67.26	32.74	Pass	Two-thirds
Marin	Bay Area	Marin County Service Area 17-1	Special Tax	Parcel Tax: Levy parcel tax of \$100/parcel in FY 2016-17 and \$11/parcel thereafter for license plate readers.	License Plate Readers	N	71.43	28.57	Pass	Two-thirds
Marin	Bay Area	Marin County Service Area 29	Special Tax	Parcel Tax: Increase existing parcel tax for 10 years from \$1,200 to \$1,500 per original lot for waterways maintenance and dredging.	Waterways Maintenance	0	89.36	10.64	Pass	Two-thirds
Marin	Bay Area	Mill Valley	Special Tax	Parcel Tax: Levy parcel tax at a rate of \$266/first residential unit and other rates for secondary residential units, commercial properties or other parcel types for street/road repairs and fire suppression activities.	Street/Road Repairs and Fire Suppression	Н	77.33	22.67	Pass	Two-thirds

TABLE B
SUMMARY OF LOCAL GOVERNMENT BOND AND TAX MEASURES BY COUNTY, GENERAL ELECTION, NOVEMBER 8, 2016

County	Region	Agency	Type of Tax/Deb	t Amount of Bond/Tax	Purpose	Measure	% Yes	% No	Result	Threshold
Marin	Bay Area	Mill Valley School District	Special Tax	Parcel Tax: Levy parcel tax for 12 years of \$980/parcel including a 5% annual increase for education.	K-12 School Facilities	E	66.79	33.21	Pass	Two-thirds
Marin	Bay Area	Muir Beach Community Services District	Special Tax	Parcel Tax: Levy parcel tax for 10 years at a rate of \$213/parcel for fire protection services.	e Public Safety	L	81.59	18.41	Pass	Two-thirds
Marin	Bay Area	Novato Unified School District	GO Bond	\$222,000,000	K-12 School Facilities	G	57.98	42.02	Pass	55%
Marin	Bay Area	Ross	Special Tax	Parcel Tax: Replace expiring public safety parcel tax of \$950/parcel with a tax of \$970/parcel for 8 years.	Public Safety	К	78.69	21.31	Pass	Two-thirds
Mariposa	Other	Mariposa County Unified School District	GO Bond	\$24,000,000	K-12 School Facilities	L	70.58	29.42	Pass	Two-thirds
Mendocino	Other	Fort Bragg	General Tax	Transient Occupancy Tax: Increase tax from 10% to 12%.	General Government	AA	59.55	40.45	Pass	Majority
Mendocino	Other	Mendocino County	Special Tax	Sales Tax: Implement a temporary half-cent tax for mental health facilities.	Mental Health Facilities	AG	66.22	33.78	Fail	Two-thirds
Mendocino	Other	Mendocino County	General Tax	Marijuana Tax: Establish tax of not more than 10% of gross receipts for cannabis cultivation and distribution to fund county services.	General Government	AI	63.04	36.96	Pass	Majority
Mendocino	Other	Point Arena	General Tax	Transient Occupancy Tax: Increase tax from 10% to 12%.	General Government	AC	65.76	34.24	Pass	Majority
Mendocino	Other	Point Arena	General Tax	Marijuana Tax: Implement tax of no more than 7 cents/each dollar of proceeds for recreational marijuana and cannabis businesses as well as a tax of no more than 3 cents/each dollar of proceeds for medical marijuana and cannabis businesses.		AE	62.43	37.57	Pass	Majority
Mendocino	Other	Ukiah	General Tax	Sales Tax: Implement 0.5% tax increasing total sales tax to 8.625% for city services.	General Government	Υ	51.50	48.50	Pass	Majority
Merced	Central Valley	Delhi Unified School District	GO Bond	\$12,000,000	K-12 School Facilities	W	74.24	25.76	Pass	55%

TABLE B
SUMMARY OF LOCAL GOVERNMENT BOND AND TAX MEASURES BY COUNTY, GENERAL ELECTION, NOVEMBER 8, 2016

County	Region	Agency	Type of Tax/Debt	t Amount of Bond/Tax	Purpose	Measure	% Yes	% No	Result	Threshold
Merced	Central Valley	Merced County	Special Tax	Sales Tax: Implement an additional 0.5% tax for 30 years for transportation improvements.	Public Transit	V	71.25	28.75	Pass	Two-thirds
Merced/ Stanislaus	Central Valley	Turlock Unified School District	GO Bond	\$40,800,000	K-12 School Facilities	N	69.22	30.78	Pass	55%
Merced/ Stanislaus	Central Valley	Turlock Unified School District	GO Bond	\$48,000,000	K-12 School Facilities	0	67.78	32.22	Pass	55%
Monterey	Other	Alisal Union School District	GO Bond	\$70,000,000	K-12 School Facilities	М	73.22	26.78	Pass	55%
Monterey	Other	Del Rey Oaks	General Tax	Marijuana Tax: Impose 10% tax on gross receipts of marijuana businesses.	General Government	Α	80.09	19.91	Pass	Majority
Monterey	Other	Del Rey Oaks	General Tax	Sales Tax: Extend the city's additional 1% tax for 5 years.	General Government	В	64.84	35.16	Pass	Majority
Monterey	Other	Gonzales	General Tax	Marijuana Tax: Impose \$25/sq. ft. tax on marijuana cultivators and 15% tax on gross receipts of marijuana manufacturers.	General Government	W	72.46	27.54	Pass	Majority
Monterey	Other	Greenfield	General Tax	Marijuana Tax: Impose \$25/sq. ft. tax on marijuana cultivators and 10% tax on annual gross receipts of other marijuana activities.	General Government	0	65.88	34.12	Pass	Majority
Monterey	Other	King City	General Tax	Marijuana Tax: Impose annual tax of \$25/sq. ft. on the first 5,000 sq. ft. and \$10/sq. ft. thereafter on marijuana cultivators, and \$5/sq. ft. tax on nurseries and a \$30,000 annual fee for testing and manufacturing facilities.	General Government	J	79.26	20.74	Pass	Majority
Monterey	Other	Marina	General Tax	Business License Tax: Eliminate the current business tax structure with widely varying rates and implement a flat 0.2% tax on gross receipts for all businesses.	General Government	U	82.91	17.09	Pass	Majority
Monterey	Other	Monterey	General Tax	Utility Users Tax: Extend the city's telephone users tax to wireless, internet, and other modern communications.	General Government	G	56.15	43.85	Pass	Majority

TABLE B
SUMMARY OF LOCAL GOVERNMENT BOND AND TAX MEASURES BY COUNTY, GENERAL ELECTION, NOVEMBER 8, 2016

County	Region	Agency	Type of Tax/Deb	t Amount of Bond/Tax	Purpose	Measure	% Yes	% No	Result	Threshold
Monterey	Other	Monterey	General Tax	Business License Tax: Impose minimum tax of \$26/year plus 0.15% of gross receipts over \$25,000 and repeal the city's business tax system, which varies widely according to the type and size of businesses.	General Government	Н	73.86	26.14	Pass	Majority
Monterey	Other	Monterey County	General Tax	Marijuana Tax: Impose \$25/sq. ft. tax on marijuana cultivators, \$5/sq. ft. tax on marijuana nurseries, 10% tax on gross receipts of marijuana businesses in unincorporated areas of the county.	General Government	Y	73.68	26.32	Pass	Majority
Monterey	Other	Monterey County Transportation Agency	Special Tax	Sales Tax: Impose additional 0.375% tax for 30 years for transportation infrastructure projects.	Public Transit	Х	67.71	32.29	Pass	Two-thirds
Monterey	Other	Monterey Peninsula Regional Park District	Special Tax	Parcel Tax: Impose tax of \$25.26/single-family residential unit, with varying rates for other parcel types, to fund parks and open space.	Parks and Open Space	E	71.88	28.12	Pass	Two-thirds
Monterey	Other	Pacific Grove	General Tax	Admission Tax: Impose 5% tax to enter or attend events or facilities in the city.	General Government	Р	22.91	77.09	Fail	Majority
Monterey	Other	Salinas	General Tax	Marijuana Tax: Impose \$25/sq. ft. tax on marijuana cultivators and 10% tax on annual gross receipts of marijuana dispensaries, manufacturers, and delivery operations.	General Government	L	74.18	25.82	Pass	Majority
Monterey	Other	San Ardo Union Elementary School District	GO Bond	\$6,800,000	K-12 School Facilities	N	74.00	26.00	Pass	55%
Monterey	Other	Soledad	General Tax	Transient Occupancy Tax: Increase tax from 9% to 12%.	General Government	F	61.44	38.56	Pass	Majority
Monterey/ San Benito	Other	Hartnell Community College District	GO Bond	\$167,000,000	Community College Facilities	Т	68.74	31.26	Pass	55%
Monterey/ San Luis Obispo	Other	San Miguel Joint Union School District	GO Bond	\$5,900,000	K-12 School Facilities	D	62.34	37.66	Pass	55%

TABLE B
SUMMARY OF LOCAL GOVERNMENT BOND AND TAX MEASURES BY COUNTY, GENERAL ELECTION, NOVEMBER 8, 2016

County	Region	Agency	Type of Tax/Debt	Amount of Bond/Tax	Purpose	Measure	% Yes	% No	Result	Threshold
Monterey/ San Luis Obispo	Other	Shandon Joint Unified School District	GO Bond	\$3,150,000	K-12 School Facilities	К	73.04	26.96	Pass	55%
Monterey/ San Benito/ Santa Cruz	Other	Aromas Tri-County Fire Protection District	Special Tax	Parcel Tax: Impose tax at a rate of \$230/improved parcel to fund paramedic services.	Paramedic Services	S	47.93	52.07	Fail	Two-thirds
Napa	Bay Area	Napa County	Special Tax	Sales Tax: Impose 0.25% tax for watershed and natural area preservation, wildfire risk reduction, and park maintenance.	Parks and Open Space	Z	64.70	35.30	Fail	Two-thirds
Napa	Bay Area	St. Helena	General Tax	Sales Tax: Impose 0.5% tax for general city services.	General Government	D	69.37	30.63	Pass	Majority
Nevada	Other	Nevada City	Special Tax	Sales Tax: Impose 0.375% tax for police and fire safety services.	Public Safety	С	82.42	17.58	Pass	Two-thirds
Nevada	Other	Nevada County	Special Tax	Sales Tax: Increase tax from 0.125% to 0.25% for 15 years for library services.	Library Services	Α	70.77	29.23	Pass	Two-thirds
Nevada	Other	Nevada Joint Union High School District	GO Bond	\$47,000,000	K-12 School Facilities	В	56.04	43.96	Pass	55%
Orange	Los Angeles	Anaheim Elementary School District	GO Bond	\$318,000,000	K-12 School Facilities	J	76.48	23.52	Pass	55%
Orange	Los Angeles	Brea Olinda Unified School District	GO Bond	\$148,000,000	K-12 School Facilities	К	49.41	50.59	Fail	55%
Orange	Los Angeles	Capistrano Unified School District	GO Bond	\$889,000,000	K-12 School Facilities	М	45.47	54.53	Fail	55%
Orange	Los Angeles	Centralia Elementary School District	GO Bond	\$49,000,000	K-12 School Facilities	N	71.73	28.27	Pass	55%
Orange	Los Angeles	Fountain Valley	General Tax	Sales Tax: Establish additional 1% percent sales tax to fund city services, increasing the total rate to 9%.	General Government	НН	59.84	40.16	Pass	Majority
Orange	Los Angeles	Fountain Valley School District	GO Bond	\$63,000,000	K-12 School Facilities	0	64.23	35.77	Pass	55%

TABLE B
SUMMARY OF LOCAL GOVERNMENT BOND AND TAX MEASURES BY COUNTY, GENERAL ELECTION, NOVEMBER 8, 2016

County	Region	Agency	Type of Tax/Debt	t Amount of Bond/Tax	Purpose	Measure	% Yes	% No	Result	Threshold
Orange	Los Angeles	Garden Grove Unified School District	GO Bond	\$311,000,000	K-12 School Facilities	Р	76.33	23.67	Pass	55%
Orange	Los Angeles	Huntington Beach City School District	GO Bond	\$159,850,000	K-12 School Facilities	Q	63.63	36.37	Pass	55%
Orange	Los Angeles	La Palma	General Tax	Sales Tax: Establish additional 1% percent sales tax to fund city services, increasing the total rate to 9%.	General Government	JJ	60.34	39.66	Pass	Majority
Orange	Los Angeles	Laguna Beach	General Tax	Transient Occupancy Tax: Increase tax rate from 10% to 12%.	General Government	LL	78.72	21.28	Pass	Majority
Orange	Los Angeles	Ocean View School District	GO Bond	\$169,000,000	K-12 School Facilities	R	58.93	41.07	Pass	55%
Orange	Los Angeles	Orange Unified School District	GO Bond	\$288,000,000	K-12 School Facilities	S	62.47	37.53	Pass	55%
Orange	Los Angeles	San Clemente	General Tax	Transient Occupancy Tax: Increase tax rate from 10% to 13%.	General Government	00	49.99	50.01	Fail	Majority
Orange	Los Angeles	Stanton	General Tax	Sales Tax: Repeal tax which reduces the rate from 9% to 8%.	General Government	QQ	31.74	68.26	Fail	Majority
Orange	Los Angeles	Westminster	General Tax	Sales Tax: Impose 1% tax increasing rate from 8% to 9%.	General Government	SS	60.59	39.41	Pass	Majority
Orange	Los Angeles	Westminster School District	GO Bond	\$76,000,000	K-12 School Facilities	Т	70.11	29.89	Pass	55%
Placer	Central Valley	Auburn	General Tax	Transient Occupancy Tax: Applying tax to home-sharing units (ex: AirBnB, VRBO, and Homeaway) and increase tax from 8% to 10%.	General Government	J	40.05	59.95	Fail	Majority
Placer	Central Valley	Colfax	Special Tax	Marijuana Tax: Repeal the ban on medical marijuana dispensaries, establish a 15% tax on marijuana/marijuana products for reducing sewer charges.	Sewer Services	Н	63.85	36.15	Fail	Two-thirds
Placer	Central Valley	Loomis	General Tax	Sales Tax: Enact additional 0.25% tax for 10 years for general city services.	General Government	F	59.59	40.41	Pass	Majority

TABLE B
SUMMARY OF LOCAL GOVERNMENT BOND AND TAX MEASURES BY COUNTY, GENERAL ELECTION, NOVEMBER 8, 2016

County	Region	Agency	Type of Tax/Deb	t Amount of Bond/Tax	Purpose	Measure	% Yes	% No	Result	Threshold
Placer	Central Valley	Placer County	Special Tax	Sales Tax: Establish additional 0.5% tax, limited to 30 years, for highway/road modifications/maintenance.	Street Construction/Improvements	М	63.80	36.20	Fail	Two-thirds
Placer	Central Valley	Placer Union High School District	GO Bond	\$98,000,000	K-12 School Facilities	L	53.33	46.67	Fail	55%
Placer/ Sacramento	Central Valley	Roseville Joint Union High School District	GO Bond	\$96,000,000	K-12 School Facilities	D	61.72	38.28	Pass	55%
Plumas	Other	Plumas Unified School District	GO Bond	\$50,000,000	K-12 School Facilities	В	57.08	42.92	Pass	55%
Riverside	San Diego/ Inland Empire	Banning Unified School District	GO Bond	\$25,500,000	K-12 School Facilities	М	66.22	33.78	Pass	55%
Riverside	San Diego/ Inland Empire	Cathedral City	General Tax	Marijuana Tax: Amend tax to \$25/sq. ft. of cultivation space, \$1/gram of cannabis concentrate and per unit of cannabis-infused product and apply the tax to recreational marijuana and medical marijuana upon the legalization of recreational marijuana.	General Government	Р	76.26	23.74	Pass	Majority
Riverside	San Diego/ Inland Empire	Coachella	General Tax	Marijuana Tax: Impose tax of \$15/sq. ft. on cultivation and manufacturing facilities, 6% of revenue on marijuana sales and apply tax to medical and recreational marijuana.	General Government	II	81.97	18.03	Pass	Majority
Riverside	San Diego/ Inland Empire	Hemet	General Tax	Sales Tax: Impose 1% tax for 10 years for general city services.	General Government	U	61.02	38.98	Pass	Majority
Riverside	San Diego/ Inland Empire	Idyllwild Fire Protection District	Special Tax	Parcel Tax: Impose tax of \$130/parcel with annual increases up to 3% for cost of living adjustments.	Fire Protection/Emergency Medical Services	W	56.74	43.26	Fail	Two-thirds
Riverside	San Diego/ Inland Empire	Indian Wells	Special Tax	Transient Occupancy Tax: Increase tax from 11.25% to 12.25% to fund the operations, maintenance, and improvement of the Indian Wells Golf Resort.	K-12 School Facilities	GG	58.82	41.18	Fail	Two-thirds
Riverside	San Diego/ Inland Empire	Indio	General Tax	Sales Tax: Impose 1% for 20 years for general city services.	General Government	Х	73.32	26.68	Pass	Majority

TABLE B
SUMMARY OF LOCAL GOVERNMENT BOND AND TAX MEASURES BY COUNTY, GENERAL ELECTION, NOVEMBER 8, 2016

County	Region	Agency	Type of Tax/Debt	Amount of Bond/Tax	Purpose	Measure	% Yes	% No	Result	Threshold
Riverside	San Diego/ Inland Empire	La Quinta	General Tax	Sales Tax: Impose 1% for 20 years for general city services.	General Government	G	54.73	45.27	Pass	Majority
Riverside	San Diego/ Inland Empire	Lake Elsinore Unified School District	GO Bond	\$105,000,000	K-12 School Facilities	V	66.74	33.26	Pass	55%
Riverside	San Diego/ Inland Empire	Menifee	General Tax	Sales Tax: Impose 1% tax for general city services.	General Government	DD	68.26	31.74	Pass	Majority
Riverside	San Diego/ Inland Empire	Menifee Union School District	GO Bond	\$135,000,000	K-12 School Facilities	Q	61.64	38.36	Pass	55%
Riverside	San Diego/ Inland Empire	Moreno Valley	General Tax	Transient Occupancy Tax: Increase tax rate from 8% to 13%.	General Government	L	71.89	28.11	Pass	Majority
Riverside	San Diego/ Inland Empire	Palm Desert	General Tax	Transient Occupancy Tax: Increase tax from 9% to 11%.	General Government	Т	74.00	26.00	Pass	Majority
Riverside	San Diego/ Inland Empire	Palm Springs Unified School District	GO Bond	\$216,460,000	K-12 School Facilities	I	75.47	24.53	Pass	55%
Riverside	San Diego/ Inland Empire	Perris	General Tax	Marijuana Tax: Impose \$25/sq. ft. tax on marijuana cultivators and 10% tax on revenue for medical marijuana dispensaries, effective if ban of medical marijuana is lifted.	General Government	J	69.88	30.12	Pass	Majority
Riverside	San Diego/ Inland Empire	Riverside	General Tax	Sales Tax: Impose 1% tax for 20 years for general city services.	General Government	Z	59.64	40.36	Pass	Majority
Riverside	San Diego/ Inland Empire	Riverside Unified School District	GO Bond	\$392,000,000	K-12 School Facilities	0	70.44	29.56	Pass	55%
Riverside	San Diego/ Inland Empire	San Jacinto	General Tax	Marijuana Tax: Impose tax to \$50/sq. ft. of cultivation space, 15% on gross receipts upon the legalization of marijuana.	General Government	AA	67.69	32.31	Pass	Majority
Riverside	San Diego/ Inland Empire	San Jacinto	General Tax	Transient Occupancy Tax: Increase tax from 8% to 12%.	General Government	ВВ	51.43	48.57	Pass	Majority
Riverside	San Diego/ Inland Empire	San Jacinto Unified School District	GO Bond	\$44,900,000	K-12 School Facilities	Υ	72.92	27.08	Pass	55%

TABLE B
SUMMARY OF LOCAL GOVERNMENT BOND AND TAX MEASURES BY COUNTY, GENERAL ELECTION, NOVEMBER 8, 2016

County	Region	Agency	Type of Tax/Deb	t Amount of Bond/Tax	Purpose	Measure	% Yes	% No	Result	Threshold
Riverside	San Diego/ Inland Empire	Temecula	General Tax	Sales Tax: Impose 1% tax for general city services.	General Government	S	51.00	49.00	Pass	Majority
Sacramento	Central Valley	Arden Manor Recreation and Park District	Special Tax	Parcel Tax: Implement tax for 20 years of \$75/single-family residential unit and varying rates for other parcel types.	Parks and Open Space	Q	65.71	34.29	Fail	Two-thirds
Sacramento	Central Valley	Cordova Recreation and Park CFD No. 2016-1	Special Tax	Parcel Tax: Implement tax of \$48.64/single-family residential unit and other rates varying according to parcel type.	Parks and Open Space	J	71.23	28.77	Pass	Two-thirds
Sacramento	Central Valley	Elk Grove Unified School District	GO Bond	\$476,000,000	K-12 School Facilities	М	65.17	34.83	Pass	55%
Sacramento	Central Valley	Isleton	General Tax	Sales Tax: Increase tax by an additional 0.5% for general city services.	General Government	С	69.32	30.68	Pass	Majority
Sacramento	Central Valley	Sacramento City Unified School District	Special Tax	Parcel Tax: Implement tax for 6 years of \$75/parcel for tutoring and training for teachers.	K-12 School Facilities	G	66.17	33.83	Fail	Two-thirds
Sacramento	Central Valley	Sacramento County	Special Tax	Sales Tax: Increase tax by an additional 0.5% for transportation projects.	Public Transit	В	65.71	34.29	Fail	Two-thirds
Sacramento	Central Valley	San Juan Unified School District	GO Bond	\$750,000,000	K-12 School Facilities	Р	69.45	30.55	Pass	55%
Sacramento/ San Joaquin	Central Valley	Galt Joint Union Elementary School District	GO Bond	\$19,700,000	K-12 School Facilities	K	66.05	33.95	Pass	55%
Sacramento/ San Joaquin	Central Valley	Galt Joint Union High School District	GO Bond	\$36,000,000	K-12 School Facilities	E	64.02	35.98	Pass	55%
San Benito	Other	Hollister	General Tax	Sales Tax: Extend 1% tax for 20 years for general city services.	General Government	W	78.88	21.12	Pass	Majority
San Benito	Other	Hollister School District	GO Bond	\$36,000,000	K-12 School Facilities	V	65.02	34.98	Pass	55%
San Benito/ Santa Clara	Multiple	San Benito High School District	GO Bond	\$60,000,000	K-12 School Facilities	U	63.85	36.15	Pass	55%

TABLE B
SUMMARY OF LOCAL GOVERNMENT BOND AND TAX MEASURES BY COUNTY, GENERAL ELECTION, NOVEMBER 8, 2016

County	Region	Agency	Type of Tax/Debt	Amount of Bond/Tax	Purpose	Measure	% Yes	% No	Result	Threshold
San Bernardino	San Diego/ Inland Empire	Adelanto	General Tax	Marijuana Tax: Adopt a commercial marijuana activity excise tax of up to 5% of revenue.	General Government	R	67.74	32.26	Pass	Majority
San Bernardino	San Diego/ Inland Empire	Adelanto	General Tax	Business Tax: Adopt tax up to 0.05% of revenue.	General Government	S	34.40	65.60	Fail	Majority
San Bernardino	San Diego/ Inland Empire	Alta Loma School District	GO Bond	\$58,000,000	K-12 School Facilities	Н	55.03	44.97	Pass	55%
San Bernardino	San Diego/ Inland Empire	Apple Valley Fire Protection District	Special Tax	Parcel Tax: Continue and increase tax for 20 years of \$126.90/residential unit and varying rates for vacant and commercial properties.	Fire Protection/Emergency Medical Services	Α	77.45	22.55	Pass	Two-thirds
San Bernardino	San Diego/ Inland Empire	Barstow Unified School District	GO Bond	\$39,000,000	K-12 School Facilities	F	67.54	32.46	Pass	55%
San Bernardino	San Diego/ Inland Empire	Chino Valley Unified School District	GO Bond	\$750,000,000	K-12 School Facilities	G	55.99	44.01	Pass	55%
San Bernardino	San Diego/ Inland Empire	Colton	Special Tax	Transient Occupancy Tax: Increase tax from 10% to 12.5% for athletic/recreational fields and facilities.	Recreation/Sports Facilities	Т	43.56	56.44	Fail	Two-thirds
San Bernardino	San Diego/ Inland Empire	Etiwanda School District	GO Bond	\$137,000,000	K-12 School Facilities	1	65.18	34.82	Pass	55%
San Bernardino	San Diego/ Inland Empire	Ontario-Montclair School District	GO Bond	\$150,000,000	K-12 School Facilities	К	78.19	21.81	Pass	55%
San Bernardino	San Diego/ Inland Empire	Running Springs Water District	Special Tax	Parcel Tax: Increase tax on improved parcels from \$65 to \$146/unit beginning in 2017.	Public Safety	В	45.07	54.93	Fail	Two-thirds
San Bernardino	San Diego/ Inland Empire	Yucca Valley	General Tax	Sales Tax: Enact additional 0.5% sales tax for 10 years increasing total tax rate to 8.5%.	General Government	Y	72.46	27.54	Pass	Majority
San Bernardino	San Diego/ Inland Empire	Yucca Valley	Special Tax	Sales Tax: Enact additional 0.5% sales tax for 10 years increasing total tax rate to 8.5% for sewer utility services.	Sewer Services	Z	81.24	18.76	Pass	Two-thirds
San Diego	San Diego/ Inland Empire	Bonsall Unified School District	GO Bond	\$58,000,000	K-12 School Facilities	DD	50.63	49.37	Fail	55%
San Diego	San Diego/ Inland Empire	Cajon Valley Union School District	GO Bond	\$20,000,000	K-12 School Facilities	EE	57.16	42.84	Pass	55%

TABLE B
SUMMARY OF LOCAL GOVERNMENT BOND AND TAX MEASURES BY COUNTY, GENERAL ELECTION, NOVEMBER 8, 2016

County	Region	Agency	Type of Tax/Debt	t Amount of Bond/Tax	Purpose	Measure	% Yes	% No	Result	Threshold
San Diego	San Diego/ Inland Empire	Cardiff Elementary School District	GO Bond	\$22,000,000	K-12 School Facilities	GG	65.94	34.06	Pass	55%
San Diego	San Diego/ Inland Empire	Chula Vista	General Tax	Sales Tax: Impose 0.5% tax for 10 years increasing total tax to 8.5%.	General Government	Р	68.43	31.57	Pass	Majority
San Diego	San Diego/ Inland Empire	Del Mar	General Tax	Sales Tax: Impose 1% tax increasing total tax to 8.5%.	General Government	Q	66.54	33.46	Pass	Majority
San Diego	San Diego/ Inland Empire	Fallbrook Union High School District	GO Bond	\$45,000,000	K-12 School Facilities	AA	64.73	35.27	Pass	55%
San Diego	San Diego/ Inland Empire	Grossmont Union High School District	GO Bond	\$128,000,000	K-12 School Facilities	ВВ	60.00	40.00	Pass	55%
San Diego	San Diego/ Inland Empire	Grossmont- Cuyamaca Community College District	GO Bond	\$348,000,000	Community College Facilities	Х	53.80	46.20	Fail	55%
San Diego	San Diego/ Inland Empire	MiraCosta Community College District	GO Bond	\$455,000,000	Community College Facilities	MM	62.39	37.61	Pass	55%
San Diego	San Diego/ Inland Empire	National School District	GO Bond	\$30,000,000	K-12 School Facilities	НН	83.15	16.85	Pass	55%
San Diego	San Diego/ Inland Empire	Rincon Ranch Community Services District	Special Tax	Parcel Tax: Levy tax \$5.20/acre plus \$150/parcel for road maintenance.	Street Construction/Improvements	KK	55.00	45.00	Fail	Two-thirds
San Diego	San Diego/ Inland Empire	San Diego	General Tax	Marijuana Tax: Impose tax, from 5% to 15%, on the gross receipts of non-medical marijuana businesses.	General Government	N	68.68	31.32	Pass	Majority
San Diego	San Diego/ Inland Empire	San Diego County	Special Tax	Sales Tax: Adopt 0.5% tax for transportation repairs, public transit expansion, and open space preservation, increasing total tax rate to 8.5%.	Public Transit/Open Space	Α	58.37	41.63	Fail	two-thirds
San Diego	San Diego/ Inland Empire	Solana Beach School District	GO Bond	\$105,000,000	K-12 School Facilities	JJ	65.75	34.25	Pass	55%

TABLE B
SUMMARY OF LOCAL GOVERNMENT BOND AND TAX MEASURES BY COUNTY, GENERAL ELECTION, NOVEMBER 8, 2016

County	Region	Agency	Type of Tax/Debt	Amount of Bond/Tax	Purpose	Measure	% Yes	% No	Result	Threshold
San Diego	San Diego/ Inland Empire	Southwestern Community College District	GO Bond	\$400,000,000	Community College Facilities	Z	70.46	29.54	Pass	55%
San Francisco	Bay Area	San Francisco	GO Bond	\$260,700,000	Affordable Housing	Prop C	76.01	23.99	Pass	Two-thirds
San Francisco	Bay Area	San Francisco	General Tax	Sales Tax: Increase tax an additional 0.75% for 25 years increasing total tax of 9.25%.	General Government	Prop K	34.82	65.18	Fail	Majority
San Francisco	Bay Area	San Francisco	General Tax	Soda/Sugary Beverage Tax: Impose tax on all soda and sugary beverages at a rate of 1 cent per ounce.	General Government	Prop V	61.88	38.12	Pass	Majority
San Francisco	Bay Area	San Francisco	General Tax	Real Estate Transfer Tax: Increase tax on house/property sales from 2% to 2.25% for properties sold between \$5 million through \$10 million; from 2.5% to 2.75% for properties sold between \$10 million through \$25 million; from 2.5% to 3% for properties sold for \$25 million or more.	General Government	Prop W	61.94	38.06	Pass	Majority
San Francisco	Bay Area	San Francisco Community College District	Special Tax	Parcel Tax: Renew tax for \$15 years of \$99/parcel.	Community College Facilities	Prop B	79.85	20.15	Pass	Two-thirds
San Francisco	Bay Area	San Francisco Unified School District	GO Bond	\$744,250,000	K-12 School Facilities	Α	79.12	20.88	Pass	55%
San Joaquin	Central Valley	Lockeford Recreation and Park Services District	Special Tax	Parcel Tax: Impose tax of \$30/residential property, commercial property, or unimproved land for recreation and park services.	Recreation and Park Services	Т	46.35	53.65	Fail	Two-thirds
San Joaquin	Central Valley	Lodi	Special Tax	Sales Tax: Enact additional 0.125% sales tax for 15 years for park repairs and updates and riverbank erosion repairs.	Parks and Open Space	R	62.65	37.35	Fail	Two-thirds
San Joaquin	Central Valley	Lodi	Special Tax	Sales Tax: Enact additional 0.25% sales tax for 15 years for restoration of Fire Engine 1 and expand gang prevention programs.	Public Safety	S	66.61	33.39	Fail	Two-thirds
San Joaquin	Central Valley	Lodi Unified School District	GO Bond	\$281,000,000	K-12 School Facilities	U	65.18	34.82	Pass	55%

TABLE B
SUMMARY OF LOCAL GOVERNMENT BOND AND TAX MEASURES BY COUNTY, GENERAL ELECTION, NOVEMBER 8, 2016

County	Region	Agency	Type of Tax/Deb	t Amount of Bond/Tax	Purpose	Measure	% Yes	% No	Result	Threshold
San Joaquin	Central Valley	Stockton	Special Tax	Sales Tax: Enact additional 0.25% tax for 16 years for library and recreation services.	Library/Recreation Services	М	76.00	24.00	Pass	Two-thirds
San Joaquin	Central Valley	Stockton	General Tax	Marijuana Tax: Increase tax on medical marijuana businesses to a minimum of \$35 and maximum of \$50 per \$1,000 of annual gross receipts, amounting to tax from 3.5% and 5% on marijuana businesses revenue.	General Government	Q	64.05	35.95	Pass	Majority
San Joaquin	Central Valley	Tracy	General Tax	Sales Tax: Impose additional 0.5% tax for 20 years.	General Government	V	63.67	36.33	Pass	Majority
San Luis Obispo	Other	Grover Beach	General Tax	Marijuana Tax: Impose tax on commercial marijuana operations of \$25/sq. ft. for the first 5,000 sq. ft., \$10/sq. ft. after the first 5,000 sq. ft., with a tax on revenue of 5% for medical marijuana and 10% for recreational marijuana.	General Government	L	70.59	29.41	Pass	Majority
San Luis Obispo	Other	Lucia Mar Unified School District	GO Bond	\$170,000,000	K-12 School Facilities	1	65.59	34.41	Pass	55%
San Luis Obispo	Other	Paso Robles Joint Unified School District	GO Bond	\$95,000,000	K-12 School Facilities	М	57.57	42.43	Pass	55%
San Luis Obispo	Other	San Luis Obispo County	Special Tax	Sales Tax: Impose a 0.5% tax for 9 years for transportation improvements.	Public Transit	J	66.31	33.69	Fail	Two-thirds
San Mateo	Bay Area	Bayshore Elementary School District	GO Bond	\$7,000,000	K-12 School Facilities	S	81.72	18.28	Pass	55%
San Mateo	Bay Area	Belmont	General Tax	Sales Tax: Enact additional 0.5% tax for general city services.	General Government	I	55.24	44.76	Pass	Majority
San Mateo	Bay Area	Burlingame School District	GO Bond	\$56,000,000	K-12 School Facilities	М	74.45	25.55	Pass	55%
San Mateo	Bay Area	Daly City	Special Tax	Parcel Tax: Adopt tax for 5 years of \$162/parcel for police and fire departments.	Fire/Police Personnel and Operations	V	46.92	53.08	Fail	Two-thirds
San Mateo	Bay Area	East Palo Alto	General Tax	Business License Tax: Enact 1.5% tax on the gross receipts of landlords renting out more than five residential units.	General Government	0	77.54	22.46	Pass	Majority

TABLE B
SUMMARY OF LOCAL GOVERNMENT BOND AND TAX MEASURES BY COUNTY, GENERAL ELECTION, NOVEMBER 8, 2016

County	Region	Agency	Type of Tax/Deb	t Amount of Bond/Tax	Purpose	Measure	% Yes	% No	Result	Threshold
San Mateo	Bay Area	East Palo Alto	General Tax	Sales Tax: Enact additional 0.5% tax for general city services.	General Government	Р	84.60	15.40	Pass	Majority
San Mateo	Bay Area	Jefferson Elementary School District	Special Tax	Parcel Tax: Levy tax of \$68/parcel for school funding.	K-12 School Facilities	Т	76.56	23.44	Pass	Two-thirds
San Mateo	Bay Area	Pacifica	GO Bond	\$33,500,000	Library Construction	N	54.58	45.42	Fail	Two-thirds
San Mateo	Bay Area	Redwood City School District	Special Tax	Parcel Tax: Renew tax for 14 years of \$85/parcel.	K-12 School Facilities	U	79.81	20.19	Pass	Two-thirds
San Mateo	Bay Area	San Mateo County	General Tax	Sales Tax: Continue 0.5% tax for county services.	General Government	K	70.37	29.63	Pass	Majority
Santa Barbara	Other	Guadalupe Union School District	GO Bond	\$5,800,000	K-12 School Facilities	M2016	80.54	19.46	Pass	55%
Santa Barbara	Other	Guadalupe Union School District	GO Bond	\$5,650,000	K-12 School Facilities	N2016	78.95	21.05	Pass	55%
Santa Barbara	Other	Isla Vista Community Service: District	Special Tax s	Utility Users Tax: Impose 8% tax on utility services in the district for various purposes, provided voters approve Measure E2016, authorizing the formation of the district.	Parking District/Police Services/Community Facilities/Sidewalks/Abate Graffiti	F2016	61.22	38.78	Fail	Two-thirds
Santa Barbara	Other	Lompoc Unified School District	GO Bond	\$65,000,000	K-12 School Facilities	L2016	58.53	41.47	Pass	55%
Santa Barbara	Other	Orcutt Union Elementary School District	GO Bond	\$60,000,000	K-12 School Facilities	G2016	57.76	42.24	Pass	55%
Santa Barbara	Other	Santa Barbara	General Tax	Transient Occupancy Tax: Increase tax from 10% to 12%.	General Government	B2016	51.33	48.67	Pass	Majority
Santa Barbara	Other	Santa Barbara	General Tax	Marijuana Tax: Impose tax up to 20% of gross receipts on all marijuana businesses.	General Government	D2016	68.61	31.39	Pass	Majority
Santa Barbara	Other	Santa Barbara Unified School District	GO Bond	\$135,000,000	K-12 School Facilities	I2016	69.16	30.84	Pass	55%

TABLE B
SUMMARY OF LOCAL GOVERNMENT BOND AND TAX MEASURES BY COUNTY, GENERAL ELECTION, NOVEMBER 8, 2016

County	Region	Agency	Type of Tax/Debt	Amount of Bond/Tax	Purpose	Measure	% Yes	% No	Result	Threshold
Santa Barbara	Other	Santa Barbara Unified School District Elementary Schools Facilities Improvement District 1	GO Bond	\$58,000,000	K-12 School Facilities	J2016	71.34	28.66	Pass	55%
Santa Barbara	Other	Santa Ynez Valley Union High School District	GO Bond	\$14,700,000	K-12 School Facilities	K2016	57.28	42.72	Pass	55%
Santa Barbara/ San Luis Obispo	Other	Santa Maria Joint Union High School District	GO Bond	\$114,000,000	K-12 School Facilities	H2016	57.29	42.71	Pass	55%
Santa Clara	Bay Area	Campbell Union High School District	GO Bond	\$275,000,000	K-12 School Facilities	AA	67.08	32.92	Pass	55%
Santa Clara	Bay Area	Campbell Union School District	GO Bond	\$72,000,000	K-12 School Facilities	CC	68.63	31.37	Pass	55%
Santa Clara	Bay Area	East Side Union High School District	GO Bond	\$510,000,000	K-12 School Facilities	Z	72.39	27.61	Pass	55%
Santa Clara	Bay Area	Franklin-McKinley School District	Special Tax	Parcel Tax: Renew expiring tax for 9 years of \$72/parcel for school funding.	K-12 School Facilities	НН	80.35	19.65	Pass	Two-thirds
Santa Clara	Bay Area	Los Altos School District	Special Tax	Parcel Tax: Renew expiring tax for 8 years of \$223/parcel for school funding.	K-12 School Facilities	GG	70.94	29.16	Pass	Two-thirds
Santa Clara	Bay Area	Los Gatos	General Tax	Transient Occupancy Tax: Increase tax from 10% to 12%.	General Government	Т	82.04	17.96	Pass	Majority
Santa Clara	Bay Area	Oak Grove School District	Special Tax	Parcel Tax: Levy tax for 9 years of \$132/parcel for school funding.	K-12 School Facilities	EE	65.95	34.05	Fail	Two-thirds
Santa Clara	Bay Area	San Jose	General Tax	Business Tax: Increase base tax from \$150 to \$195 and increase the maximum cap on business taxes from \$25,000 to \$150,000/year.	General Government	G	65.59	34.41	Pass	Majority
Santa Clara	Bay Area	San Jose Unified School District	Special Tax	Parcel Tax: Levy additional tax for 8 years of \$72/parcel for school funding.	K-12 School Facilities	Υ	67.12	32.88	Pass	Two-thirds

TABLE B
SUMMARY OF LOCAL GOVERNMENT BOND AND TAX MEASURES BY COUNTY, GENERAL ELECTION, NOVEMBER 8, 2016

County	Region	Agency	Type of Tax/Debt	Amount of Bond/Tax	Purpose	Measure	% Yes	% No	Result	Threshold
Santa Clara	Bay Area	San Jose-Evergreen Community College District	GO Bond	\$748,000,000	Community College Facilities	Х	64.82	35.18	Pass	55%
Santa Clara	Bay Area	Santa Clara County	GO Bond	\$950,000,000	Affordable Housing	Α	67.88	32.12	Pass	Two-thirds
Santa Clara	Bay Area	Santa Clara Valley Transportation Authority	Special Tax	Sales Tax: Impose additional 0.5% tax for 30 years for transportation infrastructure projects.	Public Transit	В	71.74	28.26	Pass	Two-thirds
Santa Clara	Bay Area	Sunnyvale	General Tax	Utility Users Tax: Apply the city's 2% tax to all telephone services, including cell phone services, other wireless service, private networks, long distance calls, and other modern technology.	General Government	N	76.90	23.10	Pass	Majority
Santa Clara	Bay Area	Sunnyvale School District	Special Tax	Parcel Tax: Renew existing tax for 7 years of \$59/parcel for school funding beginning 1/1/2018.	K-12 School Facilities	ВВ	74.40	25.60	Pass	Two-thirds
Santa Cruz	Other	Boulder Creek Fire Protection District	Special Tax	Parcel Tax: Impose tax for 30 years of \$35/parcel.	Fire Protection/Emergency Medical Services	N	83.84	16.16	Pass	Two-thirds
Santa Cruz	Other	Capitola	General Tax	Sales Tax: Renew expiring general purpose 0.25% tax for 10 years.	General Government	F	81.08	18.92	Pass	Majority
Santa Cruz	Other	Santa Cruz City Elementary School District	GO Bond	\$68,000,000	K-12 School Facilities	В	79.50	20.50	Pass	55%
Santa Cruz	Other	Santa Cruz City High School District	GO Bond	\$140,000,000	K-12 School Facilities	Α	75.80	24.20	Pass	55%
Santa Cruz	Other	Santa Cruz County	Special Tax	Sales Tax: Impose additional 0.5% tax for 30 years for transportation infrastructure maintenance and improvements.	Public Transit	D	67.78	32.22	Pass	Two-thirds
Santa Cruz	Other	Soquel Union Elementary School District	GO Bond	\$42,000,000	K-12 School Facilities	С	71.56	28.44	Pass	55%
Santa Cruz	Other	Watsonville	General Tax	Transient Occupancy Tax: Increase tax from 10% to 11%.	General Government	J	75.24	24.76	Pass	Majority

TABLE B
SUMMARY OF LOCAL GOVERNMENT BOND AND TAX MEASURES BY COUNTY, GENERAL ELECTION, NOVEMBER 8, 2016

County	Region	Agency	Type of Tax/Debt	Amount of Bond/Tax	Purpose	Measure	% Yes	% No	Result	Threshold
Santa Cruz	Other	Watsonville	General Tax	Utility Users Tax: Decrease tax from 6% to 5.5% and amend the city's utility tax ordinance to make tax applicable to modern technology.	General Government	К	72.54	27.46	Pass	Majority
Santa Cruz	Other	Watsonville	General Tax	Marijuana Tax: Impose tax of \$20/sq. ft. per year of canopy area and 2.5% on gross receipts.	General Government	L	74.20	25.80	Pass	Majority
Santa Cruz	Other	Zayante Fire Protection District	Special Tax	Parcel Tax: Replace the district's \$35/parcel tax with \$68/parcel tax.	Fire Protection/Emergency Response	0	80.13	19.87	Pass	Two-thirds
Shasta	Central Valley	Cascade Union Elementary School District	GO Bond	\$8,900,000	K-12 School Facilities	G	64.69	35.31	Pass	55%
Shasta	Central Valley	Cottonwood Fire Protection District	GO Bond	\$4,000,000	Fire Protection	С	68.31	31.69	Pass	Two-thirds
Shasta	Central Valley	Redding	General Tax	Sales Tax: Increase tax by 0.5% to 7.75% for 10 years.	General Government	D	37.51	62.49	Fail	Majority
Shasta	Central Valley	Shasta Union High School District	GO Bond	\$56,900,000	K-12 School Facilities	I	55.37	44.63	Pass	55%
Shasta/Tehama	Central Valley	Red Bluff Joint Union High School District	GO Bond	\$26,000,000	K-12 School Facilities	J	56.51	43.49	Pass	55%
Siskiyou	Other	Lake Shastina Community Services District	Special Tax	Parcel Tax: Increase tax from \$65/parcel to \$110/parcel.	Public Safety	В	66.75	33.25	Pass	Two-thirds
Siskiyou	Other	Siskiyou County	General Tax	Sales Tax: Increase tax an additional 0.25%.	General Government	G	40.00	60.00	Fail	Majority
Siskiyou	Other	Yreka	General Tax	Sales Tax: Increase tax an additional 0.5% increasing total tax to 8%.	General Government	С	57.67	42.33	Pass	Majority
Solano	Bay Area	Dixon	General Tax	Marijuana Tax: Impose 15% tax on the gross receipts on marijuana businesses and dispensaries.	General Government	К	64.91	35.09	Pass	Majority
Solano	Bay Area	Dixon Unified School District	GO Bond	\$30,400,000	K-12 School Facilities	Q	60.22	39.78	Pass	55%
Solano	Bay Area	Fairfield	General Tax	Sales Tax: Extend existing 1% tax for 15 years.	General Government	Р	68.99	31.01	Pass	Majority

TABLE B
SUMMARY OF LOCAL GOVERNMENT BOND AND TAX MEASURES BY COUNTY, GENERAL ELECTION, NOVEMBER 8, 2016

County	Region	Agency	Type of Tax/Deb	: Amount of Bond/Tax	Purpose	Measure	% Yes	% No	Result	Threshold
Solano	Bay Area	Rio Vista	General Tax	Sales Tax: Extend existing 0.75% tax for 5 years.	General Government	0	80.86	19.14	Pass	Majority
Solano	Bay Area	Solano County	General Tax	Sales Tax: Enact an additional 0.25% tax.	General Government	Α	46.40	53.60	Fail	Majority
Solano	Bay Area	Solano County	General Tax	Marijuana Tax: Establish tax of 15% of annual gross receipts on marijuana businesses.	General Government	С	62.55	37.45	Pass	Majority
Solano	Bay Area	Suisun City	General Tax	Sales Tax: Extend existing 1% tax for 10 years.	General Government	S	69.03	30.97	Pass	Majority
Solano	Bay Area	Vacaville	General Tax	Sales Tax: Impose additional 0.75% tax for 20 years.	General Government	М	63.29	36.71	Pass	Majority
Solano	Bay Area	Vallejo	General Tax	Sales Tax: Extend existing 1% tax indefinitely by removing the 3/31/2022 termination date.	General Government	V	64.00	36.00	Pass	Majority
Solano/Yolo	Multiple	Davis Joint Unified School District	Special Tax	Parcel Tax: Replace expiring tax for 8 years at a rate of \$620/parcel.	K-12 School Facilities	Н	71.90	28.10	Pass	Two-thirds
Solano/Yolo	Multiple	Winters Joint Unified School District	I GO Bond	\$17,000,000	K-12 School Facilities	D	71.36	28.64	Pass	55%
Sonoma	Bay Area	Cloverdale	General Tax	Marijuana Tax: Impose tax up to 10% on gross receipts of all cannabis businesses, with no sunset date.	General Government	Р	73.77	26.23	Pass	Majority
Sonoma	Bay Area	Cotati-Rohnert Park Unified School District	GO Bond	\$80,000,000	K-12 School Facilities	С	64.44	35.56	Pass	55%
Sonoma	Bay Area	Guerneville School District	GO Bond	\$7,000,000	K-12 School Facilities	G	71.63	28.37	Pass	55%
Sonoma	Bay Area	Healdsburg	Special Tax	Transient Occupancy Tax: Levy 2% tax which increases maximum tax rate from 12% to 14% for affordable housing services and programs.	Housing	S	68.42	31.58	Pass	Two-thirds
Sonoma	Bay Area	Healdsburg Unified School District	GO Bond	\$67,000,000	K-12 School Facilities	D	66.15	33.85	Pass	55%
Sonoma	Bay Area	Rincon Valley Union School District	Special Tax	Parcel Tax: Renew tax for 12 years at a rate of \$96/parcel with annual increases of \$3.	K-12 School Facilities	Н	70.86	29.14	Pass	Two-thirds

TABLE B
SUMMARY OF LOCAL GOVERNMENT BOND AND TAX MEASURES BY COUNTY, GENERAL ELECTION, NOVEMBER 8, 2016

County	Region	Agency	Type of Tax/Deb	t Amount of Bond/Tax	Purpose	Measure	% Yes	% No	Result	Threshold
Sonoma	Bay Area	Santa Rosa	General Tax	Sales Tax: Extend a 1/4 cent sales tax for another 8 years.	General Government	N	72.51	27.49	Pass	Majority
Sonoma	Bay Area	Sonoma County	Special Tax	Sales Tax: Establish 1/2 cent sales tax for 10 years for Sonoma County parks.	Parks and Open Space	J	65.12	34.88	Fail	Two-thirds
Sonoma	Bay Area	Sonoma County	General Tax	Transient Occupancy Tax: Increase tax from 9% to 12% until repealed.	General Government	L	68.21	31.79	Pass	Majority
Sonoma	Bay Area	Sonoma Valley Unified School District	GO Bond	\$120,000,000	K-12 School Facilities	E	70.40	29.60	Pass	55%
Sonoma	Bay Area	Wilmar Union School District	Special Tax	Parcel Tax: Levy tax for 9 years of \$75/parcel.	K-12 School Facilities	I	65.72	34.28	Fail	Two-thirds
Sonoma	Bay Area	Windsor Unified School District	GO Bond	\$62,000,000	K-12 School Facilities	F	61.96	38.04	Pass	55%
Stanislaus	Central Valley	Hughson Unified School District	GO Bond	\$2,200,000	K-12 School Facilities	R	60.76	39.24	Pass	55%
Stanislaus	Central Valley	Hughson Unified School District School Facilities Imp District No. 1	GO Bond	\$3,200,000	K-12 School Facilities	Q	60.14	39.86	Pass	55%
Stanislaus	Central Valley	Newman Community Facilities District No. 2016-1	Special Tax/GO Bond	Parcel Tax/GO Bond: Enact parcel tax for 30 years and issue a \$6,500,000 GO bond for a pool and recreational opportunities.	Recreation/Sports Facilities	M	61.09	38.91	Fail	Two-thirds
Stanislaus	Central Valley	Newman-Crows Landing Unified School District	GO Bond	\$11,090,000	K-12 School Facilities	Р	70.47	29.53	Pass	55%
Stanislaus	Central Valley	Stanislaus County	Special Tax	Sales Tax: Impose additional 0.5% tax for 25 years for transportation improvements.	Public Transit	L	71.95	28.05	Pass	Two-thirds
Stanislaus	Central Valley	Waterford Unified School District	GO Bond	\$10,650,000	K-12 School Facilities	К	64.49	35.51	Pass	55%
Sutter	Central Valley	Live Oak Unified School District	GO Bond	\$14,000,000	K-12 School Facilities	X	67.75	32.25	Pass	55%

TABLE B
SUMMARY OF LOCAL GOVERNMENT BOND AND TAX MEASURES BY COUNTY, GENERAL ELECTION, NOVEMBER 8, 2016

County	Region	Agency	Type of Tax/Debt	Amount of Bond/Tax	Purpose	Measure	% Yes	% No	Result	Threshold
Tehama	Central Valley	Corning Union High School District	GO Bond	\$8,300,000	K-12 School Facilities	K	64.01	35.99	Pass	55%
Tehama	Central Valley	Evergreen Union School District	GO Bond	\$12,000,000	K-12 School Facilities	L	56.59	43.41	Pass	55%
Trinity	Other	Mountain Communities Health Care District	Special Tax	Parcel Tax: Continue expiring tax for 5 years at a reduced rate of \$30/undeveloped parcel and \$144/dwelling unit.	Hospital	G	69.03	30.97	Pass	Two-thirds
Tulare	Central Valley	Burton School District	GO Bond	\$6,500,000	K-12 School Facilities	L	57.25	42.75	Pass	55%
Tulare	Central Valley	Earlimart Elementary School District	GO Bond	\$6,700,000	K-12 School Facilities	М	84.28	15.72	Pass	55%
Tulare	Central Valley	Exeter Unified School District	GO Bond	\$18,000,000	K-12 School Facilities	K	60.56	39.44	Pass	55%
Tulare	Central Valley	Visalia	General Tax	Sales Tax: Enact additional 0.5% tax for general city services.	General Government	N	65.26	34.74	Pass	Majority
Ventura	Los Angeles	Fillmore	General Tax	Marijuana Tax: Enact a permanent \$30/sq. ft. tax on space used for the cultivation of marijuana with annual CPI increases.	General Government	Н	60.33	39.67	Pass	Majority
Ventura	Los Angeles	Fillmore	General Tax	Marijuana Tax: Enact a permanent 15% tax on the proceeds of all marijuana sales.	General Government	I	64.51	35.49	Pass	Majority
Ventura	Los Angeles	Fillmore Unified School District	GO Bond	\$35,000,000	K-12 School Facilities	V	72.88	27.12	Pass	55%
Ventura	Los Angeles	Oak Park Unified School District	GO Bond	\$60,000,000	K-12 School Facilities	S	63.51	36.49	Pass	55%
Ventura	Los Angeles	Oxnard	General Tax	Wastewater Rates: Repeal the city's increased wastewater rates adopted in January 2016 and return to the lower rates previously in effect.	General Government	М	72.19	27.81	Pass	Majority
Ventura	Los Angeles	Oxnard School District	GO Bond	\$142,500,000	K-12 School Facilities	D	69.94	30.06	Pass	55%

TABLE B
SUMMARY OF LOCAL GOVERNMENT BOND AND TAX MEASURES BY COUNTY, GENERAL ELECTION, NOVEMBER 8, 2016

County	Region	Agency	Type of Tax/Deb	t Amount of Bond/Tax	Purpose	Measure	% Yes	% No	Result	Threshold
Ventura	Los Angeles	San Buenaventura	General Tax	Sales Tax: Establish additional 0.5% tax for 25 years.	General Government	0	58.74	41.26	Pass	Majority
Ventura	Los Angeles	Santa Paula	General Tax	Sales Tax: Adopt additional 1% tax to improve police and fire services.	General Government	Т	58.37	41.63	Pass	Majority
Ventura	Los Angeles	Simi Valley Unified School District	GO Bond	\$239,000,000	K-12 School Facilities	Х	65.42	34.58	Pass	55%
Ventura	Los Angeles	Ventura County	General Tax	Sales Tax: Impose additional 0.5% tax for 30 years.	General Government	AA	42.09	57.91	Fail	Majority
Ventura	Los Angeles	Ventura Unified School District	Special Tax	Parcel Tax: Renew tax for 4 years at a rate of \$59/parcel.	K-12 School Facilities	R	75.12	24.88	Pass	Two-thirds
Yolo	Central Valley	West Sacramento	General Tax	Sales Tax: Impose 0.25% tax for general city services.	General Government	E	65.74	34.26	Pass	Majority
Yolo	Central Valley	Woodland	General Tax	Sales Tax: Extend 0.5% tax for 12 years to 2030.	General Government	F	64.97	35.03	Pass	Majority
Yuba	Central Valley	City of Marysville	General Tax	Marijuana Tax: Impose a cannabis business tax up to 15% of gross receipts.	General Government	F	63.17	36.83	Pass	Majority
Yuba	Central Valley	Plumas Lake Elementary School District	GO Bond	\$20,000,000	K-12 School Facilities	D	66.16	33.84	Fail	Two-thirds



## Appendix C

SUMMARY OF LOCAL GOVERNMENT BOND AND TAX MEASURES BY REGIONS



TABLE C
SUMMARY OF LOCAL GOVERNMENT BOND AND TAX MEASURES BY REGIONS, GENERAL ELECTION, NOVEMBER 8, 2016

County	Region	Agency	Type of Tax/Deb	t Amount of Bond/Tax	Purpose	Measure	% Yes	% No	Result	Threshold
Alameda	Bay Area	Alameda	General Tax	Utility Users Tax: Continue annual transfer of \$3,700,000 from Alameda Municipal Power to the city and to update the utility users tax to include modern technologies.	General Government	K1	72.92	27.08	Pass	Majority
Alameda	Bay Area	Alameda County	GO Bond	\$580,000,000	Affordable Housing	A1	73.30	29.61	Pass	Two-thirds
Alameda	Bay Area	Alameda County	GO Bond	\$3,500,000	Public Transit	RR	71.31	28.69	Pass	Two-thirds
Alameda	Bay Area	Alameda Unified School District	Special Tax	Parcel Tax: Continue the district's parcel tax at 32 cents/building sq. ft. (NTE \$7,999 per parcel).	K-12 School Facilities	B1	74.25	25.75	Pass	Two-thirds
Alameda	Bay Area	Albany	General Tax	Soda/Sugary Beverage Tax: Enact a permanent \$0.01/oz. tax on the distribution of sugar-sweetened beverages and the added-calorie sweeteners used to make them. Tax would be payable by the distributor, not the customer.	General Government	01	71.66	28.34	Pass	Majority
Alameda	Bay Area	Albany	Special Tax	Parcel Tax: Establish an annual \$38.65/parcel tax for 10 years to fund sidewalk maintenance.	Sidewalk Maintenance	P1	78.60	21.40	Pass	Two-thirds
Alameda	Bay Area	Berkeley	General Tax	Business License Tax: Increase gross receipts tax on owners of three or more residential rental units from 1.081% to 1.5%. This measure competes with Measure U1.	General Government	DD	29.05	70.95	Fail	Majority
Alameda	Bay Area	Berkeley	GO Bond	\$100,000,000	Multiple Capital Improvements	T1	86.60	13.40	Pass	Two-thirds
Alameda	Bay Area	Berkeley	General Tax	Business Tax: Permanent increase gross receipts tax on owners of five or more residential rental units from 1.081% to 2.880%.	General Government	U1	74.93	25.07	Pass	Majority
Alameda	Bay Area	Berkeley Unified School District	Special Tax	Parcel Tax: Replace an expired parcel tax w/an annual tax of \$.37/sq. ft. for taxable buildings for eight years.	K-12 School Facilities	E1	88.86	11.14	Pass	Two-thirds
Alameda	Bay Area	Hayward	General Tax	Marijuana Tax: Establish a general tax of no more than 15% of gross receipts for cannabis distribution and use.	General Government	EE	60.63	39.37	Pass	Majority
Alameda	Bay Area	Hayward Area Recreation & Park District	GO Bond	\$250,000,000	Park Maintenance	F1	78.88	21.12	Pass	Two-thirds

TABLE C
SUMMARY OF LOCAL GOVERNMENT BOND AND TAX MEASURES BY REGIONS, GENERAL ELECTION, NOVEMBER 8, 2016

County	Region	Agency	Type of Tax/Debt	t Amount of Bond/Tax	Purpose	Measure	% Yes	% No	Result	Threshold
Alameda	Bay Area	Newark	General Tax	Sales Tax: Establish a one half-cent sales tax to fund general city services.	General Government	GG	61.00	39.00	Pass	Majority
Alameda	Bay Area	Oakland	General Tax	Soda/Sugary Beverage Tax: Establish a \$.01/oz. tax on sugar sweetened beverages.	. General Government	НН	61.35	38.65	Pass	Majority
Alameda	Bay Area	Oakland	GO Bond	\$600,000,000	Street/Sidewalks Repairs/ Affordable Housing/ Recreation Centers/ Playgrounds/Library Improvements	КК	82.11	17.89	Pass	Two-thirds
Alameda	Bay Area	Oakland Unified School District	Special Tax	Parcel Tax: \$120 per parcel for 12 years.	K-12 School Facilities	G1	82.24	17.76	Pass	Two-thirds
Alameda	Bay Area	Piedmont Unified School District	GO Bond	\$66,000,000	K-12 School Facilities	H1	73.21	26.79	Pass	55%
Alameda	Bay Area	Pleasanton Unified School District	GO Bond	\$270,000,000	K-12 School Facilities	I1	69.10	30.90	Pass	55%
Alameda	Bay Area	San Leandro	General Tax	Marijuana Tax: Establish a general tax up to 10% of gross receipts for cannabis distribution and use.	General Government	NN	75.23	24.77	Pass	Majority
Alameda	Bay Area	San Leandro	General Tax	Parking Lot and Business Tax: Establish 10% tax on gross receipts for parking lots and a business tax of \$100/1,000 sq. ft. of warehouse.	General Government	00	65.88	34.12	Pass	Majority
Alameda	Bay Area	San Leandro	General Tax	Transient Occupancy Tax: Increase tax from 10% to 14%.	General Government	PP	68.92	31.08	Pass	Majority
Alameda	Bay Area	San Leandro Unified School District	GO Bond	\$104,000,000	K-12 School Facilities	J1	74.80	25.20	Pass	55%
Alameda	Bay Area	Union City	Special Tax	Parcel Tax: Extend an existing parcel tax of \$123 per residential parcel for four years without increasing taxes.	Public Safety	QQ	78.16	21.84	Pass	Two-thirds
Alameda/ Contra Costa	Bay Area	Alameda-Contra Costa Transit District	Special Tax	Parcel Tax: Extend the district's parcel tax of \$96 per parcel for 20 years.	Public Transit	C1	82.11	17.89	Pass	Two-thirds

TABLE C
SUMMARY OF LOCAL GOVERNMENT BOND AND TAX MEASURES BY REGIONS, GENERAL ELECTION, NOVEMBER 8, 2016

County	Region	Agency	Type of Tax/Deb	t Amount of Bond/Tax	Purpose	Measure	% Yes	% No	Result	Threshold
Alameda/ Contra Costa/ San Francisco	Bay Area	San Francisco Bay Area Rapid Transit District	GO Bond	\$3,500,000,000	Public Transit	RR	70.53	29.47	Pass	Two-thirds
Contra Costa	Bay Area	Brentwood	General Tax	Utility Users Tax: Increase tax on telecommunications, electricity, gas, and cable television to 3% in 2017 and 6% in 2018.	General Government	Z	39.13	60.87	Fail	Majority
Contra Costa	Bay Area	Contra Costa County	Special Tax	Sales Tax: Increase sales tax by an additional 0.5% for 30 years.	Public Transit	Х	63.45	36.55	Fail	Two-thirds
Contra Costa	Bay Area	El Cerrito	GO Bond	\$30,000,000	Library Improvements/Repairs	В	62.96	37.04	Fail	Two-thirds
Contra Costa	Bay Area	John Swett Unified School District	GO Bond	\$40,200,000	K-12 School Facilities	Р	62.13	37.87	Pass	55%
Contra Costa	Bay Area	John Swett Unified School District	GO Bond	\$22,000,000	K-12 School Facilities	Q	65.86	34.14	Pass	55%
Contra Costa	Bay Area	Lafayette	General Tax	Sales Tax: Increase sales tax by an additional 1% for 29 years.	General Government	С	41.81	58.19	Fail	Majority
Contra Costa	Bay Area	Liberty Union High School District	GO Bond	\$122,000,000	K-12 School Facilities	U	61.04	38.96	Pass	55%
Contra Costa	Bay Area	Martinez	Special Tax	Sales Tax: Increase tax by an additional 0.5% for 15 years to fund road projects.	Street Construction/Improvements	D	71.96	28.04	Pass	Two-thirds
Contra Costa	Bay Area	Martinez Unified School District	GO Bond	\$120,000,000	K-12 School Facilities	R	67.72	32.28	Pass	55%
Contra Costa	Bay Area	Moraga School District	GO Bond	\$33,000,000	K-12 School Facilities	V	72.70	27.30	Pass	55%
Contra Costa	Bay Area	Oakley	General Tax	Utility Users Tax: Establish a 3.5% tax on electricity, water, sewer, gas, and cable-television services for general city services.	General Government	E	32.95	67.05	Fail	Majority
Contra Costa	Bay Area	Oakley Union Elementary School District	GO Bond	\$31,000,000	K-12 School Facilities	W	64.76	35.24	Pass	55%

TABLE C
SUMMARY OF LOCAL GOVERNMENT BOND AND TAX MEASURES BY REGIONS, GENERAL ELECTION, NOVEMBER 8, 2016

County	Region	Agency	Type of Tax/Debi	t Amount of Bond/Tax	Purpose	Measure	% Yes	% No	Result	Threshold
Contra Costa	Bay Area	Pittsburg	General Tax	Marijuana Business Tax: Establish a 10% tax on the gross receipts of marijuana businesses for general city services.	General Government	J	68.27	31.73	Pass	Majority
Contra Costa	Bay Area	Pittsburg Unified School District	Special Tax	Parcel Tax: Establish annual parcel tax of \$91/parcel, adjusted for inflation, for 7 years to fund art, music, athletics, and attract teachers and staff.	K-12 School Facilities	S	67.97	32.03	Pass	Two-thirds
Contra Costa	Bay Area	Pleasant Hill	General Tax	Sales Tax: Implement a 0.5% sales tax for 20 years for general city services.	General Government	K	67.09	32.91	Pass	Majority
Contra Costa	Bay Area	Richmond	General Tax	Real Estate Transfer Tax: Increase tax from 0.7% to 1% for property sold for less than \$400,000 and 1.5% for property sold for \$400,000 or more for general city services.	General Government	M	28.59	71.41	Fail	Majority
Contra Costa	Bay Area	Rodeo-Hercules Fire Protection District	Special Tax	Parcel Tax: Replace an expiring property assessment with an \$18 monthly parcel tax.	Fire Protection/Emergency Services	0	78.15	21.85	Pass	Two-thirds
Contra Costa	Bay Area	West Contra Costa Unified School District	Special Tax	Parcel Tax: Extend the district's parcel tax at 7.2 cents per sq. ft. for 8 additional years to provide funding for schools.	K-12 School Facilities	Т	76.33	23.67	Pass	Two-thirds
Marin	Bay Area	Fairfax	General Tax	Sales Tax: Continue existing tax of 0.5% and enact an additional tax of 0.25% amounting to 0.75% for 10 years to fund city services.	General Government	С	76.63	23.37	Pass	Majority
Marin	Bay Area	Kentfield School District	Special Tax	Parcel Tax: Levy parcel tax for 10 years of \$1,600/parcel for education.	K-12 School Facilities	В	57.17	42.83	Fail	Two-thirds
Marin	Bay Area	Marin County	Special Tax	Sales Tax: Enact additional 0.25% tax for 9 years for children's education and healthcare services.	K-12 Education and Health	А	63.26	36.74	Fail	Two-thirds
Marin	Bay Area	Marin County Service Area 17-1	Special Tax	Parcel Tax: Levy parcel tax from \$260 to \$360 per parcel for sheriff deputy patrol services.	Public Safety	М	67.26	32.74	Pass	Two-thirds
Marin	Bay Area	Marin County Service Area 17-1	Special Tax	Parcel Tax: Levy parcel tax of \$100/parcel in FY 2016-17 and \$11/parcel thereafter for license plate readers.	License Plate Readers	N	71.43	28.57	Pass	Two-thirds

TABLE C
SUMMARY OF LOCAL GOVERNMENT BOND AND TAX MEASURES BY REGIONS, GENERAL ELECTION, NOVEMBER 8, 2016

County	Region	Agency	Type of Tax/Debt	Amount of Bond/Tax	Purpose	Measure	% Yes	% No	Result	Threshold
Marin	Bay Area	Marin County Service Area 29	Special Tax	Parcel Tax: Increase existing parcel tax for 10 years from \$1,200 to \$1,500 per original lot for waterways maintenance and dredging.	Waterways Maintenance	0	89.36	10.64	Pass	Two-thirds
Marin	Bay Area	Mill Valley	Special Tax	Parcel Tax: Levy parcel tax at a rate of \$266/first residential unit and other rates for secondary residential units, commercial properties or other parcel types for street/road repairs and fire suppression activities.	Street/Road Repairs and Fire Suppression	Н	77.33	22.67	Pass	Two-thirds
Marin	Bay Area	Mill Valley School District	Special Tax	Parcel Tax: Levy parcel tax for 12 years of \$980/parcel including a 5% annual increase for education.	K-12 School Facilities	E	66.79	33.21	Pass	Two-thirds
Marin	Bay Area	Muir Beach Community Services District	Special Tax	Parcel Tax: Levy parcel tax for 10 years at a rate of \$213/parcel for fire protection services.	Public Safety	L	81.59	18.41	Pass	Two-thirds
Marin	Bay Area	Novato Unified School District	GO Bond	\$222,000,000	K-12 School Facilities	G	57.98	42.02	Pass	55%
Marin	Bay Area	Ross	Special Tax	Parcel Tax: Replace expiring public safety parcel tax of \$950/parcel with a tax of \$970/parcel for 8 years.	Public Safety	K	78.69	21.31	Pass	Two-thirds
Napa	Bay Area	Napa County	Special Tax	Sales Tax: Impose 0.25% tax for watershed and natural area preservation, wildfire risk reduction, and park maintenance.	Parks and Open Space	Z	64.70	35.30	Fail	Two-thirds
Napa	Bay Area	St. Helena	General Tax	Sales Tax: Impose 0.5% tax for general city services.	General Government	D	69.37	30.63	Pass	Majority
San Francisco	Bay Area	San Francisco	GO Bond	\$260,700,000	Affordable Housing	Prop C	76.01	23.99	Pass	Two-thirds
San Francisco	Bay Area	San Francisco	General Tax	Sales Tax: Increase tax an additional 0.75% for 25 years increasing total tax of 9.25%.	General Government	Prop K	34.82	65.18	Fail	Majority
San Francisco	Bay Area	San Francisco	General Tax	Soda/Sugary Beverage Tax: Impose tax on all soda and sugary beverages at a rate of 1 cent per ounce.	General Government	Prop V	61.88	38.12	Pass	Majority

TABLE C
SUMMARY OF LOCAL GOVERNMENT BOND AND TAX MEASURES BY REGIONS, GENERAL ELECTION, NOVEMBER 8, 2016

County	Region	Agency	Type of Tax/Deb	t Amount of Bond/Tax	Purpose	Measure	% Yes	% No	Result	Threshold
San Francisco	Bay Area	San Francisco	General Tax	Real Estate Transfer Tax: Increase tax on house/property sales from 2% to 2.25% for properties sold between \$5 million through \$10 million; from 2.5% to 2.75% for properties sold between \$10 million through \$25 million; from 2.5% to 3% for properties sold for \$25 million or more.	General Government	Prop W	61.94	38.06	Pass	Majority
San Francisco	Bay Area	San Francisco Community College District	Special Tax	Parcel Tax: Renew tax for \$15 years of \$99/parcel.	Community College Facilities	Prop B	79.85	20.15	Pass	Two-thirds
San Francisco	Bay Area	San Francisco Unified School District	GO Bond	\$744,250,000	K-12 School Facilities	Α	79.12	20.88	Pass	55%
San Mateo	Bay Area	Bayshore Elementary School District	GO Bond	\$7,000,000	K-12 School Facilities	S	81.72	18.28	Pass	55%
San Mateo	Bay Area	Belmont	General Tax	Sales Tax: Enact additional 0.5% tax for general city services.	General Government	1	55.24	44.76	Pass	Majority
San Mateo	Bay Area	Burlingame School District	GO Bond	\$56,000,000	K-12 School Facilities	М	74.45	25.55	Pass	55%
San Mateo	Bay Area	Daly City	Special Tax	Parcel Tax: Adopt tax for 5 years of \$162/parcel for police and fire departments.	Fire/Police Personnel and Operations	V	46.92	53.08	Fail	Two-thirds
San Mateo	Bay Area	East Palo Alto	General Tax	Business License Tax: Enact 1.5% tax on the gross receipts of landlords renting out more than five residential units.	General Government	0	77.54	22.46	Pass	Majority
San Mateo	Bay Area	East Palo Alto	General Tax	Sales Tax: Enact additional 0.5% tax for general city services.	General Government	Р	84.60	15.40	Pass	Majority
San Mateo	Bay Area	Jefferson Elementary School District	Special Tax	Parcel Tax: Levy tax of \$68/parcel for school funding.	K-12 School Facilities	Т	76.56	23.44	Pass	Two-thirds
San Mateo	Bay Area	Pacifica	GO Bond	\$33,500,000	Library Construction	N	54.58	45.42	Fail	Two-thirds
San Mateo	Bay Area	Redwood City School District	Special Tax	Parcel Tax: Renew tax for 14 years of \$85/parcel.	K-12 School Facilities	U	79.81	20.19	Pass	Two-thirds

TABLE C
SUMMARY OF LOCAL GOVERNMENT BOND AND TAX MEASURES BY REGIONS, GENERAL ELECTION, NOVEMBER 8, 2016

County	Region	Agency	Type of Tax/Deb	ot Amount of Bond/Tax	Purpose	Measure	% Yes	% No	Result	Threshold
San Mateo	Bay Area	San Mateo County	General Tax	Sales Tax: Continue 0.5% tax for county services.	General Government	K	70.37	29.63	Pass	Majority
Santa Clara	Bay Area	Campbell Union High School District	GO Bond	\$275,000,000	K-12 School Facilities	AA	67.08	32.92	Pass	55%
Santa Clara	Bay Area	Campbell Union School District	GO Bond	\$72,000,000	K-12 School Facilities	CC	68.63	31.37	Pass	55%
Santa Clara	Bay Area	East Side Union High School District	GO Bond	\$510,000,000	K-12 School Facilities	Z	72.39	27.61	Pass	55%
Santa Clara	Bay Area	Franklin-McKinley School District	Special Tax	Parcel Tax: Renew expiring tax for 9 years of \$72/parcel for school funding.	K-12 School Facilities	НН	80.35	19.65	Pass	Two-thirds
Santa Clara	Bay Area	Los Altos School District	Special Tax	Parcel Tax: Renew expiring tax for 8 years of \$223/parcel for school funding.	K-12 School Facilities	GG	70.94	29.16	Pass	Two-thirds
Santa Clara	Bay Area	Los Gatos	General Tax	Transient Occupancy Tax: Increase tax from 10% to 12%.	General Government	Т	82.04	17.96	Pass	Majority
Santa Clara	Bay Area	Oak Grove School District	Special Tax	Parcel Tax: Levy tax for 9 years of \$132/parcel for school funding.	K-12 School Facilities	EE	65.95	34.05	Fail	Two-thirds
Santa Clara	Bay Area	San Jose	General Tax	Business Tax: Increase base tax from \$150 to \$195 and increase the maximum cap on business taxes from \$25,000 to \$150,000/year.	General Government	G	65.59	34.41	Pass	Majority
Santa Clara	Bay Area	San Jose Unified School District	Special Tax	Parcel Tax: Levy additional tax for 8 years of \$72/parcel for school funding.	K-12 School Facilities	Y	67.12	32.88	Pass	Two-thirds
Santa Clara	Bay Area	San Jose-Evergreen Community College District	GO Bond	\$748,000,000	Community College Facilities	Х	64.82	35.18	Pass	55%
Santa Clara	Bay Area	Santa Clara County	GO Bond	\$950,000,000	Affordable Housing	Α	67.88	32.12	Pass	Two-thirds
Santa Clara	Bay Area	Santa Clara Valley Transportation Authority	Special Tax	Sales Tax: Impose additional 0.5% tax for 30 years for transportation infrastructure projects.	Public Transit	В	71.74	28.26	Pass	Two-thirds

TABLE C
SUMMARY OF LOCAL GOVERNMENT BOND AND TAX MEASURES BY REGIONS, GENERAL ELECTION, NOVEMBER 8, 2016

County	Region	Agency	Type of Tax/Deb	t Amount of Bond/Tax	Purpose	Measure	% Yes	% No	Result	Threshold
Santa Clara	Bay Area	Sunnyvale	General Tax	Utility Users Tax: Apply the city's 2% tax to all telephone services, including cell phone services, other wireless service, private networks, long distance calls, and other modern technology.	General Government	N	76.90	23.10	Pass	Majority
Santa Clara	Bay Area	Sunnyvale School District	Special Tax	Parcel Tax: Renew existing tax for 7 years of \$59/parcel for school funding beginning 1/1/2018.	K-12 School Facilities	ВВ	74.40	25.60	Pass	Two-thirds
Solano	Bay Area	Dixon	General Tax	Marijuana Tax: Impose 15% tax on the gross receipts on marijuana businesses and dispensaries.	General Government	K	64.91	35.09	Pass	Majority
Solano	Bay Area	Dixon Unified School District	GO Bond	\$30,400,000	K-12 School Facilities	Q	60.22	39.78	Pass	55%
Solano	Bay Area	Fairfield	General Tax	Sales Tax: Extend existing 1% tax for 15 years.	General Government	Р	68.99	31.01	Pass	Majority
Solano	Bay Area	Rio Vista	General Tax	Sales Tax: Extend existing 0.75% tax for 5 years.	General Government	0	80.86	19.14	Pass	Majority
Solano	Bay Area	Solano County	General Tax	Sales Tax: Enact an additional 0.25% tax.	General Government	Α	46.40	53.60	Fail	Majority
Solano	Bay Area	Solano County	General Tax	Marijuana Tax: Establish tax of 15% of annual gross receipts on marijuana businesses.	General Government	С	62.55	37.45	Pass	Majority
Solano	Bay Area	Suisun City	General Tax	Sales Tax: Extend existing 1% tax for 10 years.	General Government	S	69.03	30.97	Pass	Majority
Solano	Bay Area	Vacaville	General Tax	Sales Tax: Impose additional 0.75% tax for 20 years.	General Government	М	63.29	36.71	Pass	Majority
Solano	Bay Area	Vallejo	General Tax	Sales Tax: Extend existing 1% tax indefinitely by removing the 3/31/2022 termination date.	General Government	V	64.00	36.00	Pass	Majority
Sonoma	Bay Area	Cloverdale	General Tax	Marijuana Tax: Impose tax up to 10% on gross receipts of all cannabis businesses, with no sunset date.	General Government	Р	73.77	26.23	Pass	Majority
Sonoma	Bay Area	Cotati-Rohnert Park Unified School District	GO Bond	\$80,000,000	K-12 School Facilities	С	64.44	35.56	Pass	55%

TABLE C
SUMMARY OF LOCAL GOVERNMENT BOND AND TAX MEASURES BY REGIONS, GENERAL ELECTION, NOVEMBER 8, 2016

County	Region	Agency	Type of Tax/Debt	Amount of Bond/Tax	Purpose	Measure	% Yes	% No	Result	Threshold
Sonoma	Bay Area	Guerneville School District	GO Bond	\$7,000,000	K-12 School Facilities	G	71.63	28.37	Pass	55%
Sonoma	Bay Area	Healdsburg	Special Tax	Transient Occupancy Tax: Levy 2% tax which increases maximum tax rate from 12% to 14% for affordable housing services and programs.	Housing	S	68.42	31.58	Pass	Two-thirds
Sonoma	Bay Area	Healdsburg Unified School District	GO Bond	\$67,000,000	K-12 School Facilities	D	66.15	33.85	Pass	55%
Sonoma	Bay Area	Rincon Valley Union School District	Special Tax	Parcel Tax: Renew tax for 12 years at a rate of \$96/parcel with annual increases of \$3.	K-12 School Facilities	Н	70.86	29.14	Pass	Two-thirds
Sonoma	Bay Area	Santa Rosa	General Tax	Sales Tax: Extend a 1/4 cent sales tax for another 8 years.	General Government	N	72.51	27.49	Pass	Majority
Sonoma	Bay Area	Sonoma County	Special Tax	Sales Tax: Establish 1/2 cent sales tax for 10 years for Sonoma County parks.	Parks and Open Space	J	65.12	34.88	Fail	Two-thirds
Sonoma	Bay Area	Sonoma County	General Tax	Transient Occupancy Tax: Increase tax from 9% to 12% until repealed.	General Government	L	68.21	31.79	Pass	Majority
Sonoma	Bay Area	Sonoma Valley Unified School District	GO Bond	\$120,000,000	K-12 School Facilities	E	70.40	29.60	Pass	55%
Sonoma	Bay Area	Wilmar Union School District	Special Tax	Parcel Tax: Levy tax for 9 years of \$75/parcel.	K-12 School Facilities	1	65.72	34.28	Fail	Two-thirds
Sonoma	Bay Area	Windsor Unified School District	GO Bond	\$62,000,000	K-12 School Facilities	F	61.96	38.04	Pass	55%
Butte	Central Valley	Biggs	Special Tax	Parcel Tax: Extend existing special parcel tax of \$70/residential unit for 10 years for Orchard Hospital.	Hospital	M2	40.73	59.27	Fail	Two-thirds
Butte	Central Valley	Butte County	Special Tax	Parcel Tax: Extend existing special parcel tax of \$70/residential unit for 10 years for Orchard Hospital.	Hospital	M1	50.45	49.55	Fail	Two-thirds
Butte	Central Valley	Chico Unified School District	GO Bond	\$152,000,000	K-12 School Facilities	К	71.01	28.99	Pass	55%

TABLE C
SUMMARY OF LOCAL GOVERNMENT BOND AND TAX MEASURES BY REGIONS, GENERAL ELECTION, NOVEMBER 8, 2016

County	Region	Agency	Type of Tax/Debt	Amount of Bond/Tax	Purpose	Measure	% Yes	% No	Result	Threshold
Butte	Central Valley	Gridley	Special Tax	Parcel Tax: Extend existing special parcel tax of \$70/residential unit for 10 years for Orchard Hospital.	Hospital	М3	52.15	47.85	Fail	Two-thirds
Butte	Central Valley	Oroville	General Tax	Sales Tax: Implement additional 1% sales tax, increasing the city sales tax rate to 8.5%.	General Government	R	43.40	56.60	Fail	Majority
Butte/Glenn	Central Valley	Butte-Glenn Community College District	GO Bond	\$190,000,000	Community College Facilities	J	67.00	33.00	Pass	55%
Colusa	Central Valley	Colusa	General Tax	Sales Tax: Increase tax from 7.5% to 8.25% for 7 years.	General Government	Α	40.92	59.08	Fail	Majority
Colusa	Central Valley	Williams Unified School District	GO Bond	\$11,000,000	K-12 School Facilities	С	72.20	27.80	Pass	55%
Colusa/Yuba	Central Valley	Pierce Joint Unified School District	GO Bond	\$15,000,000	K-12 School Facilities	В	69.21	30.79	Pass	55%
El Dorado	Central Valley	Cameron Estates Community Services District	Special Tax	Parcel Tax: Increase the district's parcel tax by \$150/parcel per year totaling \$400 per year.	Street Construction/Improvements	K	59.09	40.91	Fail	Two-thirds
El Dorado	Central Valley	Hickok Road Community Services District	Special Tax	Parcel Tax: Increase parcel tax by \$100/parcel per year from \$200 to \$300 for maintaining, upgrading, and improving roads.	Street Construction/Improvements	М	42.11	57.89	Fail	Two-thirds
El Dorado	Central Valley	Marble Mountain Community Services District	Special Tax	Parcel Tax: Increase the district's parcel tax by \$300/parcel per year, from \$100 to \$400.	Road Improvements	N	65.45	34.55	Fail	Two-thirds
El Dorado	Central Valley	Placerville	Special Tax	Sales Tax: Increase tax by 0.5% for 20 years.	Repair/Maintain Roads, Water, Sewer and Storm Drain Systems	L	75.70	24.30	Pass	Two-thirds
El Dorado	Central Valley	South Lake Tahoe	Special Tax	Transient Occupancy Tax: Increase tax by 2% to 14% in the city's redevelopment area & 12% in other areas of the city.	Recreation/Sports Facilities	Р	68.70	31.30	Pass	Two-thirds
El Dorado	Central Valley	South Lake Tahoe	Special Tax	Sales Tax: Increase tax from 0.5% to 1% for purpose determined by companion advisory vote.	Other	U	42.96	57.04	Fail	Two-thirds

TABLE C
SUMMARY OF LOCAL GOVERNMENT BOND AND TAX MEASURES BY REGIONS, GENERAL ELECTION, NOVEMBER 8, 2016

County	Region	Agency	Type of Tax/Debt	Amount of Bond/Tax	Purpose	Measure	% Yes	% No	Result	Threshold
Fresno	Central Valley	Caruthers Unified School District	GO Bond	\$6,000,000	K-12 School Facilities	V	70.02	29.98	Pass	55%
Fresno	Central Valley	Central Unified School District	GO Bond	\$87,300,000	K-12 School Facilities	С	71.32	29.68	Pass	55%
Fresno	Central Valley	Coalinga	General Tax	Marijuana Tax: Implement annual tax (for general fund) of \$25/sq. ft. for the first 3,000 sq. ft. and \$10/sq. ft. for the remaining space for commercial marijuana operations.	General Government	E	61.49	38.51	Pass	Majority
Fresno	Central Valley	Coalinga	General Tax	Marijuana Tax: Establish a general tax of 10% of gross receipts for cannabis distribution and use. This measure also will authorize one marijuana dispensary.	General Government	G	53.75	46.25	Pass	Majority
Fresno	Central Valley	Coalinga-Huron Recreation and Park District	GO Bond	\$14,900,000	Repair/Construct Park Facilities	N	69.82	30.18	Pass	Two-thirds
Fresno	Central Valley	Firebaugh	General Tax	Utility Users Tax: Modify existing tax to add a 5% tax on wireless communication devices for general government purposes.	General Government	W	18.21	81.79	Fail	Majority
Fresno	Central Valley	Fowler Unified School District	GO Bond	\$42,000,000	K-12 School Facilities	J	78.18	21.82	Pass	55%
Fresno	Central Valley	Fresno Unified School District	GO Bond	\$225,000,000	K-12 School Facilities	Χ	66.80	33.20	Pass	55%
Fresno	Central Valley	Kerman	Special Tax	Sales Tax: Implement addition 0.75% special sales tax for 15 years, increasing the rate to 8.975%.	Multiple Capital Improvements	М	63.29	36.71	Fail	Two-thirds
Fresno	Central Valley	Kerman Unified School District	GO Bond	\$27,000,000	K-12 School Facilities	K	76.92	23.08	Pass	55%
Fresno	Central Valley	Parlier	Special Tax	Parcel Tax: Levy parcel tax for 5 years at an annual rate of \$120/parcel for single-family residences and varying rates for other parcel types for police services.	Public Safety	Q	66.99	33.01	Pass	Two-thirds

TABLE C
SUMMARY OF LOCAL GOVERNMENT BOND AND TAX MEASURES BY REGIONS, GENERAL ELECTION, NOVEMBER 8, 2016

County	Region	Agency	Type of Tax/Debt	Amount of Bond/Tax	Purpose	Measure	% Yes	% No	Result	Threshold
Fresno	Central Valley	Sanger	Special Tax	Sales Tax: Extend the 0.75% public safety sales tax for 10 years to expire on 6/30/2028 instead of 6/30/2018.	Public Safety	S	76.22	23.78	Pass	Two-thirds
Fresno	Central Valley	Sanger Unified School District	GO Bond	\$60,000,000	K-12 School Facilities	Α	73.61	26.39	Pass	55%
Fresno	Central Valley	Selma	GO Bond	\$4,000,000	Update 911 Police Dispatch	Р	66.70	33.30	Pass	Two-thirds
Fresno	Central Valley	Selma Unified School District	GO Bond	\$30,800,000	K-12 School Facilities	0	70.00	30.00	Pass	55%
Fresno/Madera	Central Valley	Firebaugh-Las Deltas Unified School District	GO Bond	\$15,000,000	K-12 School Facilities	Н	82.09	17.91	Pass	55%
Kern	Central Valley	Bakersfield City School District	GO Bond	\$110,000,000	K-12 School Facilities	N	72.37	27.63	Pass	55%
Kern	Central Valley	California City	General Tax	Transient Occupancy Tax: Increase tax from 6% to 10% for general city services.	General Government	Т	39.13	60.87	Fail	Majority
Kern	Central Valley	Delano	General Tax	Sales Tax: Extend the 1% sales tax for an additional 10 years for general city services.	General Government	U	50.42	49.58	Pass	Majority
Kern	Central Valley	Fruitvale School District	GO Bond	\$23,000,000	K-12 School Facilities	0	64.97	35.03	Pass	55%
Kern	Central Valley	General Shafter School District	GO Bond	\$7,500,000	K-12 School Facilities	Р	61.25	38.75	Pass	55%
Kern	Central Valley	Greenfield Union School District	GO Bond	\$19,000,000	K-12 School Facilities	Q	79.52	20.48	Pass	55%
Kern	Central Valley	Kern High School District	GO Bond	\$280,000,000	K-12 School Facilities	К	66.34	33.66	Pass	55%
Kern	Central Valley	Lost Hills Union School District	GO Bond	\$7,000,000	K-12 School Facilities	r	62.28	37.72	Pass	55%
Kern	Central Valley	McFarland Unified School District	GO Bond	\$110,000,000	K-12 School Facilities	L	47.39	52.61	Fail	Two-thirds

TABLE C
SUMMARY OF LOCAL GOVERNMENT BOND AND TAX MEASURES BY REGIONS, GENERAL ELECTION, NOVEMBER 8, 2016

County	Region	Agency	Type of Tax/Debt	Amount of Bond/Tax	Purpose	Measure	% Yes	% No	Result	Threshold
Kern	Central Valley	Ridgecrest	General Tax	Sales Tax: Enact a 1% sales tax for 8 years for general city services.	General Government	V	64.18	35.82	Pass	Majority
Kern	Central Valley	Standard School District	GO Bond	\$33,000,000	K-12 School Facilities	S	67.26	32.74	Pass	55%
Kern	Central Valley	Wasco	General Tax	Sales Tax: Enact an additional 1% sales tax for general city services.	General Government	X	65.18	34.82	Pass	Majority
Kings	Central Valley	Armona Union Elementary School District	GO Bond	\$6,500,000	K-12 School Facilities	V	71.52	28.48	Pass	55%
Kings	Central Valley	Hanford Elementary School District	GO Bond	\$24,000,000	K-12 School Facilities	U	69.15	30.85	Pass	55%
Kings	Central Valley	Kings County	Special Tax	Sales Tax: Impose an additional 0.25% tax to fund public safety services.	Public Safety	K	64.97	35.03	Fail	Two-thirds
Kings	Central Valley	Lemoore Union High School District	GO Bond	\$24,000,000	K-12 School Facilities	L	65.54	34.46	Pass	55%
Kings	Central Valley	Pioneer Union Elementary School District	GO Bond	\$7,000,000	K-12 School Facilities	Y	56.16	43.84	Pass	55%
Kings	Central Valley	Reef-Sunset Unified School District	GO Bond	\$12,000,000	K-12 School Facilities	S	81.50	18.50	Pass	55%
Kings/Tulare	Central Valley	Hanford Joint Union High School District	GO Bond	\$33,000,000	K-12 School Facilities	W	63.83	36.17	Pass	55%
Madera	Central Valley	Chowchilla Elementary School District	GO Bond	\$13,000,000	K-12 School Facilities	j	69.84	30.16	Pass	55%
Madera	Central Valley	Madera	General Tax	Sales Tax: Impose 0.5% tax for general city services.	General Government	K	80.06	19.94	Pass	Majority
Merced	Central Valley	Delhi Unified School District	GO Bond	\$12,000,000	K-12 School Facilities	W	74.24	25.76	Pass	55%
Merced	Central Valley	Merced County	Special Tax	Sales Tax: Implement an additional 0.5% tax for 30 years for transportation improvements.	Public Transit	V	71.25	28.75	Pass	Two-thirds

TABLE C
SUMMARY OF LOCAL GOVERNMENT BOND AND TAX MEASURES BY REGIONS, GENERAL ELECTION, NOVEMBER 8, 2016

County	Region	Agency	Type of Tax/Debt	Amount of Bond/Tax	Purpose	Measure	% Yes	% No	Result	Threshold
Merced/ Stanislaus	Central Valley	Turlock Unified School District	GO Bond	\$40,800,000	K-12 School Facilities	N	69.22	30.78	Pass	55%
Merced/ Stanislaus	Central Valley	Turlock Unified School District	GO Bond	\$48,000,000	K-12 School Facilities	0	67.78	32.22	Pass	55%
Placer	Central Valley	Auburn	General Tax	Transient Occupancy Tax: Applying tax to home-sharing units (ex: AirBnB, VRBO, and Homeaway) and increase tax from 8% to 10%.	General Government	J	40.05	59.95	Fail	Majority
Placer	Central Valley	Colfax	Special Tax	Marijuana Tax: Repeal the ban on medical marijuana dispensaries, establish a 15% tax on marijuana/marijuana products for reducing sewer charges.	Sewer Services	Н	63.85	36.15	Fail	Two-thirds
Placer	Central Valley	Loomis	General Tax	Sales Tax: Enact additional 0.25% tax for 10 years for general city services.	General Government	F	59.59	40.41	Pass	Majority
Placer	Central Valley	Placer County	Special Tax	Sales Tax: Establish additional 0.5% tax, limited to 30 years, for highway/road modifications/maintenance.	Street Construction/Improvements	M	63.80	36.20	Fail	Two-thirds
Placer	Central Valley	Placer Union High School District	GO Bond	\$98,000,000	K-12 School Facilities	L	53.33	46.67	Fail	55%
Placer/ Sacramento	Central Valley	Roseville Joint Union High School District	GO Bond	\$96,000,000	K-12 School Facilities	D	61.72	38.28	Pass	55%
Sacramento	Central Valley	Arden Manor Recreation and Park District	Special Tax	Parcel Tax: Implement tax for 20 years of \$75/single-family residential unit and varying rates for other parcel types.	Parks and Open Space	Q	65.71	34.29	Fail	Two-thirds
Sacramento	Central Valley	Cordova Recreation and Park CFD No. 2016-1	Special Tax	Parcel Tax: Implement tax of \$48.64/single-family residential unit and other rates varying according to parcel type.	Parks and Open Space	J	71.23	28.77	Pass	Two-thirds
Sacramento	Central Valley	Elk Grove Unified School District	GO Bond	\$476,000,000	K-12 School Facilities	М	65.17	34.83	Pass	55%
Sacramento	Central Valley	Isleton	General Tax	Sales Tax: Increase tax by an additional 0.5% for general city services.	General Government	С	69.32	30.68	Pass	Majority

TABLE C
SUMMARY OF LOCAL GOVERNMENT BOND AND TAX MEASURES BY REGIONS, GENERAL ELECTION, NOVEMBER 8, 2016

County	Region	Agency	Type of Tax/Debt	Amount of Bond/Tax	Purpose	Measure	% Yes	% No	Result	Threshold
Sacramento	Central Valley	Sacramento City Unified School District	Special Tax	Parcel Tax: Implement tax for 6 years of \$75/parcel for tutoring and training for teachers.	K-12 School Facilities	G	66.17	33.83	Fail	Two-thirds
Sacramento	Central Valley	Sacramento County	Special Tax	Sales Tax: Increase tax by an additional 0.5% for transportation projects.	Public Transit	В	65.71	34.29	Fail	Two-thirds
Sacramento	Central Valley	San Juan Unified School District	GO Bond	\$750,000,000	K-12 School Facilities	Р	69.45	30.55	Pass	55%
Sacramento/ San Joaquin	Central Valley	Galt Joint Union Elementary School District	GO Bond	\$19,700,000	K-12 School Facilities	K	66.05	33.95	Pass	55%
Sacramento/ San Joaquin	Central Valley	Galt Joint Union High School District	GO Bond	\$36,000,000	K-12 School Facilities	Е	64.02	35.98	Pass	55%
San Joaquin	Central Valley	Lockeford Recreation and Park Services District	Special Tax	Parcel Tax: Impose tax of \$30/residential property, commercial property, or unimproved land for recreation and park services.	Recreation and Park Services	Т	46.35	53.65	Fail	Two-thirds
San Joaquin	Central Valley	Lodi	Special Tax	Sales Tax: Enact additional 0.125% sales tax for 15 years for park repairs and updates and riverbank erosion repairs.	Parks and Open Space	R	62.65	37.35	Fail	Two-thirds
San Joaquin	Central Valley	Lodi	Special Tax	Sales Tax: Enact additional 0.25% sales tax for 15 years for restoration of Fire Engine 1 and expand gang prevention programs.	Public Safety	S	66.61	33.39	Fail	Two-thirds
San Joaquin	Central Valley	Lodi Unified School District	GO Bond	\$281,000,000	K-12 School Facilities	U	65.18	34.82	Pass	55%
San Joaquin	Central Valley	Stockton	Special Tax	Sales Tax: Enact additional 0.25% tax for 16 years for library and recreation services.	Library/Recreation Services	М	76.00	24.00	Pass	Two-thirds
San Joaquin	Central Valley	Stockton	General Tax	Marijuana Tax: Increase tax on medical marijuana businesses to a minimum of \$35 and maximum of \$50 per \$1,000 of annual gross receipts, amounting to tax from 3.5% and 5% on marijuana businesses revenue.	General Government	Q	64.05	35.95	Pass	Majority
San Joaquin	Central Valley	Tracy	General Tax	Sales Tax: Impose additional 0.5% tax for 20 years.	General Government	V	63.67	36.33	Pass	Majority

TABLE C
SUMMARY OF LOCAL GOVERNMENT BOND AND TAX MEASURES BY REGIONS, GENERAL ELECTION, NOVEMBER 8, 2016

County	Region	Agency	Type of Tax/Debt	Amount of Bond/Tax	Purpose	Measure	% Yes	% No	Result	Threshold
Shasta	Central Valley	Cascade Union Elementary School District	GO Bond	\$8,900,000	K-12 School Facilities	G	64.69	35.31	Pass	55%
Shasta	Central Valley	Cottonwood Fire Protection District	GO Bond	\$4,000,000	Fire Protection	С	68.31	31.69	Pass	Two-thirds
Shasta	Central Valley	Redding	General Tax	Sales Tax: Increase tax by 0.5% to 7.75% for 10 years.	General Government	D	37.51	62.49	Fail	Majority
Shasta	Central Valley	Shasta Union High School District	GO Bond	\$56,900,000	K-12 School Facilities	I	55.37	44.63	Pass	55%
Shasta/Tehama	Central Valley	Red Bluff Joint Union High School District	GO Bond	\$26,000,000	K-12 School Facilities	J	56.51	43.49	Pass	55%
Stanislaus	Central Valley	Hughson Unified School District	GO Bond	\$2,200,000	K-12 School Facilities	R	60.76	39.24	Pass	55%
Stanislaus	Central Valley	Hughson Unified School District School Facilities Imp District No. 1	GO Bond	\$3,200,000	K-12 School Facilities	Q	60.14	39.86	Pass	55%
Stanislaus	Central Valley	Newman Community Facilities District No. 2016-1	Special Tax/GO Bond	Parcel Tax/GO Bond: Enact parcel tax for 30 years and issue a \$6,500,000 GO bond for a pool and recreational opportunities.	Recreation/Sports Facilities	М	61.09	38.91	Fail	Two-thirds
Stanislaus	Central Valley	Newman-Crows Landing Unified School District	GO Bond	\$11,090,000	K-12 School Facilities	Р	70.47	29.53	Pass	55%
Stanislaus	Central Valley	Stanislaus County	Special Tax	Sales Tax: Impose additional 0.5% tax for 25 years for transportation improvements.	Public Transit	L	71.95	28.05	Pass	Two-thirds
Stanislaus	Central Valley	Waterford Unified School District	GO Bond	\$10,650,000	K-12 School Facilities	K	64.49	35.51	Pass	55%
Sutter	Central Valley	Live Oak Unified School District	GO Bond	\$14,000,000	K-12 School Facilities	Х	67.75	32.25	Pass	55%

TABLE C
SUMMARY OF LOCAL GOVERNMENT BOND AND TAX MEASURES BY REGIONS, GENERAL ELECTION, NOVEMBER 8, 2016

County	Region	Agency	Type of Tax/Debt	Amount of Bond/Tax	Purpose	Measure	% Yes	% No	Result	Threshold
Tehama	Central Valley	Corning Union High School District	GO Bond	\$8,300,000	K-12 School Facilities	K	64.01	35.99	Pass	55%
Tehama	Central Valley	Evergreen Union School District	GO Bond	\$12,000,000	K-12 School Facilities	L	56.59	43.41	Pass	55%
Tulare	Central Valley	Burton School District	GO Bond	\$6,500,000	K-12 School Facilities	L	57.25	42.75	Pass	55%
Tulare	Central Valley	Earlimart Elementary School District	GO Bond	\$6,700,000	K-12 School Facilities	М	84.28	15.72	Pass	55%
Tulare	Central Valley	Exeter Unified School District	GO Bond	\$18,000,000	K-12 School Facilities	K	60.56	39.44	Pass	55%
Tulare	Central Valley	Visalia	General Tax	Sales Tax: Enact additional 0.5% tax for general city services.	General Government	N	65.26	34.74	Pass	Majority
Yolo	Central Valley	West Sacramento	General Tax	Sales Tax: Impose 0.25% tax for general city services.	General Government	E	65.74	34.26	Pass	Majority
Yolo	Central Valley	Woodland	General Tax	Sales Tax: Extend 0.5% tax for 12 years to 2030.	General Government	F	64.97	35.03	Pass	Majority
Yuba	Central Valley	City of Marysville	General Tax	Marijuana Tax: Impose a cannabis business tax up to 15% of gross receipts.	General Government	F	63.17	36.83	Pass	Majority
Yuba	Central Valley	Plumas Lake Elementary School District	GO Bond	\$20,000,000	K-12 School Facilities	D	66.16	33.84	Fail	Two-thirds
Los Angeles	Los Angeles	Alhambra Unified School District	GO Bond	\$110,000,000	K-12 School Facilities	AE	77.07	22.93	Pass	55%
Los Angeles	Los Angeles	Alhambra Unified School District	GO Bond	\$149,000,000	K-12 School Facilities	HS	76.78	23.22	Pass	55%
Los Angeles	Los Angeles	Avalon	General Tax	Medical Marijuana Initiative: Permit medical marijuana sales/cultivation, require a \$10,000 license fee for marijuana businesses, and tax all medical marijuana sales at 12%.	General Government	X	36.67	63.33	Fail	Majority

TABLE C
SUMMARY OF LOCAL GOVERNMENT BOND AND TAX MEASURES BY REGIONS, GENERAL ELECTION, NOVEMBER 8, 2016

County	Region	Agency	Type of Tax/Debt	Amount of Bond/Tax	Purpose	Measure	% Yes	% No	Result	Threshold
Los Angeles	Los Angeles	Beverly Hills Unified School District	GO Bond	\$260,000,000	K-12 School Facilities	Υ	64.02	35.98	Pass	55%
Los Angeles	Los Angeles	Carson	General Tax	Marijuana Tax: Impose a marijuana cultivation tax of \$25/sq. ft. and 18% of gross proceeds on all business activities.	General Government	KK	64.38	35.62	Pass	Majority
Los Angeles	Los Angeles	Claremont Unified School District	GO Bond	\$58,000,000	K-12 School Facilities	G	67.36	32.64	Pass	55%
Los Angeles	Los Angeles	Culver City	Special Tax	Parcel Tax: Impose a \$99/single-family parcel, \$69/unit on multi-family properties, and \$1,096/acre of land on non-residential properties for water systems.	Water Systems	CW	74.14	25.86	Pass	Two-thirds
Los Angeles	Los Angeles	Downey	General Tax	Sales Tax: Increase tax by 0.5% for 20 years for general municipal services.	General Government	S	63.06	36.94	Pass	Majority
Los Angeles	Los Angeles	East Whittier City School District	GO Bond	\$70,000,000	K-12 School Facilities	R	73.78	26.22	Pass	55%
Los Angeles	Los Angeles	East Whittier City School District	GO Bond	\$24,000,000	K-12 School Facilities	Z	73.44	26.56	Pass	55%
Los Angeles	Los Angeles	El Rancho Unified School District	GO Bond	\$200,000,000	K-12 School Facilities	ER	69.09	30.91	Pass	55%
Los Angeles	Los Angeles	El Rancho Unified School District	Special Tax	Parcel Tax: Levy parcel tax of \$99/parcel for music education.	K-12 School Facilities	RR	65.85	34.15	Fail	Two-thirds
Los Angeles	Los Angeles	Garvey School District	GO Bond	\$40,000,000	K-12 School Facilities	GA	79.96	20.04	Pass	55%
Los Angeles	Los Angeles	Glendale Community College District	GO Bond	\$325,000,000	Community College Facilities	GC	73.74	26.26	Pass	55%
Los Angeles	Los Angeles	Hacienda La Puente Unified School District	GO Bond	\$148,000,000	K-12 School Facilities	ВВ	76.96	23.04	Pass	55%
Los Angeles	Los Angeles	Lawndale Elementary School District	GO Bond	\$27,000,000	K-12 School Facilities	L	73.54	26.46	Pass	55%

TABLE C
SUMMARY OF LOCAL GOVERNMENT BOND AND TAX MEASURES BY REGIONS, GENERAL ELECTION, NOVEMBER 8, 2016

County	Region	Agency	Type of Tax/Debt	Amount of Bond/Tax	Purpose	Measure	% Yes	% No	Result	Threshold
Los Angeles	Los Angeles	Local Classrooms Funding Authority School Facilities Improvement District No. 2016-1	GO Bond	\$110,000,000	K-12 School Facilities	LP	80.62	19.38	Pass	55%
Los Angeles	Los Angeles	Long Beach	General Tax	Marijuana Tax: Impose tax on gross receipts of 6% to 8% for medical marijuana dispensaries, 10% to 12% for non-medical dispensaries, 6% to 8% on marijuana manufacturers, and tax of \$12 to \$15 per sq. ft. for marijuana cultivation.		MA	68.25	31.75	Pass	Majority
Los Angeles	Los Angeles	Long Beach	General Tax	Marijuana Tax: Impose tax of 6% of gross receipts on dispensaries, \$10/sq. ft. on cultivators, and \$1,000/year on all other marijuana businesses.	General Government	MM	60.14	39.86	Pass	Majority
Los Angeles	Los Angeles	Long Beach Unified School District	GO Bond	\$1,500,000,000	K-12 School Facilities	Е	74.86	25.14	Pass	55%
Los Angeles	Los Angeles	Los Angeles	GO Bond	\$1,200,000,000	Affordable Housing	ННН	77.14	22.86	Pass	Two-thirds
Los Angeles	Los Angeles	Los Angeles Community College District	GO Bond	\$3,300,000,000	Community College Facilities	CC	75.92	24.08	Pass	55%
Los Angeles	Los Angeles	Los Angeles County	Special Tax	Parcel Tax: Levy parcel tax at an annual rate of 1.5 cents/sq. ft. of improved property. This is a safe, clean neighborhood parks, open space, beaches, rivers protection, and water conservation measure.	Parks and Open Space	А	74.90	25.10	Pass	Two-thirds
Los Angeles	Los Angeles	Los Angeles County	Special Tax	Sales Tax: Impose an additional 0.5% tax for transportation and indefinitely extend an existing 0.5% sales tax for transportation, originally set to expire in 2039.	Public Transit	М	71.15	28.85	Pass	Two-thirds
Los Angeles	Los Angeles	Lynwood	General Tax	Sales Tax: Impose additional tax of 1% increasing the total combined sales tax rate in Lynwood from 9% to 10% for 10 years.	General Government	PS	75.18	24.82	Pass	Majority
Los Angeles	Los Angeles	Lynwood Unified School District	GO Bond	\$65,000,000	K-12 School Facilities	N	79.65	20.35	Pass	55%

TABLE C
SUMMARY OF LOCAL GOVERNMENT BOND AND TAX MEASURES BY REGIONS, GENERAL ELECTION, NOVEMBER 8, 2016

County	Region	Agency	Type of Tax/Debt	Amount of Bond/Tax	Purpose	Measure	% Yes	% No	Result	Threshold
Los Angeles	Los Angeles	Manhattan Beach Unified School District	GO Bond	\$114,000,000	K-12 School Facilities	С	71.44	28.56	Pass	55%
Los Angeles	Los Angeles	Manhattan Beach Unified School District	GO Bond	\$39,000,000	K-12 School Facilities	EE	67.38	32.62	Pass	55%
Los Angeles	Los Angeles	Mountain View School District	GO Bond	\$57,000,000	K-12 School Facilities	SS	86.51	13.49	Pass	55%
Los Angeles	Los Angeles	Mountains Recreation and Conservation Authority Area 1	Special Tax	Parcel Tax: Impose annual parcel tax of \$35/parcel primarily for the maintenance of natural areas.	Parks and Open Space	GG	83.68	16.32	Pass	Two-thirds
Los Angeles	Los Angeles	Mountains Recreation and Conservation Authority Area 2	Special Tax	Parcel Tax: Impose annual parcel tax of \$15/parcel primarily for the maintenance of natural areas.	Parks and Open Space	FF	76.99	23.01	Pass	Two-thirds
Los Angeles	Los Angeles	Palmdale School District	GO Bond	\$80,000,000	K-12 School Facilities	PSD	78.76	21.24	Pass	55%
Los Angeles	Los Angeles	Paramount Unified School District	GO Bond	\$106,000,000	K-12 School Facilities	I	84.23	15.77	Pass	55%
Los Angeles	Los Angeles	Pomona Unified School District	GO Bond	\$300,000,000	K-12 School Facilities	Р	77.93	22.07	Pass	55%
Los Angeles	Los Angeles	Santa Monica	General Tax	Sales Tax: Impose additional 0.5% tax for general city services.	General Government	GSH	62.35	37.65	Pass	Majority
Los Angeles	Los Angeles	Santa Monica Community College District	GO Bond	\$345,000,000	Community College Facilities	V	63.90	36.10	Pass	55%
Los Angeles	Los Angeles	South Pasadena Unified School District	GO Bond	\$98,000,000	K-12 School Facilities	SP	75.74	24.26	Pass	55%
Los Angeles	Los Angeles	South Whittier School District	GO Bond	\$29,000,000	K-12 School Facilities	QS	82.66	17.34	Pass	55%

TABLE C
SUMMARY OF LOCAL GOVERNMENT BOND AND TAX MEASURES BY REGIONS, GENERAL ELECTION, NOVEMBER 8, 2016

County	Region	Agency	Type of Tax/Debt	: Amount of Bond/Tax	Purpose	Measure	% Yes	% No	Result	Threshold
Los Angeles	Los Angeles	Walnut Valley Unified School District	GO Bond	\$152,880,000	K-12 School Facilities	WV	64.93	35.07	Pass	55%
Los Angeles	Los Angeles	West Covina Unified School District	GO Bond	\$143,000,000	K-12 School Facilities	ES	74.97	25.03	Pass	55%
Orange	Los Angeles	Anaheim Elementary School District	GO Bond	\$318,000,000	K-12 School Facilities	J	76.48	23.52	Pass	55%
Orange	Los Angeles	Brea Olinda Unified School District	GO Bond	\$148,000,000	K-12 School Facilities	К	49.41	50.59	Fail	55%
Orange	Los Angeles	Capistrano Unified School District	GO Bond	\$889,000,000	K-12 School Facilities	M	45.47	54.53	Fail	55%
Orange	Los Angeles	Centralia Elementary School District	GO Bond	\$49,000,000	K-12 School Facilities	N	71.73	28.27	Pass	55%
Orange	Los Angeles	Fountain Valley	General Tax	Sales Tax: Establish additional 1% percent sales tax to fund city services, increasing the total rate to 9%.	General Government	НН	59.84	40.16	Pass	Majority
Orange	Los Angeles	Fountain Valley School District	GO Bond	\$63,000,000	K-12 School Facilities	0	64.23	35.77	Pass	55%
Orange	Los Angeles	Garden Grove Unified School District	GO Bond	\$311,000,000	K-12 School Facilities	Р	76.33	23.67	Pass	55%
Orange	Los Angeles	Huntington Beach City School District	GO Bond	\$159,850,000	K-12 School Facilities	Q	63.63	36.37	Pass	55%
Orange	Los Angeles	La Palma	General Tax	Sales Tax: Establish additional 1% percent sales tax to fund city services, increasing the total rate to 9%.	General Government	JJ	60.34	39.66	Pass	Majority
Orange	Los Angeles	Laguna Beach	General Tax	Transient Occupancy Tax: Increase tax rate from 10% to 12%.	General Government	LL	78.72	21.28	Pass	Majority
Orange	Los Angeles	Ocean View School District	GO Bond	\$169,000,000	K-12 School Facilities	R	58.93	41.07	Pass	55%

TABLE C
SUMMARY OF LOCAL GOVERNMENT BOND AND TAX MEASURES BY REGIONS, GENERAL ELECTION, NOVEMBER 8, 2016

County	Region	Agency	Type of Tax/Deb	t Amount of Bond/Tax	Purpose	Measure	% Yes	% No	Result	Threshold
Orange	Los Angeles	Orange Unified School District	GO Bond	\$288,000,000	K-12 School Facilities	S	62.47	37.53	Pass	55%
Orange	Los Angeles	San Clemente	General Tax	Transient Occupancy Tax: Increase tax rate from 10% to 13%.	General Government	00	49.99	50.01	Fail	Majority
Orange	Los Angeles	Stanton	General Tax	Sales Tax: Repeal tax which reduces the rate from 9% to 8%.	General Government	QQ	31.74	68.26	Fail	Majority
Orange	Los Angeles	Westminster	General Tax	Sales Tax: Impose 1% tax increasing rate from 8% to 9%.	General Government	SS	60.59	39.41	Pass	Majority
Orange	Los Angeles	Westminster School District	GO Bond	\$76,000,000	K-12 School Facilities	Т	70.11	29.89	Pass	55%
Ventura	Los Angeles	Fillmore	General Tax	Marijuana Tax: Enact a permanent \$30/sq. ft. tax on space used for the cultivation of marijuana with annual CPI increases.	General Government	Н	60.33	39.67	Pass	Majority
Ventura	Los Angeles	Fillmore	General Tax	Marijuana Tax: Enact a permanent 15% tax on the proceeds of all marijuana sales.	General Government	1	64.51	35.49	Pass	Majority
Ventura	Los Angeles	Fillmore Unified School District	GO Bond	\$35,000,000	K-12 School Facilities	V	72.88	27.12	Pass	55%
Ventura	Los Angeles	Oak Park Unified School District	GO Bond	\$60,000,000	K-12 School Facilities	S	63.51	36.49	Pass	55%
Ventura	Los Angeles	Oxnard	General Tax	Wastewater Rates: Repeal the city's increased wastewater rates adopted in January 2016 and return to the lower rates previously in effect.	General Government	М	72.19	27.81	Pass	Majority
Ventura	Los Angeles	Oxnard School District	GO Bond	\$142,500,000	K-12 School Facilities	D	69.94	30.06	Pass	55%
Ventura	Los Angeles	San Buenaventura	General Tax	Sales Tax: Establish additional 0.5% tax for 25 years.	General Government	0	58.74	41.26	Pass	Majority
Ventura	Los Angeles	Santa Paula	General Tax	Sales Tax: Adopt additional 1% tax to improve police and fire services.	General Government	Т	58.37	41.63	Pass	Majority
Ventura	Los Angeles	Simi Valley Unified School District	GO Bond	\$239,000,000	K-12 School Facilities	X	65.42	34.58	Pass	55%

TABLE C
SUMMARY OF LOCAL GOVERNMENT BOND AND TAX MEASURES BY REGIONS, GENERAL ELECTION, NOVEMBER 8, 2016

County	Region	Agency	Type of Tax/Deb	Amount of Bond/Tax	Purpose	Measure	% Yes	% No	Result	Threshold
Ventura	Los Angeles	Ventura County	General Tax	Sales Tax: Impose additional 0.5% tax for 30 years.	General Government	AA	42.09	57.91	Fail	Majority
Ventura	Los Angeles	Ventura Unified School District	Special Tax	Parcel Tax: Renew tax for 4 years at a rate of \$59/parcel.	K-12 School Facilities	R	75.12	24.88	Pass	Two-thirds
Butte/Glenn/ Lake/Placer/ Sutter/Yolo/ Yuba	Multiple	Yuba Community College District	GO Bond	\$33,565,000	Community College Facilities	Q	60.23	39.77	Pass	55%
Fresno/ Monterey/ San Benito	Multiple	Coalinga-Huron Joint Unified School District	GO Bond	\$39,000,000	K-12 School Facilities	R	64.97	35.03	Pass	55%
Humboldt/ Lassen/Modoc/ Shasta/Tehama/ Trinity	Multiple	Shasta-Tehama- Trinity Joint Community College District	GO Bond	\$139,000,000	Community College Facilities	J	56.27	43.73	Pass	55%
Kern/ San Bernardino	Multiple	Muroc Joint Unified School District	GO Bond	\$21,000,000	K-12 School Facilities	М	78.61	21.39	Pass	55%
Kern/ San Bernardino/ Tulare	Multiple	Kern Community College District	GO Bond	\$502,821,000	Community College Facilities	J	65.15	34.85	Pass	55%
Los Angeles/ Kern	Multiple	Antelope Valley Community College District	GO Bond	\$350,000,000	Community College Facilities	AV	70.17	29.83	Pass	55%
San Benito/ Santa Clara	Multiple	San Benito High School District	GO Bond	\$60,000,000	K-12 School Facilities	U	63.85	36.15	Pass	55%
Solano/Yolo	Multiple	Davis Joint Unified School District	Special Tax	Parcel Tax: Replace expiring tax for 8 years at a rate of \$620/parcel.	K-12 School Facilities	Н	71.90	28.10	Pass	Two-thirds
Solano/Yolo	Multiple	Winters Joint Unified School District	I GO Bond	\$17,000,000	K-12 School Facilities	D	71.36	28.64	Pass	55%
Calaveras	Other	Calaveras Consolidated Fire Protection District	Special Tax	Parcel Tax: Impose parcel tax of \$96/residential unit for fire protection and emergency services.	Fire Protection/Emergency Services	В	45.03	54.97	Fail	Two-thirds

TABLE C
SUMMARY OF LOCAL GOVERNMENT BOND AND TAX MEASURES BY REGIONS, GENERAL ELECTION, NOVEMBER 8, 2016

County	Region	Agency	Type of Tax/Deb	t Amount of Bond/Tax	Purpose	Measure	% Yes	% No	Result	Threshold
Calaveras	Other	Calaveras County	General Tax	Marijuana Tax: Impose tax of \$2/sq. ft. (increasing to \$45/lb. of dried flower and \$10/lb. of dried trim at a later date) and of \$5/sq. ft. (increasing to \$70/lb. of dried flower and \$15/lb. of dried trim at a later date) on outdoor marijuana cultivators; and a 7% tax on gross proceeds of marijuana manufacturers and dispensaries.	General Government	С	67.14	32.86	Pass	Majority
Calaveras	Other	Middle River Community Service District	Special Tax	Parcel Tax: Increase parcel tax on developed parcels \$100 - \$200/parcel per year, and increase the parcel tax on undeveloped parcels \$75 - \$100/parcel per year.	Street Construction/Improvements	E	51.02	48.98	Fail	Two-thirds
Del Norte	Other	Crescent City	General Tax	Utility Users Tax: Increase sewer rates for all customer classes by 5% per year for the next three fiscal years.	General Government	Q	42.97	57.03	Fail	Majority
Humboldt	Other	Arcata	General Tax	Utility Users Tax: Continue 3% tax for 8 years for general city services.	General Government	F	51.73	48.27	Pass	Majority
Humboldt	Other	Arcata Elementary School District	Special Tax	Parcel Tax: Levy parcel tax for 8 years at an annual rate of \$59/parcel for education funding.	K-12 School Facilities	Н	79.69	20.31	Pass	Two-thirds
Humboldt	Other	Arcata Elementary School District	GO Bond	\$3,400,000	K-12 School Facilities	I	74.78	25.22	Pass	55%
Humboldt	Other	Ferndale Unified School District	GO Bond	\$4,800,000	K-12 School Facilities	L	46.21	53.79	Fail	55%
Humboldt	Other	Fortuna	General Tax	Sales Tax: Establish a \$0.75 sales tax for 8 years for city services.	General Government	E	58.38	41.62	Pass	Majority
Humboldt	Other	Humboldt County	General Tax	Marijuana Tax: Establish a marijuana cultivation tax of \$1 to \$3 per sq. ft. for county services.	General Government	S	65.80	34.20	Pass	Majority
Humboldt	Other	Humboldt County	Special Tax	Sales Tax: Establish an additional half-cent sales tax for 20 years for transportation.	Public Transit	U	48.83	51.17	Fail	Two-thirds
Humboldt	Other	Jacoby Creek School District	GO Bond	\$2,700,000	K-12 School Facilities	K	58.15	41.85	Pass	55%
Humboldt	Other	Mattole Unified School District	GO Bond	\$2,000,000	K-12 School Facilities	М	77.16	22.84	Pass	55%

TABLE C
SUMMARY OF LOCAL GOVERNMENT BOND AND TAX MEASURES BY REGIONS, GENERAL ELECTION, NOVEMBER 8, 2016

County	Region	Agency	Type of Tax/Deb	ot Amount of Bond/Tax	Purpose	Measure	% Yes	% No	Result	Threshold
Humboldt	Other	South Bay Union School District	GO Bond	\$4,000,000	K-12 School Facilities	N	57.26	42.74	Pass	55%
Humboldt	Other	Trinidad	General Tax	Sales Tax: Continue a \$0.75 sales tax for 4 years for city services starting on 4/1/2017.	General Government	G	62.63	37.37	Pass	Majority
Inyo	Other	Inyo County	General Tax	Marijuana Tax: Impose tax of 5% of gross receipts on commercial marijuana businesses within the unincorporated areas of the county, with a minimum tax of \$1,250 per year for marijuana cultivators and the authority to increase the tax rate to as much as 12.5%.	General Government	I	64.41	35.59	Pass	Majority
Inyo	Other	Southern Inyo Fire Protection District	Special Tax	Parcel Tax: Levy tax ranging from \$3.70 to \$1,000 depending on the property, on taxable property to fund fire and medical services, with an annual cost of living increase.	Fire Protection/Medical Services	F	60.40	39.60	Fail	Two-thirds
Lake	Other	Clearlake	Special Tax	Sales Tax: Impose additional 1% tax to fund road maintenance and improvement.	Street Construction/Improvements	V	68.77	31.23	Pass	Two-thirds
Lake	Other	Konocti Unified School District	GO Bond	\$29,600,000	K-12 School Facilities	Υ	69.15	30.85	Pass	55%
Lake	Other	Lake County	General Tax	Marijuana Tax: Impose a marijuana cultivation tax of \$1/sq. ft. for outdoor, \$2/sq. ft. for mixed light, and \$3/sq. ft. for indoor for general county services.	General Government	С	62.70	37.30	Pass	Majority
Lake	Other	Lakeport	General Tax	Sales Tax: Impose additional 1% tax to fund general city services.	General Government	Z	61.95	38.05	Pass	Majority
Lake	Other	Lucerne Elementary School District	GO Bond	\$4,000,000	K-12 School Facilities	AV	71.16	28.84	Pass	55%
Mariposa	Other	Mariposa County Unified School District	GO Bond	\$24,000,000	K-12 School Facilities	L	70.58	29.42	Pass	Two-thirds
Mendocino	Other	Fort Bragg	General Tax	Transient Occupancy Tax: Increase tax from 10% to 12%.	General Government	AA	59.55	40.45	Pass	Majority
Mendocino	Other	Mendocino County	Special Tax	Sales Tax: Implement a temporary half-cent tax for mental health facilities.	Mental Health Facilities	AG	66.22	33.78	Fail	Two-thirds

TABLE C
SUMMARY OF LOCAL GOVERNMENT BOND AND TAX MEASURES BY REGIONS, GENERAL ELECTION, NOVEMBER 8, 2016

County	Region	Agency	Type of Tax/Deb	t Amount of Bond/Tax	Purpose	Measure	% Yes	% No	Result	Threshold
Mendocino	Other	Mendocino County	General Tax	Marijuana Tax: Establish tax of not more than 10% of gross receipts for cannabis cultivation and distribution to fund county services.	General Government	AI	63.04	36.96	Pass	Majority
Mendocino	Other	Point Arena	General Tax	Transient Occupancy Tax: Increase tax from 10% to 12%.	General Government	AC	65.76	34.24	Pass	Majority
Mendocino	Other	Point Arena	General Tax	Marijuana Tax: Implement tax of no more than 7 cents/each dollar of proceeds for recreational marijuana and cannabis businesses as well as a tax of no more than 3 cents/each dollar of proceeds for medical marijuana and cannabis businesses.		AE	62.43	37.57	Pass	Majority
Mendocino	Other	Ukiah	General Tax	Sales Tax: Implement 0.5% tax increasing total sales tax to 8.625% for city services.	General Government	Υ	51.50	48.50	Pass	Majority
Monterey	Other	Alisal Union School District	GO Bond	\$70,000,000	K-12 School Facilities	M	73.22	26.78	Pass	55%
Monterey	Other	Del Rey Oaks	General Tax	Marijuana Tax: Impose 10% tax on gross receipts of marijuana businesses.	General Government	Α	80.09	19.91	Pass	Majority
Monterey	Other	Del Rey Oaks	General Tax	Sales Tax: Extend the city's additional 1% tax for 5 years.	General Government	В	64.84	35.16	Pass	Majority
Monterey	Other	Gonzales	General Tax	Marijuana Tax: Impose \$25/sq. ft. tax on marijuana cultivators and 15% tax on gross receipts of marijuana manufacturers.	General Government	W	72.46	27.54	Pass	Majority
Monterey	Other	Greenfield	General Tax	Marijuana Tax: Impose \$25/sq. ft. tax on marijuana cultivators and 10% tax on annual gross receipts of other marijuana activities.	General Government	0	65.88	34.12	Pass	Majority
Monterey	Other	King City	General Tax	Marijuana Tax: Impose annual tax of \$25/sq. ft. on the first 5,000 sq. ft. and \$10/sq. ft. thereafter on marijuana cultivators, and \$5/sq. ft. tax on nurseries and a \$30,000 annual fee for testing and manufacturing facilities.	General Government	J	79.26	20.74	Pass	Majority
Monterey	Other	Marina	General Tax	Business License Tax: Eliminate the current business tax structure with widely varying rates and implement a flat 0.2% tax on gross receipts for all businesses.	General Government	U	82.91	17.09	Pass	Majority

TABLE C
SUMMARY OF LOCAL GOVERNMENT BOND AND TAX MEASURES BY REGIONS, GENERAL ELECTION, NOVEMBER 8, 2016

County	Region	Agency	Type of Tax/Del	ot Amount of Bond/Tax	Purpose	Measure	% Yes	% No	Result	Threshold
Monterey	Other	Monterey	General Tax	Utility Users Tax: Extend the city's telephone users tax to wireless, internet, and other modern communications.	General Government	G	56.15	43.85	Pass	Majority
Monterey	Other	Monterey	General Tax	Business License Tax: Impose minimum tax of \$26/year plus 0.15% of gross receipts over \$25,000 and repeal the city's business tax system, which varies widely according to the type and size of businesses.	General Government	Н	73.86	26.14	Pass	Majority
Monterey	Other	Monterey County	General Tax	Marijuana Tax: Impose \$25/sq. ft. tax on marijuana cultivators, \$5/sq. ft. tax on marijuana nurseries, 10% tax on gross receipts of marijuana businesses in unincorporated areas of the county.	General Government	Y	73.68	26.32	Pass	Majority
Monterey	Other	Monterey County Transportation Agency	Special Tax	Sales Tax: Impose additional 0.375% tax for 30 years for transportation infrastructure projects.	Public Transit	Х	67.71	32.29	Pass	Two-thirds
Monterey	Other	Monterey Peninsula Regional Park District	Special Tax	Parcel Tax: Impose tax of \$25.26/single-family residential unit, with varying rates for other parcel types, to fund parks and open space.	Parks and Open Space	E	71.88	28.12	Pass	Two-thirds
Monterey	Other	Pacific Grove	General Tax	Admission Tax: Impose 5% tax to enter or attend events or facilities in the city.	General Government	Р	22.91	77.09	Fail	Majority
Monterey	Other	Salinas	General Tax	Marijuana Tax: Impose \$25/sq. ft. tax on marijuana cultivators and 10% tax on annual gross receipts of marijuana dispensaries, manufacturers, and delivery operations.	General Government	L	74.18	25.82	Pass	Majority
Monterey	Other	San Ardo Union Elementary School District	GO Bond	\$6,800,000	K-12 School Facilities	N	74.00	26.00	Pass	55%
Monterey	Other	Soledad	General Tax	Transient Occupancy Tax: Increase tax from 9% to 12%.	General Government	F	61.44	38.56	Pass	Majority
Monterey/ San Benito/ Santa Cruz	Other	Aromas Tri-County Fire Protection District	Special Tax	Parcel Tax: Impose tax at a rate of \$230/improved parcel to fund paramedic services.	Paramedic Services	S	47.93	52.07	Fail	Two-thirds

TABLE C
SUMMARY OF LOCAL GOVERNMENT BOND AND TAX MEASURES BY REGIONS, GENERAL ELECTION, NOVEMBER 8, 2016

County	Region	Agency	Type of Tax/Debt	Amount of Bond/Tax	Purpose	Measure	% Yes	% No	Result	Threshold
Monterey/ San Benito	Other	Hartnell Community College District	GO Bond	\$167,000,000	Community College Facilities	Т	68.74	31.26	Pass	55%
Monterey/ San Luis Obispo	Other	San Miguel Joint Union School District	GO Bond	\$5,900,000	K-12 School Facilities	D	62.34	37.66	Pass	55%
Monterey/ San Luis Obispo	Other	Shandon Joint Unified School District	GO Bond	\$3,150,000	K-12 School Facilities	K	73.04	26.96	Pass	55%
Nevada	Other	Nevada City	Special Tax	Sales Tax: Impose 0.375% tax for police and fire safety services.	Public Safety	С	82.42	17.58	Pass	Two-thirds
Nevada	Other	Nevada County	Special Tax	Sales Tax: Increase tax from 0.125% to 0.25% for 15 years for library services.	Library Services	Α	70.77	29.23	Pass	Two-thirds
Nevada	Other	Nevada Joint Union High School District	GO Bond	\$47,000,000	K-12 School Facilities	В	56.04	43.96	Pass	55%
Plumas	Other	Plumas Unified School District	GO Bond	\$50,000,000	K-12 School Facilities	В	57.08	42.92	Pass	55%
San Benito	Other	Hollister	General Tax	Sales Tax: Extend 1% tax for 20 years for general city services.	General Government	W	78.88	21.12	Pass	Majority
San Benito	Other	Hollister School District	GO Bond	\$36,000,000	K-12 School Facilities	V	65.02	34.98	Pass	55%
San Luis Obispo	Other	Grover Beach	General Tax	Marijuana Tax: Impose tax on commercial marijuana operations of \$25/sq. ft. for the first 5,000 sq. ft., \$10/sq. ft. after the first 5,000 sq. ft., with a tax on revenue of 5% for medical marijuana and 10% for recreational marijuana.	General Government	L	70.59	29.41	Pass	Majority
San Luis Obispo	Other	Lucia Mar Unified School District	GO Bond	\$170,000,000	K-12 School Facilities	1	65.59	34.41	Pass	55%
San Luis Obispo	Other	Paso Robles Joint Unified School District	GO Bond	\$95,000,000	K-12 School Facilities	М	57.57	42.43	Pass	55%
San Luis Obispo	Other	San Luis Obispo County	Special Tax	Sales Tax: Impose a 0.5% tax for 9 years for transportation improvements.	Public Transit	J	66.31	33.69	Fail	Two-thirds

TABLE C
SUMMARY OF LOCAL GOVERNMENT BOND AND TAX MEASURES BY REGIONS, GENERAL ELECTION, NOVEMBER 8, 2016

County	Region	Agency	Type of Tax/Debt	: Amount of Bond/Tax	Purpose	Measure	% Yes	% No	Result	Threshold
Santa Barbara	Other	Guadalupe Union School District	GO Bond	\$5,800,000	K-12 School Facilities	M2016	80.54	19.46	Pass	55%
Santa Barbara	Other	Guadalupe Union School District	GO Bond	\$5,650,000	K-12 School Facilities	N2016	78.95	21.05	Pass	55%
Santa Barbara	Other	Isla Vista Community Services District	Special Tax	Utility Users Tax: Impose 8% tax on utility services in the district for various purposes, provided voters approve Measure E2016, authorizing the formation of the district.	Parking District/Police Services/Community Facilities/Sidewalks/Abate Graffiti	F2016	61.22	38.78	Fail	Two-thirds
Santa Barbara	Other	Lompoc Unified School District	GO Bond	\$65,000,000	K-12 School Facilities	L2016	58.53	41.47	Pass	55%
Santa Barbara	Other	Orcutt Union Elementary School District	GO Bond	\$60,000,000	K-12 School Facilities	G2016	57.76	42.24	Pass	55%
Santa Barbara	Other	Santa Barbara	General Tax	Transient Occupancy Tax: Increase tax from 10% to 12%.	General Government	B2016	51.33	48.67	Pass	Majority
Santa Barbara	Other	Santa Barbara	General Tax	Marijuana Tax: Impose tax up to 20% of gross receipts on all marijuana businesses.	General Government	D2016	68.61	31.39	Pass	Majority
Santa Barbara	Other	Santa Barbara Unified School District	GO Bond	\$135,000,000	K-12 School Facilities	12016	69.16	30.84	Pass	55%
Santa Barbara	Other	Santa Barbara Unified School District Elementary Schools Facilities Improvement District 1	GO Bond	\$58,000,000	K-12 School Facilities	J2016	71.34	28.66	Pass	55%
Santa Barbara	Other	Santa Ynez Valley Union High School District	GO Bond	\$14,700,000	K-12 School Facilities	K2016	57.28	42.72	Pass	55%
Santa Barbara/ San Luis Obispo	Other	Santa Maria Joint Union High School District	GO Bond	\$114,000,000	K-12 School Facilities	H2016	57.29	42.71	Pass	55%

TABLE C
SUMMARY OF LOCAL GOVERNMENT BOND AND TAX MEASURES BY REGIONS, GENERAL ELECTION, NOVEMBER 8, 2016

County	Region	Agency	Type of Tax/Deb	t Amount of Bond/Tax	Purpose	Measure	% Yes	% No	Result	Threshold
Santa Cruz	Other	Boulder Creek Fire Protection District	Special Tax	Parcel Tax: Impose tax for 30 years of \$35/parcel.	Fire Protection/Emergency Medical Services	N	83.84	16.16	Pass	Two-thirds
Santa Cruz	Other	Capitola	General Tax	Sales Tax: Renew expiring general purpose 0.25% tax for 10 years.	General Government	F	81.08	18.92	Pass	Majority
Santa Cruz	Other	Santa Cruz City Elementary School District	GO Bond	\$68,000,000	K-12 School Facilities	В	79.50	20.50	Pass	55%
Santa Cruz	Other	Santa Cruz City High School District	GO Bond	\$140,000,000	K-12 School Facilities	Α	75.80	24.20	Pass	55%
Santa Cruz	Other	Santa Cruz County	Special Tax	Sales Tax: Impose additional 0.5% tax for 30 years for transportation infrastructure maintenance and improvements.	Public Transit	D	67.78	32.22	Pass	Two-thirds
Santa Cruz	Other	Soquel Union Elementary School District	GO Bond	\$42,000,000	K-12 School Facilities	С	71.56	28.44	Pass	55%
Santa Cruz	Other	Watsonville	General Tax	Transient Occupancy Tax: Increase tax from 10% to 11%.	General Government	J	75.24	24.76	Pass	Majority
Santa Cruz	Other	Watsonville	General Tax	Utility Users Tax: Decrease tax from 6% to 5.5% and amend the city's utility tax ordinance to make tax applicable to modern technology.	General Government	K	72.54	27.46	Pass	Majority
Santa Cruz	Other	Watsonville	General Tax	Marijuana Tax: Impose tax of \$20/sq. ft. per year of canopy area and 2.5% on gross receipts.	General Government	L	74.20	25.80	Pass	Majority
Santa Cruz	Other	Zayante Fire Protection District	Special Tax	Parcel Tax: Replace the district's \$35/parcel tax with \$68/parcel tax.	Fire Protection/Emergency Response	0	80.13	19.87	Pass	Two-thirds
Siskiyou	Other	Lake Shastina Community Services District	Special Tax s	Parcel Tax: Increase tax from \$65/parcel to \$110/parcel.	Public Safety	В	66.75	33.25	Pass	Two-thirds
Siskiyou	Other	Siskiyou County	General Tax	Sales Tax: Increase tax an additional 0.25%.	General Government	G	40.00	60.00	Fail	Majority
Siskiyou	Other	Yreka	General Tax	Sales Tax: Increase tax an additional 0.5% increasing total tax to 8%.	General Government	С	57.67	42.33	Pass	Majority

TABLE C
SUMMARY OF LOCAL GOVERNMENT BOND AND TAX MEASURES BY REGIONS, GENERAL ELECTION, NOVEMBER 8, 2016

County	Region	Agency	Type of Tax/Debt	: Amount of Bond/Tax	Purpose	Measure	% Yes	% No	Result	Threshold
Trinity	Other	Mountain Communities Health Care District	Special Tax	Parcel Tax: Continue expiring tax for 5 years at a reduced rate of \$30/undeveloped parcel and \$144/dwelling unit.	Hospital	G	69.03	30.97	Pass	Two-thirds
Imperial	San Diego/ Inland Empire	Brawley Elementary School District	GO Bond	\$14,000,000	K-12 School Facilities	М	71.98	28.02	Pass	55%
Imperial	San Diego/ Inland Empire	Calexico Unified School District	GO Bond	\$45,000,000	K-12 School Facilities	V	73.30	26.70	Pass	55%
Imperial	San Diego/ Inland Empire	El Centro	General Tax	Sales Tax: Establish an additional 0.5% sales tax for general city services.	General Government	Р	54.88	45.12	Pass	Majority
Imperial	San Diego/ Inland Empire	El Centro	General Tax	Transient Occupancy Tax: Increase tax from 10% to 13% for general city services.	General Government	Q	42.44	57.56	Fail	Majority
Imperial	San Diego/ Inland Empire	El Centro School District	GO Bond	\$22,100,000	K-12 School Facilities	L	74.83	25.17	Pass	55%
Imperial	San Diego/ Inland Empire	Imperial Unified School District	GO Bond	\$40,000,000	K-12 School Facilities	0	71.69	28.31	Pass	55%
Imperial	San Diego/ Inland Empire	Meadows Union Elementary School District	GO Bond	\$6,000,000	K-12 School Facilities	R	84.43	15.57	Pass	Two-thirds
Imperial	San Diego/ Inland Empire	San Pasqual Valley Unified School District	GO Bond	\$8,000,000	K-12 School Facilities	Т	72.33	27.67	Pass	Two-thirds
Imperial	San Diego/ Inland Empire	Seeley Elementary School District	GO Bond	\$6,000,000	K-12 School Facilities	S	85.06	14.94	Pass	Two-thirds
Imperial/ Riverside	San Diego/ Inland Empire	Desert Community College District	GO Bond	\$577,860,000	Community College Facilities	CC	72.66	27.34	Pass	55%
Riverside	San Diego/ Inland Empire	Banning Unified School District	GO Bond	\$25,500,000	K-12 School Facilities	М	66.22	33.78	Pass	55%

TABLE C
SUMMARY OF LOCAL GOVERNMENT BOND AND TAX MEASURES BY REGIONS, GENERAL ELECTION, NOVEMBER 8, 2016

County	Region	Agency	Type of Tax/Deb	t Amount of Bond/Tax	Purpose	Measure	% Yes	% No	Result	Threshold
Riverside	San Diego/ Inland Empire	Cathedral City	General Tax	Marijuana Tax: Amend tax to \$25/sq. ft. of cultivation space, \$1/gram of cannabis concentrate and per unit of cannabis-infused product and apply the tax to recreational marijuana and medical marijuana upon the legalization of recreational marijuana.	General Government	Р	76.26	23.74	Pass	Majority
Riverside	San Diego/ Inland Empire	Coachella	General Tax	Marijuana Tax: Impose tax of \$15/sq. ft. on cultivation and manufacturing facilities, 6% of revenue on marijuana sales and apply tax to medical and recreational marijuana.	General Government	II	81.97	18.03	Pass	Majority
Riverside	San Diego/ Inland Empire	Hemet	General Tax	Sales Tax: Impose 1% tax for 10 years for general city services.	General Government	U	61.02	38.98	Pass	Majority
Riverside	San Diego/ Inland Empire	Idyllwild Fire Protection District	Special Tax	Parcel Tax: Impose tax of \$130/parcel with annual increases up to 3% for cost of living adjustments.	Fire Protection/Emergency Medical Services	W	56.74	43.26	Fail	Two-thirds
Riverside	San Diego/ Inland Empire	Indian Wells	Special Tax	Transient Occupancy Tax: Increase tax from 11.25% to 12.25% to fund the operations, maintenance, and improvement of the Indian Wells Golf Resort.	K-12 School Facilities	GG	58.82	41.18	Fail	Two-thirds
Riverside	San Diego/ Inland Empire	Indio	General Tax	Sales Tax: Impose 1% for 20 years for general city services.	General Government	Х	73.32	26.68	Pass	Majority
Riverside	San Diego/ Inland Empire	La Quinta	General Tax	Sales Tax: Impose 1% for 20 years for general city services.	General Government	G	54.73	45.27	Pass	Majority
Riverside	San Diego/ Inland Empire	Lake Elsinore Unified School District	GO Bond	\$105,000,000	K-12 School Facilities	V	66.74	33.26	Pass	55%
Riverside	San Diego/ Inland Empire	Menifee	General Tax	Sales Tax: Impose 1% tax for general city services.	General Government	DD	68.26	31.74	Pass	Majority
Riverside	San Diego/ Inland Empire	Menifee Union School District	GO Bond	\$135,000,000	K-12 School Facilities	Q	61.64	38.36	Pass	55%
Riverside	San Diego/ Inland Empire	Moreno Valley	General Tax	Transient Occupancy Tax: Increase tax rate from 8% to 13%.	General Government	L	71.89	28.11	Pass	Majority

TABLE C
SUMMARY OF LOCAL GOVERNMENT BOND AND TAX MEASURES BY REGIONS, GENERAL ELECTION, NOVEMBER 8, 2016

County	Region	Agency	Type of Tax/Debt	Amount of Bond/Tax	Purpose	Measure	% Yes	% No	Result	Threshold
Riverside	San Diego/ Inland Empire	Palm Desert	General Tax	Transient Occupancy Tax: Increase tax from 9% to 11%.	General Government	Т	74.00	26.00	Pass	Majority
Riverside	San Diego/ Inland Empire	Palm Springs Unified School District	GO Bond	\$216,460,000	K-12 School Facilities	I	75.47	24.53	Pass	55%
Riverside	San Diego/ Inland Empire	Perris	General Tax	Marijuana Tax: Impose \$25/sq. ft. tax on marijuana cultivators and 10% tax on revenue for medical marijuana dispensaries, effective if ban of medical marijuana is lifted.	General Government	J	69.88	30.12	Pass	Majority
Riverside	San Diego/ Inland Empire	Riverside	General Tax	Sales Tax: Impose 1% tax for 20 years for general city services.	General Government	Z	59.64	40.36	Pass	Majority
Riverside	San Diego/ Inland Empire	Riverside Unified School District	GO Bond	\$392,000,000	K-12 School Facilities	0	70.44	29.56	Pass	55%
Riverside	San Diego/ Inland Empire	San Jacinto	General Tax	Marijuana Tax: Impose tax to \$50/sq. ft. of cultivation space, 15% on gross receipts upon the legalization of marijuana.	General Government	AA	67.69	32.31	Pass	Majority
Riverside	San Diego/ Inland Empire	San Jacinto	General Tax	Transient Occupancy Tax: Increase tax from 8% to 12%.	General Government	ВВ	51.43	48.57	Pass	Majority
Riverside	San Diego/ Inland Empire	San Jacinto Unified School District	GO Bond	\$44,900,000	K-12 School Facilities	Υ	72.92	27.08	Pass	55%
Riverside	San Diego/ Inland Empire	Temecula	General Tax	Sales Tax: Impose 1% tax for general city services.	General Government	S	51.00	49.00	Pass	Majority
San Bernardino	San Diego/ Inland Empire	Adelanto	General Tax	Marijuana Tax: Adopt a commercial marijuana activity excise tax of up to 5% of revenue.	General Government	R	67.74	32.26	Pass	Majority
San Bernardino	San Diego/ Inland Empire	Adelanto	General Tax	Business Tax: Adopt tax up to 0.05% of revenue.	General Government	S	34.40	65.60	Fail	Majority
San Bernardino	San Diego/ Inland Empire	Alta Loma School District	GO Bond	\$58,000,000	K-12 School Facilities	Н	55.03	44.97	Pass	55%
San Bernardino	San Diego/ Inland Empire	Apple Valley Fire Protection District	Special Tax	Parcel Tax: Continue and increase tax for 20 years of \$126.90/residential unit and varying rates for vacant and commercial properties.	Fire Protection/Emergency Medical Services	А	77.45	22.55	Pass	Two-thirds

TABLE C
SUMMARY OF LOCAL GOVERNMENT BOND AND TAX MEASURES BY REGIONS, GENERAL ELECTION, NOVEMBER 8, 2016

County	Region	Agency	Type of Tax/Debt	Amount of Bond/Tax	Purpose	Measure	% Yes	% No	Result	Threshold
San Bernardino		Barstow Unified School District	GO Bond	\$39,000,000	K-12 School Facilities	F	67.54	32.46	Pass	55%
San Bernardino	San Diego/ Inland Empire	Chino Valley Unified School District	GO Bond	\$750,000,000	K-12 School Facilities	G	55.99	44.01	Pass	55%
San Bernardino	San Diego/ Inland Empire	Colton	Special Tax	Transient Occupancy Tax: Increase tax from 10% to 12.5% for athletic/recreational fields and facilities.	Recreation/Sports Facilities	Т	43.56	56.44	Fail	Two-thirds
San Bernardino	San Diego/ Inland Empire	Etiwanda School District	GO Bond	\$137,000,000	K-12 School Facilities	I	65.18	34.82	Pass	55%
San Bernardino	San Diego/ Inland Empire	Ontario-Montclair School District	GO Bond	\$150,000,000	K-12 School Facilities	K	78.19	21.81	Pass	55%
San Bernardino		Running Springs Water District	Special Tax	Parcel Tax: Increase tax on improved parcels from \$65 to \$146/unit beginning in 2017.	Public Safety	В	45.07	54.93	Fail	Two-thirds
San Bernardino	San Diego/ Inland Empire	Yucca Valley	General Tax	Sales Tax: Enact additional 0.5% sales tax for 10 years increasing total tax rate to 8.5%.	General Government	Υ	72.46	27.54	Pass	Majority
San Bernardino	San Diego/ Inland Empire	Yucca Valley	Special Tax	Sales Tax: Enact additional 0.5% sales tax for 10 years increasing total tax rate to 8.5% for sewer utility services.	Sewer Services	Z	81.24	18.76	Pass	Two-thirds
San Diego	San Diego/ Inland Empire	Bonsall Unified School District	GO Bond	\$58,000,000	K-12 School Facilities	DD	50.63	49.37	Fail	55%
San Diego	San Diego/ Inland Empire	Cajon Valley Union School District	GO Bond	\$20,000,000	K-12 School Facilities	EE	57.16	42.84	Pass	55%
San Diego	San Diego/ Inland Empire	Cardiff Elementary School District	GO Bond	\$22,000,000	K-12 School Facilities	GG	65.94	34.06	Pass	55%
San Diego	San Diego/ Inland Empire	Chula Vista	General Tax	Sales Tax: Impose 0.5% tax for 10 years increasing total tax to 8.5%.	General Government	Р	68.43	31.57	Pass	Majority
San Diego	San Diego/ Inland Empire	Del Mar	General Tax	Sales Tax: Impose 1% tax increasing total tax to 8.5%.	General Government	Q	66.54	33.46	Pass	Majority
San Diego	San Diego/ Inland Empire	Fallbrook Union High School District	GO Bond	\$45,000,000	K-12 School Facilities	AA	64.73	35.27	Pass	55%

TABLE C
SUMMARY OF LOCAL GOVERNMENT BOND AND TAX MEASURES BY REGIONS, GENERAL ELECTION, NOVEMBER 8, 2016

County	Region	Agency	Type of Tax/Deb	t Amount of Bond/Tax	Purpose	Measure	% Yes	% No	Result	Threshold
San Diego	San Diego/ Inland Empire	Grossmont Union High School District	GO Bond	\$128,000,000	K-12 School Facilities	ВВ	60.00	40.00	Pass	55%
San Diego	San Diego/ Inland Empire	Grossmont- Cuyamaca Community College District	GO Bond	\$348,000,000	Community College Facilities	Х	53.80	46.20	Fail	55%
San Diego	San Diego/ Inland Empire	MiraCosta Community College District	GO Bond	\$455,000,000	Community College Facilities	MM	62.39	37.61	Pass	55%
San Diego	San Diego/ Inland Empire	National School District	GO Bond	\$30,000,000	K-12 School Facilities	НН	83.15	16.85	Pass	55%
San Diego	San Diego/ Inland Empire	Rincon Ranch Community Services District	Special Tax	Parcel Tax: Levy tax \$5.20/acre plus \$150/parcel for road maintenance.	Street Construction/Improvements	KK	55.00	45.00	Fail	Two-thirds
San Diego	San Diego/ Inland Empire	San Diego	General Tax	Marijuana Tax: Impose tax, from 5% to 15%, on the gross receipts of non-medical marijuana businesses.	General Government	N	68.68	31.32	Pass	Majority
San Diego	San Diego/ Inland Empire	San Diego County	Special Tax	Sales Tax: Adopt 0.5% tax for transportation repairs, public transit expansion, and open space preservation, increasing total tax rate to 8.5%.	Public Transit/Open Space	Α	58.37	41.63	Fail	two-thirds
San Diego	San Diego/ Inland Empire	Solana Beach School District	GO Bond	\$105,000,000	K-12 School Facilities	JJ	65.75	34.25	Pass	55%
San Diego	San Diego/ Inland Empire	Southwestern Community College District	GO Bond	\$400,000,000	Community College Facilities	Z	70.46	29.54	Pass	55%



## Appendix D

SUMMARY OF LOCAL GOVERNMENT BOND AND TAX MEASURES BY TYPE OF TAX



TABLE D
SUMMARY OF LOCAL GOVERNMENT BOND AND TAX MEASURES BY TYPE OF TAX, GENERAL ELECTION, NOVEMBER 8, 2016

County	Region	Agency	Type of Tax/Deb	t Amount of Bond/Tax	Purpose	Measure	% Yes	% No	Result	Threshold
Monterey	Other	Pacific Grove	General Tax	Admission Tax: Impose 5% tax to enter or attend events or facilities in the city.	General Government	Р	22.91	77.09	Fail	Majority
Monterey	Other	Marina	General Tax	Business License Tax: Eliminate the current business tax structure with widely varying rates and implement a flat 0.2% tax on gross receipts for all businesses.	General Government	U	82.91	17.09	Pass	Majority
San Mateo	Bay Area	East Palo Alto	General Tax	Business License Tax: Enact 1.5% tax on the gross receipts of landlords renting out more than five residential units.	General Government	0	77.54	22.46	Pass	Majority
Monterey	Other	Monterey	General Tax	Business License Tax: Impose minimum tax of \$26/year plus 0.15% of gross receipts over \$25,000 and repeal the city's business tax system, which varies widely according to the type and size of businesses.	General Government	Н	73.86	26.14	Pass	Majority
Alameda	Bay Area	Berkeley	General Tax	Business License Tax: Increase gross receipts tax on owners of three or more residential rental units from 1.081% to 1.5%. This measure competes with Measure U1.	General Government	DD	29.05	70.95	Fail	Majority
San Bernardino	San Diego/ Inland Empire	Adelanto	General Tax	Business Tax: Adopt tax up to 0.05% of revenue.	General Government	S	34.40	65.60	Fail	Majority
Santa Clara	Bay Area	San Jose	General Tax	Business Tax: Increase base tax from \$150 to \$195 and increase the maximum cap on business taxes from \$25,000 to \$150,000/year.	General Government	G	65.59	34.41	Pass	Majority
Alameda	Bay Area	Berkeley	General Tax	Business Tax: Permanent increase gross receipts tax on owners of five or more residential rental units from 1.081% to 2.880%.	General Government	U1	74.93	25.07	Pass	Majority
Contra Costa	Bay Area	Pittsburg	General Tax	Marijuana Business Tax: Establish a 10% tax on the gross receipts of marijuana businesses for general city services.	General Government	J	68.27	31.73	Pass	Majority

TABLE D
SUMMARY OF LOCAL GOVERNMENT BOND AND TAX MEASURES BY TYPE OF TAX, GENERAL ELECTION, NOVEMBER 8, 2016

County	Region	Agency	Type of Tax/Debt	Amount of Bond/Tax	Purpose	Measure	% Yes	% No	Result	Threshold
Inyo	Other	Inyo County	General Tax	Marijuana Tax: Impose tax of 5% of gross receipts on commercial marijuana businesses within the unincorporated areas of the county, with a minimum tax of \$1,250 per year for marijuana cultivators and the authority to increase the tax rate to as much as 12.5%.	General Government	I	64.41	35.59	Pass	Majority
San Bernardino	San Diego/ Inland Empire	Adelanto	General Tax	Marijuana Tax: Adopt a commercial marijuana activity excise tax of up to 5% of revenue.	General Government	R	67.74	32.26	Pass	Majority
Riverside	San Diego/ Inland Empire	Cathedral City	General Tax	Marijuana Tax: Amend tax to \$25/sq. ft. of cultivation space, \$1/gram of cannabis concentrate and per unit of cannabis-infused product and apply the tax to recreational marijuana and medical marijuana upon the legalization of recreational marijuana.	General Government	Р	76.26	23.74	Pass	Majority
Ventura	Los Angeles	Fillmore	General Tax	Marijuana Tax: Enact a permanent \$30/sq. ft. tax on space used for the cultivation of marijuana with annual CPI increases.	General Government	Н	60.33	39.67	Pass	Majority
Ventura	Los Angeles	Fillmore	General Tax	Marijuana Tax: Enact a permanent 15% tax on the proceeds of all marijuana sales.	General Government	I	64.51	35.49	Pass	Majority
Fresno	Central Valley	Coalinga	General Tax	Marijuana Tax: Establish a general tax of 10% of gross receipts for cannabis distribution and use. This measure also will authorize one marijuana dispensary.	General Government	G	53.75	46.25	Pass	Majority
Alameda	Bay Area	Hayward	General Tax	Marijuana Tax: Establish a general tax of no more than 15% of gross receipts for cannabis distribution and use.	General Government	EE	60.63	39.37	Pass	Majority
Alameda	Bay Area	San Leandro	General Tax	Marijuana Tax: Establish a general tax up to 10% of gross receipts for cannabis distribution and use.	General Government	NN	75.23	24.77	Pass	Majority
Humboldt	Other	Humboldt County	General Tax	Marijuana Tax: Establish a marijuana cultivation tax of \$1 to \$3 per sq. ft. for county services.	General Government	S	65.80	34.20	Pass	Majority
Solano	Bay Area	Solano County	General Tax	Marijuana Tax: Establish tax of 15% of annual gross receipts on marijuana businesses.	General Government	С	62.55	37.45	Pass	Majority

TABLE D
SUMMARY OF LOCAL GOVERNMENT BOND AND TAX MEASURES BY TYPE OF TAX, GENERAL ELECTION, NOVEMBER 8, 2016

County	Region	Agency	Type of Tax/Debt	Amount of Bond/Tax	Purpose	Measure	% Yes	% No	Result	Threshold
Mendocino	Other	Mendocino County	General Tax	Marijuana Tax: Establish tax of not more than 10% of gross receipts for cannabis cultivation and distribution to fund county services.	General Government	AI	63.04	36.96	Pass	Majority
Fresno	Central Valley	Coalinga	General Tax	Marijuana Tax: Implement annual tax (for general fund) of \$25/sq. ft. for the first 3,000 sq. ft. and \$10/sq. ft. for the remaining space for commercial marijuana operations.	General Government	Е	61.49	38.51	Pass	Majority
Mendocino	Other	Point Arena	General Tax	Marijuana Tax: Implement tax of no more than 7 cents/each dollar of proceeds for recreational marijuana and cannabis businesses as well as a tax of no more than 3 cents/each dollar of proceeds for medical marijuana and cannabis businesses.		AE	62.43	37.57	Pass	Majority
Monterey	Other	Gonzales	General Tax	Marijuana Tax: Impose \$25/sq. ft. tax on marijuana cultivators and 15% tax on gross receipts of marijuana manufacturers.	General Government	W	72.46	27.54	Pass	Majority
Monterey	Other	Greenfield	General Tax	Marijuana Tax: Impose \$25/sq. ft. tax on marijuana cultivators and 10% tax on annual gross receipts of other marijuana activities.	General Government	Ο	65.88	34.12	Pass	Majority
Monterey	Other	Salinas	General Tax	Marijuana Tax: Impose \$25/sq. ft. tax on marijuana cultivators and 10% tax on annual gross receipts of marijuana dispensaries, manufacturers, and delivery operations.	General Government	L	74.18	25.82	Pass	Majority
Riverside	San Diego/ Inland Empire	Perris	General Tax	Marijuana Tax: Impose \$25/sq. ft. tax on marijuana cultivators and 10% tax on revenue for medical marijuana dispensaries, effective if ban of medical marijuana is lifted.	General Government	J	69.88	30.12	Pass	Majority
Monterey	Other	Monterey County	General Tax	Marijuana Tax: Impose \$25/sq. ft. tax on marijuana cultivators, \$5/sq. ft. tax on marijuana nurseries, 10% tax on gross receipts of marijuana businesses in unincorporated areas of the county.	General Government	Y	73.68	26.32	Pass	Majority
Monterey	Other	Del Rey Oaks	General Tax	Marijuana Tax: Impose 10% tax on gross receipts of marijuana businesses.	General Government	Α	80.09	19.91	Pass	Majority

TABLE D
SUMMARY OF LOCAL GOVERNMENT BOND AND TAX MEASURES BY TYPE OF TAX, GENERAL ELECTION, NOVEMBER 8, 2016

County	Region	Agency	Type of Tax/Deb	t Amount of Bond/Tax	Purpose	Measure	% Yes	% No	Result	Threshold
Solano	Bay Area	Dixon	General Tax	Marijuana Tax: Impose 15% tax on the gross receipts on marijuana businesses and dispensaries.	General Government	K	64.91	35.09	Pass	Majority
Yuba	Central Valley	City of Marysville	General Tax	Marijuana Tax: Impose a cannabis business tax up to 15% of gross receipts.	General Government	F	63.17	36.83	Pass	Majority
Lake	Other	Lake County	General Tax	Marijuana Tax: Impose a marijuana cultivation tax of \$1/sq. ft. for outdoor, \$2/sq. ft. for mixed light, and \$3/sq. ft. for indoor for general county services.	General Government	С	62.70	37.30	Pass	Majority
Los Angeles	Los Angeles	Carson	General Tax	Marijuana Tax: Impose a marijuana cultivation tax of \$25/sq. ft. and 18% of gross proceeds on all business activities.	General Government	KK	64.38	35.62	Pass	Majority
Monterey	Other	King City	General Tax	Marijuana Tax: Impose annual tax of \$25/sq. ft. on the first 5,000 sq. ft. and \$10/sq. ft. thereafter on marijuana cultivators, and \$5/sq. ft. tax on nurseries and a \$30,000 annual fee for testing and manufacturing facilities.	General Government	J	79.26	20.74	Pass	Majority
Riverside	San Diego/ Inland Empire	Coachella	General Tax	Marijuana Tax: Impose tax of \$15/sq. ft. on cultivation and manufacturing facilities, 6% of revenue on marijuana sales and apply tax to medical and recreational marijuana.	General Government	II	81.97	18.03	Pass	Majority
Calaveras	Other	Calaveras County	General Tax	Marijuana Tax: Impose tax of \$2/sq. ft. (increasing to \$45/lb. of dried flower and \$10/lb. of dried trim at a later date) and of \$5/sq. ft. (increasing to \$70/lb. of dried flower and \$15/lb. of dried trim at a later date) on outdoor marijuana cultivators; and a 7% tax on gross proceeds of marijuana manufacturers and dispensaries.	General Government	С	67.14	32.86	Pass	Majority
Santa Cruz	Other	Watsonville	General Tax	Marijuana Tax: Impose tax of \$20/sq. ft. per year of canopy area and 2.5% on gross receipts.	r General Government	L	74.20	25.80	Pass	Majority
Los Angeles	Los Angeles	Long Beach	General Tax	Marijuana Tax: Impose tax of 6% of gross receipts on dispensaries, \$10/sq. ft. on cultivators, and \$1,000/year on all other marijuana businesses.	General Government	MM	60.14	39.86	Pass	Majority

TABLE D
SUMMARY OF LOCAL GOVERNMENT BOND AND TAX MEASURES BY TYPE OF TAX, GENERAL ELECTION, NOVEMBER 8, 2016

County	Region	Agency	Type of Tax/Deb	t Amount of Bond/Tax	Purpose	Measure	% Yes	% No	Result	Threshold
San Luis Obispo	Other	Grover Beach	General Tax	Marijuana Tax: Impose tax on commercial marijuana operations of \$25/sq. ft. for the first 5,000 sq. ft., \$10/sq. ft. after the first 5,000 sq. ft., with a tax on revenue of 5% for medical marijuana and 10% for recreational marijuana.	General Government	L	70.59	29.41	Pass	Majority
Los Angeles	Los Angeles	Long Beach	General Tax	Marijuana Tax: Impose tax on gross receipts of 6% to 8% for medical marijuana dispensaries, 10% to 12% for non-medical dispensaries, 6% to 8% on marijuana manufacturers, and tax of \$12 to \$15 per sq. ft. for marijuana cultivation.	General Government	MA	68.25	31.75	Pass	Majority
Riverside	San Diego/ Inland Empire	San Jacinto	General Tax	Marijuana Tax: Impose tax to \$50/sq. ft. of cultivation space, 15% on gross receipts upon the legalization of marijuana.	General Government	AA	67.69	32.31	Pass	Majority
Sonoma	Bay Area	Cloverdale	General Tax	Marijuana Tax: Impose tax up to 10% on gross receipts of all cannabis businesses, with no sunset date.	General Government	Р	73.77	26.23	Pass	Majority
Santa Barbara	Other	Santa Barbara	General Tax	Marijuana Tax: Impose tax up to 20% of gross receipts on all marijuana businesses.	General Government	D2016	68.61	31.39	Pass	Majority
San Diego	San Diego/ Inland Empire	San Diego	General Tax	Marijuana Tax: Impose tax, from 5% to 15%, on the gross receipts of non-medical marijuana businesses.	General Government	N	68.68	31.32	Pass	Majority
San Joaquin	Central Valley	/ Stockton	General Tax	Marijuana Tax: Increase tax on medical marijuana businesses to a minimum of \$35 and maximum of \$50 per \$1,000 of annual gross receipts, amounting to tax from 3.5% and 5% on marijuana businesses revenue.	General Government	Q	64.05	35.95	Pass	Majority
Los Angeles	Los Angeles	Avalon	General Tax	Medical Marijuana Initiative: Permit medical marijuana sales/cultivation, require a \$10,000 license fee for marijuana businesses, and tax all medical marijuana sales at 12%.	General Government	X	36.67	63.33	Fail	Majority
Alameda	Bay Area	San Leandro	General Tax	Parking Lot and Business Tax: Establish 10% tax on gross receipts for parking lots and a business tax of \$100/1,000 sq. ft. of warehouse.	General Government	00	65.88	34.12	Pass	Majority

TABLE D
SUMMARY OF LOCAL GOVERNMENT BOND AND TAX MEASURES BY TYPE OF TAX, GENERAL ELECTION, NOVEMBER 8, 2016

County	Region	Agency	Type of Tax/Deb	t Amount of Bond/Tax	Purpose	Measure	% Yes	% No	Result	Threshold
Contra Costa	Bay Area	Richmond	General Tax	Real Estate Transfer Tax: Increase tax from 0.7% to 1% for property sold for less than \$400,000 and 1.5% for property sold for \$400,000 or more for general city services.	General Government	M	28.59	71.41	Fail	Majority
San Francisco	Bay Area	San Francisco	General Tax	Real Estate Transfer Tax: Increase tax on house/property sales from 2% to 2.25% for properties sold between \$5 million through \$10 million; from 2.5% to 2.75% for properties sold between \$10 million through \$25 million; from 2.5% to 3% for properties sold for \$25 million or more.	General Government	Prop W	61.94	38.06	Pass	Majority
Orange	Los Angeles	Fountain Valley	General Tax	Sales Tax: Establish additional 1% percent sales tax to fund city services, increasing the total rate to 9%.	General Government	НН	59.84	40.16	Pass	Majority
Orange	Los Angeles	La Palma	General Tax	Sales Tax: Establish additional 1% percent sales tax to fund city services, increasing the total rate to 9%.	General Government	JJ	60.34	39.66	Pass	Majority
Ventura	Los Angeles	Santa Paula	General Tax	Sales Tax: Adopt additional 1% tax to improve police and fire services.	General Government	Т	58.37	41.63	Pass	Majority
San Mateo	Bay Area	San Mateo County	General Tax	Sales Tax: Continue 0.5% tax for county services.	General Government	K	70.37	29.63	Pass	Majority
Humboldt	Other	Trinidad	General Tax	Sales Tax: Continue a \$0.75 sales tax for 4 years for city services starting on 4/1/2017.	General Government	G	62.63	37.37	Pass	Majority
Marin	Bay Area	Fairfax	General Tax	Sales Tax: Continue existing tax of 0.5% and enact an additional tax of 0.25% amounting to 0.75% for 10 years to fund city services.	General Government	С	76.63	23.37	Pass	Majority
Kern	Central Valley	Ridgecrest	General Tax	Sales Tax: Enact a 1% sales tax for 8 years for general city services.	General Government	V	64.18	35.82	Pass	Majority
Placer	Central Valley	Loomis	General Tax	Sales Tax: Enact additional 0.25% tax for 10 years for general city services.	General Government	F	59.59	40.41	Pass	Majority
San Bernardino	San Diego/ Inland Empire	Yucca Valley	General Tax	Sales Tax: Enact additional 0.5% sales tax for 10 years increasing total tax rate to 8.5%.	General Government	Υ	72.46	27.54	Pass	Majority

TABLE D
SUMMARY OF LOCAL GOVERNMENT BOND AND TAX MEASURES BY TYPE OF TAX, GENERAL ELECTION, NOVEMBER 8, 2016

County	Region	Agency	Type of Tax/Deb	t Amount of Bond/Tax	Purpose	Measure	% Yes	% No	Result	Threshold
San Mateo	Bay Area	Belmont	General Tax	Sales Tax: Enact additional 0.5% tax for general city services.	General Government	I	55.24	44.76	Pass	Majority
San Mateo	Bay Area	East Palo Alto	General Tax	Sales Tax: Enact additional 0.5% tax for general city services.	General Government	Р	84.60	15.40	Pass	Majority
Tulare	Central Valley	/ Visalia	General Tax	Sales Tax: Enact additional 0.5% tax for general city services.	General Government	N	65.26	34.74	Pass	Majority
Solano	Bay Area	Solano County	General Tax	Sales Tax: Enact an additional 0.25% tax.	General Government	Α	46.40	53.60	Fail	Majority
Kern	Central Valley	/ Wasco	General Tax	Sales Tax: Enact an additional 1% sales tax for general city services.	General Government	Х	65.18	34.82	Pass	Majority
Humboldt	Other	Fortuna	General Tax	Sales Tax: Establish a \$0.75 sales tax for 8 years for city services.	General Government	E	58.38	41.62	Pass	Majority
Alameda	Bay Area	Newark	General Tax	Sales Tax: Establish a one half-cent sales tax to fund general city services.	General Government	GG	61.00	39.00	Pass	Majority
Ventura	Los Angeles	San Buenaventura	General Tax	Sales Tax: Establish additional 0.5% tax for 25 years.	General Government	0	58.74	41.26	Pass	Majority
Imperial	San Diego/ Inland Empire	El Centro	General Tax	Sales Tax: Establish an additional 0.5% sales tax for general city services.	General Government	Р	54.88	45.12	Pass	Majority
Yolo	Central Valley	/ Woodland	General Tax	Sales Tax: Extend 0.5% tax for 12 years to 2030.	General Government	F	64.97	35.03	Pass	Majority
San Benito	Other	Hollister	General Tax	Sales Tax: Extend 1% tax for 20 years for general city services.	General Government	W	78.88	21.12	Pass	Majority
Sonoma	Bay Area	Santa Rosa	General Tax	Sales Tax: Extend a 1/4 cent sales tax for another 8 years.	General Government	N	72.51	27.49	Pass	Majority
Solano	Bay Area	Rio Vista	General Tax	Sales Tax: Extend existing 0.75% tax for 5 years.	General Government	0	80.86	19.14	Pass	Majority
Solano	Bay Area	Suisun City	General Tax	Sales Tax: Extend existing 1% tax for 10 years.	General Government	S	69.03	30.97	Pass	Majority
Solano	Bay Area	Fairfield	General Tax	Sales Tax: Extend existing 1% tax for 15 years.	General Government	Р	68.99	31.01	Pass	Majority

TABLE D
SUMMARY OF LOCAL GOVERNMENT BOND AND TAX MEASURES BY TYPE OF TAX, GENERAL ELECTION, NOVEMBER 8, 2016

County	Region	Agency	Type of Tax/Deb	t Amount of Bond/Tax	Purpose	Measure	% Yes	% No	Result	Threshold
Solano	Bay Area	Vallejo	General Tax	Sales Tax: Extend existing 1% tax indefinitely by removing the 3/31/2022 termination date.	General Government	V	64.00	36.00	Pass	Majority
Kern	Central Valley	Delano	General Tax	Sales Tax: Extend the 1% sales tax for an additional 10 years for general city services.	General Government	U	50.42	49.58	Pass	Majority
Monterey	Other	Del Rey Oaks	General Tax	Sales Tax: Extend the city's additional 1% tax for 5 years.	General Government	В	64.84	35.16	Pass	Majority
Mendocino	Other	Ukiah	General Tax	Sales Tax: Implement 0.5% tax increasing total sales tax to 8.625% for city services.	General Government	Υ	51.50	48.50	Pass	Majority
Contra Costa	Bay Area	Pleasant Hill	General Tax	Sales Tax: Implement a 0.5% sales tax for 20 years for general city services.	General Government	K	67.09	32.91	Pass	Majority
Butte	Central Valley	Oroville	General Tax	Sales Tax: Implement additional 1% sales tax, increasing the city sales tax rate to 8.5%.	General Government	R	43.40	56.60	Fail	Majority
Yolo	Central Valley	West Sacramento	General Tax	Sales Tax: Impose 0.25% tax for general city services.	General Government	E	65.74	34.26	Pass	Majority
San Diego	San Diego/ Inland Empire	Chula Vista	General Tax	Sales Tax: Impose 0.5% tax for 10 years increasing total tax to 8.5%.	General Government	Р	68.43	31.57	Pass	Majority
Madera	Central Valley	Madera	General Tax	Sales Tax: Impose 0.5% tax for general city services.	General Government	K	80.06	19.94	Pass	Majority
Napa	Bay Area	St. Helena	General Tax	Sales Tax: Impose 0.5% tax for general city services.	General Government	D	69.37	30.63	Pass	Majority
Riverside	San Diego/ Inland Empire	Indio	General Tax	Sales Tax: Impose 1% for 20 years for general city services.	General Government	Х	73.32	26.68	Pass	Majority
Riverside	San Diego/ Inland Empire	La Quinta	General Tax	Sales Tax: Impose 1% for 20 years for general city services.	General Government	G	54.73	45.27	Pass	Majority
Riverside	San Diego/ Inland Empire	Hemet	General Tax	Sales Tax: Impose 1% tax for 10 years for general city services.	General Government	U	61.02	38.98	Pass	Majority
Riverside	San Diego/ Inland Empire	Riverside	General Tax	Sales Tax: Impose 1% tax for 20 years for general city services.	General Government	Z	59.64	40.36	Pass	Majority

TABLE D
SUMMARY OF LOCAL GOVERNMENT BOND AND TAX MEASURES BY TYPE OF TAX, GENERAL ELECTION, NOVEMBER 8, 2016

County	Region	Agency	Type of Tax/Deb	ot Amount of Bond/Tax	Purpose	Measure	% Yes	% No	Result	Threshold
Riverside	San Diego/ Inland Empire	Menifee	General Tax	Sales Tax: Impose 1% tax for general city services.	General Government	DD	68.26	31.74	Pass	Majority
Riverside	San Diego/ Inland Empire	Temecula	General Tax	Sales Tax: Impose 1% tax for general city services.	General Government	S	51.00	49.00	Pass	Majority
Orange	Los Angeles	Westminster	General Tax	Sales Tax: Impose 1% tax increasing rate from 8% to 9%.	General Government	SS	60.59	39.41	Pass	Majority
San Diego	San Diego/ Inland Empire	Del Mar	General Tax	Sales Tax: Impose 1% tax increasing total tax to 8.5%.	General Government	Q	66.54	33.46	Pass	Majority
San Joaquin	Central Valley	Tracy	General Tax	Sales Tax: Impose additional 0.5% tax for 20 years.	General Government	V	63.67	36.33	Pass	Majority
Ventura	Los Angeles	Ventura County	General Tax	Sales Tax: Impose additional 0.5% tax for 30 years.	General Government	AA	42.09	57.91	Fail	Majority
Los Angeles	Los Angeles	Santa Monica	General Tax	Sales Tax: Impose additional 0.5% tax for general city services.	General Government	GSH	62.35	37.65	Pass	Majority
Solano	Bay Area	Vacaville	General Tax	Sales Tax: Impose additional 0.75% tax for 20 years.	General Government	М	63.29	36.71	Pass	Majority
Lake	Other	Lakeport	General Tax	Sales Tax: Impose additional 1% tax to fund general city services.	General Government	Z	61.95	38.05	Pass	Majority
Los Angeles	Los Angeles	Lynwood	General Tax	Sales Tax: Impose additional tax of 1% increasing the total combined sales tax rate in Lynwood from 9% to 10% for 10 years.	General Government	PS	75.18	24.82	Pass	Majority
Contra Costa	Bay Area	Lafayette	General Tax	Sales Tax: Increase sales tax by an additional 1% for 29 years.	General Government	С	41.81	58.19	Fail	Majority
Siskiyou	Other	Siskiyou County	General Tax	Sales Tax: Increase tax an additional 0.25%.	General Government	G	40.00	60.00	Fail	Majority
Siskiyou	Other	Yreka	General Tax	Sales Tax: Increase tax an additional 0.5% increasing total tax to 8%.	General Government	С	57.67	42.33	Pass	Majority
San Francisco	Bay Area	San Francisco	General Tax	Sales Tax: Increase tax an additional 0.75% for 25 years increasing total tax of 9.25%.	General Government	Prop K	34.82	65.18	Fail	Majority

TABLE D
SUMMARY OF LOCAL GOVERNMENT BOND AND TAX MEASURES BY TYPE OF TAX, GENERAL ELECTION, NOVEMBER 8, 2016

County	Region	Agency	Type of Tax/Deb	t Amount of Bond/Tax	Purpose	Measure	% Yes	% No	Result	Threshold
Los Angeles	Los Angeles	Downey	General Tax	Sales Tax: Increase tax by 0.5% for 20 years for general municipal services.	General Government	S	63.06	36.94	Pass	Majority
Shasta	Central Valley	Redding	General Tax	Sales Tax: Increase tax by 0.5% to 7.75% for 10 years.	General Government	D	37.51	62.49	Fail	Majority
Sacramento	Central Valley	Isleton	General Tax	Sales Tax: Increase tax by an additional 0.5% for general city services.	General Government	С	69.32	30.68	Pass	Majority
Colusa	Central Valley	Colusa	General Tax	Sales Tax: Increase tax from 7.5% to 8.25% for 7 years.	General Government	Α	40.92	59.08	Fail	Majority
Santa Cruz	Other	Capitola	General Tax	Sales Tax: Renew expiring general purpose 0.25% tax for 10 years.	General Government	F	81.08	18.92	Pass	Majority
Orange	Los Angeles	Stanton	General Tax	Sales Tax: Repeal tax which reduces the rate from 9% to 8%.	General Government	QQ	31.74	68.26	Fail	Majority
Alameda	Bay Area	Albany	General Tax	Soda/Sugary Beverage Tax: Enact a permanent \$0.01/oz. tax on the distribution of sugar-sweetened beverages and the added-calorie sweeteners used to make them. Tax would be payable by the distributor, not the customer.	General Government	01	71.66	28.34	Pass	Majority
Alameda	Bay Area	Oakland	General Tax	Soda/Sugary Beverage Tax: Establish a \$.01/oz tax on sugar sweetened beverages.	. General Government	НН	61.35	38.65	Pass	Majority
San Francisco	Bay Area	San Francisco	General Tax	Soda/Sugary Beverage Tax: Impose tax on all soda and sugary beverages at a rate of 1 cent per ounce.	General Government	Prop V	61.88	38.12	Pass	Majority
Santa Cruz	Other	Watsonville	General Tax	Transient Occupancy Tax: Increase tax from 10% to 11%.	General Government	J	75.24	24.76	Pass	Majority
Placer	Central Valley	Auburn	General Tax	Transient Occupancy Tax: Applying tax to home-sharing units (ex: AirBnB, VRBO, and Homeaway) and increase tax from 8% to 10%.	General Government	J	40.05	59.95	Fail	Majority
Mendocino	Other	Fort Bragg	General Tax	Transient Occupancy Tax: Increase tax from 10% to 12%.	General Government	AA	59.55	40.45	Pass	Majority
Mendocino	Other	Point Arena	General Tax	Transient Occupancy Tax: Increase tax from 10% to 12%.	General Government	AC	65.76	34.24	Pass	Majority

TABLE D
SUMMARY OF LOCAL GOVERNMENT BOND AND TAX MEASURES BY TYPE OF TAX, GENERAL ELECTION, NOVEMBER 8, 2016

County	Region	Agency	Type of Tax/Deb	t Amount of Bond/Tax	Purpose	Measure	% Yes	% No	Result	Threshold
Santa Barbara	Other	Santa Barbara	General Tax	Transient Occupancy Tax: Increase tax from 10% to 12%.	General Government	B2016	51.33	48.67	Pass	Majority
Santa Clara	Bay Area	Los Gatos	General Tax	Transient Occupancy Tax: Increase tax from 10% to 12%.	General Government	Т	82.04	17.96	Pass	Majority
Imperial	San Diego/ Inland Empire	El Centro	General Tax	Transient Occupancy Tax: Increase tax from 10% to 13% for general city services.	General Government	Q	42.44	57.56	Fail	Majority
Alameda	Bay Area	San Leandro	General Tax	Transient Occupancy Tax: Increase tax from 10% to 14%.	General Government	PP	68.92	31.08	Pass	Majority
Kern	Central Valley	California City	General Tax	Transient Occupancy Tax: Increase tax from 6% to 10% for general city services.	General Government	Т	39.13	60.87	Fail	Majority
Riverside	San Diego/ Inland Empire	San Jacinto	General Tax	Transient Occupancy Tax: Increase tax from 8% to 12%.	General Government	ВВ	51.43	48.57	Pass	Majority
Riverside	San Diego/ Inland Empire	Palm Desert	General Tax	Transient Occupancy Tax: Increase tax from 9% to 11%.	General Government	Т	74.00	26.00	Pass	Majority
Sonoma	Bay Area	Sonoma County	General Tax	Transient Occupancy Tax: Increase tax from 9% to 12% until repealed.	General Government	L	68.21	31.79	Pass	Majority
Monterey	Other	Soledad	General Tax	Transient Occupancy Tax: Increase tax from 9% to 12%.	General Government	F	61.44	38.56	Pass	Majority
Orange	Los Angeles	Laguna Beach	General Tax	Transient Occupancy Tax: Increase tax rate from 10% to 12%.	General Government	LL	78.72	21.28	Pass	Majority
Orange	Los Angeles	San Clemente	General Tax	Transient Occupancy Tax: Increase tax rate from 10% to 13%.	General Government	00	49.99	50.01	Fail	Majority
Riverside	San Diego/ Inland Empire	Moreno Valley	General Tax	Transient Occupancy Tax: Increase tax rate from 8% to 13%.	General Government	L	71.89	28.11	Pass	Majority
Santa Clara	Bay Area	Sunnyvale	General Tax	Utility Users Tax: Apply the city's 2% tax to all telephone services, including cell phone services, other wireless service, private networks, long distance calls, and other modern technology.	General Government	N	76.90	23.10	Pass	Majority

TABLE D
SUMMARY OF LOCAL GOVERNMENT BOND AND TAX MEASURES BY TYPE OF TAX, GENERAL ELECTION, NOVEMBER 8, 2016

County	Region	Agency	Type of Tax/Debt	Amount of Bond/Tax	Purpose	Measure	% Yes	% No	Result	Threshold
Humboldt	Other	Arcata	General Tax	Utility Users Tax: Continue 3% tax for 8 years for general city services.	General Government	F	51.73	48.27	Pass	Majority
Alameda	Bay Area	Alameda	General Tax	Utility Users Tax: Continue annual transfer of \$3,700,000 from Alameda Municipal Power to the city and to update the utility users tax to include modern technologies.	General Government	K1	72.92	27.08	Pass	Majority
Santa Cruz	Other	Watsonville	General Tax	Utility Users Tax: Decrease tax from 6% to 5.5% and amend the city's utility tax ordinance to make tax applicable to modern technology.	General Government	К	72.54	27.46	Pass	Majority
Contra Costa	Bay Area	Oakley	General Tax	Utility Users Tax: Establish a 3.5% tax on electricity, water, sewer, gas, and cabletelevision services for general city services.	General Government	E	32.95	67.05	Fail	Majority
Monterey	Other	Monterey	General Tax	Utility Users Tax: Extend the city's telephone users tax to wireless, internet, and other modern communications.	General Government	G	56.15	43.85	Pass	Majority
Del Norte	Other	Crescent City	General Tax	Utility Users Tax: Increase sewer rates for all customer classes by 5% per year for the next three fiscal years.	General Government	Q	42.97	57.03	Fail	Majority
Contra Costa	Bay Area	Brentwood	General Tax	Utility Users Tax: Increase tax on telecommunications, electricity, gas, and cable television to 3% in 2017 and 6% in 2018.	General Government	Z	39.13	60.87	Fail	Majority
Fresno	Central Valley	Firebaugh	General Tax	Utility Users Tax: Modify existing tax to add a 5% tax on wireless communication devices for general government purposes.	General Government	W	18.21	81.79	Fail	Majority
Ventura	Los Angeles	Oxnard	General Tax	Wastewater Rates: Repeal the city's increased wastewater rates adopted in January 2016 and return to the lower rates previously in effect.	General Government	М	72.19	27.81	Pass	Majority
Los Angeles	Los Angeles	Los Angeles	GO Bond	\$1,200,000,000	Affordable Housing	ННН	77.14	22.86	Pass	Two-thirds
Los Angeles	Los Angeles	Long Beach Unified School District	GO Bond	\$1,500,000,000	K-12 School Facilities	E	74.86	25.14	Pass	55%
Stanislaus	Central Valley	Waterford Unified School District	GO Bond	\$10,650,000	K-12 School Facilities	K	64.49	35.51	Pass	55%

TABLE D
SUMMARY OF LOCAL GOVERNMENT BOND AND TAX MEASURES BY TYPE OF TAX, GENERAL ELECTION, NOVEMBER 8, 2016

County	Region	Agency	Type of Tax/Deb	t Amount of Bond/Tax	Purpose	Measure	% Yes	% No	Result	Threshold
Alameda	Bay Area	Berkeley	GO Bond	\$100,000,000	Multiple Capital Improvements	T1	86.60	13.40	Pass	Two-thirds
Alameda	Bay Area	San Leandro Unified School District	GO Bond	\$104,000,000	K-12 School Facilities	J1	74.80	25.20	Pass	55%
Riverside	San Diego/ Inland Empire	Lake Elsinore Unified School District	GO Bond	\$105,000,000	K-12 School Facilities	V	66.74	33.26	Pass	55%
San Diego	San Diego/ Inland Empire	Solana Beach School District	GO Bond	\$105,000,000	K-12 School Facilities	JJ	65.75	34.25	Pass	55%
Los Angeles	Los Angeles	Paramount Unified School District	GO Bond	\$106,000,000	K-12 School Facilities	I	84.23	15.77	Pass	55%
Colusa	Central Valley	Williams Unified School District	GO Bond	\$11,000,000	K-12 School Facilities	С	72.20	27.80	Pass	55%
Stanislaus	Central Valley	Newman-Crows Landing Unified School District	GO Bond	\$11,090,000	K-12 School Facilities	Р	70.47	29.53	Pass	55%
Kern	Central Valley	Bakersfield City School District	GO Bond	\$110,000,000	K-12 School Facilities	N	72.37	27.63	Pass	55%
Kern	Central Valley	McFarland Unified School District	GO Bond	\$110,000,000	K-12 School Facilities	L	47.39	52.61	Fail	Two-thirds
Los Angeles	Los Angeles	Alhambra Unified School District	GO Bond	\$110,000,000	K-12 School Facilities	AE	77.07	22.93	Pass	55%
Los Angeles	Los Angeles	Local Classrooms Funding Authority School Facilities Improvement District No. 2016-1	GO Bond	\$110,000,000	K-12 School Facilities	LP	80.62	19.38	Pass	55%
Los Angeles	Los Angeles	Manhattan Beach Unified School District	GO Bond	\$114,000,000	K-12 School Facilities	С	71.44	28.56	Pass	55%

TABLE D
SUMMARY OF LOCAL GOVERNMENT BOND AND TAX MEASURES BY TYPE OF TAX, GENERAL ELECTION, NOVEMBER 8, 2016

County	Region	Agency	Type of Tax/Debt	Amount of Bond/Tax	Purpose	Measure	% Yes	% No	Result	Threshold
Santa Barbara/ San Luis Obispo	Other	Santa Maria Joint Union High School District	GO Bond	\$114,000,000	K-12 School Facilities	H2016	57.29	42.71	Pass	55%
Kings	Central Valley	Reef-Sunset Unified School District	GO Bond	\$12,000,000	K-12 School Facilities	S	81.50	18.50	Pass	55%
Merced	Central Valley	Delhi Unified School District	GO Bond	\$12,000,000	K-12 School Facilities	W	74.24	25.76	Pass	55%
Tehama	Central Valley	Evergreen Union School District	GO Bond	\$12,000,000	K-12 School Facilities	L	56.59	43.41	Pass	55%
Contra Costa	Bay Area	Martinez Unified School District	GO Bond	\$120,000,000	K-12 School Facilities	R	67.72	32.28	Pass	55%
Sonoma	Bay Area	Sonoma Valley Unified School District	GO Bond	\$120,000,000	K-12 School Facilities	E	70.40	29.60	Pass	55%
Contra Costa	Bay Area	Liberty Union High School District	GO Bond	\$122,000,000	K-12 School Facilities	U	61.04	38.96	Pass	55%
San Diego	San Diego/ Inland Empire	Grossmont Union High School District	GO Bond	\$128,000,000	K-12 School Facilities	ВВ	60.00	40.00	Pass	55%
Madera	Central Valley	Chowchilla Elementary School District	GO Bond	\$13,000,000	K-12 School Facilities	j	69.84	30.16	Pass	55%
Riverside	San Diego/ Inland Empire	Menifee Union School District	GO Bond	\$135,000,000	K-12 School Facilities	Q	61.64	38.36	Pass	55%
Santa Barbara	Other	Santa Barbara Unified School District	GO Bond	\$135,000,000	K-12 School Facilities	I2016	69.16	30.84	Pass	55%
San Bernardino	San Diego/ Inland Empire	Etiwanda School District	GO Bond	\$137,000,000	K-12 School Facilities	I	65.18	34.82	Pass	55%

TABLE D
SUMMARY OF LOCAL GOVERNMENT BOND AND TAX MEASURES BY TYPE OF TAX, GENERAL ELECTION, NOVEMBER 8, 2016

County	Region	Agency	Type of Tax/Debt	Amount of Bond/Tax	Purpose	Measure	% Yes	% No	Result	Threshold
Humboldt/ Lassen/Modoc/ Shasta/Tehama/ Trinity	Multiple	Shasta-Tehama- Trinity Joint Community College District	GO Bond	\$139,000,000	Community College Facilities	J	56.27	43.73	Pass	55%
Imperial	San Diego/ Inland Empire	Brawley Elementary School District	GO Bond	\$14,000,000	K-12 School Facilities	М	71.98	28.02	Pass	55%
Sutter	Central Valley	Live Oak Unified School District	GO Bond	\$14,000,000	K-12 School Facilities	Х	67.75	32.25	Pass	55%
Santa Barbara	Other	Santa Ynez Valley Union High School District	GO Bond	\$14,700,000	K-12 School Facilities	K2016	57.28	42.72	Pass	55%
Fresno	Central Valley	Coalinga-Huron Recreation and Park District	GO Bond	\$14,900,000	Repair/Construct Park Facilities	N	69.82	30.18	Pass	Two-thirds
Santa Cruz	Other	Santa Cruz City High School District	GO Bond	\$140,000,000	K-12 School Facilities	Α	75.80	24.20	Pass	55%
Ventura	Los Angeles	Oxnard School District	GO Bond	\$142,500,000	K-12 School Facilities	D	69.94	30.06	Pass	55%
Los Angeles	Los Angeles	West Covina Unified School District	GO Bond	\$143,000,000	K-12 School Facilities	ES	74.97	25.03	Pass	55%
Los Angeles	Los Angeles	Hacienda La Puente Unified School District	GO Bond	\$148,000,000	K-12 School Facilities	ВВ	76.96	23.04	Pass	55%
Orange	Los Angeles	Brea Olinda Unified School District	GO Bond	\$148,000,000	K-12 School Facilities	К	49.41	50.59	Fail	55%
Los Angeles	Los Angeles	Alhambra Unified School District	GO Bond	\$149,000,000	K-12 School Facilities	HS	76.78	23.22	Pass	55%
Colusa/Yuba	Central Valley	Pierce Joint Unified School District	GO Bond	\$15,000,000	K-12 School Facilities	В	69.21	30.79	Pass	55%

TABLE D
SUMMARY OF LOCAL GOVERNMENT BOND AND TAX MEASURES BY TYPE OF TAX, GENERAL ELECTION, NOVEMBER 8, 2016

County	Region	Agency	Type of Tax/Debt	Amount of Bond/Tax	Purpose	Measure	% Yes	% No	Result	Threshold
Fresno/Madera	Central Valley	Firebaugh-Las Deltas Unified School District	GO Bond	\$15,000,000	K-12 School Facilities	Н	82.09	17.91	Pass	55%
San Bernardino	San Diego/ Inland Empire	Ontario-Montclair School District	GO Bond	\$150,000,000	K-12 School Facilities	К	78.19	21.81	Pass	55%
Butte	Central Valley	Chico Unified School District	GO Bond	\$152,000,000	K-12 School Facilities	К	71.01	28.99	Pass	55%
Los Angeles	Los Angeles	Walnut Valley Unified School District	GO Bond	\$152,880,000	K-12 School Facilities	WV	64.93	35.07	Pass	55%
Orange	Los Angeles	Huntington Beach City School District	GO Bond	\$159,850,000	K-12 School Facilities	Q	63.63	36.37	Pass	55%
Monterey/ San Benito	Other	Hartnell Community College District	GO Bond	\$167,000,000	Community College Facilities	Т	68.74	31.26	Pass	55%
Orange	Los Angeles	Ocean View School District	GO Bond	\$169,000,000	K-12 School Facilities	R	58.93	41.07	Pass	55%
Solano/Yolo	Multiple	Winters Joint Unified School District	GO Bond	\$17,000,000	K-12 School Facilities	D	71.36	28.64	Pass	55%
San Luis Obispo	Other	Lucia Mar Unified School District	GO Bond	\$170,000,000	K-12 School Facilities	I	65.59	34.41	Pass	55%
Tulare	Central Valley	Exeter Unified School District	GO Bond	\$18,000,000	K-12 School Facilities	К	60.56	39.44	Pass	55%
Kern	Central Valley	Greenfield Union School District	GO Bond	\$19,000,000	K-12 School Facilities	Q	79.52	20.48	Pass	55%
Sacramento/ San Joaquin	Central Valley	Galt Joint Union Elementary School District	GO Bond	\$19,700,000	K-12 School Facilities	К	66.05	33.95	Pass	55%
Butte/Glenn	Central Valley	Butte-Glenn Community College District	GO Bond	\$190,000,000	Community College Facilities	J	67.00	33.00	Pass	55%

TABLE D
SUMMARY OF LOCAL GOVERNMENT BOND AND TAX MEASURES BY TYPE OF TAX, GENERAL ELECTION, NOVEMBER 8, 2016

County	Region	Agency	Type of Tax/Debt	Amount of Bond/Tax	Purpose	Measure	% Yes	% No	Result	Threshold
Humboldt	Other	Mattole Unified School District	GO Bond	\$2,000,000	K-12 School Facilities	М	77.16	22.84	Pass	55%
Stanislaus	Central Valley	Hughson Unified School District	GO Bond	\$2,200,000	K-12 School Facilities	R	60.76	39.24	Pass	55%
Humboldt	Other	Jacoby Creek School District	GO Bond	\$2,700,000	K-12 School Facilities	K	58.15	41.85	Pass	55%
San Diego	San Diego/ Inland Empire	Cajon Valley Union School District	GO Bond	\$20,000,000	K-12 School Facilities	EE	57.16	42.84	Pass	55%
Yuba	Central Valley	Plumas Lake Elementary School District	GO Bond	\$20,000,000	K-12 School Facilities	D	66.16	33.84	Fail	Two-thirds
Los Angeles	Los Angeles	El Rancho Unified School District	GO Bond	\$200,000,000	K-12 School Facilities	ER	69.09	30.91	Pass	55%
Kern/ San Bernardino	Multiple	Muroc Joint Unified School District	GO Bond	\$21,000,000	K-12 School Facilities	M	78.61	21.39	Pass	55%
Riverside	San Diego/ Inland Empire	Palm Springs Unified School District	GO Bond	\$216,460,000	K-12 School Facilities	I	75.47	24.53	Pass	55%
Contra Costa	Bay Area	John Swett Unified School District	GO Bond	\$22,000,000	K-12 School Facilities	Q	65.86	34.14	Pass	55%
San Diego	San Diego/ Inland Empire	Cardiff Elementary School District	GO Bond	\$22,000,000	K-12 School Facilities	GG	65.94	34.06	Pass	55%
Imperial	San Diego/ Inland Empire	El Centro School District	GO Bond	\$22,100,000	K-12 School Facilities	L	74.83	25.17	Pass	55%
Marin	Bay Area	Novato Unified School District	GO Bond	\$222,000,000	K-12 School Facilities	G	57.98	42.02	Pass	55%
Fresno	Central Valley	Fresno Unified School District	GO Bond	\$225,000,000	K-12 School Facilities	X	66.80	33.20	Pass	55%
Kern	Central Valley	Fruitvale School District	GO Bond	\$23,000,000	K-12 School Facilities	0	64.97	35.03	Pass	55%

TABLE D
SUMMARY OF LOCAL GOVERNMENT BOND AND TAX MEASURES BY TYPE OF TAX, GENERAL ELECTION, NOVEMBER 8, 2016

County	Region	Agency	Type of Tax/Debt	Amount of Bond/Tax	Purpose	Measure	% Yes	% No	Result	Threshold
Ventura	Los Angeles	Simi Valley Unified School District	GO Bond	\$239,000,000	K-12 School Facilities	Х	65.42	34.58	Pass	55%
Kings	Central Valley	Hanford Elementary School District	GO Bond	\$24,000,000	K-12 School Facilities	U	69.15	30.85	Pass	55%
Kings	Central Valley	Lemoore Union High School District	GO Bond	\$24,000,000	K-12 School Facilities	L	65.54	34.46	Pass	55%
Los Angeles	Los Angeles	East Whittier City School District	GO Bond	\$24,000,000	K-12 School Facilities	Z	73.44	26.56	Pass	55%
Mariposa	Other	Mariposa County Unified School District	GO Bond	\$24,000,000	K-12 School Facilities	L	70.58	29.42	Pass	Two-thirds
Riverside	San Diego/ Inland Empire	Banning Unified School District	GO Bond	\$25,500,000	K-12 School Facilities	М	66.22	33.78	Pass	55%
Alameda	Bay Area	Hayward Area Recreation & Park District	GO Bond	\$250,000,000	Park Maintenance	F1	78.88	21.12	Pass	Two-thirds
Shasta/Tehama	Central Valley	Red Bluff Joint Union High School District	GO Bond	\$26,000,000	K-12 School Facilities	J	56.51	43.49	Pass	55%
Los Angeles	Los Angeles	Beverly Hills Unified School District	GO Bond	\$260,000,000	K-12 School Facilities	Υ	64.02	35.98	Pass	55%
San Francisco	Bay Area	San Francisco	GO Bond	\$260,700,000	Affordable Housing	Prop C	76.01	23.99	Pass	Two-thirds
Fresno	Central Valley	Kerman Unified School District	GO Bond	\$27,000,000	K-12 School Facilities	К	76.92	23.08	Pass	55%
Los Angeles	Los Angeles	Lawndale Elementary School District	GO Bond	\$27,000,000	K-12 School Facilities	L	73.54	26.46	Pass	55%
Alameda	Bay Area	Pleasanton Unified School District	GO Bond	\$270,000,000	K-12 School Facilities	I1	69.10	30.90	Pass	55%

TABLE D
SUMMARY OF LOCAL GOVERNMENT BOND AND TAX MEASURES BY TYPE OF TAX, GENERAL ELECTION, NOVEMBER 8, 2016

County	Region	Agency	Type of Tax/Debt	Amount of Bond/Tax	Purpose	Measure	% Yes	% No	Result	Threshold
Santa Clara	Bay Area	Campbell Union High School District	GO Bond	\$275,000,000	K-12 School Facilities	AA	67.08	32.92	Pass	55%
Kern	Central Valley	Kern High School District	GO Bond	\$280,000,000	K-12 School Facilities	К	66.34	33.66	Pass	55%
San Joaquin	Central Valley	Lodi Unified School District	GO Bond	\$281,000,000	K-12 School Facilities	U	65.18	34.82	Pass	55%
Orange	Los Angeles	Orange Unified School District	GO Bond	\$288,000,000	K-12 School Facilities	S	62.47	37.53	Pass	55%
Los Angeles	Los Angeles	South Whittier School District	GO Bond	\$29,000,000	K-12 School Facilities	QS	82.66	17.34	Pass	55%
Lake	Other	Konocti Unified School District	GO Bond	\$29,600,000	K-12 School Facilities	Υ	69.15	30.85	Pass	55%
Monterey/ San Luis Obispo	Other	Shandon Joint Unified School District	GO Bond	\$3,150,000	K-12 School Facilities	К	73.04	26.96	Pass	55%
Stanislaus	Central Valley	Hughson Unified School District School Facilities Imp District No. 1	GO Bond	\$3,200,000	K-12 School Facilities	Q	60.14	39.86	Pass	55%
Los Angeles	Los Angeles	Los Angeles Community College District	GO Bond	\$3,300,000,000	Community College Facilities	СС	75.92	24.08	Pass	55%
Humboldt	Other	Arcata Elementary School District	GO Bond	\$3,400,000	K-12 School Facilities	1	74.78	25.22	Pass	55%
Alameda	Bay Area	Alameda County	GO Bond	\$3,500,000	Public Transit	RR	71.31	28.69	Pass	Two-thirds
Alameda/ Contra Costa/ San Francisco	Bay Area	San Francisco Bay Area Rapid Transit District	GO Bond	\$3,500,000,000	Public Transit	RR	70.53	29.47	Pass	Two-thirds
Contra Costa	Bay Area	El Cerrito	GO Bond	\$30,000,000	Library Improvements/Repairs	В	62.96	37.04	Fail	Two-thirds

TABLE D
SUMMARY OF LOCAL GOVERNMENT BOND AND TAX MEASURES BY TYPE OF TAX, GENERAL ELECTION, NOVEMBER 8, 2016

County	Region	Agency	Type of Tax/Debi	t Amount of Bond/Tax	Purpose	Measure	% Yes	% No	Result	Threshold
San Diego	San Diego/ Inland Empire	National School District	GO Bond	\$30,000,000	K-12 School Facilities	НН	83.15	16.85	Pass	55%
Solano	Bay Area	Dixon Unified School District	GO Bond	\$30,400,000	K-12 School Facilities	Q	60.22	39.78	Pass	55%
Fresno	Central Valley	Selma Unified School District	GO Bond	\$30,800,000	K-12 School Facilities	0	70.00	30.00	Pass	55%
Los Angeles	Los Angeles	Pomona Unified School District	GO Bond	\$300,000,000	K-12 School Facilities	Р	77.93	22.07	Pass	55%
Contra Costa	Bay Area	Oakley Union Elementary School District	GO Bond	\$31,000,000	K-12 School Facilities	W	64.76	35.24	Pass	55%
Orange	Los Angeles	Garden Grove Unified School District	GO Bond	\$311,000,000	K-12 School Facilities	Р	76.33	23.67	Pass	55%
Orange	Los Angeles	Anaheim Elementary School District	GO Bond	\$318,000,000	K-12 School Facilities	J	76.48	23.52	Pass	55%
Los Angeles	Los Angeles	Glendale Community College District	GO Bond	\$325,000,000	Community College Facilities	GC	73.74	26.26	Pass	55%
Contra Costa	Bay Area	Moraga School District	GO Bond	\$33,000,000	K-12 School Facilities	V	72.70	27.30	Pass	55%
Kern	Central Valley	Standard School District	GO Bond	\$33,000,000	K-12 School Facilities	S	67.26	32.74	Pass	55%
Kings/Tulare	Central Valley	Hanford Joint Union High School District	GO Bond	\$33,000,000	K-12 School Facilities	W	63.83	36.17	Pass	55%
San Mateo	Bay Area	Pacifica	GO Bond	\$33,500,000	Library Construction	N	54.58	45.42	Fail	Two-thirds
Butte/Glenn/ Lake/Placer/ Sutter/Yolo/ Yuba	Multiple	Yuba Community College District	GO Bond	\$33,565,000	Community College Facilities	Q	60.23	39.77	Pass	55%

TABLE D
SUMMARY OF LOCAL GOVERNMENT BOND AND TAX MEASURES BY TYPE OF TAX, GENERAL ELECTION, NOVEMBER 8, 2016

County	Region	Agency	Type of Tax/Debt	Amount of Bond/Tax	Purpose	Measure	% Yes	% No	Result	Threshold
Los Angeles	Los Angeles	Santa Monica Community College District	GO Bond	\$345,000,000	Community College Facilities	V	63.90	36.10	Pass	55%
San Diego	San Diego/ Inland Empire	Grossmont- Cuyamaca Community College District	GO Bond	\$348,000,000	Community College Facilities	X	53.80	46.20	Fail	55%
Ventura	Los Angeles	Fillmore Unified School District	GO Bond	\$35,000,000	K-12 School Facilities	V	72.88	27.12	Pass	55%
Los Angeles/ Kern	Multiple	Antelope Valley Community College District	GO Bond	\$350,000,000	Community College Facilities	AV	70.17	29.83	Pass	55%
Sacramento/ San Joaquin	Central Valley	Galt Joint Union High School District	GO Bond	\$36,000,000	K-12 School Facilities	E	64.02	35.98	Pass	55%
San Benito	Other	Hollister School District	GO Bond	\$36,000,000	K-12 School Facilities	V	65.02	34.98	Pass	55%
Fresno/ Monterey/ San Benito	Multiple	Coalinga-Huron Joint Unified School District	GO Bond	\$39,000,000	K-12 School Facilities	R	64.97	35.03	Pass	55%
Los Angeles	Los Angeles	Manhattan Beach Unified School District	GO Bond	\$39,000,000	K-12 School Facilities	EE	67.38	32.62	Pass	55%
San Bernardino	San Diego/ Inland Empire	Barstow Unified School District	GO Bond	\$39,000,000	K-12 School Facilities	F	67.54	32.46	Pass	55%
Riverside	San Diego/ Inland Empire	Riverside Unified School District	GO Bond	\$392,000,000	K-12 School Facilities	0	70.44	29.56	Pass	55%
Fresno	Central Valley	Selma	GO Bond	\$4,000,000	Update 911 Police Dispatch	Р	66.70	33.30	Pass	Two-thirds
Humboldt	Other	South Bay Union School District	GO Bond	\$4,000,000	K-12 School Facilities	N	57.26	42.74	Pass	55%
Lake	Other	Lucerne Elementary School District	GO Bond	\$4,000,000	K-12 School Facilities	AV	71.16	28.84	Pass	55%

TABLE D
SUMMARY OF LOCAL GOVERNMENT BOND AND TAX MEASURES BY TYPE OF TAX, GENERAL ELECTION, NOVEMBER 8, 2016

County	Region	Agency	Type of Tax/Debt	t Amount of Bond/Tax	Purpose	Measure	% Yes	% No	Result	Threshold
Shasta	Central Valley	Cottonwood Fire Protection District	GO Bond	\$4,000,000	Fire Protection	С	68.31	31.69	Pass	Two-thirds
Humboldt	Other	Ferndale Unified School District	GO Bond	\$4,800,000	K-12 School Facilities	L	46.21	53.79	Fail	55%
Imperial	San Diego/ Inland Empire	Imperial Unified School District	GO Bond	\$40,000,000	K-12 School Facilities	0	71.69	28.31	Pass	55%
Los Angeles	Los Angeles	Garvey School District	GO Bond	\$40,000,000	K-12 School Facilities	GA	79.96	20.04	Pass	55%
Contra Costa	Bay Area	John Swett Unified School District	GO Bond	\$40,200,000	K-12 School Facilities	Р	62.13	37.87	Pass	55%
Merced/ Stanislaus	Central Valley	Turlock Unified School District	GO Bond	\$40,800,000	K-12 School Facilities	N	69.22	30.78	Pass	55%
San Diego	San Diego/ Inland Empire	Southwestern Community College District	GO Bond	\$400,000,000	Community College Facilities	Z	70.46	29.54	Pass	55%
Fresno	Central Valley	Fowler Unified School District	GO Bond	\$42,000,000	K-12 School Facilities	J	78.18	21.82	Pass	55%
Santa Cruz	Other	Soquel Union Elementary School District	GO Bond	\$42,000,000	K-12 School Facilities	С	71.56	28.44	Pass	55%
Riverside	San Diego/ Inland Empire	San Jacinto Unified School District	GO Bond	\$44,900,000	K-12 School Facilities	Υ	72.92	27.08	Pass	55%
Imperial	San Diego/ Inland Empire	Calexico Unified School District	GO Bond	\$45,000,000	K-12 School Facilities	V	73.30	26.70	Pass	55%
San Diego	San Diego/ Inland Empire	Fallbrook Union High School District	GO Bond	\$45,000,000	K-12 School Facilities	AA	64.73	35.27	Pass	55%
San Diego	San Diego/ Inland Empire	MiraCosta Community College District	GO Bond	\$455,000,000	Community College Facilities	MM	62.39	37.61	Pass	55%

TABLE D
SUMMARY OF LOCAL GOVERNMENT BOND AND TAX MEASURES BY TYPE OF TAX, GENERAL ELECTION, NOVEMBER 8, 2016

County	Region	Agency	Type of Tax/Debt	Amount of Bond/Tax	Purpose	Measure	% Yes	% No	Result	Threshold
Nevada	Other	Nevada Joint Union High School District	GO Bond	\$47,000,000	K-12 School Facilities	В	56.04	43.96	Pass	55%
Sacramento	Central Valley	Elk Grove Unified School District	GO Bond	\$476,000,000	K-12 School Facilities	М	65.17	34.83	Pass	55%
Merced/ Stanislaus	Central Valley	Turlock Unified School District	GO Bond	\$48,000,000	K-12 School Facilities	0	67.78	32.22	Pass	55%
Orange	Los Angeles	Centralia Elementary School District	GO Bond	\$49,000,000	K-12 School Facilities	N	71.73	28.27	Pass	55%
Santa Barbara	Other	Guadalupe Union School District	GO Bond	\$5,650,000	K-12 School Facilities	N2016	78.95	21.05	Pass	55%
Santa Barbara	Other	Guadalupe Union School District	GO Bond	\$5,800,000	K-12 School Facilities	M2016	80.54	19.46	Pass	55%
Monterey/ San Luis Obispo	Other	San Miguel Joint Union School District	GO Bond	\$5,900,000	K-12 School Facilities	D	62.34	37.66	Pass	55%
Plumas	Other	Plumas Unified School District	GO Bond	\$50,000,000	K-12 School Facilities	В	57.08	42.92	Pass	55%
Kern/ San Bernardino/ Tulare	Multiple	Kern Community College District	GO Bond	\$502,821,000	Community College Facilities	J	65.15	34.85	Pass	55%
Santa Clara	Bay Area	East Side Union High School District	GO Bond	\$510,000,000	K-12 School Facilities	Z	72.39	27.61	Pass	55%
San Mateo	Bay Area	Burlingame School District	GO Bond	\$56,000,000	K-12 School Facilities	М	74.45	25.55	Pass	55%
Shasta	Central Valley	Shasta Union High School District	GO Bond	\$56,900,000	K-12 School Facilities	I	55.37	44.63	Pass	55%
Los Angeles	Los Angeles	Mountain View School District	GO Bond	\$57,000,000	K-12 School Facilities	SS	86.51	13.49	Pass	55%

TABLE D
SUMMARY OF LOCAL GOVERNMENT BOND AND TAX MEASURES BY TYPE OF TAX, GENERAL ELECTION, NOVEMBER 8, 2016

County	Region	Agency	Type of Tax/Debt	Amount of Bond/Tax	Purpose	Measure	% Yes	% No	Result	Threshold
Imperial/ Riverside	San Diego/ Inland Empire	Desert Community College District	GO Bond	\$577,860,000	Community College Facilities	CC	72.66	27.34	Pass	55%
Los Angeles	Los Angeles	Claremont Unified School District	GO Bond	\$58,000,000	K-12 School Facilities	G	67.36	32.64	Pass	55%
San Bernardino	San Diego/ Inland Empire	Alta Loma School District	GO Bond	\$58,000,000	K-12 School Facilities	Н	55.03	44.97	Pass	55%
San Diego	San Diego/ Inland Empire	Bonsall Unified School District	GO Bond	\$58,000,000	K-12 School Facilities	DD	50.63	49.37	Fail	55%
Santa Barbara	Other	Santa Barbara Unified School District Elementary Schools Facilities Improvement District 1	GO Bond	\$58,000,000	K-12 School Facilities	J2016	71.34	28.66	Pass	55%
Alameda	Bay Area	Alameda County	GO Bond	\$580,000,000	Affordable Housing	A1	73.30	29.61	Pass	Two-thirds
Fresno	Central Valley	Caruthers Unified School District	GO Bond	\$6,000,000	K-12 School Facilities	V	70.02	29.98	Pass	55%
Imperial	San Diego/ Inland Empire	Meadows Union Elementary School District	GO Bond	\$6,000,000	K-12 School Facilities	R	84.43	15.57	Pass	Two-thirds
Imperial	San Diego/ Inland Empire	Seeley Elementary School District	GO Bond	\$6,000,000	K-12 School Facilities	S	85.06	14.94	Pass	Two-thirds
Kings	Central Valley	Armona Union Elementary School District	GO Bond	\$6,500,000	K-12 School Facilities	V	71.52	28.48	Pass	55%
Tulare	Central Valley	Burton School District	GO Bond	\$6,500,000	K-12 School Facilities	L	57.25	42.75	Pass	55%
Tulare	Central Valley	Earlimart Elementary School District	GO Bond	\$6,700,000	K-12 School Facilities	М	84.28	15.72	Pass	55%

TABLE D
SUMMARY OF LOCAL GOVERNMENT BOND AND TAX MEASURES BY TYPE OF TAX, GENERAL ELECTION, NOVEMBER 8, 2016

County	Region	Agency	Type of Tax/Deb	t Amount of Bond/Tax	Purpose	Measure	% Yes	% No	Result	Threshold
Monterey	Other	San Ardo Union Elementary School District	GO Bond	\$6,800,000	K-12 School Facilities	N	74.00	26.00	Pass	55%
Fresno	Central Valley	Sanger Unified School District	GO Bond	\$60,000,000	K-12 School Facilities	Α	73.61	26.39	Pass	55%
San Benito/ Santa Clara	Multiple	San Benito High School District	GO Bond	\$60,000,000	K-12 School Facilities	U	63.85	36.15	Pass	55%
Santa Barbara	Other	Orcutt Union Elementary School District	GO Bond	\$60,000,000	K-12 School Facilities	G2016	57.76	42.24	Pass	55%
Ventura	Los Angeles	Oak Park Unified School District	GO Bond	\$60,000,000	K-12 School Facilities	S	63.51	36.49	Pass	55%
Alameda	Bay Area	Oakland	GO Bond	\$600,000,000	Street/Sidewalks Repairs/ Affordable Housing/ Recreation Centers/ Playgrounds/Library Improvements	KK	82.11	17.89	Pass	Two-thirds
Sonoma	Bay Area	Windsor Unified School District	GO Bond	\$62,000,000	K-12 School Facilities	F	61.96	38.04	Pass	55%
Orange	Los Angeles	Fountain Valley School District	GO Bond	\$63,000,000	K-12 School Facilities	0	64.23	35.77	Pass	55%
Los Angeles	Los Angeles	Lynwood Unified School District	GO Bond	\$65,000,000	K-12 School Facilities	N	79.65	20.35	Pass	55%
Santa Barbara	Other	Lompoc Unified School District	GO Bond	\$65,000,000	K-12 School Facilities	L2016	58.53	41.47	Pass	55%
Alameda	Bay Area	Piedmont Unified School District	GO Bond	\$66,000,000	K-12 School Facilities	H1	73.21	26.79	Pass	55%
Sonoma	Bay Area	Healdsburg Unified School District	GO Bond	\$67,000,000	K-12 School Facilities	D	66.15	33.85	Pass	55%

TABLE D
SUMMARY OF LOCAL GOVERNMENT BOND AND TAX MEASURES BY TYPE OF TAX, GENERAL ELECTION, NOVEMBER 8, 2016

County	Region	Agency	Type of Tax/Debt	Amount of Bond/Tax	Purpose	Measure	% Yes	% No	Result	Threshold
Santa Cruz	Other	Santa Cruz City Elementary School District	GO Bond	\$68,000,000	K-12 School Facilities	В	79.50	20.50	Pass	55%
Kern	Central Valley	Lost Hills Union School District	GO Bond	\$7,000,000	K-12 School Facilities	r	62.28	37.72	Pass	55%
Kings	Central Valley	Pioneer Union Elementary School District	GO Bond	\$7,000,000	K-12 School Facilities	Υ	56.16	43.84	Pass	55%
San Mateo	Bay Area	Bayshore Elementary School District	GO Bond	\$7,000,000	K-12 School Facilities	S	81.72	18.28	Pass	55%
Sonoma	Bay Area	Guerneville School District	GO Bond	\$7,000,000	K-12 School Facilities	G	71.63	28.37	Pass	55%
Kern	Central Valley	General Shafter School District	GO Bond	\$7,500,000	K-12 School Facilities	Р	61.25	38.75	Pass	55%
Los Angeles	Los Angeles	East Whittier City School District	GO Bond	\$70,000,000	K-12 School Facilities	R	73.78	26.22	Pass	55%
Monterey	Other	Alisal Union School District	GO Bond	\$70,000,000	K-12 School Facilities	М	73.22	26.78	Pass	55%
Santa Clara	Bay Area	Campbell Union School District	GO Bond	\$72,000,000	K-12 School Facilities	CC	68.63	31.37	Pass	55%
San Francisco	Bay Area	San Francisco Unified School District	GO Bond	\$744,250,000	K-12 School Facilities	Α	79.12	20.88	Pass	55%
Santa Clara	Bay Area	San Jose-Evergreen Community College District	GO Bond	\$748,000,000	Community College Facilities	X	64.82	35.18	Pass	55%
Sacramento	Central Valley	San Juan Unified School District	GO Bond	\$750,000,000	K-12 School Facilities	Р	69.45	30.55	Pass	55%
San Bernardino	San Diego/ Inland Empire	Chino Valley Unified School District	GO Bond	\$750,000,000	K-12 School Facilities	G	55.99	44.01	Pass	55%

TABLE D
SUMMARY OF LOCAL GOVERNMENT BOND AND TAX MEASURES BY TYPE OF TAX, GENERAL ELECTION, NOVEMBER 8, 2016

County	Region	Agency	Type of Tax/Debt	Amount of Bond/Tax	Purpose	Measure	% Yes	% No	Result	Threshold
Orange	Los Angeles	Westminster School District	GO Bond	\$76,000,000	K-12 School Facilities	Т	70.11	29.89	Pass	55%
Imperial	San Diego/ Inland Empire	San Pasqual Valley Unified School District	GO Bond	\$8,000,000	K-12 School Facilities	Т	72.33	27.67	Pass	Two-thirds
Tehama	Central Valley	Corning Union High School District	GO Bond	\$8,300,000	K-12 School Facilities	K	64.01	35.99	Pass	55%
Shasta	Central Valley	Cascade Union Elementary School District	GO Bond	\$8,900,000	K-12 School Facilities	G	64.69	35.31	Pass	55%
Los Angeles	Los Angeles	Palmdale School District	GO Bond	\$80,000,000	K-12 School Facilities	PSD	78.76	21.24	Pass	55%
Sonoma	Bay Area	Cotati-Rohnert Park Unified School District	GO Bond	\$80,000,000	K-12 School Facilities	С	64.44	35.56	Pass	55%
Fresno	Central Valley	Central Unified School District	GO Bond	\$87,300,000	K-12 School Facilities	С	71.32	29.68	Pass	55%
Orange	Los Angeles	Capistrano Unified School District	GO Bond	\$889,000,000	K-12 School Facilities	М	45.47	54.53	Fail	55%
San Luis Obispo	Other	Paso Robles Joint Unified School District	GO Bond	\$95,000,000	K-12 School Facilities	М	57.57	42.43	Pass	55%
Santa Clara	Bay Area	Santa Clara County	GO Bond	\$950,000,000	Affordable Housing	Α	67.88	32.12	Pass	Two-thirds
Placer/ Sacramento	Central Valley	Roseville Joint Union High School District	GO Bond	\$96,000,000	K-12 School Facilities	D	61.72	38.28	Pass	55%
Los Angeles	Los Angeles	South Pasadena Unified School District	GO Bond	\$98,000,000	K-12 School Facilities	SP	75.74	24.26	Pass	55%
Placer	Central Valley	Placer Union High School District	GO Bond	\$98,000,000	K-12 School Facilities	L	53.33	46.67	Fail	55%

TABLE D
SUMMARY OF LOCAL GOVERNMENT BOND AND TAX MEASURES BY TYPE OF TAX, GENERAL ELECTION, NOVEMBER 8, 2016

County	Region	Agency	Type of Tax/Debt	Amount of Bond/Tax	Purpose	Measure	% Yes	% No	Result	Threshold
Placer	Central Valley	Colfax	Special Tax	Marijuana Tax: Repeal the ban on medical marijuana dispensaries, establish a 15% tax on marijuana/marijuana products for reducing sewer charges.	Sewer Services	Н	63.85	36.15	Fail	Two-thirds
Alameda	Bay Area	Oakland Unified School District	Special Tax	Parcel Tax: \$120 per parcel for 12 years.	K-12 School Facilities	G1	82.24	17.76	Pass	Two-thirds
San Mateo	Bay Area	Daly City	Special Tax	Parcel Tax: Adopt tax for 5 years of \$162/parcel for police and fire departments.	Fire/Police Personnel and Operations	V	46.92	53.08	Fail	Two-thirds
San Bernardino	San Diego/ Inland Empire	Apple Valley Fire Protection District	Special Tax	Parcel Tax: Continue and increase tax for 20 years of \$126.90/residential unit and varying rates for vacant and commercial properties.	Fire Protection/Emergency Medical Services	Α	77.45	22.55	Pass	Two-thirds
Trinity	Other	Mountain Communities Health Care District	Special Tax	Parcel Tax: Continue expiring tax for 5 years at a reduced rate of \$30/undeveloped parcel and \$144/dwelling unit.	Hospital	G	69.03	30.97	Pass	Two-thirds
Alameda	Bay Area	Alameda Unified School District	Special Tax	Parcel Tax: Continue the district's parcel tax at 32 cents/building sq. ft. (NTE \$7,999 per parcel).	K-12 School Facilities	B1	74.25	25.75	Pass	Two-thirds
Alameda	Bay Area	Albany	Special Tax	Parcel Tax: Establish an annual \$38.65/parcel tax for 10 years to fund sidewalk maintenance.	Sidewalk Maintenance	P1	78.60	21.40	Pass	Two-thirds
Contra Costa	Bay Area	Pittsburg Unified School District	Special Tax	Parcel Tax: Establish annual parcel tax of \$91/parcel, adjusted for inflation, for 7 years to fund art, music, athletics, and attract teachers and staff.	K-12 School Facilities	S	67.97	32.03	Pass	Two-thirds
Alameda	Bay Area	Union City	Special Tax	Parcel Tax: Extend an existing parcel tax of \$123 per residential parcel for four years without increasing taxes.	Public Safety	QQ	78.16	21.84	Pass	Two-thirds
Butte	Central Valley	Biggs	Special Tax	Parcel Tax: Extend existing special parcel tax of \$70/residential unit for 10 years for Orchard Hospital.	Hospital	M2	40.73	59.27	Fail	Two-thirds
Butte	Central Valley	Butte County	Special Tax	Parcel Tax: Extend existing special parcel tax of \$70/residential unit for 10 years for Orchard Hospital.	Hospital	M1	50.45	49.55	Fail	Two-thirds

TABLE D
SUMMARY OF LOCAL GOVERNMENT BOND AND TAX MEASURES BY TYPE OF TAX, GENERAL ELECTION, NOVEMBER 8, 2016

County	Region	Agency	Type of Tax/Debt	Amount of Bond/Tax	Purpose	Measure	% Yes	% No	Result	Threshold
Butte	Central Valley	Gridley	Special Tax	Parcel Tax: Extend existing special parcel tax of \$70/residential unit for 10 years for Orchard Hospital.	Hospital	М3	52.15	47.85	Fail	Two-thirds
Contra Costa	Bay Area	West Contra Costa Unified School District	Special Tax	Parcel Tax: Extend the district's parcel tax at 7.2 cents per sq. ft. for 8 additional years to provide funding for schools.	K-12 School Facilities	Т	76.33	23.67	Pass	Two-thirds
Alameda/ Contra Costa	Bay Area	Alameda-Contra Costa Transit District	Special Tax	Parcel Tax: Extend the district's parcel tax of \$96 per parcel for 20 years.	Public Transit	C1	82.11	17.89	Pass	Two-thirds
Sacramento	Central Valley	Arden Manor Recreation and Park District	Special Tax	Parcel Tax: Implement tax for 20 years of \$75/single-family residential unit and varying rates for other parcel types.	Parks and Open Space	Q	65.71	34.29	Fail	Two-thirds
Sacramento	Central Valley	Sacramento City Unified School District	Special Tax	Parcel Tax: Implement tax for 6 years of \$75/parcel for tutoring and training for teachers.	K-12 School Facilities	G	66.17	33.83	Fail	Two-thirds
Sacramento	Central Valley	Cordova Recreation and Park CFD No. 2016-1	Special Tax	Parcel Tax: Implement tax of \$48.64/single-family residential unit and other rates varying according to parcel type.	Parks and Open Space	J	71.23	28.77	Pass	Two-thirds
Los Angeles	Los Angeles	Culver City	Special Tax	Parcel Tax: Impose a \$99/single-family parcel, \$69/unit on multi-family properties, and \$1,096/acre of land on non-residential properties for water systems.	Water Systems	CW	74.14	25.86	Pass	Two-thirds
Los Angeles	Los Angeles	Mountains Recreation and Conservation Authority Area 2	Special Tax	Parcel Tax: Impose annual parcel tax of \$15/parcel primarily for the maintenance of natural areas.	Parks and Open Space	FF	76.99	23.01	Pass	Two-thirds
Los Angeles	Los Angeles	Mountains Recreation and Conservation Authority Area 1	Special Tax	Parcel Tax: Impose annual parcel tax of \$35/parcel primarily for the maintenance of natural areas.	Parks and Open Space	GG	83.68	16.32	Pass	Two-thirds
Calaveras	Other	Calaveras Consolidated Fire Protection District	Special Tax	Parcel Tax: Impose parcel tax of \$96/residential unit for fire protection and emergency services.	Fire Protection/Emergency Services	В	45.03	54.97	Fail	Two-thirds

TABLE D
SUMMARY OF LOCAL GOVERNMENT BOND AND TAX MEASURES BY TYPE OF TAX, GENERAL ELECTION, NOVEMBER 8, 2016

County	Region	Agency	Type of Tax/Debt	: Amount of Bond/Tax	Purpose	Measure	% Yes	% No	Result	Threshold
Monterey/ San Benito/ Santa Cruz	Other	Aromas Tri-County Fire Protection District	Special Tax	Parcel Tax: Impose tax at a rate of \$230/improved parcel to fund paramedic services.	Paramedic Services	S	47.93	52.07	Fail	Two-thirds
Santa Cruz	Other	Boulder Creek Fire Protection District	Special Tax	Parcel Tax: Impose tax for 30 years of \$35/parcel.	Fire Protection/Emergency Medical Services	N	83.84	16.16	Pass	Two-thirds
Riverside	San Diego/ Inland Empire	Idyllwild Fire Protection District	Special Tax	Parcel Tax: Impose tax of \$130/parcel with annual increases up to 3% for cost of living adjustments.	Fire Protection/Emergency Medical Services	W	56.74	43.26	Fail	Two-thirds
Monterey	Other	Monterey Peninsula Regional Park District	Special Tax	Parcel Tax: Impose tax of \$25.26/single-family residential unit, with varying rates for other parcel types, to fund parks and open space.	Parks and Open Space	E	71.88	28.12	Pass	Two-thirds
San Joaquin	Central Valley	Lockeford Recreation and Park Services District	Special Tax	Parcel Tax: Impose tax of \$30/residential property, commercial property, or unimproved land for recreation and park services.	Recreation and Park Services	Т	46.35	53.65	Fail	Two-thirds
Marin	Bay Area	Marin County Service Area 29	Special Tax	Parcel Tax: Increase existing parcel tax for 10 years from \$1,200 to \$1,500 per original lot for waterways maintenance and dredging.	Waterways Maintenance	0	89.36	10.64	Pass	Two-thirds
El Dorado	Central Valley	Hickok Road Community Services District	Special Tax	Parcel Tax: Increase parcel tax by \$100/parcel per year from \$200 to \$300 for maintaining, upgrading, and improving roads.	Street Construction/Improvements	М	42.11	57.89	Fail	Two-thirds
Calaveras	Other	Middle River Community Service District	Special Tax	Parcel Tax: Increase parcel tax on developed parcels \$100 - \$200/parcel per year, and increase the parcel tax on undeveloped parcels \$75 - \$100/parcel per year.	Street Construction/Improvements	E	51.02	48.98	Fail	Two-thirds
Siskiyou	Other	Lake Shastina Community Services District	Special Tax	Parcel Tax: Increase tax from \$65/parcel to \$110/parcel.	Public Safety	В	66.75	33.25	Pass	Two-thirds
San Bernardino	San Diego/ Inland Empire	Running Springs Water District	Special Tax	Parcel Tax: Increase tax on improved parcels from \$65 to \$146/unit beginning in 2017.	Public Safety	В	45.07	54.93	Fail	Two-thirds
El Dorado	Central Valley	Cameron Estates Community Services District	Special Tax	Parcel Tax: Increase the district's parcel tax by \$150/parcel per year totaling \$400 per year.	Street Construction/Improvements	K	59.09	40.91	Fail	Two-thirds

TABLE D
SUMMARY OF LOCAL GOVERNMENT BOND AND TAX MEASURES BY TYPE OF TAX, GENERAL ELECTION, NOVEMBER 8, 2016

County	Region	Agency	Type of Tax/Debt	Amount of Bond/Tax	Purpose	Measure	% Yes	% No	Result	Threshold
El Dorado	Central Valley	Marble Mountain Community Services District	Special Tax	Parcel Tax: Increase the district's parcel tax by \$300/parcel per year, from \$100 to \$400.	Road Improvements	N	65.45	34.55	Fail	Two-thirds
Santa Clara	Bay Area	San Jose Unified School District	Special Tax	Parcel Tax: Levy additional tax for 8 years of \$72/parcel for school funding.	K-12 School Facilities	Υ	67.12	32.88	Pass	Two-thirds
Marin	Bay Area	Mill Valley	Special Tax	Parcel Tax: Levy parcel tax at a rate of \$266/first residential unit and other rates for secondary residential units, commercial properties or other parcel types for street/road repairs and fire suppression activities.	Street/Road Repairs and Fire Suppression	Н	77.33	22.67	Pass	Two-thirds
Los Angeles	Los Angeles	Los Angeles County	Special Tax	Parcel Tax: Levy parcel tax at an annual rate of 1.5 cents/sq. ft. of improved property. This is a safe, clean neighborhood parks, open space, beaches, rivers protection, and water conservation measure.	Parks and Open Space	Α	74.90	25.10	Pass	Two-thirds
Marin	Bay Area	Kentfield School District	Special Tax	Parcel Tax: Levy parcel tax for 10 years of \$1,600/parcel for education.	K-12 School Facilities	В	57.17	42.83	Fail	Two-thirds
Marin	Bay Area	Muir Beach Community Services District	Special Tax	Parcel Tax: Levy parcel tax for 10 years at a rate of \$213/parcel for fire protection services.	Public Safety	L	81.59	18.41	Pass	Two-thirds
Marin	Bay Area	Mill Valley School District	Special Tax	Parcel Tax: Levy parcel tax for 12 years of \$980/parcel including a 5% annual increase for education.	K-12 School Facilities	E	66.79	33.21	Pass	Two-thirds
Fresno	Central Valley	Parlier	Special Tax	Parcel Tax: Levy parcel tax for 5 years at an annual rate of \$120/parcel for single-family residences and varying rates for other parcel types for police services.	Public Safety	Q	66.99	33.01	Pass	Two-thirds
Humboldt	Other	Arcata Elementary School District	Special Tax	Parcel Tax: Levy parcel tax for 8 years at an annual rate of \$59/parcel for education funding.	K-12 School Facilities	Н	79.69	20.31	Pass	Two-thirds
Marin	Bay Area	Marin County Service Area 17-1	Special Tax	Parcel Tax: Levy parcel tax from \$260 to \$360 per parcel for sheriff deputy patrol services.	Public Safety	М	67.26	32.74	Pass	Two-thirds

TABLE D
SUMMARY OF LOCAL GOVERNMENT BOND AND TAX MEASURES BY TYPE OF TAX, GENERAL ELECTION, NOVEMBER 8, 2016

County	Region	Agency	Type of Tax/Debt	Amount of Bond/Tax	Purpose	Measure	% Yes	% No	Result	Threshold
Marin	Bay Area	Marin County Service Area 17-1	Special Tax	Parcel Tax: Levy parcel tax of \$100/parcel in FY 2016-17 and \$11/parcel thereafter for license plate readers.	License Plate Readers	N	71.43	28.57	Pass	Two-thirds
Los Angeles	Los Angeles	El Rancho Unified School District	Special Tax	Parcel Tax: Levy parcel tax of \$99/parcel for music education.	K-12 School Facilities	RR	65.85	34.15	Fail	Two-thirds
San Diego	San Diego/ Inland Empire	Rincon Ranch Community Services District	Special Tax	Parcel Tax: Levy tax \$5.20/acre plus \$150/parcel for road maintenance.	Street Construction/Improvements	KK	55.00	45.00	Fail	Two-thirds
Santa Clara	Bay Area	Oak Grove School District	Special Tax	Parcel Tax: Levy tax for 9 years of \$132/parcel for school funding.	K-12 School Facilities	EE	65.95	34.05	Fail	Two-thirds
Sonoma	Bay Area	Wilmar Union School District	Special Tax	Parcel Tax: Levy tax for 9 years of \$75/parcel.	K-12 School Facilities	1	65.72	34.28	Fail	Two-thirds
San Mateo	Bay Area	Jefferson Elementary School District	Special Tax	Parcel Tax: Levy tax of \$68/parcel for school funding.	K-12 School Facilities	Т	76.56	23.44	Pass	Two-thirds
Inyo	Other	Southern Inyo Fire Protection District	Special Tax	Parcel Tax: Levy tax ranging from \$3.70 to \$1,000 depending on the property, on taxable property to fund fire and medical services, with an annual cost of living increase.	Fire Protection/Medical Services	F	60.40	39.60	Fail	Two-thirds
Santa Clara	Bay Area	Sunnyvale School District	Special Tax	Parcel Tax: Renew existing tax for 7 years of \$59/parcel for school funding beginning 1/1/2018.	K-12 School Facilities	BB	74.40	25.60	Pass	Two-thirds
Santa Clara	Bay Area	Los Altos School District	Special Tax	Parcel Tax: Renew expiring tax for 8 years of \$223/parcel for school funding.	K-12 School Facilities	GG	70.94	29.16	Pass	Two-thirds
Santa Clara	Bay Area	Franklin-McKinley School District	Special Tax	Parcel Tax: Renew expiring tax for 9 years of \$72/parcel for school funding.	K-12 School Facilities	НН	80.35	19.65	Pass	Two-thirds
San Francisco	Bay Area	San Francisco Community College District	Special Tax	Parcel Tax: Renew tax for \$15 years of \$99/parcel.	Community College Facilities	Prop B	79.85	20.15	Pass	Two-thirds
Sonoma	Bay Area	Rincon Valley Union School District	Special Tax	Parcel Tax: Renew tax for 12 years at a rate of \$96/parcel with annual increases of \$3.	K-12 School Facilities	Н	70.86	29.14	Pass	Two-thirds

TABLE D
SUMMARY OF LOCAL GOVERNMENT BOND AND TAX MEASURES BY TYPE OF TAX, GENERAL ELECTION, NOVEMBER 8, 2016

County	Region	Agency	Type of Tax/Deb	t Amount of Bond/Tax	Purpose	Measure	% Yes	% No	Result	Threshold
San Mateo	Bay Area	Redwood City School District	Special Tax	Parcel Tax: Renew tax for 14 years of \$85/parcel.	K-12 School Facilities	U	79.81	20.19	Pass	Two-thirds
Ventura	Los Angeles	Ventura Unified School District	Special Tax	Parcel Tax: Renew tax for 4 years at a rate of \$59/parcel.	K-12 School Facilities	R	75.12	24.88	Pass	Two-thirds
Alameda	Bay Area	Berkeley Unified School District	Special Tax	Parcel Tax: Replace an expired parcel tax w/an annual tax of \$.37/sq. ft. for taxable buildings for eight years.	K-12 School Facilities	E1	88.86	11.14	Pass	Two-thirds
Contra Costa	Bay Area	Rodeo-Hercules Fire Protection District	Special Tax	Parcel Tax: Replace an expiring property assessment with an \$18 monthly parcel tax.	Fire Protection/Emergency Services	0	78.15	21.85	Pass	Two-thirds
Marin	Bay Area	Ross	Special Tax	Parcel Tax: Replace expiring public safety parcel tax of \$950/parcel with a tax of \$970/parcel for 8 years.	Public Safety	К	78.69	21.31	Pass	Two-thirds
Solano/Yolo	Multiple	Davis Joint Unified School District	Special Tax	Parcel Tax: Replace expiring tax for 8 years at a rate of \$620/parcel.	K-12 School Facilities	Н	71.90	28.10	Pass	Two-thirds
Santa Cruz	Other	Zayante Fire Protection District	Special Tax	Parcel Tax: Replace the district's \$35/parcel tax with \$68/parcel tax.	Fire Protection/Emergency Response	0	80.13	19.87	Pass	Two-thirds
San Diego	San Diego/ Inland Empire	San Diego County	Special Tax	Sales Tax: Adopt 0.5% tax for transportation repairs, public transit expansion, and open space preservation, increasing total tax rate to 8.5%.	Public Transit/Open Space	А	58.37	41.63	Fail	two-thirds
San Joaquin	Central Valley	/ Lodi	Special Tax	Sales Tax: Enact additional 0.125% sales tax for 15 years for park repairs and updates and riverbank erosion repairs.	Parks and Open Space	R	62.65	37.35	Fail	Two-thirds
San Joaquin	Central Valley	/ Lodi	Special Tax	Sales Tax: Enact additional 0.25% sales tax for 15 years for restoration of Fire Engine 1 and expand gang prevention programs.	Public Safety	S	66.61	33.39	Fail	Two-thirds
San Joaquin	Central Valley	Stockton	Special Tax	Sales Tax: Enact additional 0.25% tax for 16 years for library and recreation services.	Library/Recreation Services	М	76.00	24.00	Pass	Two-thirds
Marin	Bay Area	Marin County	Special Tax	Sales Tax: Enact additional 0.25% tax for 9 years for children's education and healthcare services.	K-12 Education and Health	Α	63.26	36.74	Fail	Two-thirds

TABLE D
SUMMARY OF LOCAL GOVERNMENT BOND AND TAX MEASURES BY TYPE OF TAX, GENERAL ELECTION, NOVEMBER 8, 2016

County	Region	Agency	Type of Tax/Deb	t Amount of Bond/Tax	Purpose	Measure	% Yes	% No	Result	Threshold
San Bernardino	San Diego/ Inland Empire	Yucca Valley	Special Tax	Sales Tax: Enact additional 0.5% sales tax for 10 years increasing total tax rate to 8.5% for sewer utility services.	Sewer Services	Z	81.24	18.76	Pass	Two-thirds
Sonoma	Bay Area	Sonoma County	Special Tax	Sales Tax: Establish 1/2 cent sales tax for 10 years for Sonoma County parks.	Parks and Open Space	J	65.12	34.88	Fail	Two-thirds
Placer	Central Valley	Placer County	Special Tax	Sales Tax: Establish additional 0.5% tax, limited to 30 years, for highway/road modifications/maintenance.	Street Construction/Improvements	M	63.80	36.20	Fail	Two-thirds
Humboldt	Other	Humboldt County	Special Tax	Sales Tax: Establish an additional half-cent sales tax for 20 years for transportation.	Public Transit	U	48.83	51.17	Fail	Two-thirds
Fresno	Central Valley	Sanger	Special Tax	Sales Tax: Extend the 0.75% public safety sales tax for 10 years to expire on 6/30/2028 instead of 6/30/2018.	Public Safety	S	76.22	23.78	Pass	Two-thirds
Mendocino	Other	Mendocino County	Special Tax	Sales Tax: Implement a temporary half-cent tax for mental health facilities.	Mental Health Facilities	AG	66.22	33.78	Fail	Two-thirds
Fresno	Central Valley	Kerman	Special Tax	Sales Tax: Implement addition 0.75% special sales tax for 15 years, increasing the rate to 8.975%.	Multiple Capital Improvements	M	63.29	36.71	Fail	Two-thirds
Merced	Central Valley	Merced County	Special Tax	Sales Tax: Implement an additional 0.5% tax for 30 years for transportation improvements.	Public Transit	V	71.25	28.75	Pass	Two-thirds
Napa	Bay Area	Napa County	Special Tax	Sales Tax: Impose 0.25% tax for watershed and natural area preservation, wildfire risk reduction, and park maintenance.	Parks and Open Space	Z	64.70	35.30	Fail	Two-thirds
Nevada	Other	Nevada City	Special Tax	Sales Tax: Impose 0.375% tax for police and fire safety services.	Public Safety	С	82.42	17.58	Pass	Two-thirds
San Luis Obispo	Other	San Luis Obispo County	Special Tax	Sales Tax: Impose a 0.5% tax for 9 years for transportation improvements.	Public Transit	J	66.31	33.69	Fail	Two-thirds
Monterey	Other	Monterey County Transportation Agency	Special Tax	Sales Tax: Impose additional 0.375% tax for 30 years for transportation infrastructure projects.	Public Transit	X	67.71	32.29	Pass	Two-thirds

TABLE D
SUMMARY OF LOCAL GOVERNMENT BOND AND TAX MEASURES BY TYPE OF TAX, GENERAL ELECTION, NOVEMBER 8, 2016

County	Region	Agency	Type of Tax/Deb	t Amount of Bond/Tax	Purpose	Measure	% Yes	% No	Result	Threshold
Stanislaus	Central Valley	Stanislaus County	Special Tax	Sales Tax: Impose additional 0.5% tax for 25 years for transportation improvements.	Public Transit	L	71.95	28.05	Pass	Two-thirds
Santa Clara	Bay Area	Santa Clara Valley Transportation Authority	Special Tax	Sales Tax: Impose additional 0.5% tax for 30 years for transportation infrastructure projects.	Public Transit	В	71.74	28.26	Pass	Two-thirds
Santa Cruz	Other	Santa Cruz County	Special Tax	Sales Tax: Impose additional 0.5% tax for 30 years for transportation infrastructure maintenance and improvements.	Public Transit	D	67.78	32.22	Pass	Two-thirds
Lake	Other	Clearlake	Special Tax	Sales Tax: Impose additional 1% tax to fund road maintenance and improvement.	Street Construction/Improvements	V	68.77	31.23	Pass	Two-thirds
Kings	Central Valley	Kings County	Special Tax	Sales Tax: Impose an additional 0.25% tax to fund public safety services.	Public Safety	K	64.97	35.03	Fail	Two-thirds
Los Angeles	Los Angeles	Los Angeles County	Special Tax	Sales Tax: Impose an additional 0.5% tax for transportation and indefinitely extend an existing 0.5% sales tax for transportation, originally set to expire in 2039.		M	71.15	28.85	Pass	Two-thirds
Contra Costa	Bay Area	Contra Costa County	Special Tax	Sales Tax: Increase sales tax by an additional 0.5% for 30 years.	Public Transit	Х	63.45	36.55	Fail	Two-thirds
El Dorado	Central Valley	Placerville	Special Tax	Sales Tax: Increase tax by 0.5% for 20 years.	Repair/Maintain Roads, Water, Sewer and Storm Drain Systems	L	75.70	24.30	Pass	Two-thirds
Contra Costa	Bay Area	Martinez	Special Tax	Sales Tax: Increase tax by an additional 0.5% for 15 years to fund road projects.	Street Construction/Improvements	D	71.96	28.04	Pass	Two-thirds
Sacramento	Central Valley	Sacramento County	Special Tax	Sales Tax: Increase tax by an additional 0.5% for transportation projects.	Public Transit	В	65.71	34.29	Fail	Two-thirds
Nevada	Other	Nevada County	Special Tax	Sales Tax: Increase tax from 0.125% to 0.25% for 15 years for library services.	Library Services	Α	70.77	29.23	Pass	Two-thirds
El Dorado	Central Valley	South Lake Tahoe	Special Tax	Sales Tax: Increase tax from 0.5% to 1% for purpose determined by companion advisory vote.	Other	U	42.96	57.04	Fail	Two-thirds

TABLE D
SUMMARY OF LOCAL GOVERNMENT BOND AND TAX MEASURES BY TYPE OF TAX, GENERAL ELECTION, NOVEMBER 8, 2016

County	Region	Agency	Type of Tax/Deb	t Amount of Bond/Tax	Purpose	Measure	% Yes	% No	Result	Threshold
El Dorado	Central Valley	South Lake Tahoe	Special Tax	Transient Occupancy Tax: Increase tax by 2% to 14% in the city's redevelopment area & 12% in other areas of the city.	Recreation/Sports Facilities	Р	68.70	31.30	Pass	Two-thirds
San Bernardino	San Diego/ Inland Empire	Colton	Special Tax	Transient Occupancy Tax: Increase tax from 10% to 12.5% for athletic/recreational fields and facilities.	Recreation/Sports Facilities	Т	43.56	56.44	Fail	Two-thirds
Riverside	San Diego/ Inland Empire	Indian Wells	Special Tax	Transient Occupancy Tax: Increase tax from 11.25% to 12.25% to fund the operations, maintenance, and improvement of the Indian Wells Golf Resort.	K-12 School Facilities	GG	58.82	41.18	Fail	Two-thirds
Sonoma	Bay Area	Healdsburg	Special Tax	Transient Occupancy Tax: Levy 2% tax which increases maximum tax rate from 12% to 14% for affordable housing services and programs.	Housing	S	68.42	31.58	Pass	Two-thirds
Santa Barbara	Other	Isla Vista Community Services District	Special Tax	Utility Users Tax: Impose 8% tax on utility services in the district for various purposes, provided voters approve Measure E2016, authorizing the formation of the district.	Parking District/Police Services/Community Facilities/Sidewalks/Abate Graffiti	F2016	61.22	38.78	Fail	Two-thirds
Stanislaus	Central Valley	Newman Community Facilities District No. 2016-1	Special Tax/GO Bond	Parcel Tax/GO Bond: Enact parcel tax for 30 years and issue a \$6,500,000 GO bond for a pool and recreational opportunities.	Recreation/Sports Facilities	М	61.09	38.91	Fail	Two-thirds

## Appendix E

SUMMARY OF LOCAL GOVERNMENT BOND AND TAX MEASURES BY PURPOSE




TABLE E
SUMMARY OF LOCAL GOVERNMENT BOND AND TAX MEASURES BY PURPOSE, GENERAL ELECTION, NOVEMBER 8, 2016

County	Region	Agency	Type of Tax/Deb	t Amount of Bond/Tax	Purpose	Measure	% Yes	% No	Result	Threshold
Alameda	Bay Area	Alameda County	GO Bond	\$580,000,000	Affordable Housing	A1	73.30	29.61	Pass	Two-thirds
Los Angeles	Los Angeles	Los Angeles	GO Bond	\$1,200,000,000	Affordable Housing	ННН	77.14	22.86	Pass	Two-thirds
San Francisco	Bay Area	San Francisco	GO Bond	\$260,700,000	Affordable Housing	Prop C	76.01	23.99	Pass	Two-thirds
Santa Clara	Bay Area	Santa Clara County	GO Bond	\$950,000,000	Affordable Housing	Α	67.88	32.12	Pass	Two-thirds
Butte/Glenn	Central Valley	Butte-Glenn Community College District	GO Bond	\$190,000,000	Community College Facilities	J	67.00	33.00	Pass	55%
Butte/Glenn/ Lake/Placer/ Sutter/Yolo/ Yuba	Multiple	Yuba Community College District	GO Bond	\$33,565,000	Community College Facilities	Q	60.23	39.77	Pass	55%
Humboldt/ Lassen/Modoc/ Shasta/Tehama/ Trinity	Multiple	Shasta-Tehama- Trinity Joint Community College District	GO Bond	\$139,000,000	Community College Facilities	J	56.27	43.73	Pass	55%
Imperial/ Riverside	San Diego/ Inland Empire	Desert Community College District	GO Bond	\$577,860,000	Community College Facilities	CC	72.66	27.34	Pass	55%
Kern/ San Bernardino/ Tulare	Multiple	Kern Community College District	GO Bond	\$502,821,000	Community College Facilities	J	65.15	34.85	Pass	55%
Los Angeles	Los Angeles	Glendale Community College District	GO Bond	\$325,000,000	Community College Facilities	GC	73.74	26.26	Pass	55%
Los Angeles	Los Angeles	Los Angeles Community College District	GO Bond	\$3,300,000,000	Community College Facilities	CC	75.92	24.08	Pass	55%
Los Angeles	Los Angeles	Santa Monica Community College District	GO Bond	\$345,000,000	Community College Facilities	V	63.90	36.10	Pass	55%

TABLE E
SUMMARY OF LOCAL GOVERNMENT BOND AND TAX MEASURES BY PURPOSE, GENERAL ELECTION, NOVEMBER 8, 2016

County	Region	Agency	Type of Tax/Debt	Amount of Bond/Tax	Purpose	Measure	% Yes	% No	Result	Threshold
Los Angeles/ Kern	Multiple	Antelope Valley Community College District	GO Bond	\$350,000,000	Community College Facilities	AV	70.17	29.83	Pass	55%
Monterey/ San Benito	Other	Hartnell Community College District	GO Bond	\$167,000,000	Community College Facilities	Т	68.74	31.26	Pass	55%
San Diego	San Diego/ Inland Empire	Grossmont- Cuyamaca Community College District	GO Bond	\$348,000,000	Community College Facilities	X	53.80	46.20	Fail	55%
San Diego	San Diego/ Inland Empire	MiraCosta Community College District	GO Bond	\$455,000,000	Community College Facilities	MM	62.39	37.61	Pass	55%
San Diego	San Diego/ Inland Empire	Southwestern Community College District	GO Bond	\$400,000,000	Community College Facilities	Z	70.46	29.54	Pass	55%
San Francisco	Bay Area	San Francisco Community College District	Special Tax	Parcel Tax: Renew tax for \$15 years of \$99/parcel.	Community College Facilities	Prop B	79.85	20.15	Pass	Two-thirds
Santa Clara	Bay Area	San Jose-Evergreen Community College District	GO Bond	\$748,000,000	Community College Facilities	X	64.82	35.18	Pass	55%
Shasta	Central Valley	Cottonwood Fire Protection District	GO Bond	\$4,000,000	Fire Protection	С	68.31	31.69	Pass	Two-thirds
Riverside	San Diego/ Inland Empire	Idyllwild Fire Protection District	Special Tax	Parcel Tax: Impose tax of \$130/parcel with annual increases up to 3% for cost of living adjustments.	Fire Protection/Emergency Medical Services	W	56.74	43.26	Fail	Two-thirds
San Bernardino	San Diego/ Inland Empire	Apple Valley Fire Protection District	Special Tax	Parcel Tax: Continue and increase tax for 20 years of \$126.90/residential unit and varying rates for vacant and commercial properties.	Fire Protection/Emergency Medical Services	Α	77.45	22.55	Pass	Two-thirds
Santa Cruz	Other	Boulder Creek Fire Protection District	Special Tax	Parcel Tax: Impose tax for 30 years of \$35/parcel.	Fire Protection/Emergency Medical Services	N	83.84	16.16	Pass	Two-thirds

TABLE E
SUMMARY OF LOCAL GOVERNMENT BOND AND TAX MEASURES BY PURPOSE, GENERAL ELECTION, NOVEMBER 8, 2016

County	Region	Agency	Type of Tax/Deb	t Amount of Bond/Tax	Purpose	Measure	% Yes	% No	Result	Threshold
Santa Cruz	Other	Zayante Fire Protection District	Special Tax	Parcel Tax: Replace the district's \$35/parcel tax with \$68/parcel tax.	Fire Protection/Emergency Response	0	80.13	19.87	Pass	Two-thirds
Calaveras	Other	Calaveras Consolidated Fire Protection District	Special Tax	Parcel Tax: Impose parcel tax of \$96/residential unit for fire protection and emergency services.	Fire Protection/Emergency Services	В	45.03	54.97	Fail	Two-thirds
Contra Costa	Bay Area	Rodeo-Hercules Fire Protection District	Special Tax	Parcel Tax: Replace an expiring property assessment with an \$18 monthly parcel tax.	Fire Protection/Emergency Services	0	78.15	21.85	Pass	Two-thirds
Inyo	Other	Southern Inyo Fire Protection District	Special Tax	Parcel Tax: Levy tax ranging from \$3.70 to \$1,000 depending on the property, on taxable property to fund fire and medical services, with an annual cost of living increase.	Fire Protection/Medical Services	F	60.40	39.60	Fail	Two-thirds
San Mateo	Bay Area	Daly City	Special Tax	Parcel Tax: Adopt tax for 5 years of \$162/parcel for police and fire departments.	Fire/Police Personnel and Operations	V	46.92	53.08	Fail	Two-thirds
Alameda	Bay Area	Alameda	General Tax	Utility Users Tax: Continue annual transfer of \$3,700,000 from Alameda Municipal Power to the city and to update the utility users tax to include modern technologies.	General Government	K1	72.92	27.08	Pass	Majority
Alameda	Bay Area	Albany	General Tax	Soda/Sugary Beverage Tax: Enact a permanent \$0.01/oz. tax on the distribution of sugar-sweetened beverages and the added-calorie sweeteners used to make them. Tax would be payable by the distributor, not the customer.	General Government	O1	71.66	28.34	Pass	Majority
Alameda	Bay Area	Berkeley	General Tax	Business License Tax: Increase gross receipts tax on owners of three or more residential rental units from 1.081% to 1.5%. This measure competes with Measure U1.	General Government	DD	29.05	70.95	Fail	Majority
Alameda	Bay Area	Berkeley	General Tax	Business Tax: Permanent increase gross receipts tax on owners of five or more residential rental units from 1.081% to 2.880%.	General Government	U1	74.93	25.07	Pass	Majority
Alameda	Bay Area	Hayward	General Tax	Marijuana Tax: Establish a general tax of no more than 15% of gross receipts for cannabis distribution and use.	General Government	EE	60.63	39.37	Pass	Majority

TABLE E
SUMMARY OF LOCAL GOVERNMENT BOND AND TAX MEASURES BY PURPOSE, GENERAL ELECTION, NOVEMBER 8, 2016

County	Region	Agency	Type of Tax/Debt	Amount of Bond/Tax	Purpose	Measure	% Yes	% No	Result	Threshold
Alameda	Bay Area	Newark	General Tax	Sales Tax: Establish a one half-cent sales tax to fund general city services.	General Government	GG	61.00	39.00	Pass	Majority
Alameda	Bay Area	Oakland	General Tax	Soda/Sugary Beverage Tax: Establish a \$.01/oz. tax on sugar sweetened beverages.	General Government	НН	61.35	38.65	Pass	Majority
Alameda	Bay Area	San Leandro	General Tax	Marijuana Tax: Establish a general tax up to 10% of gross receipts for cannabis distribution and use.	General Government	NN	75.23	24.77	Pass	Majority
Alameda	Bay Area	San Leandro	General Tax	Parking Lot and Business Tax: Establish 10% tax on gross receipts for parking lots and a business tax of \$100/1,000 sq. ft. of warehouse.	General Government	00	65.88	34.12	Pass	Majority
Alameda	Bay Area	San Leandro	General Tax	Transient Occupancy Tax: Increase tax from 10% to 14%.	General Government	PP	68.92	31.08	Pass	Majority
Butte	Central Valley	Oroville	General Tax	Sales Tax: Implement additional 1% sales tax, increasing the city sales tax rate to 8.5%.	General Government	R	43.40	56.60	Fail	Majority
Calaveras	Other	Calaveras County	General Tax	Marijuana Tax: Impose tax of \$2/sq. ft. (increasing to \$45/lb. of dried flower and \$10/lb. of dried trim at a later date) and of \$5/sq. ft. (increasing to \$70/lb. of dried flower and \$15/lb. of dried trim at a later date) on outdoor marijuana cultivators; and a 7% tax on gross proceeds of marijuana manufacturers and dispensaries.	General Government	С	67.14	32.86	Pass	Majority
Colusa	Central Valley	Colusa	General Tax	Sales Tax: Increase tax from 7.5% to 8.25% for 7 years.	General Government	Α	40.92	59.08	Fail	Majority
Contra Costa	Bay Area	Brentwood	General Tax	Utility Users Tax: Increase tax on telecommunications, electricity, gas, and cable television to 3% in 2017 and 6% in 2018.	General Government	Z	39.13	60.87	Fail	Majority
Contra Costa	Bay Area	Lafayette	General Tax	Sales Tax: Increase sales tax by an additional 1% for 29 years.	General Government	С	41.81	58.19	Fail	Majority
Contra Costa	Bay Area	Oakley	General Tax	Utility Users Tax: Establish a 3.5% tax on electricity, water, sewer, gas, and cabletelevision services for general city services.	General Government	E	32.95	67.05	Fail	Majority

TABLE E
SUMMARY OF LOCAL GOVERNMENT BOND AND TAX MEASURES BY PURPOSE, GENERAL ELECTION, NOVEMBER 8, 2016

County	Region	Agency	Type of Tax/Deb	t Amount of Bond/Tax	Purpose	Measure	% Yes	% No	Result	Threshold
Contra Costa	Bay Area	Pittsburg	General Tax	Marijuana Business Tax: Establish a 10% tax on the gross receipts of marijuana businesses for general city services.	General Government	J	68.27	31.73	Pass	Majority
Contra Costa	Bay Area	Pleasant Hill	General Tax	Sales Tax: Implement a 0.5% sales tax for 20 years for general city services.	General Government	K	67.09	32.91	Pass	Majority
Contra Costa	Bay Area	Richmond	General Tax	Real Estate Transfer Tax: Increase tax from 0.7% to 1% for property sold for less than \$400,000 and 1.5% for property sold for \$400,000 or more for general city services.	General Government	М	28.59	71.41	Fail	Majority
Del Norte	Other	Crescent City	General Tax	Utility Users Tax: Increase sewer rates for all customer classes by 5% per year for the next three fiscal years.	General Government	Q	42.97	57.03	Fail	Majority
Fresno	Central Valley	y Coalinga	General Tax	Marijuana Tax: Establish a general tax of 10% of gross receipts for cannabis distribution and use. This measure also will authorize one marijuana dispensary.	f General Government	G	53.75	46.25	Pass	Majority
Fresno	Central Valley	y Coalinga	General Tax	Marijuana Tax: Implement annual tax (for general fund) of \$25/sq. ft. for the first 3,000 sq. ft. and \$10/sq. ft. for the remaining space for commercial marijuana operations.	General Government	E	61.49	38.51	Pass	Majority
Fresno	Central Valley	y Firebaugh	General Tax	Utility Users Tax: Modify existing tax to add a 5% tax on wireless communication devices for general government purposes.	General Government	W	18.21	81.79	Fail	Majority
Humboldt	Other	Arcata	General Tax	Utility Users Tax: Continue 3% tax for 8 years for general city services.	General Government	F	51.73	48.27	Pass	Majority
Humboldt	Other	Fortuna	General Tax	Sales Tax: Establish a \$0.75 sales tax for 8 years for city services.	General Government	E	58.38	41.62	Pass	Majority
Humboldt	Other	Humboldt County	General Tax	Marijuana Tax: Establish a marijuana cultivation tax of \$1 to \$3 per sq. ft. for county services.	General Government	S	65.80	34.20	Pass	Majority
Humboldt	Other	Trinidad	General Tax	Sales Tax: Continue a \$0.75 sales tax for 4 years for city services starting on 4/1/2017.	General Government	G	62.63	37.37	Pass	Majority

TABLE E
SUMMARY OF LOCAL GOVERNMENT BOND AND TAX MEASURES BY PURPOSE, GENERAL ELECTION, NOVEMBER 8, 2016

County	Region	Agency	Type of Tax/Deb	t Amount of Bond/Tax	Purpose	Measure	% Yes	% No	Result	Threshold
Imperial	San Diego/ Inland Empire	El Centro	General Tax	Sales Tax: Establish an additional 0.5% sales tax for general city services.	General Government	Р	54.88	45.12	Pass	Majority
Imperial	San Diego/ Inland Empire	El Centro	General Tax	Transient Occupancy Tax: Increase tax from 10% to 13% for general city services.	General Government	Q	42.44	57.56	Fail	Majority
Inyo	Other	Inyo County	General Tax	Marijuana Tax: Impose tax of 5% of gross receipts on commercial marijuana businesses within the unincorporated areas of the county, with a minimum tax of \$1,250 per year for marijuana cultivators and the authority to increase the tax rate to as much as 12.5%.	General Government	I	64.41	35.59	Pass	Majority
Kern	Central Valley	California City	General Tax	Transient Occupancy Tax: Increase tax from 6% to 10% for general city services.	General Government	Т	39.13	60.87	Fail	Majority
Kern	Central Valley	Delano	General Tax	Sales Tax: Extend the 1% sales tax for an additional 10 years for general city services.	General Government	U	50.42	49.58	Pass	Majority
Kern	Central Valley	Ridgecrest	General Tax	Sales Tax: Enact a 1% sales tax for 8 years for general city services.	General Government	V	64.18	35.82	Pass	Majority
Kern	Central Valley	Wasco	General Tax	Sales Tax: Enact an additional 1% sales tax for general city services.	General Government	Х	65.18	34.82	Pass	Majority
Lake	Other	Lake County	General Tax	Marijuana Tax: Impose a marijuana cultivation tax of \$1/sq. ft. for outdoor, \$2/sq. ft. for mixed light, and \$3/sq. ft. for indoor for general county services.	General Government	С	62.70	37.30	Pass	Majority
Lake	Other	Lakeport	General Tax	Sales Tax: Impose additional 1% tax to fund general city services.	General Government	Z	61.95	38.05	Pass	Majority
Los Angeles	Los Angeles	Avalon	General Tax	Medical Marijuana Initiative: Permit medical marijuana sales/cultivation, require a \$10,000 license fee for marijuana businesses, and tax all medical marijuana sales at 12%.	General Government	X	36.67	63.33	Fail	Majority
Los Angeles	Los Angeles	Carson	General Tax	Marijuana Tax: Impose a marijuana cultivation tax of \$25/sq. ft. and 18% of gross proceeds on all business activities.	General Government	KK	64.38	35.62	Pass	Majority

TABLE E
SUMMARY OF LOCAL GOVERNMENT BOND AND TAX MEASURES BY PURPOSE, GENERAL ELECTION, NOVEMBER 8, 2016

County	Region	Agency	Type of Tax/Debt	Amount of Bond/Tax	Purpose	Measure	% Yes	% No	Result	Threshold
Los Angeles	Los Angeles	Downey	General Tax	Sales Tax: Increase tax by 0.5% for 20 years for general municipal services.	General Government	S	63.06	36.94	Pass	Majority
Los Angeles	Los Angeles	Long Beach	General Tax	Marijuana Tax: Impose tax of 6% of gross receipts on dispensaries, \$10/sq. ft. on cultivators, and \$1,000/year on all other marijuana businesses.	General Government	ММ	60.14	39.86	Pass	Majority
Los Angeles	Los Angeles	Long Beach	General Tax	Marijuana Tax: Impose tax on gross receipts of 6% to 8% for medical marijuana dispensaries, 10% to 12% for non-medical dispensaries, 6% to 8% on marijuana manufacturers, and tax of \$12 to \$15 per sq. ft. for marijuana cultivation.		MA	68.25	31.75	Pass	Majority
Los Angeles	Los Angeles	Lynwood	General Tax	Sales Tax: Impose additional tax of 1% increasing the total combined sales tax rate in Lynwood from 9% to 10% for 10 years.	General Government	PS	75.18	24.82	Pass	Majority
Los Angeles	Los Angeles	Santa Monica	General Tax	Sales Tax: Impose additional 0.5% tax for general city services.	General Government	GSH	62.35	37.65	Pass	Majority
Madera	Central Valley	Madera	General Tax	Sales Tax: Impose 0.5% tax for general city services.	General Government	K	80.06	19.94	Pass	Majority
Marin	Bay Area	Fairfax	General Tax	Sales Tax: Continue existing tax of 0.5% and enact an additional tax of 0.25% amounting to 0.75% for 10 years to fund city services.	General Government	С	76.63	23.37	Pass	Majority
Mendocino	Other	Fort Bragg	General Tax	Transient Occupancy Tax: Increase tax from 10% to 12%.	General Government	AA	59.55	40.45	Pass	Majority
Mendocino	Other	Mendocino County	General Tax	Marijuana Tax: Establish tax of not more than 10% of gross receipts for cannabis cultivation and distribution to fund county services.	General Government	Al	63.04	36.96	Pass	Majority
Mendocino	Other	Point Arena	General Tax	Marijuana Tax: Implement tax of no more than 7 cents/each dollar of proceeds for recreational marijuana and cannabis businesses as well as a tax of no more than 3 cents/each dollar of proceeds for medical marijuana and cannabis businesses.	General Government	AE	62.43	37.57	Pass	Majority

TABLE E
SUMMARY OF LOCAL GOVERNMENT BOND AND TAX MEASURES BY PURPOSE, GENERAL ELECTION, NOVEMBER 8, 2016

County	Region	Agency	Type of Tax/De	bt Amount of Bond/Tax	Purpose	Measure	% Yes	% No	Result	Threshold
Mendocino	Other	Point Arena	General Tax	Transient Occupancy Tax: Increase tax from 10% to 12%.	General Government	AC	65.76	34.24	Pass	Majority
Mendocino	Other	Ukiah	General Tax	Sales Tax: Implement 0.5% tax increasing total sales tax to 8.625% for city services.	General Government	Y	51.50	48.50	Pass	Majority
Monterey	Other	Del Rey Oaks	General Tax	Marijuana Tax: Impose 10% tax on gross receipts of marijuana businesses.	General Government	Α	80.09	19.91	Pass	Majority
Monterey	Other	Del Rey Oaks	General Tax	Sales Tax: Extend the city's additional 1% tax for 5 years.	General Government	В	64.84	35.16	Pass	Majority
Monterey	Other	Gonzales	General Tax	Marijuana Tax: Impose \$25/sq. ft. tax on marijuana cultivators and 15% tax on gross receipts of marijuana manufacturers.	General Government	W	72.46	27.54	Pass	Majority
Monterey	Other	Greenfield	General Tax	Marijuana Tax: Impose \$25/sq. ft. tax on marijuana cultivators and 10% tax on annual gross receipts of other marijuana activities.	General Government	Ο	65.88	34.12	Pass	Majority
Monterey	Other	King City	General Tax	Marijuana Tax: Impose annual tax of \$25/sq. ft. on the first 5,000 sq. ft. and \$10/sq. ft. thereafter on marijuana cultivators, and \$5/sq. ft. tax on nurseries and a \$30,000 annual fee for testing and manufacturing facilities.	General Government	J	79.26	20.74	Pass	Majority
Monterey	Other	Marina	General Tax	Business License Tax: Eliminate the current business tax structure with widely varying rates and implement a flat 0.2% tax on gross receipts for all businesses.	General Government	U	82.91	17.09	Pass	Majority
Monterey	Other	Monterey	General Tax	Business License Tax: Impose minimum tax of \$26/year plus 0.15% of gross receipts over \$25,000 and repeal the city's business tax system, which varies widely according to the type and size of businesses.	General Government	Н	73.86	26.14	Pass	Majority
Monterey	Other	Monterey	General Tax	Utility Users Tax: Extend the city's telephone users tax to wireless, internet, and other modern communications.	General Government	G	56.15	43.85	Pass	Majority

TABLE E
SUMMARY OF LOCAL GOVERNMENT BOND AND TAX MEASURES BY PURPOSE, GENERAL ELECTION, NOVEMBER 8, 2016

County	Region	Agency	Type of Tax/Deb	t Amount of Bond/Tax	Purpose	Measure	% Yes	% No	Result	Threshold
Monterey	Other	Monterey County	General Tax	Marijuana Tax: Impose \$25/sq. ft. tax on marijuana cultivators, \$5/sq. ft. tax on marijuana nurseries, 10% tax on gross receipts of marijuana businesses in unincorporated areas of the county.	General Government	Y	73.68	26.32	Pass	Majority
Monterey	Other	Pacific Grove	General Tax	Admission Tax: Impose 5% tax to enter or attend events or facilities in the city.	General Government	Р	22.91	77.09	Fail	Majority
Monterey	Other	Salinas	General Tax	Marijuana Tax: Impose \$25/sq. ft. tax on marijuana cultivators and 10% tax on annual gross receipts of marijuana dispensaries, manufacturers, and delivery operations.	General Government	L	74.18	25.82	Pass	Majority
Monterey	Other	Soledad	General Tax	Transient Occupancy Tax: Increase tax from 9% to 12%.	General Government	F	61.44	38.56	Pass	Majority
Napa	Bay Area	St. Helena	General Tax	Sales Tax: Impose 0.5% tax for general city services.	General Government	D	69.37	30.63	Pass	Majority
Orange	Los Angeles	Fountain Valley	General Tax	Sales Tax: Establish additional 1% percent sales tax to fund city services, increasing the total rate to 9%.	General Government	НН	59.84	40.16	Pass	Majority
Orange	Los Angeles	La Palma	General Tax	Sales Tax: Establish additional 1% percent sales tax to fund city services, increasing the total rate to 9%.	General Government	JJ	60.34	39.66	Pass	Majority
Orange	Los Angeles	Laguna Beach	General Tax	Transient Occupancy Tax: Increase tax rate from 10% to 12%.	General Government	LL	78.72	21.28	Pass	Majority
Orange	Los Angeles	San Clemente	General Tax	Transient Occupancy Tax: Increase tax rate from 10% to 13%.	General Government	00	49.99	50.01	Fail	Majority
Orange	Los Angeles	Stanton	General Tax	Sales Tax: Repeal tax which reduces the rate from 9% to 8%.	General Government	QQ	31.74	68.26	Fail	Majority
Orange	Los Angeles	Westminster	General Tax	Sales Tax: Impose 1% tax increasing rate from 8% to 9%.	General Government	SS	60.59	39.41	Pass	Majority
Placer	Central Valle	y Auburn	General Tax	Transient Occupancy Tax: Applying tax to home-sharing units (ex: AirBnB, VRBO, and Homeaway) and increase tax from 8% to 10%.	General Government	J	40.05	59.95	Fail	Majority

TABLE E
SUMMARY OF LOCAL GOVERNMENT BOND AND TAX MEASURES BY PURPOSE, GENERAL ELECTION, NOVEMBER 8, 2016

County	Region	Agency	Type of Tax/Del	bt Amount of Bond/Tax	Purpose	Measure	% Yes	% No	Result	Threshold
Placer	Central Valle	y Loomis	General Tax	Sales Tax: Enact additional 0.25% tax for 10 years for general city services.	General Government	F	59.59	40.41	Pass	Majority
Riverside	San Diego/ Inland Empire	Cathedral City e	General Tax	Marijuana Tax: Amend tax to \$25/sq. ft. of cultivation space, \$1/gram of cannabis concentrate and per unit of cannabis-infused product and apply the tax to recreational marijuana and medical marijuana upon the legalization of recreational marijuana.	General Government	Р	76.26	23.74	Pass	Majority
Riverside	San Diego/ Inland Empire	Coachella e	General Tax	Marijuana Tax: Impose tax of \$15/sq. ft. on cultivation and manufacturing facilities, 6% of revenue on marijuana sales and apply tax to medical and recreational marijuana.	General Government	II	81.97	18.03	Pass	Majority
Riverside	San Diego/ Inland Empire	Hemet e	General Tax	Sales Tax: Impose 1% tax for 10 years for general city services.	General Government	U	61.02	38.98	Pass	Majority
Riverside	San Diego/ Inland Empire	Indio e	General Tax	Sales Tax: Impose 1% for 20 years for general city services.	General Government	Х	73.32	26.68	Pass	Majority
Riverside	San Diego/ Inland Empire	La Quinta e	General Tax	Sales Tax: Impose 1% for 20 years for general city services.	General Government	G	54.73	45.27	Pass	Majority
Riverside	San Diego/ Inland Empire	Menifee e	General Tax	Sales Tax: Impose 1% tax for general city services.	General Government	DD	68.26	31.74	Pass	Majority
Riverside	San Diego/ Inland Empire	Moreno Valley	General Tax	Transient Occupancy Tax: Increase tax rate from 8% to 13%.	General Government	L	71.89	28.11	Pass	Majority
Riverside	San Diego/ Inland Empire	Palm Desert	General Tax	Transient Occupancy Tax: Increase tax from 9% to 11%.	General Government	Т	74.00	26.00	Pass	Majority
Riverside	San Diego/ Inland Empire	Perris e	General Tax	Marijuana Tax: Impose \$25/sq. ft. tax on marijuana cultivators and 10% tax on revenue for medical marijuana dispensaries, effective if ban of medical marijuana is lifted.	General Government	J	69.88	30.12	Pass	Majority
Riverside	San Diego/ Inland Empire	Riverside e	General Tax	Sales Tax: Impose 1% tax for 20 years for general city services.	General Government	Z	59.64	40.36	Pass	Majority

TABLE E
SUMMARY OF LOCAL GOVERNMENT BOND AND TAX MEASURES BY PURPOSE, GENERAL ELECTION, NOVEMBER 8, 2016

County	Region	Agency	Type of Tax/Deb	t Amount of Bond/Tax	Purpose	Measure	% Yes	% No	Result	Threshold
Riverside	San Diego/ Inland Empire	San Jacinto	General Tax	Marijuana Tax: Impose tax to \$50/sq. ft. of cultivation space, 15% on gross receipts upon the legalization of marijuana.	General Government	AA	67.69	32.31	Pass	Majority
Riverside	San Diego/ Inland Empire	San Jacinto	General Tax	Transient Occupancy Tax: Increase tax from 8% to 12%.	General Government	ВВ	51.43	48.57	Pass	Majority
Riverside	San Diego/ Inland Empire	Temecula	General Tax	Sales Tax: Impose 1% tax for general city services.	General Government	S	51.00	49.00	Pass	Majority
Sacramento	Central Valley	Isleton	General Tax	Sales Tax: Increase tax by an additional 0.5% for general city services.	General Government	С	69.32	30.68	Pass	Majority
San Benito	Other	Hollister	General Tax	Sales Tax: Extend 1% tax for 20 years for general city services.	General Government	W	78.88	21.12	Pass	Majority
San Bernardino	San Diego/ Inland Empire	Adelanto	General Tax	Business Tax: Adopt tax up to 0.05% of revenue.	General Government	S	34.40	65.60	Fail	Majority
San Bernardino	San Diego/ Inland Empire	Adelanto	General Tax	Marijuana Tax: Adopt a commercial marijuana activity excise tax of up to 5% of revenue.	General Government	R	67.74	32.26	Pass	Majority
San Bernardino	San Diego/ Inland Empire	Yucca Valley	General Tax	Sales Tax: Enact additional 0.5% sales tax for 10 years increasing total tax rate to 8.5%.	General Government	Υ	72.46	27.54	Pass	Majority
San Diego	San Diego/ Inland Empire	Chula Vista	General Tax	Sales Tax: Impose 0.5% tax for 10 years increasing total tax to 8.5%.	General Government	Р	68.43	31.57	Pass	Majority
San Diego	San Diego/ Inland Empire	Del Mar	General Tax	Sales Tax: Impose 1% tax increasing total tax to 8.5%.	General Government	Q	66.54	33.46	Pass	Majority
San Diego	San Diego/ Inland Empire	San Diego	General Tax	Marijuana Tax: Impose tax, from 5% to 15%, on the gross receipts of non-medical marijuana businesses.	General Government	N	68.68	31.32	Pass	Majority
San Francisco	Bay Area	San Francisco	General Tax	Real Estate Transfer Tax: Increase tax on house/property sales from 2% to 2.25% for properties sold between \$5 million through \$10 million; from 2.5% to 2.75% for properties sold between \$10 million through \$25 million; from 2.5% to 3% for properties sold for \$25 million or more.	General Government	Prop W	61.94	38.06	Pass	Majority

TABLE E
SUMMARY OF LOCAL GOVERNMENT BOND AND TAX MEASURES BY PURPOSE, GENERAL ELECTION, NOVEMBER 8, 2016

County	Region	Agency	Type of Tax/Deb	t Amount of Bond/Tax	Purpose	Measure	% Yes	% No	Result	Threshold
San Francisco	Bay Area	San Francisco	General Tax	Sales Tax: Increase tax an additional 0.75% for 25 years increasing total tax of 9.25%.	General Government	Prop K	34.82	65.18	Fail	Majority
San Francisco	Bay Area	San Francisco	General Tax	Soda/Sugary Beverage Tax: Impose tax on all soda and sugary beverages at a rate of 1 cent per ounce.	General Government	Prop V	61.88	38.12	Pass	Majority
San Joaquin	Central Valley	Stockton	General Tax	Marijuana Tax: Increase tax on medical marijuana businesses to a minimum of \$35 and maximum of \$50 per \$1,000 of annual gross receipts, amounting to tax from 3.5% and 5% on marijuana businesses revenue.	General Government	Q	64.05	35.95	Pass	Majority
San Joaquin	Central Valley	Tracy	General Tax	Sales Tax: Impose additional 0.5% tax for 20 years.	General Government	V	63.67	36.33	Pass	Majority
San Luis Obispo	Other	Grover Beach	General Tax	Marijuana Tax: Impose tax on commercial marijuana operations of \$25/sq. ft. for the first 5,000 sq. ft., \$10/sq. ft. after the first 5,000 sq. ft., with a tax on revenue of 5% for medical marijuana and 10% for recreational marijuana.	General Government	L	70.59	29.41	Pass	Majority
San Mateo	Bay Area	Belmont	General Tax	Sales Tax: Enact additional 0.5% tax for general city services.	General Government	I	55.24	44.76	Pass	Majority
San Mateo	Bay Area	East Palo Alto	General Tax	Business License Tax: Enact 1.5% tax on the gross receipts of landlords renting out more than five residential units.	General Government	0	77.54	22.46	Pass	Majority
San Mateo	Bay Area	East Palo Alto	General Tax	Sales Tax: Enact additional 0.5% tax for general city services.	General Government	Р	84.60	15.40	Pass	Majority
San Mateo	Bay Area	San Mateo County	General Tax	Sales Tax: Continue 0.5% tax for county services.	General Government	K	70.37	29.63	Pass	Majority
Santa Barbara	Other	Santa Barbara	General Tax	Marijuana Tax: Impose tax up to 20% of gross receipts on all marijuana businesses.	General Government	D2016	68.61	31.39	Pass	Majority
Santa Barbara	Other	Santa Barbara	General Tax	Transient Occupancy Tax: Increase tax from 10% to 12%.	General Government	B2016	51.33	48.67	Pass	Majority
Santa Clara	Bay Area	Los Gatos	General Tax	Transient Occupancy Tax: Increase tax from 10% to 12%.	General Government	Т	82.04	17.96	Pass	Majority

TABLE E
SUMMARY OF LOCAL GOVERNMENT BOND AND TAX MEASURES BY PURPOSE, GENERAL ELECTION, NOVEMBER 8, 2016

County	Region	Agency	Type of Tax/De	bt Amount of Bond/Tax	Purpose	Measure	% Yes	% No	Result	Threshold
Santa Clara	Bay Area	San Jose	General Tax	Business Tax: Increase base tax from \$150 to \$195 and increase the maximum cap on business taxes from \$25,000 to \$150,000/year.	General Government	G	65.59	34.41	Pass	Majority
Santa Clara	Bay Area	Sunnyvale	General Tax	Utility Users Tax: Apply the city's 2% tax to all telephone services, including cell phone services, other wireless service, private networks, long distance calls, and other modern technology.	General Government	N	76.90	23.10	Pass	Majority
Santa Cruz	Other	Capitola	General Tax	Sales Tax: Renew expiring general purpose 0.25% tax for 10 years.	General Government	F	81.08	18.92	Pass	Majority
Santa Cruz	Other	Watsonville	General Tax	Marijuana Tax: Impose tax of \$20/sq. ft. per year of canopy area and 2.5% on gross receipts.	General Government	L	74.20	25.80	Pass	Majority
Santa Cruz	Other	Watsonville	General Tax	Transient Occupancy Tax: Increase tax from 10% to 11%.	General Government	J	75.24	24.76	Pass	Majority
Santa Cruz	Other	Watsonville	General Tax	Utility Users Tax: Decrease tax from 6% to 5.5% and amend the city's utility tax ordinance to make tax applicable to modern technology.	General Government	К	72.54	27.46	Pass	Majority
Shasta	Central Valle	y Redding	General Tax	Sales Tax: Increase tax by 0.5% to 7.75% for 10 years.	General Government	D	37.51	62.49	Fail	Majority
Siskiyou	Other	Siskiyou County	General Tax	Sales Tax: Increase tax an additional 0.25%.	General Government	G	40.00	60.00	Fail	Majority
Siskiyou	Other	Yreka	General Tax	Sales Tax: Increase tax an additional 0.5% increasing total tax to 8%.	General Government	С	57.67	42.33	Pass	Majority
Solano	Bay Area	Dixon	General Tax	Marijuana Tax: Impose 15% tax on the gross receipts on marijuana businesses and dispensaries.	General Government	К	64.91	35.09	Pass	Majority
Solano	Bay Area	Fairfield	General Tax	Sales Tax: Extend existing 1% tax for 15 years.	General Government	Р	68.99	31.01	Pass	Majority
Solano	Bay Area	Rio Vista	General Tax	Sales Tax: Extend existing 0.75% tax for 5 years.	General Government	0	80.86	19.14	Pass	Majority
Solano	Bay Area	Solano County	General Tax	Marijuana Tax: Establish tax of 15% of annual gross receipts on marijuana businesses.	General Government	С	62.55	37.45	Pass	Majority

TABLE E
SUMMARY OF LOCAL GOVERNMENT BOND AND TAX MEASURES BY PURPOSE, GENERAL ELECTION, NOVEMBER 8, 2016

County	Region	Agency	Type of Tax/Debt	Amount of Bond/Tax	Purpose	Measure	% Yes	% No	Result	Threshold
Solano	Bay Area	Solano County	General Tax	Sales Tax: Enact an additional 0.25% tax.	General Government	А	46.40	53.60	Fail	Majority
Solano	Bay Area	Suisun City	General Tax	Sales Tax: Extend existing 1% tax for 10 years.	General Government	S	69.03	30.97	Pass	Majority
Solano	Bay Area	Vacaville	General Tax	Sales Tax: Impose additional 0.75% tax for 20 years.	General Government	М	63.29	36.71	Pass	Majority
Solano	Bay Area	Vallejo	General Tax	Sales Tax: Extend existing 1% tax indefinitely by removing the 3/31/2022 termination date.	General Government	V	64.00	36.00	Pass	Majority
Sonoma	Bay Area	Cloverdale	General Tax	Marijuana Tax: Impose tax up to 10% on gross receipts of all cannabis businesses, with no sunset date.	General Government	Р	73.77	26.23	Pass	Majority
Sonoma	Bay Area	Santa Rosa	General Tax	Sales Tax: Extend a 1/4 cent sales tax for another 8 years.	General Government	N	72.51	27.49	Pass	Majority
Sonoma	Bay Area	Sonoma County	General Tax	Transient Occupancy Tax: Increase tax from 9% to 12% until repealed.	General Government	L	68.21	31.79	Pass	Majority
Tulare	Central Valley	Visalia	General Tax	Sales Tax: Enact additional 0.5% tax for general city services.	General Government	N	65.26	34.74	Pass	Majority
Ventura	Los Angeles	Fillmore	General Tax	Marijuana Tax: Enact a permanent \$30/sq. ft. tax on space used for the cultivation of marijuana with annual CPI increases.	General Government	Н	60.33	39.67	Pass	Majority
Ventura	Los Angeles	Fillmore	General Tax	Marijuana Tax: Enact a permanent 15% tax on the proceeds of all marijuana sales.	General Government	1	64.51	35.49	Pass	Majority
Ventura	Los Angeles	Oxnard	General Tax	Wastewater Rates: Repeal the city's increased wastewater rates adopted in January 2016 and return to the lower rates previously in effect.	General Government	М	72.19	27.81	Pass	Majority
Ventura	Los Angeles	San Buenaventura	General Tax	Sales Tax: Establish additional 0.5% tax for 25 years.	General Government	0	58.74	41.26	Pass	Majority
Ventura	Los Angeles	Santa Paula	General Tax	Sales Tax: Adopt additional 1% tax to improve police and fire services.	General Government	Т	58.37	41.63	Pass	Majority
Ventura	Los Angeles	Ventura County	General Tax	Sales Tax: Impose additional 0.5% tax for 30 years.	General Government	AA	42.09	57.91	Fail	Majority

TABLE E
SUMMARY OF LOCAL GOVERNMENT BOND AND TAX MEASURES BY PURPOSE, GENERAL ELECTION, NOVEMBER 8, 2016

County	Region	Agency	Type of Tax/Debt	Amount of Bond/Tax	Purpose	Measure	% Yes	% No	Result	Threshold
Yolo	Central Valley	West Sacramento	General Tax	Sales Tax: Impose 0.25% tax for general city services.	General Government	E	65.74	34.26	Pass	Majority
Yolo	Central Valley	Woodland	General Tax	Sales Tax: Extend 0.5% tax for 12 years to 2030.	General Government	F	64.97	35.03	Pass	Majority
Yuba	Central Valley	City of Marysville	General Tax	Marijuana Tax: Impose a cannabis business tax up to 15% of gross receipts.	General Government	F	63.17	36.83	Pass	Majority
Butte	Central Valley	Biggs	Special Tax	Parcel Tax: Extend existing special parcel tax of \$70/residential unit for 10 years for Orchard Hospital.	Hospital	M2	40.73	59.27	Fail	Two-thirds
Butte	Central Valley	Butte County	Special Tax	Parcel Tax: Extend existing special parcel tax of \$70/residential unit for 10 years for Orchard Hospital.	Hospital	M1	50.45	49.55	Fail	Two-thirds
Butte	Central Valley	Gridley	Special Tax	Parcel Tax: Extend existing special parcel tax of \$70/residential unit for 10 years for Orchard Hospital.	Hospital	МЗ	52.15	47.85	Fail	Two-thirds
Trinity	Other	Mountain Communities Health Care District	Special Tax	Parcel Tax: Continue expiring tax for 5 years at a reduced rate of \$30/undeveloped parcel and \$144/dwelling unit.	Hospital	G	69.03	30.97	Pass	Two-thirds
Sonoma	Bay Area	Healdsburg	Special Tax	Transient Occupancy Tax: Levy 2% tax which increases maximum tax rate from 12% to 14% for affordable housing services and programs.	Housing	S	68.42	31.58	Pass	Two-thirds
Marin	Bay Area	Marin County	Special Tax	Sales Tax: Enact additional 0.25% tax for 9 years for children's education and healthcare services.	K-12 Education and Health	Α	63.26	36.74	Fail	Two-thirds
Alameda	Bay Area	Alameda Unified School District	Special Tax	Parcel Tax: Continue the district's parcel tax at 32 cents/building sq. ft. (NTE \$7,999 per parcel).		B1	74.25	25.75	Pass	Two-thirds
Alameda	Bay Area	Berkeley Unified School District	Special Tax	Parcel Tax: Replace an expired parcel tax w/an annual tax of \$.37/sq. ft. for taxable buildings for eight years.	K-12 School Facilities	E1	88.86	11.14	Pass	Two-thirds
Alameda	Bay Area	Oakland Unified School District	Special Tax	Parcel Tax: \$120 per parcel for 12 years.	K-12 School Facilities	G1	82.24	17.76	Pass	Two-thirds

TABLE E
SUMMARY OF LOCAL GOVERNMENT BOND AND TAX MEASURES BY PURPOSE, GENERAL ELECTION, NOVEMBER 8, 2016

County	Region	Agency	Type of Tax/Debt	Amount of Bond/Tax	Purpose	Measure	% Yes	% No	Result	Threshold
Alameda	Bay Area	Piedmont Unified School District	GO Bond	\$66,000,000	K-12 School Facilities	H1	73.21	26.79	Pass	55%
Alameda	Bay Area	Pleasanton Unified School District	GO Bond	\$270,000,000	K-12 School Facilities	I1	69.10	30.90	Pass	55%
Alameda	Bay Area	San Leandro Unified School District	GO Bond	\$104,000,000	K-12 School Facilities	J1	74.80	25.20	Pass	55%
Butte	Central Valley	Chico Unified School District	GO Bond	\$152,000,000	K-12 School Facilities	K	71.01	28.99	Pass	55%
Colusa	Central Valley	Williams Unified School District	GO Bond	\$11,000,000	K-12 School Facilities	С	72.20	27.80	Pass	55%
Colusa/Yuba	Central Valley	Pierce Joint Unified School District	GO Bond	\$15,000,000	K-12 School Facilities	В	69.21	30.79	Pass	55%
Contra Costa	Bay Area	John Swett Unified School District	GO Bond	\$22,000,000	K-12 School Facilities	Q	65.86	34.14	Pass	55%
Contra Costa	Bay Area	John Swett Unified School District	GO Bond	\$40,200,000	K-12 School Facilities	Р	62.13	37.87	Pass	55%
Contra Costa	Bay Area	Liberty Union High School District	GO Bond	\$122,000,000	K-12 School Facilities	U	61.04	38.96	Pass	55%
Contra Costa	Bay Area	Martinez Unified School District	GO Bond	\$120,000,000	K-12 School Facilities	R	67.72	32.28	Pass	55%
Contra Costa	Bay Area	Moraga School District	GO Bond	\$33,000,000	K-12 School Facilities	V	72.70	27.30	Pass	55%
Contra Costa	Bay Area	Oakley Union Elementary School District	GO Bond	\$31,000,000	K-12 School Facilities	W	64.76	35.24	Pass	55%
Contra Costa	Bay Area	Pittsburg Unified School District	Special Tax	Parcel Tax: Establish annual parcel tax of \$91/parcel, adjusted for inflation, for 7 years to fund art, music, athletics, and attract teachers and staff.	K-12 School Facilities	S	67.97	32.03	Pass	Two-thirds

TABLE E
SUMMARY OF LOCAL GOVERNMENT BOND AND TAX MEASURES BY PURPOSE, GENERAL ELECTION, NOVEMBER 8, 2016

County	Region	Agency	Type of Tax/Debi	Amount of Bond/Tax	Purpose	Measure	% Yes	% No	Result	Threshold
Contra Costa	Bay Area	West Contra Costa Unified School District	Special Tax	Parcel Tax: Extend the district's parcel tax at 7.2 cents per sq. ft. for 8 additional years to provide funding for schools.	K-12 School Facilities	Т	76.33	23.67	Pass	Two-thirds
Fresno	Central Valley	Caruthers Unified School District	GO Bond	\$6,000,000	K-12 School Facilities	V	70.02	29.98	Pass	55%
Fresno	Central Valley	Central Unified School District	GO Bond	\$87,300,000	K-12 School Facilities	С	71.32	29.68	Pass	55%
Fresno	Central Valley	Fowler Unified School District	GO Bond	\$42,000,000	K-12 School Facilities	J	78.18	21.82	Pass	55%
Fresno	Central Valley	Fresno Unified School District	GO Bond	\$225,000,000	K-12 School Facilities	X	66.80	33.20	Pass	55%
Fresno	Central Valley	Kerman Unified School District	GO Bond	\$27,000,000	K-12 School Facilities	K	76.92	23.08	Pass	55%
Fresno	Central Valley	Sanger Unified School District	GO Bond	\$60,000,000	K-12 School Facilities	Α	73.61	26.39	Pass	55%
Fresno	Central Valley	Selma Unified School District	GO Bond	\$30,800,000	K-12 School Facilities	0	70.00	30.00	Pass	55%
Fresno/ Monterey/ San Benito	Multiple	Coalinga-Huron Joint Unified School District	GO Bond	\$39,000,000	K-12 School Facilities	R	64.97	35.03	Pass	55%
Fresno/Madera	Central Valley	Firebaugh-Las Deltas Unified School District	GO Bond	\$15,000,000	K-12 School Facilities	Н	82.09	17.91	Pass	55%
Humboldt	Other	Arcata Elementary School District	GO Bond	\$3,400,000	K-12 School Facilities	1	74.78	25.22	Pass	55%
Humboldt	Other	Arcata Elementary School District	Special Tax	Parcel Tax: Levy parcel tax for 8 years at an annual rate of \$59/parcel for education funding.	K-12 School Facilities	Н	79.69	20.31	Pass	Two-thirds
Humboldt	Other	Ferndale Unified School District	GO Bond	\$4,800,000	K-12 School Facilities	L	46.21	53.79	Fail	55%

TABLE E
SUMMARY OF LOCAL GOVERNMENT BOND AND TAX MEASURES BY PURPOSE, GENERAL ELECTION, NOVEMBER 8, 2016

County	Region	Agency	Type of Tax/Debt	Amount of Bond/Tax	Purpose	Measure	% Yes	% No	Result	Threshold
Humboldt	Other	Jacoby Creek School District	GO Bond	\$2,700,000	K-12 School Facilities	K	58.15	41.85	Pass	55%
Humboldt	Other	Mattole Unified School District	GO Bond	\$2,000,000	K-12 School Facilities	M	77.16	22.84	Pass	55%
Humboldt	Other	South Bay Union School District	GO Bond	\$4,000,000	K-12 School Facilities	N	57.26	42.74	Pass	55%
Imperial	San Diego/ Inland Empire	Brawley Elementary School District	GO Bond	\$14,000,000	K-12 School Facilities	M	71.98	28.02	Pass	55%
Imperial	San Diego/ Inland Empire	Calexico Unified School District	GO Bond	\$45,000,000	K-12 School Facilities	V	73.30	26.70	Pass	55%
Imperial	San Diego/ Inland Empire	El Centro School District	GO Bond	\$22,100,000	K-12 School Facilities	L	74.83	25.17	Pass	55%
Imperial	San Diego/ Inland Empire	Imperial Unified School District	GO Bond	\$40,000,000	K-12 School Facilities	0	71.69	28.31	Pass	55%
Imperial	San Diego/ Inland Empire	Meadows Union Elementary School District	GO Bond	\$6,000,000	K-12 School Facilities	R	84.43	15.57	Pass	Two-thirds
Imperial	San Diego/ Inland Empire	San Pasqual Valley Unified School District	GO Bond	\$8,000,000	K-12 School Facilities	Т	72.33	27.67	Pass	Two-thirds
Imperial	San Diego/ Inland Empire	Seeley Elementary School District	GO Bond	\$6,000,000	K-12 School Facilities	S	85.06	14.94	Pass	Two-thirds
Kern	Central Valley	Bakersfield City School District	GO Bond	\$110,000,000	K-12 School Facilities	N	72.37	27.63	Pass	55%
Kern	Central Valley	Fruitvale School District	GO Bond	\$23,000,000	K-12 School Facilities	0	64.97	35.03	Pass	55%
Kern	Central Valley	General Shafter School District	GO Bond	\$7,500,000	K-12 School Facilities	Р	61.25	38.75	Pass	55%
Kern	Central Valley	Greenfield Union School District	GO Bond	\$19,000,000	K-12 School Facilities	Q	79.52	20.48	Pass	55%

TABLE E
SUMMARY OF LOCAL GOVERNMENT BOND AND TAX MEASURES BY PURPOSE, GENERAL ELECTION, NOVEMBER 8, 2016

County	Region	Agency	Type of Tax/Debt	Amount of Bond/Tax	Purpose	Measure	% Yes	% No	Result	Threshold
Kern	Central Valley	Kern High School District	GO Bond	\$280,000,000	K-12 School Facilities	К	66.34	33.66	Pass	55%
Kern	Central Valley	Lost Hills Union School District	GO Bond	\$7,000,000	K-12 School Facilities	r	62.28	37.72	Pass	55%
Kern	Central Valley	McFarland Unified School District	GO Bond	\$110,000,000	K-12 School Facilities	L	47.39	52.61	Fail	Two-thirds
Kern	Central Valley	Standard School District	GO Bond	\$33,000,000	K-12 School Facilities	S	67.26	32.74	Pass	55%
Kern/ San Bernardino	Multiple	Muroc Joint Unified School District	GO Bond	\$21,000,000	K-12 School Facilities	М	78.61	21.39	Pass	55%
Kings	Central Valley	Armona Union Elementary School District	GO Bond	\$6,500,000	K-12 School Facilities	V	71.52	28.48	Pass	55%
Kings	Central Valley	Hanford Elementary School District	GO Bond	\$24,000,000	K-12 School Facilities	U	69.15	30.85	Pass	55%
Kings	Central Valley	Lemoore Union High School District	GO Bond	\$24,000,000	K-12 School Facilities	L	65.54	34.46	Pass	55%
Kings	Central Valley	Pioneer Union Elementary School District	GO Bond	\$7,000,000	K-12 School Facilities	Υ	56.16	43.84	Pass	55%
Kings	Central Valley	Reef-Sunset Unified School District	GO Bond	\$12,000,000	K-12 School Facilities	S	81.50	18.50	Pass	55%
Kings/Tulare	Central Valley	Hanford Joint Union High School District	GO Bond	\$33,000,000	K-12 School Facilities	W	63.83	36.17	Pass	55%
Lake	Other	Konocti Unified School District	GO Bond	\$29,600,000	K-12 School Facilities	Υ	69.15	30.85	Pass	55%
Lake	Other	Lucerne Elementary School District	GO Bond	\$4,000,000	K-12 School Facilities	AV	71.16	28.84	Pass	55%
Los Angeles	Los Angeles	Alhambra Unified School District	GO Bond	\$110,000,000	K-12 School Facilities	AE	77.07	22.93	Pass	55%

TABLE E
SUMMARY OF LOCAL GOVERNMENT BOND AND TAX MEASURES BY PURPOSE, GENERAL ELECTION, NOVEMBER 8, 2016

County	Region	Agency	Type of Tax/Debt	Amount of Bond/Tax	Purpose	Measure	% Yes	% No	Result	Threshold
Los Angeles	Los Angeles	Alhambra Unified School District	GO Bond	\$149,000,000	K-12 School Facilities	HS	76.78	23.22	Pass	55%
Los Angeles	Los Angeles	Beverly Hills Unified School District	GO Bond	\$260,000,000	K-12 School Facilities	Υ	64.02	35.98	Pass	55%
Los Angeles	Los Angeles	Claremont Unified School District	GO Bond	\$58,000,000	K-12 School Facilities	G	67.36	32.64	Pass	55%
Los Angeles	Los Angeles	East Whittier City School District	GO Bond	\$24,000,000	K-12 School Facilities	Z	73.44	26.56	Pass	55%
Los Angeles	Los Angeles	East Whittier City School District	GO Bond	\$70,000,000	K-12 School Facilities	R	73.78	26.22	Pass	55%
Los Angeles	Los Angeles	El Rancho Unified School District	GO Bond	\$200,000,000	K-12 School Facilities	ER	69.09	30.91	Pass	55%
Los Angeles	Los Angeles	El Rancho Unified School District	Special Tax	Parcel Tax: Levy parcel tax of \$99/parcel for music education.	K-12 School Facilities	RR	65.85	34.15	Fail	Two-thirds
Los Angeles	Los Angeles	Garvey School District	GO Bond	\$40,000,000	K-12 School Facilities	GA	79.96	20.04	Pass	55%
Los Angeles	Los Angeles	Hacienda La Puente Unified School District	GO Bond	\$148,000,000	K-12 School Facilities	ВВ	76.96	23.04	Pass	55%
Los Angeles	Los Angeles	Lawndale Elementary School District	GO Bond	\$27,000,000	K-12 School Facilities	L	73.54	26.46	Pass	55%
Los Angeles	Los Angeles	Local Classrooms Funding Authority School Facilities Improvement District No. 2016-1	GO Bond	\$110,000,000	K-12 School Facilities	LP	80.62	19.38	Pass	55%
Los Angeles	Los Angeles	Long Beach Unified School District	GO Bond	\$1,500,000,000	K-12 School Facilities	E	74.86	25.14	Pass	55%
Los Angeles	Los Angeles	Lynwood Unified School District	GO Bond	\$65,000,000	K-12 School Facilities	N	79.65	20.35	Pass	55%

TABLE E
SUMMARY OF LOCAL GOVERNMENT BOND AND TAX MEASURES BY PURPOSE, GENERAL ELECTION, NOVEMBER 8, 2016

County	Region	Agency	Type of Tax/Deb	t Amount of Bond/Tax	Purpose	Measure	% Yes	% No	Result	Threshold
Los Angeles	Los Angeles	Manhattan Beach Unified School District	GO Bond	\$114,000,000	K-12 School Facilities	С	71.44	28.56	Pass	55%
Los Angeles	Los Angeles	Manhattan Beach Unified School District	GO Bond	\$39,000,000	K-12 School Facilities	EE	67.38	32.62	Pass	55%
Los Angeles	Los Angeles	Mountain View School District	GO Bond	\$57,000,000	K-12 School Facilities	SS	86.51	13.49	Pass	55%
Los Angeles	Los Angeles	Palmdale School District	GO Bond	\$80,000,000	K-12 School Facilities	PSD	78.76	21.24	Pass	55%
Los Angeles	Los Angeles	Paramount Unified School District	GO Bond	\$106,000,000	K-12 School Facilities	1	84.23	15.77	Pass	55%
Los Angeles	Los Angeles	Pomona Unified School District	GO Bond	\$300,000,000	K-12 School Facilities	Р	77.93	22.07	Pass	55%
Los Angeles	Los Angeles	South Pasadena Unified School District	GO Bond	\$98,000,000	K-12 School Facilities	SP	75.74	24.26	Pass	55%
Los Angeles	Los Angeles	South Whittier School District	GO Bond	\$29,000,000	K-12 School Facilities	QS	82.66	17.34	Pass	55%
Los Angeles	Los Angeles	Walnut Valley Unified School District	GO Bond	\$152,880,000	K-12 School Facilities	WV	64.93	35.07	Pass	55%
Los Angeles	Los Angeles	West Covina Unified School District	GO Bond	\$143,000,000	K-12 School Facilities	ES	74.97	25.03	Pass	55%
Madera	Central Valley	Chowchilla Elementary School District	GO Bond	\$13,000,000	K-12 School Facilities	j	69.84	30.16	Pass	55%
Marin	Bay Area	Kentfield School District	Special Tax	Parcel Tax: Levy parcel tax for 10 years of \$1,600/parcel for education.	K-12 School Facilities	В	57.17	42.83	Fail	Two-thirds

TABLE E
SUMMARY OF LOCAL GOVERNMENT BOND AND TAX MEASURES BY PURPOSE, GENERAL ELECTION, NOVEMBER 8, 2016

County	Region	Agency	Type of Tax/Debt	Amount of Bond/Tax	Purpose	Measure	% Yes	% No	Result	Threshold
Marin	Bay Area	Mill Valley School District	Special Tax	Parcel Tax: Levy parcel tax for 12 years of \$980/parcel including a 5% annual increase for education.	K-12 School Facilities	E	66.79	33.21	Pass	Two-thirds
Marin	Bay Area	Novato Unified School District	GO Bond	\$222,000,000	K-12 School Facilities	G	57.98	42.02	Pass	55%
Mariposa	Other	Mariposa County Unified School District	GO Bond	\$24,000,000	K-12 School Facilities	L	70.58	29.42	Pass	Two-thirds
Merced	Central Valley	Delhi Unified School District	GO Bond	\$12,000,000	K-12 School Facilities	W	74.24	25.76	Pass	55%
Merced/ Stanislaus	Central Valley	Turlock Unified School District	GO Bond	\$40,800,000	K-12 School Facilities	N	69.22	30.78	Pass	55%
Merced/ Stanislaus	Central Valley	Turlock Unified School District	GO Bond	\$48,000,000	K-12 School Facilities	0	67.78	32.22	Pass	55%
Monterey	Other	Alisal Union School District	GO Bond	\$70,000,000	K-12 School Facilities	М	73.22	26.78	Pass	55%
Monterey	Other	San Ardo Union Elementary School District	GO Bond	\$6,800,000	K-12 School Facilities	N	74.00	26.00	Pass	55%
Monterey/ San Luis Obispo	Other	San Miguel Joint Union School District	GO Bond	\$5,900,000	K-12 School Facilities	D	62.34	37.66	Pass	55%
Monterey/ San Luis Obispo	Other	Shandon Joint Unified School District	GO Bond	\$3,150,000	K-12 School Facilities	К	73.04	26.96	Pass	55%
Nevada	Other	Nevada Joint Union High School District	GO Bond	\$47,000,000	K-12 School Facilities	В	56.04	43.96	Pass	55%
Orange	Los Angeles	Anaheim Elementary School District	GO Bond	\$318,000,000	K-12 School Facilities	J	76.48	23.52	Pass	55%

TABLE E
SUMMARY OF LOCAL GOVERNMENT BOND AND TAX MEASURES BY PURPOSE, GENERAL ELECTION, NOVEMBER 8, 2016

County	Region	Agency	Type of Tax/Debt	Amount of Bond/Tax	Purpose	Measure	% Yes	% No	Result	Threshold
Orange	Los Angeles	Brea Olinda Unified School District	GO Bond	\$148,000,000	K-12 School Facilities	К	49.41	50.59	Fail	55%
Orange	Los Angeles	Capistrano Unified School District	GO Bond	\$889,000,000	K-12 School Facilities	М	45.47	54.53	Fail	55%
Orange	Los Angeles	Centralia Elementary School District	GO Bond	\$49,000,000	K-12 School Facilities	N	71.73	28.27	Pass	55%
Orange	Los Angeles	Fountain Valley School District	GO Bond	\$63,000,000	K-12 School Facilities	0	64.23	35.77	Pass	55%
Orange	Los Angeles	Garden Grove Unified School District	GO Bond	\$311,000,000	K-12 School Facilities	Р	76.33	23.67	Pass	55%
Orange	Los Angeles	Huntington Beach City School District	GO Bond	\$159,850,000	K-12 School Facilities	Q	63.63	36.37	Pass	55%
Orange	Los Angeles	Ocean View School District	GO Bond	\$169,000,000	K-12 School Facilities	R	58.93	41.07	Pass	55%
Orange	Los Angeles	Orange Unified School District	GO Bond	\$288,000,000	K-12 School Facilities	S	62.47	37.53	Pass	55%
Orange	Los Angeles	Westminster School District	GO Bond	\$76,000,000	K-12 School Facilities	Т	70.11	29.89	Pass	55%
Placer	Central Valley	Placer Union High School District	GO Bond	\$98,000,000	K-12 School Facilities	L	53.33	46.67	Fail	55%
Placer/ Sacramento	Central Valley	Roseville Joint Union High School District	GO Bond	\$96,000,000	K-12 School Facilities	D	61.72	38.28	Pass	55%
Plumas	Other	Plumas Unified School District	GO Bond	\$50,000,000	K-12 School Facilities	В	57.08	42.92	Pass	55%
Riverside	San Diego/ Inland Empire	Banning Unified School District	GO Bond	\$25,500,000	K-12 School Facilities	М	66.22	33.78	Pass	55%

TABLE E
SUMMARY OF LOCAL GOVERNMENT BOND AND TAX MEASURES BY PURPOSE, GENERAL ELECTION, NOVEMBER 8, 2016

County	Region	Agency	Type of Tax/Debt	t Amount of Bond/Tax	Purpose	Measure	% Yes	% No	Result	Threshold
Riverside	San Diego/ Inland Empire	Indian Wells	Special Tax	Transient Occupancy Tax: Increase tax from 11.25% to 12.25% to fund the operations, maintenance, and improvement of the Indian Wells Golf Resort.	K-12 School Facilities	GG	58.82	41.18	Fail	Two-thirds
Riverside	San Diego/ Inland Empire	Lake Elsinore Unified School District	GO Bond	\$105,000,000	K-12 School Facilities	V	66.74	33.26	Pass	55%
Riverside	San Diego/ Inland Empire	Menifee Union School District	GO Bond	\$135,000,000	K-12 School Facilities	Q	61.64	38.36	Pass	55%
Riverside	San Diego/ Inland Empire	Palm Springs Unified School District	GO Bond	\$216,460,000	K-12 School Facilities	I	75.47	24.53	Pass	55%
Riverside	San Diego/ Inland Empire	Riverside Unified School District	GO Bond	\$392,000,000	K-12 School Facilities	0	70.44	29.56	Pass	55%
Riverside	San Diego/ Inland Empire	San Jacinto Unified School District	GO Bond	\$44,900,000	K-12 School Facilities	Υ	72.92	27.08	Pass	55%
Sacramento	Central Valley	Elk Grove Unified School District	GO Bond	\$476,000,000	K-12 School Facilities	М	65.17	34.83	Pass	55%
Sacramento	Central Valley	Sacramento City Unified School District	Special Tax	Parcel Tax: Implement tax for 6 years of \$75/parcel for tutoring and training for teachers.	K-12 School Facilities	G	66.17	33.83	Fail	Two-thirds
Sacramento	Central Valley	San Juan Unified School District	GO Bond	\$750,000,000	K-12 School Facilities	Р	69.45	30.55	Pass	55%
Sacramento/ San Joaquin	Central Valley	Galt Joint Union Elementary School District	GO Bond	\$19,700,000	K-12 School Facilities	К	66.05	33.95	Pass	55%
Sacramento/ San Joaquin	Central Valley	Galt Joint Union High School District	GO Bond	\$36,000,000	K-12 School Facilities	E	64.02	35.98	Pass	55%
San Benito	Other	Hollister School District	GO Bond	\$36,000,000	K-12 School Facilities	V	65.02	34.98	Pass	55%

TABLE E
SUMMARY OF LOCAL GOVERNMENT BOND AND TAX MEASURES BY PURPOSE, GENERAL ELECTION, NOVEMBER 8, 2016

County	Region	Agency	Type of Tax/Debt	Amount of Bond/Tax	Purpose	Measure	% Yes	% No	Result	Threshold
San Benito/ Santa Clara	Multiple	San Benito High School District	GO Bond	\$60,000,000	K-12 School Facilities	U	63.85	36.15	Pass	55%
San Bernardino	San Diego/ Inland Empire	Alta Loma School District	GO Bond	\$58,000,000	K-12 School Facilities	Н	55.03	44.97	Pass	55%
San Bernardino	San Diego/ Inland Empire	Barstow Unified School District	GO Bond	\$39,000,000	K-12 School Facilities	F	67.54	32.46	Pass	55%
San Bernardino		Chino Valley Unified School District	GO Bond	\$750,000,000	K-12 School Facilities	G	55.99	44.01	Pass	55%
San Bernardino	San Diego/ Inland Empire	Etiwanda School District	GO Bond	\$137,000,000	K-12 School Facilities	1	65.18	34.82	Pass	55%
San Bernardino	San Diego/ Inland Empire	Ontario-Montclair School District	GO Bond	\$150,000,000	K-12 School Facilities	К	78.19	21.81	Pass	55%
San Diego	San Diego/ Inland Empire	Bonsall Unified School District	GO Bond	\$58,000,000	K-12 School Facilities	DD	50.63	49.37	Fail	55%
San Diego	San Diego/ Inland Empire	Cajon Valley Union School District	GO Bond	\$20,000,000	K-12 School Facilities	EE	57.16	42.84	Pass	55%
San Diego	San Diego/ Inland Empire	Cardiff Elementary School District	GO Bond	\$22,000,000	K-12 School Facilities	GG	65.94	34.06	Pass	55%
San Diego	San Diego/ Inland Empire	Fallbrook Union High School District	GO Bond	\$45,000,000	K-12 School Facilities	AA	64.73	35.27	Pass	55%
San Diego	San Diego/ Inland Empire	Grossmont Union High School District	GO Bond	\$128,000,000	K-12 School Facilities	BB	60.00	40.00	Pass	55%
San Diego	San Diego/ Inland Empire	National School District	GO Bond	\$30,000,000	K-12 School Facilities	НН	83.15	16.85	Pass	55%
San Diego	San Diego/ Inland Empire	Solana Beach School District	GO Bond	\$105,000,000	K-12 School Facilities	JJ	65.75	34.25	Pass	55%
San Francisco	Bay Area	San Francisco Unified School District	GO Bond	\$744,250,000	K-12 School Facilities	Α	79.12	20.88	Pass	55%

TABLE E
SUMMARY OF LOCAL GOVERNMENT BOND AND TAX MEASURES BY PURPOSE, GENERAL ELECTION, NOVEMBER 8, 2016

County	Region	Agency	Type of Tax/Debt	Amount of Bond/Tax	Purpose	Measure	% Yes	% No	Result	Threshold
San Joaquin	Central Valley	Lodi Unified School District	GO Bond	\$281,000,000	K-12 School Facilities	U	65.18	34.82	Pass	55%
San Luis Obispo	Other	Lucia Mar Unified School District	GO Bond	\$170,000,000	K-12 School Facilities	I	65.59	34.41	Pass	55%
San Luis Obispo	Other	Paso Robles Joint Unified School District	GO Bond	\$95,000,000	K-12 School Facilities	М	57.57	42.43	Pass	55%
San Mateo	Bay Area	Bayshore Elementary School District	GO Bond	\$7,000,000	K-12 School Facilities	S	81.72	18.28	Pass	55%
San Mateo	Bay Area	Burlingame School District	GO Bond	\$56,000,000	K-12 School Facilities	М	74.45	25.55	Pass	55%
San Mateo	Bay Area	Jefferson Elementary School District	Special Tax	Parcel Tax: Levy tax of \$68/parcel for school funding.	K-12 School Facilities	Т	76.56	23.44	Pass	Two-thirds
San Mateo	Bay Area	Redwood City School District	Special Tax	Parcel Tax: Renew tax for 14 years of \$85/parcel.	K-12 School Facilities	U	79.81	20.19	Pass	Two-thirds
Santa Barbara	Other	Guadalupe Union School District	GO Bond	\$5,650,000	K-12 School Facilities	N2016	78.95	21.05	Pass	55%
Santa Barbara	Other	Guadalupe Union School District	GO Bond	\$5,800,000	K-12 School Facilities	M2016	80.54	19.46	Pass	55%
Santa Barbara	Other	Lompoc Unified School District	GO Bond	\$65,000,000	K-12 School Facilities	L2016	58.53	41.47	Pass	55%
Santa Barbara	Other	Orcutt Union Elementary School District	GO Bond	\$60,000,000	K-12 School Facilities	G2016	57.76	42.24	Pass	55%
Santa Barbara	Other	Santa Barbara Unified School District	GO Bond	\$135,000,000	K-12 School Facilities	I2016	69.16	30.84	Pass	55%

TABLE E
SUMMARY OF LOCAL GOVERNMENT BOND AND TAX MEASURES BY PURPOSE, GENERAL ELECTION, NOVEMBER 8, 2016

County	Region	Agency	Type of Tax/Deb	t Amount of Bond/Tax	Purpose	Measure	% Yes	% No	Result	Threshold
Santa Barbara	Other	Santa Barbara Unified School District Elementary Schools Facilities Improvement District 1	GO Bond	\$58,000,000	K-12 School Facilities	J2016	71.34	28.66	Pass	55%
Santa Barbara	Other	Santa Ynez Valley Union High School District	GO Bond	\$14,700,000	K-12 School Facilities	K2016	57.28	42.72	Pass	55%
Santa Barbara/ San Luis Obispo	Other	Santa Maria Joint Union High School District	GO Bond	\$114,000,000	K-12 School Facilities	H2016	57.29	42.71	Pass	55%
Santa Clara	Bay Area	Campbell Union High School District	GO Bond	\$275,000,000	K-12 School Facilities	AA	67.08	32.92	Pass	55%
Santa Clara	Bay Area	Campbell Union School District	GO Bond	\$72,000,000	K-12 School Facilities	CC	68.63	31.37	Pass	55%
Santa Clara	Bay Area	East Side Union High School District	GO Bond	\$510,000,000	K-12 School Facilities	Z	72.39	27.61	Pass	55%
Santa Clara	Bay Area	Franklin-McKinley School District	Special Tax	Parcel Tax: Renew expiring tax for 9 years of \$72/parcel for school funding.	K-12 School Facilities	НН	80.35	19.65	Pass	Two-thirds
Santa Clara	Bay Area	Los Altos School District	Special Tax	Parcel Tax: Renew expiring tax for 8 years of \$223/parcel for school funding.	K-12 School Facilities	GG	70.94	29.16	Pass	Two-thirds
Santa Clara	Bay Area	Oak Grove School District	Special Tax	Parcel Tax: Levy tax for 9 years of \$132/parcel for school funding.	K-12 School Facilities	EE	65.95	34.05	Fail	Two-thirds
Santa Clara	Bay Area	San Jose Unified School District	Special Tax	Parcel Tax: Levy additional tax for 8 years of \$72/parcel for school funding.	K-12 School Facilities	Υ	67.12	32.88	Pass	Two-thirds
Santa Clara	Bay Area	Sunnyvale School District	Special Tax	Parcel Tax: Renew existing tax for 7 years of \$59/parcel for school funding beginning 1/1/2018.	K-12 School Facilities	ВВ	74.40	25.60	Pass	Two-thirds
Santa Cruz	Other	Santa Cruz City Elementary School District	GO Bond	\$68,000,000	K-12 School Facilities	В	79.50	20.50	Pass	55%

TABLE E
SUMMARY OF LOCAL GOVERNMENT BOND AND TAX MEASURES BY PURPOSE, GENERAL ELECTION, NOVEMBER 8, 2016

County	Region	Agency	Type of Tax/Debt	Amount of Bond/Tax	Purpose	Measure	% Yes	% No	Result	Threshold
Santa Cruz	Other	Santa Cruz City High School District	GO Bond	\$140,000,000	K-12 School Facilities	Α	75.80	24.20	Pass	55%
Santa Cruz	Other	Soquel Union Elementary School District	GO Bond	\$42,000,000	K-12 School Facilities	С	71.56	28.44	Pass	55%
Shasta	Central Valley	Cascade Union Elementary School District	GO Bond	\$8,900,000	K-12 School Facilities	G	64.69	35.31	Pass	55%
Shasta	Central Valley	Shasta Union High School District	GO Bond	\$56,900,000	K-12 School Facilities	1	55.37	44.63	Pass	55%
Shasta/Tehama	Central Valley	Red Bluff Joint Union High School District	GO Bond	\$26,000,000	K-12 School Facilities	J	56.51	43.49	Pass	55%
Solano	Bay Area	Dixon Unified School District	GO Bond	\$30,400,000	K-12 School Facilities	Q	60.22	39.78	Pass	55%
Solano/Yolo	Multiple	Davis Joint Unified School District	Special Tax	Parcel Tax: Replace expiring tax for 8 years at a rate of \$620/parcel.	K-12 School Facilities	Н	71.90	28.10	Pass	Two-thirds
Solano/Yolo	Multiple	Winters Joint Unified School District	GO Bond	\$17,000,000	K-12 School Facilities	D	71.36	28.64	Pass	55%
Sonoma	Bay Area	Cotati-Rohnert Park Unified School District	GO Bond	\$80,000,000	K-12 School Facilities	С	64.44	35.56	Pass	55%
Sonoma	Bay Area	Guerneville School District	GO Bond	\$7,000,000	K-12 School Facilities	G	71.63	28.37	Pass	55%
Sonoma	Bay Area	Healdsburg Unified School District	GO Bond	\$67,000,000	K-12 School Facilities	D	66.15	33.85	Pass	55%
Sonoma	Bay Area	Rincon Valley Union School District	Special Tax	Parcel Tax: Renew tax for 12 years at a rate of \$96/parcel with annual increases of \$3.	K-12 School Facilities	Н	70.86	29.14	Pass	Two-thirds
Sonoma	Bay Area	Sonoma Valley Unified School District	GO Bond	\$120,000,000	K-12 School Facilities	E	70.40	29.60	Pass	55%

TABLE E
SUMMARY OF LOCAL GOVERNMENT BOND AND TAX MEASURES BY PURPOSE, GENERAL ELECTION, NOVEMBER 8, 2016

County	Region	Agency	Type of Tax/Deb	t Amount of Bond/Tax	Purpose	Measure	% Yes	% No	Result	Threshold
Sonoma	Bay Area	Wilmar Union School District	Special Tax	Parcel Tax: Levy tax for 9 years of \$75/parcel.	K-12 School Facilities	I	65.72	34.28	Fail	Two-thirds
Sonoma	Bay Area	Windsor Unified School District	GO Bond	\$62,000,000	K-12 School Facilities	F	61.96	38.04	Pass	55%
Stanislaus	Central Valley	Hughson Unified School District	GO Bond	\$2,200,000	K-12 School Facilities	R	60.76	39.24	Pass	55%
Stanislaus	Central Valley	Hughson Unified School District School Facilities Imp District No. 1	GO Bond	\$3,200,000	K-12 School Facilities	Q	60.14	39.86	Pass	55%
Stanislaus	Central Valley	Newman-Crows Landing Unified School District	GO Bond	\$11,090,000	K-12 School Facilities	Р	70.47	29.53	Pass	55%
Stanislaus	Central Valley	Waterford Unified School District	GO Bond	\$10,650,000	K-12 School Facilities	K	64.49	35.51	Pass	55%
Sutter	Central Valley	Live Oak Unified School District	GO Bond	\$14,000,000	K-12 School Facilities	X	67.75	32.25	Pass	55%
Tehama	Central Valley	Corning Union High School District	GO Bond	\$8,300,000	K-12 School Facilities	K	64.01	35.99	Pass	55%
Tehama	Central Valley	Evergreen Union School District	GO Bond	\$12,000,000	K-12 School Facilities	L	56.59	43.41	Pass	55%
Tulare	Central Valley	Burton School District	GO Bond	\$6,500,000	K-12 School Facilities	L	57.25	42.75	Pass	55%
Tulare	Central Valley	Earlimart Elementary School District	GO Bond	\$6,700,000	K-12 School Facilities	М	84.28	15.72	Pass	55%
Tulare	Central Valley	Exeter Unified School District	GO Bond	\$18,000,000	K-12 School Facilities	К	60.56	39.44	Pass	55%
Ventura	Los Angeles	Fillmore Unified School District	GO Bond	\$35,000,000	K-12 School Facilities	V	72.88	27.12	Pass	55%

TABLE E
SUMMARY OF LOCAL GOVERNMENT BOND AND TAX MEASURES BY PURPOSE, GENERAL ELECTION, NOVEMBER 8, 2016

County	Region	Agency	Type of Tax/Deb	t Amount of Bond/Tax	Purpose	Measure	% Yes	% No	Result	Threshold
Ventura	Los Angeles	Oak Park Unified School District	GO Bond	\$60,000,000	K-12 School Facilities	S	63.51	36.49	Pass	55%
Ventura	Los Angeles	Oxnard School District	GO Bond	\$142,500,000	K-12 School Facilities	D	69.94	30.06	Pass	55%
Ventura	Los Angeles	Simi Valley Unified School District	GO Bond	\$239,000,000	K-12 School Facilities	Х	65.42	34.58	Pass	55%
Ventura	Los Angeles	Ventura Unified School District	Special Tax	Parcel Tax: Renew tax for 4 years at a rate of \$59/parcel.	K-12 School Facilities	R	75.12	24.88	Pass	Two-thirds
Yuba	Central Valley	Plumas Lake Elementary School District	GO Bond	\$20,000,000	K-12 School Facilities	D	66.16	33.84	Fail	Two-thirds
San Mateo	Bay Area	Pacifica	GO Bond	\$33,500,000	Library Construction	N	54.58	45.42	Fail	Two-thirds
Contra Costa	Bay Area	El Cerrito	GO Bond	\$30,000,000	Library Improvements/Repairs	В	62.96	37.04	Fail	Two-thirds
Nevada	Other	Nevada County	Special Tax	Sales Tax: Increase tax from 0.125% to 0.25% for 15 years for library services.	Library Services	Α	70.77	29.23	Pass	Two-thirds
San Joaquin	Central Valley	Stockton	Special Tax	Sales Tax: Enact additional 0.25% tax for 16 years for library and recreation services.	Library/Recreation Services	М	76.00	24.00	Pass	Two-thirds
Marin	Bay Area	Marin County Service Area 17-1	Special Tax	Parcel Tax: Levy parcel tax of \$100/parcel in FY 2016-17 and \$11/parcel thereafter for license plate readers.	License Plate Readers	N	71.43	28.57	Pass	Two-thirds
Mendocino	Other	Mendocino County	Special Tax	Sales Tax: Implement a temporary half-cent tax for mental health facilities.	Mental Health Facilities	AG	66.22	33.78	Fail	Two-thirds
Alameda	Bay Area	Berkeley	GO Bond	\$100,000,000	Multiple Capital Improvements	T1	86.60	13.40	Pass	Two-thirds
Fresno	Central Valley	/ Kerman	Special Tax	Sales Tax: Implement addition 0.75% special sales tax for 15 years, increasing the rate to 8.975%.	Multiple Capital Improvements	М	63.29	36.71	Fail	Two-thirds

TABLE E
SUMMARY OF LOCAL GOVERNMENT BOND AND TAX MEASURES BY PURPOSE, GENERAL ELECTION, NOVEMBER 8, 2016

County	Region	Agency	Type of Tax/Deb	t Amount of Bond/Tax	Purpose	Measure	% Yes	% No	Result	Threshold
El Dorado	Central Valley	South Lake Tahoe	Special Tax	Sales Tax: Increase tax from 0.5% to 1% for purpose determined by companion advisory vote.	Other	U	42.96	57.04	Fail	Two-thirds
Monterey/ San Benito/ Santa Cruz	Other	Aromas Tri-County Fire Protection District	Special Tax	Parcel Tax: Impose tax at a rate of \$230/improved parcel to fund paramedic services.	Paramedic Services	S	47.93	52.07	Fail	Two-thirds
Alameda	Bay Area	Hayward Area Recreation & Park District	GO Bond	\$250,000,000	Park Maintenance	F1	78.88	21.12	Pass	Two-thirds
Santa Barbara	Other	Isla Vista Community Services District	Special Tax	Utility Users Tax: Impose 8% tax on utility services in the district for various purposes, provided voters approve Measure E2016, authorizing the formation of the district.	Parking District/Police Services/Community Facilities/Sidewalks/Abate Graffiti	F2016	61.22	38.78	Fail	Two-thirds
Los Angeles	Los Angeles	Los Angeles County	Special Tax	Parcel Tax: Levy parcel tax at an annual rate of 1.5 cents/sq. ft. of improved property. This is a safe, clean neighborhood parks, open space, beaches, rivers protection, and water conservation measure.	Parks and Open Space	A	74.90	25.10	Pass	Two-thirds
Los Angeles	Los Angeles	Mountains Recreation and Conservation Authority Area 1	Special Tax	Parcel Tax: Impose annual parcel tax of \$35/parcel primarily for the maintenance of natural areas.	Parks and Open Space	GG	83.68	16.32	Pass	Two-thirds
Los Angeles	Los Angeles	Mountains Recreation and Conservation Authority Area 2	Special Tax	Parcel Tax: Impose annual parcel tax of \$15/parcel primarily for the maintenance of natural areas.	Parks and Open Space	FF	76.99	23.01	Pass	Two-thirds
Monterey	Other	Monterey Peninsula Regional Park District	Special Tax	Parcel Tax: Impose tax of \$25.26/single-family residential unit, with varying rates for other parcel types, to fund parks and open space.	Parks and Open Space	E	71.88	28.12	Pass	Two-thirds
Napa	Bay Area	Napa County	Special Tax	Sales Tax: Impose 0.25% tax for watershed and natural area preservation, wildfire risk reduction, and park maintenance.	Parks and Open Space	Z	64.70	35.30	Fail	Two-thirds

TABLE E
SUMMARY OF LOCAL GOVERNMENT BOND AND TAX MEASURES BY PURPOSE, GENERAL ELECTION, NOVEMBER 8, 2016

County	Region	Agency	Type of Tax/Debt	Amount of Bond/Tax	Purpose	Measure	% Yes	% No	Result	Threshold
Sacramento	Central Valley	Arden Manor Recreation and Park District	Special Tax	Parcel Tax: Implement tax for 20 years of \$75/single-family residential unit and varying rates for other parcel types.	Parks and Open Space	Q	65.71	34.29	Fail	Two-thirds
Sacramento	Central Valley	Cordova Recreation and Park CFD No. 2016-1	Special Tax	Parcel Tax: Implement tax of \$48.64/single-family residential unit and other rates varying according to parcel type.	Parks and Open Space	J	71.23	28.77	Pass	Two-thirds
San Joaquin	Central Valley	Lodi	Special Tax	Sales Tax: Enact additional 0.125% sales tax for 15 years for park repairs and updates and riverbank erosion repairs.	Parks and Open Space	R	62.65	37.35	Fail	Two-thirds
Sonoma	Bay Area	Sonoma County	Special Tax	Sales Tax: Establish 1/2 cent sales tax for 10 years for Sonoma County parks.	Parks and Open Space	J	65.12	34.88	Fail	Two-thirds
Alameda	Bay Area	Union City	Special Tax	Parcel Tax: Extend an existing parcel tax of \$123 per residential parcel for four years without increasing taxes.	Public Safety	QQ	78.16	21.84	Pass	Two-thirds
Fresno	Central Valley	Parlier	Special Tax	Parcel Tax: Levy parcel tax for 5 years at an annual rate of \$120/parcel for single-family residences and varying rates for other parcel types for police services.	Public Safety	Q	66.99	33.01	Pass	Two-thirds
Fresno	Central Valley	Sanger	Special Tax	Sales Tax: Extend the 0.75% public safety sales tax for 10 years to expire on 6/30/2028 instead of 6/30/2018.	Public Safety	S	76.22	23.78	Pass	Two-thirds
Kings	Central Valley	Kings County	Special Tax	Sales Tax: Impose an additional 0.25% tax to fund public safety services.	Public Safety	K	64.97	35.03	Fail	Two-thirds
Marin	Bay Area	Marin County Service Area 17-1	Special Tax	Parcel Tax: Levy parcel tax from \$260 to \$360 per parcel for sheriff deputy patrol services.	Public Safety	М	67.26	32.74	Pass	Two-thirds
Marin	Bay Area	Muir Beach Community Services District	Special Tax	Parcel Tax: Levy parcel tax for 10 years at a rate of \$213/parcel for fire protection services.	Public Safety	L	81.59	18.41	Pass	Two-thirds
Marin	Bay Area	Ross	Special Tax	Parcel Tax: Replace expiring public safety parcel tax of \$950/parcel with a tax of \$970/parcel for 8 years.	Public Safety	К	78.69	21.31	Pass	Two-thirds

TABLE E
SUMMARY OF LOCAL GOVERNMENT BOND AND TAX MEASURES BY PURPOSE, GENERAL ELECTION, NOVEMBER 8, 2016

County	Region	Agency	Type of Tax/Debt	Amount of Bond/Tax	Purpose	Measure	% Yes	% No	Result	Threshold
Nevada	Other	Nevada City	Special Tax	Sales Tax: Impose 0.375% tax for police and fire safety services.	Public Safety	С	82.42	17.58	Pass	Two-thirds
San Bernardino	San Diego/ Inland Empire	Running Springs Water District	Special Tax	Parcel Tax: Increase tax on improved parcels from \$65 to \$146/unit beginning in 2017.	Public Safety	В	45.07	54.93	Fail	Two-thirds
San Joaquin	Central Valley	Lodi	Special Tax	Sales Tax: Enact additional 0.25% sales tax for 15 years for restoration of Fire Engine 1 and expand gang prevention programs.	Public Safety	S	66.61	33.39	Fail	Two-thirds
Siskiyou	Other	Lake Shastina Community Services District	Special Tax	Parcel Tax: Increase tax from \$65/parcel to \$110/parcel.	Public Safety	В	66.75	33.25	Pass	Two-thirds
Alameda	Bay Area	Alameda County	GO Bond	\$3,500,000	Public Transit	RR	71.31	28.69	Pass	Two-thirds
Alameda/ Contra Costa	Bay Area	Alameda-Contra Costa Transit District	Special Tax	Parcel Tax: Extend the district's parcel tax of \$96 per parcel for 20 years.	Public Transit	C1	82.11	17.89	Pass	Two-thirds
Alameda/ Contra Costa/ San Francisco	Bay Area	San Francisco Bay Area Rapid Transit District	GO Bond	\$3,500,000,000	Public Transit	RR	70.53	29.47	Pass	Two-thirds
Contra Costa	Bay Area	Contra Costa County	Special Tax	Sales Tax: Increase sales tax by an additional 0.5% for 30 years.	Public Transit	X	63.45	36.55	Fail	Two-thirds
Humboldt	Other	Humboldt County	Special Tax	Sales Tax: Establish an additional half-cent sales tax for 20 years for transportation.	Public Transit	U	48.83	51.17	Fail	Two-thirds
Los Angeles	Los Angeles	Los Angeles County	Special Tax	Sales Tax: Impose an additional 0.5% tax for transportation and indefinitely extend an existing 0.5% sales tax for transportation, originally set to expire in 2039.	Public Transit	М	71.15	28.85	Pass	Two-thirds
Merced	Central Valley	Merced County	Special Tax	Sales Tax: Implement an additional 0.5% tax for 30 years for transportation improvements.	Public Transit	V	71.25	28.75	Pass	Two-thirds
Monterey	Other	Monterey County Transportation Agency	Special Tax	Sales Tax: Impose additional 0.375% tax for 30 years for transportation infrastructure projects.	Public Transit	Х	67.71	32.29	Pass	Two-thirds

TABLE E
SUMMARY OF LOCAL GOVERNMENT BOND AND TAX MEASURES BY PURPOSE, GENERAL ELECTION, NOVEMBER 8, 2016


County	Region	Agency	Type of Tax/Debt	Amount of Bond/Tax	Purpose	Measure	% Yes	% No	Result	Threshold
Sacramento	Central Valley	Sacramento County	Special Tax	Sales Tax: Increase tax by an additional 0.5% for transportation projects.	Public Transit	В	65.71	34.29	Fail	Two-thirds
San Luis Obispo	Other	San Luis Obispo County	Special Tax	Sales Tax: Impose a 0.5% tax for 9 years for transportation improvements.	Public Transit	J	66.31	33.69	Fail	Two-thirds
Santa Clara	Bay Area	Santa Clara Valley Transportation Authority	Special Tax	Sales Tax: Impose additional 0.5% tax for 30 years for transportation infrastructure projects.	Public Transit	В	71.74	28.26	Pass	Two-thirds
Santa Cruz	Other	Santa Cruz County	Special Tax	Sales Tax: Impose additional 0.5% tax for 30 years for transportation infrastructure maintenance and improvements.	Public Transit	D	67.78	32.22	Pass	Two-thirds
Stanislaus	Central Valley	Stanislaus County	Special Tax	Sales Tax: Impose additional 0.5% tax for 25 years for transportation improvements.	Public Transit	L	71.95	28.05	Pass	Two-thirds
San Diego	San Diego/ Inland Empire	San Diego County	Special Tax	Sales Tax: Adopt 0.5% tax for transportation repairs, public transit expansion, and open space preservation, increasing total tax rate to 8.5%.	Public Transit/Open Space	A	58.37	41.63	Fail	two-thirds
San Joaquin	Central Valley	Lockeford Recreation and Park Services District	Special Tax	Parcel Tax: Impose tax of \$30/residential property, commercial property, or unimproved land for recreation and park services.	Recreation and Park Services	Т	46.35	53.65	Fail	Two-thirds
El Dorado	Central Valley	South Lake Tahoe	Special Tax	Transient Occupancy Tax: Increase tax by 2% to 14% in the city's redevelopment area & 12% in other areas of the city.	Recreation/Sports Facilities	Р	68.70	31.30	Pass	Two-thirds
San Bernardino	San Diego/ Inland Empire	Colton	Special Tax	Transient Occupancy Tax: Increase tax from 10% to 12.5% for athletic/recreational fields and facilities.	Recreation/Sports Facilities	Т	43.56	56.44	Fail	Two-thirds
Stanislaus	Central Valley	Newman Community Facilities District No. 2016-1	Special Tax/GO Bond	Parcel Tax/GO Bond: Enact parcel tax for 30 years and issue a \$6,500,000 GO bond for a pool and recreational opportunities.	Recreation/Sports Facilities	M	61.09	38.91	Fail	Two-thirds
Fresno	Central Valley	Coalinga-Huron Recreation and Park District	GO Bond	\$14,900,000	Repair/Construct Park Facilities	N	69.82	30.18	Pass	Two-thirds

TABLE E
SUMMARY OF LOCAL GOVERNMENT BOND AND TAX MEASURES BY PURPOSE, GENERAL ELECTION, NOVEMBER 8, 2016

County	Region	Agency	Type of Tax/Debt	t Amount of Bond/Tax	Purpose	Measure	% Yes	% No	Result	Threshold
El Dorado	Central Valley	Placerville	Special Tax	Sales Tax: Increase tax by 0.5% for 20 years.	Repair/Maintain Roads, Water, Sewer and Storm Drain Systems	L	75.70	24.30	Pass	Two-thirds
El Dorado	Central Valley	Marble Mountain Community Services District	Special Tax	Parcel Tax: Increase the district's parcel tax by \$300/parcel per year, from \$100 to \$400.	Road Improvements	N	65.45	34.55	Fail	Two-thirds
Placer	Central Valley	Colfax	Special Tax	Marijuana Tax: Repeal the ban on medical marijuana dispensaries, establish a 15% tax on marijuana/marijuana products for reducing sewer charges.	Sewer Services	Н	63.85	36.15	Fail	Two-thirds
San Bernardino	San Diego/ Inland Empire	Yucca Valley	Special Tax	Sales Tax: Enact additional 0.5% sales tax for 10 years increasing total tax rate to 8.5% for sewer utility services.	Sewer Services	Z	81.24	18.76	Pass	Two-thirds
Alameda	Bay Area	Albany	Special Tax	Parcel Tax: Establish an annual \$38.65/parcel tax for 10 years to fund sidewalk maintenance.	Sidewalk Maintenance	P1	78.60	21.40	Pass	Two-thirds
Calaveras	Other	Middle River Community Service District	Special Tax	Parcel Tax: Increase parcel tax on developed parcels \$100 - \$200/parcel per year, and increase the parcel tax on undeveloped parcels \$75 - \$100/parcel per year.	Street Construction/Improvements	E	51.02	48.98	Fail	Two-thirds
Contra Costa	Bay Area	Martinez	Special Tax	Sales Tax: Increase tax by an additional 0.5% for 15 years to fund road projects.	Street Construction/Improvements	D	71.96	28.04	Pass	Two-thirds
El Dorado	Central Valley	Cameron Estates Community Services District	Special Tax	Parcel Tax: Increase the district's parcel tax by \$150/parcel per year totaling \$400 per year.	Street Construction/Improvements	K	59.09	40.91	Fail	Two-thirds
El Dorado	Central Valley	Hickok Road Community Services District	Special Tax	Parcel Tax: Increase parcel tax by \$100/parcel per year from \$200 to \$300 for maintaining, upgrading, and improving roads.	Street Construction/Improvements	М	42.11	57.89	Fail	Two-thirds
Lake	Other	Clearlake	Special Tax	Sales Tax: Impose additional 1% tax to fund road maintenance and improvement.	Street Construction/Improvements	V	68.77	31.23	Pass	Two-thirds
Placer	Central Valley	Placer County	Special Tax	Sales Tax: Establish additional 0.5% tax, limited to 30 years, for highway/road modifications/maintenance.	Street Construction/Improvements	М	63.80	36.20	Fail	Two-thirds

TABLE E
SUMMARY OF LOCAL GOVERNMENT BOND AND TAX MEASURES BY PURPOSE, GENERAL ELECTION, NOVEMBER 8, 2016

County	Region	Agency	Type of Tax/Debt	Amount of Bond/Tax	Purpose	Measure	% Yes	% No	Result	Threshold
San Diego	San Diego/ Inland Empire	Rincon Ranch Community Services District	Special Tax	Parcel Tax: Levy tax \$5.20/acre plus \$150/parcel for road maintenance.	Street Construction/Improvements	KK	55.00	45.00	Fail	Two-thirds
Marin	Bay Area	Mill Valley	Special Tax	Parcel Tax: Levy parcel tax at a rate of \$266/first residential unit and other rates for secondary residential units, commercial properties or other parcel types for street/road repairs and fire suppression activities.	Street/Road Repairs and Fire Suppression	Н	77.33	22.67	Pass	Two-thirds
Alameda	Bay Area	Oakland	GO Bond	\$600,000,000	Street/Sidewalks Repairs/ Affordable Housing/ Recreation Centers/ Playgrounds/Library Improvements	КК	82.11	17.89	Pass	Two-thirds
Fresno	Central Valley	Selma	GO Bond	\$4,000,000	Update 911 Police Dispatch	Р	66.70	33.30	Pass	Two-thirds
Los Angeles	Los Angeles	Culver City	Special Tax	Parcel Tax: Impose a \$99/single-family parcel, \$69/unit on multi-family properties, and \$1,096/acre of land on non-residential properties for water systems.	Water Systems	CW	74.14	25.86	Pass	Two-thirds
Marin	Bay Area	Marin County Service Area 29	Special Tax	Parcel Tax: Increase existing parcel tax for 10 years from \$1,200 to \$1,500 per original lot for waterways maintenance and dredging.	Waterways Maintenance	0	89.36	10.64	Pass	Two-thirds





915 Capitol Mall, Room 400 Sacramento, CA 95814 phone: (916) 653-3269 fax: (916) 654-7440 e-mail: cdiac@treasurer.ca.gov www.treasurer.ca.gov/cdiac